

SCHOOL PERFORMANCE FACT SHEET

CALENDAR YEARS 2017-2018
Automobile Mechanics-700 hours

On-Time Completion Rates (Graduation Rates), (Includes data for the two calendar years prior to reporting)

Calendar Year	Number of Students Who Began Program	Students Available for Graduation	Number of On Time Graduates	On-Time Completion Rate
2017	<u>1</u>	<u>1</u>	<u>1</u>	<u>100%</u>
2018	2	2	2	100%

Student's Initials:	Date:
Initial only after y	ou have had sufficient time to read and understand the information.

Job Placement Rates (Includes data for the two calendar years prior to reporting).

Calendar Year	Number of Students Who Began Program	Number of Graduates	Graduates Available for Employment	Graduates Employed in the Field	Placement Rate % Employed in the Field
2017	<u>1</u>	<u>1</u>	<u>1</u>	<u>1</u>	100%
2018	2	2	2	2	100%

You may obtain from the institution a list of the employment positions determined to be in the field for which a student received education and training through the administrative office at the Delancey Street Office Room 202.

Gainfully Employed Categories

Part—Time vs. Full-Time Employment (Includes data for the two calendar years prior to reporting)

Calendar Year	Graduates Employed in the Field 20-29 hours per week	Graduates Employed in the Field at least 30 hours per week	Total Graduates Employed in the Field
2017	<u>0</u>	<u>1</u>	<u>1</u>
2018	<u>0</u>	<u>2</u>	<u>2</u>



Single Positions vs. Concurrent Aggregated Position

Calendar Year	Graduates Employed in the Field in a Single Position	Graduates Employed in the Field in Concurrent Aggregated Positions	Total Graduates Employed in the Field
2017	<u>1</u>	<u>0</u>	<u>1</u>
2018	2	<u>0</u>	2

Self-Employed / Freelance Positions

Calendar Year	Graduates Employed who are Self- Employed or Working Freelance	Total Graduates Employed in the Field
2017	<u>0</u>	<u>1</u>
2018	1	<u>2</u>

Institutional Employment

Calendar Year	Graduates Employed in the Field who are Employed by the Institution, an Employer Owned by the Institution, or an Employer who Shares Ownership with the Institution	Total Graduates Employed in the Field
2017	<u>0</u>	<u>1</u>
2018	<u>0</u>	<u>2</u>

Student's Initials:	Date:
Initial only after you have had suf	fficient time to read and understand the information



Salary and Wage Information (includes data for the two calendar years prior to reporting)

A list of sources used to substantiate salary disclosures is available from the school.

To obtain this list, please ask an institutional representative.

Calendar Year	Graduates Available for Employment	Graduates Employed in Field			Salary Not Reported
2017	1	1			1
2018	2	2			2

-		•					
Students Initials: Date: Date: Initial only after you have had sufficient time to read and understand the information.							
Cost of Education Program							
Total charges for the program for students completing on time in 2017: \$0 Total charges may be higher for students that do not complete on time.							
Total charges for the program for students completing on time in 2018: \$0 Total charges may be higher for students that do not complete on time.							
Students Initials:		Date:					
Initial only after you	u have had sufficient	t time to read and u	nderstand the infor	mation.			
License Examination	n Passage Rates						
Calendar Year	Number of Graduates in Calendar Year	Number of Graduates Taking Exam	Number Who Passed First Available Exam	Number Who Failed First Available Exam	Passage Rate		
2017	Na	Na	Na	Na	Na		
2018	Na	Na	Na	Na	Na		
Licensure examination passage data is not available from the state agency administering the examination. We are unable to collect data from # graduates. This program does not require passage of state examination.							
Students Initials:		Date:					
Initial only after you				mation.			
Federal Student Loan Debt							
Students at the Dela U.S. Department of	•	-					
Students Initials: Date: Initial only after you have had sufficient time to read and understand the information.							
		3	3				



STUDENTS RIGHT TO CANCEL:

The student has the right to cancel and obtain a refund of charges paid through attendance at the first class session, or the seventh day after enrollment, whichever is later. The student has the right to a full refund of all charges if he/she cancels this agreement by submitting a Delancey Street Academy drop or withdrawal form, handed in to the administration office prior to close of business on Monday of the second week of the session.

In addition, the student may withdraw from a course after instruction has started by submitting a drop or withdrawal form and receive a pro-rated refund for the unused portion of the tuition and other refundable charges if the student has completed 60% or less of the instruction. If the student has received federal student financial aid funds, the student is entitled to a refund of monies not paid from federal student financial aid program funds. Refunds will be made within 30 days of cancellation or withdrawal. Students who have completed 60% or less of the period of attendance shall receive a pro-rata refund.

If the student obtains a loan to pay for an educational program, the student will have the responsibility to repay the full amount of the loan plus interest, less the amount of any refund. If the student is eligible for a loan guaranteed by the federal or state government and the student defaults on the loan, both of the following may occur.

- 1. The federal or state government or a loan guarantee agency may take action against the student, including applying any income tax refund to which the person is entitled to reduce the balance owed on the loan; and
- 2. The student may not be eligible for any other federal student financial aid at another institution or other governmental financial assistance until the loan is repaid.

Delancey Street Academy charges no monies in any aspect and no student requires loans, grants or any financing during the duration of the institution. Thus a refund policy does not apply.

Student Name - Print	
Student Signature	Date
	<u> </u>
School Official	Date



DEFINITIONS

- "Number of Students Who Began the Program" means the number of students who began a program who were scheduled to complete the program within 100% of the published length within the reporting calendar year and excludes all students who cancelled during the cancellation period.
- "Students Available for Graduation" is the number of students who began the program minus the number of students who have died, been incarcerated, or been called to active military duty.
- "Number of On-time Graduates" is the number of students who completed the program within 100% of the published program length within the reporting calendar year.
- "On-Time Completion Rate" is the number of on-time graduates divided by the number of students available for graduation.
- "150% Graduates" is the number of students who completed the program within 150% of the program length (includes on time graduates).
- "150% Completion Rate" is the number of students who completed the program in the reported calendar year within 150% of the published program length, including ontime graduates, divided by the number of students available for graduation.
- "Graduates Available for Employment" means the number of graduates minus the number of graduates unavailable for employment.
- "Graduates Unavailable for Employment" means the graduates who, after graduation, die, become incarcerated, are called to active military duty, are international students that leave the United States or do not have a visa allowing employment in the United States, or are continuing their education in an accredited or bureau-approved postsecondary institution.
- "Graduates Employed in the Field" means graduates who beginning within six months after a student completes the applicable educational program are gainfully employed, whose employment has been reported, and for whom the institution has documented verification of employment for occupations for which the state requires passing an examination, the six months period begins after the announcement of the examination results for the first examination available after a student completes an applicable educational program.
- "Placement Rate Employed in the Field" is calculated by dividing the number of graduates gainfully employed in the field by the number of graduates available for employment.
- "Number of Graduates Taking Exam" is the number of graduates who took the first available exam in the reported calendar year
- "First Available Exam Date" is the date for the first available exam after a student completed a program.
- "Passage Rate" is calculated by dividing the number of graduates who passed the exam by the number of graduates who took the reported licensing exam.



- "Number Who Passed First Available Exam" is the number of graduates who took and passed the first available licensing exam after completing the program.
- "Salary" is as reported by graduate or graduates employer.
- "No Salary Information Reported" is the number of graduates for whom, after making reasonable attempts, the school was not able to obtain salary information.

Student's Initials: Date:	
Initial only after you have had suffici information.	ent time to read and understand the
any information you may have relating to	for Private Postsecondary Education. Regardless of to completion rates, placement rates, starting this fact sheet contains the information as
Postsecondary Education at 2535 Capit	rding this fact sheet that have not been n may be directed to the Bureau for Private ol Oaks Drive, Suite 400, Sacramento, CA 95833, amber (888) 370-7589 or by fax (916) 263-1897.
Student Name - Print	
Student Signature	
School Official	 Date



SCHOOL PERFORMANCE FACT SHEET

CALENDAR YEARS 2017-2018 Bookkeeping-700 hours

On-Time Completion Rates (Graduation Rates), (Includes data for the two calendar years prior to reporting)

Calendar Year	Number of Students Who Began Program	Students Available for Graduation	Number of On Time Graduates	On-Time Completion Rate
2017	<u>5</u>	<u>5</u>	<u>5</u>	<u>100%</u>
2018	<u>4</u>	<u>4</u>	<u>4</u>	<u>100%</u>

Student's Initials:	Date:
Initial only after you have had sufficient t	time to read and understand the information.

Job Placement Rates (Includes data for the two calendar years prior to reporting).

Calendar Year	Number of Students Who Began Program	Number of Graduates	Graduates Available for Employment	Graduates Employed in the Field	Placement Rate % Employed in the Field
2017	<u>5</u>	<u>5</u>	<u>5</u>	<u>5</u>	<u>100%</u>
2018	4	4	4	4	100%

You may obtain from the institution a list of the employment positions determined to be in the field for which a student received education and training through the administrative office at the Delancey Street Office Room 202.

Gainfully Employed Categories

Part—Time vs. Full-Time Employment (Includes data for the two calendar years prior to reporting)

Calendar Year	Graduates Employed in the Field 20-29 hours per week	Graduates Employed in the Field at least 30 hours per week	Total Graduates Employed in the Field
2017	<u>0</u>	<u>5</u>	<u>5</u>
2018	<u>0</u>	4	<u>4</u>



Single Positions vs. Concurrent Aggregated Position

Calendar Year	Graduates Employed in the Field in a Single Position	Graduates Employed in the Field in Concurrent Aggregated Positions	Total Graduates Employed in the Field
2017	<u>5</u>	<u>0</u>	<u>5</u>
2018	<u>4</u>	<u>0</u>	<u>4</u>

Self-Employed / Freelance Positions

Calendar Year	Graduates Employed who are Self- Employed or Working Freelance	Total Graduates Employed in the Field
2017	<u>0</u>	<u>5</u>
2018	<u>0</u>	<u>4</u>

Institutional Employment

Calendar Year	Graduates Employed in the Field who are Employed by the Institution, an Employer Owned by the Institution, or an Employer who Shares Ownership with the Institution	Total Graduates Employed in the Field
2017	<u>0</u>	<u>5</u>
2018	0	4

Student's Initials:	Date:
Initial only after you have had suff	icient time to read and understand the information



Salary and Wage Information (includes data for the two calendar years prior to reporting)

Calendar Year	Graduates Available for Employment	Graduates Employed in Field	\$60,001- \$65,000	\$50,001- \$55,000		Salary Not Reported
2017	5	5	4			1
2018	4	4		1		3

A list of sources used to substantiate salary disclosures is available from the school. To obtain this list, please ask an institutional representative.						
Students Initials: Date: Initial only after you have had sufficient time to read and understand the information.						
Cost of Education Pr	ogram_					
Total charges for the Total charges may be		, -				
Total charges for the Total charges may be	· -	·				
Students Initials: Initial only after you		Date: time to read and u		mation.		
License Examination	ı Passage Rates					
	Number of	Number of	Number Who	Number Who		
Calendar Year	Graduates in	Graduates	Passed First	Failed First	Passage Rate	
2017	Calendar Year	Taking Exam	Available Exam	Available Exam	Ne	
2017 2018	Na Na	Na Na	Na Na	Na Na	Na Na	
Licensure examination				1.79		
unable to collect dat			sociate agency damin	insterning the examine		
This program does n	ŭ	f state examination.				
, -						
Students Initials: Initial only after you		Date:		mation.		
initial only area you						
		<u>Federal Stude</u>	ent Loan Debt			
Students at the Delancey Street Academy are not eligible for federal student loans. This institution does not meet the U.S. Department of Education criteria that would allow its students to participate in federal student aid programs.						
Students Initials: Date: Initial only after you have had sufficient time to read and understand the information.						



STUDENTS RIGHT TO CANCEL:

The student has the right to cancel and obtain a refund of charges paid through attendance at the first class session, or the seventh day after enrollment, whichever is later. The student has the right to a full refund of all charges if he/she cancels this agreement by submitting a Delancey Street Academy drop or withdrawal form, handed in to the administration office prior to close of business on Monday of the second week of the session.

In addition, the student may withdraw from a course after instruction has started by submitting a drop or withdrawal form and receive a pro-rated refund for the unused portion of the tuition and other refundable charges if the student has completed 60% or less of the instruction. If the student has received federal student financial aid funds, the student is entitled to a refund of monies not paid from federal student financial aid program funds. Refunds will be made within 30 days of cancellation or withdrawal. Students who have completed 60% or less of the period of attendance shall receive a pro-rata refund.

If the student obtains a loan to pay for an educational program, the student will have the responsibility to repay the full amount of the loan plus interest, less the amount of any refund. If the student is eligible for a loan guaranteed by the federal or state government and the student defaults on the loan, both of the following may occur.

- 1. The federal or state government or a loan guarantee agency may take action against the student, including applying any income tax refund to which the person is entitled to reduce the balance owed on the loan; and
- 2. The student may not be eligible for any other federal student financial aid at another institution or other governmental financial assistance until the loan is repaid.

Delancey Street Academy charges no monies in any aspect and no student requires loans, grants or any financing during the duration of the institution. Thus a refund policy does not apply.

Student Name - Print		
Student Signature	Date	
School Official	Date	



DEFINITIONS

- "Number of Students Who Began the Program" means the number of students who began a program who were scheduled to complete the program within 100% of the published length within the reporting calendar year and excludes all students who cancelled during the cancellation period.
- "Students Available for Graduation" is the number of students who began the program minus the number of students who have died, been incarcerated, or been called to active military duty.
- "Number of On-time Graduates" is the number of students who completed the program within 100% of the published program length within the reporting calendar year.
- "On-Time Completion Rate" is the number of on-time graduates divided by the number of students available for graduation.
- "150% Graduates" is the number of students who completed the program within 150% of the program length (includes on time graduates).
- "150% Completion Rate" is the number of students who completed the program in the reported calendar year within 150% of the published program length, including ontime graduates, divided by the number of students available for graduation.
- "Graduates Available for Employment" means the number of graduates minus the number of graduates unavailable for employment.
- "Graduates Unavailable for Employment" means the graduates who, after graduation, die, become incarcerated, are called to active military duty, are international students that leave the United States or do not have a visa allowing employment in the United States, or are continuing their education in an accredited or bureau-approved postsecondary institution.
- "Graduates Employed in the Field" means graduates who beginning within six months after a student completes the applicable educational program are gainfully employed, whose employment has been reported, and for whom the institution has documented verification of employment for occupations for which the state requires passing an examination, the six months period begins after the announcement of the examination results for the first examination available after a student completes an applicable educational program.
- "Placement Rate Employed in the Field" is calculated by dividing the number of graduates gainfully employed in the field by the number of graduates available for employment.
- "Number of Graduates Taking Exam" is the number of graduates who took the first available exam in the reported calendar year
- "First Available Exam Date" is the date for the first available exam after a student completed a program.
- "Passage Rate" is calculated by dividing the number of graduates who passed the exam by the number of graduates who took the reported licensing exam.



- "Number Who Passed First Available Exam" is the number of graduates who took and passed the first available licensing exam after completing the program.
- "Salary" is as reported by graduate or graduates employer.
- "No Salary Information Reported" is the number of graduates for whom, after making reasonable attempts, the school was not able to obtain salary information.

Student's Initials: Date: _ Initial only after you have had sufficinformation.	ient time to read and understand the
any information you may have relating	for Private Postsecondary Education. Regardless of to completion rates, placement rates, starting this fact sheet contains the information as
satisfactorily answered by the institution Postsecondary Education at 2535 Capit	ording this fact sheet that have not been on may be directed to the Bureau for Private tol Oaks Drive, Suite 400, Sacramento, CA 95833, amber (888) 370-7589 or by fax (916) 263-1897.
Student Name - Print	
Student Signature	 Date
School Official	 Date



SCHOOL PERFORMANCE FACT SHEET

CALENDAR YEARS 2017-2018 Cashiering-400 hours

On-Time Completion Rates (Graduation Rates), (Includes data for the two calendar years prior to reporting)

Calendar Year	Number of Students Who Began Program	Students Available for Graduation	Number of On Time Graduates	On-Time Completion Rate
2017	<u>2</u>	<u>2</u>	<u>2</u>	<u>100%</u>
2018	<u>0</u>	<u>0</u>	<u>0</u>	n/a

Student's Initials:	Date:
Initial only after y	ou have had sufficient time to read and understand the information.

Job Placement Rates (Includes data for the two calendar years prior to reporting).

Calendar Year	Number of Students Who Began Program	Number of Graduates	Graduates Available for Employment	Graduates Employed in the Field	Placement Rate % Employed in the Field
2017	<u>2</u>	<u>2</u>	<u>2</u>	<u>2</u>	<u>100%</u>
2018	0	0	0	0	n/a

You may obtain from the institution a list of the employment positions determined to be in the field for which a student received education and training through the administrative office at the Delancey Street Office Room 202.

Gainfully Employed Categories

Part—Time vs. Full-Time Employment (Includes data for the two calendar years prior to reporting)

Calendar Year	Graduates Employed in the Field 20-29 hours per week	Graduates Employed in the Field at least 30 hours per week	Total Graduates Employed in the Field
2017	<u>0</u>	<u>2</u>	<u>2</u>
2018	<u>0</u>	<u>0</u>	<u>0</u>



Single Positions vs. Concurrent Aggregated Position

Calendar Year	Graduates Employed in the Field in a Single Position	Graduates Employed in the Field in Concurrent Aggregated Positions	Total Graduates Employed in the Field
2017	<u>2</u>	<u>0</u>	<u>2</u>
2018	<u>0</u>	<u>0</u>	<u>0</u>

Self-Employed / Freelance Positions

Calendar Year	Graduates Employed who are Self- Employed or Working Freelance	Total Graduates Employed in the Field
2017	<u>0</u>	<u>2</u>
2018	<u>0</u>	<u>0</u>

Institutional Employment

Calendar Year	Graduates Employed in the Field who are Employed by the Institution, an Employer Owned by the Institution, or an Employer who Shares Ownership with the Institution	Total Graduates Employed in the Field
2017	<u>0</u>	<u>2</u>
2018	<u>0</u>	<u>0</u>

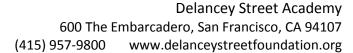
Student's Initials:	Date:
Initial only after you have had suff	icient time to read and understand the information



Salary and Wage Information (includes data for the two calendar years prior to reporting)

Calendar Year	Graduates Available for Employment	Graduates Employed in Field			Salary Not Reported
2017	2	2			2
2018	0	0			

A list of sources used to substantiate salary disclosures is available from the school. To obtain this list, please ask an institutional representative.							
Students Initials: Date: Initial only after you have had sufficient time to read and understand the information.							
Cost of Education Program							
Total charges for the program for students completing on time in 2017: \$0 Total charges may be higher for students that do not complete on time.							
Total charges for the Total charges may be		, -					
Students Initials: Initial only after you		Date: time to read and u		mation.			
License Examination	ı Passage Rates						
Calendar Year	Number of Graduates in Calendar Year	Number of Graduates Taking Exam	Number Who Passed First Available Exam	Number Who Failed First Available Exam	Passage Rate		
2017	Na	Na Na	Na	Na	Na		
2018	Na	Na	Na	Na	Na		
Licensure examination	on passage data is no	ot available from the	e state agency admin	istering the examina	ation. We are		
unable to collect dat	•						
This program does n	ot require passage o	f state examination	•				
Students Initials:		Date:					
Initial only after you				mation.			
<u>Federal Student Loan Debt</u>							
Students at the Delancey Street Academy are not eligible for federal student loans. This institution does not meet the U.S. Department of Education criteria that would allow its students to participate in federal student aid programs.							
Students Initials: Date: Initial only after you have had sufficient time to read and understand the information.							





STUDENTS RIGHT TO CANCEL:

The student has the right to cancel and obtain a refund of charges paid through attendance at the first class session, or the seventh day after enrollment, whichever is later. The student has the right to a full refund of all charges if he/she cancels this agreement by submitting a Delancey Street Academy drop or withdrawal form, handed in to the administration office prior to close of business on Monday of the second week of the session.

In addition, the student may withdraw from a course after instruction has started by submitting a drop or withdrawal form and receive a pro-rated refund for the unused portion of the tuition and other refundable charges if the student has completed 60% or less of the instruction. If the student has received federal student financial aid funds, the student is entitled to a refund of monies not paid from federal student financial aid program funds. Refunds will be made within 30 days of cancellation or withdrawal. Students who have completed 60% or less of the period of attendance shall receive a pro-rata refund.

If the student obtains a loan to pay for an educational program, the student will have the responsibility to repay the full amount of the loan plus interest, less the amount of any refund. If the student is eligible for a loan guaranteed by the federal or state government and the student defaults on the loan, both of the following may occur.

- 1. The federal or state government or a loan guarantee agency may take action against the student, including applying any income tax refund to which the person is entitled to reduce the balance owed on the loan; and
- 2. The student may not be eligible for any other federal student financial aid at another institution or other governmental financial assistance until the loan is repaid.

Delancey Street Academy charges no monies in any aspect and no student requires loans, grants or any financing during the duration of the institution. Thus a refund policy does not apply.

Student Name - Print		
Student Signature	Date	_
		_
School Official	Date	



DEFINITIONS

- "Number of Students Who Began the Program" means the number of students who began a program who were scheduled to complete the program within 100% of the published length within the reporting calendar year and excludes all students who cancelled during the cancellation period.
- "Students Available for Graduation" is the number of students who began the program minus the number of students who have died, been incarcerated, or been called to active military duty.
- "Number of On-time Graduates" is the number of students who completed the program within 100% of the published program length within the reporting calendar year.
- "On-Time Completion Rate" is the number of on-time graduates divided by the number of students available for graduation.
- "150% Graduates" is the number of students who completed the program within 150% of the program length (includes on time graduates).
- "150% Completion Rate" is the number of students who completed the program in the reported calendar year within 150% of the published program length, including ontime graduates, divided by the number of students available for graduation.
- "Graduates Available for Employment" means the number of graduates minus the number of graduates unavailable for employment.
- "Graduates Unavailable for Employment" means the graduates who, after graduation, die, become incarcerated, are called to active military duty, are international students that leave the United States or do not have a visa allowing employment in the United States, or are continuing their education in an accredited or bureau-approved postsecondary institution.
- "Graduates Employed in the Field" means graduates who beginning within six months after a student completes the applicable educational program are gainfully employed, whose employment has been reported, and for whom the institution has documented verification of employment for occupations for which the state requires passing an examination, the six months period begins after the announcement of the examination results for the first examination available after a student completes an applicable educational program.
- "Placement Rate Employed in the Field" is calculated by dividing the number of graduates gainfully employed in the field by the number of graduates available for employment.
- "Number of Graduates Taking Exam" is the number of graduates who took the first available exam in the reported calendar year
- "First Available Exam Date" is the date for the first available exam after a student completed a program.
- "Passage Rate" is calculated by dividing the number of graduates who passed the exam by the number of graduates who took the reported licensing exam.



- "Number Who Passed First Available Exam" is the number of graduates who took and passed the first available licensing exam after completing the program.
- "Salary" is as reported by graduate or graduates employer.
- "No Salary Information Reported" is the number of graduates for whom, after making reasonable attempts, the school was not able to obtain salary information.

Student's Initials: Date: _ Initial only after you have had sufficinformation.	ient time to read and understand the
any information you may have relating	for Private Postsecondary Education. Regardless of to completion rates, placement rates, starting this fact sheet contains the information as
satisfactorily answered by the institution Postsecondary Education at 2535 Capit	ording this fact sheet that have not been on may be directed to the Bureau for Private tol Oaks Drive, Suite 400, Sacramento, CA 95833, amber (888) 370-7589 or by fax (916) 263-1897.
Student Name - Print	
Student Signature	 Date
School Official	 Date



SCHOOL PERFORMANCE FACT SHEET

CALENDAR YEARS 2017-2018 Clerk Typing Skills-400 hours

On-Time Completion Rates (Graduation Rates), (Includes data for the two calendar years prior to reporting)

Calendar Year	Number of Students Who Began Program	Students Available for Graduation	Number of On Time Graduates	On-Time Completion Rate
2017	<u>2</u>	<u>2</u>	<u>2</u>	<u>100%</u>
2018	<u>0</u>	<u>0</u>	0	n/a

Student's Initials:	Date:
Initial only after y	ou have had sufficient time to read and understand the information.

Job Placement Rates (Includes data for the two calendar years prior to reporting).

Calendar Year	Number of Students Who Began Program	Number of Graduates	Graduates Available for Employment	Graduates Employed in the Field	Placement Rate % Employed in the Field
2017	<u>2</u>	<u>2</u>	<u>2</u>	<u>2</u>	<u>100%</u>
					n/a

You may obtain from the institution a list of the employment positions determined to be in the field for which a student received education and training through the administrative office at the Delancey Street Office Room 202.

Gainfully Employed Categories

Part—Time vs. Full-Time Employment (Includes data for the two calendar years prior to reporting)

Calendar Year	Graduates Employed in the Field 20-29 hours per week	Graduates Employed in the Field at least 30 hours per week	Total Graduates Employed in the Field
2017	<u>0</u>	<u>2</u>	<u>2</u>
2018	<u>0</u>	<u>0</u>	<u>0</u>



Single Positions vs. Concurrent Aggregated Position

Calendar Year	Graduates Employed in the Field in a Single Position	Graduates Employed in the Field in Concurrent Aggregated Positions	Total Graduates Employed in the Field
2017	<u>2</u>	<u>0</u>	<u>2</u>
2018	<u>0</u>	<u>0</u>	<u>0</u>

Self-Employed / Freelance Positions

Calendar Year	Graduates Employed who are Self- Employed or Working Freelance	Total Graduates Employed in the Field
2017	<u>0</u>	<u>2</u>
2018	<u>0</u>	<u>0</u>

Institutional Employment

Calendar Year	Graduates Employed in the Field who are Employed by the Institution, an Employer Owned by the Institution, or an Employer who Shares Ownership with the Institution	Total Graduates Employed in the Field
2017	<u>0</u>	<u>2</u>
2018	<u>0</u>	<u>0</u>


Student's Initials:	Date:
Initial only after you have had suff	icient time to read and understand the information



Salary and Wage Information (includes data for the two calendar years prior to reporting)

Calendar Year	Graduates Available for Employment	Graduates Employed in Field			Salary Not Reported
2017	2	2			2
2018	0	0			

A list of sources used To obtain this list, pl		•	ailable from the scho	ol.	
Students Initials: Date: Initial only after you have had sufficient time to read and understand the information.					
Cost of Education Pr	<u>ogram</u>				
Total charges for the Total charges may be	· -	-			
Total charges for the Total charges may be		, -			
Students Initials: Initial only after you		Date: time to read and u		mation.	
License Examination	ı Passage Rates				
Calendar Year	Number of Graduates in Calendar Year	Number of Graduates Taking Exam	Number Who Passed First Available Exam	Number Who Failed First Available Exam	Passage Rate
2017	Na	Na Na	Na	Na	Na
2018	Na	Na	Na	Na	Na
Licensure examination	on passage data is no	ot available from the	e state agency admin	istering the examina	ation. We are
unable to collect dat	•				
This program does n	ot require passage o	f state examination	•		
Students Initials:		Date:			
Initial only after you				mation.	
		Federal Stude	ent Loan Debt		
Students at the Dela U.S. Department of I	•				
Students Initials: Date: Initial only after you have had sufficient time to read and understand the information.					





STUDENTS RIGHT TO CANCEL:

The student has the right to cancel and obtain a refund of charges paid through attendance at the first class session, or the seventh day after enrollment, whichever is later. The student has the right to a full refund of all charges if he/she cancels this agreement by submitting a Delancey Street Academy drop or withdrawal form, handed in to the administration office prior to close of business on Monday of the second week of the session.

In addition, the student may withdraw from a course after instruction has started by submitting a drop or withdrawal form and receive a pro-rated refund for the unused portion of the tuition and other refundable charges if the student has completed 60% or less of the instruction. If the student has received federal student financial aid funds, the student is entitled to a refund of monies not paid from federal student financial aid program funds. Refunds will be made within 30 days of cancellation or withdrawal. Students who have completed 60% or less of the period of attendance shall receive a pro-rata refund.

If the student obtains a loan to pay for an educational program, the student will have the responsibility to repay the full amount of the loan plus interest, less the amount of any refund. If the student is eligible for a loan guaranteed by the federal or state government and the student defaults on the loan, both of the following may occur.

- 1. The federal or state government or a loan guarantee agency may take action against the student, including applying any income tax refund to which the person is entitled to reduce the balance owed on the loan; and
- 2. The student may not be eligible for any other federal student financial aid at another institution or other governmental financial assistance until the loan is repaid.

Delancey Street Academy charges no monies in any aspect and no student requires loans, grants or any financing during the duration of the institution. Thus a refund policy does not apply.

Student Name - Print		
Student Signature	Date	_
		_
School Official	Date	



DEFINITIONS

- "Number of Students Who Began the Program" means the number of students who began a program who were scheduled to complete the program within 100% of the published length within the reporting calendar year and excludes all students who cancelled during the cancellation period.
- "Students Available for Graduation" is the number of students who began the program minus the number of students who have died, been incarcerated, or been called to active military duty.
- "Number of On-time Graduates" is the number of students who completed the program within 100% of the published program length within the reporting calendar year.
- "On-Time Completion Rate" is the number of on-time graduates divided by the number of students available for graduation.
- "150% Graduates" is the number of students who completed the program within 150% of the program length (includes on time graduates).
- "150% Completion Rate" is the number of students who completed the program in the reported calendar year within 150% of the published program length, including ontime graduates, divided by the number of students available for graduation.
- "Graduates Available for Employment" means the number of graduates minus the number of graduates unavailable for employment.
- "Graduates Unavailable for Employment" means the graduates who, after graduation, die, become incarcerated, are called to active military duty, are international students that leave the United States or do not have a visa allowing employment in the United States, or are continuing their education in an accredited or bureau-approved postsecondary institution.
- "Graduates Employed in the Field" means graduates who beginning within six months after a student completes the applicable educational program are gainfully employed, whose employment has been reported, and for whom the institution has documented verification of employment for occupations for which the state requires passing an examination, the six months period begins after the announcement of the examination results for the first examination available after a student completes an applicable educational program.
- "Placement Rate Employed in the Field" is calculated by dividing the number of graduates gainfully employed in the field by the number of graduates available for employment.
- "Number of Graduates Taking Exam" is the number of graduates who took the first available exam in the reported calendar year
- "First Available Exam Date" is the date for the first available exam after a student completed a program.
- "Passage Rate" is calculated by dividing the number of graduates who passed the exam by the number of graduates who took the reported licensing exam.



- "Number Who Passed First Available Exam" is the number of graduates who took and passed the first available licensing exam after completing the program.
- "Salary" is as reported by graduate or graduates employer.
- "No Salary Information Reported" is the number of graduates for whom, after making reasonable attempts, the school was not able to obtain salary information.

Student's Initials: Date: _ Initial only after you have had sufficinformation.	ient time to read and understand the
any information you may have relating	for Private Postsecondary Education. Regardless of to completion rates, placement rates, starting this fact sheet contains the information as
satisfactorily answered by the institution Postsecondary Education at 2535 Capit	ording this fact sheet that have not been on may be directed to the Bureau for Private tol Oaks Drive, Suite 400, Sacramento, CA 95833, amber (888) 370-7589 or by fax (916) 263-1897.
Student Name - Print	
Student Signature	 Date
School Official	 Date



SCHOOL PERFORMANCE FACT SHEET

CALENDAR YEARS 2017-2018
Construction & Building Trades-700 hours

On-Time Completion Rates (Graduation Rates), (Includes data for the two calendar years prior to reporting)

Calendar Year	Number of Students Who Began Program	Students Available for Graduation	Number of On Time Graduates	On-Time Completion Rate
2017	<u>7</u>	<u>7</u>	<u>7</u>	<u>100%</u>
2018	<u>4</u>	<u>4</u>	<u>4</u>	<u>100%</u>

Student's Initials:	Date:
Initial only after you have ha	d sufficient time to read and understand the information.

Job Placement Rates (Includes data for the two calendar years prior to reporting).

Calendar Year	Number of Students Who Began Program	Number of Graduates	Graduates Available for Employment	Graduates Employed in the Field	Placement Rate % Employed in the Field
2017	<u>7</u>	<u>7</u>	<u>7</u>	<u>7</u>	<u>100%</u>
2018	4	4	4	4	100%

You may obtain from the institution a list of the employment positions determined to be in the field for which a student received education and training through the administrative office at the Delancey Street Office Room 202.

Gainfully Employed Categories

Part—Time vs. Full-Time Employment (Includes data for the two calendar years prior to reporting)

Calendar Year	Graduates Employed in the Field 20-29 hours per week	Graduates Employed in the Field at least 30 hours per week	Total Graduates Employed in the Field
2017	<u>0</u>	<u>7</u>	<u>7</u>
2018	<u>0</u>	4	<u>4</u>



Single Positions vs. Concurrent Aggregated Position

Calendar Year	Graduates Employed in the Field in a Single Position	Graduates Employed in the Field in Concurrent Aggregated Positions	Total Graduates Employed in the Field
2017	<u>7</u>	<u>0</u>	<u>7</u>
2018	<u>4</u>	<u>0</u>	<u>4</u>

Self-Employed / Freelance Positions

Calendar Year	Graduates Employed who are Self- Employed or Working Freelance	Total Graduates Employed in the Field
2017	<u>0</u>	<u>7</u>
2018	<u>0</u>	<u>4</u>

Institutional Employment

Calendar Year	Graduates Employed in the Field who are Employed by the Institution, an Employer Owned by the Institution, or an Employer who Shares Ownership with the Institution	Total Graduates Employed in the Field
2017	<u>0</u>	<u>7</u>
2018	<u>0</u>	<u>4</u>

Student's Initials:	Date:
Initial only after you have had suff	icient time to read and understand the information



Salary and Wage Information (includes data for the two calendar years prior to reporting)

Calendar Year	Graduates Available for Employment	Graduates Employed in Field	\$40,001- \$45,000	\$60,001- \$65,000	\$75,000 or more		Salary Not Reported
2017	7	7	3	1	1		2
2018	4	4					4

To obtain this list, pl		•	mable from the scho	OI.		
Students Initials: Date: Initial only after you have had sufficient time to read and understand the information.						
Cost of Education Pr	ogram_					
Total charges for the Total charges may be	. •					
Total charges for the Total charges may be	. •					
Students Initials:		Date:				
Initial only after you	have had sufficient	time to read and u	nderstand the infori	mation.		
License Examination	ı Passage Rates					
	Number of	Number of	Number Who	Number Who		
Calendar Year	Graduates in Calendar Year	Graduates Taking Exam	Passed First Available Exam	Failed First Available Exam	Passage Rate	
2017	Na	Na	Na	Na	Na	
2018	Na	Na	Na	Na	Na	
Licensure examination		ot available from the	e state agency admin	istering the examina	ation. We are	
unable to collect dat	-					
This program does n	ot require passage o	of state examination.	•			
Students Initials:		Date:				
Initial only after you	have had sufficient	time to read and u	nderstand the infor	mation.		
		Federal Stude	ent Loan Debt			
Students at the Dela U.S. Department of I	-	-				
Students Initials:	 have had sufficient	Date:	 nderstand the inform	mation.		



STUDENTS RIGHT TO CANCEL:

The student has the right to cancel and obtain a refund of charges paid through attendance at the first class session, or the seventh day after enrollment, whichever is later. The student has the right to a full refund of all charges if he/she cancels this agreement by submitting a Delancey Street Academy drop or withdrawal form, handed in to the administration office prior to close of business on Monday of the second week of the session.

In addition, the student may withdraw from a course after instruction has started by submitting a drop or withdrawal form and receive a pro-rated refund for the unused portion of the tuition and other refundable charges if the student has completed 60% or less of the instruction. If the student has received federal student financial aid funds, the student is entitled to a refund of monies not paid from federal student financial aid program funds. Refunds will be made within 30 days of cancellation or withdrawal. Students who have completed 60% or less of the period of attendance shall receive a pro-rata refund.

If the student obtains a loan to pay for an educational program, the student will have the responsibility to repay the full amount of the loan plus interest, less the amount of any refund. If the student is eligible for a loan guaranteed by the federal or state government and the student defaults on the loan, both of the following may occur.

- 1. The federal or state government or a loan guarantee agency may take action against the student, including applying any income tax refund to which the person is entitled to reduce the balance owed on the loan; and
- 2. The student may not be eligible for any other federal student financial aid at another institution or other governmental financial assistance until the loan is repaid.

Delancey Street Academy charges no monies in any aspect and no student requires loans, grants or any financing during the duration of the institution. Thus a refund policy does not apply.

Student Name - Print		
Student Signature	Date	
School Official	Date	



DEFINITIONS

- "Number of Students Who Began the Program" means the number of students who began a program who were scheduled to complete the program within 100% of the published length within the reporting calendar year and excludes all students who cancelled during the cancellation period.
- "Students Available for Graduation" is the number of students who began the program minus the number of students who have died, been incarcerated, or been called to active military duty.
- "Number of On-time Graduates" is the number of students who completed the program within 100% of the published program length within the reporting calendar year.
- "On-Time Completion Rate" is the number of on-time graduates divided by the number of students available for graduation.
- "150% Graduates" is the number of students who completed the program within 150% of the program length (includes on time graduates).
- "150% Completion Rate" is the number of students who completed the program in the reported calendar year within 150% of the published program length, including ontime graduates, divided by the number of students available for graduation.
- "Graduates Available for Employment" means the number of graduates minus the number of graduates unavailable for employment.
- "Graduates Unavailable for Employment" means the graduates who, after graduation, die, become incarcerated, are called to active military duty, are international students that leave the United States or do not have a visa allowing employment in the United States, or are continuing their education in an accredited or bureau-approved postsecondary institution.
- "Graduates Employed in the Field" means graduates who beginning within six months after a student completes the applicable educational program are gainfully employed, whose employment has been reported, and for whom the institution has documented verification of employment for occupations for which the state requires passing an examination, the six months period begins after the announcement of the examination results for the first examination available after a student completes an applicable educational program.
- "Placement Rate Employed in the Field" is calculated by dividing the number of graduates gainfully employed in the field by the number of graduates available for employment.
- "Number of Graduates Taking Exam" is the number of graduates who took the first available exam in the reported calendar year
- "First Available Exam Date" is the date for the first available exam after a student completed a program.
- "Passage Rate" is calculated by dividing the number of graduates who passed the exam by the number of graduates who took the reported licensing exam.



- "Number Who Passed First Available Exam" is the number of graduates who took and passed the first available licensing exam after completing the program.
- "Salary" is as reported by graduate or graduates employer.
- "No Salary Information Reported" is the number of graduates for whom, after making reasonable attempts, the school was not able to obtain salary information.

Student's Initials: Date: Initial only after you have had sufficient information.	
This fact sheet is filed with the Bureau for P any information you may have relating to co salaries, or license exam passage rates, this calculated pursuant to state law.	1
Any questions a student may have regarding satisfactorily answered by the institution made Postsecondary Education at 2535 Capitol Oswww.bppe.ca.gov, toll-free telephone number	ay be directed to the Bureau for Private aks Drive, Suite 400, Sacramento, CA 95833,
Student Name - Print	
Student Signature	 Date
School Official	 Date



SCHOOL PERFORMANCE FACT SHEET

CALENDAR YEARS 2017-2018 Cooking-700 hours

On-Time Completion Rates (Graduation Rates), (Includes data for the two calendar years prior to reporting)

Calendar Year	Number of Students Who Began Program	Students Available for Graduation	Number of On Time Graduates	On-Time Completion Rate
2017	<u>3</u>	<u>3</u>	<u>3</u>	<u>100%</u>
2018	<u>2</u>	<u>2</u>	<u>2</u>	<u>100%</u>

Student's Initials:	Date:
Initial only after you have had	sufficient time to read and understand the information.

Job Placement Rates (Includes data for the two calendar years prior to reporting).

Calendar Year	Number of Students Who Began Program	Number of Graduates	Graduates Available for Employment	Graduates Employed in the Field	Placement Rate % Employed in the Field
2017	<u>3</u>	<u>3</u>	<u>3</u>	<u>3</u>	<u>100%</u>
2018	2	2	2	2	100%

You may obtain from the institution a list of the employment positions determined to be in the field for which a student received education and training through the administrative office at the Delancey Street Office Room 202.

Gainfully Employed Categories

Part—Time vs. Full-Time Employment (Includes data for the two calendar years prior to reporting)

Calendar Year	Graduates Employed in the Field 20-29 hours per week	Graduates Employed in the Field at least 30 hours per week	Total Graduates Employed in the Field
2017	<u>0</u>	<u>3</u>	<u>3</u>
2018	<u>0</u>	<u>2</u>	<u>2</u>



Single Positions vs. Concurrent Aggregated Position

Calendar Year	Graduates Employed in the Field in a Single Position	Graduates Employed in the Field in Concurrent Aggregated Positions	Total Graduates Employed in the Field
2017	<u>3</u>	<u>0</u>	<u>3</u>
2018	2	<u>0</u>	2

Self-Employed / Freelance Positions

Calendar Year	Graduates Employed who are Self- Employed or Working Freelance	Total Graduates Employed in the Field
2017	<u>o</u>	<u>3</u>
2018	<u>0</u>	<u>2</u>

Institutional Employment

Calendar Year	Graduates Employed in the Field who are Employed by the Institution, an Employer Owned by the Institution, or an Employer who Shares Ownership with the Institution	Total Graduates Employed in the Field
2017	<u>0</u>	<u>3</u>
2018	<u>0</u>	<u>2</u>

Student's Initials:	Date:
Initial only after you have had suff	icient time to read and understand the information



Salary and Wage Information (includes data for the two calendar years prior to reporting)

Calendar Year	Graduates Available for Employment	Graduates Employed in Field			Salary Not Reported
2017	3	3			3
2018	2	2			2

A list of sources used To obtain this list, pl	d to substantiate sala lease ask an institutio	•		ol.		
Students Initials: Date: Initial only after you have had sufficient time to read and understand the information.						
Cost of Education P	<u>rogram</u>					
Total charges for the program for students completing on time in 2017: \$0 Total charges may be higher for students that do not complete on time.						
-	e program for studen e higher for students					
Students Initials: Initial only after you	 u have had sufficient	Date: time to read and u		mation.		
License Examination	n Passage Rates					
Calendar Year	Number of Graduates in Calendar Year	Number of Graduates Taking Exam	Number Who Passed First Available Exam	Number Who Failed First Available Exam	Passage Rate	
2017	Na	Na	Na	Na	Na	
2018	Na	Na	Na	Na	Na	
Licensure examination passage data is not available from the state agency administering the examination. We are						
unable to collect dat	•					
This program does n	ot require passage o	f state examination				
Students Initials:		Date:				
 _	u have had sufficient			mation.		
<u>Federal Student Loan Debt</u>						
	incey Street Academ Education criteria tha					
Students Initials: Date: Initial only after you have had sufficient time to read and understand the information.						



STUDENTS RIGHT TO CANCEL:

The student has the right to cancel and obtain a refund of charges paid through attendance at the first class session, or the seventh day after enrollment, whichever is later. The student has the right to a full refund of all charges if he/she cancels this agreement by submitting a Delancey Street Academy drop or withdrawal form, handed in to the administration office prior to close of business on Monday of the second week of the session.

In addition, the student may withdraw from a course after instruction has started by submitting a drop or withdrawal form and receive a pro-rated refund for the unused portion of the tuition and other refundable charges if the student has completed 60% or less of the instruction. If the student has received federal student financial aid funds, the student is entitled to a refund of monies not paid from federal student financial aid program funds. Refunds will be made within 30 days of cancellation or withdrawal. Students who have completed 60% or less of the period of attendance shall receive a pro-rata refund.

If the student obtains a loan to pay for an educational program, the student will have the responsibility to repay the full amount of the loan plus interest, less the amount of any refund. If the student is eligible for a loan guaranteed by the federal or state government and the student defaults on the loan, both of the following may occur.

- 1. The federal or state government or a loan guarantee agency may take action against the student, including applying any income tax refund to which the person is entitled to reduce the balance owed on the loan; and
- 2. The student may not be eligible for any other federal student financial aid at another institution or other governmental financial assistance until the loan is repaid.

Delancey Street Academy charges no monies in any aspect and no student requires loans, grants or any financing during the duration of the institution. Thus a refund policy does not apply.

Student Name - Print		
Student Signature	 Date	
School Official	 Date	



DEFINITIONS

- "Number of Students Who Began the Program" means the number of students who began a program who were scheduled to complete the program within 100% of the published length within the reporting calendar year and excludes all students who cancelled during the cancellation period.
- "Students Available for Graduation" is the number of students who began the program minus the number of students who have died, been incarcerated, or been called to active military duty.
- "Number of On-time Graduates" is the number of students who completed the program within 100% of the published program length within the reporting calendar year.
- "On-Time Completion Rate" is the number of on-time graduates divided by the number of students available for graduation.
- "150% Graduates" is the number of students who completed the program within 150% of the program length (includes on time graduates).
- "150% Completion Rate" is the number of students who completed the program in the reported calendar year within 150% of the published program length, including ontime graduates, divided by the number of students available for graduation.
- "Graduates Available for Employment" means the number of graduates minus the number of graduates unavailable for employment.
- "Graduates Unavailable for Employment" means the graduates who, after graduation, die, become incarcerated, are called to active military duty, are international students that leave the United States or do not have a visa allowing employment in the United States, or are continuing their education in an accredited or bureau-approved postsecondary institution.
- "Graduates Employed in the Field" means graduates who beginning within six months after a student completes the applicable educational program are gainfully employed, whose employment has been reported, and for whom the institution has documented verification of employment for occupations for which the state requires passing an examination, the six months period begins after the announcement of the examination results for the first examination available after a student completes an applicable educational program.
- "Placement Rate Employed in the Field" is calculated by dividing the number of graduates gainfully employed in the field by the number of graduates available for employment.
- "Number of Graduates Taking Exam" is the number of graduates who took the first available exam in the reported calendar year
- "First Available Exam Date" is the date for the first available exam after a student completed a program.
- "Passage Rate" is calculated by dividing the number of graduates who passed the exam by the number of graduates who took the reported licensing exam.



- "Number Who Passed First Available Exam" is the number of graduates who took and passed the first available licensing exam after completing the program.
- "Salary" is as reported by graduate or graduates employer.
- "No Salary Information Reported" is the number of graduates for whom, after making reasonable attempts, the school was not able to obtain salary information.

Student's Initials: Date: Initial only after you have had sufficient information.	
This fact sheet is filed with the Bureau for lany information you may have relating to calculated pursuant to state law.	1
· · · · · · · · · · · · · · · · · · ·	_
Student Name - Print	
Student Signature	Date
School Official	 Date



SCHOOL PERFORMANCE FACT SHEET

CALENDAR YEARS 2017-2018
Culinary Arts & Hospitality-400 hours

On-Time Completion Rates (Graduation Rates), (Includes data for the two calendar years prior to reporting)

Calendar Year	Number of Students Who Began Program	Students Available for Graduation	Number of On Time Graduates	On-Time Completion Rate
2017	<u>7</u>	<u>7</u>	<u>7</u>	<u>100%</u>
2018	<u>4</u>	<u>4</u>	<u>4</u>	<u>100%</u>

Student's Initials:	Date:	
Initial only after you have had suf	ficient time to read and understand the information.	

Job Placement Rates (Includes data for the two calendar years prior to reporting).

Calendar Year	Number of Students Who Began Program	Number of Graduates	Graduates Available for Employment	Graduates Employed in the Field	Placement Rate % Employed in the Field
2017	<u>7</u>	<u>7</u>	<u>7</u>	<u>7</u>	<u>100%</u>
2018	4	4	4	4	100%

You may obtain from the institution a list of the employment positions determined to be in the field for which a student received education and training through the administrative office at the Delancey Street Office Room 202.

Gainfully Employed Categories

Part—Time vs. Full-Time Employment (Includes data for the two calendar years prior to reporting)

Calendar Year	Graduates Employed in the Field 20-29 hours per week	Graduates Employed in the Field at least 30 hours per week	Total Graduates Employed in the Field
2017	<u>0</u>	<u>7</u>	<u>7</u>
2018	<u>0</u>	4	<u>4</u>



Single Positions vs. Concurrent Aggregated Position

Calendar Year	Graduates Employed in the Field in a Single Position	Graduates Employed in the Field in Concurrent Aggregated Positions	Total Graduates Employed in the Field
2017	<u>7</u>	<u>0</u>	<u>7</u>
2018	<u>4</u>	<u>0</u>	<u>4</u>

Self-Employed / Freelance Positions

Calendar Year	Graduates Employed who are Self- Employed or Working Freelance	Total Graduates Employed in the Field
2017	<u>0</u>	<u>7</u>
2018	<u>0</u>	<u>4</u>

Institutional Employment

Calendar Year	Graduates Employed in the Field who are Employed by the Institution, an Employer Owned by the Institution, or an Employer who Shares Ownership with the Institution	Total Graduates Employed in the Field
2017	<u>0</u>	<u>7</u>
2018	<u>0</u>	4

Student's Initials:	Date:
Initial only after you have had suff	icient time to read and understand the information



Salary and Wage Information (includes data for the two calendar years prior to reporting)

A list of sources used to substantiate salary disclosures is available from the school.

To obtain this list, please ask an institutional representative.

Calendar Year	Graduates Available for Employment	Graduates Employed in Field	\$60,001- \$65,000			Salary Not Reported
2017	7	7				7
2018	4	4	1			3

Students Initials: Date: Initial only after you have had sufficient time to read and understand the information.						
Cost of Education P	rogram_					
Total charges for the Total charges may b						
Total charges for the Total charges may b						
Students Initials: Initial only after you		Date: t time to read and u		mation.		
License Examination	n Passage Rates					
Calendar Year	Number of Graduates in Calendar Year	Number of Graduates Taking Exam	Number Who Passed First Available Exam	Number Who Failed First Available Exam	Passage Rate	
2017	Na	Na	Na	Na	Na	
2018	Na	Na	Na	Na	Na	
Licensure examinati unable to collect dat This program does n	ta from # graduates.			istering the examina	ation. We are	
Students Initials: Date: Initial only after you have had sufficient time to read and understand the information.						
<u>Federal Student Loan Debt</u>						
Students at the Delancey Street Academy are not eligible for federal student loans. This institution does not meet the U.S. Department of Education criteria that would allow its students to participate in federal student aid programs.						
Students Initials: Initial only after you		Date: t time to read and u		mation.		
			2			



Delancey Street Academy 600 The Embarcadero, San Francisco, CA 94107 (415) 957-9800 www.delanceystreetfoundation.org

STUDENTS RIGHT TO CANCEL:

The student has the right to cancel and obtain a refund of charges paid through attendance at the first class session, or the seventh day after enrollment, whichever is later. The student has the right to a full refund of all charges if he/she cancels this agreement by submitting a Delancey Street Academy drop or withdrawal form, handed in to the administration office prior to close of business on Monday of the second week of the session.

In addition, the student may withdraw from a course after instruction has started by submitting a drop or withdrawal form and receive a pro-rated refund for the unused portion of the tuition and other refundable charges if the student has completed 60% or less of the instruction. If the student has received federal student financial aid funds, the student is entitled to a refund of monies not paid from federal student financial aid program funds. Refunds will be made within 30 days of cancellation or withdrawal. Students who have completed 60% or less of the period of attendance shall receive a pro-rata refund.

If the student obtains a loan to pay for an educational program, the student will have the responsibility to repay the full amount of the loan plus interest, less the amount of any refund. If the student is eligible for a loan guaranteed by the federal or state government and the student defaults on the loan, both of the following may occur.

- 1. The federal or state government or a loan guarantee agency may take action against the student, including applying any income tax refund to which the person is entitled to reduce the balance owed on the loan; and
- 2. The student may not be eligible for any other federal student financial aid at another institution or other governmental financial assistance until the loan is repaid.

Delancey Street Academy charges no monies in any aspect and no student requires loans, grants or any financing during the duration of the institution. Thus a refund policy does not apply.

Student Name - Print		
Student Signature	Date	
School Official	Date	



DEFINITIONS

- "Number of Students Who Began the Program" means the number of students who began a program who were scheduled to complete the program within 100% of the published length within the reporting calendar year and excludes all students who cancelled during the cancellation period.
- "Students Available for Graduation" is the number of students who began the program minus the number of students who have died, been incarcerated, or been called to active military duty.
- "Number of On-time Graduates" is the number of students who completed the program within 100% of the published program length within the reporting calendar year.
- "On-Time Completion Rate" is the number of on-time graduates divided by the number of students available for graduation.
- "150% Graduates" is the number of students who completed the program within 150% of the program length (includes on time graduates).
- "150% Completion Rate" is the number of students who completed the program in the reported calendar year within 150% of the published program length, including ontime graduates, divided by the number of students available for graduation.
- "Graduates Available for Employment" means the number of graduates minus the number of graduates unavailable for employment.
- "Graduates Unavailable for Employment" means the graduates who, after graduation, die, become incarcerated, are called to active military duty, are international students that leave the United States or do not have a visa allowing employment in the United States, or are continuing their education in an accredited or bureau-approved postsecondary institution.
- "Graduates Employed in the Field" means graduates who beginning within six months after a student completes the applicable educational program are gainfully employed, whose employment has been reported, and for whom the institution has documented verification of employment for occupations for which the state requires passing an examination, the six months period begins after the announcement of the examination results for the first examination available after a student completes an applicable educational program.
- "Placement Rate Employed in the Field" is calculated by dividing the number of graduates gainfully employed in the field by the number of graduates available for employment.
- "Number of Graduates Taking Exam" is the number of graduates who took the first available exam in the reported calendar year
- "First Available Exam Date" is the date for the first available exam after a student completed a program.
- "Passage Rate" is calculated by dividing the number of graduates who passed the exam by the number of graduates who took the reported licensing exam.



Delancey Street Academy 600 The Embarcadero, San Francisco, CA 94107 (415) 957-9800 www.delanceystreetfoundation.org

- "Number Who Passed First Available Exam" is the number of graduates who took and passed the first available licensing exam after completing the program.
- "Salary" is as reported by graduate or graduates employer.
- "No Salary Information Reported" is the number of graduates for whom, after making reasonable attempts, the school was not able to obtain salary information.

Student's Initials: Date: _ Initial only after you have had sufficinformation.	ient time to read and understand the
any information you may have relating	for Private Postsecondary Education. Regardless of to completion rates, placement rates, starting this fact sheet contains the information as
satisfactorily answered by the institution Postsecondary Education at 2535 Capit	ording this fact sheet that have not been on may be directed to the Bureau for Private tol Oaks Drive, Suite 400, Sacramento, CA 95833, amber (888) 370-7589 or by fax (916) 263-1897.
Student Name - Print	
Student Signature	 Date
School Official	 Date



SCHOOL PERFORMANCE FACT SHEET

CALENDAR YEARS 2017-2018 Food Service I-400 hours

On-Time Completion Rates (Graduation Rates), (Includes data for the two calendar years prior to reporting)

Calendar Year	Number of Students Who Began Program	Students Available for Graduation	Number of On Time Graduates	On-Time Completion Rate
2017	<u>1</u>	<u>1</u>	<u>1</u>	<u>100%</u>
2018	0	0	0	n/a

Student's Initials:	Date:
Initial only after you hav	e had sufficient time to read and understand the information.

Job Placement Rates (Includes data for the two calendar years prior to reporting).

Calendar Year	Number of Students Who Began Program	Number of Graduates	Graduates Available for Employment	Graduates Employed in the Field	Placement Rate % Employed in the Field
2017	<u>1</u>	<u>1</u>	<u>1</u>	<u>1</u>	<u>100%</u>
2018	0	0	0	0	n/a

You may obtain from the institution a list of the employment positions determined to be in the field for which a student received education and training through the administrative office at the Delancey Street Office Room 202.

Gainfully Employed Categories

Part—Time vs. Full-Time Employment (Includes data for the two calendar years prior to reporting)

Calendar Year	Graduates Employed in the Field 20-29 hours per week	Graduates Employed in the Field at least 30 hours per week	Total Graduates Employed in the Field
2017	<u>0</u>	<u>1</u>	<u>1</u>
2018	<u>0</u>	<u>0</u>	<u>0</u>



Single Positions vs. Concurrent Aggregated Position

Calendar Year	Graduates Employed in the Field in a Single Position	Graduates Employed in the Field in Concurrent Aggregated Positions	Total Graduates Employed in the Field
2017	<u>1</u>	<u>0</u>	<u>1</u>
2018	<u>0</u>	<u>0</u>	<u>0</u>

Self-Employed / Freelance Positions

Calendar Year	Graduates Employed who are Self- Employed or Working Freelance	Total Graduates Employed in the Field
2017	<u>o</u>	<u>1</u>
2018	<u>0</u>	<u>0</u>

Institutional Employment

Calendar Year	Graduates Employed in the Field who are Employed by the Institution, an Employer Owned by the Institution, or an Employer who Shares Ownership with the Institution	Total Graduates Employed in the Field
2017	<u>0</u>	<u>1</u>
2018	<u>0</u>	<u>0</u>


Student's Initials:	Date:
Initial only after you have had suff	icient time to read and understand the information



Salary and Wage Information (includes data for the two calendar years prior to reporting)

Calendar Year	Graduates Available for Employment	Graduates Employed in Field			Salary Not Reported
2017	1	1			1
2018	0	0			n/a

A list of sources used to substantiate salary disclosures is available from the school. To obtain this list, please ask an institutional representative.								
Students Initials: Date: Initial only after you have had sufficient time to read and understand the information.								
Cost of Education Pr	Cost of Education Program							
Total charges for the program for students completing on time in 2017: \$0 Total charges may be higher for students that do not complete on time.								
Total charges for the Total charges may be								
Students Initials: Date: Initial only after you have had sufficient time to read and understand the information.								
License Examination	Passage Rates							
Calendar Year	Number of Graduates in Calendar Year	Number of Graduates Taking Exam	Number Who Passed First Available Exam	Number Who Failed First Available Exam	Passage Rate			
2017	Na	Na	Na Na	Na	Na			
2018	Na	Na	Na	Na	Na			
Licensure examination	on passage data is no	ot available from the	state agency admin	istering the examina	ation. We are			
unable to collect dat	a from # graduates.							
This program does n	ot require passage o	of state examination.						
Students Initials:		Date:						
Initial only after you				mation.				
Federal Student Loan Debt								
Students at the Delancey Street Academy are not eligible for federal student loans. This institution does not meet the U.S. Department of Education criteria that would allow its students to participate in federal student aid programs.								
Students Initials: Date: Initial only after you have had sufficient time to read and understand the information.								





STUDENTS RIGHT TO CANCEL:

The student has the right to cancel and obtain a refund of charges paid through attendance at the first class session, or the seventh day after enrollment, whichever is later. The student has the right to a full refund of all charges if he/she cancels this agreement by submitting a Delancey Street Academy drop or withdrawal form, handed in to the administration office prior to close of business on Monday of the second week of the session.

In addition, the student may withdraw from a course after instruction has started by submitting a drop or withdrawal form and receive a pro-rated refund for the unused portion of the tuition and other refundable charges if the student has completed 60% or less of the instruction. If the student has received federal student financial aid funds, the student is entitled to a refund of monies not paid from federal student financial aid program funds. Refunds will be made within 30 days of cancellation or withdrawal. Students who have completed 60% or less of the period of attendance shall receive a pro-rata refund.

If the student obtains a loan to pay for an educational program, the student will have the responsibility to repay the full amount of the loan plus interest, less the amount of any refund. If the student is eligible for a loan guaranteed by the federal or state government and the student defaults on the loan, both of the following may occur.

- 1. The federal or state government or a loan guarantee agency may take action against the student, including applying any income tax refund to which the person is entitled to reduce the balance owed on the loan; and
- 2. The student may not be eligible for any other federal student financial aid at another institution or other governmental financial assistance until the loan is repaid.

Delancey Street Academy charges no monies in any aspect and no student requires loans, grants or any financing during the duration of the institution. Thus a refund policy does not apply.

Student Name - Print		
Student Signature	Date	_
		_
School Official	Date	



DEFINITIONS

- "Number of Students Who Began the Program" means the number of students who began a program who were scheduled to complete the program within 100% of the published length within the reporting calendar year and excludes all students who cancelled during the cancellation period.
- "Students Available for Graduation" is the number of students who began the program minus the number of students who have died, been incarcerated, or been called to active military duty.
- "Number of On-time Graduates" is the number of students who completed the program within 100% of the published program length within the reporting calendar year.
- "On-Time Completion Rate" is the number of on-time graduates divided by the number of students available for graduation.
- "150% Graduates" is the number of students who completed the program within 150% of the program length (includes on time graduates).
- "150% Completion Rate" is the number of students who completed the program in the reported calendar year within 150% of the published program length, including ontime graduates, divided by the number of students available for graduation.
- "Graduates Available for Employment" means the number of graduates minus the number of graduates unavailable for employment.
- "Graduates Unavailable for Employment" means the graduates who, after graduation, die, become incarcerated, are called to active military duty, are international students that leave the United States or do not have a visa allowing employment in the United States, or are continuing their education in an accredited or bureau-approved postsecondary institution.
- "Graduates Employed in the Field" means graduates who beginning within six months after a student completes the applicable educational program are gainfully employed, whose employment has been reported, and for whom the institution has documented verification of employment for occupations for which the state requires passing an examination, the six months period begins after the announcement of the examination results for the first examination available after a student completes an applicable educational program.
- "Placement Rate Employed in the Field" is calculated by dividing the number of graduates gainfully employed in the field by the number of graduates available for employment.
- "Number of Graduates Taking Exam" is the number of graduates who took the first available exam in the reported calendar year
- "First Available Exam Date" is the date for the first available exam after a student completed a program.
- "Passage Rate" is calculated by dividing the number of graduates who passed the exam by the number of graduates who took the reported licensing exam.



Delancey Street Academy 600 The Embarcadero, San Francisco, CA 94107 (415) 957-9800 www.delanceystreetfoundation.org

- "Number Who Passed First Available Exam" is the number of graduates who took and passed the first available licensing exam after completing the program.
- "Salary" is as reported by graduate or graduates employer.
- "No Salary Information Reported" is the number of graduates for whom, after making reasonable attempts, the school was not able to obtain salary information.

Student's Initials: Date: _ Initial only after you have had sufficinformation.	ient time to read and understand the
any information you may have relating	for Private Postsecondary Education. Regardless of to completion rates, placement rates, starting this fact sheet contains the information as
satisfactorily answered by the institution Postsecondary Education at 2535 Capit	ording this fact sheet that have not been on may be directed to the Bureau for Private tol Oaks Drive, Suite 400, Sacramento, CA 95833, amber (888) 370-7589 or by fax (916) 263-1897.
Student Name - Print	
Student Signature	 Date
School Official	 Date



SCHOOL PERFORMANCE FACT SHEET

CALENDAR YEARS 2017-2018 Janitorial-400 hours

On-Time Completion Rates (Graduation Rates), (Includes data for the two calendar years prior to reporting)

Calendar Year	Number of Students Who Began Program	Students Available for Graduation	Number of On Time Graduates	On-Time Completion Rate
2017	<u>2</u>	<u>2</u>	<u>2</u>	100%
2018	0	0	0	n/a

Student's Initials:	Date:
Initial only after you have had sufficie	ent time to read and understand the information.

Job Placement Rates (Includes data for the two calendar years prior to reporting).

Calendar Year	Number of Students Who Began Program	Number of Graduates	Graduates Available for Employment	Graduates Employed in the Field	Placement Rate % Employed in the Field
2017	<u>2</u>	<u>2</u>	<u>2</u>	<u>2</u>	<u>100%</u>
2018	0	0	0	0	n/a

You may obtain from the institution a list of the employment positions determined to be in the field for which a student received education and training through the administrative office at the Delancey Street Office Room 202.

Gainfully Employed Categories

Part—Time vs. Full-Time Employment (Includes data for the two calendar years prior to reporting)

Calendar Year	Graduates Employed in the Field 20-29 hours per week	Graduates Employed in the Field at least 30 hours per week	Total Graduates Employed in the Field
2017	<u>0</u>	<u>2</u>	<u>2</u>
2018	<u>0</u>	<u>0</u>	<u>0</u>



Single Positions vs. Concurrent Aggregated Position

Calendar Year	Graduates Employed in the Field in a Single Position	Graduates Employed in the Field in Concurrent Aggregated Positions	Total Graduates Employed in the Field
2017	<u>2</u>	<u>0</u>	<u>2</u>
2018	<u>0</u>	<u>0</u>	<u>0</u>

Self-Employed / Freelance Positions

Calendar Year	Graduates Employed who are Self- Employed or Working Freelance	Total Graduates Employed in the Field
2017	<u>0</u>	<u>2</u>
2018	<u>0</u>	<u>0</u>

Institutional Employment

Calendar Year	Graduates Employed in the Field who are Employed by the Institution, an Employer Owned by the Institution, or an Employer who Shares Ownership with the Institution	Total Graduates Employed in the Field
2017	<u>0</u>	<u>2</u>
2018	<u>0</u>	<u>0</u>

Student's Initials:	Date:
Initial only after you have had suff	icient time to read and understand the information

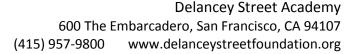


Salary and Wage Information (includes data for the two calendar years prior to reporting)

A list of sources used to substantiate salary disclosures is available from the school.

Calendar Year	Graduates Available for Employment	Graduates Employed in Field			Salary Not Reported
2017	2	2			2
2018	0	0			na

To obtain this list, pl	lease ask an instituti	onal representative.			
Students Initials:		Date:			
Initial only after you	u have had sufficien	t time to read and u	nderstand the infor	mation.	
Cost of Education P	<u>rogram</u>				
Total charges for the Total charges may b	. •				
Total charges for the Total charges may b					
Students Initials:		Date:			
Initial only after you	u have had sufficient	t time to read and u	nderstand the infor	mation.	
License Examination	n Passage Rates				
Calendar Year	Number of Graduates in Calendar Year	Number of Graduates Taking Exam	Number Who Passed First Available Exam	Number Who Failed First Available Exam	Passage Rate
2017	Na	Na	Na	Na	Na
2018	Na	Na	Na	Na	Na
			e state agency admin	istering the examina	ation. We are
unable to collect da	•				
This program does n	not require passage o	of state examination	•		
Students Initials:		Date:			
Initial only after you	u have had sufficien	t time to read and u	nderstand the infor	mation.	
		Federal Stude	ent Loan Debt		
	•		federal student loar udents to participate		
Students Initials:		Date:			
Initial only after you	u have had sufficient	t time to read and u	nderstand the infor	mation.	
			3		





STUDENTS RIGHT TO CANCEL:

The student has the right to cancel and obtain a refund of charges paid through attendance at the first class session, or the seventh day after enrollment, whichever is later. The student has the right to a full refund of all charges if he/she cancels this agreement by submitting a Delancey Street Academy drop or withdrawal form, handed in to the administration office prior to close of business on Monday of the second week of the session.

In addition, the student may withdraw from a course after instruction has started by submitting a drop or withdrawal form and receive a pro-rated refund for the unused portion of the tuition and other refundable charges if the student has completed 60% or less of the instruction. If the student has received federal student financial aid funds, the student is entitled to a refund of monies not paid from federal student financial aid program funds. Refunds will be made within 30 days of cancellation or withdrawal. Students who have completed 60% or less of the period of attendance shall receive a pro-rata refund.

If the student obtains a loan to pay for an educational program, the student will have the responsibility to repay the full amount of the loan plus interest, less the amount of any refund. If the student is eligible for a loan guaranteed by the federal or state government and the student defaults on the loan, both of the following may occur.

- 1. The federal or state government or a loan guarantee agency may take action against the student, including applying any income tax refund to which the person is entitled to reduce the balance owed on the loan; and
- 2. The student may not be eligible for any other federal student financial aid at another institution or other governmental financial assistance until the loan is repaid.


Delancey Street Academy charges no monies in any aspect and no student requires loans, grants or any financing during the duration of the institution. Thus a refund policy does not apply.

Student Name - Print	
Student Signature	Date
School Official	



DEFINITIONS

- "Number of Students Who Began the Program" means the number of students who began a program who were scheduled to complete the program within 100% of the published length within the reporting calendar year and excludes all students who cancelled during the cancellation period.
- "Students Available for Graduation" is the number of students who began the program minus the number of students who have died, been incarcerated, or been called to active military duty.
- "Number of On-time Graduates" is the number of students who completed the program within 100% of the published program length within the reporting calendar year.
- "On-Time Completion Rate" is the number of on-time graduates divided by the number of students available for graduation.
- "150% Graduates" is the number of students who completed the program within 150% of the program length (includes on time graduates).
- "150% Completion Rate" is the number of students who completed the program in the reported calendar year within 150% of the published program length, including ontime graduates, divided by the number of students available for graduation.
- "Graduates Available for Employment" means the number of graduates minus the number of graduates unavailable for employment.
- "Graduates Unavailable for Employment" means the graduates who, after graduation, die, become incarcerated, are called to active military duty, are international students that leave the United States or do not have a visa allowing employment in the United States, or are continuing their education in an accredited or bureau-approved postsecondary institution.
- "Graduates Employed in the Field" means graduates who beginning within six months after a student completes the applicable educational program are gainfully employed, whose employment has been reported, and for whom the institution has documented verification of employment for occupations for which the state requires passing an examination, the six months period begins after the announcement of the examination results for the first examination available after a student completes an applicable educational program.
- "Placement Rate Employed in the Field" is calculated by dividing the number of graduates gainfully employed in the field by the number of graduates available for employment.
- "Number of Graduates Taking Exam" is the number of graduates who took the first available exam in the reported calendar year
- "First Available Exam Date" is the date for the first available exam after a student completed a program.
- "Passage Rate" is calculated by dividing the number of graduates who passed the exam by the number of graduates who took the reported licensing exam.





- "Number Who Passed First Available Exam" is the number of graduates who took and passed the first available licensing exam after completing the program.
- "Salary" is as reported by graduate or graduates employer.
- "No Salary Information Reported" is the number of graduates for whom, after making reasonable attempts, the school was not able to obtain salary information.

Student's Initials: Date:	
Initial only after you have had sufficie information.	nt time to read and understand the
any information you may have relating to	or Private Postsecondary Education. Regardless of completion rates, placement rates, starting his fact sheet contains the information as
Postsecondary Education at 2535 Capito	ling this fact sheet that have not been may be directed to the Bureau for Private l Oaks Drive, Suite 400, Sacramento, CA 95833, aber (888) 370-7589 or by fax (916) 263-1897.
Student Name - Print	
Student Signature	Date
School Official	



SCHOOL PERFORMANCE FACT SHEET

CALENDAR YEARS 2017-2018 Landscape Gardeningl-400 hours

On-Time Completion Rates (Graduation Rates), (Includes data for the two calendar years prior to reporting)

Calendar Year	Number of Students Who Began Program	Students Available for Graduation	Number of On Time Graduates	On-Time Completion Rate
2017	<u>1</u>	<u>1</u>	<u>1</u>	<u>100%</u>
2018	1	1	1	100%

Student's Initials:	Date:
Initial only after y	ou have had sufficient time to read and understand the information.

Job Placement Rates (Includes data for the two calendar years prior to reporting).

Calendar Year	Number of Students Who Began Program	Number of Graduates	Graduates Available for Employment	Graduates Employed in the Field	Placement Rate % Employed in the Field
2017	<u>1</u>	<u>1</u>	<u>1</u>	<u>1</u>	<u>100%</u>
2018	_		-		100%

You may obtain from the institution a list of the employment positions determined to be in the field for which a student received education and training through the administrative office at the Delancey Street Office Room 202.

Gainfully Employed Categories

Part—Time vs. Full-Time Employment (Includes data for the two calendar years prior to reporting)

Calendar Year	Graduates Employed in the Field 20-29 hours per week	Graduates Employed in the Field at least 30 hours per week	Total Graduates Employed in the Field
2017	<u>0</u>	<u>1</u>	<u>1</u>
2018	<u>0</u>	<u>1</u>	<u>1</u>



Single Positions vs. Concurrent Aggregated Position

Calendar Year	Graduates Employed in the Field in a Single Position	Graduates Employed in the Field in Concurrent Aggregated Positions	Total Graduates Employed in the Field
2017	<u>1</u>	<u>0</u>	<u>1</u>
2018	1	<u>0</u>	1

Self-Employed / Freelance Positions

Calendar Year	Graduates Employed who are Self- Employed or Working Freelance	Total Graduates Employed in the Field
2017	<u>0</u>	<u>1</u>
2018	<u>0</u>	<u>1</u>

Institutional Employment

Calendar Year	Graduates Employed in the Field who are Employed by the Institution, an Employer Owned by the Institution, or an Employer who Shares Ownership with the Institution	Total Graduates Employed in the Field
2017	<u>0</u>	<u>1</u>
2018	<u>0</u>	1


Student's Initials:	Date:
Initial only after you have had suff	icient time to read and understand the information



Salary and Wage Information (includes data for the two calendar years prior to reporting)

Calendar Year	Graduates Available for Employment	Graduates Employed in Field			Salary Not Reported
2017	1	1			1
2018	1	1			1

A list of sources used To obtain this list, pl		•	ailable from the scho	ol.		
Students Initials: Date: Initial only after you have had sufficient time to read and understand the information.						
Cost of Education Pr	ogram_					
Total charges for the Total charges may be	-					
Total charges for the Total charges may be						
Students Initials: Date: Initial only after you have had sufficient time to read and understand the information. License Examination Passage Rates						
Calendar Year	Number of Graduates in	Number of Graduates	Number Who Passed First	Number Who Failed First	Passage Rate	
2047	Calendar Year	Taking Exam	Available Exam	Available Exam	N	
2017 2018	Na Na	Na Na	Na Na	Na Na	Na Na	
Licensure examination			-	-	-	
unable to collect dat			s otate agency aumin			
This program does n	•	f state examination.				
Students Initials:		Date:				
Initial only after you				mation.		
		Federal Stude	ent Loan Debt			
Students at the Dela U.S. Department of I						
Students Initials: Date: Initial only after you have had sufficient time to read and understand the information.						





STUDENTS RIGHT TO CANCEL:

The student has the right to cancel and obtain a refund of charges paid through attendance at the first class session, or the seventh day after enrollment, whichever is later. The student has the right to a full refund of all charges if he/she cancels this agreement by submitting a Delancey Street Academy drop or withdrawal form, handed in to the administration office prior to close of business on Monday of the second week of the session.

In addition, the student may withdraw from a course after instruction has started by submitting a drop or withdrawal form and receive a pro-rated refund for the unused portion of the tuition and other refundable charges if the student has completed 60% or less of the instruction. If the student has received federal student financial aid funds, the student is entitled to a refund of monies not paid from federal student financial aid program funds. Refunds will be made within 30 days of cancellation or withdrawal. Students who have completed 60% or less of the period of attendance shall receive a pro-rata refund.

If the student obtains a loan to pay for an educational program, the student will have the responsibility to repay the full amount of the loan plus interest, less the amount of any refund. If the student is eligible for a loan guaranteed by the federal or state government and the student defaults on the loan, both of the following may occur.

- 1. The federal or state government or a loan guarantee agency may take action against the student, including applying any income tax refund to which the person is entitled to reduce the balance owed on the loan; and
- 2. The student may not be eligible for any other federal student financial aid at another institution or other governmental financial assistance until the loan is repaid.

Delancey Street Academy charges no monies in any aspect and no student requires loans, grants or any financing during the duration of the institution. Thus a refund policy does not apply.

Student Name - Print		
Student Signature	Date	_
		_
School Official	Date	



DEFINITIONS

- "Number of Students Who Began the Program" means the number of students who began a program who were scheduled to complete the program within 100% of the published length within the reporting calendar year and excludes all students who cancelled during the cancellation period.
- "Students Available for Graduation" is the number of students who began the program minus the number of students who have died, been incarcerated, or been called to active military duty.
- "Number of On-time Graduates" is the number of students who completed the program within 100% of the published program length within the reporting calendar year.
- "On-Time Completion Rate" is the number of on-time graduates divided by the number of students available for graduation.
- "150% Graduates" is the number of students who completed the program within 150% of the program length (includes on time graduates).
- "150% Completion Rate" is the number of students who completed the program in the reported calendar year within 150% of the published program length, including ontime graduates, divided by the number of students available for graduation.
- "Graduates Available for Employment" means the number of graduates minus the number of graduates unavailable for employment.
- "Graduates Unavailable for Employment" means the graduates who, after graduation, die, become incarcerated, are called to active military duty, are international students that leave the United States or do not have a visa allowing employment in the United States, or are continuing their education in an accredited or bureau-approved postsecondary institution.
- "Graduates Employed in the Field" means graduates who beginning within six months after a student completes the applicable educational program are gainfully employed, whose employment has been reported, and for whom the institution has documented verification of employment for occupations for which the state requires passing an examination, the six months period begins after the announcement of the examination results for the first examination available after a student completes an applicable educational program.
- "Placement Rate Employed in the Field" is calculated by dividing the number of graduates gainfully employed in the field by the number of graduates available for employment.
- "Number of Graduates Taking Exam" is the number of graduates who took the first available exam in the reported calendar year
- "First Available Exam Date" is the date for the first available exam after a student completed a program.
- "Passage Rate" is calculated by dividing the number of graduates who passed the exam by the number of graduates who took the reported licensing exam.



Delancey Street Academy 600 The Embarcadero, San Francisco, CA 94107 (415) 957-9800 www.delanceystreetfoundation.org

- "Number Who Passed First Available Exam" is the number of graduates who took and passed the first available licensing exam after completing the program.
- "Salary" is as reported by graduate or graduates employer.
- "No Salary Information Reported" is the number of graduates for whom, after making reasonable attempts, the school was not able to obtain salary information.

Student's Initials: Date: _ Initial only after you have had sufficinformation.	ient time to read and understand the
any information you may have relating	for Private Postsecondary Education. Regardless of to completion rates, placement rates, starting this fact sheet contains the information as
satisfactorily answered by the institution Postsecondary Education at 2535 Capit	ording this fact sheet that have not been on may be directed to the Bureau for Private tol Oaks Drive, Suite 400, Sacramento, CA 95833, amber (888) 370-7589 or by fax (916) 263-1897.
Student Name - Print	
Student Signature	 Date
School Official	 Date



SCHOOL PERFORMANCE FACT SHEET

CALENDAR YEARS 2017-2018
Printing & Publishing-700 hours

On-Time Completion Rates (Graduation Rates), (Includes data for the two calendar years prior to reporting)

Calendar Year	Number of Students Who Began Program	Students Available for Graduation	Number of On Time Graduates	On-Time Completion Rate
2017	<u>0</u>	<u>0</u>	<u>0</u>	n/a
2018	3	3	3	100%

Student's Initials:	Date:
Initial only after you have had sufficient time	to read and understand the information.

Job Placement Rates (Includes data for the two calendar years prior to reporting).

Calendar Year	Number of Students Who Began Program	Number of Graduates	Graduates Available for Employment	Graduates Employed in the Field	Placement Rate % Employed in the Field
2017	<u>0</u>	<u>0</u>	<u>0</u>	<u>0</u>	<u>n/a</u>

You may obtain from the institution a list of the employment positions determined to be in the field for which a student received education and training through the administrative office at the Delancey Street Office Room 202.

Gainfully Employed Categories

Part—Time vs. Full-Time Employment (Includes data for the two calendar years prior to reporting)

Calendar Year	Graduates Employed in the Field 20-29 hours per week	Graduates Employed in the Field at least 30 hours per week	Total Graduates Employed in the Field
2017	<u>0</u>	<u>0</u>	<u>0</u>
2018	<u>0</u>	<u>3</u>	<u>3</u>



Single Positions vs. Concurrent Aggregated Position

Calendar Year	Graduates Employed in the Field in a Single Position	Graduates Employed in the Field in Concurrent Aggregated Positions	Total Graduates Employed in the Field
2017	<u>0</u>	<u>0</u>	<u>0</u>
2018	<u>3</u>	<u>3</u>	<u>3</u>

Self-Employed / Freelance Positions

Calendar Year	Graduates Employed who are Self- Employed or Working Freelance	Total Graduates Employed in the Field
2017	<u>o</u>	<u>0</u>
2018	<u>0</u>	<u>3</u>

Institutional Employment

Calendar Year	Graduates Employed in the Field who are Employed by the Institution, an Employer Owned by the Institution, or an Employer who Shares Ownership with the Institution	Total Graduates Employed in the Field
2017	<u>0</u>	<u>0</u>
2018	<u>0</u>	<u>3</u>

Student's Initials:	Date:
Initial only after you have had suff	icient time to read and understand the information



Salary and Wage Information (includes data for the two calendar years prior to reporting)

A list of sources used to substantiate salary disclosures is available from the school.

Calendar Year	Graduates Available for Employment	Graduates Employed in Field			Salary Not Reported
2017	0	0			
2018	3	3			3

To obtain this list, please ask an institutional representative.						
Students Initials: Date: Initial only after you have had sufficient time to read and understand the information.						
Cost of Education P	<u>rogram</u>					
Total charges for the program for students completing on time in 2017: \$0 Total charges may be higher for students that do not complete on time.						
Total charges for the Total charges may b	· -	-				
Students Initials: Initial only after you License Examination	u have had sufficient	Date: t time to read and u		mation.		
Calendar Year	Number of Graduates in Calendar Year	Number of Graduates Taking Exam	Number Who Passed First Available Exam	Number Who Failed First Available Exam	Passage Rate	
2017	Na	Na	Na	Na	Na	
2018	Na	Na	Na	Na	Na	
Licensure examination passage data is not available from the state agency administering the examination. We are unable to collect data from # graduates. This program does not require passage of state examination.						
Students Initials: Date: Initial only after you have had sufficient time to read and understand the information. Federal Student Loan Debt						
Students at the Dela U.S. Department of	•	y are not eligible for	r federal student loar			
Students Initials: Initial only after you		Date: t time to read and u		mation.		
			3			





STUDENTS RIGHT TO CANCEL:

The student has the right to cancel and obtain a refund of charges paid through attendance at the first class session, or the seventh day after enrollment, whichever is later. The student has the right to a full refund of all charges if he/she cancels this agreement by submitting a Delancey Street Academy drop or withdrawal form, handed in to the administration office prior to close of business on Monday of the second week of the session.

In addition, the student may withdraw from a course after instruction has started by submitting a drop or withdrawal form and receive a pro-rated refund for the unused portion of the tuition and other refundable charges if the student has completed 60% or less of the instruction. If the student has received federal student financial aid funds, the student is entitled to a refund of monies not paid from federal student financial aid program funds. Refunds will be made within 30 days of cancellation or withdrawal. Students who have completed 60% or less of the period of attendance shall receive a pro-rata refund.

If the student obtains a loan to pay for an educational program, the student will have the responsibility to repay the full amount of the loan plus interest, less the amount of any refund. If the student is eligible for a loan guaranteed by the federal or state government and the student defaults on the loan, both of the following may occur.

- 1. The federal or state government or a loan guarantee agency may take action against the student, including applying any income tax refund to which the person is entitled to reduce the balance owed on the loan; and
- 2. The student may not be eligible for any other federal student financial aid at another institution or other governmental financial assistance until the loan is repaid.

Delancey Street Academy charges no monies in any aspect and no student requires loans, grants or any financing during the duration of the institution. Thus a refund policy does not apply.

Student Name - Print		
Student Signature	Date	
Cabaal Official		
School Official	Date	



DEFINITIONS

- "Number of Students Who Began the Program" means the number of students who began a program who were scheduled to complete the program within 100% of the published length within the reporting calendar year and excludes all students who cancelled during the cancellation period.
- "Students Available for Graduation" is the number of students who began the program minus the number of students who have died, been incarcerated, or been called to active military duty.
- "Number of On-time Graduates" is the number of students who completed the program within 100% of the published program length within the reporting calendar year.
- "On-Time Completion Rate" is the number of on-time graduates divided by the number of students available for graduation.
- "150% Graduates" is the number of students who completed the program within 150% of the program length (includes on time graduates).
- "150% Completion Rate" is the number of students who completed the program in the reported calendar year within 150% of the published program length, including ontime graduates, divided by the number of students available for graduation.
- "Graduates Available for Employment" means the number of graduates minus the number of graduates unavailable for employment.
- "Graduates Unavailable for Employment" means the graduates who, after graduation, die, become incarcerated, are called to active military duty, are international students that leave the United States or do not have a visa allowing employment in the United States, or are continuing their education in an accredited or bureau-approved postsecondary institution.
- "Graduates Employed in the Field" means graduates who beginning within six months after a student completes the applicable educational program are gainfully employed, whose employment has been reported, and for whom the institution has documented verification of employment for occupations for which the state requires passing an examination, the six months period begins after the announcement of the examination results for the first examination available after a student completes an applicable educational program.
- "Placement Rate Employed in the Field" is calculated by dividing the number of graduates gainfully employed in the field by the number of graduates available for employment.
- "Number of Graduates Taking Exam" is the number of graduates who took the first available exam in the reported calendar year
- "First Available Exam Date" is the date for the first available exam after a student completed a program.
- "Passage Rate" is calculated by dividing the number of graduates who passed the exam by the number of graduates who took the reported licensing exam.



Delancey Street Academy 600 The Embarcadero, San Francisco, CA 94107 (415) 957-9800 www.delanceystreetfoundation.org

- "Number Who Passed First Available Exam" is the number of graduates who took and passed the first available licensing exam after completing the program.
- "Salary" is as reported by graduate or graduates employer.
- "No Salary Information Reported" is the number of graduates for whom, after making reasonable attempts, the school was not able to obtain salary information.

Student's Initials: Date: _ Initial only after you have had sufficinformation.	ient time to read and understand the
any information you may have relating	for Private Postsecondary Education. Regardless of to completion rates, placement rates, starting this fact sheet contains the information as
satisfactorily answered by the institution Postsecondary Education at 2535 Capit	ording this fact sheet that have not been on may be directed to the Bureau for Private tol Oaks Drive, Suite 400, Sacramento, CA 95833, amber (888) 370-7589 or by fax (916) 263-1897.
Student Name - Print	
Student Signature	 Date
School Official	 Date



SCHOOL PERFORMANCE FACT SHEET

CALENDAR YEARS 2017-2018 Sales Training-700 hours

On-Time Completion Rates (Graduation Rates), (Includes data for the two calendar years prior to reporting)

Calendar Year	Number of Students Who Began Program	Students Available for Graduation	Number of On Time Graduates	On-Time Completion Rate
2017	<u>3</u>	<u>3</u>	<u>3</u>	<u>100%</u>
2018	<u>3</u>	<u>3</u>	<u>3</u>	<u>100%</u>

Student's Initials:	Date:
Initial only after	you have had sufficient time to read and understand the information.

Job Placement Rates (Includes data for the two calendar years prior to reporting).

Calendar Year	Number of Students Who Began Program	Number of Graduates	Graduates Available for Employment	Graduates Employed in the Field	Placement Rate % Employed in the Field
2017	<u>3</u>	<u>3</u>	<u>3</u>	<u>3</u>	<u>100%</u>
2018	3	3	3	3	100%

You may obtain from the institution a list of the employment positions determined to be in the field for which a student received education and training through the administrative office at the Delancey Street Office Room 202.

Gainfully Employed Categories

Part—Time vs. Full-Time Employment (Includes data for the two calendar years prior to reporting)

Calendar Year	Graduates Employed in the Field 20-29 hours per week	Graduates Employed in the Field at least 30 hours per week	Total Graduates Employed in the Field
2017	<u>0</u>	<u>3</u>	<u>3</u>
2018	<u>0</u>	<u>3</u>	<u>3</u>



Single Positions vs. Concurrent Aggregated Position

Calendar Year	Graduates Employed in the Field in a Single Position	Graduates Employed in the Field in Concurrent Aggregated Positions	Total Graduates Employed in the Field
2017	<u>3</u>	<u>0</u>	<u>3</u>
2018	<u>3</u>	<u>0</u>	<u>3</u>

Self-Employed / Freelance Positions

Calendar Year	Graduates Employed who are Self- Employed or Working Freelance	Total Graduates Employed in the Field
2017	<u>0</u>	<u>3</u>
2018	<u>0</u>	<u>3</u>

Institutional Employment

Calendar Year	Graduates Employed in the Field who are Employed by the Institution, an Employer Owned by the Institution, or an Employer who Shares Ownership with the Institution	Total Graduates Employed in the Field
2017	<u>0</u>	<u>3</u>
2018	<u>0</u>	<u>3</u>

Student's Initials:	Date:
Initial only after you have had suff	icient time to read and understand the information

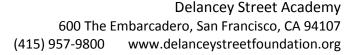


Salary and Wage Information (includes data for the two calendar years prior to reporting)

A list of sources used to substantiate salary disclosures is available from the school.

Calendar Year	Graduates Available for Employment	Graduates Employed in Field	\$45,001- \$50,000	\$65,001- \$70,000		Salary Not Reported
2017	3	3	1			2
2018	3	3		1		2

To obtain this list, pl	ease ask an instituti	onal representative.			
Students Initials:		Date:			
Initial only after you	ı have had sufficien	t time to read and u	nderstand the infor	mation.	
Cost of Education Pr	<u>rogram</u>				
Total charges for the Total charges may b	. •				
Total charges for the Total charges may b	. •	, -			
Students Initials:		Date:			
Initial only after you		t time to read and u	nderstand the infor	mation.	
License Examination	n Passage Rates				
Calendar Year	Number of Graduates in Calendar Year	Number of Graduates Taking Exam	Number Who Passed First Available Exam	Number Who Failed First Available Exam	Passage Rate
2017	Na	Na Na	Na Na	Na Na	Na
2018	Na	Na	Na	Na	Na
Licensure examinati	on passage data is n	ot available from the	e state agency admir	istering the examina	ation. We are
unable to collect dat	-				
This program does n	ot require passage o	of state examination			
Students Initials:		Date:			
Initial only after you	u have had sufficient	t time to read and u	nderstand the infor	mation.	
		Federal Stude	ent Loan Debt		
Students at the Dela U.S. Department of	•	•			
Students Initials:		Date:			
Initial only after you	u have had sufficient	t time to read and u	nderstand the infor	mation.	
			3		





STUDENTS RIGHT TO CANCEL:

The student has the right to cancel and obtain a refund of charges paid through attendance at the first class session, or the seventh day after enrollment, whichever is later. The student has the right to a full refund of all charges if he/she cancels this agreement by submitting a Delancey Street Academy drop or withdrawal form, handed in to the administration office prior to close of business on Monday of the second week of the session.

In addition, the student may withdraw from a course after instruction has started by submitting a drop or withdrawal form and receive a pro-rated refund for the unused portion of the tuition and other refundable charges if the student has completed 60% or less of the instruction. If the student has received federal student financial aid funds, the student is entitled to a refund of monies not paid from federal student financial aid program funds. Refunds will be made within 30 days of cancellation or withdrawal. Students who have completed 60% or less of the period of attendance shall receive a pro-rata refund.

If the student obtains a loan to pay for an educational program, the student will have the responsibility to repay the full amount of the loan plus interest, less the amount of any refund. If the student is eligible for a loan guaranteed by the federal or state government and the student defaults on the loan, both of the following may occur.

- 1. The federal or state government or a loan guarantee agency may take action against the student, including applying any income tax refund to which the person is entitled to reduce the balance owed on the loan; and
- 2. The student may not be eligible for any other federal student financial aid at another institution or other governmental financial assistance until the loan is repaid.

Delancey Street Academy charges no monies in any aspect and no student requires loans, grants or any financing during the duration of the institution. Thus a refund policy does not apply.

Student Name - Print		
Student Signature	Date	
School Official	Date	



DEFINITIONS

- "Number of Students Who Began the Program" means the number of students who began a program who were scheduled to complete the program within 100% of the published length within the reporting calendar year and excludes all students who cancelled during the cancellation period.
- "Students Available for Graduation" is the number of students who began the program minus the number of students who have died, been incarcerated, or been called to active military duty.
- "Number of On-time Graduates" is the number of students who completed the program within 100% of the published program length within the reporting calendar year.
- "On-Time Completion Rate" is the number of on-time graduates divided by the number of students available for graduation.
- "150% Graduates" is the number of students who completed the program within 150% of the program length (includes on time graduates).
- "150% Completion Rate" is the number of students who completed the program in the reported calendar year within 150% of the published program length, including ontime graduates, divided by the number of students available for graduation.
- "Graduates Available for Employment" means the number of graduates minus the number of graduates unavailable for employment.
- "Graduates Unavailable for Employment" means the graduates who, after graduation, die, become incarcerated, are called to active military duty, are international students that leave the United States or do not have a visa allowing employment in the United States, or are continuing their education in an accredited or bureau-approved postsecondary institution.
- "Graduates Employed in the Field" means graduates who beginning within six months after a student completes the applicable educational program are gainfully employed, whose employment has been reported, and for whom the institution has documented verification of employment for occupations for which the state requires passing an examination, the six months period begins after the announcement of the examination results for the first examination available after a student completes an applicable educational program.
- "Placement Rate Employed in the Field" is calculated by dividing the number of graduates gainfully employed in the field by the number of graduates available for employment.
- "Number of Graduates Taking Exam" is the number of graduates who took the first available exam in the reported calendar year
- "First Available Exam Date" is the date for the first available exam after a student completed a program.
- "Passage Rate" is calculated by dividing the number of graduates who passed the exam by the number of graduates who took the reported licensing exam.



Delancey Street Academy 600 The Embarcadero, San Francisco, CA 94107 (415) 957-9800 www.delanceystreetfoundation.org

- "Number Who Passed First Available Exam" is the number of graduates who took and passed the first available licensing exam after completing the program.
- "Salary" is as reported by graduate or graduates employer.
- "No Salary Information Reported" is the number of graduates for whom, after making reasonable attempts, the school was not able to obtain salary information.

Student's Initials: Date: Initial only after you have had sufficient information.	
This fact sheet is filed with the Bureau for lany information you may have relating to calculated pursuant to state law.	1
· · · · · · · · · · · · · · · · · · ·	_
Student Name - Print	
Student Signature	Date
School Official	 Date



SCHOOL PERFORMANCE FACT SHEET

CALENDAR YEARS 2017-2018 Secretarial Services -700 hours

On-Time Completion Rates (Graduation Rates), (Includes data for the two calendar years prior to reporting)

Calendar Year	Number of Students Who Began Program	Students Available for Graduation	Number of On Time Graduates	On-Time Completion Rate
2017	<u>5</u>	<u>5</u>	<u>5</u>	<u>100%</u>
2018	<u>2</u>	<u>2</u>	<u>2</u>	<u>100%</u>

Student's Initials:	Date:
Initial only after	you have had sufficient time to read and understand the information.

Job Placement Rates (Includes data for the two calendar years prior to reporting).

Calendar Year	Number of Students Who Began Program	Number of Graduates	Graduates Available for Employment	Graduates Employed in the Field	Placement Rate % Employed in the Field
2017	<u>5</u>	<u>5</u>	<u>5</u>	<u>5</u>	<u>100%</u>
2018	2	2	2	2	100%

You may obtain from the institution a list of the employment positions determined to be in the field for which a student received education and training through the administrative office at the Delancey Street Office Room 202.

Gainfully Employed Categories

Part—Time vs. Full-Time Employment (Includes data for the two calendar years prior to reporting)

Calendar Year	Graduates Employed in the Field 20-29 hours per week	Graduates Employed in the Field at least 30 hours per week	Total Graduates Employed in the Field
2017	<u>0</u>	<u>5</u>	<u>5</u>
2018	<u>0</u>	<u>2</u>	<u>2</u>



Single Positions vs. Concurrent Aggregated Position

Calendar Year	Graduates Employed in the Field in a Single Position	Graduates Employed in the Field in Concurrent Aggregated Positions	Total Graduates Employed in the Field
2017	<u>5</u>	<u>0</u>	<u>5</u>
2018	<u>2</u>	<u>0</u>	<u>2</u>

Self-Employed / Freelance Positions

Calendar Year	Graduates Employed who are Self- Employed or Working Freelance	Total Graduates Employed in the Field
2017	<u>o</u>	<u>5</u>
2018	<u>0</u>	<u>2</u>

Institutional Employment

Calendar Year	Graduates Employed in the Field who are Employed by the Institution, an Employer Owned by the Institution, or an Employer who Shares Ownership with the Institution	Total Graduates Employed in the Field
2017	<u>0</u>	<u>5</u>
2018	0	<u>2</u>

Student's Initials:	Date:
Initial only after you have had suff	icient time to read and understand the information




Salary and Wage Information (includes data for the two calendar years prior to reporting)

A list of sources used to substantiate salary disclosures is available from the school.

Calendar Year	Graduates Available for Employment	Graduates Employed in Field	\$50,001- \$55,000	\$65,001- \$70,000		Salary Not Reported
2017	5	5	1	1		3
2018	2	2				2

To obtain this list, pl	ease ask an instituti	onal representative.			
Students Initials: Date: Initial only after you have had sufficient time to read and understand the information.					
Cost of Education P	<u>rogram</u>				
Total charges for the Total charges may b	. •				
Total charges for the Total charges may b	· -	· -			
Students Initials: Initial only after you		Date: t time to read and u		mation.	
License Examination	n Passage Rates				
Calendar Year	Number of Graduates in Calendar Year	Number of Graduates Taking Exam	Number Who Passed First Available Exam	Number Who Failed First Available Exam	Passage Rate
2017	Na	Na	Na	Na	Na
2018	Na	Na	Na	Na	Na
Licensure examinati unable to collect dat This program does n	ta from # graduates.			istering the examina	ation. We are
Students Initials: Date: Initial only after you have had sufficient time to read and understand the information.					
<u>Federal Student Loan Debt</u>					
Students at the Dela U.S. Department of	•	•			
Students Initials: Date: Initial only after you have had sufficient time to read and understand the information.					
initial only after you	a nave naa sunicien		3	inacion.	





STUDENTS RIGHT TO CANCEL:

The student has the right to cancel and obtain a refund of charges paid through attendance at the first class session, or the seventh day after enrollment, whichever is later. The student has the right to a full refund of all charges if he/she cancels this agreement by submitting a Delancey Street Academy drop or withdrawal form, handed in to the administration office prior to close of business on Monday of the second week of the session.

In addition, the student may withdraw from a course after instruction has started by submitting a drop or withdrawal form and receive a pro-rated refund for the unused portion of the tuition and other refundable charges if the student has completed 60% or less of the instruction. If the student has received federal student financial aid funds, the student is entitled to a refund of monies not paid from federal student financial aid program funds. Refunds will be made within 30 days of cancellation or withdrawal. Students who have completed 60% or less of the period of attendance shall receive a pro-rata refund.

If the student obtains a loan to pay for an educational program, the student will have the responsibility to repay the full amount of the loan plus interest, less the amount of any refund. If the student is eligible for a loan guaranteed by the federal or state government and the student defaults on the loan, both of the following may occur.

- 1. The federal or state government or a loan guarantee agency may take action against the student, including applying any income tax refund to which the person is entitled to reduce the balance owed on the loan; and
- 2. The student may not be eligible for any other federal student financial aid at another institution or other governmental financial assistance until the loan is repaid.

Delancey Street Academy charges no monies in any aspect and no student requires loans, grants or any financing during the duration of the institution. Thus a refund policy does not apply.

Student Name - Print		
Student Signature	Date	
School Official	Date	



DEFINITIONS

- "Number of Students Who Began the Program" means the number of students who began a program who were scheduled to complete the program within 100% of the published length within the reporting calendar year and excludes all students who cancelled during the cancellation period.
- "Students Available for Graduation" is the number of students who began the program minus the number of students who have died, been incarcerated, or been called to active military duty.
- "Number of On-time Graduates" is the number of students who completed the program within 100% of the published program length within the reporting calendar year.
- "On-Time Completion Rate" is the number of on-time graduates divided by the number of students available for graduation.
- "150% Graduates" is the number of students who completed the program within 150% of the program length (includes on time graduates).
- "150% Completion Rate" is the number of students who completed the program in the reported calendar year within 150% of the published program length, including ontime graduates, divided by the number of students available for graduation.
- "Graduates Available for Employment" means the number of graduates minus the number of graduates unavailable for employment.
- "Graduates Unavailable for Employment" means the graduates who, after graduation, die, become incarcerated, are called to active military duty, are international students that leave the United States or do not have a visa allowing employment in the United States, or are continuing their education in an accredited or bureau-approved postsecondary institution.
- "Graduates Employed in the Field" means graduates who beginning within six months after a student completes the applicable educational program are gainfully employed, whose employment has been reported, and for whom the institution has documented verification of employment for occupations for which the state requires passing an examination, the six months period begins after the announcement of the examination results for the first examination available after a student completes an applicable educational program.
- "Placement Rate Employed in the Field" is calculated by dividing the number of graduates gainfully employed in the field by the number of graduates available for employment.
- "Number of Graduates Taking Exam" is the number of graduates who took the first available exam in the reported calendar year
- "First Available Exam Date" is the date for the first available exam after a student completed a program.
- "Passage Rate" is calculated by dividing the number of graduates who passed the exam by the number of graduates who took the reported licensing exam.



- "Number Who Passed First Available Exam" is the number of graduates who took and passed the first available licensing exam after completing the program.
- "Salary" is as reported by graduate or graduates employer.
- "No Salary Information Reported" is the number of graduates for whom, after making reasonable attempts, the school was not able to obtain salary information.

Student's Initials: Date: Initial only after you have had sufficient information.	
This fact sheet is filed with the Bureau for P any information you may have relating to co salaries, or license exam passage rates, this calculated pursuant to state law.	1
Any questions a student may have regarding satisfactorily answered by the institution made Postsecondary Education at 2535 Capitol Oswww.bppe.ca.gov, toll-free telephone number	ay be directed to the Bureau for Private aks Drive, Suite 400, Sacramento, CA 95833,
Student Name - Print	
Student Signature	 Date
School Official	 Date



SCHOOL PERFORMANCE FACT SHEET

CALENDAR YEARS 2017-2018
Small Engine Mechanics -400 hours

On-Time Completion Rates (Graduation Rates), (Includes data for the two calendar years prior to reporting)

Calendar Year	Number of Students Who Began Program	Students Available for Graduation	Number of On Time Graduates	On-Time Completion Rate
2017	<u>1</u>	<u>1</u>	<u>1</u>	<u>100%</u>
2018	1	1	1	100%

Student's Initials:	Date:
Initial only after you have had suffic	cient time to read and understand the information.

Job Placement Rates (Includes data for the two calendar years prior to reporting).

Calendar Year	Number of Students Who Began Program	Number of Graduates	Graduates Available for Employment	Graduates Employed in the Field	Placement Rate % Employed in the Field
2017	<u>1</u>	<u>1</u>	<u>1</u>	<u>1</u>	<u>100%</u>
2018	1	1	1	1	100%

You may obtain from the institution a list of the employment positions determined to be in the field for which a student received education and training through the administrative office at the Delancey Street Office Room 202.

Gainfully Employed Categories

Part—Time vs. Full-Time Employment (Includes data for the two calendar years prior to reporting)

Calendar Year	Graduates Employed in the Field 20-29 hours per week	Graduates Employed in the Field at least 30 hours per week	Total Graduates Employed in the Field
2017	<u>0</u>	<u>1</u>	<u>1</u>
2018	<u>0</u>	<u>1</u>	<u>1</u>



Single Positions vs. Concurrent Aggregated Position

Calendar Year	Graduates Employed in the Field in a Single Position	Graduates Employed in the Field in Concurrent Aggregated Positions	Total Graduates Employed in the Field
2017	<u>1</u>	<u>0</u>	<u>1</u>
2018	<u>1</u>	<u>0</u>	<u>1</u>

Self-Employed / Freelance Positions

Calendar Year	Graduates Employed who are Self- Employed or Working Freelance	Total Graduates Employed in the Field
2017	<u>0</u>	1
2018	<u>0</u>	<u>1</u>

Institutional Employment

Calendar Year	Graduates Employed in the Field who are Employed by the Institution, an Employer Owned by the Institution, or an Employer who Shares Ownership with the Institution	Total Graduates Employed in the Field
2017	<u>0</u>	<u>1</u>
2018	<u>0</u>	1

Student's Initials:	Date:
Initial only after you have had suff	icient time to read and understand the information




Salary and Wage Information (includes data for the two calendar years prior to reporting)

A list of sources used to substantiate salary disclosures is available from the school.

Calendar Year	Graduates Available for Employment	Graduates Employed in Field	\$60,001- \$65,000			Salary Not Reported
2017	1	1	1			
2018	1	1				1

To obtain this list, please ask an institutional representative.						
Students Initials: Date:						
Initial only after you	ı have had sufficient	t time to read and u	nderstand the infor	mation.		
Cost of Education Pr	<u>rogram</u>					
Total charges for the	e program for studer	nts completing on tir	me in 2017: \$0			
Total charges may b	e higher for students	s that do not comple	ete on time.			
Total charges for the	e program for studer	nts completing on tin	me in 2018: \$0			
Total charges may b	e higher for students	s that do not comple	ete on time.			
Students Initials:		Date:				
Initial only after you	ı have had sufficient	t time to read and u	nderstand the infor	mation.		
License Examination	n Passage Rates					
	Number of	Number of	Number Who	Number Who		
Calendar Year	Graduates in	Graduates	Passed First	Failed First	Passage Rate	
	Calendar Year	Taking Exam	Available Exam	Available Exam		
2017	Na	Na	Na	Na	Na	
2018	Na	Na	Na	Na	Na	
Licensure examination	on passage data is no	ot available from the	e state agency admin	istering the examina	ation. We are	
unable to collect dat	ta from # graduates.					
This program does n	ot require passage o	of state examination.				
Students Initials:		Date:				
Initial only after you	ı have had sufficient	t time to read and u	nderstand the infor	mation.		
		Federal Stude	ent Loan Debt			
Students at the Dela U.S. Department of	•		federal student loar udents to participate			
Students Initials:		Date:				
Initial only after you				mation.		
·						





STUDENTS RIGHT TO CANCEL:

The student has the right to cancel and obtain a refund of charges paid through attendance at the first class session, or the seventh day after enrollment, whichever is later. The student has the right to a full refund of all charges if he/she cancels this agreement by submitting a Delancey Street Academy drop or withdrawal form, handed in to the administration office prior to close of business on Monday of the second week of the session.

In addition, the student may withdraw from a course after instruction has started by submitting a drop or withdrawal form and receive a pro-rated refund for the unused portion of the tuition and other refundable charges if the student has completed 60% or less of the instruction. If the student has received federal student financial aid funds, the student is entitled to a refund of monies not paid from federal student financial aid program funds. Refunds will be made within 30 days of cancellation or withdrawal. Students who have completed 60% or less of the period of attendance shall receive a pro-rata refund.

If the student obtains a loan to pay for an educational program, the student will have the responsibility to repay the full amount of the loan plus interest, less the amount of any refund. If the student is eligible for a loan guaranteed by the federal or state government and the student defaults on the loan, both of the following may occur.

- 1. The federal or state government or a loan guarantee agency may take action against the student, including applying any income tax refund to which the person is entitled to reduce the balance owed on the loan; and
- 2. The student may not be eligible for any other federal student financial aid at another institution or other governmental financial assistance until the loan is repaid.

Delancey Street Academy charges no monies in any aspect and no student requires loans, grants or any financing during the duration of the institution. Thus a refund policy does not apply.

Student Name - Print		
Student Signature	Date	
School Official	Date	



DEFINITIONS

- "Number of Students Who Began the Program" means the number of students who began a program who were scheduled to complete the program within 100% of the published length within the reporting calendar year and excludes all students who cancelled during the cancellation period.
- "Students Available for Graduation" is the number of students who began the program minus the number of students who have died, been incarcerated, or been called to active military duty.
- "Number of On-time Graduates" is the number of students who completed the program within 100% of the published program length within the reporting calendar year.
- "On-Time Completion Rate" is the number of on-time graduates divided by the number of students available for graduation.
- "150% Graduates" is the number of students who completed the program within 150% of the program length (includes on time graduates).
- "150% Completion Rate" is the number of students who completed the program in the reported calendar year within 150% of the published program length, including ontime graduates, divided by the number of students available for graduation.
- "Graduates Available for Employment" means the number of graduates minus the number of graduates unavailable for employment.
- "Graduates Unavailable for Employment" means the graduates who, after graduation, die, become incarcerated, are called to active military duty, are international students that leave the United States or do not have a visa allowing employment in the United States, or are continuing their education in an accredited or bureau-approved postsecondary institution.
- "Graduates Employed in the Field" means graduates who beginning within six months after a student completes the applicable educational program are gainfully employed, whose employment has been reported, and for whom the institution has documented verification of employment for occupations for which the state requires passing an examination, the six months period begins after the announcement of the examination results for the first examination available after a student completes an applicable educational program.
- "Placement Rate Employed in the Field" is calculated by dividing the number of graduates gainfully employed in the field by the number of graduates available for employment.
- "Number of Graduates Taking Exam" is the number of graduates who took the first available exam in the reported calendar year
- "First Available Exam Date" is the date for the first available exam after a student completed a program.
- "Passage Rate" is calculated by dividing the number of graduates who passed the exam by the number of graduates who took the reported licensing exam.



- "Number Who Passed First Available Exam" is the number of graduates who took and passed the first available licensing exam after completing the program.
- "Salary" is as reported by graduate or graduates employer.
- "No Salary Information Reported" is the number of graduates for whom, after making reasonable attempts, the school was not able to obtain salary information.

Student's Initials: Date: _ Initial only after you have had sufficinformation.	ient time to read and understand the
any information you may have relating	for Private Postsecondary Education. Regardless of to completion rates, placement rates, starting this fact sheet contains the information as
satisfactorily answered by the institution Postsecondary Education at 2535 Capit	ording this fact sheet that have not been on may be directed to the Bureau for Private tol Oaks Drive, Suite 400, Sacramento, CA 95833, amber (888) 370-7589 or by fax (916) 263-1897.
Student Name - Print	
Student Signature	 Date
School Official	 Date



SCHOOL PERFORMANCE FACT SHEET

CALENDAR YEARS 2017-2018
Truck Driver Training -400 hours

On-Time Completion Rates (Graduation Rates), (Includes data for the two calendar years prior to reporting)

Calendar Year	Number of Students Who Began Program	Students Available for Graduation	Number of On Time Graduates	On-Time Completion Rate
2017	<u>5</u>	<u>5</u>	<u>5</u>	<u>100%</u>
2018	<u>14</u>	<u>14</u>	<u>14</u>	<u>100%</u>

Student's Initials:	Date:	
Initial only after ye	ou have had sufficient time to read and understand the information.	

Job Placement Rates (Includes data for the two calendar years prior to reporting).

Calendar Year	Number of Students Who Began Program	Number of Graduates	Graduates Available for Employment	Graduates Employed in the Field	Placement Rate % Employed in the Field
2017	<u>5</u>	<u>5</u>	<u>5</u>	<u>5</u>	<u>100%</u>
2018	14	14	14	14	100%

You may obtain from the institution a list of the employment positions determined to be in the field for which a student received education and training through the administrative office at the Delancey Street Office Room 202.

Gainfully Employed Categories

Part—Time vs. Full-Time Employment (Includes data for the two calendar years prior to reporting)

Calendar Year	Graduates Employed in the Field 20-29 hours per week	Graduates Employed in the Field at least 30 hours per week	Total Graduates Employed in the Field
2017	<u>0</u>	<u>5</u>	<u>5</u>
2018	<u>0</u>	<u>14</u>	<u>14</u>



Single Positions vs. Concurrent Aggregated Position

Calendar Year	Graduates Employed in the Field in a Single Position	Graduates Employed in the Field in Concurrent Aggregated Positions	Total Graduates Employed in the Field
2017	<u>5</u>	<u>0</u>	<u>5</u>
2018	<u>14</u>	<u>0</u>	<u>14</u>

Self-Employed / Freelance Positions

Calendar Year	Graduates Employed who are Self- Employed or Working Freelance	Total Graduates Employed in the Field
2017	<u>0</u>	<u>5</u>
2018	<u>0</u>	<u>14</u>

Institutional Employment

Calendar Year	Graduates Employed in the Field who are Employed by the Institution, an Employer Owned by the Institution, or an Employer who Shares Ownership with the Institution	Total Graduates Employed in the Field
2017	<u>0</u>	<u>5</u>
2018	<u>0</u>	<u>14</u>

Student's Initials:	Date:
Initial only after you have had suff	icient time to read and understand the information



Salary and Wage Information (includes data for the two calendar years prior to reporting)

A list of sources used to substantiate salary disclosures is available from the school.

Calendar Year	Graduates Available for Employment	Graduates Employed in Field	\$45,001- \$50,000	\$50,001- \$55,000		Salary Not Reported
2017	5	5		1		4
2018	14	14	4	1		9

TO Obtain this list, please ask an institutional representative.						
Students Initials: Date: Initial only after you have had sufficient time to read and understand the information.						
Cost of Education P	rogram_					
-	e program for studer e higher for students					
_	e program for studer e higher for students					
Students Initials: Initial only after you		Date: t time to read and u	 nderstand the inform	mation.		
License Examination	n Passage Rates					
Calendar Year	Number of Graduates in Calendar Year	Number of Graduates Taking Exam	Number Who Passed First Available Exam	Number Who Failed First Available Exam	Passage Rate	
2017	<u>5</u>	<u>5</u>	<u>5</u>		100%	
2018	<u>14</u>	<u>14</u>	<u>10</u>	<u>4</u>	<u>72%</u>	
Licensure examination passage data is not available from the state agency administering the examination. We are unable to collect data from # graduates. Students Initials: Date: Initial only after you have had sufficient time to read and understand the information.						
		<u>Federal Stude</u>	ent Loan Debt			
	•		federal student loar udents to participate			
Students Initials: Date:						
nitial only after you have had sufficient time to read and understand the information.						



STUDENTS RIGHT TO CANCEL:

The student has the right to cancel and obtain a refund of charges paid through attendance at the first class session, or the seventh day after enrollment, whichever is later. The student has the right to a full refund of all charges if he/she cancels this agreement by submitting a Delancey Street Academy drop or withdrawal form, handed in to the administration office prior to close of business on Monday of the second week of the session.

In addition, the student may withdraw from a course after instruction has started by submitting a drop or withdrawal form and receive a pro-rated refund for the unused portion of the tuition and other refundable charges if the student has completed 60% or less of the instruction. If the student has received federal student financial aid funds, the student is entitled to a refund of monies not paid from federal student financial aid program funds. Refunds will be made within 30 days of cancellation or withdrawal. Students who have completed 60% or less of the period of attendance shall receive a pro-rata refund.

If the student obtains a loan to pay for an educational program, the student will have the responsibility to repay the full amount of the loan plus interest, less the amount of any refund. If the student is eligible for a loan guaranteed by the federal or state government and the student defaults on the loan, both of the following may occur.

- 1. The federal or state government or a loan guarantee agency may take action against the student, including applying any income tax refund to which the person is entitled to reduce the balance owed on the loan; and
- 2. The student may not be eligible for any other federal student financial aid at another institution or other governmental financial assistance until the loan is repaid.

Delancey Street Academy charges no monies in any aspect and no student requires loans, grants or any financing during the duration of the institution. Thus a refund policy does not apply.

Student Name - Print	
Student Signature	Date
School Official	Date



DEFINITIONS

- "Number of Students Who Began the Program" means the number of students who began a program who were scheduled to complete the program within 100% of the published length within the reporting calendar year and excludes all students who cancelled during the cancellation period.
- "Students Available for Graduation" is the number of students who began the program minus the number of students who have died, been incarcerated, or been called to active military duty.
- "Number of On-time Graduates" is the number of students who completed the program within 100% of the published program length within the reporting calendar year.
- "On-Time Completion Rate" is the number of on-time graduates divided by the number of students available for graduation.
- "150% Graduates" is the number of students who completed the program within 150% of the program length (includes on time graduates).
- "150% Completion Rate" is the number of students who completed the program in the reported calendar year within 150% of the published program length, including ontime graduates, divided by the number of students available for graduation.
- "Graduates Available for Employment" means the number of graduates minus the number of graduates unavailable for employment.
- "Graduates Unavailable for Employment" means the graduates who, after graduation, die, become incarcerated, are called to active military duty, are international students that leave the United States or do not have a visa allowing employment in the United States, or are continuing their education in an accredited or bureau-approved postsecondary institution.
- "Graduates Employed in the Field" means graduates who beginning within six months after a student completes the applicable educational program are gainfully employed, whose employment has been reported, and for whom the institution has documented verification of employment for occupations for which the state requires passing an examination, the six months period begins after the announcement of the examination results for the first examination available after a student completes an applicable educational program.
- "Placement Rate Employed in the Field" is calculated by dividing the number of graduates gainfully employed in the field by the number of graduates available for employment.
- "Number of Graduates Taking Exam" is the number of graduates who took the first available exam in the reported calendar year
- "First Available Exam Date" is the date for the first available exam after a student completed a program.
- "Passage Rate" is calculated by dividing the number of graduates who passed the exam by the number of graduates who took the reported licensing exam.



- "Number Who Passed First Available Exam" is the number of graduates who took and passed the first available licensing exam after completing the program.
- "Salary" is as reported by graduate or graduates employer.
- "No Salary Information Reported" is the number of graduates for whom, after making reasonable attempts, the school was not able to obtain salary information.

Student's Initials: Date: Initial only after you have had sufficient information.	
This fact sheet is filed with the Bureau for F any information you may have relating to consularies, or license exam passage rates, this calculated pursuant to state law.	· · · · · · · · · · · · · · · · · · ·
Any questions a student may have regarding satisfactorily answered by the institution may be postsecondary Education at 2535 Capitol Owww.bppe.ca.gov, toll-free telephone numbers	ay be directed to the Bureau for Private aks Drive, Suite 400, Sacramento, CA 95833,
Student Name - Print	
Student Signature	 Date
School Official	 Date



SCHOOL PERFORMANCE FACT SHEET

CALENDAR YEARS 2017-2018 Van Driver 1-400 hours

On-Time Completion Rates (Graduation Rates), (Includes data for the two calendar years prior to reporting)

Calendar Year	Number of Students Who Began Program	Students Available for Graduation	Number of On Time Graduates	On-Time Completion Rate
2017	<u>3</u>	<u>3</u>	<u>3</u>	<u>100%</u>
2018	4	<u>4</u>	4	<u>100%</u>

Student's Initials:	Date:
Initial only after you have had sufficie	ent time to read and understand the information.

Job Placement Rates (Includes data for the two calendar years prior to reporting).

Calendar Year	Number of Students Who Began Program	Number of Graduates	Graduates Available for Employment	Graduates Employed in the Field	Placement Rate % Employed in the Field
2017	<u>3</u>	<u>3</u>	<u>3</u>	<u>3</u>	<u>100%</u>
2018	4	4	4	4	100%

You may obtain from the institution a list of the employment positions determined to be in the field for which a student received education and training through the administrative office at the Delancey Street Office Room 202.

Gainfully Employed Categories

Part—Time vs. Full-Time Employment (Includes data for the two calendar years prior to reporting)

Calendar Year	Graduates Employed in the Field 20-29 hours per week	Graduates Employed in the Field at least 30 hours per week	Total Graduates Employed in the Field
2017	<u>0</u>	<u>3</u>	<u>3</u>
2018	<u>0</u>	4	<u>4</u>



Single Positions vs. Concurrent Aggregated Position

Calendar Year	Graduates Employed in the Field in a Single Position	Graduates Employed in the Field in Concurrent Aggregated Positions	Total Graduates Employed in the Field
2017	<u>3</u>	<u>0</u>	<u>3</u>
2018	4	<u>0</u>	4

Self-Employed / Freelance Positions

Calendar Year	Graduates Employed who are Self- Employed or Working Freelance	Total Graduates Employed in the Field
2017	<u>o</u>	<u>3</u>
2018	<u>0</u>	<u>4</u>

Institutional Employment

Calendar Year	Graduates Employed in the Field who are Employed by the Institution, an Employer Owned by the Institution, or an Employer who Shares Ownership with the Institution	Total Graduates Employed in the Field
2017	<u>0</u>	<u>3</u>
2018	3	4

Student's Initials:	Date:
Initial only after you have had suff	icient time to read and understand the information



Salary and Wage Information (includes data for the two calendar years prior to reporting)

A list of sources used to substantiate salary disclosures is available from the school.

To obtain this list, please ask an institutional representative.

Calendar Year	Graduates Available for Employment	Graduates Employed in Field	\$45,001- \$50,000	\$65,000- \$70,000		Salary Not Reported
2017	3	3	1	1		1
2018	4	4				4

Students Initials: Date: Initial only after you have had sufficient time to read and understand the information.					
Cost of Education Pr	<u>rogram</u>				
Total charges for the Total charges may b					
Total charges for the Total charges may b	. •				
Students Initials: Initial only after you		Date: t time to read and u		mation.	
License Examination					
Calendar Year	Number of Graduates in Calendar Year	Number of Graduates Taking Exam	Number Who Passed First Available Exam	Number Who Failed First Available Exam	Passage Rate
2017	Na	Na	Na	Na	Na
2018	Na	Na	Na	Na	Na
Licensure examination unable to collect date. This program does not be a second to the collect date of the collect date.	ta from # graduates.			istering the examina	ation. We are
Students Initials:		Date:			
Initial only after you	u have had sufficient	t time to read and u	nderstand the inform	mation.	
<u>Federal Student Loan Debt</u>					
Students at the Delancey Street Academy are not eligible for federal student loans. This institution does not meet the U.S. Department of Education criteria that would allow its students to participate in federal student aid programs.					
Students Initials: Date: Initial only after you have had sufficient time to read and understand the information.					
		3	3		



STUDENTS RIGHT TO CANCEL:

The student has the right to cancel and obtain a refund of charges paid through attendance at the first class session, or the seventh day after enrollment, whichever is later. The student has the right to a full refund of all charges if he/she cancels this agreement by submitting a Delancey Street Academy drop or withdrawal form, handed in to the administration office prior to close of business on Monday of the second week of the session.

In addition, the student may withdraw from a course after instruction has started by submitting a drop or withdrawal form and receive a pro-rated refund for the unused portion of the tuition and other refundable charges if the student has completed 60% or less of the instruction. If the student has received federal student financial aid funds, the student is entitled to a refund of monies not paid from federal student financial aid program funds. Refunds will be made within 30 days of cancellation or withdrawal. Students who have completed 60% or less of the period of attendance shall receive a pro-rata refund.

If the student obtains a loan to pay for an educational program, the student will have the responsibility to repay the full amount of the loan plus interest, less the amount of any refund. If the student is eligible for a loan guaranteed by the federal or state government and the student defaults on the loan, both of the following may occur.

- 1. The federal or state government or a loan guarantee agency may take action against the student, including applying any income tax refund to which the person is entitled to reduce the balance owed on the loan; and
- 2. The student may not be eligible for any other federal student financial aid at another institution or other governmental financial assistance until the loan is repaid.

Delancey Street Academy charges no monies in any aspect and no student requires loans, grants or any financing during the duration of the institution. Thus a refund policy does not apply.

Student Name - Print	
Student Signature	Date
	<u> </u>
School Official	Date



DEFINITIONS

- "Number of Students Who Began the Program" means the number of students who began a program who were scheduled to complete the program within 100% of the published length within the reporting calendar year and excludes all students who cancelled during the cancellation period.
- "Students Available for Graduation" is the number of students who began the program minus the number of students who have died, been incarcerated, or been called to active military duty.
- "Number of On-time Graduates" is the number of students who completed the program within 100% of the published program length within the reporting calendar year.
- "On-Time Completion Rate" is the number of on-time graduates divided by the number of students available for graduation.
- "150% Graduates" is the number of students who completed the program within 150% of the program length (includes on time graduates).
- "150% Completion Rate" is the number of students who completed the program in the reported calendar year within 150% of the published program length, including ontime graduates, divided by the number of students available for graduation.
- "Graduates Available for Employment" means the number of graduates minus the number of graduates unavailable for employment.
- "Graduates Unavailable for Employment" means the graduates who, after graduation, die, become incarcerated, are called to active military duty, are international students that leave the United States or do not have a visa allowing employment in the United States, or are continuing their education in an accredited or bureau-approved postsecondary institution.
- "Graduates Employed in the Field" means graduates who beginning within six months after a student completes the applicable educational program are gainfully employed, whose employment has been reported, and for whom the institution has documented verification of employment for occupations for which the state requires passing an examination, the six months period begins after the announcement of the examination results for the first examination available after a student completes an applicable educational program.
- "Placement Rate Employed in the Field" is calculated by dividing the number of graduates gainfully employed in the field by the number of graduates available for employment.
- "Number of Graduates Taking Exam" is the number of graduates who took the first available exam in the reported calendar year
- "First Available Exam Date" is the date for the first available exam after a student completed a program.
- "Passage Rate" is calculated by dividing the number of graduates who passed the exam by the number of graduates who took the reported licensing exam.



- "Number Who Passed First Available Exam" is the number of graduates who took and passed the first available licensing exam after completing the program.
- "Salary" is as reported by graduate or graduates employer.
- "No Salary Information Reported" is the number of graduates for whom, after making reasonable attempts, the school was not able to obtain salary information.

Student's Initials: Date: _ Initial only after you have had sufficinformation.	ient time to read and understand the
any information you may have relating	for Private Postsecondary Education. Regardless of to completion rates, placement rates, starting this fact sheet contains the information as
satisfactorily answered by the institution Postsecondary Education at 2535 Capit	ording this fact sheet that have not been on may be directed to the Bureau for Private tol Oaks Drive, Suite 400, Sacramento, CA 95833, amber (888) 370-7589 or by fax (916) 263-1897.
Student Name - Print	
Student Signature	 Date
School Official	 Date



SCHOOL PERFORMANCE FACT SHEET

CALENDAR YEARS 2017-2018 Welding- 700 hours

On-Time Completion Rates (Graduation Rates), (Includes data for the two calendar years prior to reporting)

Calendar Year	Number of Students Who Began Program	Students Available for Graduation	Number of On Time Graduates	On-Time Completion Rate
2017	<u>2</u>	<u>2</u>	<u>2</u>	<u>100%</u>
2018	<u>2</u>	<u>2</u>	<u>2</u>	<u>100%</u>

Student's Initials:	Date:
Initial only after you	have had sufficient time to read and understand the information.

Job Placement Rates (Includes data for the two calendar years prior to reporting).

Calendar Year	Number of Students Who Began Program	Number of Graduates	Graduates Available for Employment	Graduates Employed in the Field	Placement Rate % Employed in the Field
2017	<u>2</u>	<u>2</u>	<u>2</u>	<u>2</u>	<u>100%</u>
2018	2	2	2	2	100%

You may obtain from the institution a list of the employment positions determined to be in the field for which a student received education and training through the administrative office at the Delancey Street Office Room 202.

Gainfully Employed Categories

Part—Time vs. Full-Time Employment (Includes data for the two calendar years prior to reporting)

Calendar Year	Graduates Employed in the Field 20-29 hours per week	Graduates Employed in the Field at least 30 hours per week	Total Graduates Employed in the Field
2017	<u>0</u>	<u>2</u>	<u>2</u>
2018	<u>0</u>	<u>2</u>	<u>2</u>



Single Positions vs. Concurrent Aggregated Position

Calendar Year	Graduates Employed in the Field in a Single Position	Graduates Employed in the Field in Concurrent Aggregated Positions	Total Graduates Employed in the Field
2017	<u>2</u>	<u>0</u>	<u>2</u>
2018	<u>2</u>	<u>0</u>	<u>2</u>

Self-Employed / Freelance Positions

Calendar Year	Graduates Employed who are Self- Employed or Working Freelance	Total Graduates Employed in the Field
2017	<u>o</u>	<u>2</u>
2018	<u>0</u>	<u>2</u>

Institutional Employment

Calendar Year	Graduates Employed in the Field who are Employed by the Institution, an Employer Owned by the Institution, or an Employer who Shares Ownership with the Institution	Total Graduates Employed in the Field
2017	<u>0</u>	<u>2</u>
2018	<u>0</u>	<u>2</u>

Student's Initials:	Date:
Initial only after you have had suff	icient time to read and understand the information



Salary and Wage Information (includes data for the two calendar years prior to reporting)

Calendar Year	Graduates Available for Employment	Graduates Employed in Field	\$40,001- \$45,000			Salary Not Reported
2017	2	2	2			
2018	2	2				2

A list of sources used to substantiate salary disclosures is available from the school. To obtain this list, please ask an institutional representative.							
Students Initials: Date: Initial only after you have had sufficient time to read and understand the information.							
Cost of Education Pr	Cost of Education Program						
Total charges for the program for students completing on time in 2017: \$0 Total charges may be higher for students that do not complete on time.							
Total charges for the Total charges may be	. •						
Students Initials: Initial only after you		Date: time to read and u		mation.			
License Examination	Passage Rates						
Calendar Year	Number of Graduates in Calendar Year	Number of Graduates Taking Exam	Number Who Passed First Available Exam	Number Who Failed First Available Exam	Passage Rate		
2017	Na	Na	Na	Na	Na		
2018	Na	Na	Na	Na	Na		
Licensure examination	on passage data is no	ot available from the	e state agency admin	istering the examina	ation. We are		
unable to collect dat	ŭ						
This program does n	ot require passage o	of state examination.	•				
Students Initials:		Date:					
Initial only after you				mation.			
<u>Federal Student Loan Debt</u>							
Students at the Delancey Street Academy are not eligible for federal student loans. This institution does not meet the U.S. Department of Education criteria that would allow its students to participate in federal student aid programs.							
Students Initials: Date: Initial only after you have had sufficient time to read and understand the information.							





STUDENTS RIGHT TO CANCEL:

The student has the right to cancel and obtain a refund of charges paid through attendance at the first class session, or the seventh day after enrollment, whichever is later. The student has the right to a full refund of all charges if he/she cancels this agreement by submitting a Delancey Street Academy drop or withdrawal form, handed in to the administration office prior to close of business on Monday of the second week of the session.

In addition, the student may withdraw from a course after instruction has started by submitting a drop or withdrawal form and receive a pro-rated refund for the unused portion of the tuition and other refundable charges if the student has completed 60% or less of the instruction. If the student has received federal student financial aid funds, the student is entitled to a refund of monies not paid from federal student financial aid program funds. Refunds will be made within 30 days of cancellation or withdrawal. Students who have completed 60% or less of the period of attendance shall receive a pro-rata refund.

If the student obtains a loan to pay for an educational program, the student will have the responsibility to repay the full amount of the loan plus interest, less the amount of any refund. If the student is eligible for a loan guaranteed by the federal or state government and the student defaults on the loan, both of the following may occur.

- 1. The federal or state government or a loan guarantee agency may take action against the student, including applying any income tax refund to which the person is entitled to reduce the balance owed on the loan; and
- 2. The student may not be eligible for any other federal student financial aid at another institution or other governmental financial assistance until the loan is repaid.

Delancey Street Academy charges no monies in any aspect and no student requires loans, grants or any financing during the duration of the institution. Thus a refund policy does not apply.

Student Name - Print		
Student Signature	Date	
School Official	Date	



DEFINITIONS

- "Number of Students Who Began the Program" means the number of students who began a program who were scheduled to complete the program within 100% of the published length within the reporting calendar year and excludes all students who cancelled during the cancellation period.
- "Students Available for Graduation" is the number of students who began the program minus the number of students who have died, been incarcerated, or been called to active military duty.
- "Number of On-time Graduates" is the number of students who completed the program within 100% of the published program length within the reporting calendar year.
- "On-Time Completion Rate" is the number of on-time graduates divided by the number of students available for graduation.
- "150% Graduates" is the number of students who completed the program within 150% of the program length (includes on time graduates).
- "150% Completion Rate" is the number of students who completed the program in the reported calendar year within 150% of the published program length, including ontime graduates, divided by the number of students available for graduation.
- "Graduates Available for Employment" means the number of graduates minus the number of graduates unavailable for employment.
- "Graduates Unavailable for Employment" means the graduates who, after graduation, die, become incarcerated, are called to active military duty, are international students that leave the United States or do not have a visa allowing employment in the United States, or are continuing their education in an accredited or bureau-approved postsecondary institution.
- "Graduates Employed in the Field" means graduates who beginning within six months after a student completes the applicable educational program are gainfully employed, whose employment has been reported, and for whom the institution has documented verification of employment for occupations for which the state requires passing an examination, the six months period begins after the announcement of the examination results for the first examination available after a student completes an applicable educational program.
- "Placement Rate Employed in the Field" is calculated by dividing the number of graduates gainfully employed in the field by the number of graduates available for employment.
- "Number of Graduates Taking Exam" is the number of graduates who took the first available exam in the reported calendar year
- "First Available Exam Date" is the date for the first available exam after a student completed a program.
- "Passage Rate" is calculated by dividing the number of graduates who passed the exam by the number of graduates who took the reported licensing exam.



- "Number Who Passed First Available Exam" is the number of graduates who took and passed the first available licensing exam after completing the program.
- "Salary" is as reported by graduate or graduates employer.
- "No Salary Information Reported" is the number of graduates for whom, after making reasonable attempts, the school was not able to obtain salary information.

Student's Initials: Date: _ Initial only after you have had sufficinformation.	ient time to read and understand the
any information you may have relating	for Private Postsecondary Education. Regardless of to completion rates, placement rates, starting this fact sheet contains the information as
satisfactorily answered by the institution Postsecondary Education at 2535 Capit	ording this fact sheet that have not been on may be directed to the Bureau for Private tol Oaks Drive, Suite 400, Sacramento, CA 95833, amber (888) 370-7589 or by fax (916) 263-1897.
Student Name - Print	
Student Signature	 Date
School Official	 Date



SCHOOL PERFORMANCE FACT SHEET

CALENDAR YEARS 2017-2018 Word Processing-700 hours

On-Time Completion Rates (Graduation Rates), (Includes data for the two calendar years prior to reporting)

Calendar Year	Number of Students Who Began Program	Students Available for Graduation	Number of On Time Graduates	On-Time Completion Rate
2017	<u>1</u>	<u>1</u>	<u>1</u>	<u>100%</u>
2018	<u>1</u>	<u>1</u>	<u>1</u>	<u>100%</u>

Student's Initials:	Date:
Initial only after you have had sufficie	ent time to read and understand the information.

Job Placement Rates (Includes data for the two calendar years prior to reporting).

Calendar Year	Number of Students Who Began Program	Number of Graduates	Graduates Available for Employment	Graduates Employed in the Field	Placement Rate % Employed in the Field
2017	<u>1</u>	<u>1</u>	<u>1</u>	<u>1</u>	<u>100%</u>
2018	1	1	1	1	100%

You may obtain from the institution a list of the employment positions determined to be in the field for which a student received education and training through the administrative office at the Delancey Street Office Room 202.

Gainfully Employed Categories

Part—Time vs. Full-Time Employment (Includes data for the two calendar years prior to reporting)

Calendar Year	Graduates Employed in the Field 20-29 hours per week	Graduates Employed in the Field at least 30 hours per week	Total Graduates Employed in the Field
2017	<u>0</u>	<u>1</u>	<u>1</u>
2018	<u>0</u>	<u>1</u>	<u>1</u>



Single Positions vs. Concurrent Aggregated Position

Calendar Year	Graduates Employed in the Field in a Single Position	Graduates Employed in the Field in Concurrent Aggregated Positions	Total Graduates Employed in the Field
2017	<u>1</u>	<u>0</u>	<u>1</u>
2018	1	<u>0</u>	1

Self-Employed / Freelance Positions

Calendar Year	Graduates Employed who are Self- Employed or Working Freelance	Total Graduates Employed in the Field
2017	<u>0</u>	<u>1</u>
2018	<u>0</u>	<u>1</u>

Institutional Employment

Calendar Year	Graduates Employed in the Field who are Employed by the Institution, an Employer Owned by the Institution, or an Employer who Shares Ownership with the Institution	Total Graduates Employed in the Field
2017	<u>0</u>	<u>1</u>
2018	<u>0</u>	1

Student's Initials:	Date:
Initial only after you have had suff	icient time to read and understand the information



Salary and Wage Information (includes data for the two calendar years prior to reporting)

A list of sources used to substantiate salary disclosures is available from the school.

To obtain this list, please ask an institutional representative.

Calendar Year	Graduates Available for Employment	Graduates Employed in Field			Salary Not Reported
2017	1	1			1
2018	1	1			1

-		•					
Students Initials: Date: Initial only after you have had sufficient time to read and understand the information.							
Cost of Education Program							
Total charges for the program for students completing on time in 2017: \$0 Total charges may be higher for students that do not complete on time.							
Total charges for the Total charges may b	. •	, -					
Students Initials:		Date:					
Initial only after you	u have had sufficient	t time to read and u	nderstand the infor	mation.			
License Examination	n Passage Rates						
Calendar Year	Number of Graduates in Calendar Year	Number of Graduates Taking Exam	Number Who Passed First Available Exam	Number Who Failed First Available Exam	Passage Rate		
2017	Na	Na	Na	Na	Na		
2018	Na	Na	Na	Na	Na		
Licensure examination passage data is not available from the state agency administering the examination. We are unable to collect data from # graduates. This program does not require passage of state examination.							
Students Initials:		Date:					
Initial only after you				mation.			
Federal Student Loan Debt							
Students at the Delancey Street Academy are not eligible for federal student loans. This institution does not meet the U.S. Department of Education criteria that would allow its students to participate in federal student aid programs.							
Students Initials: Date: Initial only after you have had sufficient time to read and understand the information.							
		3	3				



STUDENTS RIGHT TO CANCEL:

The student has the right to cancel and obtain a refund of charges paid through attendance at the first class session, or the seventh day after enrollment, whichever is later. The student has the right to a full refund of all charges if he/she cancels this agreement by submitting a Delancey Street Academy drop or withdrawal form, handed in to the administration office prior to close of business on Monday of the second week of the session.

In addition, the student may withdraw from a course after instruction has started by submitting a drop or withdrawal form and receive a pro-rated refund for the unused portion of the tuition and other refundable charges if the student has completed 60% or less of the instruction. If the student has received federal student financial aid funds, the student is entitled to a refund of monies not paid from federal student financial aid program funds. Refunds will be made within 30 days of cancellation or withdrawal. Students who have completed 60% or less of the period of attendance shall receive a pro-rata refund.

If the student obtains a loan to pay for an educational program, the student will have the responsibility to repay the full amount of the loan plus interest, less the amount of any refund. If the student is eligible for a loan guaranteed by the federal or state government and the student defaults on the loan, both of the following may occur.

- 1. The federal or state government or a loan guarantee agency may take action against the student, including applying any income tax refund to which the person is entitled to reduce the balance owed on the loan; and
- 2. The student may not be eligible for any other federal student financial aid at another institution or other governmental financial assistance until the loan is repaid.

Delancey Street Academy charges no monies in any aspect and no student requires loans, grants or any financing during the duration of the institution. Thus a refund policy does not apply.

Student Name - Print		
Student Signature	Date	
School Official	Date	



DEFINITIONS

- "Number of Students Who Began the Program" means the number of students who began a program who were scheduled to complete the program within 100% of the published length within the reporting calendar year and excludes all students who cancelled during the cancellation period.
- "Students Available for Graduation" is the number of students who began the program minus the number of students who have died, been incarcerated, or been called to active military duty.
- "Number of On-time Graduates" is the number of students who completed the program within 100% of the published program length within the reporting calendar year.
- "On-Time Completion Rate" is the number of on-time graduates divided by the number of students available for graduation.
- "150% Graduates" is the number of students who completed the program within 150% of the program length (includes on time graduates).
- "150% Completion Rate" is the number of students who completed the program in the reported calendar year within 150% of the published program length, including ontime graduates, divided by the number of students available for graduation.
- "Graduates Available for Employment" means the number of graduates minus the number of graduates unavailable for employment.
- "Graduates Unavailable for Employment" means the graduates who, after graduation, die, become incarcerated, are called to active military duty, are international students that leave the United States or do not have a visa allowing employment in the United States, or are continuing their education in an accredited or bureau-approved postsecondary institution.
- "Graduates Employed in the Field" means graduates who beginning within six months after a student completes the applicable educational program are gainfully employed, whose employment has been reported, and for whom the institution has documented verification of employment for occupations for which the state requires passing an examination, the six months period begins after the announcement of the examination results for the first examination available after a student completes an applicable educational program.
- "Placement Rate Employed in the Field" is calculated by dividing the number of graduates gainfully employed in the field by the number of graduates available for employment.
- "Number of Graduates Taking Exam" is the number of graduates who took the first available exam in the reported calendar year
- "First Available Exam Date" is the date for the first available exam after a student completed a program.
- "Passage Rate" is calculated by dividing the number of graduates who passed the exam by the number of graduates who took the reported licensing exam.



- "Number Who Passed First Available Exam" is the number of graduates who took and passed the first available licensing exam after completing the program.
- "Salary" is as reported by graduate or graduates employer.
- "No Salary Information Reported" is the number of graduates for whom, after making reasonable attempts, the school was not able to obtain salary information.

Student's Initials: Date: Initial only after you have had sufficient information.	
This fact sheet is filed with the Bureau for lany information you may have relating to calculated pursuant to state law.	1
· · · · · · · · · · · · · · · · · · ·	_
Student Name - Print	
Student Signature	Date
School Official	 Date