

# SCHOOL PERFORMANCE FACT SHEET 2017 & 2018 Calendar Years

# Basic Literacy in ESL (ESL 100) - 24 weeks

# **On-Time Completion Rates (Graduation Rates)**

Includes data for the two calendar years prior to reporting

Calendar Year	Number of Students who Began Program	Students Available for Graduation	Number of On- Time Graduates	On-Time Completion Rate
2017	0	0	0	0%
2018	0	0	0	0%

Student's Initials: \_\_\_\_\_ Date: \_\_\_\_\_

Initial only after you have sufficient time to read and understand the information.

#### Job Placement Rates Includes data for the two calendar years prior to reporting

Calendar Year	Number of Students who Began Program	Number of Graduates	Graduates Available for Employment	Graduates Employed in the Field	Placement Rate % Employed in the Field
2017	0	0	0	0	0
2018	0	0	0	0	0

Students are entitled to a list of the job classifications considered in the field of this educational program. To obtain this list, please ask an institution representative.

#### Gainfully Employed Categories Includes data for the two calendar years prior to reporting

# Part-Time vs. Full-Time Employment

Calendar Year	Graduate Employed in the Field 20-29 Hours Per Week	Graduates Employed in the Field at Least 30 Hours Per Week	Total Graduates Employed in the Field
2017	0	0	0
2018	0	0	0

Calendar Year	Graduates Employed in the Field in a Single Position	Graduates Employed in the Field in Concurrent Aggregate Positions	Total Graduates Employed in the Field
2017	0	0	0
2018	0	0	0

#### American Academy of English



530 Golden Gate Avenue, San Francisco, CA 94102 tel: (415) 567-0189 fax: (415) 567-1475 web: www.aae.edu info@aae.edu

# Self-Employed / Freelance Positions

Calendar Year	Graduates Employed who are Self- Employed or Working Freelance	Total Graduates Employed in the Field
2017	0	0
2018	0	0

### **Institutional Employment**

Calendar Year	Graduates Employed in the Field who are Employed by the Institution, an Employer Owned by the Institution, or an Employer who Shares Ownership with the Institution.	Total Graduates Employed in the Field
2017	0	0
2018	0	0

Student's Initials: \_\_\_\_\_ Date: \_\_\_\_\_

Initial only after you have sufficient time to read and understand the information.

#### License Examination Passage Rates Includes data for the two calendar years prior to reporting

Calendar Year	Number of Graduates in Calendar Year	Number of Graduates Taking Exam	Number Who Passed First Available Exam	Number Who Failed First Available Exam	Passage Rate
2017	0	0	0	0	0
2018	0	0	0	0	0

Program does not lead to Licensure.

Student's Initials: \_\_\_\_\_ Date: \_\_\_\_\_ Initial only after you have sufficient time to read and understand the information.

# Salary and Wage Information

Annual salary and wages reported for graduates employed in the field.

Calendar	Graduates	Graduates	\$20,001	\$35,001	\$40,001	\$45,001	No Salary
Year	Available for	Employed	-	-	-	-	Information
	Employment	in Field	\$25,000	\$40,000	\$45,000	\$50,000	Reported
2017	0	0	0	0	0	0	0
2018	0	0	0	0	0	0	0

Students are entitled to a list of the objective sources of information used to substantiate the salary disclosure. To obtain this list, please ask an institutional representative.

Student's Initials: \_\_\_\_\_ Date: \_\_\_\_\_



# Cost of Educational Program

Total charges for the program for students completing on-time in 2017: \$3,250. Total Charges may be higher for students that do not complete on-time.

Total charges for the program for students completing on-time in 2018: \$3,250. Total Charges may be higher for students that do not complete on-time.

Student's Initials: \_\_\_\_\_\_ Date: \_\_\_\_\_\_ Initial only after you have had sufficient time to read and understand the information.

<u>Federal Student Loan Debt</u> Students at the American Academy of English are not eligible for federal student loans. This institution does not meet the U.S. Department of Education criteria that would allow its students to participate in federal student aid programs.

Student's Initials: \_\_\_\_\_\_ Date: \_\_\_\_\_\_ Initial only after you have had sufficient time to read and understand the information.

This fact sheet is filed with the Bureau for Private Postsecondary Education. Regardless of any information you may have relating to completion rates, placement rates, starting salaries, or license exam passage rates, this fact sheet contains the information as calculated pursuant to state law.

Any questions a student may have regarding this fact sheet that have not been satisfactorily answered by the institution may be directed to the Bureau for Private Postsecondary Education at 1747 N. Market Blvd., Suite 225, Sacramento, CA 95834, www.bppe.ca.gov, Toll Free (888) 370-7589, Fax (916) 263-1897.

I have read and understand this School Performance Fact Sheet. The School Performance Fact Sheet was reviewed and discussed with a school official prior to signing an enrollment agreement.

Student Name - Print

Student Signature

Date

School Official



- "Number of Students Who Began the Program" means the number of students who began a program who were scheduled to complete the program within 100% of the published program length within the reporting calendar year and excludes all students who cancelled during the cancellation period.
- "Students Available for Graduation" is the number of students who began the program minus the number of students who have died, been incarcerated, or been called to active military duty.
- "Number of On-time Graduates" is the number of students who completed the program within 100% of the published program length within the reporting calendar year.
- "On-time Completion Rate" is the number of on-time graduates divided by the number of students available for graduation.
- "150% Graduates" is the number of students who completed the program within 150% of the program length (includes on-time graduates).
- "150% Completion Rate" is the number of students who completed the program in the reported calendar year within 150% of the published program length, including on-time graduates, divided by the number of students available for graduation.
- "Graduates Available for Employment" means the number of graduates minus the number of graduates unavailable for employment.
- "Graduates Unavailable for Employment" means the graduates who, after graduation, die, become incarcerated, are called to active military duty, are international students that leave the United States or do not have a visa allowing employment in the United States, or are continuing their education in an accredited or bureau-approved postsecondary institution.
- "Graduates Employed in the Field" means graduates who beginning within six months after a student completes the applicable educational program are gainfully employed, whose employment has been reported, and for whom the institution has documented verification of employment. For occupations for which the state requires passing an examination, the six months period begins after the announcement of the examination results for the first examination available after a student completes an applicable educational program.
- "Placement Rate Employed in the Field" is calculated by dividing the number of graduates gainfully employed in the field by the number of graduates available for employment.
- "Number of Graduates Taking Exam" is the number of graduates who took the first available exam in the reported calendar year.
- "First Available Exam Date" is the date for the first available exam after a student completed a program.
- "Passage Rate" is calculated by dividing the number of graduates who passed the exam by the number of graduates who took the reported licensing exam.
- "Number Who Passed First Available Exam" is the number of graduates who took and passed the first available licensing exam after completing the program.
- "Salary" is as reported by graduate or graduate's employer.
- "No Salary Information Reported" is the number of graduates for whom, after making reasonable attempts, the school was not able to obtain salary information.



# STUDENT'S RIGHT TO CANCEL

The student has a right to cancel the enrollment agreement and obtain a refund of charges, less non-refundable charges, paid through attendance at the first class session, or the seventh day after enrollment, whichever is later. The date by which you must exercise your right to cancel or withdraw and receive a refund is:

All students are advised that a notice of cancellations must be submitted in writing to the address or email above. The Academy shall refund 100 percent of the amount paid for institutional charges, less a reasonable deposit or application fee, not to exceed two hundred fifty dollars (\$250), and any other nonrefundable fees, if notice of cancellation is made through attendance at the first class session, or the seventh day after enrollment, whichever is later. If an applicant is rejected for enrollment by the institution, or if a prospective student has his/her visa application rejected, a full refund of all monies paid will be made to the applicant, less the nonrefundable application fee and any nonrefundable fees not to exceed a maximum total of five hundred dollars (\$500) as itemized in the enrollment agreement. If an applicant accepted by the institution cancels prior to the start of scheduled classes, the institution will refund all monies paid, less the nonrefundable application fee and any nonrefundable of five hundred dollars (\$500) as itemized in the enrollment agreement. If the Academy cancels or discontinues a course or educational program, the Academy will refund all unearned institutional charges paid to the Academy.



# SCHOOL PERFORMANCE FACT SHEET 2017 & 2018 Calendar Years

# Beginning ESL (ESL 200) – 24 weeks

### **On-Time Completion Rates (Graduation Rates)**

Includes data for the two calendar years prior to reporting

Calendar Year	Number of Students who Began Program	Students Available for Graduation	Number of On- Time Graduates	On-Time Completion Rate
2017	68	68	52	76%
2018	51	51	38	75%

Student's Initials: \_\_\_\_\_ Date: \_\_\_\_\_

Initial only after you have sufficient time to read and understand the information.

#### Job Placement Rates Includes data for the two calendar years prior to reporting

Calendar Year	Number of Students who Began Program	Number of Graduates	Graduates Available for Employment	Graduates Employed in the Field	Placement Rate % Employed in the Field
2017	0	0	0	0	0
2018	0	0	0	0	0

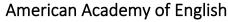
Students are entitled to a list of the job classifications considered in the field of this educational program. To obtain this list, please ask an institution representative.

### Gainfully Employed Categories Includes data for the two calendar years prior to reporting

#### Part-Time vs. Full-Time Employment

Calendar Year	Graduate Employed in the Field 20-29 Hours Per Week	Graduates Employed in the Field at Least 30 Hours Per Week	Total Graduates Employed in the Field
2017	0	0	0
2018	0	0	0

Calendar	Graduates Employed in the	Graduates Employed in the Field	Total Graduates
Year	Field in a Single Position	in Concurrent Aggregate Positions	Employed in the Field
2017	0	0	0
2018	0	0	0





### Self-Employed / Freelance Positions

Calendar Year	Graduates Employed who are Self- Employed or Working Freelance	Total Graduates Employed in the Field
2017	0	0
2018	0	0

# Institutional Employment

Calendar Year	Graduates Employed in the Field who are Employed by the Institution, an Employer Owned by the Institution, or an Employer who Shares Ownership with the Institution.	Total Graduates Employed in the Field
2017	0	0
2018	0	0

Student's Initials: \_\_\_\_\_ Date: \_\_\_\_\_

Initial only after you have sufficient time to read and understand the information.

#### License Examination Passage Rates Includes data for the two calendar years prior to reporting

Calendar Year	Number of Graduates in Calendar Year	Number of Graduates Taking Exam	Number Who Passed First Available Exam	Number Who Failed First Available Exam	Passage Rate
2017	0	0	0	0	0
2018	0	0	0	0	0

Program does not lead to Licensure.

Student's Initials: \_\_\_\_\_ Date: \_\_\_\_\_

Initial only after you have sufficient time to read and understand the information.

# Salary and Wage Information

Annual salary and wages reported for graduates employed in the field.

Calendar	Graduates	Graduates	\$20,001	\$35,001	\$40,001	\$45,001	No Salary
Year	Available for	Employed	-	-	-	-	Information
	Employment	in Field	\$25,000	\$40,000	\$45,000	\$50,000	Reported
2017	0	0	0	0	0	0	0
2018	0	0	0	0	0	0	0

Students are entitled to a list of the objective sources of information used to substantiate the salary disclosure. To obtain this list, please ask an institutional representative.

Student's Initials: \_\_\_\_\_ Date: \_\_\_\_\_



# Cost of Educational Program

Total charges for the program for students completing on-time in 2017: \$3,250. Total Charges may be higher for students that do not complete on-time.

Total charges for the program for students completing on-time in 2018: \$3,250. Total Charges may be higher for students that do not complete on-time.

Student's Initials: \_\_\_\_\_ Date: \_\_\_\_\_ Initial only after you have had sufficient time to read and understand the information.

<u>Federal Student Loan Debt</u> Students at the American Academy of English are not eligible for federal student loans. This institution does not meet the U.S. Department of Education criteria that would allow its students to participate in federal student aid programs.

Student's Initials: \_\_\_\_\_\_ Date: \_\_\_\_\_ Initial only after you have had sufficient time to read and understand the information.

This fact sheet is filed with the Bureau for Private Postsecondary Education. Regardless of any information you may have relating to completion rates, placement rates, starting salaries, or license exam passage rates, this fact sheet contains the information as calculated pursuant to state law.

Any questions a student may have regarding this fact sheet that have not been satisfactorily answered by the institution may be directed to the Bureau for Private Postsecondary Education at 1747 N. Market Blvd., Suite 225, Sacramento, CA 95834, www.bppe.ca.gov, Toll Free (888) 370-7589, fax (916) 263-1897.

I have read and understand this School Performance Fact Sheet. The School Performance Fact Sheet was reviewed and discussed with a school official prior to signing an enrollment agreement.

Student Name - Print

Student Signature

Date

School Official



- "Number of Students Who Began the Program" means the number of students who began a program who were scheduled to complete the program within 100% of the published program length within the reporting calendar year and excludes all students who cancelled during the cancellation period.
- "Students Available for Graduation" is the number of students who began the program minus the number of students who have died, been incarcerated, or been called to active military duty.
- "Number of On-time Graduates" is the number of students who completed the program within 100% of the published program length within the reporting calendar year.
- "On-time Completion Rate" is the number of on-time graduates divided by the number of students available for graduation.
- "150% Graduates" is the number of students who completed the program within 150% of the program length (includes on-time graduates).
- "150% Completion Rate" is the number of students who completed the program in the reported calendar year within 150% of the published program length, including on-time graduates, divided by the number of students available for graduation.
- "Graduates Available for Employment" means the number of graduates minus the number of graduates unavailable for employment.
- "Graduates Unavailable for Employment" means the graduates who, after graduation, die, become incarcerated, are called to active military duty, are international students that leave the United States or do not have a visa allowing employment in the United States, or are continuing their education in an accredited or bureau-approved postsecondary institution.
- "Graduates Employed in the Field" means graduates who beginning within six months after a student completes the applicable educational program are gainfully employed, whose employment has been reported, and for whom the institution has documented verification of employment. For occupations for which the state requires passing an examination, the six months period begins after the announcement of the examination results for the first examination available after a student completes an applicable educational program.
- "Placement Rate Employed in the Field" is calculated by dividing the number of graduates gainfully employed in the field by the number of graduates available for employment.
- "Number of Graduates Taking Exam" is the number of graduates who took the first available exam in the reported calendar year.
- "First Available Exam Date" is the date for the first available exam after a student completed a program.
- "Passage Rate" is calculated by dividing the number of graduates who passed the exam by the number of graduates who took the reported licensing exam.
- "Number Who Passed First Available Exam" is the number of graduates who took and passed the first available licensing exam after completing the program.
- "Salary" is as reported by graduate or graduate's employer.
- "No Salary Information Reported" is the number of graduates for whom, after making reasonable attempts, the school was not able to obtain salary information.



# STUDENT'S RIGHT TO CANCEL

The student has a right to cancel the enrollment agreement and obtain a refund of charges, less non-refundable charges, paid through attendance at the first class session, or the seventh day after enrollment, whichever is later. The date by which you must exercise your right to cancel or withdraw and receive a refund is:

All students are advised that a notice of cancellations must be submitted in writing to the address or email above. The Academy shall refund 100 percent of the amount paid for institutional charges, less a reasonable deposit or application fee, not to exceed two hundred fifty dollars (\$250), and any other nonrefundable fees, if notice of cancellation is made through attendance at the first class session, or the seventh day after enrollment, whichever is later. If an applicant is rejected for enrollment by the institution, or if a prospective student has his/her visa application rejected, a full refund of all monies paid will be made to the applicant, less the nonrefundable application fee and any nonrefundable fees not to exceed a maximum total of five hundred dollars (\$500) as itemized in the enrollment agreement. If an applicant accepted by the institution cancels prior to the start of scheduled classes, the institution will refund all monies paid, less the nonrefundable application fee and any nonrefundable of five hundred dollars (\$500) as itemized in the enrollment agreement. If the Academy cancels or discontinues a course or educational program, the Academy will refund all unearned institutional charges paid to the Academy.



# SCHOOL PERFORMANCE FACT SHEET 2017 & 2018 Calendar Years

# Intermediate ESL (ESL 300) - 24 weeks

### On-Time Completion Rates (Graduation Rates)

Includes data for the two calendar years prior to reporting

Calendar Year	Number of Students who Began Program	Students Available for Graduation	Number of On- Time Graduates	On-Time Completion Rate
2017	90	90	52	58%
2018	76	76	51	67%

Student's Initials: \_\_\_\_\_ Date: \_\_\_\_\_

Initial only after you have sufficient time to read and understand the information.

#### Job Placement Rates Includes data for the two calendar years prior to reporting

Calendar Year	Number of Students who Began Program	Number of Graduates	Graduates Available for Employment	Graduates Employed in the Field	Placement Rate % Employed in the Field
2017	0	0	0	0	0
2018	0	0	0	0	0

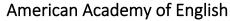
Students are entitled to a list of the job classifications considered in the field of this educational program. To obtain this list, please ask an institution representative.

### Gainfully Employed Categories Includes data for the two calendar years prior to reporting

#### Part-Time vs. Full-Time Employment

Calendar Year	Graduate Employed in the Field 20-29 Hours Per Week	Graduates Employed in the Field at Least 30 Hours Per Week	d Total Graduates Employed in the Field	
2017	0	0	0	
2018	0	0	0	

Calendar	Graduates Employed in the	Graduates Employed in the Field	Total Graduates
Year	Field in a Single Position	in Concurrent Aggregate Positions	Employed in the Field
2017	0	0	0
2018	0	0	0





# Self-Employed / Freelance Positions

Calendar Year	Graduates Employed who are Self- Employed or Working Freelance	Total Graduates Employed in the Field
2017	0	0
2018	0	0

### Institutional Employment

Calendar Year	Graduates Employed in the Field who are Employed by the Institution, an Employer Owned by the Institution, or an Employer who Shares Ownership with the Institution.	Total Graduates Employed in the Field
2017	0	0
2018	0	0

Student's Initials: \_\_\_\_\_ Date: \_\_\_\_\_

Initial only after you have sufficient time to read and understand the information.

#### License Examination Passage Rates Includes data for the two calendar years prior to reporting

Calendar Year	Number of Graduates in Calendar Year	Number of Graduates Taking Exam	Number Who Passed First Available Exam	Number Who Failed First Available Exam	Passage Rate
2017	0	0	0	0	0
2018	0	0	0	0	0

Program does not lead to Licensure.

Student's Initials: \_\_\_\_\_ Date: \_\_\_\_\_

Initial only after you have sufficient time to read and understand the information.

# Salary and Wage Information

Annual salary and wages reported for graduates employed in the field.

Calendar	Graduates Available for	Graduates	\$20,001	\$35,001	\$40,001	\$45,001	No Salary Information
Year	Employment	Employed in Field	- \$25,000	- \$40,000	- \$45,000	- \$50,000	Reported
2017	0	0	0	0	0	0	0
2018	0	0	0	0	0	0	0

Students are entitled to a list of the objective sources of information used to substantiate the salary disclosure. To obtain this list, please ask an institutional representative.

Student's Initials: \_\_\_\_\_ Date: \_\_\_\_



# Cost of Educational Program

Total charges for the program for students completing on-time in 2017: \$3,250. Total Charges may be higher for students that do not complete on-time.

Total charges for the program for students completing on-time in 2018: \$3,250. Total Charges may be higher for students that do not complete on-time.

Student's Initials: \_\_\_\_\_\_ Date: \_\_\_\_\_ Initial only after you have had sufficient time to read and understand the information.

<u>Federal Student Loan Debt</u> Students at the American Academy of English are not eligible for federal student loans. This institution does not meet the U.S. Department of Education criteria that would allow its students to participate in federal student aid programs.

Student's Initials: \_\_\_\_\_\_ Date: \_\_\_\_\_ Initial only after you have had sufficient time to read and understand the information.

This fact sheet is filed with the Bureau for Private Postsecondary Education. Regardless of any information you may have relating to completion rates, placement rates, starting salaries, or license exam passage rates, this fact sheet contains the information as calculated pursuant to state law.

Any questions a student may have regarding this fact sheet that have not been satisfactorily answered by the institution may be directed to the Bureau for Private Postsecondary Education at 1747 N. Market Blvd., Suite 225, Sacramento, CA 95834, www.bppe.ca.gov, Toll Free (888) 370-7589, Fax (916) 263-1897.

I have read and understand this School Performance Fact Sheet. The School Performance Fact Sheet was reviewed and discussed with a school official prior to signing an enrollment agreement.

Student Name - Print

Student Signature

Date

School Official



- "Number of Students Who Began the Program" means the number of students who began a program who were scheduled to complete the program within 100% of the published program length within the reporting calendar year and excludes all students who cancelled during the cancellation period.
- "Students Available for Graduation" is the number of students who began the program minus the number of students who have died, been incarcerated, or been called to active military duty.
- "Number of On-time Graduates" is the number of students who completed the program within 100% of the published program length within the reporting calendar year.
- "On-time Completion Rate" is the number of on-time graduates divided by the number of students available for graduation.
- "150% Graduates" is the number of students who completed the program within 150% of the program length (includes on-time graduates).
- "150% Completion Rate" is the number of students who completed the program in the reported calendar year within 150% of the published program length, including on-time graduates, divided by the number of students available for graduation.
- "Graduates Available for Employment" means the number of graduates minus the number of graduates unavailable for employment.
- "Graduates Unavailable for Employment" means the graduates who, after graduation, die, become incarcerated, are called to active military duty, are international students that leave the United States or do not have a visa allowing employment in the United States, or are continuing their education in an accredited or bureau-approved postsecondary institution.
- "Graduates Employed in the Field" means graduates who beginning within six months after a student completes the applicable educational program are gainfully employed, whose employment has been reported, and for whom the institution has documented verification of employment. For occupations for which the state requires passing an examination, the six months period begins after the announcement of the examination results for the first examination available after a student completes an applicable educational program.
- "Placement Rate Employed in the Field" is calculated by dividing the number of graduates gainfully employed in the field by the number of graduates available for employment.
- "Number of Graduates Taking Exam" is the number of graduates who took the first available exam in the reported calendar year.
- "First Available Exam Date" is the date for the first available exam after a student completed a program.
- "Passage Rate" is calculated by dividing the number of graduates who passed the exam by the number of graduates who took the reported licensing exam.
- "Number Who Passed First Available Exam" is the number of graduates who took and passed the first available licensing exam after completing the program.
- "Salary" is as reported by graduate or graduate's employer.
- "No Salary Information Reported" is the number of graduates for whom, after making reasonable attempts, the school was not able to obtain salary information.



# STUDENT'S RIGHT TO CANCEL

The student has a right to cancel the enrollment agreement and obtain a refund of charges, less non-refundable charges, paid through attendance at the first class session, or the seventh day after enrollment, whichever is later. The date by which you must exercise your right to cancel or withdraw and receive a refund is:

All students are advised that a notice of cancellations must be submitted in writing to the address or email above. The Academy shall refund 100 percent of the amount paid for institutional charges, less a reasonable deposit or application fee, not to exceed two hundred fifty dollars (\$250), and any other nonrefundable fees, if notice of cancellation is made through attendance at the first class session, or the seventh day after enrollment, whichever is later. If an applicant is rejected for enrollment by the institution, or if a prospective student has his/her visa application fee and any nonrefundable fees not to exceed a maximum total of five hundred dollars (\$500) as itemized in the enrollment agreement. If an applicant accepted by the institution cancels prior to the start of scheduled classes, the institution will refund all monies paid, less the nonrefundable application fee and any nonrefundable fees not to all monies paid, less the nonrefundable application fee and any nonrefundable fees not to exceed a maximum total of five hundred dollars (\$500) as itemized in the enrollment agreement. If an applicant accepted by the institution cancels prior to the start of scheduled classes, the institution will refund all monies paid, less the nonrefundable application fee and any nonrefundable fees not to exceed a maximum total of five hundred dollars (\$500) as itemized in the enrollment agreement. If the Academy cancels or discontinues a course or educational program, the Academy will refund all unearned institutional charges paid to the Academy.



# SCHOOL PERFORMANCE FACT SHEET 2017 & 2018 Calendar Years

# Advanced ESL (ESL 400) - 24 weeks

### **On-Time Completion Rates (Graduation Rates)**

Includes data for the two calendar years prior to reporting

Calendar	Number of Students	Students Available	Number of On-	On-Time
Year	who Began Program	for Graduation	Time Graduates	Completion Rate
2017	52	52	23	44%
2018	39	39	25	64%

Student's Initials: \_\_\_\_\_ Date: \_\_\_\_\_

Initial only after you have sufficient time to read and understand the information.

#### Job Placement Rates Includes data for the two calendar years prior to reporting

Calendar Year	Number of Students who Began Program	Number of Graduates	Graduates Available for Employment	Graduates Employed in the Field	Placement Rate % Employed in the Field
2017	0	0	0	0	0
2018	0	0	0	0	0

Students are entitled to a list of the job classifications considered in the field of this educational program. To obtain this list, please ask an institution representative.

#### Gainfully Employed Categories Includes data for the two calendar years prior to reporting

Part-Time vs. Full-Time Employment

Calendar Year	Graduate Employed in the Field 20-29 Hours Per Week	Graduates Employed in the Field at Least 30 Hours Per Week	Total Graduates Employed in the Field
2017	0	0	0
2018	0	0	0

Calendar	Graduates Employed in the	Graduates Employed in the Field	Total Graduates
Year	Field in a Single Position	in Concurrent Aggregate Positions	Employed in the Field
2017	0	0	0
2018	0	0	0



#### Self-Employed / Freelance Positions

Calendar Year	Graduates Employed who are Self- Employed or Working Freelance	Total Graduates Employed in the Field
2017	0	0
2018	0	0

### Institutional Employment

Calendar Year	Graduates Employed in the Field who are Employed by the Institution, an Employer Owned by the Institution, or an Employer who Shares Ownership with the Institution.	Total Graduates Employed in the Field
2017	0	0
2018	0	0

Student's Initials: \_\_\_\_\_ Date: \_\_\_\_\_

Initial only after you have sufficient time to read and understand the information.

#### License Examination Passage Rates Includes data for the two calendar years prior to reporting

Calendar Year	Number of Graduates in Calendar Year	Number of Graduates Taking Exam	Number Who Passed First Available Exam	Number Who Failed First Available Exam	Passage Rate
2017	0	0	0	0	0
2018	0	0	0	0	0

Program does not lead to Licensure.

Student's Initials: \_\_\_\_\_ Date: \_\_\_\_\_

Initial only after you have sufficient time to read and understand the information.

# Salary and Wage Information

Annual salary and wages reported for graduates employed in the field.

Calendar Year	Graduates Available for	Graduates Employed	\$20,001	\$35,001	\$40,001	\$45,001	No Salary Information
rear	Employment	in Field	\$25,000	\$40,000	\$45,000	\$50,000	Reported
2017	0	0	0	0	0	0	0
2018	0	0	0	0	0	0	0

Students are entitled to a list of the objective sources of information used to substantiate the salary disclosure. To obtain this list, please ask an institutional representative.

Student's Initials: \_\_\_\_\_ Date: \_\_\_\_\_



### Cost of Educational Program

Total charges for the program for students completing on-time in 2017: \$3,250. Total Charges may be higher for students that do not complete on-time.

Total charges for the program for students completing on-time in 2018: \$3,250. Total Charges may be higher for students that do not complete on-time.

Student's Initials: \_\_\_\_\_ Date: \_\_\_\_\_ Initial only after you have had sufficient time to read and understand the information.

<u>Federal Student Loan Debt</u> Students at the American Academy of English are not eligible for federal student loans. This institution does not meet the U.S. Department of Education criteria that would allow its students to participate in federal student aid programs.

Student's Initials: \_\_\_\_\_ Date: \_\_\_\_\_ Initial only after you have had sufficient time to read and understand the information.

This fact sheet is filed with the Bureau for Private Postsecondary Education. Regardless of any information you may have relating to completion rates, placement rates, starting salaries, or license exam passage rates, this fact sheet contains the information as calculated pursuant to state law.

Any questions a student may have regarding this fact sheet that have not been satisfactorily answered by the institution may be directed to the Bureau for Private Postsecondary Education at 1747 N. Market Blvd., Suite 225, Sacramento, CA 95834, www.bppe.ca.gov, Toll Free (888) 370-7589, Fax (916) 263-1897.

I have read and understand this School Performance Fact Sheet. The School Performance Fact Sheet was reviewed and discussed with a school official prior to signing an enrollment agreement.

Student Name - Print

Student Signature

Date

School Official



- "Number of Students Who Began the Program" means the number of students who began a program who were scheduled to complete the program within 100% of the published program length within the reporting calendar year and excludes all students who cancelled during the cancellation period.
- "Students Available for Graduation" is the number of students who began the program minus the number of students who have died, been incarcerated, or been called to active military duty.
- "Number of On-time Graduates" is the number of students who completed the program within 100% of the published program length within the reporting calendar year.
- "On-time Completion Rate" is the number of on-time graduates divided by the number of students available for graduation.
- "150% Graduates" is the number of students who completed the program within 150% of the program length (includes on-time graduates).
- "150% Completion Rate" is the number of students who completed the program in the reported calendar year within 150% of the published program length, including on-time graduates, divided by the number of students available for graduation.
- "Graduates Available for Employment" means the number of graduates minus the number of graduates unavailable for employment.
- "Graduates Unavailable for Employment" means the graduates who, after graduation, die, become incarcerated, are called to active military duty, are international students that leave the United States or do not have a visa allowing employment in the United States, or are continuing their education in an accredited or bureau-approved postsecondary institution.
- "Graduates Employed in the Field" means graduates who beginning within six months after a student completes the applicable educational program are gainfully employed, whose employment has been reported, and for whom the institution has documented verification of employment. For occupations for which the state requires passing an examination, the six months period begins after the announcement of the examination results for the first examination available after a student completes an applicable educational program.
- "Placement Rate Employed in the Field" is calculated by dividing the number of graduates gainfully employed in the field by the number of graduates available for employment.
- "Number of Graduates Taking Exam" is the number of graduates who took the first available exam in the reported calendar year.
- "First Available Exam Date" is the date for the first available exam after a student completed a program.
- "Passage Rate" is calculated by dividing the number of graduates who passed the exam by the number of graduates who took the reported licensing exam.
- "Number Who Passed First Available Exam" is the number of graduates who took and passed the first available licensing exam after completing the program.
- "Salary" is as reported by graduate or graduate's employer.
- "No Salary Information Reported" is the number of graduates for whom, after making reasonable attempts, the school was not able to obtain salary information.



# STUDENT'S RIGHT TO CANCEL

The student has a right to cancel the enrollment agreement and obtain a refund of charges, less non-refundable charges, paid through attendance at the first class session, or the seventh day after enrollment, whichever is later. The date by which you must exercise your right to cancel or withdraw and receive a refund is:

All students are advised that a notice of cancellations must be submitted in writing to the address or email above. The Academy shall refund 100 percent of the amount paid for institutional charges, less a reasonable deposit or application fee, not to exceed two hundred fifty dollars (\$250), and any other nonrefundable fees, if notice of cancellation is made through attendance at the first class session, or the seventh day after enrollment, whichever is later. If an applicant is rejected for enrollment by the institution, or if a prospective student has his/her visa application rejected, a full refund of all monies paid will be made to the applicant, less the nonrefundable application fee and any nonrefundable fees not to exceed a maximum total of five hundred dollars (\$500) as itemized in the enrollment agreement. If an applicant accepted by the institution cancels prior to the start of scheduled classes, the institution will refund all monies paid, less the nonrefundable application fee and any nonrefundable of five hundred dollars (\$500) as itemized in the enrollment agreement. If the Academy cancels or discontinues a course or educational program, the Academy will refund all unearned institutional charges paid to the Academy.



# SCHOOL PERFORMANCE FACT SHEET 2017 & 2018 Calendar Years

# TOEFL Test Preparation (ESL 500) – 24 weeks

# **On-Time Completion Rates (Graduation Rates)**

Includes data for the two calendar years prior to reporting

Calendar	Number of Students	Students Available	Number of On-	On-Time
Year	who Began Program	for Graduation	Time Graduates	Completion Rate
2017	63	63	31	49%
2018	58	58	37	64%

Student's Initials: \_\_\_\_\_ Date: \_\_\_\_\_

Initial only after you have sufficient time to read and understand the information.

#### Job Placement Rates Includes data for the two calendar years prior to reporting

Calendar Year	Number of Students who Began Program	Number of Graduates	Graduates Available for Employment	Graduates Employed in the Field	Placement Rate % Employed in the Field
2017	0	0	0	0	0
2018	0	0	0	0	0

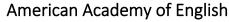
Students are entitled to a list of the job classifications considered in the field of this educational program. To obtain this list, please ask an institution representative.

#### Gainfully Employed Categories Includes data for the two calendar years prior to reporting

Part-Time vs. Full-Time Employment

Calendar Year	Graduate Employed in the Field 20-29 Hours Per Week	Graduates Employed in the Field at Least 30 Hours Per Week	Total Graduates Employed in the Field
2017	0	0	0
2018	0	0	0

Calendar Year	Graduates Employed in the Field in a Single Position	Graduates Employed in the Field in Concurrent Aggregate Positions	Total Graduates Employed in the Field
2017	0	0	0
2018	0	0	0





### Self-Employed / Freelance Positions

Calendar Year	Graduates Employed who are Self- Employed or Working Freelance	Total Graduates Employed in the Field
2017	0	0
2018	0	0

# Institutional Employment

Calendar Year	Graduates Employed in the Field who are Employed by the Institution, an Employer Owned by the Institution, or an Employer who Shares Ownership with the Institution.	Total Graduates Employed in the Field
2017	0	0
2018	0	0

Student's Initials: \_\_\_\_\_ Date: \_\_\_\_\_

Initial only after you have sufficient time to read and understand the information.

#### License Examination Passage Rates Includes data for the two calendar years prior to reporting

Calendar Year	Number of Graduates in Calendar Year	Number of Graduates Taking Exam	Number Who Passed First Available Exam	Number Who Failed First Available Exam	Passage Rate
2017	0	0	0	0	0
2018	0	0	0	0	0

Program does not lead to Licensure.

Student's Initials: \_\_\_\_\_ Date: \_\_\_\_\_

Initial only after you have sufficient time to read and understand the information.

#### Salary and Wage Information

Annual salary and wages reported for graduates employed in the field.

Calendar	Graduates	Graduates	\$20,001	\$35,001	\$40,001	\$45,001	No Salary
Year	Available for	Employed	-	-	-	-	Information
	Employment	in Field	\$25,000	\$40,000	\$45,000	\$50,000	Reported
2017	0	0	0	0	0	0	0
2018	0	0	0	0	0	0	0

Students are entitled to a list of the objective sources of information used to substantiate the salary disclosure. To obtain this list, please ask an institutional representative.

Student's Initials: \_\_\_\_\_ Date: \_\_\_\_\_



# Cost of Educational Program

Total charges for the program for students completing on-time in 2017: \$3,250. Total Charges may be higher for students that do not complete on-time.

Total charges for the program for students completing on-time in 2018: \$3,250. Total Charges may be higher for students that do not complete on-time.

Student's Initials: \_\_\_\_\_ Date: \_\_\_\_\_ Initial only after you have had sufficient time to read and understand the information.

<u>Federal Student Loan Debt</u> Students at the American Academy of English are not eligible for federal student loans. This institution does not meet the U.S. Department of Education criteria that would allow its students to participate in federal student aid programs.

Student's Initials: \_\_\_\_\_\_ Date: \_\_\_\_\_ Initial only after you have had sufficient time to read and understand the information.

This fact sheet is filed with the Bureau for Private Postsecondary Education. Regardless of any information you may have relating to completion rates, placement rates, starting salaries, or license exam passage rates, this fact sheet contains the information as calculated pursuant to state law.

Any questions a student may have regarding this fact sheet that have not been satisfactorily answered by the institution may be directed to the Bureau for Private Postsecondary Education at 1747 N. Market Blvd., Suite 225, Sacramento, CA 95834, www.bppe.ca.gov, Toll Free (888) 370-7589, Fax (916) 263-1897.

I have read and understand this School Performance Fact Sheet. The School Performance Fact Sheet was reviewed and discussed with a school official prior to signing an enrollment agreement.

Student Name - Print

Student Signature

Date

School Official



- "Number of Students Who Began the Program" means the number of students who began a program who were scheduled to complete the program within 100% of the published program length within the reporting calendar year and excludes all students who cancelled during the cancellation period.
- "Students Available for Graduation" is the number of students who began the program minus the number of students who have died, been incarcerated, or been called to active military duty.
- "Number of On-time Graduates" is the number of students who completed the program within 100% of the published program length within the reporting calendar year.
- "On-time Completion Rate" is the number of on-time graduates divided by the number of students available for graduation.
- "150% Graduates" is the number of students who completed the program within 150% of the program length (includes on-time graduates).
- "150% Completion Rate" is the number of students who completed the program in the reported calendar year within 150% of the published program length, including on-time graduates, divided by the number of students available for graduation.
- "Graduates Available for Employment" means the number of graduates minus the number of graduates unavailable for employment.
- "Graduates Unavailable for Employment" means the graduates who, after graduation, die, become incarcerated, are called to active military duty, are international students that leave the United States or do not have a visa allowing employment in the United States, or are continuing their education in an accredited or bureau-approved postsecondary institution.
- "Graduates Employed in the Field" means graduates who beginning within six months after a student completes the applicable educational program are gainfully employed, whose employment has been reported, and for whom the institution has documented verification of employment. For occupations for which the state requires passing an examination, the six months period begins after the announcement of the examination results for the first examination available after a student completes an applicable educational program.
- "Placement Rate Employed in the Field" is calculated by dividing the number of graduates gainfully employed in the field by the number of graduates available for employment.
- "Number of Graduates Taking Exam" is the number of graduates who took the first available exam in the reported calendar year.
- "First Available Exam Date" is the date for the first available exam after a student completed a program.
- "Passage Rate" is calculated by dividing the number of graduates who passed the exam by the number of graduates who took the reported licensing exam.
- "Number Who Passed First Available Exam" is the number of graduates who took and passed the first available licensing exam after completing the program.
- "Salary" is as reported by graduate or graduate's employer.
- "No Salary Information Reported" is the number of graduates for whom, after making reasonable attempts, the school was not able to obtain salary information.



# STUDENT'S RIGHT TO CANCEL

The student has a right to cancel the enrollment agreement and obtain a refund of charges, less non-refundable charges, paid through attendance at the first class session, or the seventh day after enrollment, whichever is later. The date by which you must exercise your right to cancel or withdraw and receive a refund is:

All students are advised that a notice of cancellations must be submitted in writing to the address or email above. The Academy shall refund 100 percent of the amount paid for institutional charges, less a reasonable deposit or application fee, not to exceed two hundred fifty dollars (\$250), and any other nonrefundable fees, if notice of cancellation is made through attendance at the first class session, or the seventh day after enrollment, whichever is later. If an applicant is rejected for enrollment by the institution, or if a prospective student has his/her visa application fee and any nonrefundable fees not to exceed a maximum total of five hundred dollars (\$500) as itemized in the enrollment agreement. If an applicant accepted by the institution cancels prior to the start of scheduled classes, the institution will refund all monies paid, less the nonrefundable application fee and any nonrefundable fees not to all monies paid, less the nonrefundable application fee and any nonrefundable fees not to exceed a maximum total of five hundred dollars (\$500) as itemized in the enrollment agreement. If an applicant accepted by the institution cancels prior to the start of scheduled classes, the institution will refund all monies paid, less the nonrefundable application fee and any nonrefundable fees not to exceed a maximum total of five hundred dollars (\$500) as itemized in the enrollment agreement. If the Academy cancels or discontinues a course or educational program, the Academy will refund all unearned institutional charges paid to the Academy.



# SCHOOL PERFORMANCE FACT SHEET 2017 & 2018 Calendar Years

# TOEIC Test Preparation (ESL 600) – 24 weeks

#### **On-Time Completion Rates (Graduation Rates)**

Includes data for the two calendar years prior to reporting

Calendar	Number of Students who	Students Available	Number of On-	On-Time	
Year	Began Program	for Graduation	Time Graduates	Completion Rate	
2017	0	0	0	0%	
2018	0	0	0	0%	

Student's Initials: \_\_\_\_\_ Date: \_\_\_\_\_

Initial only after you have sufficient time to read and understand the information.

#### Job Placement Rates Includes data for the two calendar years prior to reporting

Calendar Year	Number of Students who Began Program	Number of Graduates	Graduates Available for Employment	Graduates Employed in the Field	Placement Rate % Employed in the Field
2017	0	0	0	0	0
2018	0	0	0	0	0

Students are entitled to a list of the job classifications considered in the field of this educational program. To obtain this list, please ask an institution representative.

#### Gainfully Employed Categories Includes data for the two calendar years prior to reporting

Part-Time vs. Full-Time Employment

Calendar Year	Graduate Employed in the Field 20-29 Hours Per Week	Graduates Employed in the Field at Least 30 Hours Per Week	Total Graduates Employed in the Field
2017	0	0	0
2018	0	0	0

Calendar	Graduates Employed in the	Graduates Employed in the Field	Total Graduates Employed in the Field	
Year	Field in a Single Position	in Concurrent Aggregate Positions	Employed in the Field	
2017	0	0	0	
2018	0	0	0	



# Self-Employed / Freelance Positions

Calendar Year	Graduates Employed who are Self-Employed or Working Freelance	Total Graduates Employed in the Field
2017	0	0
2018	0	0

# Institutional Employment

Calendar Year	Graduates Employed in the Field who are Employed by the Institution, an Employer Owned by the Institution, or an Employer who Shares Ownership with the Institution.	Total Graduates Employed in the Field
2017	0	0
2018	0	0

Student's Initials: \_\_\_\_\_ Date: \_\_\_\_\_

Initial only after you have sufficient time to read and understand the information.

#### License Examination Passage Rates Includes data for the two calendar years prior to reporting

Calendar Year	Number of Graduates in Calendar Year	Number of Graduates Taking Exam	Number Who Passed First Available Exam	Number Who Failed First Available Exam	Passage Rate
2017	0	0	0	0	0
2018	0	0	0	0	0

Program does not lead to Licensure.

Student's Initials: \_\_\_\_\_ Date: \_\_\_\_\_

Initial only after you have sufficient time to read and understand the information.

# Salary and Wage Information

Annual salary and wages reported for graduates employed in the field.

Calendar	Graduates	Graduates	\$20,001	\$35,001	\$40,001	\$45,001	No Salary
Year	Available for	Employed	-	-	-	-	Information
	Employment	in Field	\$25,000	\$40,000	\$45,000	\$50,000	Reported
2017	0	0	0	0	0	0	0
2018	0	0	0	0	0	0	0

Students are entitled to a list of the objective sources of information used to substantiate the salary disclosure. To obtain this list, please ask an institutional representative.

#### Student's Initials: \_\_\_\_\_ Date: \_\_\_\_\_



# Cost of Educational Program

Total charges for the program for students completing on-time in 2017: \$3,250. Total Charges may be higher for students that do not complete on-time.

Total charges for the program for students completing on-time in 2018: \$3,250. Total Charges may be higher for students that do not complete on-time.

Student's Initials: \_\_\_\_\_\_ Date: \_\_\_\_\_ Initial only after you have had sufficient time to read and understand the information.

<u>Federal Student Loan Debt</u> Students at the American Academy of English are not eligible for federal student loans. This institution does not meet the U.S. Department of Education criteria that would allow its students to participate in federal student aid programs.

Student's Initials: \_\_\_\_\_\_ Date: \_\_\_\_\_ Initial only after you have had sufficient time to read and understand the information.

This fact sheet is filed with the Bureau for Private Postsecondary Education. Regardless of any information you may have relating to completion rates, placement rates, starting salaries, or license exam passage rates, this fact sheet contains the information as calculated pursuant to state law.

Any questions a student may have regarding this fact sheet that have not been satisfactorily answered by the institution may be directed to the Bureau for Private Postsecondary Education at 1747 N. Market Blvd., Suite 225, Sacramento, CA 95834, www.bppe.ca.gov, Toll Free (888) 370-7589, Fax (916) 263-1897.

I have read and understand this School Performance Fact Sheet. The School Performance Fact Sheet was reviewed and discussed with a school official prior to signing an enrollment agreement.

Student Name - Print

Student Signature

Date

School Official



- "Number of Students Who Began the Program" means the number of students who began a program who were scheduled to complete the program within 100% of the published program length within the reporting calendar year and excludes all students who cancelled during the cancellation period.
- "Students Available for Graduation" is the number of students who began the program minus the number of students who have died, been incarcerated, or been called to active military duty.
- "Number of On-time Graduates" is the number of students who completed the program within 100% of the published program length within the reporting calendar year.
- "On-time Completion Rate" is the number of on-time graduates divided by the number of students available for graduation.
- "150% Graduates" is the number of students who completed the program within 150% of the program length (includes on-time graduates).
- "150% Completion Rate" is the number of students who completed the program in the reported calendar year within 150% of the published program length, including on-time graduates, divided by the number of students available for graduation.
- "Graduates Available for Employment" means the number of graduates minus the number of graduates unavailable for employment.
- "Graduates Unavailable for Employment" means the graduates who, after graduation, die, become incarcerated, are called to active military duty, are international students that leave the United States or do not have a visa allowing employment in the United States, or are continuing their education in an accredited or bureau-approved postsecondary institution.
- "Graduates Employed in the Field" means graduates who beginning within six months after a student completes the applicable educational program are gainfully employed, whose employment has been reported, and for whom the institution has documented verification of employment. For occupations for which the state requires passing an examination, the six months period begins after the announcement of the examination results for the first examination available after a student completes an applicable educational program.
- "Placement Rate Employed in the Field" is calculated by dividing the number of graduates gainfully employed in the field by the number of graduates available for employment.
- "Number of Graduates Taking Exam" is the number of graduates who took the first available exam in the reported calendar year.
- "First Available Exam Date" is the date for the first available exam after a student completed a program.
- "Passage Rate" is calculated by dividing the number of graduates who passed the exam by the number of graduates who took the reported licensing exam.
- "Number Who Passed First Available Exam" is the number of graduates who took and passed the first available licensing exam after completing the program.
- "Salary" is as reported by graduate or graduate's employer.
- "No Salary Information Reported" is the number of graduates for whom, after making reasonable attempts, the school was not able to obtain salary information.



# STUDENT'S RIGHT TO CANCEL

The student has a right to cancel the enrollment agreement and obtain a refund of charges, less non-refundable charges, paid through attendance at the first class session, or the seventh day after enrollment, whichever is later. The date by which you must exercise your right to cancel or withdraw and receive a refund is:

All students are advised that a notice of cancellations must be submitted in writing to the address or email above. The Academy shall refund 100 percent of the amount paid for institutional charges, less a reasonable deposit or application fee, not to exceed two hundred fifty dollars (\$250), and any other nonrefundable fees, if notice of cancellation is made through attendance at the first class session, or the seventh day after enrollment, whichever is later. If an applicant is rejected for enrollment by the institution, or if a prospective student has his/her visa application fee and any nonrefundable fees not to exceed a maximum total of five hundred dollars (\$500) as itemized in the enrollment agreement. If an applicant accepted by the institution cancels prior to the start of scheduled classes, the institution will refund all monies paid, less the nonrefundable application fee and any nonrefundable fees not to all monies paid, less the nonrefundable application fee and any nonrefundable fees not to exceed a maximum total of five hundred dollars (\$500) as itemized in the enrollment agreement. If an applicant accepted by the institution cancels prior to the start of scheduled classes, the institution will refund all monies paid, less the nonrefundable application fee and any nonrefundable fees not to exceed a maximum total of five hundred dollars (\$500) as itemized in the enrollment agreement. If the Academy cancels or discontinues a course or educational program, the Academy will refund all unearned institutional charges paid to the Academy.



# SCHOOL PERFORMANCE FACT SHEET 2017 & 2018 Calendar Years

# ESL for Academic Purposes (ESL 700) – 24 weeks

### **On-Time Completion Rates (Graduation Rates)**

Includes data for the two calendar years prior to reporting

Calendar	Number of Students	Students Available	Number of On-	On-Time	
Year	who Began Program	for Graduation	Time Graduates	Completion Rate	
2017	18	18	1	1%	
2018	9	9	0	0%	

Student's Initials: \_\_\_\_\_ Date: \_\_\_\_\_

Initial only after you have sufficient time to read and understand the information.

#### Job Placement Rates Includes data for the two calendar years prior to reporting

Calendar Year	Number of Students who Began Program	Number of Graduates	Graduates Available for Employment	Graduates Employed in the Field	Placement Rate % Employed in the Field
2017	0	0	0	0	0
2018	0	0	0	0	0

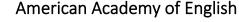
Students are entitled to a list of the job classifications considered in the field of this educational program. To obtain this list, please ask an institution representative.

### Gainfully Employed Categories Includes data for the two calendar years prior to reporting

Part-Time vs. Full-Time Employment

Calendar Year	Graduate Employed in the Field 20-29 Hours Per Week	Graduates Employed in the Field at Least 30 Hours Per Week	Total Graduates Employed in the Field	
2017	0	0	0	
2018	0	0	0	

Calendar	Graduates Employed in the	Graduates Employed in the Field	Total Graduates	
Year	Field in a Single Position	in Concurrent Aggregate Positions	Employed in the Field	
2017	0	0	0	
2018	0	0	0	





#### Self-Employed / Freelance Positions

Calendar Year	Graduates Employed who are Self- Employed or Working Freelance	Total Graduates Employed in the Field		
2017	0	0		
2018	0	0		

# Institutional Employment

Calendar Year	Graduates Employed in the Field who are Employed by the Institution, an Employer Owned by the Institution, or an Employer who Shares Ownership with the Institution.	Total Graduates Employed in the Field
2017	0	0
2018	0	0

Student's Initials: \_\_\_\_\_ Date: \_\_\_\_\_

Initial only after you have sufficient time to read and understand the information.

#### License Examination Passage Rates Includes data for the two calendar years prior to reporting

Calendar Year	Number of Graduates in Calendar Year	Number of Graduates Taking Exam	Number Who Passed First Available Exam	Number Who Failed First Available Exam	Passage Rate
2017	0	0	0	0	0
2018	0	0	0	0	0

Program does not lead to Licensure.

Student's Initials: \_\_\_\_\_ Date: \_\_\_\_\_

Initial only after you have sufficient time to read and understand the information.

#### Salary and Wage Information

Annual salary and wages reported for graduates employed in the field.

Calendar	Graduates	Graduates	\$20,001	\$35,001	\$40,001	\$45,001	No Salary
Year	Available for	Employed	-	-	-	-	Information
	Employment	in Field	\$25,000	\$40,000	\$45,000	\$50,000	Reported
2017	0	0	0	0	0	0	0
2018	0	0	0	0	0	0	0

Students are entitled to a list of the objective sources of information used to substantiate the salary disclosure. To obtain this list, please ask an institutional representative.

Student's Initials: \_\_\_\_\_ Date: \_\_\_\_\_



# Cost of Educational Program

Total charges for the program for students completing on-time in 2017: \$12,100. Total Charges may be higher for students that do not complete on-time.

Total charges for the program for students completing on-time in 2018: \$12,100. Total Charges may be higher for students that do not complete on-time.

Student's Initials: \_\_\_\_\_ Date: \_\_\_\_\_ Initial only after you have had sufficient time to read and understand the information.

<u>Federal Student Loan Debt</u> Students at the American Academy of English are not eligible for federal student loans. This institution does not meet the U.S. Department of Education criteria that would allow its students to participate in federal student aid programs.

Student's Initials: \_\_\_\_\_\_ Date: \_\_\_\_\_\_ Initial only after you have had sufficient time to read and understand the information.

This fact sheet is filed with the Bureau for Private Postsecondary Education. Regardless of any information you may have relating to completion rates, placement rates, starting salaries, or license exam passage rates, this fact sheet contains the information as calculated pursuant to state law.

Any questions a student may have regarding this fact sheet that have not been satisfactorily answered by the institution may be directed to the Bureau for Private Postsecondary Education at 1747 N. Market Blvd., Suite 225, Sacramento, CA 95834, www.bppe.ca.gov, Toll Free (888) 370-7589, Fax (916) 263-1897.

I have read and understand this School Performance Fact Sheet. The School Performance Fact Sheet was reviewed and discussed with a school official prior to signing an enrollment agreement.

Student Name - Print

Student Signature

Date

School Official



- "Number of Students Who Began the Program" means the number of students who began a program who were scheduled to complete the program within 100% of the published program length within the reporting calendar year and excludes all students who cancelled during the cancellation period.
- "Students Available for Graduation" is the number of students who began the program minus the number of students who have died, been incarcerated, or been called to active military duty.
- "Number of On-time Graduates" is the number of students who completed the program within 100% of the published program length within the reporting calendar year.
- "On-time Completion Rate" is the number of on-time graduates divided by the number of students available for graduation.
- "150% Graduates" is the number of students who completed the program within 150% of the program length (includes on-time graduates).
- "150% Completion Rate" is the number of students who completed the program in the reported calendar year within 150% of the published program length, including on-time graduates, divided by the number of students available for graduation.
- "Graduates Available for Employment" means the number of graduates minus the number of graduates unavailable for employment.
- "Graduates Unavailable for Employment" means the graduates who, after graduation, die, become incarcerated, are called to active military duty, are international students that leave the United States or do not have a visa allowing employment in the United States, or are continuing their education in an accredited or bureau-approved postsecondary institution.
- "Graduates Employed in the Field" means graduates who beginning within six months after a student completes the applicable educational program are gainfully employed, whose employment has been reported, and for whom the institution has documented verification of employment. For occupations for which the state requires passing an examination, the six months period begins after the announcement of the examination results for the first examination available after a student completes an applicable educational program.
- "Placement Rate Employed in the Field" is calculated by dividing the number of graduates gainfully employed in the field by the number of graduates available for employment.
- "Number of Graduates Taking Exam" is the number of graduates who took the first available exam in the reported calendar year.
- "First Available Exam Date" is the date for the first available exam after a student completed a program.
- "Passage Rate" is calculated by dividing the number of graduates who passed the exam by the number of graduates who took the reported licensing exam.
- "Number Who Passed First Available Exam" is the number of graduates who took and passed the first available licensing exam after completing the program.
- "Salary" is as reported by graduate or graduate's employer.
- "No Salary Information Reported" is the number of graduates for whom, after making reasonable attempts, the school was not able to obtain salary information.



# STUDENT'S RIGHT TO CANCEL

The student has a right to cancel the enrollment agreement and obtain a refund of charges, less non-refundable charges, paid through attendance at the first class session, or the seventh day after enrollment, whichever is later. The date by which you must exercise your right to cancel or withdraw and receive a refund is:

All students are advised that a notice of cancellations must be submitted in writing to the address or email above. The Academy shall refund 100 percent of the amount paid for institutional charges, less a reasonable deposit or application fee, not to exceed two hundred fifty dollars (\$250), and any other nonrefundable fees, if notice of cancellation is made through attendance at the first class session, or the seventh day after enrollment, whichever is later. If an applicant is rejected for enrollment by the institution, or if a prospective student has his/her visa application fee and any nonrefundable fees not to exceed a maximum total of five hundred dollars (\$500) as itemized in the enrollment agreement. If an applicant accepted by the institution cancels prior to the start of scheduled classes, the institution will refund all monies paid, less the nonrefundable application fee and any nonrefundable fees not to all monies paid, less the nonrefundable application fee and any nonrefundable fees not to exceed a maximum total of five hundred dollars (\$500) as itemized in the enrollment agreement. If an applicant accepted by the institution cancels prior to the start of scheduled classes, the institution will refund all monies paid, less the nonrefundable application fee and any nonrefundable fees not to exceed a maximum total of five hundred dollars (\$500) as itemized in the enrollment agreement. If the Academy cancels or discontinues a course or educational program, the Academy will refund all unearned institutional charges paid to the Academy.