

2 years with full-time enrollment
 1090 E Washington St., Suite H
 Colton, CA 92324
 909-514-1808

www.devry.edu

# SCHOOL PERFORMANCE FACT SHEET: Calendar years 2017 & 2018

**On-Time Completion Rates (Graduation Rates)** (includes data for the two calendar years prior to reporting)

Calendar Year	Number of Students Who Began The Program	Students Available for Graduation	Number of On- Time Graduates	On-Time Completion Rate
2017	n/a	n/a	n/a	n/a
2018	n/a	n/a	n/a	n/a

Student's Initials: \_\_\_\_\_ Date: \_\_\_\_

Initial only after you have had sufficient time to read and understand the information.

This program is new. Therefore, the number of students who graduate, the number of students who are placed, or the starting salary you can earn after finishing the educational program are unknown at this time. Information regarding general salary and placement statistics may be available from government sources or from the institution, but is not equivalent to actual performance data.

This program was approved by the Bureau on	01/01/2018
Two full years of data for this program will be available as of	12/1/2022



#### Job Placement Rates (includes data for the two calendar years prior to reporting)

Calendar Year	Number of Students Who Began Program	Number of Graduates	Graduates Available for Employment	Graduates Employed in the Field	Placement Rate % Employed in the Field
2017	n/a	n/a	n/a	n/a	n/a
2018	n/a	n/a	n/a	n/a	n/a

You may obtain from the institution a list of the employment positions determined to be in the field for which a student received education and training. For undergraduate programs, this information is found within the academic catalog accessible at <a href="https://www.devry.edu/d/US">https://www.devry.edu/d/US</a> Catalog.pdf. For graduate programs, this information is found within the academic catalog accessible at <a href="https://www.devry.edu/d/US">https://www.devry.edu/d/US</a> Catalog.pdf. For graduate programs, this information is found within the academic catalog accessible at <a href="https://www.devry.edu/d/US">https://www.devry.edu/d/US</a> Catalog.pdf.

#### <u>Gainfully Employed Categories (includes data for the two calendar years prior to reporting)</u>

Calendar Year	Graduates Employed in the Field 20-29 Hours per Week	Graduates Employed in the Field at Least 30 Hours Per Week	Total Graduates Employed in the Field
2017	n/a	n/a	n/a
2018	n/a	n/a	n/a

#### Part-Time vs. Full-Time Employment

# Single Position vs. Concurrent Aggregated Position

Calendar Year	Graduates Employed in the Field in a Single Position	Graduates Employed in the Field in Concurrent Aggregated Positions	Total Graduates Employed in the Field
2017	n/a	n/a	n/a
2018	n/a	n/a	n/a



# Self-Employed / Freelance Positions

Calendar Year	Graduates Employed who are Self-Employed or Working Freelance	Total Graduates Employed in the Field
2017	n/a	n/a
2018	n/a	n/a

# **Institutional Employment**

Calendar Year	Graduates Employed in the Field who are Employed by the Institution, an Employer owned by the Institution, or an employer who Shares Ownership with the Institution.	Total Graduates Employed in the Field
2017	n/a	n/a
2018	n/a	n/a

Student's Initials: \_\_\_\_\_ Date: \_\_\_\_

Initial only after you have had sufficient time to read and understand the information.

# License Examination Passage Rates (includes data for the two calendar years prior to reporting)

This program does not prepare students for a state licensure examination or this information is not available.

Calendar Year	Number of Graduates	Number of Students Taking Exam	Number Who Passed Exam	Number Who Failed Exam	Passage Rate
2017	n/a	n/a	n/a	n/a	n/a
2018	n/a	n/a	n/a	n/a	n/a

Student's Initials: \_\_\_\_\_ Date: \_\_\_\_\_



#### Salary and Wage Information (includes data for the two calendar years prior to reporting)

Calendar Year	Graduates Available for Employment	Graduates Employed in Field	No Salary Information Reported
2017	n/a	n/a	n/a
2018	n/a	n/a	n/a

#### Annual Salary and Wages Reported for Graduates Employed in the Field

Calendar Year	\$1 - \$20,000	\$20,001 - \$25,000	\$25,001 - \$30,000	\$30,001 - \$35,000	\$35,001 - \$40,000	\$40,001 - \$45,000	\$45,001 - \$50,000
2017	n/a	n/a	n/a	n/a	n/a	n/a	n/a
2018	n/a	n/a	n/a	n/a	n/a	n/a	n/a

Calendar Year	\$50,001 - \$55,000	\$55,001 - \$60,000	\$60,001 - \$65,000	\$65,001 - \$70,000	\$70,001 - \$75,000	\$75,000 and Over
2017	n/a	n/a	n/a	n/a	n/a	n/a
2018	n/a	n/a	n/a	n/a	n/a	n/a

A list of sources used to substantiate salary disclosures is available from the school. To obtain this information, please contact a local student support advisor.

Student's Initials:\_\_\_\_\_Date: \_\_\_\_\_

#### Initial only after you have had sufficient time to read and understand the information.

#### Cost of Educational Program

Total charges for the program for students completing on time in 2017: \$31,897 Total charges may be higher for students that do not complete on time.

Total charges for the program for students completing on time in 2018: \$32,507 Total charges may be higher for students that do not complete on time.

Student's Initials: \_\_\_\_\_ Date: \_\_\_\_\_



# **Federal Student Loan Debt**

Calendar Year(s)	Most recent three year cohort default rate, as reported by the United States Department of Education. <sup>1</sup>	The percentage of enrolled students in 2017/18 receiving federal student loans to pay for this program.	The percentage of graduates in 2017/18 who took out federal student loans to pay for this program.	The average amount of federal student loan debt of 2017/18 graduates who took out federal student loans at this institution.
2017	11.2%	0%	n/a	n/a
2018	9.9%	75%	n/a	n/a

<sup>1</sup>The percentage of students who defaulted on their federal student loans is called the Cohort Default Rate (CDR). It shows the percentage of this school's students who were more than 270 days (9 months) behind on their federal student loans within three years of when the first payment was due. This is the most recent CDR reported by the U.S. Department of Education.

Student's Initials: \_\_\_\_\_ Date:



This fact sheet is filed with the Bureau for Private Postsecondary Education. Regardless of any information you may have relating to completion rates, placement rates, starting salaries, or license exam passage rates, this fact sheet contains the information as calculated pursuant to state law.

Any questions a student may have regarding this fact sheet that have not been satisfactorily answered by the institution may be directed to the Bureau for Private Postsecondary Education at 2535 Capitol Oaks Drive, Suite 400, Sacramento, CA 95833, www.bppe.ca.gov, toll-free telephone number (888) 370-7589 or by fax (916) 263-1897.

My signature below certifies that I have read and understand this School Performance Fact Sheet. The School Performance Fact Sheet was reviewed and discussed with a school official prior to signing an enrollment agreement.

Student's Name (print)

**Student's Signature** 

Date

**Advisor's Signature** 

Date



### **Definitions**

- "Number of Students Who Began the Program" means the number of students who began a program who were scheduled to complete the program within 100% of the published program length within the reporting calendar year and excludes all students who cancelled during the cancellation period.
- "Students Available for Graduation" is the number of students who began the program minus the number of students who have died, been incarcerated, or been called to active military duty.
- "Number of On-time Graduates" is the number of students who completed the program within 100% of the published program length within the reporting calendar year.
- "On-time Completion Rate" is the number of on-time graduates divided by the number of students available for graduation.
- "150% Graduates" is the number of students who completed the program within 150% of the program length (includes on-time graduates).
- "150% Completion Rate" is the number of students who completed the program in the reported calendar year within 150% of the published program length, including on-time graduates, divided by the number of students available for graduation.
- "Graduates Available for Employment" means the number of graduates minus the number of graduates unavailable for employment.
- "Graduates Unavailable for Employment" means the graduates who, after graduation, die, become incarcerated, are called to active military duty, are international students that leave the United States or do not have a visa allowing employment in the United States, or are continuing their education in an accredited or bureau-approved postsecondary institution.
- "Graduates Employed in the Field" means graduates who beginning within six months after a student completes the applicable educational program are gainfully employed, whose employment has been reported, and for whom the institution has documented verification of employment. For occupations for which the state requires passing an examination, the six month period begins after the announcement of the examination results for the first examination available after a student completes an applicable educational program.



- "Placement Rate Employed in the Field" is calculated by dividing the number of graduates gainfully employed in the field by the number of graduates available for employment.
- "Number of Graduates Taking Exam" is the number of graduates who took the first available exam in the reported calendar year.
- "First Available Exam Date" is the date for the first available exam after a student completed a program.
- "Passage Rate" is calculated by dividing the number of graduates who passed the exam by the number of graduates who took the reported licensing exam.
- "Number Who Passed First Available Exam" is the number of graduates who took and passed the first available licensing exam after completing the program.
- "Salary" is as reported by graduate or graduate's employer.
- "No Salary Information Reported" is the number of graduates for whom, after making reasonable attempts, the school was not able to obtain salary information.
- "n/a" indicates that information is not available because either the program is too new or the information is not applicable to the program.



# STATE OF CALIFORNIA STUDENT'S RIGHT TO CANCEL

# A signed and dated copy of right to cancel must be attached to the enrollment agreement/graduate registration form of every California resident enrolling at DeVry University.

The Bureau for Private Postsecondary Education (BPPE) requires a full refund will be made to any student who cancels the enrollment agreement and obtains a refund of charges paid through attendance at the first class session, or the seventh day after enrollment, whichever is later.

DeVry's California Buyer's Right to Cancel policy allows students to cancel their enrollment agreement at any time prior to midnight of the tenth business day after signing an enrollment agreement, or through attendance at the first class session, whichever is later, for a return of all monies paid. The application fee will be refunded within 10 business days. To cancel enrollment, submit a signed and dated notice stating the applicant no longer wishes to enroll with the applicant's name and address (required to process the cancellation) to:

#### By mail:

DeVry University 1200 East Diehl Road Naperville, IL 60563 Attn: Customer Service

**By fax:** 630-574-1968

By email: DVUApplicationCancellations@devry.edu

My signature below certifies that I have read and understand the information contained in the California Student's Right to Cancel and that I have received an exact copy.

Student's Name (print)	Student's Signature	Date	
Advisor's Signature	Date		



Bachelor of Science in Business Administration

4 years with full-time enrollment 1090 E. Washington St., Suite H Colton, CA 92324 909-514-1808

www.devry.edu

# SCHOOL PERFORMANCE FACT SHEET: Calendar years 2017 & 2018

**On-Time Completion Rates (Graduation Rates)** (includes data for the two calendar years prior to reporting)

Calendar Year	Number of Students Who Began The Program	Students Available for Graduation	Number of On- Time Graduates	On-Time Completion Rate
2017	95	95	11	12%
2018	117	117	9	8%

Student's Initials:\_\_\_\_\_Date: \_\_\_\_



#### Job Placement Rates (includes data for the two calendar years prior to reporting)

Calendar Year	Number of Students Who Began Program	Number of Graduates	Graduates Available for Employment	Graduates Employed in the Field	Placement Rate % Employed in the Field
2017	95	11	11	0	0%
2018	117	9	9	0	0%

You may obtain from the institution a list of the employment positions determined to be in the field for which a student received education and training. For undergraduate programs, this information is found within the academic catalog accessible at <a href="https://www.devry.edu/d/US">https://www.devry.edu/d/US</a> Catalog.pdf. For graduate programs, this information is found within the academic catalog accessible at <a href="https://www.devry.edu/d/US">https://www.devry.edu/d/US</a> Catalog.pdf. For graduate programs, this information is found within the academic catalog accessible at <a href="https://www.devry.edu/d/US">https://www.devry.edu/d/US</a> Catalog.pdf.

#### **<u>Gainfully Employed Categories</u>** (includes data for the two calendar years prior to reporting)

Calendar Year	Graduates Employed in the Field 20-29 Hours per Week	Graduates Employed in the Field at Least 30 Hours Per Week	Total Graduates Employed in the Field
2017	0	0	0
2018	0	0	0

#### Part-Time vs. Full-Time Employment

#### Single Position vs. Concurrent Aggregated Position

Calendar Year	Graduates Employed in the Field in a Single Position	Graduates Employed in the Field in Concurrent Aggregated Positions	Total Graduates Employed in the Field
2017	0	0	0
2018	0	0	0



# Self-Employed / Freelance Positions

Calendar Year	Graduates Employed who are Self-Employed or Working Freelance	Total Graduates Employed in the Field
2017	0	0
2018	0	0

# **Institutional Employment**

Calendar Year	Graduates Employed in the Field who are Employed by the Institution, an Employer owned by the Institution, or an employer who Shares Ownership with the Institution.	Total Graduates Employed in the Field
2017	0	0
2018	0	0

Student's Initials: \_\_\_\_\_ Date: \_\_\_\_

Initial only after you have had sufficient time to read and understand the information.

# License Examination Passage Rates (includes data for the two calendar years prior to reporting)

This program does not prepare students for a state licensure examination or this information is not available.

Calendar Year	Number of Graduates	Number of Students Taking Exam	Number Who Passed Exam	Number Who Failed Exam	Passage Rate
2017	n/a	n/a	n/a	n/a	n/a
2018	n/a	n/a	n/a	n/a	n/a

Student's Initials: \_\_\_\_\_ Date: \_\_\_\_\_



#### Salary and Wage Information (includes data for the two calendar years prior to reporting)

Calendar Year	Graduates Available for Employment	Graduates Employed in Field	No Salary Information Reported
2017	11	0	0
2018	9	0	0

#### Annual Salary and Wages Reported for Graduates Employed in the Field

Calendar Year	\$1 - \$20,000	\$20,001 - \$25,000	\$25,001 - \$30,000	\$30,001 - \$35,000	\$35,001 - \$40,000	\$40,001 - \$45,000	\$45,001 - \$50,000
2017	0	0	0	0	0	0	0
2018	0	0	0	0	0	0	0

Calendar Year	\$50,001 - \$55,000	\$55,001 - \$60,000	\$60,001 - \$65,000	\$65,001 - \$70,000	\$70,001 - \$75,000	\$75,000 and Over
2017	0	0	0	0	0	0
2018	0	0	0	0	0	0

A list of sources used to substantiate salary disclosures is available from the school. To obtain this information, please contact a local student support advisor.

Student's Initials:\_\_\_\_\_Date: \_\_\_\_\_

#### Initial only after you have had sufficient time to read and understand the information.

#### Cost of Educational Program

Total charges for the program for students completing on time in 2017: \$79,546 Total charges may be higher for students that do not complete on time.

Total charges for the program for students completing on time in 2018: \$79,706 Total charges may be higher for students that do not complete on time.

Student's Initials: \_\_\_\_\_ Date: \_\_\_\_\_



# **Federal Student Loan Debt**

Calendar Year(s)	Most recent three year cohort default rate, as reported by the United States Department of Education. <sup>1</sup>	The percentage of enrolled students in 2017/18 receiving federal student loans to pay for this program.	The percentage of graduates in 2017/18 who took out federal student loans to pay for this program.	The average amount of federal student loan debt of 2017/18 graduates who took out federal student loans at this institution.
2017	11.2%	77%	100%	\$46,809
2018	9.9%	69%	80%	\$59,350

<sup>1</sup>The percentage of students who defaulted on their federal student loans is called the Cohort Default Rate (CDR). It shows the percentage of this school's students who were more than 270 days (9 months) behind on their federal student loans within three years of when the first payment was due. This is the most recent CDR reported by the U.S. Department of Education.

Student's Initials: \_\_\_\_\_ Date:



This fact sheet is filed with the Bureau for Private Postsecondary Education. Regardless of any information you may have relating to completion rates, placement rates, starting salaries, or license exam passage rates, this fact sheet contains the information as calculated pursuant to state law.

Any questions a student may have regarding this fact sheet that have not been satisfactorily answered by the institution may be directed to the Bureau for Private Postsecondary Education at 2535 Capitol Oaks Drive, Suite 400, Sacramento, CA 95833, www.bppe.ca.gov, toll-free telephone number (888) 370-7589 or by fax (916) 263-1897.

My signature below certifies that I have read and understand this School Performance Fact Sheet. The School Performance Fact Sheet was reviewed and discussed with a school official prior to signing an enrollment agreement.

Student's Name (print)

**Student's Signature** 

Date

**Advisor's Signature** 

Date



### **Definitions**

- "Number of Students Who Began the Program" means the number of students who began a program who were scheduled to complete the program within 100% of the published program length within the reporting calendar year and excludes all students who cancelled during the cancellation period.
- "Students Available for Graduation" is the number of students who began the program minus the number of students who have died, been incarcerated, or been called to active military duty.
- "Number of On-time Graduates" is the number of students who completed the program within 100% of the published program length within the reporting calendar year.
- "On-time Completion Rate" is the number of on-time graduates divided by the number of students available for graduation.
- "150% Graduates" is the number of students who completed the program within 150% of the program length (includes on-time graduates).
- "150% Completion Rate" is the number of students who completed the program in the reported calendar year within 150% of the published program length, including on-time graduates, divided by the number of students available for graduation.
- "Graduates Available for Employment" means the number of graduates minus the number of graduates unavailable for employment.
- "Graduates Unavailable for Employment" means the graduates who, after graduation, die, become incarcerated, are called to active military duty, are international students that leave the United States or do not have a visa allowing employment in the United States, or are continuing their education in an accredited or bureau-approved postsecondary institution.
- "Graduates Employed in the Field" means graduates who beginning within six months after a student completes the applicable educational program are gainfully employed, whose employment has been reported, and for whom the institution has documented verification of employment. For occupations for which the state requires passing an examination, the six month period begins after the announcement of the examination results for the first examination available after a student completes an applicable educational program.



- "Placement Rate Employed in the Field" is calculated by dividing the number of graduates gainfully employed in the field by the number of graduates available for employment.
- "Number of Graduates Taking Exam" is the number of graduates who took the first available exam in the reported calendar year.
- "First Available Exam Date" is the date for the first available exam after a student completed a program.
- "Passage Rate" is calculated by dividing the number of graduates who passed the exam by the number of graduates who took the reported licensing exam.
- "Number Who Passed First Available Exam" is the number of graduates who took and passed the first available licensing exam after completing the program.
- "Salary" is as reported by graduate or graduate's employer.
- "No Salary Information Reported" is the number of graduates for whom, after making reasonable attempts, the school was not able to obtain salary information.
- "n/a" indicates that information is not available because either the program is too new or the information is not applicable to the program.



# STATE OF CALIFORNIA STUDENT'S RIGHT TO CANCEL

# A signed and dated copy of right to cancel must be attached to the enrollment agreement/graduate registration form of every California resident enrolling at DeVry University.

The Bureau for Private Postsecondary Education (BPPE) requires a full refund will be made to any student who cancels the enrollment agreement and obtains a refund of charges paid through attendance at the first class session, or the seventh day after enrollment, whichever is later.

DeVry's California Buyer's Right to Cancel policy allows students to cancel their enrollment agreement at any time prior to midnight of the tenth business day after signing an enrollment agreement, or through attendance at the first class session, whichever is later, for a return of all monies paid. The application fee will be refunded within 10 business days. To cancel enrollment, submit a signed and dated notice stating the applicant no longer wishes to enroll with the applicant's name and address (required to process the cancellation) to:

#### By mail:

DeVry University 1200 East Diehl Road Naperville, IL 60563 Attn: Customer Service

**By fax:** 630-574-1968

By email: DVUApplicationCancellations@devry.edu

My signature below certifies that I have read and understand the information contained in the California Student's Right to Cancel and that I have received an exact copy.

Student's Name (print)	Student's Signature	Date	
Advisor's Signature	Date		



Bachelor of Science in Healthcare Administration

4 years with full-time enrollment 1090 E. Washington., Suite H Colton, CA 92324 909-514-1808

www.devry.edu

# SCHOOL PERFORMANCE FACT SHEET: Calendar years 2017 & 2018

**On-Time Completion Rates (Graduation Rates)** (includes data for the two calendar years prior to reporting)

Calendar Year	Number of Students Who Began The Program	Students Available for Graduation	Number of On- Time Graduates	On-Time Completion Rate
2017	17	17	4	24%
2018	11	11	1	9%

Student's Initials: \_\_\_\_\_Date: \_\_\_\_



#### Job Placement Rates (includes data for the two calendar years prior to reporting)

Calendar Year	Number of Students Who Began Program	Number of Graduates	Graduates Available for Employment	Graduates Employed in the Field	Placement Rate % Employed in the Field
2017	17	4	4	0	0%
2018	11	1	1	0	0%

You may obtain from the institution a list of the employment positions determined to be in the field for which a student received education and training. For undergraduate programs, this information is found within the academic catalog accessible at <a href="https://www.devry.edu/d/US">https://www.devry.edu/d/US</a> Catalog.pdf. For graduate programs, this information is found within the academic catalog accessible at <a href="https://www.devry.edu/d/US">https://www.devry.edu/d/US</a> Catalog.pdf. For graduate programs, this information is found within the academic catalog accessible at <a href="https://www.devry.edu/d/US">https://www.devry.edu/d/US</a> Catalog.pdf.

#### <u>Gainfully Employed Categories (includes data for the two calendar years prior to reporting)</u>

Calendar Year	Graduates Employed in the Field 20-29 Hours per Week	Graduates Employed in the Field at Least 30 Hours Per Week	Total Graduates Employed in the Field
2017	0	0	0
2018	0	0	0

#### Part-Time vs. Full-Time Employment

#### Single Position vs. Concurrent Aggregated Position

Calendar Year	Graduates Employed in the Field in a Single Position	Graduates Employed in the Field in Concurrent Aggregated Positions	Total Graduates Employed in the Field
2017	0	0	0
2018	0	0	0



# Self-Employed / Freelance Positions

Calendar Year	Graduates Employed who are Self-Employed or Working Freelance	Total Graduates Employed in the Field
2017	0	0
2018	0	0

# **Institutional Employment**

Calendar Year	Graduates Employed in the Field who are Employed by the Institution, an Employer owned by the Institution, or an employer who Shares Ownership with the Institution.	Total Graduates Employed in the Field
2017	0	0
2018	0	0

Student's Initials:\_\_\_\_\_Date: \_\_\_\_

Initial only after you have had sufficient time to read and understand the information.

#### License Examination Passage Rates (includes data for the two calendar years prior to reporting)

This program does not prepare students for a state licensure examination or this information is not available.

Calendar Year	Number of Graduates	Number of Students Taking Exam	Number Who Passed Exam	Number Who Failed Exam	Passage Rate
2017	n/a	n/a	n/a	n/a	n/a
2018	n/a	n/a	n/a	n/a	n/a

Student's Initials: \_\_\_\_\_ Date: \_\_\_\_



#### Salary and Wage Information (includes data for the two calendar years prior to reporting)

Calendar Year	Graduates Available for Employment	Graduates Employed in Field	No Salary Information Reported
2017	4	0	0
2018	1	0	0

#### Annual Salary and Wages Reported for Graduates Employed in the Field

Calendar Year	\$1 - \$20,000	\$20,001 - \$25,000	\$25,001 - \$30,000	\$30,001 - \$35,000	\$35,001 - \$40,000	\$40,001 - \$45,000	\$45,001 - \$50,000
2017	0	0	0	0	0	0	0
2018	0	0	0	0	0	0	0

Calendar Year	\$50,001 - \$55,000	\$55,001 - \$60,000	\$60,001 - \$65,000	\$65,001 - \$70,000	\$70,001 - \$75,000	\$75,000 and Over
2017	0	0	0	0	0	0
2018	0	0	0	0	0	0

A list of sources used to substantiate salary disclosures is available from the school. To obtain this information, please contact a local student support advisor.

Student's Initials:\_\_\_\_\_Date: \_\_\_\_\_

#### Initial only after you have had sufficient time to read and understand the information.

#### Cost of Educational Program

Total charges for the program for students completing on time in 2017: \$65,392 Total charges may be higher for students that do not complete on time.

Total charges for the program for students completing on time in 2018: \$66,812 Total charges may be higher for students that do not complete on time.

Student's Initials: \_\_\_\_\_ Date: \_\_\_\_\_



# **Federal Student Loan Debt**

Calendar Year(s)	Most recent three year cohort default rate, as reported by the United States Department of Education. <sup>1</sup>	The percentage of enrolled students in 2017/18 receiving federal student loans to pay for this program.	The percentage of graduates in 2017/18 who took out federal student loans to pay for this program.	The average amount of federal student loan debt of 2017/18 graduates who took out federal student loans at this institution.
2017	11.2%	100%	0%	\$0
2018	9.9%	100%	0%	\$0

<sup>1</sup>The percentage of students who defaulted on their federal student loans is called the Cohort Default Rate (CDR). It shows the percentage of this school's students who were more than 270 days (9 months) behind on their federal student loans within three years of when the first payment was due. This is the most recent CDR reported by the U.S. Department of Education.

Student's Initials: \_\_\_\_\_ Date:



This fact sheet is filed with the Bureau for Private Postsecondary Education. Regardless of any information you may have relating to completion rates, placement rates, starting salaries, or license exam passage rates, this fact sheet contains the information as calculated pursuant to state law.

Any questions a student may have regarding this fact sheet that have not been satisfactorily answered by the institution may be directed to the Bureau for Private Postsecondary Education at 2535 Capitol Oaks Drive, Suite 400, Sacramento, CA 95833, www.bppe.ca.gov, toll-free telephone number (888) 370-7589 or by fax (916) 263-1897.

My signature below certifies that I have read and understand this School Performance Fact Sheet. The School Performance Fact Sheet was reviewed and discussed with a school official prior to signing an enrollment agreement.

Student's Name (print)

**Student's Signature** 

Date

**Advisor's Signature** 

Date



### **Definitions**

- "Number of Students Who Began the Program" means the number of students who began a program who were scheduled to complete the program within 100% of the published program length within the reporting calendar year and excludes all students who cancelled during the cancellation period.
- "Students Available for Graduation" is the number of students who began the program minus the number of students who have died, been incarcerated, or been called to active military duty.
- "Number of On-time Graduates" is the number of students who completed the program within 100% of the published program length within the reporting calendar year.
- "On-time Completion Rate" is the number of on-time graduates divided by the number of students available for graduation.
- "150% Graduates" is the number of students who completed the program within 150% of the program length (includes on-time graduates).
- "150% Completion Rate" is the number of students who completed the program in the reported calendar year within 150% of the published program length, including on-time graduates, divided by the number of students available for graduation.
- "Graduates Available for Employment" means the number of graduates minus the number of graduates unavailable for employment.
- "Graduates Unavailable for Employment" means the graduates who, after graduation, die, become incarcerated, are called to active military duty, are international students that leave the United States or do not have a visa allowing employment in the United States, or are continuing their education in an accredited or bureau-approved postsecondary institution.
- "Graduates Employed in the Field" means graduates who beginning within six months after a student completes the applicable educational program are gainfully employed, whose employment has been reported, and for whom the institution has documented verification of employment. For occupations for which the state requires passing an examination, the six month period begins after the announcement of the examination results for the first examination available after a student completes an applicable educational program.



- "Placement Rate Employed in the Field" is calculated by dividing the number of graduates gainfully employed in the field by the number of graduates available for employment.
- "Number of Graduates Taking Exam" is the number of graduates who took the first available exam in the reported calendar year.
- "First Available Exam Date" is the date for the first available exam after a student completed a program.
- "Passage Rate" is calculated by dividing the number of graduates who passed the exam by the number of graduates who took the reported licensing exam.
- "Number Who Passed First Available Exam" is the number of graduates who took and passed the first available licensing exam after completing the program.
- "Salary" is as reported by graduate or graduate's employer.
- "No Salary Information Reported" is the number of graduates for whom, after making reasonable attempts, the school was not able to obtain salary information.
- "n/a" indicates that information is not available because either the program is too new or the information is not applicable to the program.



# STATE OF CALIFORNIA STUDENT'S RIGHT TO CANCEL

# A signed and dated copy of right to cancel must be attached to the enrollment agreement/graduate registration form of every California resident enrolling at DeVry University.

The Bureau for Private Postsecondary Education (BPPE) requires a full refund will be made to any student who cancels the enrollment agreement and obtains a refund of charges paid through attendance at the first class session, or the seventh day after enrollment, whichever is later.

DeVry's California Buyer's Right to Cancel policy allows students to cancel their enrollment agreement at any time prior to midnight of the tenth business day after signing an enrollment agreement, or through attendance at the first class session, whichever is later, for a return of all monies paid. The application fee will be refunded within 10 business days. To cancel enrollment, submit a signed and dated notice stating the applicant no longer wishes to enroll with the applicant's name and address (required to process the cancellation) to:

#### By mail:

DeVry University 1200 East Diehl Road Naperville, IL 60563 Attn: Customer Service

**By fax:** 630-574-1968

By email: DVUApplicationCancellations@devry.edu

My signature below certifies that I have read and understand the information contained in the California Student's Right to Cancel and that I have received an exact copy.

Student's Name (print)	Student's Signature	Date	
Advisor's Signature	Date		



Bachelor of Science in Management

4 years with full-time enrollment
1090 E. Washington St., Suite H
Colton, CA 92324
909-514-1808

www.devry.edu

# SCHOOL PERFORMANCE FACT SHEET: Calendar years 2017 & 2018

**On-Time Completion Rates (Graduation Rates)** (includes data for the two calendar years prior to reporting)

Calendar Year	Number of Students Who Began The Program	Students Available for Graduation	Number of On- Time Graduates	On-Time Completion Rate
2017	1	1	0	0%
2018	2	2	0	0%

Student's Initials:\_\_\_\_\_Date: \_\_\_\_



#### Job Placement Rates (includes data for the two calendar years prior to reporting)

Calendar Year	Number of Students Who Began Program	Number of Graduates	Graduates Available for Employment	Graduates Employed in the Field	Placement Rate % Employed in the Field
2017	1	0	0	0	0
2018	2	0	0	0	0

You may obtain from the institution a list of the employment positions determined to be in the field for which a student received education and training. For undergraduate programs, this information is found within the academic catalog accessible at <u>https://www.devry.edu/d/US\_Catalog.pdf</u>. For graduate programs, this information is found within the academic catalog accessible at <u>https://www.devry.edu/d/US\_Catalog.pdf</u>.

#### <u>Gainfully Employed Categories (includes data for the two calendar years prior to reporting)</u>

Calendar Year	Graduates Employed in the Field 20-29 Hours per Week	Graduates Employed in the Field at Least 30 Hours Per Week	Total Graduates Employed in the Field
2017	0	0	0
2018	0	0	0

#### Part-Time vs. Full-Time Employment

# Single Position vs. Concurrent Aggregated Position

Calendar Year	Graduates Employed in the Field in a Single Position	Graduates Employed in the Field in Concurrent Aggregated Positions	Total Graduates Employed in the Field
2017	0	0	0
2018	0	0	0



# Self-Employed / Freelance Positions

Calendar Year	Graduates Employed who are Self-Employed or Working Freelance	Total Graduates Employed in the Field
2017	0	0
2018	0	0

# **Institutional Employment**

Calendar Year	Graduates Employed in the Field who are Employed by the Institution, an Employer owned by the Institution, or an employer who Shares Ownership with the Institution.	Total Graduates Employed in the Field
2017	0	0
2018	0	0

Student's Initials: \_\_\_\_\_ Date: \_\_\_\_

Initial only after you have had sufficient time to read and understand the information.

# License Examination Passage Rates (includes data for the two calendar years prior to reporting)

This program does not prepare students for a state licensure examination or this information is not available.

Calendar Year	Number of Graduates	Number of Students Taking Exam	Number Who Passed Exam	Number Who Failed Exam	Passage Rate
2017	n/a	n/a	n/a	n/a	n/a
2018	n/a	n/a	n/a	n/a	n/a

Student's Initials: \_\_\_\_\_ Date: \_\_\_\_\_



#### Salary and Wage Information (includes data for the two calendar years prior to reporting)

Calendar Year	Graduates Available for Employment	Graduates Employed in Field	No Salary Information Reported
2017	0	0	0
2018	0	0	0

#### Annual Salary and Wages Reported for Graduates Employed in the Field

Calendar Year	\$1 - \$20,000	\$20,001 - \$25,000	\$25,001 - \$30,000	\$30,001 - \$35,000	\$35,001 - \$40,000	\$40,001 - \$45,000	\$45,001 - \$50,000
2017	0	0	0	0	0	0	0
2018	0	0	0	0	0	0	0

Calendar Year	\$50,001 - \$55,000	\$55,001 - \$60,000	\$60,001 - \$65,000	\$65,001 - \$70,000	\$70,001 - \$75,000	\$75,000 and Over
2017	0	0	0	0	0	0
2018	0	0	0	0	0	0

A list of sources used to substantiate salary disclosures is available from the school. To obtain this information, please contact a local student support advisor.

Student's Initials:\_\_\_\_\_Date: \_\_\_\_\_

#### Initial only after you have had sufficient time to read and understand the information.

#### Cost of Educational Program

Total charges for the program for students completing on time in 2017: \$63,444 Total charges may be higher for students that do not complete on time.

Total charges for the program for students completing on time in 2018: \$64,824 Total charges may be higher for students that do not complete on time.

Student's Initials: \_\_\_\_\_ Date: \_\_\_\_\_



# **Federal Student Loan Debt**

Calendar Year(s)	Most recent three year cohort default rate, as reported by the United States Department of Education. <sup>1</sup>	The percentage of enrolled students in 2017/18 receiving federal student loans to pay for this program.	The percentage of graduates in 2017/18 who took out federal student loans to pay for this program.	The average amount of federal student loan debt of 2017/18 graduates who took out federal student loans at this institution.
2017	11.2%	71%	100%	\$26,007
2018	9.9%	50%	0%	\$0

<sup>1</sup>The percentage of students who defaulted on their federal student loans is called the Cohort Default Rate (CDR). It shows the percentage of this school's students who were more than 270 days (9 months) behind on their federal student loans within three years of when the first payment was due. This is the most recent CDR reported by the U.S. Department of Education.

Student's Initials: \_\_\_\_\_ Date:



This fact sheet is filed with the Bureau for Private Postsecondary Education. Regardless of any information you may have relating to completion rates, placement rates, starting salaries, or license exam passage rates, this fact sheet contains the information as calculated pursuant to state law.

Any questions a student may have regarding this fact sheet that have not been satisfactorily answered by the institution may be directed to the Bureau for Private Postsecondary Education at 2535 Capitol Oaks Drive, Suite 400, Sacramento, CA 95833, www.bppe.ca.gov, toll-free telephone number (888) 370-7589 or by fax (916) 263-1897.

My signature below certifies that I have read and understand this School Performance Fact Sheet. The School Performance Fact Sheet was reviewed and discussed with a school official prior to signing an enrollment agreement.

Student's Name (print)

**Student's Signature** 

Date

**Advisor's Signature** 

Date



### **Definitions**

- "Number of Students Who Began the Program" means the number of students who began a program who were scheduled to complete the program within 100% of the published program length within the reporting calendar year and excludes all students who cancelled during the cancellation period.
- "Students Available for Graduation" is the number of students who began the program minus the number of students who have died, been incarcerated, or been called to active military duty.
- "Number of On-time Graduates" is the number of students who completed the program within 100% of the published program length within the reporting calendar year.
- "On-time Completion Rate" is the number of on-time graduates divided by the number of students available for graduation.
- "150% Graduates" is the number of students who completed the program within 150% of the program length (includes on-time graduates).
- "150% Completion Rate" is the number of students who completed the program in the reported calendar year within 150% of the published program length, including on-time graduates, divided by the number of students available for graduation.
- "Graduates Available for Employment" means the number of graduates minus the number of graduates unavailable for employment.
- "Graduates Unavailable for Employment" means the graduates who, after graduation, die, become incarcerated, are called to active military duty, are international students that leave the United States or do not have a visa allowing employment in the United States, or are continuing their education in an accredited or bureau-approved postsecondary institution.
- "Graduates Employed in the Field" means graduates who beginning within six months after a student completes the applicable educational program are gainfully employed, whose employment has been reported, and for whom the institution has documented verification of employment. For occupations for which the state requires passing an examination, the six month period begins after the announcement of the examination results for the first examination available after a student completes an applicable educational program.



- "Placement Rate Employed in the Field" is calculated by dividing the number of graduates gainfully employed in the field by the number of graduates available for employment.
- "Number of Graduates Taking Exam" is the number of graduates who took the first available exam in the reported calendar year.
- "First Available Exam Date" is the date for the first available exam after a student completed a program.
- "Passage Rate" is calculated by dividing the number of graduates who passed the exam by the number of graduates who took the reported licensing exam.
- "Number Who Passed First Available Exam" is the number of graduates who took and passed the first available licensing exam after completing the program.
- "Salary" is as reported by graduate or graduate's employer.
- "No Salary Information Reported" is the number of graduates for whom, after making reasonable attempts, the school was not able to obtain salary information.
- "n/a" indicates that information is not available because either the program is too new or the information is not applicable to the program.



# STATE OF CALIFORNIA STUDENT'S RIGHT TO CANCEL

# A signed and dated copy of right to cancel must be attached to the enrollment agreement/graduate registration form of every California resident enrolling at DeVry University.

The Bureau for Private Postsecondary Education (BPPE) requires a full refund will be made to any student who cancels the enrollment agreement and obtains a refund of charges paid through attendance at the first class session, or the seventh day after enrollment, whichever is later.

DeVry's California Buyer's Right to Cancel policy allows students to cancel their enrollment agreement at any time prior to midnight of the tenth business day after signing an enrollment agreement, or through attendance at the first class session, whichever is later, for a return of all monies paid. The application fee will be refunded within 10 business days. To cancel enrollment, submit a signed and dated notice stating the applicant no longer wishes to enroll with the applicant's name and address (required to process the cancellation) to:

#### By mail:

DeVry University 1200 East Diehl Road Naperville, IL 60563 Attn: Customer Service

**By fax:** 630-574-1968

By email: DVUApplicationCancellations@devry.edu

My signature below certifies that I have read and understand the information contained in the California Student's Right to Cancel and that I have received an exact copy.

Student's Name (print)	Student's Signature	Date	
Advisor's Signature	Date		



Bachelor of Science in Technical Management

4 years with full-time enrollment 1090 E. Washington St., Suite H Colton, CA 92324 909-514-1808

www.devry.edu

# SCHOOL PERFORMANCE FACT SHEET: Calendar years 2017 & 2018

**On-Time Completion Rates (Graduation Rates)** (includes data for the two calendar years prior to reporting)

Calendar Year	Number of Students Who Began The Program	Students Available for Graduation	Number of On- Time Graduates	On-Time Completion Rate
2017	33	33	10	30%
2018	38	38	16	42%

Student's Initials: \_\_\_\_\_ Date: \_\_\_\_



Calendar Year	Number of Students Who Began Program	Number of Graduates	Graduates Available for Employment	Graduates Employed in the Field	Placement Rate % Employed in the Field
2017	33	10	10	0	0%
2018	38	16	16	0	0%

Job Placement Rates (includes data for the two calendar years prior to reporting)

You may obtain from the institution a list of the employment positions determined to be in the field for which a student received education and training. For undergraduate programs, this information is found within the academic catalog accessible at https://www.devry.edu/d/US Catalog.pdf. For graduate programs, this information is found within the academic catalog accessible at <u>https://www.devry.edu/d/Keller\_Catalog.pdf</u> .

### Gainfully Employed Categories (includes data for the two calendar years prior to reporting)

Calendar Year	Graduates Employed in the Field 20-29 Hours per Week	Graduates Employed in the Field at Least 30 Hours Per Week	Total Graduates Employed in the Field
2017	0	0	0
2018	0	0	0

Part-Time vs. Full-Time Employment

# **Single Position vs. Concurrent Aggregated Position**

Calendar Year	Graduates Employed in the Field in a Single Position	Graduates Employed in the Field in Concurrent Aggregated Positions	Total Graduates Employed in the Field
2017	0	0	0
2018	0	0	0



www.devry.edu

# Self-Employed / Freelance Positions

Calendar Year	Graduates Employed who are Self-Employed or Working Freelance	Total Graduates Employed in the Field
2017	0	0
2018	0	0

# **Institutional Employment**

Calendar Year	Graduates Employed in the Field who are Employed by the Institution, an Employer owned by the Institution, or an employer who Shares Ownership with the Institution.	Total Graduates Employed in the Field
2017	0	0
2018	0	0

Student's Initials: \_\_\_\_\_ Date: \_\_\_\_

Initial only after you have had sufficient time to read and understand the information.

# License Examination Passage Rates (includes data for the two calendar years prior to reporting)

This program does not prepare students for a state licensure examination or this information is not available.

Calendar Year	Number of Graduates	Number of Students Taking Exam	Number Who Passed Exam	Number Who Failed Exam	Passage Rate
2017	n/a	n/a	n/a	n/a	n/a
2018	n/a	n/a	n/a	n/a	n/a

Student's Initials: \_\_\_\_\_ Date: \_\_\_\_\_



#### Salary and Wage Information (includes data for the two calendar years prior to reporting)

Calendar Year	Graduates Available for Employment	Graduates Employed in Field	No Salary Information Reported
2017	10	0	0
2018	16	0	0

#### Annual Salary and Wages Reported for Graduates Employed in the Field

Calendar Year	\$1 - \$20,000	\$20,001 - \$25,000	\$25,001 - \$30,000	\$30,001 - \$35,000	\$35,001 - \$40,000	\$40,001 - \$45,000	\$45,001 - \$50,000
2017	0	0	0	0	0	0	0
2018	0	0	0	0	0	0	0

Calendar Year	\$50,001 - \$55,000	\$55,001 - \$60,000	\$60,001 - \$65,000	\$65,001 - \$70,000	\$70,001 - \$75,000	\$75,000 and Over
2017	0	0	0	0	0	0
2018	0	0	0	0	0	0

A list of sources used to substantiate salary disclosures is available from the school. To obtain this information, please contact a local student support advisor.

Student's Initials:\_\_\_\_\_Date: \_\_\_\_\_

#### Initial only after you have had sufficient time to read and understand the information.

#### Cost of Educational Program

Total charges for the program for students completing on time in 2017: \$63,444 Total charges may be higher for students that do not complete on time.

Total charges for the program for students completing on time in 2018: \$64,824 Total charges may be higher for students that do not complete on time.

Student's Initials: \_\_\_\_\_ Date: \_\_\_\_\_



# **Federal Student Loan Debt**

Calendar Year(s)	Most recent three year cohort default rate, as reported by the United States Department of Education. <sup>1</sup>	The percentage of enrolled students in 2017/18 receiving federal student loans to pay for this program.	The percentage of graduates in 2017/18 who took out federal student loans to pay for this program.	The average amount of federal student loan debt of 2017/18 graduates who took out federal student loans at this institution.
2017	11.2%	61%	67%	\$36,389
2018	9.9%	58%	38%	\$23,714

<sup>1</sup>The percentage of students who defaulted on their federal student loans is called the Cohort Default Rate (CDR). It shows the percentage of this school's students who were more than 270 days (9 months) behind on their federal student loans within three years of when the first payment was due. This is the most recent CDR reported by the U.S. Department of Education.

Student's Initials: \_\_\_\_\_ Date:



This fact sheet is filed with the Bureau for Private Postsecondary Education. Regardless of any information you may have relating to completion rates, placement rates, starting salaries, or license exam passage rates, this fact sheet contains the information as calculated pursuant to state law.

Any questions a student may have regarding this fact sheet that have not been satisfactorily answered by the institution may be directed to the Bureau for Private Postsecondary Education at 2535 Capitol Oaks Drive, Suite 400, Sacramento, CA 95833, www.bppe.ca.gov, toll-free telephone number (888) 370-7589 or by fax (916) 263-1897.

My signature below certifies that I have read and understand this School Performance Fact Sheet. The School Performance Fact Sheet was reviewed and discussed with a school official prior to signing an enrollment agreement.

Student's Name (print)

**Student's Signature** 

Date

**Advisor's Signature** 

Date



## **Definitions**

- "Number of Students Who Began the Program" means the number of students who began a program who were scheduled to complete the program within 100% of the published program length within the reporting calendar year and excludes all students who cancelled during the cancellation period.
- "Students Available for Graduation" is the number of students who began the program minus the number of students who have died, been incarcerated, or been called to active military duty.
- "Number of On-time Graduates" is the number of students who completed the program within 100% of the published program length within the reporting calendar year.
- "On-time Completion Rate" is the number of on-time graduates divided by the number of students available for graduation.
- "150% Graduates" is the number of students who completed the program within 150% of the program length (includes on-time graduates).
- "150% Completion Rate" is the number of students who completed the program in the reported calendar year within 150% of the published program length, including on-time graduates, divided by the number of students available for graduation.
- "Graduates Available for Employment" means the number of graduates minus the number of graduates unavailable for employment.
- "Graduates Unavailable for Employment" means the graduates who, after graduation, die, become incarcerated, are called to active military duty, are international students that leave the United States or do not have a visa allowing employment in the United States, or are continuing their education in an accredited or bureau-approved postsecondary institution.
- "Graduates Employed in the Field" means graduates who beginning within six months after a student completes the applicable educational program are gainfully employed, whose employment has been reported, and for whom the institution has documented verification of employment. For occupations for which the state requires passing an examination, the six month period begins after the announcement of the examination results for the first examination available after a student completes an applicable educational program.



- "Placement Rate Employed in the Field" is calculated by dividing the number of graduates gainfully employed in the field by the number of graduates available for employment.
- "Number of Graduates Taking Exam" is the number of graduates who took the first available exam in the reported calendar year.
- "First Available Exam Date" is the date for the first available exam after a student completed a program.
- "Passage Rate" is calculated by dividing the number of graduates who passed the exam by the number of graduates who took the reported licensing exam.
- "Number Who Passed First Available Exam" is the number of graduates who took and passed the first available licensing exam after completing the program.
- "Salary" is as reported by graduate or graduate's employer.
- "No Salary Information Reported" is the number of graduates for whom, after making reasonable attempts, the school was not able to obtain salary information.
- "n/a" indicates that information is not available because either the program is too new or the information is not applicable to the program.



# STATE OF CALIFORNIA STUDENT'S RIGHT TO CANCEL

# A signed and dated copy of right to cancel must be attached to the enrollment agreement/graduate registration form of every California resident enrolling at DeVry University.

The Bureau for Private Postsecondary Education (BPPE) requires a full refund will be made to any student who cancels the enrollment agreement and obtains a refund of charges paid through attendance at the first class session, or the seventh day after enrollment, whichever is later.

DeVry's California Buyer's Right to Cancel policy allows students to cancel their enrollment agreement at any time prior to midnight of the tenth business day after signing an enrollment agreement, or through attendance at the first class session, whichever is later, for a return of all monies paid. The application fee will be refunded within 10 business days. To cancel enrollment, submit a signed and dated notice stating the applicant no longer wishes to enroll with the applicant's name and address (required to process the cancellation) to:

#### By mail:

DeVry University 1200 East Diehl Road Naperville, IL 60563 Attn: Customer Service

**By fax:** 630-574-1968

By email: DVUApplicationCancellations@devry.edu

My signature below certifies that I have read and understand the information contained in the California Student's Right to Cancel and that I have received an exact copy.

Student's Name (print)	Student's Signature	Date	
Advisor's Signature	Date		



Bachelor of Science in Computer Information Systems

4 years with full-time enrollment 1040 E. Washington St., Suite H Colton, CA 92324 909-514-1808

www.devry.edu

# SCHOOL PERFORMANCE FACT SHEET: Calendar years 2017 & 2018

**On-Time Completion Rates (Graduation Rates)** (includes data for the two calendar years prior to reporting)

Calendar Year	Number of Students Who Began The Program	Students Available for Graduation	Number of On- Time Graduates	On-Time Completion Rate
2017	36	36	7	19%
2018	53	53	6	11%

Student's Initials: \_\_\_\_\_ Date: \_\_\_\_



www.devry.edu

#### Job Placement Rates (includes data for the two calendar years prior to reporting)

Calendar Year	Number of Students Who Began Program	Number of Graduates	Graduates Available for Employment	Graduates Employed in the Field	Placement Rate % Employed in the Field
2017	36	7	7	0	0%
2018	53	6	6	0	0%

You may obtain from the institution a list of the employment positions determined to be in the field for which a student received education and training. For undergraduate programs, this information is found within the academic catalog accessible at <u>https://www.devry.edu/d/US\_Catalog.pdf</u>. For graduate programs, this information is found within the academic catalog accessible at <u>https://www.devry.edu/d/US\_Catalog.pdf</u>.

### <u>Gainfully Employed Categories (includes data for the two calendar years prior to reporting)</u>

Calendar Year	Graduates Employed in the Field 20-29 Hours per Week	Graduates Employed in the Field at Least 30 Hours Per Week	Total Graduates Employed in the Field
2017	0	0	0
2018	0	0	0

#### Part-Time vs. Full-Time Employment

# Single Position vs. Concurrent Aggregated Position

Calendar Year	Graduates Employed in the Field in a Single Position	Graduates Employed in the Field in Concurrent Aggregated Positions	Total Graduates Employed in the Field
2017	0	0	0
2018	0	0	0



www.devry.edu

# Self-Employed / Freelance Positions

Calendar Year	Graduates Employed who are Self-Employed or Working Freelance	Total Graduates Employed in the Field
2017	0	0
2018	0	0

# **Institutional Employment**

Calendar Year	Graduates Employed in the Field who are Employed by the Institution, an Employer owned by the Institution, or an employer who Shares Ownership with the Institution.	Total Graduates Employed in the Field
2017	0	0
2018	0	0

Student's Initials: \_\_\_\_\_ Date: \_\_\_\_

Initial only after you have had sufficient time to read and understand the information.

# License Examination Passage Rates (includes data for the two calendar years prior to reporting)

This program does not prepare students for a state licensure examination or this information is not available.

Calendar Year	Number of Graduates	Number of Students Taking Exam	Number Who Passed Exam	Number Who Failed Exam	Passage Rate
2017	n/a	n/a	n/a	n/a	n/a
2018	n/a	n/a	n/a	n/a	n/a

Student's Initials: \_\_\_\_\_ Date: \_\_\_\_\_



### Salary and Wage Information (includes data for the two calendar years prior to reporting)

Calendar Year	Graduates Available for Employment	Graduates Employed in Field	No Salary Information Reported
2017	7	0	0
2018	6	0	0

#### Annual Salary and Wages Reported for Graduates Employed in the Field

Calendar Year	\$1 - \$20,000	\$20,001 - \$25,000	\$25,001 - \$30,000	\$30,001 - \$35,000	\$35,001 - \$40,000	\$40,001 - \$45,000	\$45,001 - \$50,000
2017	0	0	0	0	0	0	0
2018	0	0	0	0	0	0	0

Calendar Year	\$50,001 - \$55,000	\$55,001 - \$60,000	\$60,001 - \$65,000	\$65,001 - \$70,000	\$70,001 - \$75,000	\$75,000 and Over
2017	0	0	0	0	0	0
2018	0	0	0	0	0	0

A list of sources used to substantiate salary disclosures is available from the school. To obtain this information, please contact a local student support advisor.

Student's Initials:\_\_\_\_\_Date: \_\_\_\_\_

#### Initial only after you have had sufficient time to read and understand the information.

#### Cost of Educational Program

Total charges for the program for students completing on time in 2017: \$64,418 Total charges may be higher for students that do not complete on time.

Total charges for the program for students completing on time in 2018: \$65,818 Total charges may be higher for students that do not complete on time.

Student's Initials: \_\_\_\_\_ Date: \_\_\_\_\_



# **Federal Student Loan Debt**

Calendar Year(s)	Most recent three year cohort default rate, as reported by the United States Department of Education. <sup>1</sup>	The percentage of enrolled students in 2017/18 receiving federal student loans to pay for this program.	The percentage of graduates in 2017/18 who took out federal student loans to pay for this program.	The average amount of federal student loan debt of 2017/18 graduates who took out federal student loans at this institution.
2017	11.2%	64%	75%	\$61,806
2018	9.9%	70%	71%	\$54,935

<sup>1</sup>The percentage of students who defaulted on their federal student loans is called the Cohort Default Rate (CDR). It shows the percentage of this school's students who were more than 270 days (9 months) behind on their federal student loans within three years of when the first payment was due. This is the most recent CDR reported by the U.S. Department of Education.

Student's Initials: \_\_\_\_\_ Date:



This fact sheet is filed with the Bureau for Private Postsecondary Education. Regardless of any information you may have relating to completion rates, placement rates, starting salaries, or license exam passage rates, this fact sheet contains the information as calculated pursuant to state law.

Any questions a student may have regarding this fact sheet that have not been satisfactorily answered by the institution may be directed to the Bureau for Private Postsecondary Education at 2535 Capitol Oaks Drive, Suite 400, Sacramento, CA 95833, www.bppe.ca.gov, toll-free telephone number (888) 370-7589 or by fax (916) 263-1897.

My signature below certifies that I have read and understand this School Performance Fact Sheet. The School Performance Fact Sheet was reviewed and discussed with a school official prior to signing an enrollment agreement.

Student's Name (print)

**Student's Signature** 

Date

**Advisor's Signature** 

Date



## **Definitions**

- "Number of Students Who Began the Program" means the number of students who began a program who were scheduled to complete the program within 100% of the published program length within the reporting calendar year and excludes all students who cancelled during the cancellation period.
- "Students Available for Graduation" is the number of students who began the program minus the number of students who have died, been incarcerated, or been called to active military duty.
- "Number of On-time Graduates" is the number of students who completed the program within 100% of the published program length within the reporting calendar year.
- "On-time Completion Rate" is the number of on-time graduates divided by the number of students available for graduation.
- "150% Graduates" is the number of students who completed the program within 150% of the program length (includes on-time graduates).
- "150% Completion Rate" is the number of students who completed the program in the reported calendar year within 150% of the published program length, including on-time graduates, divided by the number of students available for graduation.
- "Graduates Available for Employment" means the number of graduates minus the number of graduates unavailable for employment.
- "Graduates Unavailable for Employment" means the graduates who, after graduation, die, become incarcerated, are called to active military duty, are international students that leave the United States or do not have a visa allowing employment in the United States, or are continuing their education in an accredited or bureau-approved postsecondary institution.
- "Graduates Employed in the Field" means graduates who beginning within six months after a student completes the applicable educational program are gainfully employed, whose employment has been reported, and for whom the institution has documented verification of employment. For occupations for which the state requires passing an examination, the six month period begins after the announcement of the examination results for the first examination available after a student completes an applicable educational program.



- "Placement Rate Employed in the Field" is calculated by dividing the number of graduates gainfully employed in the field by the number of graduates available for employment.
- "Number of Graduates Taking Exam" is the number of graduates who took the first available exam in the reported calendar year.
- "First Available Exam Date" is the date for the first available exam after a student completed a program.
- "Passage Rate" is calculated by dividing the number of graduates who passed the exam by the number of graduates who took the reported licensing exam.
- "Number Who Passed First Available Exam" is the number of graduates who took and passed the first available licensing exam after completing the program.
- "Salary" is as reported by graduate or graduate's employer.
- "No Salary Information Reported" is the number of graduates for whom, after making reasonable attempts, the school was not able to obtain salary information.
- "n/a" indicates that information is not available because either the program is too new or the information is not applicable to the program.



# STATE OF CALIFORNIA STUDENT'S RIGHT TO CANCEL

# A signed and dated copy of right to cancel must be attached to the enrollment agreement/graduate registration form of every California resident enrolling at DeVry University.

The Bureau for Private Postsecondary Education (BPPE) requires a full refund will be made to any student who cancels the enrollment agreement and obtains a refund of charges paid through attendance at the first class session, or the seventh day after enrollment, whichever is later.

DeVry's California Buyer's Right to Cancel policy allows students to cancel their enrollment agreement at any time prior to midnight of the tenth business day after signing an enrollment agreement, or through attendance at the first class session, whichever is later, for a return of all monies paid. The application fee will be refunded within 10 business days. To cancel enrollment, submit a signed and dated notice stating the applicant no longer wishes to enroll with the applicant's name and address (required to process the cancellation) to:

#### By mail:

DeVry University 1200 East Diehl Road Naperville, IL 60563 Attn: Customer Service

**By fax:** 630-574-1968

By email: DVUApplicationCancellations@devry.edu

My signature below certifies that I have read and understand the information contained in the California Student's Right to Cancel and that I have received an exact copy.

Student's Name (print)	Student's Signature	Date	
Advisor's Signature	Date		



Master of Business Administration

4 years with full-time enrollment 1090 E. Washington St., Suite H Colton, CA 92324 909-514-1808

www.devry.edu

# SCHOOL PERFORMANCE FACT SHEET: Calendar years 2017 & 2018

**On-Time Completion Rates (Graduation Rates)** (includes data for the two calendar years prior to reporting)

Calendar Year	Number of Students Who Began The Program	Students Available for Graduation	Number of On- Time Graduates	On-Time Completion Rate
2017	17	17	11	65%
2018	18	18	9	50%

Student's Initials: \_\_\_\_\_ Date: \_\_\_\_



#### Job Placement Rates (includes data for the two calendar years prior to reporting)

Calendar Year	Number of Students Who Began Program	Number of Graduates	Graduates Available for Employment	Graduates Employed in the Field	Placement Rate % Employed in the Field
2017	17	11	11	0	0%
2018	18	9	9	0	0%

You may obtain from the institution a list of the employment positions determined to be in the field for which a student received education and training. For undergraduate programs, this information is found within the academic catalog accessible at <a href="https://www.devry.edu/d/US">https://www.devry.edu/d/US</a> Catalog.pdf. For graduate programs, this information is found within the academic catalog accessible at <a href="https://www.devry.edu/d/US">https://www.devry.edu/d/US</a> Catalog.pdf. For graduate programs, this information is found within the academic catalog accessible at <a href="https://www.devry.edu/d/US">https://www.devry.edu/d/US</a> Catalog.pdf.

#### **<u>Gainfully Employed Categories</u>** (includes data for the two calendar years prior to reporting)

Calendar Year	Graduates Employed in the Field 20-29 Hours per Week	Graduates Employed in the Field at Least 30 Hours Per Week	Total Graduates Employed in the Field
2017	0	0	0
2018	0	0	0

#### Part-Time vs. Full-Time Employment

### Single Position vs. Concurrent Aggregated Position

Calendar Year	Graduates Employed in the Field in a Single Position	Graduates Employed in the Field in Concurrent Aggregated Positions	Total Graduates Employed in the Field
2017	0	0	0
2018	0	0	0



www.devry.edu

# Self-Employed / Freelance Positions

Calendar Year	Graduates Employed who are Self-Employed or Working Freelance	Total Graduates Employed in the Field
2017	0	0
2018	0	0

# **Institutional Employment**

Calendar Year	Graduates Employed in the Field who are Employed by the Institution, an Employer owned by the Institution, or an employer who Shares Ownership with the Institution.	Total Graduates Employed in the Field
2017	0	0
2018	0	0

Student's Initials: \_\_\_\_\_ Date: \_\_\_\_

Initial only after you have had sufficient time to read and understand the information.

# License Examination Passage Rates (includes data for the two calendar years prior to reporting)

This program does not prepare students for a state licensure examination or this information is not available.

Calendar Year	Number of Graduates	Number of Students Taking Exam	Number Who Passed Exam	Number Who Failed Exam	Passage Rate
2017	n/a	n/a	n/a	n/a	n/a
2018	n/a	n/a	n/a	n/a	n/a

Student's Initials: \_\_\_\_\_ Date: \_\_\_\_\_



### Salary and Wage Information (includes data for the two calendar years prior to reporting)

Calendar Year	Graduates Available for Employment	Graduates Employed in Field	No Salary Information Reported
2017	11	0	0
2018	9	0	0

#### Annual Salary and Wages Reported for Graduates Employed in the Field

Calendar Year	\$1 - \$20,000	\$20,001 - \$25,000	\$25,001 - \$30,000	\$30,001 - \$35,000	\$35,001 - \$40,000	\$40,001 - \$45,000	\$45,001 - \$50,000
2017	0	0	0	0	0	0	0
2018	0	0	0	0	0	0	0

Calendar Year	\$50,001 - \$55,000	\$55,001 - \$60,000	\$60,001 - \$65,000	\$65,001 - \$70,000	\$70,001 - \$75,000	\$75,000 and Over
2017	0	0	0	0	0	0
2018	0	0	0	0	0	0

A list of sources used to substantiate salary disclosures is available from the school. To obtain this information, please contact a local student support advisor.

Student's Initials: \_\_\_\_\_ Date: \_\_\_\_\_

#### Initial only after you have had sufficient time to read and understand the information.

#### Cost of Educational Program

Total charges for the program for students completing on time in 2017: \$31,344 / \$38,478 / \$45,612 Total charges may be higher for students that do not complete on time.

Total charges for the program for students completing on time in 2018: \$31,344 / \$38,478 / \$45,612 Total charges may be higher for students that do not complete on time.

Student's Initials:\_\_\_\_\_Date: \_\_\_\_\_



# **Federal Student Loan Debt**

Calendar Year(s)	Most recent three year cohort default rate, as reported by the United States Department of Education. <sup>1</sup>	The percentage of enrolled students in 2017/18 receiving federal student loans to pay for this program.	The percentage of graduates in 2017/18 who took out federal student loans to pay for this program.	The average amount of federal student loan debt of 2017/18 graduates who took out federal student loans at this institution.
2017	11.2%	90%	100%	\$54,567
2018	9.9%	85%	100%	\$50,247

<sup>1</sup>The percentage of students who defaulted on their federal student loans is called the Cohort Default Rate (CDR). It shows the percentage of this school's students who were more than 270 days (9 months) behind on their federal student loans within three years of when the first payment was due. This is the most recent CDR reported by the U.S. Department of Education.

Student's Initials: \_\_\_\_\_ Date:



This fact sheet is filed with the Bureau for Private Postsecondary Education. Regardless of any information you may have relating to completion rates, placement rates, starting salaries, or license exam passage rates, this fact sheet contains the information as calculated pursuant to state law.

Any questions a student may have regarding this fact sheet that have not been satisfactorily answered by the institution may be directed to the Bureau for Private Postsecondary Education at 2535 Capitol Oaks Drive, Suite 400, Sacramento, CA 95833, www.bppe.ca.gov, toll-free telephone number (888) 370-7589 or by fax (916) 263-1897.

My signature below certifies that I have read and understand this School Performance Fact Sheet. The School Performance Fact Sheet was reviewed and discussed with a school official prior to signing an enrollment agreement.

Student's Name (print)

**Student's Signature** 

Date

**Advisor's Signature** 

Date



## **Definitions**

- "Number of Students Who Began the Program" means the number of students who began a program who were scheduled to complete the program within 100% of the published program length within the reporting calendar year and excludes all students who cancelled during the cancellation period.
- "Students Available for Graduation" is the number of students who began the program minus the number of students who have died, been incarcerated, or been called to active military duty.
- "Number of On-time Graduates" is the number of students who completed the program within 100% of the published program length within the reporting calendar year.
- "On-time Completion Rate" is the number of on-time graduates divided by the number of students available for graduation.
- "150% Graduates" is the number of students who completed the program within 150% of the program length (includes on-time graduates).
- "150% Completion Rate" is the number of students who completed the program in the reported calendar year within 150% of the published program length, including on-time graduates, divided by the number of students available for graduation.
- "Graduates Available for Employment" means the number of graduates minus the number of graduates unavailable for employment.
- "Graduates Unavailable for Employment" means the graduates who, after graduation, die, become incarcerated, are called to active military duty, are international students that leave the United States or do not have a visa allowing employment in the United States, or are continuing their education in an accredited or bureau-approved postsecondary institution.
- "Graduates Employed in the Field" means graduates who beginning within six months after a student completes the applicable educational program are gainfully employed, whose employment has been reported, and for whom the institution has documented verification of employment. For occupations for which the state requires passing an examination, the six month period begins after the announcement of the examination results for the first examination available after a student completes an applicable educational program.



- "Placement Rate Employed in the Field" is calculated by dividing the number of graduates gainfully employed in the field by the number of graduates available for employment.
- "Number of Graduates Taking Exam" is the number of graduates who took the first available exam in the reported calendar year.
- "First Available Exam Date" is the date for the first available exam after a student completed a program.
- "Passage Rate" is calculated by dividing the number of graduates who passed the exam by the number of graduates who took the reported licensing exam.
- "Number Who Passed First Available Exam" is the number of graduates who took and passed the first available licensing exam after completing the program.
- "Salary" is as reported by graduate or graduate's employer.
- "No Salary Information Reported" is the number of graduates for whom, after making reasonable attempts, the school was not able to obtain salary information.
- "n/a" indicates that information is not available because either the program is too new or the information is not applicable to the program.



# STATE OF CALIFORNIA STUDENT'S RIGHT TO CANCEL

# A signed and dated copy of right to cancel must be attached to the enrollment agreement/graduate registration form of every California resident enrolling at DeVry University.

The Bureau for Private Postsecondary Education (BPPE) requires a full refund will be made to any student who cancels the enrollment agreement and obtains a refund of charges paid through attendance at the first class session, or the seventh day after enrollment, whichever is later.

DeVry's California Buyer's Right to Cancel policy allows students to cancel their enrollment agreement at any time prior to midnight of the tenth business day after signing an enrollment agreement, or through attendance at the first class session, whichever is later, for a return of all monies paid. The application fee will be refunded within 10 business days. To cancel enrollment, submit a signed and dated notice stating the applicant no longer wishes to enroll with the applicant's name and address (required to process the cancellation) to:

#### By mail:


DeVry University 1200 East Diehl Road Naperville, IL 60563 Attn: Customer Service

**By fax:** 630-574-1968

By email: DVUApplicationCancellations@devry.edu

My signature below certifies that I have read and understand the information contained in the California Student's Right to Cancel and that I have received an exact copy.

Student's Name (print)	Student's Signature	Date	
Advisor's Signature	Date		



Associate of Applied Science in Business

2 years with full-time enrollment 950 Iron Point Road, Ste 100 Folsom, CA 95630 916-351-3700

www.devry.edu

# SCHOOL PERFORMANCE FACT SHEET: Calendar years 2017 & 2018

**On-Time Completion Rates (Graduation Rates)** (includes data for the two calendar years prior to reporting)

Calendar Year	Number of Students Who Began The Program	Students Available for Graduation	Number of On- Time Graduates	On-Time Completion Rate
2017	n/a	n/a	n/a	n/a
2018	n/a	n/a	n/a	n/a

Student's Initials:\_\_\_\_\_Date: \_\_\_\_

Initial only after you have had sufficient time to read and understand the information.

This program is new. Therefore, the number of students who graduate, the number of students who are placed, or the starting salary you can earn after finishing the educational program are unknown at this time. Information regarding general salary and placement statistics may be available from government sources or from the institution, but is not equivalent to actual performance data.

This program was approved by the Bureau on	4/30/2018
Two full years of data for this program will be available as of	12/1/2022



www.devry.edu

#### Job Placement Rates (includes data for the two calendar years prior to reporting)

Calendar Year	Number of Students Who Began Program	Number of Graduates	Graduates Available for Employment	Graduates Employed in the Field	Placement Rate % Employed in the Field
2017	n/a	n/a	n/a	n/a	n/a
2018	n/a	n/a	n/a	n/a	n/a

You may obtain from the institution a list of the employment positions determined to be in the field for which a student received education and training. For undergraduate programs, this information is found within the academic catalog accessible at <a href="https://www.devry.edu/d/US">https://www.devry.edu/d/US</a> Catalog.pdf. For graduate programs, this information is found within the academic catalog accessible at <a href="https://www.devry.edu/d/US">https://www.devry.edu/d/US</a> Catalog.pdf. For graduate programs, this information is found within the academic catalog accessible at <a href="https://www.devry.edu/d/US">https://www.devry.edu/d/US</a> Catalog.pdf.

### <u>Gainfully Employed Categories (includes data for the two calendar years prior to reporting)</u>

Calendar Year	Graduates Employed in the Field 20-29 Hours per Week	Graduates Employed in the Field at Least 30 Hours Per Week	Total Graduates Employed in the Field
2017	n/a	n/a	n/a
2018	n/a	n/a	n/a

#### Part-Time vs. Full-Time Employment

# Single Position vs. Concurrent Aggregated Position

Calendar Year	Graduates Employed in the Field in a Single Position	Graduates Employed in the Field in Concurrent Aggregated Positions	Total Graduates Employed in the Field
2017	n/a	n/a	n/a
2018	n/a	n/a	n/a



www.devry.edu

# Self-Employed / Freelance Positions

Calendar Year	Graduates Employed who are Self-Employed or Working Freelance	Total Graduates Employed in the Field
2017	n/a	n/a
2018	n/a	n/a

# **Institutional Employment**

Calendar Year	Graduates Employed in the Field who are Employed by the Institution, an Employer owned by the Institution, or an employer who Shares Ownership with the Institution.	Total Graduates Employed in the Field
2017	n/a	n/a
2018	n/a	n/a

Student's Initials: \_\_\_\_\_ Date: \_\_\_\_

Initial only after you have had sufficient time to read and understand the information.

# License Examination Passage Rates (includes data for the two calendar years prior to reporting)

This program does not prepare students for a state licensure examination or this information is not available.

Calendar Year	Number of Graduates	Number of Students Taking Exam	Number Who Passed Exam	Number Who Failed Exam	Passage Rate
2017	n/a	n/a	n/a	n/a	n/a
2018	n/a	n/a	n/a	n/a	n/a

Student's Initials: \_\_\_\_\_ Date: \_\_\_\_\_



### Salary and Wage Information (includes data for the two calendar years prior to reporting)

Calendar Year	Graduates Available for Employment	Graduates Employed in Field	No Salary Information Reported
2017	n/a	n/a	n/a
2018	n/a	n/a	n/a

#### Annual Salary and Wages Reported for Graduates Employed in the Field

Calendar Year	\$1 - \$20,000	\$20,001 - \$25,000	\$25,001 - \$30,000	\$30,001 - \$35,000	\$35,001 - \$40,000	\$40,001 - \$45,000	\$45,001 - \$50,000
2017	n/a	n/a	n/a	n/a	n/a	n/a	n/a
2018	n/a	n/a	n/a	n/a	n/a	n/a	n/a

Calendar Year	\$50,001 - \$55,000	\$55,001 - \$60,000	\$60,001 - \$65,000	\$65,001 - \$70,000	\$70,001 - \$75,000	\$75,000 and Over
2017	n/a	n/a	n/a	n/a	n/a	n/a
2018	n/a	n/a	n/a	n/a	n/a	n/a

A list of sources used to substantiate salary disclosures is available from the school. To obtain this information, please contact a local student support advisor.

Student's Initials:\_\_\_\_\_Date: \_\_\_\_\_

#### Initial only after you have had sufficient time to read and understand the information.

#### Cost of Educational Program

Total charges for the program for students completing on time in 2017: \$31,897 Total charges may be higher for students that do not complete on time.

Total charges for the program for students completing on time in 2018: \$32,507 Total charges may be higher for students that do not complete on time.

Student's Initials: \_\_\_\_\_ Date: \_\_\_\_\_



# **Federal Student Loan Debt**

Calendar Year(s)	Most recent three year cohort default rate, as reported by the United States Department of Education. <sup>1</sup>	The percentage of enrolled students in 2017/18 receiving federal student loans to pay for this program.	The percentage of graduates in 2017/18 who took out federal student loans to pay for this program.	The average amount of federal student loan debt of 2017/18 graduates who took out federal student loans at this
				institution.
2017	11.2%	0%	n/a	n/a

<sup>1</sup>The percentage of students who defaulted on their federal student loans is called the Cohort Default Rate (CDR). It shows the percentage of this school's students who were more than 270 days (9 months) behind on their federal student loans within three years of when the first payment was due. This is the most recent CDR reported by the U.S. Department of Education.

Student's Initials: \_\_\_\_\_ Date:



This fact sheet is filed with the Bureau for Private Postsecondary Education. Regardless of any information you may have relating to completion rates, placement rates, starting salaries, or license exam passage rates, this fact sheet contains the information as calculated pursuant to state law.

Any questions a student may have regarding this fact sheet that have not been satisfactorily answered by the institution may be directed to the Bureau for Private Postsecondary Education at 2535 Capitol Oaks Drive, Suite 400, Sacramento, CA 95833, www.bppe.ca.gov, toll-free telephone number (888) 370-7589 or by fax (916) 263-1897.

My signature below certifies that I have read and understand this School Performance Fact Sheet. The School Performance Fact Sheet was reviewed and discussed with a school official prior to signing an enrollment agreement.

Student's Name (print)

**Student's Signature** 

Date

**Advisor's Signature** 

Date



## **Definitions**

- "Number of Students Who Began the Program" means the number of students who began a program who were scheduled to complete the program within 100% of the published program length within the reporting calendar year and excludes all students who cancelled during the cancellation period.
- "Students Available for Graduation" is the number of students who began the program minus the number of students who have died, been incarcerated, or been called to active military duty.
- "Number of On-time Graduates" is the number of students who completed the program within 100% of the published program length within the reporting calendar year.
- "On-time Completion Rate" is the number of on-time graduates divided by the number of students available for graduation.
- "150% Graduates" is the number of students who completed the program within 150% of the program length (includes on-time graduates).
- "150% Completion Rate" is the number of students who completed the program in the reported calendar year within 150% of the published program length, including on-time graduates, divided by the number of students available for graduation.
- "Graduates Available for Employment" means the number of graduates minus the number of graduates unavailable for employment.
- "Graduates Unavailable for Employment" means the graduates who, after graduation, die, become incarcerated, are called to active military duty, are international students that leave the United States or do not have a visa allowing employment in the United States, or are continuing their education in an accredited or bureau-approved postsecondary institution.
- "Graduates Employed in the Field" means graduates who beginning within six months after a student completes the applicable educational program are gainfully employed, whose employment has been reported, and for whom the institution has documented verification of employment. For occupations for which the state requires passing an examination, the six month period begins after the announcement of the examination results for the first examination available after a student completes an applicable educational program.



- "Placement Rate Employed in the Field" is calculated by dividing the number of graduates gainfully employed in the field by the number of graduates available for employment.
- "Number of Graduates Taking Exam" is the number of graduates who took the first available exam in the reported calendar year.
- "First Available Exam Date" is the date for the first available exam after a student completed a program.
- "Passage Rate" is calculated by dividing the number of graduates who passed the exam by the number of graduates who took the reported licensing exam.
- "Number Who Passed First Available Exam" is the number of graduates who took and passed the first available licensing exam after completing the program.
- "Salary" is as reported by graduate or graduate's employer.
- "No Salary Information Reported" is the number of graduates for whom, after making reasonable attempts, the school was not able to obtain salary information.
- "n/a" indicates that information is not available because either the program is too new or the information is not applicable to the program.



# STATE OF CALIFORNIA STUDENT'S RIGHT TO CANCEL

# A signed and dated copy of right to cancel must be attached to the enrollment agreement/graduate registration form of every California resident enrolling at DeVry University.

The Bureau for Private Postsecondary Education (BPPE) requires a full refund will be made to any student who cancels the enrollment agreement and obtains a refund of charges paid through attendance at the first class session, or the seventh day after enrollment, whichever is later.

DeVry's California Buyer's Right to Cancel policy allows students to cancel their enrollment agreement at any time prior to midnight of the tenth business day after signing an enrollment agreement, or through attendance at the first class session, whichever is later, for a return of all monies paid. The application fee will be refunded within 10 business days. To cancel enrollment, submit a signed and dated notice stating the applicant no longer wishes to enroll with the applicant's name and address (required to process the cancellation) to:

#### By mail:

DeVry University 1200 East Diehl Road Naperville, IL 60563 Attn: Customer Service

**By fax:** 630-574-1968

By email: DVUApplicationCancellations@devry.edu

My signature below certifies that I have read and understand the information contained in the California Student's Right to Cancel and that I have received an exact copy.

Student's Name (print)	Student's Signature	Date	
Advisor's Signature	Date		



Associate of Applied Science in Information Technology and Networking 4 years with full-time enrollment 950 Iron Point Road, Ste 100 Folsom, CA 95630 916-351-3700

www.devry.edu

# SCHOOL PERFORMANCE FACT SHEET: Calendar years 2017 & 2018

**On-Time Completion Rates (Graduation Rates)** (includes data for the two calendar years prior to reporting)

Calendar Year	Number of Students Who Began The Program	Students Available for Graduation	Number of On- Time Graduates	On-Time Completion Rate
2017	n/a	n/a	n/a	n/a
2018	n/a	n/a	n/a	n/a

Student's Initials:\_\_\_\_\_Date: \_\_\_\_\_

Initial only after you have had sufficient time to read and understand the information.

This program is new. Therefore, the number of students who graduate, the number of students who are placed, or the starting salary you can earn after finishing the educational program are unknown at this time. Information regarding general salary and placement statistics may be available from government sources or from the institution, but is not equivalent to actual performance data.

This program was approved by the Bureau on	03/4/2019
Two full years of data for this program will be available as of	12/1/2023



#### Job Placement Rates (includes data for the two calendar years prior to reporting)

Calendar Year	Number of Students Who Began Program	Number of Graduates	Graduates Available for Employment	Graduates Employed in the Field	Placement Rate % Employed in the Field
2017	n/a	n/a	n/a	n/a	n/a
2018	n/a	n/a	n/a	n/a	n/a

You may obtain from the institution a list of the employment positions determined to be in the field for which a student received education and training. For undergraduate programs, this information is found within the academic catalog accessible at <a href="https://www.devry.edu/d/US">https://www.devry.edu/d/US</a> Catalog.pdf. For graduate programs, this information is found within the academic catalog accessible at <a href="https://www.devry.edu/d/US">https://www.devry.edu/d/US</a> Catalog.pdf. For graduate programs, this information is found within the academic catalog accessible at <a href="https://www.devry.edu/d/US">https://www.devry.edu/d/US</a> Catalog.pdf.

#### **<u>Gainfully Employed Categories</u>** (includes data for the two calendar years prior to reporting)

Calendar Year	Graduates Employed in the Field 20-29 Hours per Week	Graduates Employed in the Field at Least 30 Hours Per Week	Total Graduates Employed in the Field
2017	n/a	n/a	n/a
2018	n/a	n/a	n/a

#### Part-Time vs. Full-Time Employment

# Single Position vs. Concurrent Aggregated Position

Calendar Year	Graduates Employed in the Field in a Single Position	Graduates Employed in the Field in Concurrent Aggregated Positions	Total Graduates Employed in the Field
2017	n/a	n/a	n/a
2018	n/a	n/a	n/a



# Self-Employed / Freelance Positions

Calendar Year	Graduates Employed who are Self-Employed or Working Freelance	Total Graduates Employed in the Field
2017	n/a	n/a
2018	n/a	n/a

# **Institutional Employment**

Calendar Year	Graduates Employed in the Field who are Employed by the Institution, an Employer owned by the Institution, or an employer who Shares Ownership with the Institution.	Total Graduates Employed in the Field
2017	n/a	n/a
2018	n/a	n/a

Student's Initials: \_\_\_\_\_ Date: \_\_\_\_

Initial only after you have had sufficient time to read and understand the information.

# License Examination Passage Rates (includes data for the two calendar years prior to reporting)

This program does not prepare students for a state licensure examination or this information is not available.

Calendar Year	Number of Graduates	Number of Students Taking Exam	Number Who Passed Exam	Number Who Failed Exam	Passage Rate
2017	n/a	n/a	n/a	n/a	n/a
2018	n/a	n/a	n/a	n/a	n/a

Student's Initials: \_\_\_\_\_ Date: \_\_\_\_\_



#### Salary and Wage Information (includes data for the two calendar years prior to reporting)

Calendar Year	Graduates Available for Employment	Graduates Employed in Field	No Salary Information Reported
2017	n/a	n/a	n/a
2018	n/a	n/a	n/a

#### Annual Salary and Wages Reported for Graduates Employed in the Field

Calendar Year	\$1 - \$20,000	\$20,001 - \$25,000	\$25,001 - \$30,000	\$30,001 - \$35,000	\$35,001 - \$40,000	\$40,001 - \$45,000	\$45,001 - \$50,000
2017	n/a	n/a	n/a	n/a	n/a	n/a	n/a
2018	n/a	n/a	n/a	n/a	n/a	n/a	n/a

Calendar Year	\$50,001 - \$55,000	\$55,001 - \$60,000	\$60,001 - \$65,000	\$65,001 - \$70,000	\$70,001 - \$75,000	\$75,000 and Over
2017	n/a	n/a	n/a	n/a	n/a	n/a
2018	n/a	n/a	n/a	n/a	n/a	n/a

A list of sources used to substantiate salary disclosures is available from the school. To obtain this information, please contact a local student support advisor.

Student's Initials:\_\_\_\_\_Date: \_\_\_\_\_

#### Initial only after you have had sufficient time to read and understand the information.

#### Cost of Educational Program

Total charges for the program for students completing on time in 2017: N/A Total charges may be higher for students that do not complete on time.

Total charges for the program for students completing on time in 2018: \$34,100 Total charges may be higher for students that do not complete on time.

Student's Initials: \_\_\_\_\_Date: \_\_\_\_\_



# **Federal Student Loan Debt**

Calendar Year(s)	Most recent three year cohort default rate, as reported by the United States Department of Education. <sup>1</sup>	The percentage of enrolled students in 2017/18 receiving federal student loans to pay for this program.	The percentage of graduates in 2017/18 who took out federal student loans to pay for this program.	The average amount of federal student loan debt of 2017/18 graduates who took out federal student loans at this
				institution.
2017	11.2%	0%	n/a	n/a

<sup>1</sup>The percentage of students who defaulted on their federal student loans is called the Cohort Default Rate (CDR). It shows the percentage of this school's students who were more than 270 days (9 months) behind on their federal student loans within three years of when the first payment was due. This is the most recent CDR reported by the U.S. Department of Education.

Student's Initials: \_\_\_\_\_ Date:



This fact sheet is filed with the Bureau for Private Postsecondary Education. Regardless of any information you may have relating to completion rates, placement rates, starting salaries, or license exam passage rates, this fact sheet contains the information as calculated pursuant to state law.

Any questions a student may have regarding this fact sheet that have not been satisfactorily answered by the institution may be directed to the Bureau for Private Postsecondary Education at 2535 Capitol Oaks Drive, Suite 400, Sacramento, CA 95833, www.bppe.ca.gov, toll-free telephone number (888) 370-7589 or by fax (916) 263-1897.

My signature below certifies that I have read and understand this School Performance Fact Sheet. The School Performance Fact Sheet was reviewed and discussed with a school official prior to signing an enrollment agreement.

Student's Name (print)

**Student's Signature** 

Date

**Advisor's Signature** 

Date



### **Definitions**

- "Number of Students Who Began the Program" means the number of students who began a program who were scheduled to complete the program within 100% of the published program length within the reporting calendar year and excludes all students who cancelled during the cancellation period.
- "Students Available for Graduation" is the number of students who began the program minus the number of students who have died, been incarcerated, or been called to active military duty.
- "Number of On-time Graduates" is the number of students who completed the program within 100% of the published program length within the reporting calendar year.
- "On-time Completion Rate" is the number of on-time graduates divided by the number of students available for graduation.
- "150% Graduates" is the number of students who completed the program within 150% of the program length (includes on-time graduates).
- "150% Completion Rate" is the number of students who completed the program in the reported calendar year within 150% of the published program length, including on-time graduates, divided by the number of students available for graduation.
- "Graduates Available for Employment" means the number of graduates minus the number of graduates unavailable for employment.
- "Graduates Unavailable for Employment" means the graduates who, after graduation, die, become incarcerated, are called to active military duty, are international students that leave the United States or do not have a visa allowing employment in the United States, or are continuing their education in an accredited or bureau-approved postsecondary institution.
- "Graduates Employed in the Field" means graduates who beginning within six months after a student completes the applicable educational program are gainfully employed, whose employment has been reported, and for whom the institution has documented verification of employment. For occupations for which the state requires passing an examination, the six month period begins after the announcement of the examination results for the first examination available after a student completes an applicable educational program.



- "Placement Rate Employed in the Field" is calculated by dividing the number of graduates gainfully employed in the field by the number of graduates available for employment.
- "Number of Graduates Taking Exam" is the number of graduates who took the first available exam in the reported calendar year.
- "First Available Exam Date" is the date for the first available exam after a student completed a program.
- "Passage Rate" is calculated by dividing the number of graduates who passed the exam by the number of graduates who took the reported licensing exam.
- "Number Who Passed First Available Exam" is the number of graduates who took and passed the first available licensing exam after completing the program.
- "Salary" is as reported by graduate or graduate's employer.
- "No Salary Information Reported" is the number of graduates for whom, after making reasonable attempts, the school was not able to obtain salary information.
- "n/a" indicates that information is not available because either the program is too new or the information is not applicable to the program.



# STATE OF CALIFORNIA STUDENT'S RIGHT TO CANCEL

# A signed and dated copy of right to cancel must be attached to the enrollment agreement/graduate registration form of every California resident enrolling at DeVry University.

The Bureau for Private Postsecondary Education (BPPE) requires a full refund will be made to any student who cancels the enrollment agreement and obtains a refund of charges paid through attendance at the first class session, or the seventh day after enrollment, whichever is later.

DeVry's California Buyer's Right to Cancel policy allows students to cancel their enrollment agreement at any time prior to midnight of the tenth business day after signing an enrollment agreement, or through attendance at the first class session, whichever is later, for a return of all monies paid. The application fee will be refunded within 10 business days. To cancel enrollment, submit a signed and dated notice stating the applicant no longer wishes to enroll with the applicant's name and address (required to process the cancellation) to:

#### By mail:

DeVry University 1200 East Diehl Road Naperville, IL 60563 Attn: Customer Service

**By fax:** 630-574-1968

By email: DVUApplicationCancellations@devry.edu

My signature below certifies that I have read and understand the information contained in the California Student's Right to Cancel and that I have received an exact copy.

Student's Name (print)	Student's Signature	Date	
Advisor's Signature	Date		



Bachelor of Science in Business Administration

4 years with full-time enrollment 950 Iron Point Road, Ste 100 Folsom, CA 95630 916-351-3700

www.devry.edu

# SCHOOL PERFORMANCE FACT SHEET: Calendar years 2017 & 2018

**On-Time Completion Rates (Graduation Rates)** (includes data for the two calendar years prior to reporting)

Calendar Year	Number of Students Who Began The Program	Students Available for Graduation	Number of On- Time Graduates	On-Time Completion Rate
2017	n/a	n/a	n/a	n/a
2018	n/a	n/a	n/a	n/a

Student's Initials:\_\_\_\_\_Date: \_\_\_\_

Initial only after you have had sufficient time to read and understand the information.

This program is new. Therefore, the number of students who graduate, the number of students who are placed, or the starting salary you can earn after finishing the educational program are unknown at this time. Information regarding general salary and placement statistics may be available from government sources or from the institution, but is not equivalent to actual performance data.

This program was approved by the Bureau on	1/5/2015
Two full years of data for this program will be available as of	12/1/2021



#### Job Placement Rates (includes data for the two calendar years prior to reporting)

Calendar Year	Number of Students Who Began Program	Number of Graduates	Graduates Available for Employment	Graduates Employed in the Field	Placement Rate % Employed in the Field
2017	n/a	n/a	n/a	n/a	n/a
2018	n/a	n/a	n/a	n/a	n/a

You may obtain from the institution a list of the employment positions determined to be in the field for which a student received education and training. For undergraduate programs, this information is found within the academic catalog accessible at <a href="https://www.devry.edu/d/US">https://www.devry.edu/d/US</a> Catalog.pdf. For graduate programs, this information is found within the academic catalog accessible at <a href="https://www.devry.edu/d/US">https://www.devry.edu/d/US</a> Catalog.pdf. For graduate programs, this information is found within the academic catalog accessible at <a href="https://www.devry.edu/d/US">https://www.devry.edu/d/US</a> Catalog.pdf.

#### **<u>Gainfully Employed Categories</u>** (includes data for the two calendar years prior to reporting)

Calendar Year	Graduates Employed in the Field 20-29 Hours per Week	Graduates Employed in the Field at Least 30 Hours Per Week	Total Graduates Employed in the Field
2017	n/a	n/a	n/a
2018	n/a	n/a	n/a

#### Part-Time vs. Full-Time Employment

# Single Position vs. Concurrent Aggregated Position

Calendar Year	Graduates Employed in the Field in a Single Position	Graduates Employed in the Field in Concurrent Aggregated Positions	Total Graduates Employed in the Field
2017	n/a	n/a	n/a
2018	n/a	n/a	n/a



# Self-Employed / Freelance Positions

Calendar Year	Graduates Employed who are Self-Employed or Working Freelance	Total Graduates Employed in the Field	
2017	n/a	n/a	
2018	n/a	n/a	

# **Institutional Employment**

Calendar Year	Graduates Employed in the Field who are Employed by the Institution, an Employer owned by the Institution, or an employer who Shares Ownership with the Institution.	Total Graduates Employed in the Field
2017	n/a	n/a
2018	n/a	n/a

Student's Initials: \_\_\_\_\_ Date: \_\_\_\_

Initial only after you have had sufficient time to read and understand the information.

# License Examination Passage Rates (includes data for the two calendar years prior to reporting)

This program does not prepare students for a state licensure examination or this information is not available.

Calendar Year	Number of Graduates	Number of Students Taking Exam	Number Who Passed Exam	Number Who Failed Exam	Passage Rate
2017	n/a	n/a	n/a	n/a	n/a
2018	n/a	n/a	n/a	n/a	n/a

Student's Initials: \_\_\_\_\_ Date: \_\_\_\_\_



#### Salary and Wage Information (includes data for the two calendar years prior to reporting)

Calendar Year	Graduates Available for Employment	Graduates Employed in Field	No Salary Information Reported	
2017	n/a	n/a	n/a	
2018	n/a	n/a	n/a	

#### Annual Salary and Wages Reported for Graduates Employed in the Field

Calendar Year	\$1 - \$20,000	\$20,001 - \$25,000	\$25,001 - \$30,000	\$30,001 - \$35,000	\$35,001 - \$40,000	\$40,001 - \$45,000	\$45,001 - \$50,000
2017	n/a	n/a	n/a	n/a	n/a	n/a	n/a
2018	n/a	n/a	n/a	n/a	n/a	n/a	n/a

Calendar Year	\$50,001 - \$55,000	\$55,001 - \$60,000	\$60,001 - \$65,000	\$65,001 - \$70,000	\$70,001 - \$75,000	\$75,000 and Over
2017	n/a	n/a	n/a	n/a	n/a	n/a
2018	n/a	n/a	n/a	n/a	n/a	n/a

A list of sources used to substantiate salary disclosures is available from the school. To obtain this information, please contact a local student support advisor.

Student's Initials:\_\_\_\_\_Date: \_\_\_\_\_

#### Initial only after you have had sufficient time to read and understand the information.

#### Cost of Educational Program

Total charges for the program for students completing on time in 2017: \$79,546 Total charges may be higher for students that do not complete on time.

Total charges for the program for students completing on time in 2018: \$79,706 Total charges may be higher for students that do not complete on time.

Student's Initials: \_\_\_\_\_ Date: \_\_\_\_\_



# **Federal Student Loan Debt**

Calendar Year(s)	Most recent three year cohort default rate, as reported by the United States Department of Education. <sup>1</sup>	The percentage of enrolled students in 2017/18 receiving federal student loans to pay for this program.	The percentage of graduates in 2017/18 who took out federal student loans to pay for this program.	The average amount of federal student loan debt of 2017/18 graduates who took out federal student loans at this
				institution.
2017	11.2%	0%	n/a	n/a

<sup>1</sup>The percentage of students who defaulted on their federal student loans is called the Cohort Default Rate (CDR). It shows the percentage of this school's students who were more than 270 days (9 months) behind on their federal student loans within three years of when the first payment was due. This is the most recent CDR reported by the U.S. Department of Education.

Student's Initials: \_\_\_\_\_ Date:



This fact sheet is filed with the Bureau for Private Postsecondary Education. Regardless of any information you may have relating to completion rates, placement rates, starting salaries, or license exam passage rates, this fact sheet contains the information as calculated pursuant to state law.

Any questions a student may have regarding this fact sheet that have not been satisfactorily answered by the institution may be directed to the Bureau for Private Postsecondary Education at 2535 Capitol Oaks Drive, Suite 400, Sacramento, CA 95833, www.bppe.ca.gov, toll-free telephone number (888) 370-7589 or by fax (916) 263-1897.

My signature below certifies that I have read and understand this School Performance Fact Sheet. The School Performance Fact Sheet was reviewed and discussed with a school official prior to signing an enrollment agreement.

Student's Name (print)

**Student's Signature** 

Date

**Advisor's Signature** 

Date



### **Definitions**

- "Number of Students Who Began the Program" means the number of students who began a program who were scheduled to complete the program within 100% of the published program length within the reporting calendar year and excludes all students who cancelled during the cancellation period.
- "Students Available for Graduation" is the number of students who began the program minus the number of students who have died, been incarcerated, or been called to active military duty.
- "Number of On-time Graduates" is the number of students who completed the program within 100% of the published program length within the reporting calendar year.
- "On-time Completion Rate" is the number of on-time graduates divided by the number of students available for graduation.
- "150% Graduates" is the number of students who completed the program within 150% of the program length (includes on-time graduates).
- "150% Completion Rate" is the number of students who completed the program in the reported calendar year within 150% of the published program length, including on-time graduates, divided by the number of students available for graduation.
- "Graduates Available for Employment" means the number of graduates minus the number of graduates unavailable for employment.
- "Graduates Unavailable for Employment" means the graduates who, after graduation, die, become incarcerated, are called to active military duty, are international students that leave the United States or do not have a visa allowing employment in the United States, or are continuing their education in an accredited or bureau-approved postsecondary institution.
- "Graduates Employed in the Field" means graduates who beginning within six months after a student completes the applicable educational program are gainfully employed, whose employment has been reported, and for whom the institution has documented verification of employment. For occupations for which the state requires passing an examination, the six month period begins after the announcement of the examination results for the first examination available after a student completes an applicable educational program.



- "Placement Rate Employed in the Field" is calculated by dividing the number of graduates gainfully employed in the field by the number of graduates available for employment.
- "Number of Graduates Taking Exam" is the number of graduates who took the first available exam in the reported calendar year.
- "First Available Exam Date" is the date for the first available exam after a student completed a program.
- "Passage Rate" is calculated by dividing the number of graduates who passed the exam by the number of graduates who took the reported licensing exam.
- "Number Who Passed First Available Exam" is the number of graduates who took and passed the first available licensing exam after completing the program.
- "Salary" is as reported by graduate or graduate's employer.
- "No Salary Information Reported" is the number of graduates for whom, after making reasonable attempts, the school was not able to obtain salary information.
- "n/a" indicates that information is not available because either the program is too new or the information is not applicable to the program.



# STATE OF CALIFORNIA STUDENT'S RIGHT TO CANCEL

# A signed and dated copy of right to cancel must be attached to the enrollment agreement/graduate registration form of every California resident enrolling at DeVry University.

The Bureau for Private Postsecondary Education (BPPE) requires a full refund will be made to any student who cancels the enrollment agreement and obtains a refund of charges paid through attendance at the first class session, or the seventh day after enrollment, whichever is later.

DeVry's California Buyer's Right to Cancel policy allows students to cancel their enrollment agreement at any time prior to midnight of the tenth business day after signing an enrollment agreement, or through attendance at the first class session, whichever is later, for a return of all monies paid. The application fee will be refunded within 10 business days. To cancel enrollment, submit a signed and dated notice stating the applicant no longer wishes to enroll with the applicant's name and address (required to process the cancellation) to:

#### By mail:

DeVry University 1200 East Diehl Road Naperville, IL 60563 Attn: Customer Service

**By fax:** 630-574-1968

By email: DVUApplicationCancellations@devry.edu

My signature below certifies that I have read and understand the information contained in the California Student's Right to Cancel and that I have received an exact copy.

Student's Name (print)	Student's Signature	Date	
Advisor's Signature	Date		



Bachelor of Science in Management

4 years with full-time enrollment 950 Iron Point Road, Ste 100 Folsom, CA 95630 916-351-3700

www.devry.edu

# SCHOOL PERFORMANCE FACT SHEET: Calendar years 2017 & 2018

**On-Time Completion Rates (Graduation Rates)** (includes data for the two calendar years prior to reporting)

Calendar Year	Number of Students Who Began The Program	Students Available for Graduation	Number of On- Time Graduates	On-Time Completion Rate
2017	n/a	n/a	n/a	n/a
2018	n/a	n/a	n/a	n/a

Student's Initials: \_\_\_\_\_Date: \_\_\_\_

Initial only after you have had sufficient time to read and understand the information.

This program is new. Therefore, the number of students who graduate, the number of students who are placed, or the starting salary you can earn after finishing the educational program are unknown at this time. Information regarding general salary and placement statistics may be available from government sources or from the institution, but is not equivalent to actual performance data.

This program was approved by the Bureau on	1/5/2015
Two full years of data for this program will be available as of	12/1/2021



#### Job Placement Rates (includes data for the two calendar years prior to reporting)

Calendar Year	Number of Students Who Began Program	Number of Graduates	Graduates Available for Employment	Graduates Employed in the Field	Placement Rate % Employed in the Field
2017	n/a	n/a	n/a	n/a	n/a
2018	n/a	n/a	n/a	n/a	n/a

You may obtain from the institution a list of the employment positions determined to be in the field for which a student received education and training. For undergraduate programs, this information is found within the academic catalog accessible at <a href="https://www.devry.edu/d/US\_Catalog.pdf">https://www.devry.edu/d/US\_Catalog.pdf</a>. For graduate programs, this information is found within the academic catalog accessible at <a href="https://www.devry.edu/d/US\_Catalog.pdf">https://www.devry.edu/d/US\_Catalog.pdf</a>.

#### **<u>Gainfully Employed Categories</u>** (includes data for the two calendar years prior to reporting)

Calendar Year	Graduates Employed in the Field 20-29 Hours per Week	Graduates Employed in the Field at Least 30 Hours Per Week	Total Graduates Employed in the Field
2017	n/a	n/a	n/a
2018	n/a	n/a	n/a

#### Part-Time vs. Full-Time Employment

#### Single Position vs. Concurrent Aggregated Position

Calendar Year	Graduates Employed in the Field in a Single Position	Graduates Employed in the Field in Concurrent Aggregated Positions	Total Graduates Employed in the Field
2017	n/a	n/a	n/a
2018	n/a	n/a	n/a



# Self-Employed / Freelance Positions

Calendar Year	Graduates Employed who are Self-Employed or Working Freelance	Total Graduates Employed in the Field
2017	n/a	n/a
2018	n/a	n/a

# **Institutional Employment**

Calendar Year	Graduates Employed in the Field who are Employed by the Institution, an Employer owned by the Institution, or an employer who Shares Ownership with the Institution.	Total Graduates Employed in the Field
2017	n/a	n/a
2018	n/a	n/a

Student's Initials: \_\_\_\_\_ Date: \_\_\_\_

Initial only after you have had sufficient time to read and understand the information.

# License Examination Passage Rates (includes data for the two calendar years prior to reporting)

This program does not prepare students for a state licensure examination or this information is not available.

Calendar Year	Number of Graduates	Number of Students Taking Exam	Number Who Passed Exam	Number Who Failed Exam	Passage Rate
2017	n/a	n/a	n/a	n/a	n/a
2018	n/a	n/a	n/a	n/a	n/a

Student's Initials: \_\_\_\_\_ Date: \_\_\_\_\_



#### Salary and Wage Information (includes data for the two calendar years prior to reporting)

Calendar Year Graduates Available for Employment		Graduates Employed in Field	No Salary Information Reported	
2017	n/a	n/a	n/a	
2018	n/a	n/a	n/a	

#### Annual Salary and Wages Reported for Graduates Employed in the Field

Calendar Year	\$1 - \$20,000	\$20,001 - \$25,000	\$25,001 - \$30,000	\$30,001 - \$35,000	\$35,001 - \$40,000	\$40,001 - \$45,000	\$45,001 - \$50,000
2017	n/a	n/a	n/a	n/a	n/a	n/a	n/a
2018	n/a	n/a	n/a	n/a	n/a	n/a	n/a

Calendar Year	\$50,001 - \$55,000	\$55,001 - \$60,000	\$60,001 - \$65,000	\$65,001 - \$70,000	\$70,001 - \$75,000	\$75,000 and Over
2017	n/a	n/a	n/a	n/a	n/a	n/a
2018	n/a	n/a	n/a	n/a	n/a	n/a

A list of sources used to substantiate salary disclosures is available from the school. To obtain this information, please contact a local student support advisor.

Student's Initials:\_\_\_\_\_Date: \_\_\_\_\_

#### Initial only after you have had sufficient time to read and understand the information.

#### Cost of Educational Program

Total charges for the program for students completing on time in 2017: \$63,444 Total charges may be higher for students that do not complete on time.

Total charges for the program for students completing on time in 2018: \$64,824 Total charges may be higher for students that do not complete on time.

Student's Initials: \_\_\_\_\_ Date: \_\_\_\_\_



# **Federal Student Loan Debt**

Calendar Year(s)	Most recent three year cohort default rate, as reported by the United States Department of Education. <sup>1</sup>	The percentage of enrolled students in 2017/18 receiving federal student loans to pay for this program.	The percentage of graduates in 2017/18 who took out federal student loans to pay for this program.	The average amount of federal student loan debt of 2017/18 graduates who took out federal student loans at this institution.
2017	11.2%	80%	n/a	n/a
2018	9.9%	73%	n/a	n/a

<sup>1</sup>The percentage of students who defaulted on their federal student loans is called the Cohort Default Rate (CDR). It shows the percentage of this school's students who were more than 270 days (9 months) behind on their federal student loans within three years of when the first payment was due. This is the most recent CDR reported by the U.S. Department of Education.

Student's Initials: \_\_\_\_\_ Date:



This fact sheet is filed with the Bureau for Private Postsecondary Education. Regardless of any information you may have relating to completion rates, placement rates, starting salaries, or license exam passage rates, this fact sheet contains the information as calculated pursuant to state law.

Any questions a student may have regarding this fact sheet that have not been satisfactorily answered by the institution may be directed to the Bureau for Private Postsecondary Education at 2535 Capitol Oaks Drive, Suite 400, Sacramento, CA 95833, www.bppe.ca.gov, toll-free telephone number (888) 370-7589 or by fax (916) 263-1897.

My signature below certifies that I have read and understand this School Performance Fact Sheet. The School Performance Fact Sheet was reviewed and discussed with a school official prior to signing an enrollment agreement.

Student's Name (print)

**Student's Signature** 

Date

**Advisor's Signature** 

Date



### **Definitions**

- "Number of Students Who Began the Program" means the number of students who began a program who were scheduled to complete the program within 100% of the published program length within the reporting calendar year and excludes all students who cancelled during the cancellation period.
- "Students Available for Graduation" is the number of students who began the program minus the number of students who have died, been incarcerated, or been called to active military duty.
- "Number of On-time Graduates" is the number of students who completed the program within 100% of the published program length within the reporting calendar year.
- "On-time Completion Rate" is the number of on-time graduates divided by the number of students available for graduation.
- "150% Graduates" is the number of students who completed the program within 150% of the program length (includes on-time graduates).
- "150% Completion Rate" is the number of students who completed the program in the reported calendar year within 150% of the published program length, including on-time graduates, divided by the number of students available for graduation.
- "Graduates Available for Employment" means the number of graduates minus the number of graduates unavailable for employment.
- "Graduates Unavailable for Employment" means the graduates who, after graduation, die, become incarcerated, are called to active military duty, are international students that leave the United States or do not have a visa allowing employment in the United States, or are continuing their education in an accredited or bureau-approved postsecondary institution.
- "Graduates Employed in the Field" means graduates who beginning within six months after a student completes the applicable educational program are gainfully employed, whose employment has been reported, and for whom the institution has documented verification of employment. For occupations for which the state requires passing an examination, the six month period begins after the announcement of the examination results for the first examination available after a student completes an applicable educational program.



- "Placement Rate Employed in the Field" is calculated by dividing the number of graduates gainfully employed in the field by the number of graduates available for employment.
- "Number of Graduates Taking Exam" is the number of graduates who took the first available exam in the reported calendar year.
- "First Available Exam Date" is the date for the first available exam after a student completed a program.
- "Passage Rate" is calculated by dividing the number of graduates who passed the exam by the number of graduates who took the reported licensing exam.
- "Number Who Passed First Available Exam" is the number of graduates who took and passed the first available licensing exam after completing the program.
- "Salary" is as reported by graduate or graduate's employer.
- "No Salary Information Reported" is the number of graduates for whom, after making reasonable attempts, the school was not able to obtain salary information.
- "n/a" indicates that information is not available because either the program is too new or the information is not applicable to the program.



# STATE OF CALIFORNIA STUDENT'S RIGHT TO CANCEL

# A signed and dated copy of right to cancel must be attached to the enrollment agreement/graduate registration form of every California resident enrolling at DeVry University.

The Bureau for Private Postsecondary Education (BPPE) requires a full refund will be made to any student who cancels the enrollment agreement and obtains a refund of charges paid through attendance at the first class session, or the seventh day after enrollment, whichever is later.

DeVry's California Buyer's Right to Cancel policy allows students to cancel their enrollment agreement at any time prior to midnight of the tenth business day after signing an enrollment agreement, or through attendance at the first class session, whichever is later, for a return of all monies paid. The application fee will be refunded within 10 business days. To cancel enrollment, submit a signed and dated notice stating the applicant no longer wishes to enroll with the applicant's name and address (required to process the cancellation) to:

#### By mail:

DeVry University 1200 East Diehl Road Naperville, IL 60563 Attn: Customer Service

**By fax:** 630-574-1968

By email: DVUApplicationCancellations@devry.edu

My signature below certifies that I have read and understand the information contained in the California Student's Right to Cancel and that I have received an exact copy.

Student's Name (print)	Student's Signature	Date	
Advisor's Signature	Date		



Bachelor of Science in Technical Management

4 years with full-time enrollment 950 Iron Point Road, Ste 100 Folsom, CA 95630 916-351-3700

www.devry.edu

# SCHOOL PERFORMANCE FACT SHEET: Calendar years 2017 & 2018

**On-Time Completion Rates (Graduation Rates)** (includes data for the two calendar years prior to reporting)

Calendar Year	Number of Students Who Began The Program	Students Available for Graduation	Number of On- Time Graduates	On-Time Completion Rate
2017	n/a	n/a	n/a	n/a
2018	n/a	n/a	n/a	n/a

Student's Initials: \_\_\_\_\_Date: \_\_\_\_

Initial only after you have had sufficient time to read and understand the information.

This program is new. Therefore, the number of students who graduate, the number of students who are placed, or the starting salary you can earn after finishing the educational program are unknown at this time. Information regarding general salary and placement statistics may be available from government sources or from the institution, but is not equivalent to actual performance data.

This program was approved by the Bureau on	1/5/2015
Two full years of data for this program will be available as of	12/1/2021



#### Job Placement Rates (includes data for the two calendar years prior to reporting)

Calendar Year	Number of Students Who Began Program	Number of Graduates	Graduates Available for Employment	Graduates Employed in the Field	Placement Rate % Employed in the Field
2017	n/a	n/a	n/a	n/a	n/a
2018	n/a	n/a	n/a	n/a	n/a

You may obtain from the institution a list of the employment positions determined to be in the field for which a student received education and training. For undergraduate programs, this information is found within the academic catalog accessible at <a href="https://www.devry.edu/d/US">https://www.devry.edu/d/US</a> Catalog.pdf. For graduate programs, this information is found within the academic catalog accessible at <a href="https://www.devry.edu/d/US">https://www.devry.edu/d/US</a> Catalog.pdf. For graduate programs, this information is found within the academic catalog accessible at <a href="https://www.devry.edu/d/US">https://www.devry.edu/d/US</a> Catalog.pdf.

#### **<u>Gainfully Employed Categories</u>** (includes data for the two calendar years prior to reporting)

Calendar Year	Graduates Employed in the Field 20-29 Hours per Week	Graduates Employed in the Field at Least 30 Hours Per Week	Total Graduates Employed in the Field
2017	n/a	n/a	n/a
2018	n/a	n/a	n/a

#### Part-Time vs. Full-Time Employment

# Single Position vs. Concurrent Aggregated Position

Calendar Year	Graduates Employed in the Field in a Single Position	Graduates Employed in the Field in Concurrent Aggregated Positions	Total Graduates Employed in the Field
2017	n/a	n/a	n/a
2018	n/a	n/a	n/a



# Self-Employed / Freelance Positions

Calendar Year	Graduates Employed who are Self-Employed or Working Freelance	Total Graduates Employed in the Field
2017	n/a	n/a
2018	n/a	n/a

# **Institutional Employment**

Calendar Year	Graduates Employed in the Field who are Employed by the Institution, an Employer owned by the Institution, or an employer who Shares Ownership with the Institution.	Total Graduates Employed in the Field
2017	n/a	n/a
2018	n/a	n/a

Student's Initials: \_\_\_\_\_ Date: \_\_\_\_

Initial only after you have had sufficient time to read and understand the information.

# License Examination Passage Rates (includes data for the two calendar years prior to reporting)

This program does not prepare students for a state licensure examination or this information is not available.

Calendar Year	Number of Graduates	Number of Students Taking Exam	Number Who Passed Exam	Number Who Failed Exam	Passage Rate
2017	n/a	n/a	n/a	n/a	n/a
2018	n/a	n/a	n/a	n/a	n/a

Student's Initials:\_\_\_\_\_Date: \_\_\_\_\_



#### Salary and Wage Information (includes data for the two calendar years prior to reporting)

Calendar Year	Graduates Available for Employment	Graduates Employed in Field	No Salary Information Reported
2017	n/a	n/a	n/a
2018	n/a	n/a	n/a

#### Annual Salary and Wages Reported for Graduates Employed in the Field

Calendar Year	\$1 - \$20,000	\$20,001 - \$25,000	\$25,001 - \$30,000	\$30,001 - \$35,000	\$35,001 - \$40,000	\$40,001 - \$45,000	\$45,001 - \$50,000
2017	n/a	n/a	n/a	n/a	n/a	n/a	n/a
2018	n/a	n/a	n/a	n/a	n/a	n/a	n/a

Calendar Year	\$50,001 - \$55,000	\$55,001 - \$60,000	\$60,001 - \$65,000	\$65,001 - \$70,000	\$70,001 - \$75,000	\$75,000 and Over
2017	n/a	n/a	n/a	n/a	n/a	n/a
2018	n/a	n/a	n/a	n/a	n/a	n/a

A list of sources used to substantiate salary disclosures is available from the school. To obtain this information, please contact a local student support advisor.

Student's Initials:\_\_\_\_\_Date: \_\_\_\_\_

#### Initial only after you have had sufficient time to read and understand the information.

#### Cost of Educational Program

Total charges for the program for students completing on time in 2017: \$63,444 Total charges may be higher for students that do not complete on time.

Total charges for the program for students completing on time in 2018: \$64,824 Total charges may be higher for students that do not complete on time.

Student's Initials: \_\_\_\_\_ Date: \_\_\_\_\_



# **Federal Student Loan Debt**

Calendar Year(s)	Most recent three year cohort default rate, as reported by the United States Department of Education. <sup>1</sup>	The percentage of enrolled students in 2017/18 receiving federal student loans to pay for this program.	The percentage of graduates in 2017/18 who took out federal student loans to pay for this program.	The average amount of federal student loan debt of 2017/18 graduates who took out federal student loans at this institution.
2017	11.2%	60%	n/a	n/a
2018	9.9%	66%	n/a	n/a

<sup>1</sup>The percentage of students who defaulted on their federal student loans is called the Cohort Default Rate (CDR). It shows the percentage of this school's students who were more than 270 days (9 months) behind on their federal student loans within three years of when the first payment was due. This is the most recent CDR reported by the U.S. Department of Education.

Student's Initials: \_\_\_\_\_ Date:



This fact sheet is filed with the Bureau for Private Postsecondary Education. Regardless of any information you may have relating to completion rates, placement rates, starting salaries, or license exam passage rates, this fact sheet contains the information as calculated pursuant to state law.

Any questions a student may have regarding this fact sheet that have not been satisfactorily answered by the institution may be directed to the Bureau for Private Postsecondary Education at 2535 Capitol Oaks Drive, Suite 400, Sacramento, CA 95833, www.bppe.ca.gov, toll-free telephone number (888) 370-7589 or by fax (916) 263-1897.

My signature below certifies that I have read and understand this School Performance Fact Sheet. The School Performance Fact Sheet was reviewed and discussed with a school official prior to signing an enrollment agreement.

Student's Name (print)

**Student's Signature** 

Date

**Advisor's Signature** 

Date



### **Definitions**

- "Number of Students Who Began the Program" means the number of students who began a program who were scheduled to complete the program within 100% of the published program length within the reporting calendar year and excludes all students who cancelled during the cancellation period.
- "Students Available for Graduation" is the number of students who began the program minus the number of students who have died, been incarcerated, or been called to active military duty.
- "Number of On-time Graduates" is the number of students who completed the program within 100% of the published program length within the reporting calendar year.
- "On-time Completion Rate" is the number of on-time graduates divided by the number of students available for graduation.
- "150% Graduates" is the number of students who completed the program within 150% of the program length (includes on-time graduates).
- "150% Completion Rate" is the number of students who completed the program in the reported calendar year within 150% of the published program length, including on-time graduates, divided by the number of students available for graduation.
- "Graduates Available for Employment" means the number of graduates minus the number of graduates unavailable for employment.
- "Graduates Unavailable for Employment" means the graduates who, after graduation, die, become incarcerated, are called to active military duty, are international students that leave the United States or do not have a visa allowing employment in the United States, or are continuing their education in an accredited or bureau-approved postsecondary institution.
- "Graduates Employed in the Field" means graduates who beginning within six months after a student completes the applicable educational program are gainfully employed, whose employment has been reported, and for whom the institution has documented verification of employment. For occupations for which the state requires passing an examination, the six month period begins after the announcement of the examination results for the first examination available after a student completes an applicable educational program.



- "Placement Rate Employed in the Field" is calculated by dividing the number of graduates gainfully employed in the field by the number of graduates available for employment.
- "Number of Graduates Taking Exam" is the number of graduates who took the first available exam in the reported calendar year.
- "First Available Exam Date" is the date for the first available exam after a student completed a program.
- "Passage Rate" is calculated by dividing the number of graduates who passed the exam by the number of graduates who took the reported licensing exam.
- "Number Who Passed First Available Exam" is the number of graduates who took and passed the first available licensing exam after completing the program.
- "Salary" is as reported by graduate or graduate's employer.
- "No Salary Information Reported" is the number of graduates for whom, after making reasonable attempts, the school was not able to obtain salary information.
- "n/a" indicates that information is not available because either the program is too new or the information is not applicable to the program.



# STATE OF CALIFORNIA STUDENT'S RIGHT TO CANCEL

# A signed and dated copy of right to cancel must be attached to the enrollment agreement/graduate registration form of every California resident enrolling at DeVry University.

The Bureau for Private Postsecondary Education (BPPE) requires a full refund will be made to any student who cancels the enrollment agreement and obtains a refund of charges paid through attendance at the first class session, or the seventh day after enrollment, whichever is later.

DeVry's California Buyer's Right to Cancel policy allows students to cancel their enrollment agreement at any time prior to midnight of the tenth business day after signing an enrollment agreement, or through attendance at the first class session, whichever is later, for a return of all monies paid. The application fee will be refunded within 10 business days. To cancel enrollment, submit a signed and dated notice stating the applicant no longer wishes to enroll with the applicant's name and address (required to process the cancellation) to:

#### By mail:

DeVry University 1200 East Diehl Road Naperville, IL 60563 Attn: Customer Service

**By fax:** 630-574-1968

By email: DVUApplicationCancellations@devry.edu

My signature below certifies that I have read and understand the information contained in the California Student's Right to Cancel and that I have received an exact copy.

Student's Name (print)	Student's Signature	Date	
Advisor's Signature	Date		



Bachelor of Science in Computer Information Systems

4 years with full-time enrollment 950 Iron Point Road, Ste 100 Folsom, CA 95630 916-351-3700

www.devry.edu

# SCHOOL PERFORMANCE FACT SHEET: Calendar years 2017 & 2018

**On-Time Completion Rates (Graduation Rates)** (includes data for the two calendar years prior to reporting)

Calendar Year	Number of Students Who Began The Program	Students Available for Graduation	Number of On- Time Graduates	On-Time Completion Rate
2017	n/a	n/a	n/a	n/a
2018	n/a	n/a	n/a	n/a

Student's Initials:\_\_\_\_\_Date: \_\_\_\_

Initial only after you have had sufficient time to read and understand the information.

This program is new. Therefore, the number of students who graduate, the number of students who are placed, or the starting salary you can earn after finishing the educational program are unknown at this time. Information regarding general salary and placement statistics may be available from government sources or from the institution, but is not equivalent to actual performance data.

This program was approved by the Bureau on	1/5/2015
Two full years of data for this program will be available as of	12/1/2021



#### Job Placement Rates (includes data for the two calendar years prior to reporting)

Calendar Year	Number of Students Who Began Program	Number of Graduates	Graduates Available for Employment	Graduates Employed in the Field	Placement Rate % Employed in the Field
2017	n/a	n/a	n/a	n/a	n/a
2018	n/a	n/a	n/a	n/a	n/a

You may obtain from the institution a list of the employment positions determined to be in the field for which a student received education and training. For undergraduate programs, this information is found within the academic catalog accessible at <a href="https://ww.devry.edu/d/US">https://ww.devry.edu/d/US</a> Catalog.pdf. For graduate programs, this information is found within the academic catalog accessible at <a href="https://www.devry.edu/d/US">https://www.devry.edu/d/US</a> Catalog.pdf. For graduate programs, this information is found within the academic catalog accessible at <a href="https://www.devry.edu/d/US">https://www.devry.edu/d/US</a> Catalog.pdf.

#### **<u>Gainfully Employed Categories</u>** (includes data for the two calendar years prior to reporting)

Calendar Year	Graduates Employed in the Field 20-29 Hours per Week	Graduates Employed in the Field at Least 30 Hours Per Week	Total Graduates Employed in the Field
2017	n/a	n/a	n/a
2018	n/a	n/a	n/a

#### Part-Time vs. Full-Time Employment

# Single Position vs. Concurrent Aggregated Position

Calendar Year	Graduates Employed in the Field in a Single Position	Graduates Employed in the Field in Concurrent Aggregated Positions	Total Graduates Employed in the Field
2017	n/a	n/a	n/a
2018	n/a	n/a	n/a



# Self-Employed / Freelance Positions

Calendar Year	Graduates Employed who are Self-Employed or Working Freelance	Total Graduates Employed in the Field	
2017	n/a	n/a	
2018	n/a	n/a	

# **Institutional Employment**

Calendar Year	Graduates Employed in the Field who are Employed by the Institution, an Employer owned by the Institution, or an employer who Shares Ownership with the Institution.	Total Graduates Employed in the Field
2017	n/a	n/a
2018	n/a	n/a

Student's Initials: \_\_\_\_\_ Date: \_\_\_\_

Initial only after you have had sufficient time to read and understand the information.

# License Examination Passage Rates (includes data for the two calendar years prior to reporting)

This program does not prepare students for a state licensure examination or this information is not available.

Calendar Year	Number of Graduates	Number of Students Taking Exam	Number Who Passed Exam	Number Who Failed Exam	Passage Rate
2017	n/a	n/a	n/a	n/a	n/a
2018	n/a	n/a	n/a	n/a	n/a

Student's Initials: \_\_\_\_\_ Date: \_\_\_\_\_



#### Salary and Wage Information (includes data for the two calendar years prior to reporting)

Calendar Year	Graduates Available for Employment	Graduates Employed in Field	No Salary Information Reported
2017	n/a	n/a	n/a
2018	n/a	n/a	n/a

#### Annual Salary and Wages Reported for Graduates Employed in the Field

Calendar Year	\$1 - \$20,000	\$20,001 - \$25,000	\$25,001 - \$30,000	\$30,001 - \$35,000	\$35,001 - \$40,000	\$40,001 - \$45,000	\$45,001 - \$50,000
2017	n/a	n/a	n/a	n/a	n/a	n/a	n/a
2018	n/a	n/a	n/a	n/a	n/a	n/a	n/a

Calendar Year	\$50,001 - \$55,000	\$55,001 - \$60,000	\$60,001 - \$65,000	\$65,001 - \$70,000	\$70,001 - \$75,000	\$75,000 and Over
2017	n/a	n/a	n/a	n/a	n/a	n/a
2018	n/a	n/a	n/a	n/a	n/a	n/a

A list of sources used to substantiate salary disclosures is available from the school. To obtain this information, please contact a local student support advisor.

Student's Initials:\_\_\_\_\_Date: \_\_\_\_\_

#### Initial only after you have had sufficient time to read and understand the information.

#### Cost of Educational Program

Total charges for the program for students completing on time in 2017: \$64,418 Total charges may be higher for students that do not complete on time.

Total charges for the program for students completing on time in 2018: \$65,818 Total charges may be higher for students that do not complete on time.

Student's Initials: \_\_\_\_\_ Date: \_\_\_\_\_



# **Federal Student Loan Debt**

Calendar Year(s)	three year cohortof enrolleddefault rate, asstudents in		The percentage of graduates in 2017/18 who took out federal student loans to pay for this program.	The average amount of federal student loan debt of 2017/18 graduates who took out federal student loans at this institution.
2017	11.2%	59%	n/a	n/a
2018	9.9%	67%	n/a	n/a

<sup>1</sup>The percentage of students who defaulted on their federal student loans is called the Cohort Default Rate (CDR). It shows the percentage of this school's students who were more than 270 days (9 months) behind on their federal student loans within three years of when the first payment was due. This is the most recent CDR reported by the U.S. Department of Education.

Student's Initials: \_\_\_\_\_ Date:



This fact sheet is filed with the Bureau for Private Postsecondary Education. Regardless of any information you may have relating to completion rates, placement rates, starting salaries, or license exam passage rates, this fact sheet contains the information as calculated pursuant to state law.

Any questions a student may have regarding this fact sheet that have not been satisfactorily answered by the institution may be directed to the Bureau for Private Postsecondary Education at 2535 Capitol Oaks Drive, Suite 400, Sacramento, CA 95833, www.bppe.ca.gov, toll-free telephone number (888) 370-7589 or by fax (916) 263-1897.

My signature below certifies that I have read and understand this School Performance Fact Sheet. The School Performance Fact Sheet was reviewed and discussed with a school official prior to signing an enrollment agreement.

Student's Name (print)

**Student's Signature** 

Date

**Advisor's Signature** 

Date



### **Definitions**

- "Number of Students Who Began the Program" means the number of students who began a program who were scheduled to complete the program within 100% of the published program length within the reporting calendar year and excludes all students who cancelled during the cancellation period.
- "Students Available for Graduation" is the number of students who began the program minus the number of students who have died, been incarcerated, or been called to active military duty.
- "Number of On-time Graduates" is the number of students who completed the program within 100% of the published program length within the reporting calendar year.
- "On-time Completion Rate" is the number of on-time graduates divided by the number of students available for graduation.
- "150% Graduates" is the number of students who completed the program within 150% of the program length (includes on-time graduates).
- "150% Completion Rate" is the number of students who completed the program in the reported calendar year within 150% of the published program length, including on-time graduates, divided by the number of students available for graduation.
- "Graduates Available for Employment" means the number of graduates minus the number of graduates unavailable for employment.
- "Graduates Unavailable for Employment" means the graduates who, after graduation, die, become incarcerated, are called to active military duty, are international students that leave the United States or do not have a visa allowing employment in the United States, or are continuing their education in an accredited or bureau-approved postsecondary institution.
- "Graduates Employed in the Field" means graduates who beginning within six months after a student completes the applicable educational program are gainfully employed, whose employment has been reported, and for whom the institution has documented verification of employment. For occupations for which the state requires passing an examination, the six month period begins after the announcement of the examination results for the first examination available after a student completes an applicable educational program.



- "Placement Rate Employed in the Field" is calculated by dividing the number of graduates gainfully employed in the field by the number of graduates available for employment.
- "Number of Graduates Taking Exam" is the number of graduates who took the first available exam in the reported calendar year.
- "First Available Exam Date" is the date for the first available exam after a student completed a program.
- "Passage Rate" is calculated by dividing the number of graduates who passed the exam by the number of graduates who took the reported licensing exam.
- "Number Who Passed First Available Exam" is the number of graduates who took and passed the first available licensing exam after completing the program.
- "Salary" is as reported by graduate or graduate's employer.
- "No Salary Information Reported" is the number of graduates for whom, after making reasonable attempts, the school was not able to obtain salary information.
- "n/a" indicates that information is not available because either the program is too new or the information is not applicable to the program.



# STATE OF CALIFORNIA STUDENT'S RIGHT TO CANCEL

# A signed and dated copy of right to cancel must be attached to the enrollment agreement/graduate registration form of every California resident enrolling at DeVry University.

The Bureau for Private Postsecondary Education (BPPE) requires a full refund will be made to any student who cancels the enrollment agreement and obtains a refund of charges paid through attendance at the first class session, or the seventh day after enrollment, whichever is later.

DeVry's California Buyer's Right to Cancel policy allows students to cancel their enrollment agreement at any time prior to midnight of the tenth business day after signing an enrollment agreement, or through attendance at the first class session, whichever is later, for a return of all monies paid. The application fee will be refunded within 10 business days. To cancel enrollment, submit a signed and dated notice stating the applicant no longer wishes to enroll with the applicant's name and address (required to process the cancellation) to:

#### By mail:

DeVry University 1200 East Diehl Road Naperville, IL 60563 Attn: Customer Service

**By fax:** 630-574-1968

By email: DVUApplicationCancellations@devry.edu

My signature below certifies that I have read and understand the information contained in the California Student's Right to Cancel and that I have received an exact copy.

Student's Name (print)	Student's Signature	Date	
Advisor's Signature	Date		



Bachelor of Science in Electronics Engineering Technology

4.5 years with full-time enrollment950 Iron Point Road, Ste 100Folsom, CA 95630916-351-3700

www.devry.edu

# SCHOOL PERFORMANCE FACT SHEET: Calendar years 2017 & 2018

**On-Time Completion Rates (Graduation Rates)** (includes data for the two calendar years prior to reporting)

Calendar Year	Number of Students Who Began The Program	Students Available for Graduation	Number of On- Time Graduates	On-Time Completion Rate
2017	n/a	n/a	n/a	n/a
2018	n/a	n/a	n/a	n/a

Student's Initials: \_\_\_\_\_ Date: \_\_\_\_

Initial only after you have had sufficient time to read and understand the information.

This program is new. Therefore, the number of students who graduate, the number of students who are placed, or the starting salary you can earn after finishing the educational program are unknown at this time. Information regarding general salary and placement statistics may be available from government sources or from the institution, but is not equivalent to actual performance data.

This program was approved by the Bureau on	1/5/2015
Two full years of data for this program will be available as of	12/1/2021



#### Job Placement Rates (includes data for the two calendar years prior to reporting)

Calendar Year	Number of Students Who Began Program	Number of Graduates	Graduates Available for Employment	Graduates Employed in the Field	Placement Rate % Employed in the Field
2017	n/a	n/a	n/a	n/a	n/a
2018	n/a	n/a	n/a	n/a	n/a

You may obtain from the institution a list of the employment positions determined to be in the field for which a student received education and training. For undergraduate programs, this information is found within the academic catalog accessible at <a href="https://www.devry.edu/d/US">https://www.devry.edu/d/US</a> Catalog.pdf. For graduate programs, this information is found within the academic catalog accessible at <a href="https://www.devry.edu/d/US">https://www.devry.edu/d/US</a> Catalog.pdf. For graduate programs, this information is found within the academic catalog accessible at <a href="https://www.devry.edu/d/US">https://www.devry.edu/d/US</a> Catalog.pdf.

#### **<u>Gainfully Employed Categories</u>** (includes data for the two calendar years prior to reporting)

Calendar Year	Graduates Employed in the Field 20-29 Hours per Week	Graduates Employed in the Field at Least 30 Hours Per Week	Total Graduates Employed in the Field
2017	n/a	n/a	n/a
2018	n/a	n/a	n/a

#### Part-Time vs. Full-Time Employment

# Single Position vs. Concurrent Aggregated Position

Calendar Year	Graduates Employed in the Field in a Single Position	Graduates Employed in the Field in Concurrent Aggregated Positions	Total Graduates Employed in the Field
2017	n/a	n/a	n/a
2018	n/a	n/a	n/a



# Self-Employed / Freelance Positions

Calendar Year	Graduates Employed who are Self-Employed or Working Freelance	Total Graduates Employed in the Field	
2017	n/a	n/a	
2018	n/a	n/a	

# **Institutional Employment**

Calendar Year	Graduates Employed in the Field who are Employed by the Institution, an Employer owned by the Institution, or an employer who Shares Ownership with the Institution.	Total Graduates Employed in the Field
2017	n/a	n/a
2018	n/a	n/a

Student's Initials: \_\_\_\_\_ Date: \_\_\_\_

Initial only after you have had sufficient time to read and understand the information.

# License Examination Passage Rates (includes data for the two calendar years prior to reporting)

This program does not prepare students for a state licensure examination or this information is not available.

Calendar Year	Number of Graduates	Number of Students Taking Exam	Number Who Passed Exam	Number Who Failed Exam	Passage Rate
2017	n/a	n/a	n/a	n/a	n/a
2018	n/a	n/a	n/a	n/a	n/a

Student's Initials: \_\_\_\_\_ Date: \_\_\_\_\_



#### Salary and Wage Information (includes data for the two calendar years prior to reporting)

Calendar Year	Graduates Available for Employment		
2017	n/a	n/a	n/a
2018	n/a	n/a	n/a

#### Annual Salary and Wages Reported for Graduates Employed in the Field

Calendar Year	\$1 - \$20,000	\$20,001 - \$25,000	\$25,001 - \$30,000	\$30,001 - \$35,000	\$35,001 - \$40,000	\$40,001 - \$45,000	\$45,001 - \$50,000
2017	n/a	n/a	n/a	n/a	n/a	n/a	n/a
2018	n/a	n/a	n/a	n/a	n/a	n/a	n/a

Calendar Year	\$50,001 - \$55,000	\$55,001 - \$60,000	\$60,001 - \$65,000	\$65,001 - \$70,000	\$70,001 - \$75,000	\$75,000 and Over
2017	n/a	n/a	n/a	n/a	n/a	n/a
2018	n/a	n/a	n/a	n/a	n/a	n/a

A list of sources used to substantiate salary disclosures is available from the school. To obtain this information, please contact a local student support advisor.

Student's Initials:\_\_\_\_\_Date: \_\_\_\_\_

#### Initial only after you have had sufficient time to read and understand the information.

#### Cost of Educational Program

Total charges for the program for students completing on time in 2017: \$74,873 Total charges may be higher for students that do not complete on time.

Total charges for the program for students completing on time in 2018: \$76,443 Total charges may be higher for students that do not complete on time.

Student's Initials: \_\_\_\_\_ Date: \_\_\_\_\_



# **Federal Student Loan Debt**

Calendar Year(s)	Most recent three year cohort default rate, as reported by the United States Department of Education. <sup>1</sup>	The percentage of enrolled students in 2017/18 receiving federal student loans to pay for this program.	The percentage of graduates in 2017/18 who took out federal student loans to pay for this program.	The average amount of federal student loan debt of 2017/18 graduates who took out federal student loans at this institution.
2017	11.2%	56%	n/a	n/a
2018	9.9%	77%	n/a	n/a

<sup>1</sup>The percentage of students who defaulted on their federal student loans is called the Cohort Default Rate (CDR). It shows the percentage of this school's students who were more than 270 days (9 months) behind on their federal student loans within three years of when the first payment was due. This is the most recent CDR reported by the U.S. Department of Education.

Student's Initials: \_\_\_\_\_ Date:



This fact sheet is filed with the Bureau for Private Postsecondary Education. Regardless of any information you may have relating to completion rates, placement rates, starting salaries, or license exam passage rates, this fact sheet contains the information as calculated pursuant to state law.

Any questions a student may have regarding this fact sheet that have not been satisfactorily answered by the institution may be directed to the Bureau for Private Postsecondary Education at 2535 Capitol Oaks Drive, Suite 400, Sacramento, CA 95833, www.bppe.ca.gov, toll-free telephone number (888) 370-7589 or by fax (916) 263-1897.

My signature below certifies that I have read and understand this School Performance Fact Sheet. The School Performance Fact Sheet was reviewed and discussed with a school official prior to signing an enrollment agreement.

Student's Name (print)

**Student's Signature** 

Date

**Advisor's Signature** 

Date



### **Definitions**

- "Number of Students Who Began the Program" means the number of students who began a program who were scheduled to complete the program within 100% of the published program length within the reporting calendar year and excludes all students who cancelled during the cancellation period.
- "Students Available for Graduation" is the number of students who began the program minus the number of students who have died, been incarcerated, or been called to active military duty.
- "Number of On-time Graduates" is the number of students who completed the program within 100% of the published program length within the reporting calendar year.
- "On-time Completion Rate" is the number of on-time graduates divided by the number of students available for graduation.
- "150% Graduates" is the number of students who completed the program within 150% of the program length (includes on-time graduates).
- "150% Completion Rate" is the number of students who completed the program in the reported calendar year within 150% of the published program length, including on-time graduates, divided by the number of students available for graduation.
- "Graduates Available for Employment" means the number of graduates minus the number of graduates unavailable for employment.
- "Graduates Unavailable for Employment" means the graduates who, after graduation, die, become incarcerated, are called to active military duty, are international students that leave the United States or do not have a visa allowing employment in the United States, or are continuing their education in an accredited or bureau-approved postsecondary institution.
- "Graduates Employed in the Field" means graduates who beginning within six months after a student completes the applicable educational program are gainfully employed, whose employment has been reported, and for whom the institution has documented verification of employment. For occupations for which the state requires passing an examination, the six month period begins after the announcement of the examination results for the first examination available after a student completes an applicable educational program.



- "Placement Rate Employed in the Field" is calculated by dividing the number of graduates gainfully employed in the field by the number of graduates available for employment.
- "Number of Graduates Taking Exam" is the number of graduates who took the first available exam in the reported calendar year.
- "First Available Exam Date" is the date for the first available exam after a student completed a program.
- "Passage Rate" is calculated by dividing the number of graduates who passed the exam by the number of graduates who took the reported licensing exam.
- "Number Who Passed First Available Exam" is the number of graduates who took and passed the first available licensing exam after completing the program.
- "Salary" is as reported by graduate or graduate's employer.
- "No Salary Information Reported" is the number of graduates for whom, after making reasonable attempts, the school was not able to obtain salary information.
- "n/a" indicates that information is not available because either the program is too new or the information is not applicable to the program.



# STATE OF CALIFORNIA STUDENT'S RIGHT TO CANCEL

# A signed and dated copy of right to cancel must be attached to the enrollment agreement/graduate registration form of every California resident enrolling at DeVry University.

The Bureau for Private Postsecondary Education (BPPE) requires a full refund will be made to any student who cancels the enrollment agreement and obtains a refund of charges paid through attendance at the first class session, or the seventh day after enrollment, whichever is later.

DeVry's California Buyer's Right to Cancel policy allows students to cancel their enrollment agreement at any time prior to midnight of the tenth business day after signing an enrollment agreement, or through attendance at the first class session, whichever is later, for a return of all monies paid. The application fee will be refunded within 10 business days. To cancel enrollment, submit a signed and dated notice stating the applicant no longer wishes to enroll with the applicant's name and address (required to process the cancellation) to:

#### By mail:

DeVry University 1200 East Diehl Road Naperville, IL 60563 Attn: Customer Service

**By fax:** 630-574-1968

By email: DVUApplicationCancellations@devry.edu

My signature below certifies that I have read and understand the information contained in the California Student's Right to Cancel and that I have received an exact copy.

Student's Name (print)	Student's Signature	Date	
Advisor's Signature	Date		



Graduate Certificate in CPA Preparation

2.5 years with full-time enrollment950 Iron Point Road, Ste 100Folsom, CA 95630916-351-3700

www.devry.edu

# SCHOOL PERFORMANCE FACT SHEET: Calendar years 2017 & 2018

**On-Time Completion Rates (Graduation Rates)** (includes data for the two calendar years prior to reporting)

Calendar Year	Number of Students Who Began The Program	Students Available for Graduation	Number of On- Time Graduates	On-Time Completion Rate
2017	n/a	n/a	n/a	n/a
2018	n/a	n/a	n/a	n/a

Student's Initials:\_\_\_\_\_Date: \_\_\_\_

Initial only after you have had sufficient time to read and understand the information.

This program is new. Therefore, the number of students who graduate, the number of students who are placed, or the starting salary you can earn after finishing the educational program are unknown at this time. Information regarding general salary and placement statistics may be available from government sources or from the institution, but is not equivalent to actual performance data.

This program was approved by the Bureau on	9/2/2019
Two full years of data for this program will be available as of	12/1/2024



#### Job Placement Rates (includes data for the two calendar years prior to reporting)

Calendar Year	Number of Students Who Began Program	Number of Graduates	Graduates Available for Employment	Graduates Employed in the Field	Placement Rate % Employed in the Field
2017	n/a	n/a	n/a	n/a	n/a
2018	n/a	n/a	n/a	n/a	n/a

You may obtain from the institution a list of the employment positions determined to be in the field for which a student received education and training. For undergraduate programs, this information is found within the academic catalog accessible at <a href="https://ww.devry.edu/d/US">https://ww.devry.edu/d/US</a> Catalog.pdf. For graduate programs, this information is found within the academic catalog accessible at <a href="https://www.devry.edu/d/US">https://www.devry.edu/d/US</a> Catalog.pdf. For graduate programs, this information is found within the academic catalog accessible at <a href="https://www.devry.edu/d/US">https://www.devry.edu/d/US</a> Catalog.pdf.

#### **<u>Gainfully Employed Categories</u>** (includes data for the two calendar years prior to reporting)

Calendar Year	Graduates Employed in the Field 20-29 Hours per Week	Graduates Employed in the Field at Least 30 Hours Per Week	Total Graduates Employed in the Field
2017	n/a	n/a	n/a
2018	n/a	n/a	n/a

#### Part-Time vs. Full-Time Employment

# Single Position vs. Concurrent Aggregated Position

Calendar Year	Graduates Employed in the Field in a Single Position	Graduates Employed in the Field in Concurrent Aggregated Positions	Total Graduates Employed in the Field
2017	n/a	n/a	n/a
2018	n/a	n/a	n/a



# Self-Employed / Freelance Positions

Calendar Year	Graduates Employed who are Self-Employed or Working Freelance	Total Graduates Employed in the Field
2017	n/a	n/a
2018	n/a	n/a

# **Institutional Employment**

Calendar Year	Graduates Employed in the Field who are Employed by the Institution, an Employer owned by the Institution, or an employer who Shares Ownership with the Institution.	Total Graduates Employed in the Field
2017	n/a	n/a
2018	n/a	n/a

Student's Initials: \_\_\_\_\_ Date: \_\_\_\_

Initial only after you have had sufficient time to read and understand the information.

# License Examination Passage Rates (includes data for the two calendar years prior to reporting)

This program does not prepare students for a state licensure examination or this information is not available.

Calendar Year	Number of Graduates	Number of Students Taking Exam	Number Who Passed Exam	Number Who Failed Exam	Passage Rate
2017	n/a	n/a	n/a	n/a	n/a
2018	n/a	n/a	n/a	n/a	n/a

Student's Initials: \_\_\_\_\_ Date: \_\_\_\_\_



#### Salary and Wage Information (includes data for the two calendar years prior to reporting)

Calendar Year	Graduates Available for Employment	Graduates Employed in Field	No Salary Information Reported
2017	n/a	n/a	n/a
2018	n/a	n/a	n/a

#### Annual Salary and Wages Reported for Graduates Employed in the Field

Calendar Year	\$1 - \$20,000	\$20,001 - \$25,000	\$25,001 - \$30,000	\$30,001 - \$35,000	\$35,001 - \$40,000	\$40,001 - \$45,000	\$45,001 - \$50,000
2017	n/a	n/a	n/a	n/a	n/a	n/a	n/a
2018	n/a	n/a	n/a	n/a	n/a	n/a	n/a

Calendar Year	\$50,001 - \$55,000	\$55,001 - \$60,000	\$60,001 - \$65,000	\$65,001 - \$70,000	\$70,001 - \$75,000	\$75,000 and Over
2017	n/a	n/a	n/a	n/a	n/a	n/a
2018	n/a	n/a	n/a	n/a	n/a	n/a

A list of sources used to substantiate salary disclosures is available from the school. To obtain this information, please contact a local student support advisor.

Student's Initials:\_\_\_\_\_Date: \_\_\_\_\_

#### Initial only after you have had sufficient time to read and understand the information.

#### Cost of Educational Program

Total charges for the program for students completing on time in 2017: \$22,386 Total charges may be higher for students that do not complete on time.

Total charges for the program for students completing on time in 2018: \$22,386 Total charges may be higher for students that do not complete on time.

Student's Initials: \_\_\_\_\_ Date: \_\_\_\_\_



# **Federal Student Loan Debt**

Calendar Year(s)	Most recent three year cohort default rate, as reported by the United States Department of Education. <sup>1</sup>	The percentage of enrolled students in 2017/18 receiving federal student loans to pay for this program.	The percentage of graduates in 2017/18 who took out federal student loans to pay for this program.	The average amount of federal student loan debt of 2017/18 graduates who took out federal student loans at this
				institution.
2017	11.2%	0%	n/a	n/a

<sup>1</sup>The percentage of students who defaulted on their federal student loans is called the Cohort Default Rate (CDR). It shows the percentage of this school's students who were more than 270 days (9 months) behind on their federal student loans within three years of when the first payment was due. This is the most recent CDR reported by the U.S. Department of Education.

Student's Initials: \_\_\_\_\_ Date:



This fact sheet is filed with the Bureau for Private Postsecondary Education. Regardless of any information you may have relating to completion rates, placement rates, starting salaries, or license exam passage rates, this fact sheet contains the information as calculated pursuant to state law.

Any questions a student may have regarding this fact sheet that have not been satisfactorily answered by the institution may be directed to the Bureau for Private Postsecondary Education at 2535 Capitol Oaks Drive, Suite 400, Sacramento, CA 95833, www.bppe.ca.gov, toll-free telephone number (888) 370-7589 or by fax (916) 263-1897.

My signature below certifies that I have read and understand this School Performance Fact Sheet. The School Performance Fact Sheet was reviewed and discussed with a school official prior to signing an enrollment agreement.

Student's Name (print)

**Student's Signature** 

Date

**Advisor's Signature** 

Date



### **Definitions**

- "Number of Students Who Began the Program" means the number of students who began a program who were scheduled to complete the program within 100% of the published program length within the reporting calendar year and excludes all students who cancelled during the cancellation period.
- "Students Available for Graduation" is the number of students who began the program minus the number of students who have died, been incarcerated, or been called to active military duty.
- "Number of On-time Graduates" is the number of students who completed the program within 100% of the published program length within the reporting calendar year.
- "On-time Completion Rate" is the number of on-time graduates divided by the number of students available for graduation.
- "150% Graduates" is the number of students who completed the program within 150% of the program length (includes on-time graduates).
- "150% Completion Rate" is the number of students who completed the program in the reported calendar year within 150% of the published program length, including on-time graduates, divided by the number of students available for graduation.
- "Graduates Available for Employment" means the number of graduates minus the number of graduates unavailable for employment.
- "Graduates Unavailable for Employment" means the graduates who, after graduation, die, become incarcerated, are called to active military duty, are international students that leave the United States or do not have a visa allowing employment in the United States, or are continuing their education in an accredited or bureau-approved postsecondary institution.
- "Graduates Employed in the Field" means graduates who beginning within six months after a student completes the applicable educational program are gainfully employed, whose employment has been reported, and for whom the institution has documented verification of employment. For occupations for which the state requires passing an examination, the six month period begins after the announcement of the examination results for the first examination available after a student completes an applicable educational program.



- "Placement Rate Employed in the Field" is calculated by dividing the number of graduates gainfully employed in the field by the number of graduates available for employment.
- "Number of Graduates Taking Exam" is the number of graduates who took the first available exam in the reported calendar year.
- "First Available Exam Date" is the date for the first available exam after a student completed a program.
- "Passage Rate" is calculated by dividing the number of graduates who passed the exam by the number of graduates who took the reported licensing exam.
- "Number Who Passed First Available Exam" is the number of graduates who took and passed the first available licensing exam after completing the program.
- "Salary" is as reported by graduate or graduate's employer.
- "No Salary Information Reported" is the number of graduates for whom, after making reasonable attempts, the school was not able to obtain salary information.
- "n/a" indicates that information is not available because either the program is too new or the information is not applicable to the program.



# STATE OF CALIFORNIA STUDENT'S RIGHT TO CANCEL

# A signed and dated copy of right to cancel must be attached to the enrollment agreement/graduate registration form of every California resident enrolling at DeVry University.

The Bureau for Private Postsecondary Education (BPPE) requires a full refund will be made to any student who cancels the enrollment agreement and obtains a refund of charges paid through attendance at the first class session, or the seventh day after enrollment, whichever is later.

DeVry's California Buyer's Right to Cancel policy allows students to cancel their enrollment agreement at any time prior to midnight of the tenth business day after signing an enrollment agreement, or through attendance at the first class session, whichever is later, for a return of all monies paid. The application fee will be refunded within 10 business days. To cancel enrollment, submit a signed and dated notice stating the applicant no longer wishes to enroll with the applicant's name and address (required to process the cancellation) to:

#### By mail:

DeVry University 1200 East Diehl Road Naperville, IL 60563 Attn: Customer Service

**By fax:** 630-574-1968

By email: DVUApplicationCancellations@devry.edu

My signature below certifies that I have read and understand the information contained in the California Student's Right to Cancel and that I have received an exact copy.

Student's Name (print)	Student's Signature	Date	
Advisor's Signature	Date		



Master of Accounting and Financial Management

3.5 years with full-time enrollment950 Iron Point Road, Ste 100Folsom, CA 95630916-351-3700

www.devry.edu

# SCHOOL PERFORMANCE FACT SHEET: Calendar years 2017 & 2018

**On-Time Completion Rates (Graduation Rates)** (includes data for the two calendar years prior to reporting)

Calendar Year	Number of Students Who Began The Program	Students Available for Graduation	Number of On- Time Graduates	On-Time Completion Rate
2017	n/a	n/a	n/a	n/a
2018	n/a	n/a	n/a	n/a

Student's Initials:\_\_\_\_\_Date: \_\_\_\_

Initial only after you have had sufficient time to read and understand the information.

This program is new. Therefore, the number of students who graduate, the number of students who are placed, or the starting salary you can earn after finishing the educational program are unknown at this time. Information regarding general salary and placement statistics may be available from government sources or from the institution, but is not equivalent to actual performance data.

This program was approved by the Bureau on	1/5/2015
Two full years of data for this program will be available as of	12/1/2020



#### Job Placement Rates (includes data for the two calendar years prior to reporting)

Calendar Year	Number of Students Who Began Program	Number of Graduates	Graduates Available for Employment	Graduates Employed in the Field	Placement Rate % Employed in the Field
2017	n/a	n/a	n/a	n/a	n/a
2018	n/a	n/a	n/a	n/a	n/a

You may obtain from the institution a list of the employment positions determined to be in the field for which a student received education and training. For undergraduate programs, this information is found within the academic catalog accessible at <a href="https://ww.devry.edu/d/US">https://ww.devry.edu/d/US</a> Catalog.pdf. For graduate programs, this information is found within the academic catalog accessible at <a href="https://www.devry.edu/d/US">https://www.devry.edu/d/US</a> Catalog.pdf. For graduate programs, this information is found within the academic catalog accessible at <a href="https://www.devry.edu/d/US">https://www.devry.edu/d/US</a> Catalog.pdf.

#### **<u>Gainfully Employed Categories</u>** (includes data for the two calendar years prior to reporting)

Calendar Year	Graduates Employed in the Field 20-29 Hours per Week	Graduates Employed in the Field at Least 30 Hours Per Week	Total Graduates Employed in the Field
2017	n/a	n/a	n/a
2018	n/a	n/a	n/a

#### Part-Time vs. Full-Time Employment

# Single Position vs. Concurrent Aggregated Position

Calendar Year	Graduates Employed in the Field in a Single Position	Graduates Employed in the Field in Concurrent Aggregated Positions	Total Graduates Employed in the Field
2017	n/a	n/a	n/a
2018	n/a	n/a	n/a



# Self-Employed / Freelance Positions

Calendar Year	Graduates Employed who are Self-Employed or Working Freelance	Total Graduates Employed in the Field
2017	n/a	n/a
2018	n/a	n/a

# **Institutional Employment**

Calendar Year	Graduates Employed in the Field who are Employed by the Institution, an Employer owned by the Institution, or an employer who Shares Ownership with the Institution.	Total Graduates Employed in the Field
2017	n/a	n/a
2018	n/a	n/a

Student's Initials: \_\_\_\_\_ Date: \_\_\_\_

Initial only after you have had sufficient time to read and understand the information.

# License Examination Passage Rates (includes data for the two calendar years prior to reporting)

This program does not prepare students for a state licensure examination or this information is not available.

Calendar Year	Number of Graduates	Number of Students Taking Exam	Number Who Passed Exam	Number Who Failed Exam	Passage Rate
2017	n/a	n/a	n/a	n/a	n/a
2018	n/a	n/a	n/a	n/a	n/a

Student's Initials: \_\_\_\_\_ Date: \_\_\_\_\_



#### Salary and Wage Information (includes data for the two calendar years prior to reporting)

Calendar Year	Graduates Available for Employment	Graduates Employed in Field	No Salary Information Reported
2017	n/a	n/a	n/a
2018	n/a	n/a	n/a

#### Annual Salary and Wages Reported for Graduates Employed in the Field

Calendar Year	\$1 - \$20,000	\$20,001 - \$25,000	\$25,001 - \$30,000	\$30,001 - \$35,000	\$35,001 - \$40,000	\$40,001 - \$45,000	\$45,001 - \$50,000
2017	n/a	n/a	n/a	n/a	n/a	n/a	n/a
2018	n/a	n/a	n/a	n/a	n/a	n/a	n/a

Calendar Year	\$50,001 - \$55,000	\$55,001 - \$60,000	\$60,001 - \$65,000	\$65,001 - \$70,000	\$70,001 - \$75,000	\$75,000 and Over
2017	n/a	n/a	n/a	n/a	n/a	n/a
2018	n/a	n/a	n/a	n/a	n/a	n/a

A list of sources used to substantiate salary disclosures is available from the school. To obtain this information, please contact a local student support advisor.

Student's Initials:\_\_\_\_\_Date: \_\_\_\_\_

#### Initial only after you have had sufficient time to read and understand the information.

#### Cost of Educational Program

Total charges for the program for students completing on time in 2017: \$31,344 / \$29,520 Total charges may be higher for students that do not complete on time.

Total charges for the program for students completing on time in 2018: \$31,344 / \$29,520 Total charges may be higher for students that do not complete on time.

Student's Initials: \_\_\_\_\_ Date: \_\_\_\_\_



# **Federal Student Loan Debt**

Calendar Year(s)	Most recent three year cohort default rate, as reported by the United States Department of Education. <sup>1</sup>	The percentage of enrolled students in 2017/18 receiving federal student loans to pay for this program.	The percentage of graduates in 2017/18 who took out federal student loans to pay for this program.	The average amount of federal student loan debt of 2017/18 graduates who took out federal student loans at this institution.
2017	11.2%	80%	n/a	n/a
2018	9.9%	60%	n/a	n/a

<sup>1</sup>The percentage of students who defaulted on their federal student loans is called the Cohort Default Rate (CDR). It shows the percentage of this school's students who were more than 270 days (9 months) behind on their federal student loans within three years of when the first payment was due. This is the most recent CDR reported by the U.S. Department of Education.

Student's Initials: \_\_\_\_\_ Date:



This fact sheet is filed with the Bureau for Private Postsecondary Education. Regardless of any information you may have relating to completion rates, placement rates, starting salaries, or license exam passage rates, this fact sheet contains the information as calculated pursuant to state law.

Any questions a student may have regarding this fact sheet that have not been satisfactorily answered by the institution may be directed to the Bureau for Private Postsecondary Education at 2535 Capitol Oaks Drive, Suite 400, Sacramento, CA 95833, www.bppe.ca.gov, toll-free telephone number (888) 370-7589 or by fax (916) 263-1897.

My signature below certifies that I have read and understand this School Performance Fact Sheet. The School Performance Fact Sheet was reviewed and discussed with a school official prior to signing an enrollment agreement.

Student's Name (print)

**Student's Signature** 

Date

**Advisor's Signature** 

Date



### **Definitions**

- "Number of Students Who Began the Program" means the number of students who began a program who were scheduled to complete the program within 100% of the published program length within the reporting calendar year and excludes all students who cancelled during the cancellation period.
- "Students Available for Graduation" is the number of students who began the program minus the number of students who have died, been incarcerated, or been called to active military duty.
- "Number of On-time Graduates" is the number of students who completed the program within 100% of the published program length within the reporting calendar year.
- "On-time Completion Rate" is the number of on-time graduates divided by the number of students available for graduation.
- "150% Graduates" is the number of students who completed the program within 150% of the program length (includes on-time graduates).
- "150% Completion Rate" is the number of students who completed the program in the reported calendar year within 150% of the published program length, including on-time graduates, divided by the number of students available for graduation.
- "Graduates Available for Employment" means the number of graduates minus the number of graduates unavailable for employment.
- "Graduates Unavailable for Employment" means the graduates who, after graduation, die, become incarcerated, are called to active military duty, are international students that leave the United States or do not have a visa allowing employment in the United States, or are continuing their education in an accredited or bureau-approved postsecondary institution.
- "Graduates Employed in the Field" means graduates who beginning within six months after a student completes the applicable educational program are gainfully employed, whose employment has been reported, and for whom the institution has documented verification of employment. For occupations for which the state requires passing an examination, the six month period begins after the announcement of the examination results for the first examination available after a student completes an applicable educational program.



- "Placement Rate Employed in the Field" is calculated by dividing the number of graduates gainfully employed in the field by the number of graduates available for employment.
- "Number of Graduates Taking Exam" is the number of graduates who took the first available exam in the reported calendar year.
- "First Available Exam Date" is the date for the first available exam after a student completed a program.
- "Passage Rate" is calculated by dividing the number of graduates who passed the exam by the number of graduates who took the reported licensing exam.
- "Number Who Passed First Available Exam" is the number of graduates who took and passed the first available licensing exam after completing the program.
- "Salary" is as reported by graduate or graduate's employer.
- "No Salary Information Reported" is the number of graduates for whom, after making reasonable attempts, the school was not able to obtain salary information.
- "n/a" indicates that information is not available because either the program is too new or the information is not applicable to the program.



# STATE OF CALIFORNIA STUDENT'S RIGHT TO CANCEL

# A signed and dated copy of right to cancel must be attached to the enrollment agreement/graduate registration form of every California resident enrolling at DeVry University.

The Bureau for Private Postsecondary Education (BPPE) requires a full refund will be made to any student who cancels the enrollment agreement and obtains a refund of charges paid through attendance at the first class session, or the seventh day after enrollment, whichever is later.

DeVry's California Buyer's Right to Cancel policy allows students to cancel their enrollment agreement at any time prior to midnight of the tenth business day after signing an enrollment agreement, or through attendance at the first class session, whichever is later, for a return of all monies paid. The application fee will be refunded within 10 business days. To cancel enrollment, submit a signed and dated notice stating the applicant no longer wishes to enroll with the applicant's name and address (required to process the cancellation) to:

#### By mail:

DeVry University 1200 East Diehl Road Naperville, IL 60563 Attn: Customer Service

**By fax:** 630-574-1968

By email: DVUApplicationCancellations@devry.edu

My signature below certifies that I have read and understand the information contained in the California Student's Right to Cancel and that I have received an exact copy.

Student's Name (print)	Student's Signature	Date	
Advisor's Signature	Date		



Master of Business Administration

4 years with full-time enrollment 950 Iron Point Road, Ste 100 Folsom, CA 95630 916-351-3700

www.devry.edu

# SCHOOL PERFORMANCE FACT SHEET: Calendar years 2017 & 2018

**On-Time Completion Rates (Graduation Rates)** (includes data for the two calendar years prior to reporting)

Calendar Year	Number of Students Who Began The Program	Students Available for Graduation	Number of On- Time Graduates	On-Time Completion Rate
2017	n/a	n/a	n/a	n/a
2018	n/a	n/a	n/a	n/a

Student's Initials: \_\_\_\_\_ Date: \_\_\_\_

Initial only after you have had sufficient time to read and understand the information.

This program is new. Therefore, the number of students who graduate, the number of students who are placed, or the starting salary you can earn after finishing the educational program are unknown at this time. Information regarding general salary and placement statistics may be available from government sources or from the institution, but is not equivalent to actual performance data.

This program was approved by the Bureau on	1/5/2015
Two full years of data for this program will be available as of	12/1/2020



#### Job Placement Rates (includes data for the two calendar years prior to reporting)

Calendar Year	Number of Students Who Began Program	Number of Graduates	Graduates Available for Employment	Graduates Employed in the Field	Placement Rate % Employed in the Field
2017	n/a	n/a	n/a	n/a	n/a
2018	n/a	n/a	n/a	n/a	n/a

You may obtain from the institution a list of the employment positions determined to be in the field for which a student received education and training. For undergraduate programs, this information is found within the academic catalog accessible at <a href="https://www.devry.edu/d/US">https://www.devry.edu/d/US</a> Catalog.pdf. For graduate programs, this information is found within the academic catalog accessible at <a href="https://www.devry.edu/d/US">https://www.devry.edu/d/US</a> Catalog.pdf. For graduate programs, this information is found within the academic catalog accessible at <a href="https://www.devry.edu/d/US">https://www.devry.edu/d/US</a> Catalog.pdf.

#### **<u>Gainfully Employed Categories</u>** (includes data for the two calendar years prior to reporting)

Calendar Year	Graduates Employed in the Field 20-29 Hours per Week	Graduates Employed in the Field at Least 30 Hours Per Week	Total Graduates Employed in the Field
2017	n/a	n/a	n/a
2018	n/a	n/a	n/a

#### Part-Time vs. Full-Time Employment

# Single Position vs. Concurrent Aggregated Position

Calendar Year	Graduates Employed in the Field in a Single Position	Graduates Employed in the Field in Concurrent Aggregated Positions	Total Graduates Employed in the Field
2017	n/a	n/a	n/a
2018	n/a	n/a	n/a



# Self-Employed / Freelance Positions

Calendar Year	Graduates Employed who are Self-Employed or Working Freelance	Total Graduates Employed in the Field
2017	n/a	n/a
2018	n/a	n/a

# **Institutional Employment**

Calendar Year	Graduates Employed in the Field who are Employed by the Institution, an Employer owned by the Institution, or an employer who Shares Ownership with the Institution.	Total Graduates Employed in the Field
2017	n/a	n/a
2018	n/a	n/a

Student's Initials: \_\_\_\_\_ Date: \_\_\_\_

Initial only after you have had sufficient time to read and understand the information.

# License Examination Passage Rates (includes data for the two calendar years prior to reporting)

This program does not prepare students for a state licensure examination or this information is not available.

Calendar Year	Number of Graduates	Number of Students Taking Exam	Number Who Passed Exam	Number Who Failed Exam	Passage Rate
2017	n/a	n/a	n/a	n/a	n/a
2018	n/a	n/a	n/a	n/a	n/a

Student's Initials: \_\_\_\_\_ Date: \_\_\_\_\_



#### Salary and Wage Information (includes data for the two calendar years prior to reporting)

Calendar Year	Graduates Available for Employment	Graduates Employed in Field	No Salary Information Reported
2017	n/a	n/a	n/a
2018	n/a	n/a	n/a

#### Annual Salary and Wages Reported for Graduates Employed in the Field

Calendar Year	\$1 - \$20,000	\$20,001 - \$25,000	\$25,001 - \$30,000	\$30,001 - \$35,000	\$35,001 - \$40,000	\$40,001 - \$45,000	\$45,001 - \$50,000
2017	n/a	n/a	n/a	n/a	n/a	n/a	n/a
2018	n/a	n/a	n/a	n/a	n/a	n/a	n/a

Calendar Year	\$50,001 - \$55,000	\$55,001 - \$60,000	\$60,001 - \$65,000	\$65,001 - \$70,000	\$70,001 - \$75,000	\$75,000 and Over
2017	n/a	n/a	n/a	n/a	n/a	n/a
2018	n/a	n/a	n/a	n/a	n/a	n/a

A list of sources used to substantiate salary disclosures is available from the school. To obtain this information, please contact a local student support advisor.

Student's Initials:\_\_\_\_\_Date: \_\_\_\_\_

#### Initial only after you have had sufficient time to read and understand the information.

#### Cost of Educational Program

Total charges for the program for students completing on time in 2017: \$38,478 / \$45,612 / \$31,344 Total charges may be higher for students that do not complete on time.

Total charges for the program for students completing on time in 2018: \$38,478 / \$45,612 / \$31,344 Total charges may be higher for students that do not complete on time.

Student's Initials: \_\_\_\_\_ Date: \_\_\_\_\_



# **Federal Student Loan Debt**

Calendar Year(s)	Most recent three year cohort default rate, as reported by the United States Department of Education. <sup>1</sup>	The percentage of enrolled students in 2017/18 receiving federal student loans to pay for this program.	The percentage of graduates in 2017/18 who took out federal student loans to pay for this program.	The average amount of federal student loan debt of 2017/18 graduates who took out federal student loans at this
				institution.
2017	11.2%	58%	n/a	n/a

<sup>1</sup>The percentage of students who defaulted on their federal student loans is called the Cohort Default Rate (CDR). It shows the percentage of this school's students who were more than 270 days (9 months) behind on their federal student loans within three years of when the first payment was due. This is the most recent CDR reported by the U.S. Department of Education.

Student's Initials: \_\_\_\_\_ Date:



This fact sheet is filed with the Bureau for Private Postsecondary Education. Regardless of any information you may have relating to completion rates, placement rates, starting salaries, or license exam passage rates, this fact sheet contains the information as calculated pursuant to state law.

Any questions a student may have regarding this fact sheet that have not been satisfactorily answered by the institution may be directed to the Bureau for Private Postsecondary Education at 2535 Capitol Oaks Drive, Suite 400, Sacramento, CA 95833, www.bppe.ca.gov, toll-free telephone number (888) 370-7589 or by fax (916) 263-1897.

My signature below certifies that I have read and understand this School Performance Fact Sheet. The School Performance Fact Sheet was reviewed and discussed with a school official prior to signing an enrollment agreement.

Student's Name (print)

**Student's Signature** 

Date

**Advisor's Signature** 

Date



### **Definitions**

- "Number of Students Who Began the Program" means the number of students who began a program who were scheduled to complete the program within 100% of the published program length within the reporting calendar year and excludes all students who cancelled during the cancellation period.
- "Students Available for Graduation" is the number of students who began the program minus the number of students who have died, been incarcerated, or been called to active military duty.
- "Number of On-time Graduates" is the number of students who completed the program within 100% of the published program length within the reporting calendar year.
- "On-time Completion Rate" is the number of on-time graduates divided by the number of students available for graduation.
- "150% Graduates" is the number of students who completed the program within 150% of the program length (includes on-time graduates).
- "150% Completion Rate" is the number of students who completed the program in the reported calendar year within 150% of the published program length, including on-time graduates, divided by the number of students available for graduation.
- "Graduates Available for Employment" means the number of graduates minus the number of graduates unavailable for employment.
- "Graduates Unavailable for Employment" means the graduates who, after graduation, die, become incarcerated, are called to active military duty, are international students that leave the United States or do not have a visa allowing employment in the United States, or are continuing their education in an accredited or bureau-approved postsecondary institution.
- "Graduates Employed in the Field" means graduates who beginning within six months after a student completes the applicable educational program are gainfully employed, whose employment has been reported, and for whom the institution has documented verification of employment. For occupations for which the state requires passing an examination, the six month period begins after the announcement of the examination results for the first examination available after a student completes an applicable educational program.



- "Placement Rate Employed in the Field" is calculated by dividing the number of graduates gainfully employed in the field by the number of graduates available for employment.
- "Number of Graduates Taking Exam" is the number of graduates who took the first available exam in the reported calendar year.
- "First Available Exam Date" is the date for the first available exam after a student completed a program.
- "Passage Rate" is calculated by dividing the number of graduates who passed the exam by the number of graduates who took the reported licensing exam.
- "Number Who Passed First Available Exam" is the number of graduates who took and passed the first available licensing exam after completing the program.
- "Salary" is as reported by graduate or graduate's employer.
- "No Salary Information Reported" is the number of graduates for whom, after making reasonable attempts, the school was not able to obtain salary information.
- "n/a" indicates that information is not available because either the program is too new or the information is not applicable to the program.



# STATE OF CALIFORNIA STUDENT'S RIGHT TO CANCEL

# A signed and dated copy of right to cancel must be attached to the enrollment agreement/graduate registration form of every California resident enrolling at DeVry University.

The Bureau for Private Postsecondary Education (BPPE) requires a full refund will be made to any student who cancels the enrollment agreement and obtains a refund of charges paid through attendance at the first class session, or the seventh day after enrollment, whichever is later.

DeVry's California Buyer's Right to Cancel policy allows students to cancel their enrollment agreement at any time prior to midnight of the tenth business day after signing an enrollment agreement, or through attendance at the first class session, whichever is later, for a return of all monies paid. The application fee will be refunded within 10 business days. To cancel enrollment, submit a signed and dated notice stating the applicant no longer wishes to enroll with the applicant's name and address (required to process the cancellation) to:

#### By mail:

DeVry University 1200 East Diehl Road Naperville, IL 60563 Attn: Customer Service

**By fax:** 630-574-1968

By email: DVUApplicationCancellations@devry.edu

My signature below certifies that I have read and understand the information contained in the California Student's Right to Cancel and that I have received an exact copy.

Student's Name (print)	Student's Signature	Date	
Advisor's Signature	Date		



Master of Science in Accounting

2.5 years with full-time enrollment950 Iron Point Road, Ste 100Folsom, CA 95630916-351-3700

www.devry.edu

# SCHOOL PERFORMANCE FACT SHEET: Calendar years 2017 & 2018

**On-Time Completion Rates (Graduation Rates)** (includes data for the two calendar years prior to reporting)

Calendar Year	Number of Students Who Began The Program	Students Available for Graduation	Number of On- Time Graduates	On-Time Completion Rate
2017	4	4	4	100%
2018	3	3	1	33%

Student's Initials: \_\_\_\_\_ Date: \_\_\_\_



#### Job Placement Rates (includes data for the two calendar years prior to reporting)

Calendar Year	Number of Students Who Began Program	Number of Graduates	Graduates Available for Employment	Graduates Employed in the Field	Placement Rate % Employed in the Field
2017	4	4	4	0	0%
2018	3	1	1	0	0%

You may obtain from the institution a list of the employment positions determined to be in the field for which a student received education and training. For undergraduate programs, this information is found within the academic catalog accessible at <a href="https://www.devry.edu/d/US">https://www.devry.edu/d/US</a> Catalog.pdf. For graduate programs, this information is found within the academic catalog accessible at <a href="https://www.devry.edu/d/US">https://www.devry.edu/d/US</a> Catalog.pdf. For graduate programs, this information is found within the academic catalog accessible at <a href="https://www.devry.edu/d/US">https://www.devry.edu/d/US</a> Catalog.pdf.

#### **<u>Gainfully Employed Categories</u>** (includes data for the two calendar years prior to reporting)

Calendar Year	Graduates Employed in the Field 20-29 Hours per Week	Graduates Employed in the Field at Least 30 Hours Per Week	Total Graduates Employed in the Field
2017	0	0	0
2018	0	0	0

#### Part-Time vs. Full-Time Employment

# Single Position vs. Concurrent Aggregated Position

Calendar Year	Graduates Employed in the Field in a Single Position	Graduates Employed in the Field in Concurrent Aggregated Positions	Total Graduates Employed in the Field
2017	0	0	0
2018	0	0	0



# Self-Employed / Freelance Positions

Calendar Year	Graduates Employed who are Self-Employed or Working Freelance	Total Graduates Employed in the Field
2017	0	0
2018	0	0

# **Institutional Employment**

Calendar Year	Graduates Employed in the Field who are Employed by the Institution, an Employer owned by the Institution, or an employer who Shares Ownership with the Institution.	Total Graduates Employed in the Field
2017	0	0
2018	0	0

Student's Initials: \_\_\_\_\_ Date: \_\_\_\_

Initial only after you have had sufficient time to read and understand the information.

# License Examination Passage Rates (includes data for the two calendar years prior to reporting)

This program does not prepare students for a state licensure examination or this information is not available.

Calendar Year	Number of Graduates	Number of Students Taking Exam	Number Who Passed Exam	Number Who Failed Exam	Passage Rate
2017	n/a	n/a	n/a	n/a	n/a
2018	n/a	n/a	n/a	n/a	n/a

Student's Initials: \_\_\_\_\_ Date: \_\_\_\_\_



#### Salary and Wage Information (includes data for the two calendar years prior to reporting)

Calendar Year	Graduates Available for Employment	Graduates Employed in Field	No Salary Information Reported
2017	4	0	0
2018	1	0	0

#### Annual Salary and Wages Reported for Graduates Employed in the Field

Calendar Year	\$1 - \$20,000	\$20,001 - \$25,000	\$25,001 - \$30,000	\$30,001 - \$35,000	\$35,001 - \$40,000	\$40,001 - \$45,000	\$45,001 - \$50,000
2017	0	0	0	0	0	0	0
2018	0	0	0	0	0	0	0

Calendar Year	\$50,001 - \$55,000	\$55,001 - \$60,000	\$60,001 - \$65,000	\$65,001 - \$70,000	\$70,001 - \$75,000	\$75,000 and Over
2017	0	0	0	0	0	0
2018	0	0	0	0	0	0

A list of sources used to substantiate salary disclosures is available from the school. To obtain this information, please contact a local student support advisor.

Student's Initials:\_\_\_\_\_Date: \_\_\_\_\_

#### Initial only after you have had sufficient time to read and understand the information.

#### Cost of Educational Program

Total charges for the program for students completing on time in 2017: \$24,210 Total charges may be higher for students that do not complete on time.

Total charges for the program for students completing on time in 2018: \$24,210 Total charges may be higher for students that do not complete on time.

Student's Initials: \_\_\_\_\_ Date: \_\_\_\_\_



# **Federal Student Loan Debt**

Calendar Year(s)	Most recent three year cohort default rate, as reported by the United States Department of Education. <sup>1</sup>	The percentage of enrolled students in 2017/18 receiving federal student loans to pay for this program.	The percentage of graduates in 2017/18 who took out federal student loans to pay for this program.	The average amount of federal student loan debt of 2017/18 graduates who took out federal student loans at this institution.
2017	11.2%	0%	0%	\$0
2018	9.9%	0%	0%	\$0

<sup>1</sup>The percentage of students who defaulted on their federal student loans is called the Cohort Default Rate (CDR). It shows the percentage of this school's students who were more than 270 days (9 months) behind on their federal student loans within three years of when the first payment was due. This is the most recent CDR reported by the U.S. Department of Education.

Student's Initials: \_\_\_\_\_ Date:



This fact sheet is filed with the Bureau for Private Postsecondary Education. Regardless of any information you may have relating to completion rates, placement rates, starting salaries, or license exam passage rates, this fact sheet contains the information as calculated pursuant to state law.

Any questions a student may have regarding this fact sheet that have not been satisfactorily answered by the institution may be directed to the Bureau for Private Postsecondary Education at 2535 Capitol Oaks Drive, Suite 400, Sacramento, CA 95833, www.bppe.ca.gov, toll-free telephone number (888) 370-7589 or by fax (916) 263-1897.

My signature below certifies that I have read and understand this School Performance Fact Sheet. The School Performance Fact Sheet was reviewed and discussed with a school official prior to signing an enrollment agreement.

Student's Name (print)

**Student's Signature** 

Date

**Advisor's Signature** 

Date



### **Definitions**

- "Number of Students Who Began the Program" means the number of students who began a program who were scheduled to complete the program within 100% of the published program length within the reporting calendar year and excludes all students who cancelled during the cancellation period.
- "Students Available for Graduation" is the number of students who began the program minus the number of students who have died, been incarcerated, or been called to active military duty.
- "Number of On-time Graduates" is the number of students who completed the program within 100% of the published program length within the reporting calendar year.
- "On-time Completion Rate" is the number of on-time graduates divided by the number of students available for graduation.
- "150% Graduates" is the number of students who completed the program within 150% of the program length (includes on-time graduates).
- "150% Completion Rate" is the number of students who completed the program in the reported calendar year within 150% of the published program length, including on-time graduates, divided by the number of students available for graduation.
- "Graduates Available for Employment" means the number of graduates minus the number of graduates unavailable for employment.
- "Graduates Unavailable for Employment" means the graduates who, after graduation, die, become incarcerated, are called to active military duty, are international students that leave the United States or do not have a visa allowing employment in the United States, or are continuing their education in an accredited or bureau-approved postsecondary institution.
- "Graduates Employed in the Field" means graduates who beginning within six months after a student completes the applicable educational program are gainfully employed, whose employment has been reported, and for whom the institution has documented verification of employment. For occupations for which the state requires passing an examination, the six month period begins after the announcement of the examination results for the first examination available after a student completes an applicable educational program.



- "Placement Rate Employed in the Field" is calculated by dividing the number of graduates gainfully employed in the field by the number of graduates available for employment.
- "Number of Graduates Taking Exam" is the number of graduates who took the first available exam in the reported calendar year.
- "First Available Exam Date" is the date for the first available exam after a student completed a program.
- "Passage Rate" is calculated by dividing the number of graduates who passed the exam by the number of graduates who took the reported licensing exam.
- "Number Who Passed First Available Exam" is the number of graduates who took and passed the first available licensing exam after completing the program.
- "Salary" is as reported by graduate or graduate's employer.
- "No Salary Information Reported" is the number of graduates for whom, after making reasonable attempts, the school was not able to obtain salary information.
- "n/a" indicates that information is not available because either the program is too new or the information is not applicable to the program.



# STATE OF CALIFORNIA STUDENT'S RIGHT TO CANCEL

# A signed and dated copy of right to cancel must be attached to the enrollment agreement/graduate registration form of every California resident enrolling at DeVry University.

The Bureau for Private Postsecondary Education (BPPE) requires a full refund will be made to any student who cancels the enrollment agreement and obtains a refund of charges paid through attendance at the first class session, or the seventh day after enrollment, whichever is later.

DeVry's California Buyer's Right to Cancel policy allows students to cancel their enrollment agreement at any time prior to midnight of the tenth business day after signing an enrollment agreement, or through attendance at the first class session, whichever is later, for a return of all monies paid. The application fee will be refunded within 10 business days. To cancel enrollment, submit a signed and dated notice stating the applicant no longer wishes to enroll with the applicant's name and address (required to process the cancellation) to:

#### By mail:

DeVry University 1200 East Diehl Road Naperville, IL 60563 Attn: Customer Service

**By fax:** 630-574-1968

By email: DVUApplicationCancellations@devry.edu

My signature below certifies that I have read and understand the information contained in the California Student's Right to Cancel and that I have received an exact copy.

Student's Name (print)	Student's Signature	Date	
Advisor's Signature	Date		



Bachelor of Science in Network and Communications Management

4 years with full-time enrollment 950 Iron Point Road, Ste 100 Folsom, CA 95630 916-351-3700

www.devry.edu

# SCHOOL PERFORMANCE FACT SHEET: Calendar years 2017 & 2018

**On-Time Completion Rates (Graduation Rates)** (includes data for the two calendar years prior to reporting)

Calendar Year	Number of Students Who Began The Program	Students Available for Graduation	Number of On- Time Graduates	On-Time Completion Rate
2017	n/a	n/a	n/a	n/a
2018	n/a	n/a	n/a	n/a

Student's Initials:\_\_\_\_\_Date: \_\_\_\_

Initial only after you have had sufficient time to read and understand the information.

This program is new. Therefore, the number of students who graduate, the number of students who are placed, or the starting salary you can earn after finishing the educational program are unknown at this time. Information regarding general salary and placement statistics may be available from government sources or from the institution, but is not equivalent to actual performance data.

This program was approved by the Bureau on	1/5/2015
Two full years of data for this program will be available as of	12/1/2021



#### Job Placement Rates (includes data for the two calendar years prior to reporting)

Calendar Year	Number of Students Who Began Program	Number of Graduates	Graduates Available for Employment	Graduates Employed in the Field	Placement Rate % Employed in the Field
2017	n/a	n/a	n/a	n/a	n/a
2018	n/a	n/a	n/a	n/a	n/a

You may obtain from the institution a list of the employment positions determined to be in the field for which a student received education and training. For undergraduate programs, this information is found within the academic catalog accessible at <a href="https://www.devry.edu/d/US">https://www.devry.edu/d/US</a> Catalog.pdf. For graduate programs, this information is found within the academic catalog accessible at <a href="https://www.devry.edu/d/US">https://www.devry.edu/d/US</a> Catalog.pdf. For graduate programs, this information is found within the academic catalog accessible at <a href="https://www.devry.edu/d/US">https://www.devry.edu/d/US</a> Catalog.pdf.

#### **<u>Gainfully Employed Categories</u>** (includes data for the two calendar years prior to reporting)

Calendar Year	YearGraduates Employed in the Field 20-29 HoursGraduates Employed in the Field at Least 30 per WeekHours Per WeekHours Per Week		Total Graduates Employed in the Field	
2017	n/a	n/a	n/a	
2018	n/a	n/a	n/a	

#### Part-Time vs. Full-Time Employment

# Single Position vs. Concurrent Aggregated Position

Calendar Year	Graduates Employed in the Field in a Single Position	Graduates Employed in the Field in Concurrent Aggregated Positions	Total Graduates Employed in the Field
2017	n/a	n/a	n/a
2018	n/a	n/a	n/a



# Self-Employed / Freelance Positions

Calendar Year	Graduates Employed who are Self-Employed or Working Freelance	Total Graduates Employed in the Field	
2017	n/a	n/a	
2018	n/a	n/a	

# **Institutional Employment**

Calendar Year	Graduates Employed in the Field who are Employed by the Institution, an Employer owned by the Institution, or an employer who Shares Ownership with the Institution.	Total Graduates Employed in the Field
2017	n/a	n/a
2018	n/a	n/a

Student's Initials: \_\_\_\_\_ Date: \_\_\_\_

Initial only after you have had sufficient time to read and understand the information.

# License Examination Passage Rates (includes data for the two calendar years prior to reporting)

This program does not prepare students for a state licensure examination or this information is not available.

Calendar Year	Number of Graduates	Number of Students Taking Exam	Number Who Passed Exam	Number Who Failed Exam	Passage Rate
2017	n/a	n/a	n/a	n/a	n/a
2018	n/a	n/a	n/a	n/a	n/a

Student's Initials: \_\_\_\_\_ Date: \_\_\_\_\_



#### Salary and Wage Information (includes data for the two calendar years prior to reporting)

Calendar Year	Graduates Available for Employment	Graduates Employed in Field	No Salary Information Reported
2017	n/a	n/a	n/a
2018	n/a	n/a	n/a

#### Annual Salary and Wages Reported for Graduates Employed in the Field

Calendar Year	\$1 - \$20,000	\$20,001 - \$25,000	\$25,001 - \$30,000	\$30,001 - \$35,000	\$35,001 - \$40,000	\$40,001 - \$45,000	\$45,001 - \$50,000
2017	n/a	n/a	n/a	n/a	n/a	n/a	n/a
2018	n/a	n/a	n/a	n/a	n/a	n/a	n/a

Calendar Year	\$50,001 - \$55,000	\$55,001 - \$60,000	\$60,001 - \$65,000	\$65,001 - \$70,000	\$70,001 - \$75,000	\$75,000 and Over
2017	n/a	n/a	n/a	n/a	n/a	n/a
2018	n/a	n/a	n/a	n/a	n/a	n/a

A list of sources used to substantiate salary disclosures is available from the school. To obtain this information, please contact a local student support advisor.

Student's Initials:\_\_\_\_\_Date: \_\_\_\_\_

#### Initial only after you have had sufficient time to read and understand the information.

#### Cost of Educational Program

Total charges for the program for students completing on time in 2017: \$64,418 Total charges may be higher for students that do not complete on time.

Total charges for the program for students completing on time in 2018: \$65,818 Total charges may be higher for students that do not complete on time.

Student's Initials: \_\_\_\_\_ Date: \_\_\_\_\_



# **Federal Student Loan Debt**

Calendar Year(s)	Most recent three year cohort default rate, as reported by the United States Department of Education. <sup>1</sup>	The percentage of enrolled students in 2017/18 receiving federal student loans to pay for this program.	The percentage of graduates in 2017/18 who took out federal student loans to pay for this program.	The average amount of federal student loan debt of 2017/18 graduates who took out federal student loans at this institution.
2017	11.2%	56%	n/a	n/a
2018	9.9%	38%	n/a	n/a

<sup>1</sup>The percentage of students who defaulted on their federal student loans is called the Cohort Default Rate (CDR). It shows the percentage of this school's students who were more than 270 days (9 months) behind on their federal student loans within three years of when the first payment was due. This is the most recent CDR reported by the U.S. Department of Education.

Student's Initials: \_\_\_\_\_ Date:



This fact sheet is filed with the Bureau for Private Postsecondary Education. Regardless of any information you may have relating to completion rates, placement rates, starting salaries, or license exam passage rates, this fact sheet contains the information as calculated pursuant to state law.

Any questions a student may have regarding this fact sheet that have not been satisfactorily answered by the institution may be directed to the Bureau for Private Postsecondary Education at 2535 Capitol Oaks Drive, Suite 400, Sacramento, CA 95833, www.bppe.ca.gov, toll-free telephone number (888) 370-7589 or by fax (916) 263-1897.

My signature below certifies that I have read and understand this School Performance Fact Sheet. The School Performance Fact Sheet was reviewed and discussed with a school official prior to signing an enrollment agreement.

Student's Name (print)

**Student's Signature** 

Date

**Advisor's Signature** 

Date



### **Definitions**

- "Number of Students Who Began the Program" means the number of students who began a program who were scheduled to complete the program within 100% of the published program length within the reporting calendar year and excludes all students who cancelled during the cancellation period.
- "Students Available for Graduation" is the number of students who began the program minus the number of students who have died, been incarcerated, or been called to active military duty.
- "Number of On-time Graduates" is the number of students who completed the program within 100% of the published program length within the reporting calendar year.
- "On-time Completion Rate" is the number of on-time graduates divided by the number of students available for graduation.
- "150% Graduates" is the number of students who completed the program within 150% of the program length (includes on-time graduates).
- "150% Completion Rate" is the number of students who completed the program in the reported calendar year within 150% of the published program length, including on-time graduates, divided by the number of students available for graduation.
- "Graduates Available for Employment" means the number of graduates minus the number of graduates unavailable for employment.
- "Graduates Unavailable for Employment" means the graduates who, after graduation, die, become incarcerated, are called to active military duty, are international students that leave the United States or do not have a visa allowing employment in the United States, or are continuing their education in an accredited or bureau-approved postsecondary institution.
- "Graduates Employed in the Field" means graduates who beginning within six months after a student completes the applicable educational program are gainfully employed, whose employment has been reported, and for whom the institution has documented verification of employment. For occupations for which the state requires passing an examination, the six month period begins after the announcement of the examination results for the first examination available after a student completes an applicable educational program.



- "Placement Rate Employed in the Field" is calculated by dividing the number of graduates gainfully employed in the field by the number of graduates available for employment.
- "Number of Graduates Taking Exam" is the number of graduates who took the first available exam in the reported calendar year.
- "First Available Exam Date" is the date for the first available exam after a student completed a program.
- "Passage Rate" is calculated by dividing the number of graduates who passed the exam by the number of graduates who took the reported licensing exam.
- "Number Who Passed First Available Exam" is the number of graduates who took and passed the first available licensing exam after completing the program.
- "Salary" is as reported by graduate or graduate's employer.
- "No Salary Information Reported" is the number of graduates for whom, after making reasonable attempts, the school was not able to obtain salary information.
- "n/a" indicates that information is not available because either the program is too new or the information is not applicable to the program.



# STATE OF CALIFORNIA STUDENT'S RIGHT TO CANCEL

# A signed and dated copy of right to cancel must be attached to the enrollment agreement/graduate registration form of every California resident enrolling at DeVry University.

The Bureau for Private Postsecondary Education (BPPE) requires a full refund will be made to any student who cancels the enrollment agreement and obtains a refund of charges paid through attendance at the first class session, or the seventh day after enrollment, whichever is later.

DeVry's California Buyer's Right to Cancel policy allows students to cancel their enrollment agreement at any time prior to midnight of the tenth business day after signing an enrollment agreement, or through attendance at the first class session, whichever is later, for a return of all monies paid. The application fee will be refunded within 10 business days. To cancel enrollment, submit a signed and dated notice stating the applicant no longer wishes to enroll with the applicant's name and address (required to process the cancellation) to:

#### By mail:

DeVry University 1200 East Diehl Road Naperville, IL 60563 Attn: Customer Service

**By fax:** 630-574-1968

By email: DVUApplicationCancellations@devry.edu

My signature below certifies that I have read and understand the information contained in the California Student's Right to Cancel and that I have received an exact copy.

Student's Name (print)	Student's Signature	Date	
Advisor's Signature	Date		



Associate of Applied Science in Network Systems Administration

2.5 years with full-time enrollment950 Iron Point Road, Ste 100Folsom, CA 95630916-351-3700

www.devry.edu

# SCHOOL PERFORMANCE FACT SHEET: Calendar years 2017 & 2018

**On-Time Completion Rates (Graduation Rates)** (includes data for the two calendar years prior to reporting)

Calendar Year	Number of Students Who Began The Program	Students Available for Graduation	Number of On- Time Graduates	On-Time Completion Rate
2017	9	9	1	11%
2018	2	2	1	50%

Student's Initials:\_\_\_\_\_Date: \_\_\_\_



#### Job Placement Rates (includes data for the two calendar years prior to reporting)

Calendar Year	Number of Students Who Began Program	Number of Graduates	Graduates Available for Employment	Graduates Employed in the Field	Placement Rate % Employed in the Field
2017	9	1	1	0	0%
2018	2	1	1	0	0%

You may obtain from the institution a list of the employment positions determined to be in the field for which a student received education and training. For undergraduate programs, this information is found within the academic catalog accessible at <u>https://www.devry.edu/d/US\_Catalog.pdf</u>. For graduate programs, this information is found within the academic catalog accessible at <u>https://www.devry.edu/d/US\_Catalog.pdf</u>.

#### **<u>Gainfully Employed Categories</u>** (includes data for the two calendar years prior to reporting)

Calendar Year	Graduates Employed in the Field 20-29 Hours per Week	Graduates Employed in the Field at Least 30 Hours Per Week	Total Graduates Employed in the Field
2017	0	0	0
2018	0	0	0

#### Part-Time vs. Full-Time Employment

#### Single Position vs. Concurrent Aggregated Position

Calendar Year	Graduates Employed in the Field in a Single Position	Graduates Employed in the Field in Concurrent Aggregated Positions	Total Graduates Employed in the Field
2017	0	0	0
2018	0	0	0



# Self-Employed / Freelance Positions

Calendar Year	Graduates Employed who are Self-Employed or Working Freelance	Total Graduates Employed in the Field
2017	0	0
2018	0	0

# **Institutional Employment**

Calendar Year	Graduates Employed in the Field who are Employed by the Institution, an Employer owned by the Institution, or an employer who Shares Ownership with the Institution.	Total Graduates Employed in the Field
2017	0	0
2018	0	0

Student's Initials: \_\_\_\_\_ Date: \_\_\_\_

Initial only after you have had sufficient time to read and understand the information.

# License Examination Passage Rates (includes data for the two calendar years prior to reporting)

This program does not prepare students for a state licensure examination or this information is not available.

Calendar Year	Number of Graduates	Number of Students Taking Exam	Number Who Passed Exam	Number Who Failed Exam	Passage Rate
2017	n/a	n/a	n/a	n/a	n/a
2018	n/a	n/a	n/a	n/a	n/a

Student's Initials: \_\_\_\_\_ Date: \_\_\_\_\_



#### Salary and Wage Information (includes data for the two calendar years prior to reporting)

Calendar Year	Graduates Available for Employment	Graduates Employed in Field	No Salary Information Reported
2017	1	0	0
2018	1	0	0

#### Annual Salary and Wages Reported for Graduates Employed in the Field

Calendar Year	\$1 - \$20,000	\$20,001 - \$25,000	\$25,001 - \$30,000	\$30,001 - \$35,000	\$35,001 - \$40,000	\$40,001 - \$45,000	\$45,001 - \$50,000
2017	0	0	0	0	0	0	0
2018	0	0	0	0	0	0	0

Calendar Year	\$50,001 - \$55,000	\$55,001 - \$60,000	\$60,001 - \$65,000	\$65,001 - \$70,000	\$70,001 - \$75,000	\$75,000 and Over
2017	0	0	0	0	0	0
2018	0	0	0	0	0	0

A list of sources used to substantiate salary disclosures is available from the school. To obtain this information, please contact a local student support advisor.

Student's Initials:\_\_\_\_\_Date: \_\_\_\_\_

#### Initial only after you have had sufficient time to read and understand the information.

#### Cost of Educational Program

Total charges for the program for students completing on time in 2017: \$35,309 Total charges may be higher for students that do not complete on time.

Total charges for the program for students completing on time in 2018: \$36,079 Total charges may be higher for students that do not complete on time.

Student's Initials: \_\_\_\_\_ Date: \_\_\_\_\_



# **Federal Student Loan Debt**

Calendar Year(s)	Most recent three year cohort default rate, as reported by the United States Department of Education. <sup>1</sup>	The percentage of enrolled students in 2017/18 receiving federal student loans to pay for this program.	The percentage of graduates in 2017/18 who took out federal student loans to pay for this program.	The average amount of federal student loan debt of 2017/18 graduates who took out federal student loans at this institution.
2017	11.2%	70%	60%	\$18,865
2018	9.9%	60%	100%	\$30,637

<sup>1</sup>The percentage of students who defaulted on their federal student loans is called the Cohort Default Rate (CDR). It shows the percentage of this school's students who were more than 270 days (9 months) behind on their federal student loans within three years of when the first payment was due. This is the most recent CDR reported by the U.S. Department of Education.

Student's Initials: \_\_\_\_\_ Date:



This fact sheet is filed with the Bureau for Private Postsecondary Education. Regardless of any information you may have relating to completion rates, placement rates, starting salaries, or license exam passage rates, this fact sheet contains the information as calculated pursuant to state law.

Any questions a student may have regarding this fact sheet that have not been satisfactorily answered by the institution may be directed to the Bureau for Private Postsecondary Education at 2535 Capitol Oaks Drive, Suite 400, Sacramento, CA 95833, www.bppe.ca.gov, toll-free telephone number (888) 370-7589 or by fax (916) 263-1897.

My signature below certifies that I have read and understand this School Performance Fact Sheet. The School Performance Fact Sheet was reviewed and discussed with a school official prior to signing an enrollment agreement.

Student's Name (print)

**Student's Signature** 

Date

**Advisor's Signature** 

Date



### **Definitions**

- "Number of Students Who Began the Program" means the number of students who began a program who were scheduled to complete the program within 100% of the published program length within the reporting calendar year and excludes all students who cancelled during the cancellation period.
- "Students Available for Graduation" is the number of students who began the program minus the number of students who have died, been incarcerated, or been called to active military duty.
- "Number of On-time Graduates" is the number of students who completed the program within 100% of the published program length within the reporting calendar year.
- "On-time Completion Rate" is the number of on-time graduates divided by the number of students available for graduation.
- "150% Graduates" is the number of students who completed the program within 150% of the program length (includes on-time graduates).
- "150% Completion Rate" is the number of students who completed the program in the reported calendar year within 150% of the published program length, including on-time graduates, divided by the number of students available for graduation.
- "Graduates Available for Employment" means the number of graduates minus the number of graduates unavailable for employment.
- "Graduates Unavailable for Employment" means the graduates who, after graduation, die, become incarcerated, are called to active military duty, are international students that leave the United States or do not have a visa allowing employment in the United States, or are continuing their education in an accredited or bureau-approved postsecondary institution.
- "Graduates Employed in the Field" means graduates who beginning within six months after a student completes the applicable educational program are gainfully employed, whose employment has been reported, and for whom the institution has documented verification of employment. For occupations for which the state requires passing an examination, the six month period begins after the announcement of the examination results for the first examination available after a student completes an applicable educational program.



- "Placement Rate Employed in the Field" is calculated by dividing the number of graduates gainfully employed in the field by the number of graduates available for employment.
- "Number of Graduates Taking Exam" is the number of graduates who took the first available exam in the reported calendar year.
- "First Available Exam Date" is the date for the first available exam after a student completed a program.
- "Passage Rate" is calculated by dividing the number of graduates who passed the exam by the number of graduates who took the reported licensing exam.
- "Number Who Passed First Available Exam" is the number of graduates who took and passed the first available licensing exam after completing the program.
- "Salary" is as reported by graduate or graduate's employer.
- "No Salary Information Reported" is the number of graduates for whom, after making reasonable attempts, the school was not able to obtain salary information.
- "n/a" indicates that information is not available because either the program is too new or the information is not applicable to the program.



# STATE OF CALIFORNIA STUDENT'S RIGHT TO CANCEL

# A signed and dated copy of right to cancel must be attached to the enrollment agreement/graduate registration form of every California resident enrolling at DeVry University.

The Bureau for Private Postsecondary Education (BPPE) requires a full refund will be made to any student who cancels the enrollment agreement and obtains a refund of charges paid through attendance at the first class session, or the seventh day after enrollment, whichever is later.

DeVry's California Buyer's Right to Cancel policy allows students to cancel their enrollment agreement at any time prior to midnight of the tenth business day after signing an enrollment agreement, or through attendance at the first class session, whichever is later, for a return of all monies paid. The application fee will be refunded within 10 business days. To cancel enrollment, submit a signed and dated notice stating the applicant no longer wishes to enroll with the applicant's name and address (required to process the cancellation) to:

#### By mail:

DeVry University 1200 East Diehl Road Naperville, IL 60563 Attn: Customer Service

**By fax:** 630-574-1968

By email: DVUApplicationCancellations@devry.edu

My signature below certifies that I have read and understand the information contained in the California Student's Right to Cancel and that I have received an exact copy.

Student's Name (print)	Student's Signature	Date	
Advisor's Signature	Date		



Associate of Applied Science in Business

2 years with full-time enrollment 7575 N. Fresno St. Fresno, CA 93720 559-439-8595

www.devry.edu

# SCHOOL PERFORMANCE FACT SHEET: Calendar years 2017 & 2018

**On-Time Completion Rates (Graduation Rates)** (includes data for the two calendar years prior to reporting)

Calendar Year	Number of Students Who Began The Program	Students Available for Graduation	Number of On- Time Graduates	On-Time Completion Rate
2017	n/a	n/a	n/a	n/a
2018	n/a	n/a	n/a	n/a

Student's Initials:\_\_\_\_\_Date: \_\_\_\_

Initial only after you have had sufficient time to read and understand the information.

This program is new. Therefore, the number of students who graduate, the number of students who are placed, or the starting salary you can earn after finishing the educational program are unknown at this time. Information regarding general salary and placement statistics may be available from government sources or from the institution, but is not equivalent to actual performance data.

This program was approved by the Bureau on	10/23/2017
Two full years of data for this program will be available as of	12/1/2021



#### Job Placement Rates (includes data for the two calendar years prior to reporting)

Calendar Year	Number of Students Who Began Program	Number of Graduates	Graduates Available for Employment	Graduates Employed in the Field	Placement Rate % Employed in the Field
2017	n/a	n/a	n/a	n/a	n/a
2018	n/a	n/a	n/a	n/a	n/a

You may obtain from the institution a list of the employment positions determined to be in the field for which a student received education and training. For undergraduate programs, this information is found within the academic catalog accessible at <a href="https://www.devry.edu/d/US">https://www.devry.edu/d/US</a> Catalog.pdf. For graduate programs, this information is found within the academic catalog accessible at <a href="https://www.devry.edu/d/US">https://www.devry.edu/d/US</a> Catalog.pdf. For graduate programs, this information is found within the academic catalog accessible at <a href="https://www.devry.edu/d/US">https://www.devry.edu/d/US</a> Catalog.pdf.

#### **<u>Gainfully Employed Categories</u>** (includes data for the two calendar years prior to reporting)

Calendar Year	Graduates Employed in the Field 20-29 Hours per Week	eld 20-29 Hours the Field at Least 30	
2017	n/a	n/a	n/a
2018	n/a	n/a	n/a

#### Part-Time vs. Full-Time Employment

# Single Position vs. Concurrent Aggregated Position

Calendar Year	Graduates Employed in the Field in a Single Position	Graduates Employed in the Field in Concurrent Aggregated Positions	Total Graduates Employed in the Field
2017	n/a	n/a	n/a
2018	n/a	n/a	n/a



# Self-Employed / Freelance Positions

Calendar Year	Graduates Employed who are Self-Employed or Working Freelance	Total Graduates Employed in the Field
2017	n/a	n/a
2018	n/a	n/a

# **Institutional Employment**

Calendar Year	Graduates Employed in the Field who are Employed by the Institution, an Employer owned by the Institution, or an employer who Shares Ownership with the Institution.	Total Graduates Employed in the Field
2017	n/a	n/a
2018	n/a	n/a

Student's Initials: \_\_\_\_\_ Date: \_\_\_\_

Initial only after you have had sufficient time to read and understand the information.

# License Examination Passage Rates (includes data for the two calendar years prior to reporting)

This program does not prepare students for a state licensure examination or this information is not available.

Calendar Year	Number of Graduates	Number of Students Taking Exam	Number Who Passed Exam	Number Who Failed Exam	Passage Rate
2017	n/a	n/a	n/a	n/a	n/a
2018	n/a	n/a	n/a	n/a	n/a

Student's Initials: \_\_\_\_\_ Date: \_\_\_\_\_



#### Salary and Wage Information (includes data for the two calendar years prior to reporting)

Calendar Year	Graduates Available for Employment	Graduates Employed in Field	No Salary Information Reported
2017	n/a	n/a	n/a
2018	n/a	n/a	n/a

#### Annual Salary and Wages Reported for Graduates Employed in the Field

Calendar Year	\$1 - \$20,000	\$20,001 - \$25,000	\$25,001 - \$30,000	\$30,001 - \$35,000	\$35,001 - \$40,000	\$40,001 - \$45,000	\$45,001 - \$50,000
2017	n/a	n/a	n/a	n/a	n/a	n/a	n/a
2018	n/a	n/a	n/a	n/a	n/a	n/a	n/a

Calendar Year	\$50,001 - \$55,000	\$55,001 - \$60,000	\$60,001 - \$65,000	\$65,001 - \$70,000	\$70,001 - \$75,000	\$75,000 and Over
2017	n/a	n/a	n/a	n/a	n/a	n/a
2018	n/a	n/a	n/a	n/a	n/a	n/a

A list of sources used to substantiate salary disclosures is available from the school. To obtain this information, please contact a local student support advisor.

Student's Initials:\_\_\_\_\_Date: \_\_\_\_\_

#### Initial only after you have had sufficient time to read and understand the information.

#### Cost of Educational Program

Total charges for the program for students completing on time in 2017: \$31,897 Total charges may be higher for students that do not complete on time.

Total charges for the program for students completing on time in 2018: \$32,507 Total charges may be higher for students that do not complete on time.

Student's Initials: \_\_\_\_\_ Date: \_\_\_\_\_



# **Federal Student Loan Debt**

Calendar Year(s)	Most recent three year cohort default rate, as reported by the United States Department of Education. <sup>1</sup>	The percentage of enrolled students in 2017/18 receiving federal student loans to pay for this program.	The percentage of graduates in 2017/18 who took out federal student loans to pay for this program.	The average amount of federal student loan debt of 2017/18 graduates who took out federal student loans at this institution.
2017	11.2%	0%	n/a	n/a
2018	9.9%	100%	n/a	n/a

<sup>1</sup>The percentage of students who defaulted on their federal student loans is called the Cohort Default Rate (CDR). It shows the percentage of this school's students who were more than 270 days (9 months) behind on their federal student loans within three years of when the first payment was due. This is the most recent CDR reported by the U.S. Department of Education.

Student's Initials: \_\_\_\_\_ Date:



This fact sheet is filed with the Bureau for Private Postsecondary Education. Regardless of any information you may have relating to completion rates, placement rates, starting salaries, or license exam passage rates, this fact sheet contains the information as calculated pursuant to state law.

Any questions a student may have regarding this fact sheet that have not been satisfactorily answered by the institution may be directed to the Bureau for Private Postsecondary Education at 2535 Capitol Oaks Drive, Suite 400, Sacramento, CA 95833, www.bppe.ca.gov, toll-free telephone number (888) 370-7589 or by fax (916) 263-1897.

My signature below certifies that I have read and understand this School Performance Fact Sheet. The School Performance Fact Sheet was reviewed and discussed with a school official prior to signing an enrollment agreement.

Student's Name (print)

**Student's Signature** 

Date

**Advisor's Signature** 

Date



## **Definitions**

- "Number of Students Who Began the Program" means the number of students who began a program who were scheduled to complete the program within 100% of the published program length within the reporting calendar year and excludes all students who cancelled during the cancellation period.
- "Students Available for Graduation" is the number of students who began the program minus the number of students who have died, been incarcerated, or been called to active military duty.
- "Number of On-time Graduates" is the number of students who completed the program within 100% of the published program length within the reporting calendar year.
- "On-time Completion Rate" is the number of on-time graduates divided by the number of students available for graduation.
- "150% Graduates" is the number of students who completed the program within 150% of the program length (includes on-time graduates).
- "150% Completion Rate" is the number of students who completed the program in the reported calendar year within 150% of the published program length, including on-time graduates, divided by the number of students available for graduation.
- "Graduates Available for Employment" means the number of graduates minus the number of graduates unavailable for employment.
- "Graduates Unavailable for Employment" means the graduates who, after graduation, die, become incarcerated, are called to active military duty, are international students that leave the United States or do not have a visa allowing employment in the United States, or are continuing their education in an accredited or bureau-approved postsecondary institution.
- "Graduates Employed in the Field" means graduates who beginning within six months after a student completes the applicable educational program are gainfully employed, whose employment has been reported, and for whom the institution has documented verification of employment. For occupations for which the state requires passing an examination, the six month period begins after the announcement of the examination results for the first examination available after a student completes an applicable educational program.



- "Placement Rate Employed in the Field" is calculated by dividing the number of graduates gainfully employed in the field by the number of graduates available for employment.
- "Number of Graduates Taking Exam" is the number of graduates who took the first available exam in the reported calendar year.
- "First Available Exam Date" is the date for the first available exam after a student completed a program.
- "Passage Rate" is calculated by dividing the number of graduates who passed the exam by the number of graduates who took the reported licensing exam.
- "Number Who Passed First Available Exam" is the number of graduates who took and passed the first available licensing exam after completing the program.
- "Salary" is as reported by graduate or graduate's employer.
- "No Salary Information Reported" is the number of graduates for whom, after making reasonable attempts, the school was not able to obtain salary information.
- "n/a" indicates that information is not available because either the program is too new or the information is not applicable to the program.



# STATE OF CALIFORNIA STUDENT'S RIGHT TO CANCEL

# A signed and dated copy of right to cancel must be attached to the enrollment agreement/graduate registration form of every California resident enrolling at DeVry University.

The Bureau for Private Postsecondary Education (BPPE) requires a full refund will be made to any student who cancels the enrollment agreement and obtains a refund of charges paid through attendance at the first class session, or the seventh day after enrollment, whichever is later.

DeVry's California Buyer's Right to Cancel policy allows students to cancel their enrollment agreement at any time prior to midnight of the tenth business day after signing an enrollment agreement, or through attendance at the first class session, whichever is later, for a return of all monies paid. The application fee will be refunded within 10 business days. To cancel enrollment, submit a signed and dated notice stating the applicant no longer wishes to enroll with the applicant's name and address (required to process the cancellation) to:

#### By mail:

DeVry University 1200 East Diehl Road Naperville, IL 60563 Attn: Customer Service

**By fax:** 630-574-1968

By email: DVUApplicationCancellations@devry.edu

My signature below certifies that I have read and understand the information contained in the California Student's Right to Cancel and that I have received an exact copy.

Student's Name (print)	s Name (print) Student's Signature Date		
Advisor's Signature	Date		



Bachelor of Science in Business Administration

4 years with full-time enrollment 7575 N. Fresno St. Fresno, CA 93720 559-439-8595

www.devry.edu

# SCHOOL PERFORMANCE FACT SHEET: Calendar years 2017 & 2018

**On-Time Completion Rates (Graduation Rates)** (includes data for the two calendar years prior to reporting)

Calendar Year	Number of Students Who Began The Program	Students Available for Graduation	Number of On- Time Graduates	On-Time Completion Rate
2017	85	84	8	10%
2018	82	81	10	12%

Student's Initials: \_\_\_\_\_Date: \_\_\_\_





Calendar Year	Number of Students Who Began Program	Number of Graduates	Graduates Available for Employment	Graduates Employed in the Field	Placement Rate % Employed in the Field
2017	85	8	8	0	0%
2018	82	10	10	0	0%

You may obtain from the institution a list of the employment positions determined to be in the field for which a student received education and training. For undergraduate programs, this information is found within the academic catalog accessible at <u>https://www.devry.edu/d/US\_Catalog.pdf</u>. For graduate programs, this information is found within the academic catalog accessible at <u>https://www.devry.edu/d/US\_Catalog.pdf</u>.

## <u>Gainfully Employed Categories (includes data for the two calendar years prior to reporting)</u>

Calendar Year	Graduates Employed in the Field 20-29 Hours per Week	Graduates Employed in the Field at Least 30 Hours Per Week	Total Graduates Employed in the Field
2017	0	0	0
2018	0	0	0

## Part-Time vs. Full-Time Employment

# Single Position vs. Concurrent Aggregated Position

Calendar Year	Graduates Employed in the Field in a Single Position	Graduates Employed in the Field in Concurrent Aggregated Positions	Total Graduates Employed in the Field
2017	0	0	0
2018	0	0	0



# Self-Employed / Freelance Positions

Calendar Year	Graduates Employed who are Self-Employed or Working Freelance	Total Graduates Employed in the Field
2017	0	0
2018	0	0

# **Institutional Employment**

Calendar Year	Graduates Employed in the Field who are Employed by the Institution, an Employer owned by the Institution, or an employer who Shares Ownership with the Institution.	Total Graduates Employed in the Field
2017	0	0
2018	0	0

Student's Initials: \_\_\_\_\_ Date: \_\_\_\_

Initial only after you have had sufficient time to read and understand the information.

# License Examination Passage Rates (includes data for the two calendar years prior to reporting)

This program does not prepare students for a state licensure examination or this information is not available.

Calendar Year	Number of Graduates	Number of Students Taking Exam	Number Who Passed Exam	Number Who Failed Exam	Passage Rate
2017	n/a	n/a	n/a	n/a	n/a
2018	n/a	n/a	n/a	n/a	n/a

Student's Initials: \_\_\_\_\_ Date: \_\_\_\_\_



#### Salary and Wage Information (includes data for the two calendar years prior to reporting)

Calendar Year	Graduates Available for Employment	Graduates Employed in Field	No Salary Information Reported
2017	8	0	0
2018	10	0	0

#### Annual Salary and Wages Reported for Graduates Employed in the Field

Calendar Year	\$1 - \$20,000	\$20,001 - \$25,000	\$25,001 - \$30,000	\$30,001 - \$35,000	\$35,001 - \$40,000	\$40,001 - \$45,000	\$45,001 - \$50,000
2017	0	0	0	0	0	0	0
2018	0	0	0	0	0	0	0

Calendar Year	\$50,001 - \$55,000	\$55,001 - \$60,000	\$60,001 - \$65,000	\$65,001 - \$70,000	\$70,001 - \$75,000	\$75,000 and Over
2017	0	0	0	0	0	0
2018	0	0	0	0	0	0

A list of sources used to substantiate salary disclosures is available from the school. To obtain this information, please contact a local student support advisor.

Student's Initials:\_\_\_\_\_Date: \_\_\_\_\_

#### Initial only after you have had sufficient time to read and understand the information.

#### Cost of Educational Program

Total charges for the program for students completing on time in 2017: \$79,546 Total charges may be higher for students that do not complete on time.

Total charges for the program for students completing on time in 2018: \$79,706 Total charges may be higher for students that do not complete on time.

Student's Initials: \_\_\_\_\_ Date: \_\_\_\_\_



# **Federal Student Loan Debt**

Calendar Year(s)	Most recent three year cohort default rate, as reported by the United States Department of Education. <sup>1</sup>	The percentage of enrolled students in 2017/18 receiving federal student loans to pay for this program.	The percentage of graduates in 2017/18 who took out federal student loans to pay for this program.	The average amount of federal student loan debt of 2017/18 graduates who took out federal student loans at this institution.
2017	11.2%	85%	60%	\$51,244
2018	9.9%	86%	86%	\$48,649

<sup>1</sup>The percentage of students who defaulted on their federal student loans is called the Cohort Default Rate (CDR). It shows the percentage of this school's students who were more than 270 days (9 months) behind on their federal student loans within three years of when the first payment was due. This is the most recent CDR reported by the U.S. Department of Education.

Student's Initials: \_\_\_\_\_ Date:



This fact sheet is filed with the Bureau for Private Postsecondary Education. Regardless of any information you may have relating to completion rates, placement rates, starting salaries, or license exam passage rates, this fact sheet contains the information as calculated pursuant to state law.

Any questions a student may have regarding this fact sheet that have not been satisfactorily answered by the institution may be directed to the Bureau for Private Postsecondary Education at 2535 Capitol Oaks Drive, Suite 400, Sacramento, CA 95833, www.bppe.ca.gov, toll-free telephone number (888) 370-7589 or by fax (916) 263-1897.

My signature below certifies that I have read and understand this School Performance Fact Sheet. The School Performance Fact Sheet was reviewed and discussed with a school official prior to signing an enrollment agreement.

Student's Name (print)

**Student's Signature** 

Date

**Advisor's Signature** 

Date



## **Definitions**

- "Number of Students Who Began the Program" means the number of students who began a program who were scheduled to complete the program within 100% of the published program length within the reporting calendar year and excludes all students who cancelled during the cancellation period.
- "Students Available for Graduation" is the number of students who began the program minus the number of students who have died, been incarcerated, or been called to active military duty.
- "Number of On-time Graduates" is the number of students who completed the program within 100% of the published program length within the reporting calendar year.
- "On-time Completion Rate" is the number of on-time graduates divided by the number of students available for graduation.
- "150% Graduates" is the number of students who completed the program within 150% of the program length (includes on-time graduates).
- "150% Completion Rate" is the number of students who completed the program in the reported calendar year within 150% of the published program length, including on-time graduates, divided by the number of students available for graduation.
- "Graduates Available for Employment" means the number of graduates minus the number of graduates unavailable for employment.
- "Graduates Unavailable for Employment" means the graduates who, after graduation, die, become incarcerated, are called to active military duty, are international students that leave the United States or do not have a visa allowing employment in the United States, or are continuing their education in an accredited or bureau-approved postsecondary institution.
- "Graduates Employed in the Field" means graduates who beginning within six months after a student completes the applicable educational program are gainfully employed, whose employment has been reported, and for whom the institution has documented verification of employment. For occupations for which the state requires passing an examination, the six month period begins after the announcement of the examination results for the first examination available after a student completes an applicable educational program.



- "Placement Rate Employed in the Field" is calculated by dividing the number of graduates gainfully employed in the field by the number of graduates available for employment.
- "Number of Graduates Taking Exam" is the number of graduates who took the first available exam in the reported calendar year.
- "First Available Exam Date" is the date for the first available exam after a student completed a program.
- "Passage Rate" is calculated by dividing the number of graduates who passed the exam by the number of graduates who took the reported licensing exam.
- "Number Who Passed First Available Exam" is the number of graduates who took and passed the first available licensing exam after completing the program.
- "Salary" is as reported by graduate or graduate's employer.
- "No Salary Information Reported" is the number of graduates for whom, after making reasonable attempts, the school was not able to obtain salary information.
- "n/a" indicates that information is not available because either the program is too new or the information is not applicable to the program.



# STATE OF CALIFORNIA STUDENT'S RIGHT TO CANCEL

# A signed and dated copy of right to cancel must be attached to the enrollment agreement/graduate registration form of every California resident enrolling at DeVry University.

The Bureau for Private Postsecondary Education (BPPE) requires a full refund will be made to any student who cancels the enrollment agreement and obtains a refund of charges paid through attendance at the first class session, or the seventh day after enrollment, whichever is later.

DeVry's California Buyer's Right to Cancel policy allows students to cancel their enrollment agreement at any time prior to midnight of the tenth business day after signing an enrollment agreement, or through attendance at the first class session, whichever is later, for a return of all monies paid. The application fee will be refunded within 10 business days. To cancel enrollment, submit a signed and dated notice stating the applicant no longer wishes to enroll with the applicant's name and address (required to process the cancellation) to:

#### By mail:

DeVry University 1200 East Diehl Road Naperville, IL 60563 Attn: Customer Service

**By fax:** 630-574-1968

By email: DVUApplicationCancellations@devry.edu

My signature below certifies that I have read and understand the information contained in the California Student's Right to Cancel and that I have received an exact copy.

Student's Name (print)	Student's Signature	Date	
Advisor's Signature	Date		



Bachelor of Science in Justice Administration

4 years with full-time enrollment 7575 N. Fresno St. Fresno, CA 93720 559-439-8595

www.devry.edu

# SCHOOL PERFORMANCE FACT SHEET: Calendar years 2017 & 2018

**On-Time Completion Rates (Graduation Rates)** (includes data for the two calendar years prior to reporting)

Calendar Year	Number of Students Who Began The Program	Students Available for Graduation	Number of On- Time Graduates	On-Time Completion Rate
2017	12	12	1	8%
2018	8	8	2	25%

Student's Initials: \_\_\_\_\_Date: \_\_\_\_



#### Job Placement Rates (includes data for the two calendar years prior to reporting)

Calendar Year	Number of Students Who Began Program	Number of Graduates	Graduates Available for Employment	Graduates Employed in the Field	Placement Rate % Employed in the Field
2017	12	1	1	0	0%
2018	8	2	2	0	0%

You may obtain from the institution a list of the employment positions determined to be in the field for which a student received education and training. For undergraduate programs, this information is found within the academic catalog accessible at <u>https://www.devry.edu/d/US\_Catalog.pdf</u>. For graduate programs, this information is found within the academic catalog accessible at <u>https://www.devry.edu/d/US\_Catalog.pdf</u>.

#### **<u>Gainfully Employed Categories</u>** (includes data for the two calendar years prior to reporting)

Calendar Year	Graduates Employed in the Field 20-29 Hours per Week	Graduates Employed in the Field at Least 30 Hours Per Week	Total Graduates Employed in the Field
2017	0	0	0
2018	0	0	0

#### Part-Time vs. Full-Time Employment

# Single Position vs. Concurrent Aggregated Position

Calendar Year	Graduates Employed in the Field in a Single Position	Graduates Employed in the Field in Concurrent Aggregated Positions	Total Graduates Employed in the Field
2017	0	0	0
2018	0	0	0



# Self-Employed / Freelance Positions

Calendar Year	Graduates Employed who are Self-Employed or Working Freelance	Total Graduates Employed in the Field
2017	0	0
2018	0	0

# **Institutional Employment**

Calendar Year	Graduates Employed in the Field who are Employed by the Institution, an Employer owned by the Institution, or an employer who Shares Ownership with the Institution.	Total Graduates Employed in the Field
2017	0	0
2018	0	0

Student's Initials: \_\_\_\_\_ Date: \_\_\_\_

Initial only after you have had sufficient time to read and understand the information.

# License Examination Passage Rates (includes data for the two calendar years prior to reporting)

This program does not prepare students for a state licensure examination or this information is not available.

Calendar Year	Number of Graduates	Number of Students Taking Exam	Number Who Passed Exam	Number Who Failed Exam	Passage Rate
2017	n/a	n/a	n/a	n/a	n/a
2018	n/a	n/a	n/a	n/a	n/a

Student's Initials: \_\_\_\_\_ Date: \_\_\_\_\_



#### Salary and Wage Information (includes data for the two calendar years prior to reporting)

Calendar Year	Graduates Available for Employment	Graduates Employed in Field	No Salary Information Reported
2017	1	0	0
2018	2	0	0

#### Annual Salary and Wages Reported for Graduates Employed in the Field

Calendar Year	\$1 - \$20,000	\$20,001 - \$25,000	\$25,001 - \$30,000	\$30,001 - \$35,000	\$35,001 - \$40,000	\$40,001 - \$45,000	\$45,001 - \$50,000
2017	0	0	0	0	0	0	0
2018	0	0	0	0	0	0	0

Calendar Year	\$50,001 - \$55,000	\$55,001 - \$60,000	\$60,001 - \$65,000	\$65,001 - \$70,000	\$70,001 - \$75,000	\$75,000 and Over
2017	0	0	0	0	0	0
2018	0	0	0	0	0	0

A list of sources used to substantiate salary disclosures is available from the school. To obtain this information, please contact a local student support advisor.

Student's Initials:\_\_\_\_\_Date: \_\_\_\_\_

#### Initial only after you have had sufficient time to read and understand the information.

#### Cost of Educational Program

Total charges for the program for students completing on time in 2017: \$78,328 Total charges may be higher for students that do not complete on time.

Total charges for the program for students completing on time in 2018: \$78,488 Total charges may be higher for students that do not complete on time.

Student's Initials:\_\_\_\_\_Date: \_\_\_\_\_



# **Federal Student Loan Debt**

Calendar Year(s)	Most recent three year cohort default rate, as reported by the United States Department of Education. <sup>1</sup>	The percentage of enrolled students in 2017/18 receiving federal student loans to pay for this program.	The percentage of graduates in 2017/18 who took out federal student loans to pay for this program.	The average amount of federal student loan debt of 2017/18 graduates who took out federal student loans at this institution.
2017	11.2%	79%	100%	\$44,665
2018	9.9%	86%	100%	\$67,140

<sup>1</sup>The percentage of students who defaulted on their federal student loans is called the Cohort Default Rate (CDR). It shows the percentage of this school's students who were more than 270 days (9 months) behind on their federal student loans within three years of when the first payment was due. This is the most recent CDR reported by the U.S. Department of Education.

Student's Initials: \_\_\_\_\_ Date:



This fact sheet is filed with the Bureau for Private Postsecondary Education. Regardless of any information you may have relating to completion rates, placement rates, starting salaries, or license exam passage rates, this fact sheet contains the information as calculated pursuant to state law.

Any questions a student may have regarding this fact sheet that have not been satisfactorily answered by the institution may be directed to the Bureau for Private Postsecondary Education at 2535 Capitol Oaks Drive, Suite 400, Sacramento, CA 95833, www.bppe.ca.gov, toll-free telephone number (888) 370-7589 or by fax (916) 263-1897.

My signature below certifies that I have read and understand this School Performance Fact Sheet. The School Performance Fact Sheet was reviewed and discussed with a school official prior to signing an enrollment agreement.

Student's Name (print)

**Student's Signature** 

Date

**Advisor's Signature** 

Date



## **Definitions**

- "Number of Students Who Began the Program" means the number of students who began a program who were scheduled to complete the program within 100% of the published program length within the reporting calendar year and excludes all students who cancelled during the cancellation period.
- "Students Available for Graduation" is the number of students who began the program minus the number of students who have died, been incarcerated, or been called to active military duty.
- "Number of On-time Graduates" is the number of students who completed the program within 100% of the published program length within the reporting calendar year.
- "On-time Completion Rate" is the number of on-time graduates divided by the number of students available for graduation.
- "150% Graduates" is the number of students who completed the program within 150% of the program length (includes on-time graduates).
- "150% Completion Rate" is the number of students who completed the program in the reported calendar year within 150% of the published program length, including on-time graduates, divided by the number of students available for graduation.
- "Graduates Available for Employment" means the number of graduates minus the number of graduates unavailable for employment.
- "Graduates Unavailable for Employment" means the graduates who, after graduation, die, become incarcerated, are called to active military duty, are international students that leave the United States or do not have a visa allowing employment in the United States, or are continuing their education in an accredited or bureau-approved postsecondary institution.
- "Graduates Employed in the Field" means graduates who beginning within six months after a student completes the applicable educational program are gainfully employed, whose employment has been reported, and for whom the institution has documented verification of employment. For occupations for which the state requires passing an examination, the six month period begins after the announcement of the examination results for the first examination available after a student completes an applicable educational program.



- "Placement Rate Employed in the Field" is calculated by dividing the number of graduates gainfully employed in the field by the number of graduates available for employment.
- "Number of Graduates Taking Exam" is the number of graduates who took the first available exam in the reported calendar year.
- "First Available Exam Date" is the date for the first available exam after a student completed a program.
- "Passage Rate" is calculated by dividing the number of graduates who passed the exam by the number of graduates who took the reported licensing exam.
- "Number Who Passed First Available Exam" is the number of graduates who took and passed the first available licensing exam after completing the program.
- "Salary" is as reported by graduate or graduate's employer.
- "No Salary Information Reported" is the number of graduates for whom, after making reasonable attempts, the school was not able to obtain salary information.
- "n/a" indicates that information is not available because either the program is too new or the information is not applicable to the program.



# STATE OF CALIFORNIA STUDENT'S RIGHT TO CANCEL

# A signed and dated copy of right to cancel must be attached to the enrollment agreement/graduate registration form of every California resident enrolling at DeVry University.

The Bureau for Private Postsecondary Education (BPPE) requires a full refund will be made to any student who cancels the enrollment agreement and obtains a refund of charges paid through attendance at the first class session, or the seventh day after enrollment, whichever is later.

DeVry's California Buyer's Right to Cancel policy allows students to cancel their enrollment agreement at any time prior to midnight of the tenth business day after signing an enrollment agreement, or through attendance at the first class session, whichever is later, for a return of all monies paid. The application fee will be refunded within 10 business days. To cancel enrollment, submit a signed and dated notice stating the applicant no longer wishes to enroll with the applicant's name and address (required to process the cancellation) to:

#### By mail:

DeVry University 1200 East Diehl Road Naperville, IL 60563 Attn: Customer Service

**By fax:** 630-574-1968

By email: DVUApplicationCancellations@devry.edu

My signature below certifies that I have read and understand the information contained in the California Student's Right to Cancel and that I have received an exact copy.

Student's Name (print)	Student's Signature	Date	
Advisor's Signature	Date		



Bachelor of Science in Management 4 years with full-time enrollment 7575 N. Fresno St. Fresno, CA 93720 559-439-8595

www.devry.edu

# SCHOOL PERFORMANCE FACT SHEET: Calendar years 2017 & 2018

**On-Time Completion Rates (Graduation Rates)** (includes data for the two calendar years prior to reporting)

Calendar Year	Number of Students Who Began The Program	Students Available for Graduation	Number of On- Time Graduates	On-Time Completion Rate
2017	4	4	2	50%
2018	5	5	2	40%

Student's Initials: \_\_\_\_\_Date: \_\_\_\_



#### Job Placement Rates (includes data for the two calendar years prior to reporting)

Calendar Year	Number of Students Who Began Program	Number of Graduates	Graduates Available for Employment	Graduates Employed in the Field	Placement Rate % Employed in the Field
2017	4	2	2	0	0%
2018	5	2	2	0	0%

You may obtain from the institution a list of the employment positions determined to be in the field for which a student received education and training. For undergraduate programs, this information is found within the academic catalog accessible at <u>https://www.devry.edu/d/US\_Catalog.pdf</u>. For graduate programs, this information is found within the academic catalog accessible at <u>https://www.devry.edu/d/US\_Catalog.pdf</u>.

#### **<u>Gainfully Employed Categories</u>** (includes data for the two calendar years prior to reporting)

Calendar Year	Graduates Employed in the Field 20-29 Hours per Week	Graduates Employed in the Field at Least 30 Hours Per Week	Total Graduates Employed in the Field
2017	0	0	0
2018	0	0	0

#### Part-Time vs. Full-Time Employment

# Single Position vs. Concurrent Aggregated Position

Calendar Year	Graduates Employed in the Field in a Single Position	Graduates Employed in the Field in Concurrent Aggregated Positions	Total Graduates Employed in the Field
2017	0	0	0
2018	0	0	0



# Self-Employed / Freelance Positions

Calendar Year	Graduates Employed who are Self-Employed or Working Freelance	Total Graduates Employed in the Field
2017	0	0
2018	0	0

# **Institutional Employment**

Calendar Year	Graduates Employed in the Field who are Employed by the Institution, an Employer owned by the Institution, or an employer who Shares Ownership with the Institution.	Total Graduates Employed in the Field
2017	0	0
2018	0	0

Student's Initials: \_\_\_\_\_ Date: \_\_\_\_

Initial only after you have had sufficient time to read and understand the information.

# License Examination Passage Rates (includes data for the two calendar years prior to reporting)

This program does not prepare students for a state licensure examination or this information is not available.

Calendar Year	Number of Graduates	Number of Students Taking Exam	Number Who Passed Exam	Number Who Failed Exam	Passage Rate
2017	n/a	n/a	n/a	n/a	n/a
2018	n/a	n/a	n/a	n/a	n/a

Student's Initials: \_\_\_\_\_ Date: \_\_\_\_\_



#### Salary and Wage Information (includes data for the two calendar years prior to reporting)

Calendar Year	Graduates Available for Employment	Graduates Employed in Field	No Salary Information Reported
2017	2	0	0
2018	2	0	0

#### Annual Salary and Wages Reported for Graduates Employed in the Field

Calendar Year	\$1 - \$20,000	\$20,001 - \$25,000	\$25,001 - \$30,000	\$30,001 - \$35,000	\$35,001 - \$40,000	\$40,001 - \$45,000	\$45,001 - \$50,000
2017	0	0	0	0	0	0	0
2018	0	0	0	0	0	0	0

Calendar Year	\$50,001 - \$55,000	\$55,001 - \$60,000	\$60,001 - \$65,000	\$65,001 - \$70,000	\$70,001 - \$75,000	\$75,000 and Over
2017	0	0	0	0	0	0
2018	0	0	0	0	0	0

A list of sources used to substantiate salary disclosures is available from the school. To obtain this information, please contact a local student support advisor.

Student's Initials:\_\_\_\_\_Date: \_\_\_\_\_

#### Initial only after you have had sufficient time to read and understand the information.

#### Cost of Educational Program

Total charges for the program for students completing on time in 2017: \$63,444 Total charges may be higher for students that do not complete on time.

Total charges for the program for students completing on time in 2018: \$64,824 Total charges may be higher for students that do not complete on time.

Student's Initials: \_\_\_\_\_ Date: \_\_\_\_\_



# **Federal Student Loan Debt**

Calendar Year(s)	Most recent three year cohort default rate, as reported by the United States Department of Education. <sup>1</sup>	The percentage of enrolled students in 2017/18 receiving federal student loans to pay for this program.	The percentage of graduates in 2017/18 who took out federal student loans to pay for this program.	The average amount of federal student loan debt of 2017/18 graduates who took out federal student loans at this institution.
2017	11.2%	83%	100%	\$50,529
2018	9.9%	62%	100%	\$48,908

<sup>1</sup>The percentage of students who defaulted on their federal student loans is called the Cohort Default Rate (CDR). It shows the percentage of this school's students who were more than 270 days (9 months) behind on their federal student loans within three years of when the first payment was due. This is the most recent CDR reported by the U.S. Department of Education.

Student's Initials: \_\_\_\_\_ Date:



This fact sheet is filed with the Bureau for Private Postsecondary Education. Regardless of any information you may have relating to completion rates, placement rates, starting salaries, or license exam passage rates, this fact sheet contains the information as calculated pursuant to state law.

Any questions a student may have regarding this fact sheet that have not been satisfactorily answered by the institution may be directed to the Bureau for Private Postsecondary Education at 2535 Capitol Oaks Drive, Suite 400, Sacramento, CA 95833, www.bppe.ca.gov, toll-free telephone number (888) 370-7589 or by fax (916) 263-1897.

My signature below certifies that I have read and understand this School Performance Fact Sheet. The School Performance Fact Sheet was reviewed and discussed with a school official prior to signing an enrollment agreement.

Student's Name (print)

**Student's Signature** 

Date

**Advisor's Signature** 

Date



## **Definitions**

- "Number of Students Who Began the Program" means the number of students who began a program who were scheduled to complete the program within 100% of the published program length within the reporting calendar year and excludes all students who cancelled during the cancellation period.
- "Students Available for Graduation" is the number of students who began the program minus the number of students who have died, been incarcerated, or been called to active military duty.
- "Number of On-time Graduates" is the number of students who completed the program within 100% of the published program length within the reporting calendar year.
- "On-time Completion Rate" is the number of on-time graduates divided by the number of students available for graduation.
- "150% Graduates" is the number of students who completed the program within 150% of the program length (includes on-time graduates).
- "150% Completion Rate" is the number of students who completed the program in the reported calendar year within 150% of the published program length, including on-time graduates, divided by the number of students available for graduation.
- "Graduates Available for Employment" means the number of graduates minus the number of graduates unavailable for employment.
- "Graduates Unavailable for Employment" means the graduates who, after graduation, die, become incarcerated, are called to active military duty, are international students that leave the United States or do not have a visa allowing employment in the United States, or are continuing their education in an accredited or bureau-approved postsecondary institution.
- "Graduates Employed in the Field" means graduates who beginning within six months after a student completes the applicable educational program are gainfully employed, whose employment has been reported, and for whom the institution has documented verification of employment. For occupations for which the state requires passing an examination, the six month period begins after the announcement of the examination results for the first examination available after a student completes an applicable educational program.



- "Placement Rate Employed in the Field" is calculated by dividing the number of graduates gainfully employed in the field by the number of graduates available for employment.
- "Number of Graduates Taking Exam" is the number of graduates who took the first available exam in the reported calendar year.
- "First Available Exam Date" is the date for the first available exam after a student completed a program.
- "Passage Rate" is calculated by dividing the number of graduates who passed the exam by the number of graduates who took the reported licensing exam.
- "Number Who Passed First Available Exam" is the number of graduates who took and passed the first available licensing exam after completing the program.
- "Salary" is as reported by graduate or graduate's employer.
- "No Salary Information Reported" is the number of graduates for whom, after making reasonable attempts, the school was not able to obtain salary information.
- "n/a" indicates that information is not available because either the program is too new or the information is not applicable to the program.



# STATE OF CALIFORNIA STUDENT'S RIGHT TO CANCEL

# A signed and dated copy of right to cancel must be attached to the enrollment agreement/graduate registration form of every California resident enrolling at DeVry University.

The Bureau for Private Postsecondary Education (BPPE) requires a full refund will be made to any student who cancels the enrollment agreement and obtains a refund of charges paid through attendance at the first class session, or the seventh day after enrollment, whichever is later.

DeVry's California Buyer's Right to Cancel policy allows students to cancel their enrollment agreement at any time prior to midnight of the tenth business day after signing an enrollment agreement, or through attendance at the first class session, whichever is later, for a return of all monies paid. The application fee will be refunded within 10 business days. To cancel enrollment, submit a signed and dated notice stating the applicant no longer wishes to enroll with the applicant's name and address (required to process the cancellation) to:

#### By mail:

DeVry University 1200 East Diehl Road Naperville, IL 60563 Attn: Customer Service

**By fax:** 630-574-1968

By email: DVUApplicationCancellations@devry.edu

My signature below certifies that I have read and understand the information contained in the California Student's Right to Cancel and that I have received an exact copy.

Student's Name (print)	Student's Signature	Date	
Advisor's Signature	Date		



Bachelor of Science in Technical Management

4 years with full-time enrollment 7575 N. Fresno St. Fresno, CA 93720 559-439-8595

www.devry.edu

# SCHOOL PERFORMANCE FACT SHEET: Calendar years 2017 & 2018

**On-Time Completion Rates (Graduation Rates)** (includes data for the two calendar years prior to reporting)

Calendar Year	Number of Students Who Began The Program	Students Available for Graduation	Number of On- Time Graduates	On-Time Completion Rate
2017	143	143	55	38%
2018	109	108	43	40%

Student's Initials: \_\_\_\_\_Date: \_\_\_\_



Calendar Year	Number of Students Who Began Program	Number of Graduates	Graduates Available for Employment	Graduates Employed in the Field	Placement Rate % Employed in the Field
2017	143	55	55	0	0%
2018	109	43	43	0	0%

Job Placement Rates (includes data for the two calendar years prior to reporting)

You may obtain from the institution a list of the employment positions determined to be in the field for which a student received education and training. For undergraduate programs, this information is found within the academic catalog accessible at <a href="https://www.devry.edu/d/US\_Catalog.pdf">https://www.devry.edu/d/US\_Catalog.pdf</a>. For graduate programs, this information is found within the academic catalog accessible at <a href="https://www.devry.edu/d/US\_Catalog.pdf">https://www.devry.edu/d/US\_Catalog.pdf</a>.

### <u>Gainfully Employed Categories (includes data for the two calendar years prior to reporting)</u>

Calendar Year	Graduates Employed in the Field 20-29 Hours per Week	Graduates Employed in the Field at Least 30 Hours Per Week	Total Graduates Employed in the Field
2017	0	0	0
2018	0	0	0

Part-Time vs. Full-Time Employment

# Single Position vs. Concurrent Aggregated Position

Calendar Year	Graduates Employed in the Field in a Single Position	Graduates Employed in the Field in Concurrent Aggregated Positions	Total Graduates Employed in the Field
2017	0	0	0
2018	0	0	0



# Self-Employed / Freelance Positions

Calendar Year	Graduates Employed who are Self-Employed or Working Freelance	Total Graduates Employed in the Field
2017	0	0
2018	0	0

# **Institutional Employment**

Calendar Year	Graduates Employed in the Field who are Employed by the Institution, an Employer owned by the Institution, or an employer who Shares Ownership with the Institution.	Total Graduates Employed in the Field
2017	0	0
2018	0	0

Student's Initials: \_\_\_\_\_ Date: \_\_\_\_

Initial only after you have had sufficient time to read and understand the information.

# License Examination Passage Rates (includes data for the two calendar years prior to reporting)

This program does not prepare students for a state licensure examination or this information is not available.

Calendar Year	Number of Graduates	Number of Students Taking Exam	Number Who Passed Exam	Number Who Failed Exam	Passage Rate
2017	n/a	n/a	n/a	n/a	n/a
2018	n/a	n/a	n/a	n/a	n/a

Student's Initials: \_\_\_\_\_ Date: \_\_\_\_\_



#### Salary and Wage Information (includes data for the two calendar years prior to reporting)

Calendar Year	Graduates Available for Employment	Graduates Employed in Field	No Salary Information Reported
2017	55	0	0
2018	43	0	0

#### Annual Salary and Wages Reported for Graduates Employed in the Field

Calendar Year	\$1 - \$20,000	\$20,001 - \$25,000	\$25,001 - \$30,000	\$30,001 - \$35,000	\$35,001 - \$40,000	\$40,001 - \$45,000	\$45,001 - \$50,000
2017	0	0	0	0	0	0	0
2018	0	0	0	0	0	0	0

Calendar Year	\$50,001 - \$55,000	\$55,001 - \$60,000	\$60,001 - \$65,000	\$65,001 - \$70,000	\$70,001 - \$75,000	\$75,000 and Over
2017	0	0	0	0	0	0
2018	0	0	0	0	0	0

A list of sources used to substantiate salary disclosures is available from the school. To obtain this information, please contact a local student support advisor.

Student's Initials:\_\_\_\_\_Date: \_\_\_\_\_

#### Initial only after you have had sufficient time to read and understand the information.

#### Cost of Educational Program

Total charges for the program for students completing on time in 2017: \$63,444 Total charges may be higher for students that do not complete on time.

Total charges for the program for students completing on time in 2018: \$64,824 Total charges may be higher for students that do not complete on time.

Student's Initials: \_\_\_\_\_ Date: \_\_\_\_\_



# **Federal Student Loan Debt**

Calendar Year(s)	Most recent three year cohort default rate, as reported by the United States Department of Education. <sup>1</sup>	The percentage of enrolled students in 2017/18 receiving federal student loans to pay for this program.	The percentage of graduates in 2017/18 who took out federal student loans to pay for this program.	The average amount of federal student loan debt of 2017/18 graduates who took out federal student loans at this institution.
2017	11.2%	83%	96%	\$31,152
2018	9.9%	82%	87%	\$27,889

<sup>1</sup>The percentage of students who defaulted on their federal student loans is called the Cohort Default Rate (CDR). It shows the percentage of this school's students who were more than 270 days (9 months) behind on their federal student loans within three years of when the first payment was due. This is the most recent CDR reported by the U.S. Department of Education.

Student's Initials: \_\_\_\_\_ Date:



This fact sheet is filed with the Bureau for Private Postsecondary Education. Regardless of any information you may have relating to completion rates, placement rates, starting salaries, or license exam passage rates, this fact sheet contains the information as calculated pursuant to state law.

Any questions a student may have regarding this fact sheet that have not been satisfactorily answered by the institution may be directed to the Bureau for Private Postsecondary Education at 2535 Capitol Oaks Drive, Suite 400, Sacramento, CA 95833, www.bppe.ca.gov, toll-free telephone number (888) 370-7589 or by fax (916) 263-1897.

My signature below certifies that I have read and understand this School Performance Fact Sheet. The School Performance Fact Sheet was reviewed and discussed with a school official prior to signing an enrollment agreement.

Student's Name (print)

**Student's Signature** 

Date

**Advisor's Signature** 

Date



## **Definitions**

- "Number of Students Who Began the Program" means the number of students who began a program who were scheduled to complete the program within 100% of the published program length within the reporting calendar year and excludes all students who cancelled during the cancellation period.
- "Students Available for Graduation" is the number of students who began the program minus the number of students who have died, been incarcerated, or been called to active military duty.
- "Number of On-time Graduates" is the number of students who completed the program within 100% of the published program length within the reporting calendar year.
- "On-time Completion Rate" is the number of on-time graduates divided by the number of students available for graduation.
- "150% Graduates" is the number of students who completed the program within 150% of the program length (includes on-time graduates).
- "150% Completion Rate" is the number of students who completed the program in the reported calendar year within 150% of the published program length, including on-time graduates, divided by the number of students available for graduation.
- "Graduates Available for Employment" means the number of graduates minus the number of graduates unavailable for employment.
- "Graduates Unavailable for Employment" means the graduates who, after graduation, die, become incarcerated, are called to active military duty, are international students that leave the United States or do not have a visa allowing employment in the United States, or are continuing their education in an accredited or bureau-approved postsecondary institution.
- "Graduates Employed in the Field" means graduates who beginning within six months after a student completes the applicable educational program are gainfully employed, whose employment has been reported, and for whom the institution has documented verification of employment. For occupations for which the state requires passing an examination, the six month period begins after the announcement of the examination results for the first examination available after a student completes an applicable educational program.



- "Placement Rate Employed in the Field" is calculated by dividing the number of graduates gainfully employed in the field by the number of graduates available for employment.
- "Number of Graduates Taking Exam" is the number of graduates who took the first available exam in the reported calendar year.
- "First Available Exam Date" is the date for the first available exam after a student completed a program.
- "Passage Rate" is calculated by dividing the number of graduates who passed the exam by the number of graduates who took the reported licensing exam.
- "Number Who Passed First Available Exam" is the number of graduates who took and passed the first available licensing exam after completing the program.
- "Salary" is as reported by graduate or graduate's employer.
- "No Salary Information Reported" is the number of graduates for whom, after making reasonable attempts, the school was not able to obtain salary information.
- "n/a" indicates that information is not available because either the program is too new or the information is not applicable to the program.



# STATE OF CALIFORNIA STUDENT'S RIGHT TO CANCEL

# A signed and dated copy of right to cancel must be attached to the enrollment agreement/graduate registration form of every California resident enrolling at DeVry University.

The Bureau for Private Postsecondary Education (BPPE) requires a full refund will be made to any student who cancels the enrollment agreement and obtains a refund of charges paid through attendance at the first class session, or the seventh day after enrollment, whichever is later.

DeVry's California Buyer's Right to Cancel policy allows students to cancel their enrollment agreement at any time prior to midnight of the tenth business day after signing an enrollment agreement, or through attendance at the first class session, whichever is later, for a return of all monies paid. The application fee will be refunded within 10 business days. To cancel enrollment, submit a signed and dated notice stating the applicant no longer wishes to enroll with the applicant's name and address (required to process the cancellation) to:

#### By mail:

DeVry University 1200 East Diehl Road Naperville, IL 60563 Attn: Customer Service

**By fax:** 630-574-1968

By email: DVUApplicationCancellations@devry.edu

My signature below certifies that I have read and understand the information contained in the California Student's Right to Cancel and that I have received an exact copy.

Student's Name (print)	Student's Signature	Date	
Advisor's Signature	Date		



Bachelor of Science in Computer Information Systems

4 years with full-time enrollment 7575 N. Fresno St. Fresno, CA 93720 559-739-8595

www.devry.edu

# SCHOOL PERFORMANCE FACT SHEET: Calendar years 2017 & 2018

**On-Time Completion Rates (Graduation Rates)** (includes data for the two calendar years prior to reporting)

Calendar Year	Number of Students Who Began The Program	Students Available for Graduation	Number of On- Time Graduates	On-Time Completion Rate
2017	23	22	2	9%
2018	26	26	1	4%

Student's Initials: \_\_\_\_\_Date: \_\_\_\_



#### Job Placement Rates (includes data for the two calendar years prior to reporting)

Calendar Year	Number of Students Who Began Program	Number of Graduates	Graduates Available for Employment	Graduates Employed in the Field	Placement Rate % Employed in the Field
2017	23	2	2	0	0%
2018	26	1	1	0	0%

You may obtain from the institution a list of the employment positions determined to be in the field for which a student received education and training. For undergraduate programs, this information is found within the academic catalog accessible at <u>https://www.devry.edu/d/US\_Catalog.pdf</u>. For graduate programs, this information is found within the academic catalog accessible at <u>https://www.devry.edu/d/US\_Catalog.pdf</u>.

### **<u>Gainfully Employed Categories</u>** (includes data for the two calendar years prior to reporting)

Calendar Year	Graduates Employed in the Field 20-29 Hours per Week	Graduates Employed in the Field at Least 30 Hours Per Week	Total Graduates Employed in the Field
2017	0	0	0
2018	0	0	0

#### Part-Time vs. Full-Time Employment

### Single Position vs. Concurrent Aggregated Position

Calendar Year	Graduates Employed in the Field in a Single Position	Graduates Employed in the Field in Concurrent Aggregated Positions	Total Graduates Employed in the Field
2017	0	0	0
2018	0	0	0



# Self-Employed / Freelance Positions

Calendar Year	Graduates Employed who are Self-Employed or Working Freelance	Total Graduates Employed in the Field
2017	0	0
2018	0	0

# **Institutional Employment**

Calendar Year	Graduates Employed in the Field who are Employed by the Institution, an Employer owned by the Institution, or an employer who Shares Ownership with the Institution.	Total Graduates Employed in the Field
2017	0	0
2018	0	0

Student's Initials: \_\_\_\_\_ Date: \_\_\_\_

Initial only after you have had sufficient time to read and understand the information.

# License Examination Passage Rates (includes data for the two calendar years prior to reporting)

This program does not prepare students for a state licensure examination or this information is not available.

Calendar Year	Number of Graduates	Number of Students Taking Exam	Number Who Passed Exam	Number Who Failed Exam	Passage Rate
2017	n/a	n/a	n/a	n/a	n/a
2018	n/a	n/a	n/a	n/a	n/a

Student's Initials: \_\_\_\_\_ Date: \_\_\_\_\_



### Salary and Wage Information (includes data for the two calendar years prior to reporting)

Calendar Year	Graduates Available for Employment	Graduates Employed in Field	No Salary Information Reported
2017	2	0	0
2018	1	0	0

#### Annual Salary and Wages Reported for Graduates Employed in the Field

Calendar Year	\$1 - \$20,000	\$20,001 - \$25,000	\$25,001 - \$30,000	\$30,001 - \$35,000	\$35,001 - \$40,000	\$40,001 - \$45,000	\$45,001 - \$50,000
2017	0	0	0	0	0	0	0
2018	0	0	0	0	0	0	0

Calendar Year	\$50,001 - \$55,000	\$55,001 - \$60,000	\$60,001 - \$65,000	\$65,001 - \$70,000	\$70,001 - \$75,000	\$75,000 and Over
2017	0	0	0	0	0	0
2018	0	0	0	0	0	0

A list of sources used to substantiate salary disclosures is available from the school. To obtain this information, please contact a local student support advisor.

Student's Initials:\_\_\_\_\_Date: \_\_\_\_\_

#### Initial only after you have had sufficient time to read and understand the information.

#### Cost of Educational Program

Total charges for the program for students completing on time in 2017: \$64,418 Total charges may be higher for students that do not complete on time.

Total charges for the program for students completing on time in 2018: \$65,818 Total charges may be higher for students that do not complete on time.

Student's Initials:\_\_\_\_\_Date: \_\_\_\_\_



# **Federal Student Loan Debt**

Calendar Year(s)	Most recent three year cohort default rate, as reported by the United States Department of Education. <sup>1</sup>	The percentage of enrolled students in 2017/18 receiving federal student loans to pay for this program.	The percentage of graduates in 2017/18 who took out federal student loans to pay for this program.	The average amount of federal student loan debt of 2017/18 graduates who took out federal student loans at this institution.
2017	11.2%	100%	0%	\$0
2018	9.9%	57%	100%	\$41,069

<sup>1</sup>The percentage of students who defaulted on their federal student loans is called the Cohort Default Rate (CDR). It shows the percentage of this school's students who were more than 270 days (9 months) behind on their federal student loans within three years of when the first payment was due. This is the most recent CDR reported by the U.S. Department of Education.

Student's Initials: \_\_\_\_\_ Date:



This fact sheet is filed with the Bureau for Private Postsecondary Education. Regardless of any information you may have relating to completion rates, placement rates, starting salaries, or license exam passage rates, this fact sheet contains the information as calculated pursuant to state law.

Any questions a student may have regarding this fact sheet that have not been satisfactorily answered by the institution may be directed to the Bureau for Private Postsecondary Education at 2535 Capitol Oaks Drive, Suite 400, Sacramento, CA 95833, www.bppe.ca.gov, toll-free telephone number (888) 370-7589 or by fax (916) 263-1897.

My signature below certifies that I have read and understand this School Performance Fact Sheet. The School Performance Fact Sheet was reviewed and discussed with a school official prior to signing an enrollment agreement.

Student's Name (print)

**Student's Signature** 

Date

**Advisor's Signature** 

Date



## **Definitions**

- "Number of Students Who Began the Program" means the number of students who began a program who were scheduled to complete the program within 100% of the published program length within the reporting calendar year and excludes all students who cancelled during the cancellation period.
- "Students Available for Graduation" is the number of students who began the program minus the number of students who have died, been incarcerated, or been called to active military duty.
- "Number of On-time Graduates" is the number of students who completed the program within 100% of the published program length within the reporting calendar year.
- "On-time Completion Rate" is the number of on-time graduates divided by the number of students available for graduation.
- "150% Graduates" is the number of students who completed the program within 150% of the program length (includes on-time graduates).
- "150% Completion Rate" is the number of students who completed the program in the reported calendar year within 150% of the published program length, including on-time graduates, divided by the number of students available for graduation.
- "Graduates Available for Employment" means the number of graduates minus the number of graduates unavailable for employment.
- "Graduates Unavailable for Employment" means the graduates who, after graduation, die, become incarcerated, are called to active military duty, are international students that leave the United States or do not have a visa allowing employment in the United States, or are continuing their education in an accredited or bureau-approved postsecondary institution.
- "Graduates Employed in the Field" means graduates who beginning within six months after a student completes the applicable educational program are gainfully employed, whose employment has been reported, and for whom the institution has documented verification of employment. For occupations for which the state requires passing an examination, the six month period begins after the announcement of the examination results for the first examination available after a student completes an applicable educational program.



- "Placement Rate Employed in the Field" is calculated by dividing the number of graduates gainfully employed in the field by the number of graduates available for employment.
- "Number of Graduates Taking Exam" is the number of graduates who took the first available exam in the reported calendar year.
- "First Available Exam Date" is the date for the first available exam after a student completed a program.
- "Passage Rate" is calculated by dividing the number of graduates who passed the exam by the number of graduates who took the reported licensing exam.
- "Number Who Passed First Available Exam" is the number of graduates who took and passed the first available licensing exam after completing the program.
- "Salary" is as reported by graduate or graduate's employer.
- "No Salary Information Reported" is the number of graduates for whom, after making reasonable attempts, the school was not able to obtain salary information.
- "n/a" indicates that information is not available because either the program is too new or the information is not applicable to the program.



# STATE OF CALIFORNIA STUDENT'S RIGHT TO CANCEL

# A signed and dated copy of right to cancel must be attached to the enrollment agreement/graduate registration form of every California resident enrolling at DeVry University.

The Bureau for Private Postsecondary Education (BPPE) requires a full refund will be made to any student who cancels the enrollment agreement and obtains a refund of charges paid through attendance at the first class session, or the seventh day after enrollment, whichever is later.

DeVry's California Buyer's Right to Cancel policy allows students to cancel their enrollment agreement at any time prior to midnight of the tenth business day after signing an enrollment agreement, or through attendance at the first class session, whichever is later, for a return of all monies paid. The application fee will be refunded within 10 business days. To cancel enrollment, submit a signed and dated notice stating the applicant no longer wishes to enroll with the applicant's name and address (required to process the cancellation) to:

#### By mail:

DeVry University 1200 East Diehl Road Naperville, IL 60563 Attn: Customer Service

**By fax:** 630-574-1968

By email: DVUApplicationCancellations@devry.edu

My signature below certifies that I have read and understand the information contained in the California Student's Right to Cancel and that I have received an exact copy.

Student's Name (print)	Student's Signature	Date	
Advisor's Signature	Date		



Bachelor of Science in Network and Communications Management

4 years with full-time enrollment7575 N. Fresno St.Fresno, CA 93720559-439-8595

www.devry.edu

# SCHOOL PERFORMANCE FACT SHEET: Calendar years 2017 & 2018

**On-Time Completion Rates (Graduation Rates)** (includes data for the two calendar years prior to reporting)

Calendar Year	Number of Students Who Began The Program	Students Available for Graduation	Number of On- Time Graduates	On-Time Completion Rate
2017	14	14	6	43%
2018	16	16	4	25%

Student's Initials:\_\_\_\_\_Date: \_\_\_\_



#### Job Placement Rates (includes data for the two calendar years prior to reporting)

Calendar Year	Number of Students Who Began Program	Number of Graduates	Graduates Available for Employment	Graduates Employed in the Field	Placement Rate % Employed in the Field
2017	14	6	6	0	0%
2018	16	4	4	0	0%

You may obtain from the institution a list of the employment positions determined to be in the field for which a student received education and training. For undergraduate programs, this information is found within the academic catalog accessible at <u>https://www.devry.edu/d/US\_Catalog.pdf</u>. For graduate programs, this information is found within the academic catalog accessible at <u>https://www.devry.edu/d/US\_Catalog.pdf</u>.

### **<u>Gainfully Employed Categories</u>** (includes data for the two calendar years prior to reporting)

Calendar Year	Graduates Employed in the Field 20-29 Hours per Week	Graduates Employed in the Field at Least 30 Hours Per Week	Total Graduates Employed in the Field
2017	0	0	0
2018	0	0	0

#### Part-Time vs. Full-Time Employment

# Single Position vs. Concurrent Aggregated Position

Calendar Year	Graduates Employed in the Field in a Single Position	Graduates Employed in the Field in Concurrent Aggregated Positions	Total Graduates Employed in the Field
2017	0	0	0
2018	0	0	0



# Self-Employed / Freelance Positions

Calendar Year	Graduates Employed who are Self-Employed or Working Freelance	Total Graduates Employed in the Field
2017	0	0
2018	0	0

# **Institutional Employment**

Calendar Year	Graduates Employed in the Field who are Employed by the Institution, an Employer owned by the Institution, or an employer who Shares Ownership with the Institution.	Total Graduates Employed in the Field
2017	0	0
2018	0	0

Student's Initials: \_\_\_\_\_ Date: \_\_\_\_

Initial only after you have had sufficient time to read and understand the information.

# License Examination Passage Rates (includes data for the two calendar years prior to reporting)

This program does not prepare students for a state licensure examination or this information is not available.

Calendar Year	Number of Graduates	Number of Students Taking Exam	Number Who Passed Exam	Number Who Failed Exam	Passage Rate
2017	n/a	n/a	n/a	n/a	n/a
2018	n/a	n/a	n/a	n/a	n/a

Student's Initials: \_\_\_\_\_ Date: \_\_\_\_\_



#### Salary and Wage Information (includes data for the two calendar years prior to reporting)

Calendar Year	Graduates Available for Employment	Graduates Employed in Field	No Salary Information Reported
2017	6	0	0
2018	4	0	0

#### Annual Salary and Wages Reported for Graduates Employed in the Field

Calendar Year	\$1 - \$20,000	\$20,001 - \$25,000	\$25,001 - \$30,000	\$30,001 - \$35,000	\$35,001 - \$40,000	\$40,001 - \$45,000	\$45,001 - \$50,000
2017	0	0	0	0	0	0	0
2018	0	0	0	0	0	0	0

Calendar Year	\$50,001 - \$55,000	\$55,001 - \$60,000	\$60,001 - \$65,000	\$65,001 - \$70,000	\$70,001 - \$75,000	\$75,000 and Over
2017	0	0	0	0	0	0
2018	0	0	0	0	0	0

A list of sources used to substantiate salary disclosures is available from the school. To obtain this information, please contact a local student support advisor.

Student's Initials:\_\_\_\_\_Date: \_\_\_\_\_

#### Initial only after you have had sufficient time to read and understand the information.

#### Cost of Educational Program

Total charges for the program for students completing on time in 2017: \$64,418 Total charges may be higher for students that do not complete on time.

Total charges for the program for students completing on time in 2018: \$65,818 Total charges may be higher for students that do not complete on time.

Student's Initials: \_\_\_\_\_ Date: \_\_\_\_\_



# **Federal Student Loan Debt**

Calendar Year(s)	Most recent three year cohort default rate, as reported by the United States Department of Education. <sup>1</sup>	The percentage of enrolled students in 2017/18 receiving federal student loans to pay for this program.	The percentage of graduates in 2017/18 who took out federal student loans to pay for this program.	The average amount of federal student loan debt of 2017/18 graduates who took out federal student loans at this institution.
2017	11.2%	78%	100%	\$59,385
2018	9.9%	78%	75%	\$32,708

<sup>1</sup>The percentage of students who defaulted on their federal student loans is called the Cohort Default Rate (CDR). It shows the percentage of this school's students who were more than 270 days (9 months) behind on their federal student loans within three years of when the first payment was due. This is the most recent CDR reported by the U.S. Department of Education.

Student's Initials: \_\_\_\_\_ Date:



This fact sheet is filed with the Bureau for Private Postsecondary Education. Regardless of any information you may have relating to completion rates, placement rates, starting salaries, or license exam passage rates, this fact sheet contains the information as calculated pursuant to state law.

Any questions a student may have regarding this fact sheet that have not been satisfactorily answered by the institution may be directed to the Bureau for Private Postsecondary Education at 2535 Capitol Oaks Drive, Suite 400, Sacramento, CA 95833, www.bppe.ca.gov, toll-free telephone number (888) 370-7589 or by fax (916) 263-1897.

My signature below certifies that I have read and understand this School Performance Fact Sheet. The School Performance Fact Sheet was reviewed and discussed with a school official prior to signing an enrollment agreement.

Student's Name (print)

**Student's Signature** 

Date

**Advisor's Signature** 

Date



## **Definitions**

- "Number of Students Who Began the Program" means the number of students who began a program who were scheduled to complete the program within 100% of the published program length within the reporting calendar year and excludes all students who cancelled during the cancellation period.
- "Students Available for Graduation" is the number of students who began the program minus the number of students who have died, been incarcerated, or been called to active military duty.
- "Number of On-time Graduates" is the number of students who completed the program within 100% of the published program length within the reporting calendar year.
- "On-time Completion Rate" is the number of on-time graduates divided by the number of students available for graduation.
- "150% Graduates" is the number of students who completed the program within 150% of the program length (includes on-time graduates).
- "150% Completion Rate" is the number of students who completed the program in the reported calendar year within 150% of the published program length, including on-time graduates, divided by the number of students available for graduation.
- "Graduates Available for Employment" means the number of graduates minus the number of graduates unavailable for employment.
- "Graduates Unavailable for Employment" means the graduates who, after graduation, die, become incarcerated, are called to active military duty, are international students that leave the United States or do not have a visa allowing employment in the United States, or are continuing their education in an accredited or bureau-approved postsecondary institution.
- "Graduates Employed in the Field" means graduates who beginning within six months after a student completes the applicable educational program are gainfully employed, whose employment has been reported, and for whom the institution has documented verification of employment. For occupations for which the state requires passing an examination, the six month period begins after the announcement of the examination results for the first examination available after a student completes an applicable educational program.



- "Placement Rate Employed in the Field" is calculated by dividing the number of graduates gainfully employed in the field by the number of graduates available for employment.
- "Number of Graduates Taking Exam" is the number of graduates who took the first available exam in the reported calendar year.
- "First Available Exam Date" is the date for the first available exam after a student completed a program.
- "Passage Rate" is calculated by dividing the number of graduates who passed the exam by the number of graduates who took the reported licensing exam.
- "Number Who Passed First Available Exam" is the number of graduates who took and passed the first available licensing exam after completing the program.
- "Salary" is as reported by graduate or graduate's employer.
- "No Salary Information Reported" is the number of graduates for whom, after making reasonable attempts, the school was not able to obtain salary information.
- "n/a" indicates that information is not available because either the program is too new or the information is not applicable to the program.



# STATE OF CALIFORNIA STUDENT'S RIGHT TO CANCEL

# A signed and dated copy of right to cancel must be attached to the enrollment agreement/graduate registration form of every California resident enrolling at DeVry University.

The Bureau for Private Postsecondary Education (BPPE) requires a full refund will be made to any student who cancels the enrollment agreement and obtains a refund of charges paid through attendance at the first class session, or the seventh day after enrollment, whichever is later.

DeVry's California Buyer's Right to Cancel policy allows students to cancel their enrollment agreement at any time prior to midnight of the tenth business day after signing an enrollment agreement, or through attendance at the first class session, whichever is later, for a return of all monies paid. The application fee will be refunded within 10 business days. To cancel enrollment, submit a signed and dated notice stating the applicant no longer wishes to enroll with the applicant's name and address (required to process the cancellation) to:

#### By mail:

DeVry University 1200 East Diehl Road Naperville, IL 60563 Attn: Customer Service

**By fax:** 630-574-1968

By email: DVUApplicationCancellations@devry.edu

My signature below certifies that I have read and understand the information contained in the California Student's Right to Cancel and that I have received an exact copy.

Student's Name (print)	Student's Signature	Date	
Advisor's Signature	Date		



Associate of Applied Science in Network Systems Administration

2.5 years with full-time enrollment7575 N. Fresno St.Fresno, CA 93720559-439-8595

www.devry.edu

# SCHOOL PERFORMANCE FACT SHEET: Calendar years 2017 & 2018

**On-Time Completion Rates (Graduation Rates)** (includes data for the two calendar years prior to reporting)

Calendar Year	Number of Students Who Began The Program	Students Available for Graduation	Number of On- Time Graduates	On-Time Completion Rate
2017	10	10	0	0%
2018	5	5	1	20%

Student's Initials: \_\_\_\_\_Date: \_\_\_\_



#### Job Placement Rates (includes data for the two calendar years prior to reporting)

Calendar Year	Number of Students Who Began Program	Number of Graduates	Graduates Available for Employment	Graduates Employed in the Field	Placement Rate % Employed in the Field
2017	10	0	0	0	0%
2018	5	1	1	0	0%

You may obtain from the institution a list of the employment positions determined to be in the field for which a student received education and training. For undergraduate programs, this information is found within the academic catalog accessible at <a href="https://www.devry.edu/d/US">https://www.devry.edu/d/US</a> Catalog.pdf. For graduate programs, this information is found within the academic catalog accessible at <a href="https://www.devry.edu/d/US">https://www.devry.edu/d/US</a> Catalog.pdf. For graduate programs, this information is found within the academic catalog accessible at <a href="https://www.devry.edu/d/US">https://www.devry.edu/d/US</a> Catalog.pdf.

### **<u>Gainfully Employed Categories</u>** (includes data for the two calendar years prior to reporting)

Calendar Year	Graduates Employed in the Field 20-29 Hours per Week	Graduates Employed in the Field at Least 30 Hours Per Week	Total Graduates Employed in the Field
2017	0	0	0
2018	0	0	0

#### Part-Time vs. Full-Time Employment

# Single Position vs. Concurrent Aggregated Position

Calendar Year	Graduates Employed in the Field in a Single Position	Graduates Employed in the Field in Concurrent Aggregated Positions	Total Graduates Employed in the Field
2017	0	0	0
2018	0	0	0



# Self-Employed / Freelance Positions

Calendar Year	Graduates Employed who are Self-Employed or Working Freelance	Total Graduates Employed in the Field
2017	0	0
2018	0	0

# **Institutional Employment**

Calendar Year	Graduates Employed in the Field who are Employed by the Institution, an Employer owned by the Institution, or an employer who Shares Ownership with the Institution.	Total Graduates Employed in the Field
2017	0	0
2018	0	0

Student's Initials: \_\_\_\_\_ Date: \_\_\_\_

Initial only after you have had sufficient time to read and understand the information.

# License Examination Passage Rates (includes data for the two calendar years prior to reporting)

This program does not prepare students for a state licensure examination or this information is not available.

Calendar Year	Number of Graduates	Number of Students Taking Exam	Number Who Passed Exam	Number Who Failed Exam	Passage Rate
2017	n/a	n/a	n/a	n/a	n/a
2018	n/a	n/a	n/a	n/a	n/a

Student's Initials: \_\_\_\_\_ Date: \_\_\_\_\_



#### Salary and Wage Information (includes data for the two calendar years prior to reporting)

Calendar Year	Graduates Available for Employment	Graduates Employed in Field	No Salary Information Reported
2017	0	0	0
2018	1	0	0

#### Annual Salary and Wages Reported for Graduates Employed in the Field

Calendar Year	\$1 - \$20,000	\$20,001 - \$25,000	\$25,001 - \$30,000	\$30,001 - \$35,000	\$35,001 - \$40,000	\$40,001 - \$45,000	\$45,001 - \$50,000
2017	0	0	0	0	0	0	0
2018	0	0	0	0	0	0	0

Calendar Year	\$50,001 - \$55,000	\$55,001 - \$60,000	\$60,001 - \$65,000	\$65,001 - \$70,000	\$70,001 - \$75,000	\$75,000 and Over
2017	0	0	0	0	0	0
2018	0	0	0	0	0	0

A list of sources used to substantiate salary disclosures is available from the school. To obtain this information, please contact a local student support advisor.

Student's Initials:\_\_\_\_\_Date: \_\_\_\_\_

#### Initial only after you have had sufficient time to read and understand the information.

#### Cost of Educational Program

Total charges for the program for students completing on time in 2017: \$35,309 Total charges may be higher for students that do not complete on time.

Total charges for the program for students completing on time in 2018: \$36,079 Total charges may be higher for students that do not complete on time.

Student's Initials: \_\_\_\_\_ Date: \_\_\_\_\_



# **Federal Student Loan Debt**

Calendar Year(s)	Most recent three year cohort default rate, as reported by the United States Department of Education. <sup>1</sup>	The percentage of enrolled students in 2017/18 receiving federal student loans to pay for this program.	The percentage of graduates in 2017/18 who took out federal student loans to pay for this program.	The average amount of federal student loan debt of 2017/18 graduates who took out federal student loans at this institution.
2017	11.2%	63%	50%	\$8,507
2018	9.9%	60%	100%	\$33,067

<sup>1</sup>The percentage of students who defaulted on their federal student loans is called the Cohort Default Rate (CDR). It shows the percentage of this school's students who were more than 270 days (9 months) behind on their federal student loans within three years of when the first payment was due. This is the most recent CDR reported by the U.S. Department of Education.

Student's Initials: \_\_\_\_\_ Date:



This fact sheet is filed with the Bureau for Private Postsecondary Education. Regardless of any information you may have relating to completion rates, placement rates, starting salaries, or license exam passage rates, this fact sheet contains the information as calculated pursuant to state law.

Any questions a student may have regarding this fact sheet that have not been satisfactorily answered by the institution may be directed to the Bureau for Private Postsecondary Education at 2535 Capitol Oaks Drive, Suite 400, Sacramento, CA 95833, www.bppe.ca.gov, toll-free telephone number (888) 370-7589 or by fax (916) 263-1897.

My signature below certifies that I have read and understand this School Performance Fact Sheet. The School Performance Fact Sheet was reviewed and discussed with a school official prior to signing an enrollment agreement.

Student's Name (print)

**Student's Signature** 

Date

**Advisor's Signature** 

Date



## **Definitions**

- "Number of Students Who Began the Program" means the number of students who began a program who were scheduled to complete the program within 100% of the published program length within the reporting calendar year and excludes all students who cancelled during the cancellation period.
- "Students Available for Graduation" is the number of students who began the program minus the number of students who have died, been incarcerated, or been called to active military duty.
- "Number of On-time Graduates" is the number of students who completed the program within 100% of the published program length within the reporting calendar year.
- "On-time Completion Rate" is the number of on-time graduates divided by the number of students available for graduation.
- "150% Graduates" is the number of students who completed the program within 150% of the program length (includes on-time graduates).
- "150% Completion Rate" is the number of students who completed the program in the reported calendar year within 150% of the published program length, including on-time graduates, divided by the number of students available for graduation.
- "Graduates Available for Employment" means the number of graduates minus the number of graduates unavailable for employment.
- "Graduates Unavailable for Employment" means the graduates who, after graduation, die, become incarcerated, are called to active military duty, are international students that leave the United States or do not have a visa allowing employment in the United States, or are continuing their education in an accredited or bureau-approved postsecondary institution.
- "Graduates Employed in the Field" means graduates who beginning within six months after a student completes the applicable educational program are gainfully employed, whose employment has been reported, and for whom the institution has documented verification of employment. For occupations for which the state requires passing an examination, the six month period begins after the announcement of the examination results for the first examination available after a student completes an applicable educational program.



- "Placement Rate Employed in the Field" is calculated by dividing the number of graduates gainfully employed in the field by the number of graduates available for employment.
- "Number of Graduates Taking Exam" is the number of graduates who took the first available exam in the reported calendar year.
- "First Available Exam Date" is the date for the first available exam after a student completed a program.
- "Passage Rate" is calculated by dividing the number of graduates who passed the exam by the number of graduates who took the reported licensing exam.
- "Number Who Passed First Available Exam" is the number of graduates who took and passed the first available licensing exam after completing the program.
- "Salary" is as reported by graduate or graduate's employer.
- "No Salary Information Reported" is the number of graduates for whom, after making reasonable attempts, the school was not able to obtain salary information.
- "n/a" indicates that information is not available because either the program is too new or the information is not applicable to the program.



# STATE OF CALIFORNIA STUDENT'S RIGHT TO CANCEL

# A signed and dated copy of right to cancel must be attached to the enrollment agreement/graduate registration form of every California resident enrolling at DeVry University.

The Bureau for Private Postsecondary Education (BPPE) requires a full refund will be made to any student who cancels the enrollment agreement and obtains a refund of charges paid through attendance at the first class session, or the seventh day after enrollment, whichever is later.

DeVry's California Buyer's Right to Cancel policy allows students to cancel their enrollment agreement at any time prior to midnight of the tenth business day after signing an enrollment agreement, or through attendance at the first class session, whichever is later, for a return of all monies paid. The application fee will be refunded within 10 business days. To cancel enrollment, submit a signed and dated notice stating the applicant no longer wishes to enroll with the applicant's name and address (required to process the cancellation) to:

#### By mail:

DeVry University 1200 East Diehl Road Naperville, IL 60563 Attn: Customer Service

**By fax:** 630-574-1968

By email: DVUApplicationCancellations@devry.edu

My signature below certifies that I have read and understand the information contained in the California Student's Right to Cancel and that I have received an exact copy.

Student's Name (print)	Student's Signature	Date	
Advisor's Signature	Date		



Associate of Applied Science in Business

2 years with full-time enrollment
3880 Kilroy Airport Way
Long Beach, CA 90806
562-427-0861

www.devry.edu

# SCHOOL PERFORMANCE FACT SHEET: Calendar years 2017 & 2018

**On-Time Completion Rates (Graduation Rates)** (includes data for the two calendar years prior to reporting)

Calendar Year	Number of Students Who Began The Program	Students Available for Graduation	Number of On- Time Graduates	On-Time Completion Rate
2017	n/a	n/a	n/a	n/a
2018	n/a	n/a	n/a	n/a

Student's Initials: \_\_\_\_\_ Date: \_\_\_\_

Initial only after you have had sufficient time to read and understand the information.

This program is new. Therefore, the number of students who graduate, the number of students who are placed, or the starting salary you can earn after finishing the educational program are unknown at this time. Information regarding general salary and placement statistics may be available from government sources or from the institution, but is not equivalent to actual performance data.

This program was approved by the Bureau on	10/23/2017
Two full years of data for this program will be available as of	12/1/2021



#### Job Placement Rates (includes data for the two calendar years prior to reporting)

Calendar Year	Number of Students Who Began Program	Number of Graduates	Graduates Available for Employment	Graduates Employed in the Field	Placement Rate % Employed in the Field
2017	n/a	n/a	n/a	n/a	n/a
2018	n/a	n/a	n/a	n/a	n/a

You may obtain from the institution a list of the employment positions determined to be in the field for which a student received education and training. For undergraduate programs, this information is found within the academic catalog accessible at <a href="https://www.devry.edu/d/US">https://www.devry.edu/d/US</a> Catalog.pdf. For graduate programs, this information is found within the academic catalog accessible at <a href="https://www.devry.edu/d/US">https://www.devry.edu/d/US</a> Catalog.pdf. For graduate programs, this information is found within the academic catalog accessible at <a href="https://www.devry.edu/d/US">https://www.devry.edu/d/US</a> Catalog.pdf.

#### **<u>Gainfully Employed Categories</u>** (includes data for the two calendar years prior to reporting)

Calendar Year	Graduates Employed in the Field 20-29 Hours per Week	Graduates Employed in the Field at Least 30 Hours Per Week	Total Graduates Employed in the Field
2017	n/a	n/a	n/a
2018	n/a	n/a	n/a

#### Part-Time vs. Full-Time Employment

# Single Position vs. Concurrent Aggregated Position

Calendar Year	Graduates Employed in the Field in a Single Position	Graduates Employed in the Field in Concurrent Aggregated Positions	Total Graduates Employed in the Field
2017	n/a	n/a	n/a
2018	n/a	n/a	n/a



# Self-Employed / Freelance Positions

Calendar Year	Graduates Employed who are Self-Employed or Working Freelance	Total Graduates Employed in the Field	
2017	n/a	n/a	
2018	n/a	n/a	

# **Institutional Employment**

Calendar Year	Graduates Employed in the Field who are Employed by the Institution, an Employer owned by the Institution, or an employer who Shares Ownership with the Institution.	Total Graduates Employed in the Field
2017	n/a	n/a
2018	n/a	n/a

Student's Initials: \_\_\_\_\_ Date: \_\_\_\_

Initial only after you have had sufficient time to read and understand the information.

# License Examination Passage Rates (includes data for the two calendar years prior to reporting)

This program does not prepare students for a state licensure examination or this information is not available.

Calendar Year	Number of Graduates	Number of Students Taking Exam	Number Who Passed Exam	Number Who Failed Exam	Passage Rate
2017	n/a	n/a	n/a	n/a	n/a
2018	n/a	n/a	n/a	n/a	n/a

Student's Initials: \_\_\_\_\_ Date: \_\_\_\_\_



#### Salary and Wage Information (includes data for the two calendar years prior to reporting)

Calendar Year	Graduates Available for Employment	Graduates Employed in Field	No Salary Information Reported
2017	n/a	n/a	n/a
2018	n/a	n/a	n/a

#### Annual Salary and Wages Reported for Graduates Employed in the Field

Calendar Year	\$1 - \$20,000	\$20,001 - \$25,000	\$25,001 - \$30,000	\$30,001 - \$35,000	\$35,001 - \$40,000	\$40,001 - \$45,000	\$45,001 - \$50,000
2017	n/a	n/a	n/a	n/a	n/a	n/a	n/a
2018	n/a	n/a	n/a	n/a	n/a	n/a	n/a

Calendar Year	\$50,001 - \$55,000	\$55,001 - \$60,000	\$60,001 - \$65,000	\$65,001 - \$70,000	\$70,001 - \$75,000	\$75,000 and Over
2017	n/a	n/a	n/a	n/a	n/a	n/a
2018	n/a	n/a	n/a	n/a	n/a	n/a

A list of sources used to substantiate salary disclosures is available from the school. To obtain this information, please contact a local student support advisor.

Student's Initials:\_\_\_\_\_Date: \_\_\_\_\_

#### Initial only after you have had sufficient time to read and understand the information.

#### Cost of Educational Program

Total charges for the program for students completing on time in 2017: \$31,897 Total charges may be higher for students that do not complete on time.

Total charges for the program for students completing on time in 2018: \$32,507 Total charges may be higher for students that do not complete on time.

Student's Initials: \_\_\_\_\_ Date: \_\_\_\_\_



# **Federal Student Loan Debt**

Calendar Year(s)	Most recentThe percentagethree year cohortof enrolleddefault rate, asstudents inreported by the2017/18 receivingUnited Statesfederal studentDepartment ofloans to pay forEducation.1this program.11.2%0%		The percentage of graduates in 2017/18 who took out federal student loans to pay for this program.	The average amount of federal student loan debt of 2017/18 graduates who took out federal student loans at this institution.
2017	11.2%	0%	n/a	n/a
2018	9.9%	50%	n/a	n/a

<sup>1</sup>The percentage of students who defaulted on their federal student loans is called the Cohort Default Rate (CDR). It shows the percentage of this school's students who were more than 270 days (9 months) behind on their federal student loans within three years of when the first payment was due. This is the most recent CDR reported by the U.S. Department of Education.

Student's Initials: \_\_\_\_\_ Date:



This fact sheet is filed with the Bureau for Private Postsecondary Education. Regardless of any information you may have relating to completion rates, placement rates, starting salaries, or license exam passage rates, this fact sheet contains the information as calculated pursuant to state law.

Any questions a student may have regarding this fact sheet that have not been satisfactorily answered by the institution may be directed to the Bureau for Private Postsecondary Education at 2535 Capitol Oaks Drive, Suite 400, Sacramento, CA 95833, www.bppe.ca.gov, toll-free telephone number (888) 370-7589 or by fax (916) 263-1897.

My signature below certifies that I have read and understand this School Performance Fact Sheet. The School Performance Fact Sheet was reviewed and discussed with a school official prior to signing an enrollment agreement.

Student's Name (print)

**Student's Signature** 

Date

**Advisor's Signature** 

Date



### **Definitions**

- "Number of Students Who Began the Program" means the number of students who began a program who were scheduled to complete the program within 100% of the published program length within the reporting calendar year and excludes all students who cancelled during the cancellation period.
- "Students Available for Graduation" is the number of students who began the program minus the number of students who have died, been incarcerated, or been called to active military duty.
- "Number of On-time Graduates" is the number of students who completed the program within 100% of the published program length within the reporting calendar year.
- "On-time Completion Rate" is the number of on-time graduates divided by the number of students available for graduation.
- "150% Graduates" is the number of students who completed the program within 150% of the program length (includes on-time graduates).
- "150% Completion Rate" is the number of students who completed the program in the reported calendar year within 150% of the published program length, including on-time graduates, divided by the number of students available for graduation.
- "Graduates Available for Employment" means the number of graduates minus the number of graduates unavailable for employment.
- "Graduates Unavailable for Employment" means the graduates who, after graduation, die, become incarcerated, are called to active military duty, are international students that leave the United States or do not have a visa allowing employment in the United States, or are continuing their education in an accredited or bureau-approved postsecondary institution.
- "Graduates Employed in the Field" means graduates who beginning within six months after a student completes the applicable educational program are gainfully employed, whose employment has been reported, and for whom the institution has documented verification of employment. For occupations for which the state requires passing an examination, the six month period begins after the announcement of the examination results for the first examination available after a student completes an applicable educational program.



- "Placement Rate Employed in the Field" is calculated by dividing the number of graduates gainfully employed in the field by the number of graduates available for employment.
- "Number of Graduates Taking Exam" is the number of graduates who took the first available exam in the reported calendar year.
- "First Available Exam Date" is the date for the first available exam after a student completed a program.
- "Passage Rate" is calculated by dividing the number of graduates who passed the exam by the number of graduates who took the reported licensing exam.
- "Number Who Passed First Available Exam" is the number of graduates who took and passed the first available licensing exam after completing the program.
- "Salary" is as reported by graduate or graduate's employer.
- "No Salary Information Reported" is the number of graduates for whom, after making reasonable attempts, the school was not able to obtain salary information.
- "n/a" indicates that information is not available because either the program is too new or the information is not applicable to the program.



# STATE OF CALIFORNIA STUDENT'S RIGHT TO CANCEL

# A signed and dated copy of right to cancel must be attached to the enrollment agreement/graduate registration form of every California resident enrolling at DeVry University.

The Bureau for Private Postsecondary Education (BPPE) requires a full refund will be made to any student who cancels the enrollment agreement and obtains a refund of charges paid through attendance at the first class session, or the seventh day after enrollment, whichever is later.

DeVry's California Buyer's Right to Cancel policy allows students to cancel their enrollment agreement at any time prior to midnight of the tenth business day after signing an enrollment agreement, or through attendance at the first class session, whichever is later, for a return of all monies paid. The application fee will be refunded within 10 business days. To cancel enrollment, submit a signed and dated notice stating the applicant no longer wishes to enroll with the applicant's name and address (required to process the cancellation) to:

#### By mail:

DeVry University 1200 East Diehl Road Naperville, IL 60563 Attn: Customer Service

**By fax:** 630-574-1968

By email: DVUApplicationCancellations@devry.edu

My signature below certifies that I have read and understand the information contained in the California Student's Right to Cancel and that I have received an exact copy.

Student's Name (print)	Student's Signature	Date	
Advisor's Signature	Date		



Associate of Applied Science in Information Technology and Networking

2 years with full-time enrollment 3880 Kilroy Airport Way Long Beach, CA 90806 562-427-0861

www.devry.edu

# SCHOOL PERFORMANCE FACT SHEET: Calendar years 2017 & 2018

**On-Time Completion Rates (Graduation Rates)** (includes data for the two calendar years prior to reporting)

Calendar Year	Number of Students Who Began The Program	Students Available for Graduation	Number of On- Time Graduates	On-Time Completion Rate
2017	n/a	n/a	n/a	n/a
2018	n/a	n/a	n/a	n/a

Student's Initials: \_\_\_\_\_ Date: \_\_\_\_

Initial only after you have had sufficient time to read and understand the information.

This program is new. Therefore, the number of students who graduate, the number of students who are placed, or the starting salary you can earn after finishing the educational program are unknown at this time. Information regarding general salary and placement statistics may be available from government sources or from the institution, but is not equivalent to actual performance data.

This program was approved by the Bureau on	5/6/2019
Two full years of data for this program will be available as of	12/1/2023



#### Job Placement Rates (includes data for the two calendar years prior to reporting)

Calendar Year	Number of Students Who Began Program	Number of Graduates	Graduates Available for Employment	Graduates Employed in the Field	Placement Rate % Employed in the Field
2017	n/a	n/a	n/a	n/a	n/a
2018	n/a	n/a	n/a	n/a	n/a

You may obtain from the institution a list of the employment positions determined to be in the field for which a student received education and training. For undergraduate programs, this information is found within the academic catalog accessible at <a href="https://www.devry.edu/d/US">https://www.devry.edu/d/US</a> Catalog.pdf. For graduate programs, this information is found within the academic catalog accessible at <a href="https://www.devry.edu/d/US">https://www.devry.edu/d/US</a> Catalog.pdf. For graduate programs, this information is found within the academic catalog accessible at <a href="https://www.devry.edu/d/US">https://www.devry.edu/d/US</a> Catalog.pdf.

#### **<u>Gainfully Employed Categories</u>** (includes data for the two calendar years prior to reporting)

Calendar Year	Graduates Employed in the Field 20-29 Hours per Week	Graduates Employed in the Field at Least 30 Hours Per Week	Total Graduates Employed in the Field	
2017	n/a	n/a	n/a	
2018	n/a	n/a	n/a	

#### Part-Time vs. Full-Time Employment

# Single Position vs. Concurrent Aggregated Position

Calendar Year	Graduates Employed in the Field in a Single Position	Graduates Employed in the Field in Concurrent Aggregated Positions	Total Graduates Employed in the Field
2017	n/a	n/a	n/a
2018	n/a	n/a	n/a



# Self-Employed / Freelance Positions

Calendar Year	Graduates Employed who are Self-Employed or Working Freelance	Total Graduates Employed in the Field	
2017	n/a	n/a	
2018	n/a	n/a	

# **Institutional Employment**

Calendar Year	Graduates Employed in the Field who are Employed by the Institution, an Employer owned by the Institution, or an employer who Shares Ownership with the Institution.	Total Graduates Employed in the Field
2017	n/a	n/a
2018	n/a	n/a

Student's Initials: \_\_\_\_\_ Date: \_\_\_\_

Initial only after you have had sufficient time to read and understand the information.

# License Examination Passage Rates (includes data for the two calendar years prior to reporting)

This program does not prepare students for a state licensure examination or this information is not available.

Calendar Year	Number of Graduates	Number of Students Taking Exam	Number Who Passed Exam	Number Who Failed Exam	Passage Rate
2017	n/a	n/a	n/a	n/a	n/a
2018	n/a	n/a	n/a	n/a	n/a

Student's Initials: \_\_\_\_\_ Date: \_\_\_\_\_



#### Salary and Wage Information (includes data for the two calendar years prior to reporting)

Calendar Year	Graduates Available for Employment	Graduates Employed in Field	No Salary Information Reported
2017	n/a	n/a	n/a
2018	n/a	n/a	n/a

#### Annual Salary and Wages Reported for Graduates Employed in the Field

Calendar Year	\$1 - \$20,000	\$20,001 - \$25,000	\$25,001 - \$30,000	\$30,001 - \$35,000	\$35,001 - \$40,000	\$40,001 - \$45,000	\$45,001 - \$50,000
2017	n/a	n/a	n/a	n/a	n/a	n/a	n/a
2018	n/a	n/a	n/a	n/a	n/a	n/a	

Calendar Year	\$50,001 - \$55,000	\$55,001 - \$60,000	\$60,001 - \$65,000	\$65,001 - \$70,000	\$70,001 - \$75,000	\$75,000 and Over
2017	n/a	n/a	n/a	n/a	n/a	n/a
2018	n/a	n/a	n/a	n/a	n/a	n/a

A list of sources used to substantiate salary disclosures is available from the school. To obtain this information, please contact a local student support advisor.

Student's Initials:\_\_\_\_\_Date: \_\_\_\_\_

#### Initial only after you have had sufficient time to read and understand the information.

#### Cost of Educational Program

Total charges for the program for students completing on time in 2017: n/a Total charges may be higher for students that do not complete on time.

Total charges for the program for students completing on time in 2018: \$34,100 Total charges may be higher for students that do not complete on time.

Student's Initials: \_\_\_\_\_ Date: \_\_\_\_\_



# **Federal Student Loan Debt**

Calendar Year(s)	Most recent three year cohort default rate, as reported by the United States Department of Education. <sup>1</sup>	The percentage of enrolled students in 2017/18 receiving federal student loans to pay for this program.	The percentage of graduates in 2017/18 who took out federal student loans to pay for this program.	The average amount of federal student loan debt of 2017/18 graduates who took out federal student loans at this
				institution.
2017	11.2%	0%	n/a	n/a

<sup>1</sup>The percentage of students who defaulted on their federal student loans is called the Cohort Default Rate (CDR). It shows the percentage of this school's students who were more than 270 days (9 months) behind on their federal student loans within three years of when the first payment was due. This is the most recent CDR reported by the U.S. Department of Education.

Student's Initials: \_\_\_\_\_ Date:



This fact sheet is filed with the Bureau for Private Postsecondary Education. Regardless of any information you may have relating to completion rates, placement rates, starting salaries, or license exam passage rates, this fact sheet contains the information as calculated pursuant to state law.

Any questions a student may have regarding this fact sheet that have not been satisfactorily answered by the institution may be directed to the Bureau for Private Postsecondary Education at 2535 Capitol Oaks Drive, Suite 400, Sacramento, CA 95833, www.bppe.ca.gov, toll-free telephone number (888) 370-7589 or by fax (916) 263-1897.

My signature below certifies that I have read and understand this School Performance Fact Sheet. The School Performance Fact Sheet was reviewed and discussed with a school official prior to signing an enrollment agreement.

Student's Name (print)

**Student's Signature** 

Date

**Advisor's Signature** 

Date



### **Definitions**

- "Number of Students Who Began the Program" means the number of students who began a program who were scheduled to complete the program within 100% of the published program length within the reporting calendar year and excludes all students who cancelled during the cancellation period.
- "Students Available for Graduation" is the number of students who began the program minus the number of students who have died, been incarcerated, or been called to active military duty.
- "Number of On-time Graduates" is the number of students who completed the program within 100% of the published program length within the reporting calendar year.
- "On-time Completion Rate" is the number of on-time graduates divided by the number of students available for graduation.
- "150% Graduates" is the number of students who completed the program within 150% of the program length (includes on-time graduates).
- "150% Completion Rate" is the number of students who completed the program in the reported calendar year within 150% of the published program length, including on-time graduates, divided by the number of students available for graduation.
- "Graduates Available for Employment" means the number of graduates minus the number of graduates unavailable for employment.
- "Graduates Unavailable for Employment" means the graduates who, after graduation, die, become incarcerated, are called to active military duty, are international students that leave the United States or do not have a visa allowing employment in the United States, or are continuing their education in an accredited or bureau-approved postsecondary institution.
- "Graduates Employed in the Field" means graduates who beginning within six months after a student completes the applicable educational program are gainfully employed, whose employment has been reported, and for whom the institution has documented verification of employment. For occupations for which the state requires passing an examination, the six month period begins after the announcement of the examination results for the first examination available after a student completes an applicable educational program.



- "Placement Rate Employed in the Field" is calculated by dividing the number of graduates gainfully employed in the field by the number of graduates available for employment.
- "Number of Graduates Taking Exam" is the number of graduates who took the first available exam in the reported calendar year.
- "First Available Exam Date" is the date for the first available exam after a student completed a program.
- "Passage Rate" is calculated by dividing the number of graduates who passed the exam by the number of graduates who took the reported licensing exam.
- "Number Who Passed First Available Exam" is the number of graduates who took and passed the first available licensing exam after completing the program.
- "Salary" is as reported by graduate or graduate's employer.
- "No Salary Information Reported" is the number of graduates for whom, after making reasonable attempts, the school was not able to obtain salary information.
- "n/a" indicates that information is not available because either the program is too new or the information is not applicable to the program.



# STATE OF CALIFORNIA STUDENT'S RIGHT TO CANCEL

# A signed and dated copy of right to cancel must be attached to the enrollment agreement/graduate registration form of every California resident enrolling at DeVry University.

The Bureau for Private Postsecondary Education (BPPE) requires a full refund will be made to any student who cancels the enrollment agreement and obtains a refund of charges paid through attendance at the first class session, or the seventh day after enrollment, whichever is later.

DeVry's California Buyer's Right to Cancel policy allows students to cancel their enrollment agreement at any time prior to midnight of the tenth business day after signing an enrollment agreement, or through attendance at the first class session, whichever is later, for a return of all monies paid. The application fee will be refunded within 10 business days. To cancel enrollment, submit a signed and dated notice stating the applicant no longer wishes to enroll with the applicant's name and address (required to process the cancellation) to:

#### By mail:

DeVry University 1200 East Diehl Road Naperville, IL 60563 Attn: Customer Service

**By fax:** 630-574-1968

By email: DVUApplicationCancellations@devry.edu

My signature below certifies that I have read and understand the information contained in the California Student's Right to Cancel and that I have received an exact copy.

Student's Name (print)	Student's Signature	Date	
Advisor's Signature	Date		



Bachelor of Science in Information Technology and Networking

4 years with full-time enrollment 3880 Kilroy Airport Way Long Beach, CA 90806 562-427-0861

www.devry.edu

# SCHOOL PERFORMANCE FACT SHEET: Calendar years 2017 & 2018

**On-Time Completion Rates (Graduation Rates)** (includes data for the two calendar years prior to reporting)

Calendar Year	Number of Students Who Began The Program	Students Available for Graduation	Number of On- Time Graduates	On-Time Completion Rate
2017	n/a	n/a	n/a	n/a
2018	n/a	n/a	n/a	n/a

Student's Initials: \_\_\_\_\_ Date: \_\_\_\_

Initial only after you have had sufficient time to read and understand the information.

This program is new. Therefore, the number of students who graduate, the number of students who are placed, or the starting salary you can earn after finishing the educational program are unknown at this time. Information regarding general salary and placement statistics may be available from government sources or from the institution, but is not equivalent to actual performance data.

This program was approved by the Bureau on	1/7/2019
Two full years of data for this program will be available as of	12/1/2025



#### Job Placement Rates (includes data for the two calendar years prior to reporting)

Calendar Year	Number of Students Who Began Program	Number of Graduates	Graduates Available for Employment	Graduates Employed in the Field	Placement Rate % Employed in the Field
2017	n/a	n/a	n/a	n/a	n/a
2018	n/a	n/a	n/a	n/a	n/a

You may obtain from the institution a list of the employment positions determined to be in the field for which a student received education and training. For undergraduate programs, this information is found within the academic catalog accessible at <a href="https://www.devry.edu/d/US">https://www.devry.edu/d/US</a> Catalog.pdf. For graduate programs, this information is found within the academic catalog accessible at <a href="https://www.devry.edu/d/US">https://www.devry.edu/d/US</a> Catalog.pdf. For graduate programs, this information is found within the academic catalog accessible at <a href="https://www.devry.edu/d/US">https://www.devry.edu/d/US</a> Catalog.pdf.

#### **<u>Gainfully Employed Categories</u>** (includes data for the two calendar years prior to reporting)

Calendar Year	Graduates Employed in the Field 20-29 Hours per Week	Graduates Employed in the Field at Least 30 Hours Per Week	Total Graduates Employed in the Field
2017	n/a	n/a	n/a
2018	n/a	n/a	n/a

#### Part-Time vs. Full-Time Employment

# Single Position vs. Concurrent Aggregated Position

Calendar Year	Graduates Employed in the Field in a Single Position	Graduates Employed in the Field in Concurrent Aggregated Positions	Total Graduates Employed in the Field
2017	n/a	n/a	n/a
2018	n/a	n/a	n/a



# Self-Employed / Freelance Positions

Calendar Year	Graduates Employed who are Self-Employed or Working Freelance	Total Graduates Employed in the Field
2017	n/a	n/a
2018	n/a	n/a

# **Institutional Employment**

Calendar Year	Graduates Employed in the Field who are Employed by the Institution, an Employer owned by the Institution, or an employer who Shares Ownership with the Institution.	Total Graduates Employed in the Field
2017	n/a	n/a
2018	n/a	n/a

Student's Initials: \_\_\_\_\_ Date: \_\_\_\_

Initial only after you have had sufficient time to read and understand the information.

# License Examination Passage Rates (includes data for the two calendar years prior to reporting)

This program does not prepare students for a state licensure examination or this information is not available.

Calendar Year	Number of Graduates	Number of Students Taking Exam	Number Who Passed Exam	Number Who Failed Exam	Passage Rate
2017	n/a	n/a	n/a	n/a	n/a
2018	n/a	n/a	n/a	n/a	n/a

Student's Initials: \_\_\_\_\_ Date: \_\_\_\_\_



#### Salary and Wage Information (includes data for the two calendar years prior to reporting)

Calendar Year	Graduates Available for Employment	Graduates Employed in Field	No Salary Information Reported	
2017	n/a	n/a	n/a	
2018	n/a	n/a	n/a	

#### Annual Salary and Wages Reported for Graduates Employed in the Field

Calendar Year	\$1 - \$20,000	\$20,001 - \$25,000	\$25,001 - \$30,000	\$30,001 - \$35,000	\$35,001 - \$40,000	\$40,001 - \$45,000	\$45,001 - \$50,000
2017	n/a	n/a	n/a	n/a	n/a	n/a	n/a
2018	n/a	n/a	n/a	n/a	n/a	n/a	n/a

Calendar Year	\$50,001 - \$55,000	\$55,001 - \$60,000	\$60,001 - \$65,000	\$65,001 - \$70,000	\$70,001 - \$75,000	\$75,000 and Over
2017	n/a	n/a	n/a	n/a	n/a	n/a
2018	n/a	n/a	n/a	n/a	n/a	n/a

A list of sources used to substantiate salary disclosures is available from the school. To obtain this information, please contact a local student support advisor.

Student's Initials:\_\_\_\_\_Date: \_\_\_\_\_

#### Initial only after you have had sufficient time to read and understand the information.

#### Cost of Educational Program

Total charges for the program for students completing on time in 2017: n/a Total charges may be higher for students that do not complete on time.

Total charges for the program for students completing on time in 2018: \$66,230 Total charges may be higher for students that do not complete on time.

Student's Initials: \_\_\_\_\_ Date: \_\_\_\_\_



# **Federal Student Loan Debt**

Calendar Year(s)	Most recent three year cohort default rate, as reported by the United States Department of Education. <sup>1</sup>	The percentage of enrolled students in 2017/18 receiving federal student loans to pay for this program.	The percentage of graduates in 2017/18 who took out federal student loans to pay for this program.	The average amount of federal student loan debt of 2017/18 graduates who took out federal student loans at this
				institution.
2017	11.2%	0%	n/a	n/a

<sup>1</sup>The percentage of students who defaulted on their federal student loans is called the Cohort Default Rate (CDR). It shows the percentage of this school's students who were more than 270 days (9 months) behind on their federal student loans within three years of when the first payment was due. This is the most recent CDR reported by the U.S. Department of Education.

Student's Initials: \_\_\_\_\_ Date:



This fact sheet is filed with the Bureau for Private Postsecondary Education. Regardless of any information you may have relating to completion rates, placement rates, starting salaries, or license exam passage rates, this fact sheet contains the information as calculated pursuant to state law.

Any questions a student may have regarding this fact sheet that have not been satisfactorily answered by the institution may be directed to the Bureau for Private Postsecondary Education at 2535 Capitol Oaks Drive, Suite 400, Sacramento, CA 95833, www.bppe.ca.gov, toll-free telephone number (888) 370-7589 or by fax (916) 263-1897.

My signature below certifies that I have read and understand this School Performance Fact Sheet. The School Performance Fact Sheet was reviewed and discussed with a school official prior to signing an enrollment agreement.

Student's Name (print)

**Student's Signature** 

Date

**Advisor's Signature** 

Date



### **Definitions**

- "Number of Students Who Began the Program" means the number of students who began a program who were scheduled to complete the program within 100% of the published program length within the reporting calendar year and excludes all students who cancelled during the cancellation period.
- "Students Available for Graduation" is the number of students who began the program minus the number of students who have died, been incarcerated, or been called to active military duty.
- "Number of On-time Graduates" is the number of students who completed the program within 100% of the published program length within the reporting calendar year.
- "On-time Completion Rate" is the number of on-time graduates divided by the number of students available for graduation.
- "150% Graduates" is the number of students who completed the program within 150% of the program length (includes on-time graduates).
- "150% Completion Rate" is the number of students who completed the program in the reported calendar year within 150% of the published program length, including on-time graduates, divided by the number of students available for graduation.
- "Graduates Available for Employment" means the number of graduates minus the number of graduates unavailable for employment.
- "Graduates Unavailable for Employment" means the graduates who, after graduation, die, become incarcerated, are called to active military duty, are international students that leave the United States or do not have a visa allowing employment in the United States, or are continuing their education in an accredited or bureau-approved postsecondary institution.
- "Graduates Employed in the Field" means graduates who beginning within six months after a student completes the applicable educational program are gainfully employed, whose employment has been reported, and for whom the institution has documented verification of employment. For occupations for which the state requires passing an examination, the six month period begins after the announcement of the examination results for the first examination available after a student completes an applicable educational program.



- "Placement Rate Employed in the Field" is calculated by dividing the number of graduates gainfully employed in the field by the number of graduates available for employment.
- "Number of Graduates Taking Exam" is the number of graduates who took the first available exam in the reported calendar year.
- "First Available Exam Date" is the date for the first available exam after a student completed a program.
- "Passage Rate" is calculated by dividing the number of graduates who passed the exam by the number of graduates who took the reported licensing exam.
- "Number Who Passed First Available Exam" is the number of graduates who took and passed the first available licensing exam after completing the program.
- "Salary" is as reported by graduate or graduate's employer.
- "No Salary Information Reported" is the number of graduates for whom, after making reasonable attempts, the school was not able to obtain salary information.
- "n/a" indicates that information is not available because either the program is too new or the information is not applicable to the program.



# STATE OF CALIFORNIA STUDENT'S RIGHT TO CANCEL

# A signed and dated copy of right to cancel must be attached to the enrollment agreement/graduate registration form of every California resident enrolling at DeVry University.

The Bureau for Private Postsecondary Education (BPPE) requires a full refund will be made to any student who cancels the enrollment agreement and obtains a refund of charges paid through attendance at the first class session, or the seventh day after enrollment, whichever is later.

DeVry's California Buyer's Right to Cancel policy allows students to cancel their enrollment agreement at any time prior to midnight of the tenth business day after signing an enrollment agreement, or through attendance at the first class session, whichever is later, for a return of all monies paid. The application fee will be refunded within 10 business days. To cancel enrollment, submit a signed and dated notice stating the applicant no longer wishes to enroll with the applicant's name and address (required to process the cancellation) to:

#### By mail:

DeVry University 1200 East Diehl Road Naperville, IL 60563 Attn: Customer Service

**By fax:** 630-574-1968

By email: DVUApplicationCancellations@devry.edu

My signature below certifies that I have read and understand the information contained in the California Student's Right to Cancel and that I have received an exact copy.

Student's Name (print)	Student's Signature	Date	
Advisor's Signature	Date		



Bachelor of Science in Business Administration

4 years with full-time enrollment 3880 Kilroy Airport Way Long Beach, CA 90806 562-427-0861

www.devry.edu

# SCHOOL PERFORMANCE FACT SHEET: Calendar years 2017 & 2018

**On-Time Completion Rates (Graduation Rates)** (includes data for the two calendar years prior to reporting)

Calendar Year	Number of Students Who Began The Program	Students Available for Graduation	Number of On- Time Graduates	On-Time Completion Rate
2017	218	218	39	18%
2018	210	210	33	16%

Student's Initials: \_\_\_\_\_Date: \_\_\_\_





Calendar Year	Number of Students Who Began Program	Number of Graduates	Graduates Available for Employment	Graduates Employed in the Field	Placement Rate % Employed in the Field
2017	218	39	39	0	0%
2018	210	33	30	0	0%

Job Placement Rates (includes data for the two calendar years prior to reporting)

You may obtain from the institution a list of the employment positions determined to be in the field for which a student received education and training. For undergraduate programs, this information is found within the academic catalog accessible at <a href="https://www.devry.edu/d/US">https://www.devry.edu/d/US</a> Catalog.pdf. For graduate programs, this information is found within the academic catalog accessible at <a href="https://www.devry.edu/d/US">https://www.devry.edu/d/US</a> Catalog.pdf. For graduate programs, this information is found within the academic catalog accessible at <a href="https://www.devry.edu/d/US">https://www.devry.edu/d/US</a> Catalog.pdf.

#### <u>Gainfully Employed Categories (includes data for the two calendar years prior to reporting)</u>

Calendar Year	Graduates Employed in the Field 20-29 Hours per Week	Graduates Employed in the Field at Least 30 Hours Per Week	Total Graduates Employed in the Field
2017	0	0	0
2018	0	0	0

Part-Time vs. Full-Time Employment

# Single Position vs. Concurrent Aggregated Position

Calendar Year	Graduates Employed in the Field in a Single Position	Graduates Employed in the Field in Concurrent Aggregated Positions	Total Graduates Employed in the Field
2017	0	0	0
2018	0	0	0



# Self-Employed / Freelance Positions

Calendar Year	Graduates Employed who are Self-Employed or Working Freelance	Total Graduates Employed in the Field
2017	0	0
2018	0	0

# **Institutional Employment**

Calendar Year	Graduates Employed in the Field who are Employed by the Institution, an Employer owned by the Institution, or an employer who Shares Ownership with the Institution.	Total Graduates Employed in the Field
2017	0	0
2018	0	0

Student's Initials: \_\_\_\_\_ Date: \_\_\_\_

Initial only after you have had sufficient time to read and understand the information.

# License Examination Passage Rates (includes data for the two calendar years prior to reporting)

This program does not prepare students for a state licensure examination or this information is not available.

Calendar Year	Number of Graduates	Number of Students Taking Exam	Number Who Passed Exam	Number Who Failed Exam	Passage Rate
2017	n/a	n/a	n/a	n/a	n/a
2018	n/a	n/a	n/a	n/a	n/a

Student's Initials: \_\_\_\_\_ Date: \_\_\_\_\_



#### Salary and Wage Information (includes data for the two calendar years prior to reporting)

Calendar Year	Graduates Available for Employment	Graduates Employed in Field	No Salary Information Reported
2017	39	0	0
2018	30	0	0

#### Annual Salary and Wages Reported for Graduates Employed in the Field

Calendar Year	\$1 - \$20,000	\$20,001 - \$25,000	\$25,001 - \$30,000	\$30,001 - \$35,000	\$35,001 - \$40,000	\$40,001 - \$45,000	\$45,001 - \$50,000
2017	0	0	0	0	0	0	0
2018	0	0	0	0	0	0	0

Calendar Year	\$50,001 - \$55,000	\$55,001 - \$60,000	\$60,001 - \$65,000	\$65,001 - \$70,000	\$70,001 - \$75,000	\$75,000 and Over
2017	0	0	0	0	0	0
2018	0	0	0	0	0	0

A list of sources used to substantiate salary disclosures is available from the school. To obtain this information, please contact a local student support advisor.

Student's Initials:\_\_\_\_\_Date: \_\_\_\_\_

#### Initial only after you have had sufficient time to read and understand the information.

#### Cost of Educational Program

Total charges for the program for students completing on time in 2017: \$79,546 Total charges may be higher for students that do not complete on time.

Total charges for the program for students completing on time in 2018: \$79,706 Total charges may be higher for students that do not complete on time.

Student's Initials: \_\_\_\_\_ Date: \_\_\_\_\_



# **Federal Student Loan Debt**

Calendar Year(s)	Most recent three year cohort default rate, as reported by the United States Department of Education. <sup>1</sup>	The percentage of enrolled students in 2017/18 receiving federal student loans to pay for this program.	The percentage of graduates in 2017/18 who took out federal student loans to pay for this program.	The average amount of federal student loan debt of 2017/18 graduates who took out federal student loans at this institution.
2017	11.2%	71%	74%	\$42,262
2018	9.9%	68%	75%	\$44,590

<sup>1</sup>The percentage of students who defaulted on their federal student loans is called the Cohort Default Rate (CDR). It shows the percentage of this school's students who were more than 270 days (9 months) behind on their federal student loans within three years of when the first payment was due. This is the most recent CDR reported by the U.S. Department of Education.

Student's Initials: \_\_\_\_\_ Date:



This fact sheet is filed with the Bureau for Private Postsecondary Education. Regardless of any information you may have relating to completion rates, placement rates, starting salaries, or license exam passage rates, this fact sheet contains the information as calculated pursuant to state law.

Any questions a student may have regarding this fact sheet that have not been satisfactorily answered by the institution may be directed to the Bureau for Private Postsecondary Education at 2535 Capitol Oaks Drive, Suite 400, Sacramento, CA 95833, www.bppe.ca.gov, toll-free telephone number (888) 370-7589 or by fax (916) 263-1897.

My signature below certifies that I have read and understand this School Performance Fact Sheet. The School Performance Fact Sheet was reviewed and discussed with a school official prior to signing an enrollment agreement.

Student's Name (print)

**Student's Signature** 

Date

**Advisor's Signature** 

Date



### **Definitions**

- "Number of Students Who Began the Program" means the number of students who began a program who were scheduled to complete the program within 100% of the published program length within the reporting calendar year and excludes all students who cancelled during the cancellation period.
- "Students Available for Graduation" is the number of students who began the program minus the number of students who have died, been incarcerated, or been called to active military duty.
- "Number of On-time Graduates" is the number of students who completed the program within 100% of the published program length within the reporting calendar year.
- "On-time Completion Rate" is the number of on-time graduates divided by the number of students available for graduation.
- "150% Graduates" is the number of students who completed the program within 150% of the program length (includes on-time graduates).
- "150% Completion Rate" is the number of students who completed the program in the reported calendar year within 150% of the published program length, including on-time graduates, divided by the number of students available for graduation.
- "Graduates Available for Employment" means the number of graduates minus the number of graduates unavailable for employment.
- "Graduates Unavailable for Employment" means the graduates who, after graduation, die, become incarcerated, are called to active military duty, are international students that leave the United States or do not have a visa allowing employment in the United States, or are continuing their education in an accredited or bureau-approved postsecondary institution.
- "Graduates Employed in the Field" means graduates who beginning within six months after a student completes the applicable educational program are gainfully employed, whose employment has been reported, and for whom the institution has documented verification of employment. For occupations for which the state requires passing an examination, the six month period begins after the announcement of the examination results for the first examination available after a student completes an applicable educational program.



- "Placement Rate Employed in the Field" is calculated by dividing the number of graduates gainfully employed in the field by the number of graduates available for employment.
- "Number of Graduates Taking Exam" is the number of graduates who took the first available exam in the reported calendar year.
- "First Available Exam Date" is the date for the first available exam after a student completed a program.
- "Passage Rate" is calculated by dividing the number of graduates who passed the exam by the number of graduates who took the reported licensing exam.
- "Number Who Passed First Available Exam" is the number of graduates who took and passed the first available licensing exam after completing the program.
- "Salary" is as reported by graduate or graduate's employer.
- "No Salary Information Reported" is the number of graduates for whom, after making reasonable attempts, the school was not able to obtain salary information.
- "n/a" indicates that information is not available because either the program is too new or the information is not applicable to the program.



# STATE OF CALIFORNIA STUDENT'S RIGHT TO CANCEL

# A signed and dated copy of right to cancel must be attached to the enrollment agreement/graduate registration form of every California resident enrolling at DeVry University.

The Bureau for Private Postsecondary Education (BPPE) requires a full refund will be made to any student who cancels the enrollment agreement and obtains a refund of charges paid through attendance at the first class session, or the seventh day after enrollment, whichever is later.

DeVry's California Buyer's Right to Cancel policy allows students to cancel their enrollment agreement at any time prior to midnight of the tenth business day after signing an enrollment agreement, or through attendance at the first class session, whichever is later, for a return of all monies paid. The application fee will be refunded within 10 business days. To cancel enrollment, submit a signed and dated notice stating the applicant no longer wishes to enroll with the applicant's name and address (required to process the cancellation) to:

#### By mail:

DeVry University 1200 East Diehl Road Naperville, IL 60563 Attn: Customer Service

**By fax:** 630-574-1968

By email: DVUApplicationCancellations@devry.edu

My signature below certifies that I have read and understand the information contained in the California Student's Right to Cancel and that I have received an exact copy.

Student's Name (print)	Student's Signature	Date	
Advisor's Signature	Date		



Bachelor of Science in Healthcare Administration

4 years with full-time enrollment 3880 Kilroy Airport Way Long Beach, CA 90806 562-427-0861

www.devry.edu

# SCHOOL PERFORMANCE FACT SHEET: Calendar years 2017 & 2018

**On-Time Completion Rates (Graduation Rates)** (includes data for the two calendar years prior to reporting)

Calendar Year	Number of Students Who Began The Program	Students Available for Graduation	Number of On- Time Graduates	On-Time Completion Rate
2017	5	5	0	0%
2018	4	4	1	25%

Student's Initials:\_\_\_\_\_Date: \_\_\_\_



#### Job Placement Rates (includes data for the two calendar years prior to reporting)

Calendar Year	Number of Students Who Began Program	Number of Graduates	Graduates Available for Employment	Graduates Employed in the Field	Placement Rate % Employed in the Field
2017	5	0	0	0	0%
2018	4	1	1	0	0%

You may obtain from the institution a list of the employment positions determined to be in the field for which a student received education and training. For undergraduate programs, this information is found within the academic catalog accessible at <u>https://www.devry.edu/d/US\_Catalog.pdf</u>. For graduate programs, this information is found within the academic catalog accessible at <u>https://www.devry.edu/d/US\_Catalog.pdf</u>.

#### <u>Gainfully Employed Categories (includes data for the two calendar years prior to reporting)</u>

Calendar Year	Graduates Employed in the Field 20-29 Hours per Week	Graduates Employed in the Field at Least 30 Hours Per Week	Total Graduates Employed in the Field
2017	0	0	0
2018	0	0	0

#### Part-Time vs. Full-Time Employment

# Single Position vs. Concurrent Aggregated Position

Calendar Year	Graduates Employed in the Field in a Single Position	Graduates Employed in the Field in Concurrent Aggregated Positions	Total Graduates Employed in the Field
2017	0	0	0
2018	0	0	0



# Self-Employed / Freelance Positions

Calendar Year	Graduates Employed who are Self-Employed or Working Freelance	Total Graduates Employed in the Field
2017	0	0
2018	0	0

# **Institutional Employment**

Calendar Year	Graduates Employed in the Field who are Employed by the Institution, an Employer owned by the Institution, or an employer who Shares Ownership with the Institution.	Total Graduates Employed in the Field
2017	0	0
2018	0	0

Student's Initials: \_\_\_\_\_ Date: \_\_\_\_

Initial only after you have had sufficient time to read and understand the information.

# License Examination Passage Rates (includes data for the two calendar years prior to reporting)

This program does not prepare students for a state licensure examination or this information is not available.

Calendar Year	Number of Graduates	Number of Students Taking Exam	Number Who Passed Exam	Number Who Failed Exam	Passage Rate
2017	n/a	n/a	n/a	n/a	n/a
2018	n/a	n/a	n/a	n/a	n/a

Student's Initials: \_\_\_\_\_ Date: \_\_\_\_\_



#### Salary and Wage Information (includes data for the two calendar years prior to reporting)

Calendar Year	Graduates Available for Employment	Graduates Employed in Field	No Salary Information Reported
2017	0	0	0
2018	1	0	0

#### Annual Salary and Wages Reported for Graduates Employed in the Field

Calendar Year	\$1 - \$20,000	\$20,001 - \$25,000	\$25,001 - \$30,000	\$30,001 - \$35,000	\$35,001 - \$40,000	\$40,001 - \$45,000	\$45,001 - \$50,000
2017	0	0	0	0	0	0	0
2018	0	0	0	0	0	0	0

Calendar Year	\$50,001 - \$55,000	\$55,001 - \$60,000	\$60,001 - \$65,000	\$65,001 - \$70,000	\$70,001 - \$75,000	\$75,000 and Over
2017	0	0	0	0	0	0
2018	0	0	0	0	0	0

A list of sources used to substantiate salary disclosures is available from the school. To obtain this information, please contact a local student support advisor.

Student's Initials:\_\_\_\_\_Date: \_\_\_\_\_

#### Initial only after you have had sufficient time to read and understand the information.

#### Cost of Educational Program

Total charges for the program for students completing on time in 2017: \$65,392 Total charges may be higher for students that do not complete on time.

Total charges for the program for students completing on time in 2018: \$66,812 Total charges may be higher for students that do not complete on time.

Student's Initials: \_\_\_\_\_ Date: \_\_\_\_\_



# **Federal Student Loan Debt**

Calendar Year(s)	Most recent three year cohort default rate, as reported by the United States Department of Education. <sup>1</sup>	The percentage of enrolled students in 2017/18 receiving federal student loans to pay for this program.	The percentage of graduates in 2017/18 who took out federal student loans to pay for this program.	The average amount of federal student loan debt of 2017/18 graduates who took out federal student loans at this institution.
2017	11.2%	71%	0%	\$0
2018	9.9%	83%	0%	\$0

<sup>1</sup>The percentage of students who defaulted on their federal student loans is called the Cohort Default Rate (CDR). It shows the percentage of this school's students who were more than 270 days (9 months) behind on their federal student loans within three years of when the first payment was due. This is the most recent CDR reported by the U.S. Department of Education.

Student's Initials: \_\_\_\_\_ Date:



This fact sheet is filed with the Bureau for Private Postsecondary Education. Regardless of any information you may have relating to completion rates, placement rates, starting salaries, or license exam passage rates, this fact sheet contains the information as calculated pursuant to state law.

Any questions a student may have regarding this fact sheet that have not been satisfactorily answered by the institution may be directed to the Bureau for Private Postsecondary Education at 2535 Capitol Oaks Drive, Suite 400, Sacramento, CA 95833, www.bppe.ca.gov, toll-free telephone number (888) 370-7589 or by fax (916) 263-1897.

My signature below certifies that I have read and understand this School Performance Fact Sheet. The School Performance Fact Sheet was reviewed and discussed with a school official prior to signing an enrollment agreement.

Student's Name (print)

**Student's Signature** 

Date

**Advisor's Signature** 

Date



### **Definitions**

- "Number of Students Who Began the Program" means the number of students who began a program who were scheduled to complete the program within 100% of the published program length within the reporting calendar year and excludes all students who cancelled during the cancellation period.
- "Students Available for Graduation" is the number of students who began the program minus the number of students who have died, been incarcerated, or been called to active military duty.
- "Number of On-time Graduates" is the number of students who completed the program within 100% of the published program length within the reporting calendar year.
- "On-time Completion Rate" is the number of on-time graduates divided by the number of students available for graduation.
- "150% Graduates" is the number of students who completed the program within 150% of the program length (includes on-time graduates).
- "150% Completion Rate" is the number of students who completed the program in the reported calendar year within 150% of the published program length, including on-time graduates, divided by the number of students available for graduation.
- "Graduates Available for Employment" means the number of graduates minus the number of graduates unavailable for employment.
- "Graduates Unavailable for Employment" means the graduates who, after graduation, die, become incarcerated, are called to active military duty, are international students that leave the United States or do not have a visa allowing employment in the United States, or are continuing their education in an accredited or bureau-approved postsecondary institution.
- "Graduates Employed in the Field" means graduates who beginning within six months after a student completes the applicable educational program are gainfully employed, whose employment has been reported, and for whom the institution has documented verification of employment. For occupations for which the state requires passing an examination, the six month period begins after the announcement of the examination results for the first examination available after a student completes an applicable educational program.



- "Placement Rate Employed in the Field" is calculated by dividing the number of graduates gainfully employed in the field by the number of graduates available for employment.
- "Number of Graduates Taking Exam" is the number of graduates who took the first available exam in the reported calendar year.
- "First Available Exam Date" is the date for the first available exam after a student completed a program.
- "Passage Rate" is calculated by dividing the number of graduates who passed the exam by the number of graduates who took the reported licensing exam.
- "Number Who Passed First Available Exam" is the number of graduates who took and passed the first available licensing exam after completing the program.
- "Salary" is as reported by graduate or graduate's employer.
- "No Salary Information Reported" is the number of graduates for whom, after making reasonable attempts, the school was not able to obtain salary information.
- "n/a" indicates that information is not available because either the program is too new or the information is not applicable to the program.



# STATE OF CALIFORNIA STUDENT'S RIGHT TO CANCEL

# A signed and dated copy of right to cancel must be attached to the enrollment agreement/graduate registration form of every California resident enrolling at DeVry University.

The Bureau for Private Postsecondary Education (BPPE) requires a full refund will be made to any student who cancels the enrollment agreement and obtains a refund of charges paid through attendance at the first class session, or the seventh day after enrollment, whichever is later.

DeVry's California Buyer's Right to Cancel policy allows students to cancel their enrollment agreement at any time prior to midnight of the tenth business day after signing an enrollment agreement, or through attendance at the first class session, whichever is later, for a return of all monies paid. The application fee will be refunded within 10 business days. To cancel enrollment, submit a signed and dated notice stating the applicant no longer wishes to enroll with the applicant's name and address (required to process the cancellation) to:

#### By mail:

DeVry University 1200 East Diehl Road Naperville, IL 60563 Attn: Customer Service

**By fax:** 630-574-1968

By email: DVUApplicationCancellations@devry.edu

My signature below certifies that I have read and understand the information contained in the California Student's Right to Cancel and that I have received an exact copy.

Student's Name (print)	Student's Signature	Date	
Advisor's Signature	Date		



Bachelor of Science in Justice Administration

4 years with full-time enrollment 3880 Kilroy Airport Way Long Beach, CA 90806 562-427-0861

www.devry.edu

# SCHOOL PERFORMANCE FACT SHEET: Calendar years 2017 & 2018

**On-Time Completion Rates (Graduation Rates)** (includes data for the two calendar years prior to reporting)

Calendar Year	Number of Students Who Began The Program	Students Available for Graduation	Number of On- Time Graduates	On-Time Completion Rate
2017	18	18	7	39%
2018	11	11	4	36%

Student's Initials: \_\_\_\_\_Date: \_\_\_\_



#### Job Placement Rates (includes data for the two calendar years prior to reporting)

Calendar Year	Number of Students Who Began Program	Number of Graduates	Graduates Available for Employment	Graduates Employed in the Field	Placement Rate % Employed in the Field
2017	18	7	7	0	0%
2018	11	4	4	0	0%

You may obtain from the institution a list of the employment positions determined to be in the field for which a student received education and training. For undergraduate programs, this information is found within the academic catalog accessible at <u>https://www.devry.edu/d/US\_Catalog.pdf</u>. For graduate programs, this information is found within the academic catalog accessible at <u>https://www.devry.edu/d/US\_Catalog.pdf</u>.

#### <u>Gainfully Employed Categories (includes data for the two calendar years prior to reporting)</u>

Calendar Year	Graduates Employed in the Field 20-29 Hours per Week	Graduates Employed in the Field at Least 30 Hours Per Week	Total Graduates Employed in the Field
2017	0	0	0
2018	0	0	0

#### Part-Time vs. Full-Time Employment

# Single Position vs. Concurrent Aggregated Position

Calendar Year	Graduates Employed in the Field in a Single Position	Graduates Employed in the Field in Concurrent Aggregated Positions	Total Graduates Employed in the Field
2017	0	0	0
2018	0	0	0



# Self-Employed / Freelance Positions

Calendar Year	Graduates Employed who are Self-Employed or Working Freelance	Total Graduates Employed in the Field
2017	0	0
2018	0	0

# **Institutional Employment**

Calendar Year	Graduates Employed in the Field who are Employed by the Institution, an Employer owned by the Institution, or an employer who Shares Ownership with the Institution.	Total Graduates Employed in the Field
2017	0	0
2018	0	0

Student's Initials: \_\_\_\_\_ Date: \_\_\_\_

Initial only after you have had sufficient time to read and understand the information.

# License Examination Passage Rates (includes data for the two calendar years prior to reporting)

This program does not prepare students for a state licensure examination or this information is not available.

Calendar Year	Number of Graduates	Number of Students Taking Exam	Number Who Passed Exam	Number Who Failed Exam	Passage Rate
2017	n/a	n/a	n/a	n/a	n/a
2018	n/a	n/a	n/a	n/a	n/a

Student's Initials: \_\_\_\_\_ Date: \_\_\_\_\_



#### Salary and Wage Information (includes data for the two calendar years prior to reporting)

Calendar Year	Graduates Available for Employment	Graduates Employed in Field	No Salary Information Reported
2017	7	0	0
2018	4	0	0

#### Annual Salary and Wages Reported for Graduates Employed in the Field

Calendar Year	\$1 - \$20,000	\$20,001 - \$25,000	\$25,001 - \$30,000	\$30,001 - \$35,000	\$35,001 - \$40,000	\$40,001 - \$45,000	\$45,001 - \$50,000
2017	0	0	0	0	0	0	0
2018	0	0	0	0	0	0	0

Calendar Year	\$50,001 - \$55,000	\$55,001 - \$60,000	\$60,001 - \$65,000	\$65,001 - \$70,000	\$70,001 - \$75,000	\$75,000 and Over
2017	0	0	0	0	0	0
2018	0	0	0	0	0	0

A list of sources used to substantiate salary disclosures is available from the school. To obtain this information, please contact a local student support advisor.

Student's Initials:\_\_\_\_\_Date: \_\_\_\_\_

#### Initial only after you have had sufficient time to read and understand the information.

#### Cost of Educational Program

Total charges for the program for students completing on time in 2017: \$78,328 Total charges may be higher for students that do not complete on time.

Total charges for the program for students completing on time in 2018: \$78,488 Total charges may be higher for students that do not complete on time.

Student's Initials: \_\_\_\_\_ Date: \_\_\_\_\_



# **Federal Student Loan Debt**

Calendar Year(s)	Most recent three year cohort default rate, as reported by the United States Department of Education. <sup>1</sup>	The percentage of enrolled students in 2017/18 receiving federal student loans to pay for this program.	The percentage of graduates in 2017/18 who took out federal student loans to pay for this program.	The average amount of federal student loan debt of 2017/18 graduates who took out federal student loans at this institution.
2017	11.2%	71%	88%	\$27,225
2018	9.9%	69%	71%	\$49,726

<sup>1</sup>The percentage of students who defaulted on their federal student loans is called the Cohort Default Rate (CDR). It shows the percentage of this school's students who were more than 270 days (9 months) behind on their federal student loans within three years of when the first payment was due. This is the most recent CDR reported by the U.S. Department of Education.

Student's Initials: \_\_\_\_\_ Date:



This fact sheet is filed with the Bureau for Private Postsecondary Education. Regardless of any information you may have relating to completion rates, placement rates, starting salaries, or license exam passage rates, this fact sheet contains the information as calculated pursuant to state law.

Any questions a student may have regarding this fact sheet that have not been satisfactorily answered by the institution may be directed to the Bureau for Private Postsecondary Education at 2535 Capitol Oaks Drive, Suite 400, Sacramento, CA 95833, www.bppe.ca.gov, toll-free telephone number (888) 370-7589 or by fax (916) 263-1897.

My signature below certifies that I have read and understand this School Performance Fact Sheet. The School Performance Fact Sheet was reviewed and discussed with a school official prior to signing an enrollment agreement.

Student's Name (print)

**Student's Signature** 

Date

**Advisor's Signature** 

Date



### **Definitions**

- "Number of Students Who Began the Program" means the number of students who began a program who were scheduled to complete the program within 100% of the published program length within the reporting calendar year and excludes all students who cancelled during the cancellation period.
- "Students Available for Graduation" is the number of students who began the program minus the number of students who have died, been incarcerated, or been called to active military duty.
- "Number of On-time Graduates" is the number of students who completed the program within 100% of the published program length within the reporting calendar year.
- "On-time Completion Rate" is the number of on-time graduates divided by the number of students available for graduation.
- "150% Graduates" is the number of students who completed the program within 150% of the program length (includes on-time graduates).
- "150% Completion Rate" is the number of students who completed the program in the reported calendar year within 150% of the published program length, including on-time graduates, divided by the number of students available for graduation.
- "Graduates Available for Employment" means the number of graduates minus the number of graduates unavailable for employment.
- "Graduates Unavailable for Employment" means the graduates who, after graduation, die, become incarcerated, are called to active military duty, are international students that leave the United States or do not have a visa allowing employment in the United States, or are continuing their education in an accredited or bureau-approved postsecondary institution.
- "Graduates Employed in the Field" means graduates who beginning within six months after a student completes the applicable educational program are gainfully employed, whose employment has been reported, and for whom the institution has documented verification of employment. For occupations for which the state requires passing an examination, the six month period begins after the announcement of the examination results for the first examination available after a student completes an applicable educational program.



- "Placement Rate Employed in the Field" is calculated by dividing the number of graduates gainfully employed in the field by the number of graduates available for employment.
- "Number of Graduates Taking Exam" is the number of graduates who took the first available exam in the reported calendar year.
- "First Available Exam Date" is the date for the first available exam after a student completed a program.
- "Passage Rate" is calculated by dividing the number of graduates who passed the exam by the number of graduates who took the reported licensing exam.
- "Number Who Passed First Available Exam" is the number of graduates who took and passed the first available licensing exam after completing the program.
- "Salary" is as reported by graduate or graduate's employer.
- "No Salary Information Reported" is the number of graduates for whom, after making reasonable attempts, the school was not able to obtain salary information.
- "n/a" indicates that information is not available because either the program is too new or the information is not applicable to the program.



# STATE OF CALIFORNIA STUDENT'S RIGHT TO CANCEL

# A signed and dated copy of right to cancel must be attached to the enrollment agreement/graduate registration form of every California resident enrolling at DeVry University.

The Bureau for Private Postsecondary Education (BPPE) requires a full refund will be made to any student who cancels the enrollment agreement and obtains a refund of charges paid through attendance at the first class session, or the seventh day after enrollment, whichever is later.

DeVry's California Buyer's Right to Cancel policy allows students to cancel their enrollment agreement at any time prior to midnight of the tenth business day after signing an enrollment agreement, or through attendance at the first class session, whichever is later, for a return of all monies paid. The application fee will be refunded within 10 business days. To cancel enrollment, submit a signed and dated notice stating the applicant no longer wishes to enroll with the applicant's name and address (required to process the cancellation) to:

#### By mail:

DeVry University 1200 East Diehl Road Naperville, IL 60563 Attn: Customer Service

**By fax:** 630-574-1968

By email: DVUApplicationCancellations@devry.edu

My signature below certifies that I have read and understand the information contained in the California Student's Right to Cancel and that I have received an exact copy.

Student's Name (print)	Student's Signature	Date	
Advisor's Signature	Date		



Bachelor of Science in Management

4 years with full-time enrollment 3880 Kilroy Airport Way Long Beach, CA 90806 562-427-0861

www.devry.edu

# SCHOOL PERFORMANCE FACT SHEET: Calendar years 2017 & 2018

**On-Time Completion Rates (Graduation Rates)** (includes data for the two calendar years prior to reporting)

Calendar Year	Number of Students Who Began The Program	Students Available for Graduation	Number of On- Time Graduates	On-Time Completion Rate
2017	0	0	0	0%
2018	0	0	0	0%

Student's Initials: \_\_\_\_\_Date: \_\_\_\_



#### Job Placement Rates (includes data for the two calendar years prior to reporting)

Calendar Year	Number of Students Who Began Program	Number of Graduates	Graduates Available for Employment	Graduates Employed in the Field	Placement Rate % Employed in the Field
2017	0	0	0	0	0%
2018	0	0	0	0	0%

You may obtain from the institution a list of the employment positions determined to be in the field for which a student received education and training. For undergraduate programs, this information is found within the academic catalog accessible at <u>https://www.devry.edu/d/US\_Catalog.pdf</u>. For graduate programs, this information is found within the academic catalog accessible at <u>https://www.devry.edu/d/US\_Catalog.pdf</u>.

#### <u>Gainfully Employed Categories (includes data for the two calendar years prior to reporting)</u>

Calendar Year	Graduates Employed in the Field 20-29 Hours per Week	Graduates Employed in the Field at Least 30 Hours Per Week	Total Graduates Employed in the Field
2017	0	0	0
2018	0	0	0

#### Part-Time vs. Full-Time Employment

# Single Position vs. Concurrent Aggregated Position

Calendar Year	Graduates Employed in the Field in a Single Position	Graduates Employed in the Field in Concurrent Aggregated Positions	Total Graduates Employed in the Field
2017	0	0	0
2018	0	0	0



# Self-Employed / Freelance Positions

Calendar Year	Graduates Employed who are Self-Employed or Working Freelance	Total Graduates Employed in the Field
2017	0	0
2018	0	0

# **Institutional Employment**

Calendar Year	Graduates Employed in the Field who are Employed by the Institution, an Employer owned by the Institution, or an employer who Shares Ownership with the Institution.	Total Graduates Employed in the Field
2017	0	0
2018	0	0

Student's Initials: \_\_\_\_\_ Date: \_\_\_\_

Initial only after you have had sufficient time to read and understand the information.

# License Examination Passage Rates (includes data for the two calendar years prior to reporting)

This program does not prepare students for a state licensure examination or this information is not available.

Calendar Year	Number of Graduates	Number of Students Taking Exam	Number Who Passed Exam	Number Who Failed Exam	Passage Rate
2017	n/a	n/a	n/a	n/a	n/a
2018	n/a	n/a	n/a	n/a	n/a

Student's Initials: \_\_\_\_\_ Date: \_\_\_\_\_



#### Salary and Wage Information (includes data for the two calendar years prior to reporting)

Calendar Year	Graduates Available for Employment	Graduates Employed in Field	No Salary Information Reported
2017	0	0	0
2018	0	0	0

#### Annual Salary and Wages Reported for Graduates Employed in the Field

Calendar Year	\$1 - \$20,000	\$20,001 - \$25,000	\$25,001 - \$30,000	\$30,001 - \$35,000	\$35,001 - \$40,000	\$40,001 - \$45,000	\$45,001 - \$50,000
2017	0	0	0	0	0	0	0
2018	0	0	0	0	0	0	0

Calendar Year	\$50,001 - \$55,000	\$55,001 - \$60,000	\$60,001 - \$65,000	\$65,001 - \$70,000	\$70,001 - \$75,000	\$75,000 and Over
2017	0	0	0	0	0	0
2018	0	0	0	0	0	0

A list of sources used to substantiate salary disclosures is available from the school. To obtain this information, please contact a local student support advisor.

Student's Initials:\_\_\_\_\_Date: \_\_\_\_\_

#### Initial only after you have had sufficient time to read and understand the information.

#### Cost of Educational Program

Total charges for the program for students completing on time in 2017: \$63,444 Total charges may be higher for students that do not complete on time.

Total charges for the program for students completing on time in 2018: \$64,824 Total charges may be higher for students that do not complete on time.

Student's Initials: \_\_\_\_\_ Date: \_\_\_\_\_



# **Federal Student Loan Debt**

Calendar Year(s)	Most recent three year cohort default rate, as reported by the United States Department of Education. <sup>1</sup>	The percentage of enrolled students in 2017/18 receiving federal student loans to pay for this program.	The percentage of graduates in 2017/18 who took out federal student loans to pay for this program.	The average amount of federal student loan debt of 2017/18 graduates who took out federal student loans at this institution.
2017	11.2%	25%	0%	\$0
2018	9.9%	58%	50%	\$10,281

<sup>1</sup>The percentage of students who defaulted on their federal student loans is called the Cohort Default Rate (CDR). It shows the percentage of this school's students who were more than 270 days (9 months) behind on their federal student loans within three years of when the first payment was due. This is the most recent CDR reported by the U.S. Department of Education.

Student's Initials: \_\_\_\_\_ Date:



This fact sheet is filed with the Bureau for Private Postsecondary Education. Regardless of any information you may have relating to completion rates, placement rates, starting salaries, or license exam passage rates, this fact sheet contains the information as calculated pursuant to state law.

Any questions a student may have regarding this fact sheet that have not been satisfactorily answered by the institution may be directed to the Bureau for Private Postsecondary Education at 2535 Capitol Oaks Drive, Suite 400, Sacramento, CA 95833, www.bppe.ca.gov, toll-free telephone number (888) 370-7589 or by fax (916) 263-1897.

My signature below certifies that I have read and understand this School Performance Fact Sheet. The School Performance Fact Sheet was reviewed and discussed with a school official prior to signing an enrollment agreement.

Student's Name (print)

**Student's Signature** 

Date

**Advisor's Signature** 

Date



### **Definitions**

- "Number of Students Who Began the Program" means the number of students who began a program who were scheduled to complete the program within 100% of the published program length within the reporting calendar year and excludes all students who cancelled during the cancellation period.
- "Students Available for Graduation" is the number of students who began the program minus the number of students who have died, been incarcerated, or been called to active military duty.
- "Number of On-time Graduates" is the number of students who completed the program within 100% of the published program length within the reporting calendar year.
- "On-time Completion Rate" is the number of on-time graduates divided by the number of students available for graduation.
- "150% Graduates" is the number of students who completed the program within 150% of the program length (includes on-time graduates).
- "150% Completion Rate" is the number of students who completed the program in the reported calendar year within 150% of the published program length, including on-time graduates, divided by the number of students available for graduation.
- "Graduates Available for Employment" means the number of graduates minus the number of graduates unavailable for employment.
- "Graduates Unavailable for Employment" means the graduates who, after graduation, die, become incarcerated, are called to active military duty, are international students that leave the United States or do not have a visa allowing employment in the United States, or are continuing their education in an accredited or bureau-approved postsecondary institution.
- "Graduates Employed in the Field" means graduates who beginning within six months after a student completes the applicable educational program are gainfully employed, whose employment has been reported, and for whom the institution has documented verification of employment. For occupations for which the state requires passing an examination, the six month period begins after the announcement of the examination results for the first examination available after a student completes an applicable educational program.



- "Placement Rate Employed in the Field" is calculated by dividing the number of graduates gainfully employed in the field by the number of graduates available for employment.
- "Number of Graduates Taking Exam" is the number of graduates who took the first available exam in the reported calendar year.
- "First Available Exam Date" is the date for the first available exam after a student completed a program.
- "Passage Rate" is calculated by dividing the number of graduates who passed the exam by the number of graduates who took the reported licensing exam.
- "Number Who Passed First Available Exam" is the number of graduates who took and passed the first available licensing exam after completing the program.
- "Salary" is as reported by graduate or graduate's employer.
- "No Salary Information Reported" is the number of graduates for whom, after making reasonable attempts, the school was not able to obtain salary information.
- "n/a" indicates that information is not available because either the program is too new or the information is not applicable to the program.



# STATE OF CALIFORNIA STUDENT'S RIGHT TO CANCEL

# A signed and dated copy of right to cancel must be attached to the enrollment agreement/graduate registration form of every California resident enrolling at DeVry University.

The Bureau for Private Postsecondary Education (BPPE) requires a full refund will be made to any student who cancels the enrollment agreement and obtains a refund of charges paid through attendance at the first class session, or the seventh day after enrollment, whichever is later.

DeVry's California Buyer's Right to Cancel policy allows students to cancel their enrollment agreement at any time prior to midnight of the tenth business day after signing an enrollment agreement, or through attendance at the first class session, whichever is later, for a return of all monies paid. The application fee will be refunded within 10 business days. To cancel enrollment, submit a signed and dated notice stating the applicant no longer wishes to enroll with the applicant's name and address (required to process the cancellation) to:

#### By mail:

DeVry University 1200 East Diehl Road Naperville, IL 60563 Attn: Customer Service

**By fax:** 630-574-1968

By email: DVUApplicationCancellations@devry.edu

My signature below certifies that I have read and understand the information contained in the California Student's Right to Cancel and that I have received an exact copy.

Student's Name (print)	Student's Signature	Date	
Advisor's Signature	Date		



Bachelor of Science in Technical Management

4 years with full-time enrollment 3880 Kilroy Airport Way Long Beach, CA 90806 562-427-0861

www.devry.edu

# SCHOOL PERFORMANCE FACT SHEET: Calendar years 2017 & 2018

**On-Time Completion Rates (Graduation Rates)** (includes data for the two calendar years prior to reporting)

Calendar Year	Number of Students Who Began The Program	Students Available for Graduation	Number of On- Time Graduates	On-Time Completion Rate
2017	146	146	60	41%
2018	80	80	26	33%

Student's Initials: \_\_\_\_\_Date: \_\_\_\_





Calendar Year	Number of Students Who Began Program	Number of Graduates	Graduates Available for Employment	Graduates Employed in the Field	Placement Rate % Employed in the Field
2017	146	60	60	0	0%
2018	80	26	26	0	0%

Job Placement Rates (includes data for the two calendar years prior to reporting)

You may obtain from the institution a list of the employment positions determined to be in the field for which a student received education and training. For undergraduate programs, this information is found within the academic catalog accessible at <a href="https://www.devry.edu/d/US\_Catalog.pdf">https://www.devry.edu/d/US\_Catalog.pdf</a>. For graduate programs, this information is found within the academic catalog accessible at <a href="https://www.devry.edu/d/US\_Catalog.pdf">https://www.devry.edu/d/US\_Catalog.pdf</a>. For graduate programs, this information is found within the academic catalog accessible at <a href="https://www.devry.edu/d/US\_Catalog.pdf">https://www.devry.edu/d/US\_Catalog.pdf</a>.

#### <u>Gainfully Employed Categories (includes data for the two calendar years prior to reporting)</u>

Calendar Year	Graduates Employed in the Field 20-29 Hours per Week	Graduates Employed in the Field at Least 30 Hours Per Week	Total Graduates Employed in the Field
2017	0	0	0
2018	0	0	0

Part-Time vs. Full-Time Employment

# Single Position vs. Concurrent Aggregated Position

Calendar Year	Graduates Employed in the Field in a Single Position	Graduates Employed in the Field in Concurrent Aggregated Positions	Total Graduates Employed in the Field
2017	0	0	0
2018	0	0	0



# Self-Employed / Freelance Positions

Calendar Year	Graduates Employed who are Self-Employed or Working Freelance	Total Graduates Employed in the Field
2017	0	0
2018	0	0

# **Institutional Employment**

Calendar Year	Graduates Employed in the Field who are Employed by the Institution, an Employer owned by the Institution, or an employer who Shares Ownership with the Institution.	Total Graduates Employed in the Field
2017	0	0
2018	0	0

Student's Initials: \_\_\_\_\_ Date: \_\_\_\_

Initial only after you have had sufficient time to read and understand the information.

# License Examination Passage Rates (includes data for the two calendar years prior to reporting)

This program does not prepare students for a state licensure examination or this information is not available.

Calendar Year	Number of Graduates	Number of Students Taking Exam	Number Who Passed Exam	Number Who Failed Exam	Passage Rate
2017	n/a	n/a	n/a	n/a	n/a
2018	n/a	n/a	n/a	n/a	n/a

Student's Initials: \_\_\_\_\_ Date: \_\_\_\_\_



#### Salary and Wage Information (includes data for the two calendar years prior to reporting)

Calendar Year	Graduates Available for Employment	Graduates Employed in Field	No Salary Information Reported
2017	0	0	0
2018	0	0	0

#### Annual Salary and Wages Reported for Graduates Employed in the Field

Calendar Year	\$1 - \$20,000	\$20,001 - \$25,000	\$25,001 - \$30,000	\$30,001 - \$35,000	\$35,001 - \$40,000	\$40,001 - \$45,000	\$45,001 - \$50,000
2017	0	0	0	0	0	0	0
2018	0	0	0	0	0	0	0

Calendar Year	\$50,001 - \$55,000	\$55,001 - \$60,000	\$60,001 - \$65,000	\$65,001 - \$70,000	\$70,001 - \$75,000	\$75,000 and Over
2017	0	0	0	0	0	0
2018	0	0	0	0	0	0

A list of sources used to substantiate salary disclosures is available from the school. To obtain this information, please contact a local student support advisor.

Student's Initials:\_\_\_\_\_Date: \_\_\_\_\_

#### Initial only after you have had sufficient time to read and understand the information.

#### Cost of Educational Program

Total charges for the program for students completing on time in 2017: \$63,444 Total charges may be higher for students that do not complete on time.

Total charges for the program for students completing on time in 2018: \$64,824 Total charges may be higher for students that do not complete on time.

Student's Initials: \_\_\_\_\_ Date: \_\_\_\_\_



# **Federal Student Loan Debt**

Calendar Year(s)	Most recent three year cohort default rate, as reported by the United States Department of Education. <sup>1</sup>	The percentage of enrolled students in 2017/18 receiving federal student loans to pay for this program.	The percentage of graduates in 2017/18 who took out federal student loans to pay for this program.	The average amount of federal student loan debt of 2017/18 graduates who took out federal student loans at this institution.
2017	11.2%	61%	58%	\$30,778
2018	9.9%	57%	71%	\$21,325

<sup>1</sup>The percentage of students who defaulted on their federal student loans is called the Cohort Default Rate (CDR). It shows the percentage of this school's students who were more than 270 days (9 months) behind on their federal student loans within three years of when the first payment was due. This is the most recent CDR reported by the U.S. Department of Education.

Student's Initials: \_\_\_\_\_ Date:



This fact sheet is filed with the Bureau for Private Postsecondary Education. Regardless of any information you may have relating to completion rates, placement rates, starting salaries, or license exam passage rates, this fact sheet contains the information as calculated pursuant to state law.

Any questions a student may have regarding this fact sheet that have not been satisfactorily answered by the institution may be directed to the Bureau for Private Postsecondary Education at 2535 Capitol Oaks Drive, Suite 400, Sacramento, CA 95833, www.bppe.ca.gov, toll-free telephone number (888) 370-7589 or by fax (916) 263-1897.

My signature below certifies that I have read and understand this School Performance Fact Sheet. The School Performance Fact Sheet was reviewed and discussed with a school official prior to signing an enrollment agreement.

Student's Name (print)

**Student's Signature** 

Date

**Advisor's Signature** 

Date



### **Definitions**

- "Number of Students Who Began the Program" means the number of students who began a program who were scheduled to complete the program within 100% of the published program length within the reporting calendar year and excludes all students who cancelled during the cancellation period.
- "Students Available for Graduation" is the number of students who began the program minus the number of students who have died, been incarcerated, or been called to active military duty.
- "Number of On-time Graduates" is the number of students who completed the program within 100% of the published program length within the reporting calendar year.
- "On-time Completion Rate" is the number of on-time graduates divided by the number of students available for graduation.
- "150% Graduates" is the number of students who completed the program within 150% of the program length (includes on-time graduates).
- "150% Completion Rate" is the number of students who completed the program in the reported calendar year within 150% of the published program length, including on-time graduates, divided by the number of students available for graduation.
- "Graduates Available for Employment" means the number of graduates minus the number of graduates unavailable for employment.
- "Graduates Unavailable for Employment" means the graduates who, after graduation, die, become incarcerated, are called to active military duty, are international students that leave the United States or do not have a visa allowing employment in the United States, or are continuing their education in an accredited or bureau-approved postsecondary institution.
- "Graduates Employed in the Field" means graduates who beginning within six months after a student completes the applicable educational program are gainfully employed, whose employment has been reported, and for whom the institution has documented verification of employment. For occupations for which the state requires passing an examination, the six month period begins after the announcement of the examination results for the first examination available after a student completes an applicable educational program.



- "Placement Rate Employed in the Field" is calculated by dividing the number of graduates gainfully employed in the field by the number of graduates available for employment.
- "Number of Graduates Taking Exam" is the number of graduates who took the first available exam in the reported calendar year.
- "First Available Exam Date" is the date for the first available exam after a student completed a program.
- "Passage Rate" is calculated by dividing the number of graduates who passed the exam by the number of graduates who took the reported licensing exam.
- "Number Who Passed First Available Exam" is the number of graduates who took and passed the first available licensing exam after completing the program.
- "Salary" is as reported by graduate or graduate's employer.
- "No Salary Information Reported" is the number of graduates for whom, after making reasonable attempts, the school was not able to obtain salary information.
- "n/a" indicates that information is not available because either the program is too new or the information is not applicable to the program.



# STATE OF CALIFORNIA STUDENT'S RIGHT TO CANCEL

# A signed and dated copy of right to cancel must be attached to the enrollment agreement/graduate registration form of every California resident enrolling at DeVry University.

The Bureau for Private Postsecondary Education (BPPE) requires a full refund will be made to any student who cancels the enrollment agreement and obtains a refund of charges paid through attendance at the first class session, or the seventh day after enrollment, whichever is later.

DeVry's California Buyer's Right to Cancel policy allows students to cancel their enrollment agreement at any time prior to midnight of the tenth business day after signing an enrollment agreement, or through attendance at the first class session, whichever is later, for a return of all monies paid. The application fee will be refunded within 10 business days. To cancel enrollment, submit a signed and dated notice stating the applicant no longer wishes to enroll with the applicant's name and address (required to process the cancellation) to:

#### By mail:

DeVry University 1200 East Diehl Road Naperville, IL 60563 Attn: Customer Service

**By fax:** 630-574-1968

By email: DVUApplicationCancellations@devry.edu

My signature below certifies that I have read and understand the information contained in the California Student's Right to Cancel and that I have received an exact copy.

Student's Name (print)	Student's Signature	Date	
Advisor's Signature	Date		



Bachelor of Science in Computer Engineering Technology

4.5 years with full-time enrollment3880 Kilroy Airport WayLong Beach, CA 90806562-427-0861

www.devry.edu

# SCHOOL PERFORMANCE FACT SHEET: Calendar years 2017 & 2018

**On-Time Completion Rates (Graduation Rates)** (includes data for the two calendar years prior to reporting)

Calendar Year	Number of Students Who Began The Program	Students Available for Graduation	Number of On- Time Graduates	On-Time Completion Rate
2017	20	20	5	25%
2018	35	35	4	11%

Student's Initials: \_\_\_\_\_Date: \_\_\_\_



#### Job Placement Rates (includes data for the two calendar years prior to reporting)

Calendar Year	Number of Students Who Began Program	Number of Graduates	Graduates Available for Employment	Graduates Employed in the Field	Placement Rate % Employed in the Field
2017	20	5	5	0	0%
2018	35	4	4	0	0%

You may obtain from the institution a list of the employment positions determined to be in the field for which a student received education and training. For undergraduate programs, this information is found within the academic catalog accessible at <a href="https://www.devry.edu/d/US">https://www.devry.edu/d/US</a> Catalog.pdf. For graduate programs, this information is found within the academic catalog accessible at <a href="https://www.devry.edu/d/US">https://www.devry.edu/d/US</a> Catalog.pdf. For graduate programs, this information is found within the academic catalog accessible at <a href="https://www.devry.edu/d/US">https://www.devry.edu/d/US</a> Catalog.pdf.

## <u>Gainfully Employed Categories (includes data for the two calendar years prior to reporting)</u>

Calendar Year	Graduates Employed in the Field 20-29 Hours per Week	Graduates Employed in the Field at Least 30 Hours Per Week	Total Graduates Employed in the Field
2017	0	0	0
2018	0	0	0

#### Part-Time vs. Full-Time Employment

## Single Position vs. Concurrent Aggregated Position

Calendar Year	Graduates Employed in the Field in a Single Position	Graduates Employed in the Field in Concurrent Aggregated Positions	Total Graduates Employed in the Field
2017	0	0	0
2018	0	0	0



# Self-Employed / Freelance Positions

Calendar Year	Graduates Employed who are Self-Employed or Working Freelance	Total Graduates Employed in the Field
2017	0	0
2018	0	0

# **Institutional Employment**

Calendar Year	Graduates Employed in the Field who are Employed by the Institution, an Employer owned by the Institution, or an employer who Shares Ownership with the Institution.	Total Graduates Employed in the Field
2017	0	0
2018	0	0

Student's Initials: \_\_\_\_\_ Date: \_\_\_\_

Initial only after you have had sufficient time to read and understand the information.

# License Examination Passage Rates (includes data for the two calendar years prior to reporting)

This program does not prepare students for a state licensure examination or this information is not available.

Calendar Year	Number of Graduates	Number of Students Taking Exam	Number Who Passed Exam	Number Who Failed Exam	Passage Rate
2017	n/a	n/a	n/a	n/a	n/a
2018	n/a	n/a	n/a	n/a	n/a

Student's Initials: \_\_\_\_\_ Date: \_\_\_\_\_



#### Salary and Wage Information (includes data for the two calendar years prior to reporting)

Calendar Year	Graduates Available for Employment	Graduates Employed in Field	No Salary Information Reported
2017	5	0	0
2018	4	0	0

#### Annual Salary and Wages Reported for Graduates Employed in the Field

Calendar Year	\$1 - \$20,000	\$20,001 - \$25,000	\$25,001 - \$30,000	\$30,001 - \$35,000	\$35,001 - \$40,000	\$40,001 - \$45,000	\$45,001 - \$50,000
2017	0	0	0	0	0	0	0
2018	0	0	0	0	0	0	0

Calendar Year	\$50,001 - \$55,000	\$55,001 - \$60,000	\$60,001 - \$65,000	\$65,001 - \$70,000	\$70,001 - \$75,000	\$75,000 and Over
2017	0	0	0	0	0	0
2018	0	0	0	0	0	0

A list of sources used to substantiate salary disclosures is available from the school. To obtain this information, please contact a local student support advisor.

Student's Initials:\_\_\_\_\_Date: \_\_\_\_\_

#### Initial only after you have had sufficient time to read and understand the information.

#### Cost of Educational Program

Total charges for the program for students completing on time in 2017: \$74,873 Total charges may be higher for students that do not complete on time.

Total charges for the program for students completing on time in 2018: \$76,443 Total charges may be higher for students that do not complete on time.

Student's Initials: \_\_\_\_\_ Date: \_\_\_\_\_



# **Federal Student Loan Debt**

Calendar Year(s)	Most recent three year cohort default rate, as reported by the United States Department of Education. <sup>1</sup>	The percentage of enrolled students in 2017/18 receiving federal student loans to pay for this program.	The percentage of graduates in 2017/18 who took out federal student loans to pay for this program.	The average amount of federal student loan debt of 2017/18 graduates who took out federal student loans at this institution.
2017	11.2%	87%	100%	\$46,512
2018	9.9%	80%	0%	\$0

<sup>1</sup>The percentage of students who defaulted on their federal student loans is called the Cohort Default Rate (CDR). It shows the percentage of this school's students who were more than 270 days (9 months) behind on their federal student loans within three years of when the first payment was due. This is the most recent CDR reported by the U.S. Department of Education.

Student's Initials: \_\_\_\_\_ Date:



This fact sheet is filed with the Bureau for Private Postsecondary Education. Regardless of any information you may have relating to completion rates, placement rates, starting salaries, or license exam passage rates, this fact sheet contains the information as calculated pursuant to state law.

Any questions a student may have regarding this fact sheet that have not been satisfactorily answered by the institution may be directed to the Bureau for Private Postsecondary Education at 2535 Capitol Oaks Drive, Suite 400, Sacramento, CA 95833, www.bppe.ca.gov, toll-free telephone number (888) 370-7589 or by fax (916) 263-1897.

My signature below certifies that I have read and understand this School Performance Fact Sheet. The School Performance Fact Sheet was reviewed and discussed with a school official prior to signing an enrollment agreement.

Student's Name (print)

**Student's Signature** 

Date

**Advisor's Signature** 

Date



# **Definitions**

- "Number of Students Who Began the Program" means the number of students who began a program who were scheduled to complete the program within 100% of the published program length within the reporting calendar year and excludes all students who cancelled during the cancellation period.
- "Students Available for Graduation" is the number of students who began the program minus the number of students who have died, been incarcerated, or been called to active military duty.
- "Number of On-time Graduates" is the number of students who completed the program within 100% of the published program length within the reporting calendar year.
- "On-time Completion Rate" is the number of on-time graduates divided by the number of students available for graduation.
- "150% Graduates" is the number of students who completed the program within 150% of the program length (includes on-time graduates).
- "150% Completion Rate" is the number of students who completed the program in the reported calendar year within 150% of the published program length, including on-time graduates, divided by the number of students available for graduation.
- "Graduates Available for Employment" means the number of graduates minus the number of graduates unavailable for employment.
- "Graduates Unavailable for Employment" means the graduates who, after graduation, die, become incarcerated, are called to active military duty, are international students that leave the United States or do not have a visa allowing employment in the United States, or are continuing their education in an accredited or bureau-approved postsecondary institution.
- "Graduates Employed in the Field" means graduates who beginning within six months after a student completes the applicable educational program are gainfully employed, whose employment has been reported, and for whom the institution has documented verification of employment. For occupations for which the state requires passing an examination, the six month period begins after the announcement of the examination results for the first examination available after a student completes an applicable educational program.



- "Placement Rate Employed in the Field" is calculated by dividing the number of graduates gainfully employed in the field by the number of graduates available for employment.
- "Number of Graduates Taking Exam" is the number of graduates who took the first available exam in the reported calendar year.
- "First Available Exam Date" is the date for the first available exam after a student completed a program.
- "Passage Rate" is calculated by dividing the number of graduates who passed the exam by the number of graduates who took the reported licensing exam.
- "Number Who Passed First Available Exam" is the number of graduates who took and passed the first available licensing exam after completing the program.
- "Salary" is as reported by graduate or graduate's employer.
- "No Salary Information Reported" is the number of graduates for whom, after making reasonable attempts, the school was not able to obtain salary information.
- "n/a" indicates that information is not available because either the program is too new or the information is not applicable to the program.



# STATE OF CALIFORNIA STUDENT'S RIGHT TO CANCEL

# A signed and dated copy of right to cancel must be attached to the enrollment agreement/graduate registration form of every California resident enrolling at DeVry University.

The Bureau for Private Postsecondary Education (BPPE) requires a full refund will be made to any student who cancels the enrollment agreement and obtains a refund of charges paid through attendance at the first class session, or the seventh day after enrollment, whichever is later.

DeVry's California Buyer's Right to Cancel policy allows students to cancel their enrollment agreement at any time prior to midnight of the tenth business day after signing an enrollment agreement, or through attendance at the first class session, whichever is later, for a return of all monies paid. The application fee will be refunded within 10 business days. To cancel enrollment, submit a signed and dated notice stating the applicant no longer wishes to enroll with the applicant's name and address (required to process the cancellation) to:

#### By mail:

DeVry University 1200 East Diehl Road Naperville, IL 60563 Attn: Customer Service

**By fax:** 630-574-1968

By email: DVUApplicationCancellations@devry.edu

My signature below certifies that I have read and understand the information contained in the California Student's Right to Cancel and that I have received an exact copy.

Student's Name (print)	Student's Signature	Date	
Advisor's Signature	Date		



Bachelor of Science in Computer Information Systems

4 years with full-time enrollment 3880 Kilroy Airport Way Long Beach, CA 90806 562-427-0861

www.devry.edu

# SCHOOL PERFORMANCE FACT SHEET: Calendar years 2017 & 2018

**On-Time Completion Rates (Graduation Rates)** (includes data for the two calendar years prior to reporting)

Calendar Year	Number of Students Who Began The Program	Students Available for Graduation	Number of On- Time Graduates	On-Time Completion Rate
2017	77	77	18	23%
2018	60	60	13	22%

Student's Initials: \_\_\_\_\_Date: \_\_\_\_





Calendar Year	Number of Students Who Began Program	Number of Graduates	Graduates Available for Employment	Graduates Employed in the Field	Placement Rate % Employed in the Field
2017	77	18	18	0	0%
2018	60	13	13	0	0%

Job Placement Rates (includes data for the two calendar years prior to reporting)

You may obtain from the institution a list of the employment positions determined to be in the field for which a student received education and training. For undergraduate programs, this information is found within the academic catalog accessible at <a href="https://www.devry.edu/d/US\_Catalog.pdf">https://www.devry.edu/d/US\_Catalog.pdf</a>. For graduate programs, this information is found within the academic catalog accessible at <a href="https://www.devry.edu/d/US\_Catalog.pdf">https://www.devry.edu/d/US\_Catalog.pdf</a>.

## <u>Gainfully Employed Categories (includes data for the two calendar years prior to reporting)</u>

Calendar Year	Graduates Employed in the Field 20-29 Hours per Week	Graduates Employed in the Field at Least 30 Hours Per Week	Total Graduates Employed in the Field
2017	0	0	0
2018	0	0	0

Part-Time vs. Full-Time Employment

# Single Position vs. Concurrent Aggregated Position

Calendar Year	Graduates Employed in the Field in a Single Position	Graduates Employed in the Field in Concurrent Aggregated Positions	Total Graduates Employed in the Field
2017	0	0	0
2018	0	0	0



# Self-Employed / Freelance Positions

Calendar Year	Graduates Employed who are Self-Employed or Working Freelance	Total Graduates Employed in the Field
2017	0	0
2018	0	0

# **Institutional Employment**

Calendar Year	Graduates Employed in the Field who are Employed by the Institution, an Employer owned by the Institution, or an employer who Shares Ownership with the Institution.	Total Graduates Employed in the Field
2017	0	0
2018	0	0

Student's Initials: \_\_\_\_\_ Date: \_\_\_\_

Initial only after you have had sufficient time to read and understand the information.

# License Examination Passage Rates (includes data for the two calendar years prior to reporting)

This program does not prepare students for a state licensure examination or this information is not available.

Calendar Year	Number of Graduates	Number of Students Taking Exam	Number Who Passed Exam	Number Who Failed Exam	Passage Rate
2017	n/a	n/a	n/a	n/a	n/a
2018	n/a	n/a	n/a	n/a	n/a

Student's Initials: \_\_\_\_\_ Date: \_\_\_\_\_



#### Salary and Wage Information (includes data for the two calendar years prior to reporting)

Calendar Year	Graduates Available for Employment	Graduates Employed in Field	No Salary Information Reported
2017	18	0	0
2018	13	0	0

#### Annual Salary and Wages Reported for Graduates Employed in the Field

Calendar Year	\$1 - \$20,000	\$20,001 - \$25,000	\$25,001 - \$30,000	\$30,001 - \$35,000	\$35,001 - \$40,000	\$40,001 - \$45,000	\$45,001 - \$50,000
2017	0	0	0	0	0	0	0
2018	0	0	0	0	0	0	0

Calendar Year	\$50,001 - \$55,000	\$55,001 - \$60,000	\$60,001 - \$65,000	\$65,001 - \$70,000	\$70,001 - \$75,000	\$75,000 and Over
2017	0	0	0	0	0	0
2018	0	0	0	0	0	0

A list of sources used to substantiate salary disclosures is available from the school. To obtain this information, please contact a local student support advisor.

Student's Initials:\_\_\_\_\_Date: \_\_\_\_\_

#### Initial only after you have had sufficient time to read and understand the information.

#### Cost of Educational Program

Total charges for the program for students completing on time in 2017: \$64,418 Total charges may be higher for students that do not complete on time.

Total charges for the program for students completing on time in 2018: \$65,818 Total charges may be higher for students that do not complete on time.

Student's Initials: \_\_\_\_\_ Date: \_\_\_\_\_



# **Federal Student Loan Debt**

Calendar Year(s)	Most recent three year cohort default rate, as reported by the United States Department of Education. <sup>1</sup>	The percentage of enrolled students in 2017/18 receiving federal student loans to pay for this program.	The percentage of graduates in 2017/18 who took out federal student loans to pay for this program.	The average amount of federal student loan debt of 2017/18 graduates who took out federal student loans at this institution.
2017	11.2%	61%	67%	\$53,730
2018	9.9%	59%	47%	\$45,001

<sup>1</sup>The percentage of students who defaulted on their federal student loans is called the Cohort Default Rate (CDR). It shows the percentage of this school's students who were more than 270 days (9 months) behind on their federal student loans within three years of when the first payment was due. This is the most recent CDR reported by the U.S. Department of Education.

Student's Initials: \_\_\_\_\_ Date:



This fact sheet is filed with the Bureau for Private Postsecondary Education. Regardless of any information you may have relating to completion rates, placement rates, starting salaries, or license exam passage rates, this fact sheet contains the information as calculated pursuant to state law.

Any questions a student may have regarding this fact sheet that have not been satisfactorily answered by the institution may be directed to the Bureau for Private Postsecondary Education at 2535 Capitol Oaks Drive, Suite 400, Sacramento, CA 95833, www.bppe.ca.gov, toll-free telephone number (888) 370-7589 or by fax (916) 263-1897.

My signature below certifies that I have read and understand this School Performance Fact Sheet. The School Performance Fact Sheet was reviewed and discussed with a school official prior to signing an enrollment agreement.

Student's Name (print)

**Student's Signature** 

Date

**Advisor's Signature** 

Date



# **Definitions**

- "Number of Students Who Began the Program" means the number of students who began a program who were scheduled to complete the program within 100% of the published program length within the reporting calendar year and excludes all students who cancelled during the cancellation period.
- "Students Available for Graduation" is the number of students who began the program minus the number of students who have died, been incarcerated, or been called to active military duty.
- "Number of On-time Graduates" is the number of students who completed the program within 100% of the published program length within the reporting calendar year.
- "On-time Completion Rate" is the number of on-time graduates divided by the number of students available for graduation.
- "150% Graduates" is the number of students who completed the program within 150% of the program length (includes on-time graduates).
- "150% Completion Rate" is the number of students who completed the program in the reported calendar year within 150% of the published program length, including on-time graduates, divided by the number of students available for graduation.
- "Graduates Available for Employment" means the number of graduates minus the number of graduates unavailable for employment.
- "Graduates Unavailable for Employment" means the graduates who, after graduation, die, become incarcerated, are called to active military duty, are international students that leave the United States or do not have a visa allowing employment in the United States, or are continuing their education in an accredited or bureau-approved postsecondary institution.
- "Graduates Employed in the Field" means graduates who beginning within six months after a student completes the applicable educational program are gainfully employed, whose employment has been reported, and for whom the institution has documented verification of employment. For occupations for which the state requires passing an examination, the six month period begins after the announcement of the examination results for the first examination available after a student completes an applicable educational program.



- "Placement Rate Employed in the Field" is calculated by dividing the number of graduates gainfully employed in the field by the number of graduates available for employment.
- "Number of Graduates Taking Exam" is the number of graduates who took the first available exam in the reported calendar year.
- "First Available Exam Date" is the date for the first available exam after a student completed a program.
- "Passage Rate" is calculated by dividing the number of graduates who passed the exam by the number of graduates who took the reported licensing exam.
- "Number Who Passed First Available Exam" is the number of graduates who took and passed the first available licensing exam after completing the program.
- "Salary" is as reported by graduate or graduate's employer.
- "No Salary Information Reported" is the number of graduates for whom, after making reasonable attempts, the school was not able to obtain salary information.
- "n/a" indicates that information is not available because either the program is too new or the information is not applicable to the program.



# STATE OF CALIFORNIA STUDENT'S RIGHT TO CANCEL

# A signed and dated copy of right to cancel must be attached to the enrollment agreement/graduate registration form of every California resident enrolling at DeVry University.

The Bureau for Private Postsecondary Education (BPPE) requires a full refund will be made to any student who cancels the enrollment agreement and obtains a refund of charges paid through attendance at the first class session, or the seventh day after enrollment, whichever is later.

DeVry's California Buyer's Right to Cancel policy allows students to cancel their enrollment agreement at any time prior to midnight of the tenth business day after signing an enrollment agreement, or through attendance at the first class session, whichever is later, for a return of all monies paid. The application fee will be refunded within 10 business days. To cancel enrollment, submit a signed and dated notice stating the applicant no longer wishes to enroll with the applicant's name and address (required to process the cancellation) to:

#### By mail:

DeVry University 1200 East Diehl Road Naperville, IL 60563 Attn: Customer Service

**By fax:** 630-574-1968

By email: DVUApplicationCancellations@devry.edu

My signature below certifies that I have read and understand the information contained in the California Student's Right to Cancel and that I have received an exact copy.

Student's Name (print)	Student's Signature	Date	
Advisor's Signature	Date		



Associate of Applied Science in Electronics and Computer Technology

2.5 years with full-time enrollment 3880 Kilroy Airport Way Long Beach, CA 90806 562-427-0861

www.devry.edu

# SCHOOL PERFORMANCE FACT SHEET: Calendar years 2017 & 2018

**On-Time Completion Rates (Graduation Rates)** (includes data for the two calendar years prior to reporting)

Calendar Year	Number of Students Who Began The Program	Students Available for Graduation	Number of On- Time Graduates	On-Time Completion Rate
2017	22	22	3	14%
2018	10	10	1	10%

Student's Initials: \_\_\_\_\_ Date: \_\_\_\_



#### Job Placement Rates (includes data for the two calendar years prior to reporting)

Calendar Year	Number of Students Who Began Program	Number of Graduates	Graduates Available for Employment	Graduates Employed in the Field	Placement Rate % Employed in the Field
2017	22	3	3	0	0%
2018	10	1	1	0	0%

You may obtain from the institution a list of the employment positions determined to be in the field for which a student received education and training. For undergraduate programs, this information is found within the academic catalog accessible at <u>https://www.devry.edu/d/US\_Catalog.pdf</u>. For graduate programs, this information is found within the academic catalog accessible at <u>https://www.devry.edu/d/US\_Catalog.pdf</u>.

## <u>Gainfully Employed Categories (includes data for the two calendar years prior to reporting)</u>

Calendar Year	Graduates Employed in the Field 20-29 Hours per Week	Graduates Employed in the Field at Least 30 Hours Per Week	Total Graduates Employed in the Field
2017	0	0	0
2018	0	0	0

#### Part-Time vs. Full-Time Employment

# Single Position vs. Concurrent Aggregated Position

Calendar Year	Graduates Employed in the Field in a Single Position	Graduates Employed in the Field in Concurrent Aggregated Positions	Total Graduates Employed in the Field
2017	0	0	0
2018	0	0	0



# Self-Employed / Freelance Positions

Calendar Year	Graduates Employed who are Self-Employed or Working Freelance	Total Graduates Employed in the Field
2017	0	0
2018	0	0

# **Institutional Employment**

Calendar Year	Graduates Employed in the Field who are Employed by the Institution, an Employer owned by the Institution, or an employer who Shares Ownership with the Institution.	Total Graduates Employed in the Field
2017	0	0
2018	0	0

Student's Initials: \_\_\_\_\_ Date: \_\_\_\_

Initial only after you have had sufficient time to read and understand the information.

# License Examination Passage Rates (includes data for the two calendar years prior to reporting)

This program does not prepare students for a state licensure examination or this information is not available.

Calendar Year	Number of Graduates	Number of Students Taking Exam	Number Who Passed Exam	Number Who Failed Exam	Passage Rate
2017	n/a	n/a	n/a	n/a	n/a
2018	n/a	n/a	n/a	n/a	n/a

Student's Initials: \_\_\_\_\_ Date: \_\_\_\_\_



## Salary and Wage Information (includes data for the two calendar years prior to reporting)

Calendar Year	Graduates Available for Employment	Graduates Employed in Field	No Salary Information Reported
2017	3	0	0
2018	1	0	0

#### Annual Salary and Wages Reported for Graduates Employed in the Field

Calendar Year	\$1 - \$20,000	\$20,001 - \$25,000	\$25,001 - \$30,000	\$30,001 - \$35,000	\$35,001 - \$40,000	\$40,001 - \$45,000	\$45,001 - \$50,000
2017	0	0	0	0	0	0	0
2018	0	0	0	0	0	0	0

Calendar Year	\$50,001 - \$55,000	\$55,001 - \$60,000	\$60,001 - \$65,000	\$65,001 - \$70,000	\$70,001 - \$75,000	\$75,000 and Over
2017	0	0	0	0	0	0
2018	0	0	0	0	0	0

A list of sources used to substantiate salary disclosures is available from the school. To obtain this information, please contact a local student support advisor.

Student's Initials:\_\_\_\_\_Date: \_\_\_\_\_

#### Initial only after you have had sufficient time to read and understand the information.

#### Cost of Educational Program

Total charges for the program for students completing on time in 2017: \$41,007 Total charges may be higher for students that do not complete on time.

Total charges for the program for students completing on time in 2018: \$41,817 Total charges may be higher for students that do not complete on time.

Student's Initials: \_\_\_\_\_ Date: \_\_\_\_\_



# **Federal Student Loan Debt**

Calendar Year(s)	Most recent three year cohort default rate, as reported by the United States Department of Education. <sup>1</sup>	The percentage of enrolled students in 2017/18 receiving federal student loans to pay for this program.	The percentage of graduates in 2017/18 who took out federal student loans to pay for this program.	The average amount of federal student loan debt of 2017/18 graduates who took out federal student loans at this institution.
2017	11.2%	50%	0%	\$0
2018	9.9%	46%	0%	\$0

<sup>1</sup>The percentage of students who defaulted on their federal student loans is called the Cohort Default Rate (CDR). It shows the percentage of this school's students who were more than 270 days (9 months) behind on their federal student loans within three years of when the first payment was due. This is the most recent CDR reported by the U.S. Department of Education.

Student's Initials: \_\_\_\_\_ Date:



This fact sheet is filed with the Bureau for Private Postsecondary Education. Regardless of any information you may have relating to completion rates, placement rates, starting salaries, or license exam passage rates, this fact sheet contains the information as calculated pursuant to state law.

Any questions a student may have regarding this fact sheet that have not been satisfactorily answered by the institution may be directed to the Bureau for Private Postsecondary Education at 2535 Capitol Oaks Drive, Suite 400, Sacramento, CA 95833, www.bppe.ca.gov, toll-free telephone number (888) 370-7589 or by fax (916) 263-1897.

My signature below certifies that I have read and understand this School Performance Fact Sheet. The School Performance Fact Sheet was reviewed and discussed with a school official prior to signing an enrollment agreement.

Student's Name (print)

**Student's Signature** 

Date

**Advisor's Signature** 

Date



# **Definitions**

- "Number of Students Who Began the Program" means the number of students who began a program who were scheduled to complete the program within 100% of the published program length within the reporting calendar year and excludes all students who cancelled during the cancellation period.
- "Students Available for Graduation" is the number of students who began the program minus the number of students who have died, been incarcerated, or been called to active military duty.
- "Number of On-time Graduates" is the number of students who completed the program within 100% of the published program length within the reporting calendar year.
- "On-time Completion Rate" is the number of on-time graduates divided by the number of students available for graduation.
- "150% Graduates" is the number of students who completed the program within 150% of the program length (includes on-time graduates).
- "150% Completion Rate" is the number of students who completed the program in the reported calendar year within 150% of the published program length, including on-time graduates, divided by the number of students available for graduation.
- "Graduates Available for Employment" means the number of graduates minus the number of graduates unavailable for employment.
- "Graduates Unavailable for Employment" means the graduates who, after graduation, die, become incarcerated, are called to active military duty, are international students that leave the United States or do not have a visa allowing employment in the United States, or are continuing their education in an accredited or bureau-approved postsecondary institution.
- "Graduates Employed in the Field" means graduates who beginning within six months after a student completes the applicable educational program are gainfully employed, whose employment has been reported, and for whom the institution has documented verification of employment. For occupations for which the state requires passing an examination, the six month period begins after the announcement of the examination results for the first examination available after a student completes an applicable educational program.



- "Placement Rate Employed in the Field" is calculated by dividing the number of graduates gainfully employed in the field by the number of graduates available for employment.
- "Number of Graduates Taking Exam" is the number of graduates who took the first available exam in the reported calendar year.
- "First Available Exam Date" is the date for the first available exam after a student completed a program.
- "Passage Rate" is calculated by dividing the number of graduates who passed the exam by the number of graduates who took the reported licensing exam.
- "Number Who Passed First Available Exam" is the number of graduates who took and passed the first available licensing exam after completing the program.
- "Salary" is as reported by graduate or graduate's employer.
- "No Salary Information Reported" is the number of graduates for whom, after making reasonable attempts, the school was not able to obtain salary information.
- "n/a" indicates that information is not available because either the program is too new or the information is not applicable to the program.



# STATE OF CALIFORNIA STUDENT'S RIGHT TO CANCEL

# A signed and dated copy of right to cancel must be attached to the enrollment agreement/graduate registration form of every California resident enrolling at DeVry University.

The Bureau for Private Postsecondary Education (BPPE) requires a full refund will be made to any student who cancels the enrollment agreement and obtains a refund of charges paid through attendance at the first class session, or the seventh day after enrollment, whichever is later.

DeVry's California Buyer's Right to Cancel policy allows students to cancel their enrollment agreement at any time prior to midnight of the tenth business day after signing an enrollment agreement, or through attendance at the first class session, whichever is later, for a return of all monies paid. The application fee will be refunded within 10 business days. To cancel enrollment, submit a signed and dated notice stating the applicant no longer wishes to enroll with the applicant's name and address (required to process the cancellation) to:

#### By mail:

DeVry University 1200 East Diehl Road Naperville, IL 60563 Attn: Customer Service

**By fax:** 630-574-1968

By email: DVUApplicationCancellations@devry.edu

My signature below certifies that I have read and understand the information contained in the California Student's Right to Cancel and that I have received an exact copy.

Student's Name (print)	Student's Signature	Date	
Advisor's Signature	Date		



Bachelor of Science in Electronics Engineering Technology

4.5 years with full-time enrollment3880 Kilroy Airport WayLong Beach, CA 90806562-427-0861

www.devry.edu

# SCHOOL PERFORMANCE FACT SHEET: Calendar years 2017 & 2018

**On-Time Completion Rates (Graduation Rates)** (includes data for the two calendar years prior to reporting)

Calendar Year	Number of Students Who Began The Program	Students Available for Graduation	Number of On- Time Graduates	On-Time Completion Rate
2017	57	56	8	14%
2018	51	51	3	6%

Student's Initials:\_\_\_\_\_Date: \_\_\_\_



#### Job Placement Rates (includes data for the two calendar years prior to reporting)

Calendar Year	Number of Students Who Began Program	Number of Graduates	Graduates Available for Employment	Graduates Employed in the Field	Placement Rate % Employed in the Field
2017	57	8	8	0	0%
2018	51	3	3	0	0%

You may obtain from the institution a list of the employment positions determined to be in the field for which a student received education and training. For undergraduate programs, this information is found within the academic catalog accessible at <a href="https://www.devry.edu/d/US">https://www.devry.edu/d/US</a> Catalog.pdf. For graduate programs, this information is found within the academic catalog accessible at <a href="https://www.devry.edu/d/US">https://www.devry.edu/d/US</a> Catalog.pdf. For graduate programs, this information is found within the academic catalog accessible at <a href="https://www.devry.edu/d/US">https://www.devry.edu/d/US</a> Catalog.pdf.

## <u>Gainfully Employed Categories (includes data for the two calendar years prior to reporting)</u>

Calendar Year	Graduates Employed in the Field 20-29 Hours per Week	Graduates Employed in the Field at Least 30 Hours Per Week	Total Graduates Employed in the Field
2017	0	0	0
2018	0	0	0

#### Part-Time vs. Full-Time Employment

## Single Position vs. Concurrent Aggregated Position

Calendar Year	Graduates Employed in the Field in a Single Position	Graduates Employed in the Field in Concurrent Aggregated Positions	Total Graduates Employed in the Field
2017	0	0	0
2018	0	0	0



# Self-Employed / Freelance Positions

Calendar Year	Graduates Employed who are Self-Employed or Working Freelance	Total Graduates Employed in the Field
2017	0	0
2018	0	0

# **Institutional Employment**

Calendar Year	Graduates Employed in the Field who are Employed by the Institution, an Employer owned by the Institution, or an employer who Shares Ownership with the Institution.	Total Graduates Employed in the Field
2017	0	0
2018	0	0

Student's Initials: \_\_\_\_\_ Date: \_\_\_\_

Initial only after you have had sufficient time to read and understand the information.

# License Examination Passage Rates (includes data for the two calendar years prior to reporting)

This program does not prepare students for a state licensure examination or this information is not available.

Calendar Year	Number of Graduates	Number of Students Taking Exam	Number Who Passed Exam	Number Who Failed Exam	Passage Rate
2017	n/a	n/a	n/a	n/a	n/a
2018	n/a	n/a	n/a	n/a	n/a

Student's Initials: \_\_\_\_\_ Date: \_\_\_\_\_



#### Salary and Wage Information (includes data for the two calendar years prior to reporting)

Calendar Year	Graduates Available for Employment	Graduates Employed in Field	No Salary Information Reported
2017	8	0	0
2018	3	0	0

#### Annual Salary and Wages Reported for Graduates Employed in the Field

Calendar Year	\$1 - \$20,000	\$20,001 - \$25,000	\$25,001 - \$30,000	\$30,001 - \$35,000	\$35,001 - \$40,000	\$40,001 - \$45,000	\$45,001 - \$50,000
2017	0	0	0	0	0	0	0
2018	0	0	0	0	0	0	0

Calendar Year	\$50,001 - \$55,000	\$55,001 - \$60,000	\$60,001 - \$65,000	\$65,001 - \$70,000	\$70,001 - \$75,000	\$75,000 and Over
2017	0	0	0	0	0	0
2018	0	0	0	0	0	0

A list of sources used to substantiate salary disclosures is available from the school. To obtain this information, please contact a local student support advisor.

Student's Initials:\_\_\_\_\_Date: \_\_\_\_\_

#### Initial only after you have had sufficient time to read and understand the information.

#### Cost of Educational Program

Total charges for the program for students completing on time in 2017: \$74,873 Total charges may be higher for students that do not complete on time.

Total charges for the program for students completing on time in 2018: \$76,443 Total charges may be higher for students that do not complete on time.

Student's Initials: \_\_\_\_\_ Date: \_\_\_\_\_



# **Federal Student Loan Debt**

Calendar Year(s)	Most recent three year cohort default rate, as reported by the United States Department of Education. <sup>1</sup>	The percentage of enrolled students in 2017/18 receiving federal student loans to pay for this program.	The percentage of graduates in 2017/18 who took out federal student loans to pay for this program.	The average amount of federal student loan debt of 2017/18 graduates who took out federal student loans at this institution.
2017	11.2%	58%	86%	\$50,649
2018	9.9%	66%	100%	\$39,052

<sup>1</sup>The percentage of students who defaulted on their federal student loans is called the Cohort Default Rate (CDR). It shows the percentage of this school's students who were more than 270 days (9 months) behind on their federal student loans within three years of when the first payment was due. This is the most recent CDR reported by the U.S. Department of Education.

Student's Initials: \_\_\_\_\_ Date:



This fact sheet is filed with the Bureau for Private Postsecondary Education. Regardless of any information you may have relating to completion rates, placement rates, starting salaries, or license exam passage rates, this fact sheet contains the information as calculated pursuant to state law.

Any questions a student may have regarding this fact sheet that have not been satisfactorily answered by the institution may be directed to the Bureau for Private Postsecondary Education at 2535 Capitol Oaks Drive, Suite 400, Sacramento, CA 95833, www.bppe.ca.gov, toll-free telephone number (888) 370-7589 or by fax (916) 263-1897.

My signature below certifies that I have read and understand this School Performance Fact Sheet. The School Performance Fact Sheet was reviewed and discussed with a school official prior to signing an enrollment agreement.

Student's Name (print)

**Student's Signature** 

Date

**Advisor's Signature** 

Date



# **Definitions**

- "Number of Students Who Began the Program" means the number of students who began a program who were scheduled to complete the program within 100% of the published program length within the reporting calendar year and excludes all students who cancelled during the cancellation period.
- "Students Available for Graduation" is the number of students who began the program minus the number of students who have died, been incarcerated, or been called to active military duty.
- "Number of On-time Graduates" is the number of students who completed the program within 100% of the published program length within the reporting calendar year.
- "On-time Completion Rate" is the number of on-time graduates divided by the number of students available for graduation.
- "150% Graduates" is the number of students who completed the program within 150% of the program length (includes on-time graduates).
- "150% Completion Rate" is the number of students who completed the program in the reported calendar year within 150% of the published program length, including on-time graduates, divided by the number of students available for graduation.
- "Graduates Available for Employment" means the number of graduates minus the number of graduates unavailable for employment.
- "Graduates Unavailable for Employment" means the graduates who, after graduation, die, become incarcerated, are called to active military duty, are international students that leave the United States or do not have a visa allowing employment in the United States, or are continuing their education in an accredited or bureau-approved postsecondary institution.
- "Graduates Employed in the Field" means graduates who beginning within six months after a student completes the applicable educational program are gainfully employed, whose employment has been reported, and for whom the institution has documented verification of employment. For occupations for which the state requires passing an examination, the six month period begins after the announcement of the examination results for the first examination available after a student completes an applicable educational program.



- "Placement Rate Employed in the Field" is calculated by dividing the number of graduates gainfully employed in the field by the number of graduates available for employment.
- "Number of Graduates Taking Exam" is the number of graduates who took the first available exam in the reported calendar year.
- "First Available Exam Date" is the date for the first available exam after a student completed a program.
- "Passage Rate" is calculated by dividing the number of graduates who passed the exam by the number of graduates who took the reported licensing exam.
- "Number Who Passed First Available Exam" is the number of graduates who took and passed the first available licensing exam after completing the program.
- "Salary" is as reported by graduate or graduate's employer.
- "No Salary Information Reported" is the number of graduates for whom, after making reasonable attempts, the school was not able to obtain salary information.
- "n/a" indicates that information is not available because either the program is too new or the information is not applicable to the program.



# STATE OF CALIFORNIA STUDENT'S RIGHT TO CANCEL

# A signed and dated copy of right to cancel must be attached to the enrollment agreement/graduate registration form of every California resident enrolling at DeVry University.

The Bureau for Private Postsecondary Education (BPPE) requires a full refund will be made to any student who cancels the enrollment agreement and obtains a refund of charges paid through attendance at the first class session, or the seventh day after enrollment, whichever is later.

DeVry's California Buyer's Right to Cancel policy allows students to cancel their enrollment agreement at any time prior to midnight of the tenth business day after signing an enrollment agreement, or through attendance at the first class session, whichever is later, for a return of all monies paid. The application fee will be refunded within 10 business days. To cancel enrollment, submit a signed and dated notice stating the applicant no longer wishes to enroll with the applicant's name and address (required to process the cancellation) to:

#### By mail:

DeVry University 1200 East Diehl Road Naperville, IL 60563 Attn: Customer Service

**By fax:** 630-574-1968

By email: DVUApplicationCancellations@devry.edu

My signature below certifies that I have read and understand the information contained in the California Student's Right to Cancel and that I have received an exact copy.

Student's Name (print)	Student's Signature	Date	
Advisor's Signature	Date		



Graduate Certificate in CPA Preparation

2.5 years with full-time enrollment3880 Kilroy Airport WayLong Beach, CA 90806562-427-0861

www.devry.edu

# SCHOOL PERFORMANCE FACT SHEET: Calendar years 2017 & 2018

**On-Time Completion Rates (Graduation Rates)** (includes data for the two calendar years prior to reporting)

Calendar Year	Number of Students Who Began The Program	Students Available for Graduation	Number of On- Time Graduates	On-Time Completion Rate
2017	1	1	0	0%
2018	0	0	0	0%

Student's Initials:\_\_\_\_\_Date: \_\_\_\_



#### Job Placement Rates (includes data for the two calendar years prior to reporting)

Calendar Year	Number of Students Who Began Program	Number of Graduates	Graduates Available for Employment	Graduates Employed in the Field	Placement Rate % Employed in the Field
2017	1	0	0	0	0%
2018	0	0	0	0	0%

You may obtain from the institution a list of the employment positions determined to be in the field for which a student received education and training. For undergraduate programs, this information is found within the academic catalog accessible at <u>https://www.devry.edu/d/US\_Catalog.pdf</u>. For graduate programs, this information is found within the academic catalog accessible at <u>https://www.devry.edu/d/US\_Catalog.pdf</u>.

## **<u>Gainfully Employed Categories</u>** (includes data for the two calendar years prior to reporting)

Calendar Year	Graduates Employed in the Field 20-29 Hours per Week	Graduates Employed in the Field at Least 30 Hours Per Week	Total Graduates Employed in the Field
2017	0	0	0
2018	0	0	0

#### Part-Time vs. Full-Time Employment

# Single Position vs. Concurrent Aggregated Position

Calendar Year	Graduates Employed in the Field in a Single Position	Graduates Employed in the Field in Concurrent Aggregated Positions	Total Graduates Employed in the Field
2017	0	0	0
2018	0	0	0



# Self-Employed / Freelance Positions

Calendar Year	Graduates Employed who are Self-Employed or Working Freelance	Total Graduates Employed in the Field
2017	0	0
2018	0	0

# **Institutional Employment**

Calendar Year	Graduates Employed in the Field who are Employed by the Institution, an Employer owned by the Institution, or an employer who Shares Ownership with the Institution.	Total Graduates Employed in the Field
2017	0	0
2018	0	0

Student's Initials: \_\_\_\_\_ Date: \_\_\_\_

Initial only after you have had sufficient time to read and understand the information.

# License Examination Passage Rates (includes data for the two calendar years prior to reporting)

This program does not prepare students for a state licensure examination or this information is not available.

Calendar Year	Number of Graduates	Number of Students Taking Exam	Number Who Passed Exam	Number Who Failed Exam	Passage Rate
2017	n/a	n/a	n/a	n/a	n/a
2018	n/a	n/a	n/a	n/a	n/a

Student's Initials: \_\_\_\_\_ Date: \_\_\_\_\_



## Salary and Wage Information (includes data for the two calendar years prior to reporting)

Calendar Year	Graduates Available for Employment	Graduates Employed in Field	No Salary Information Reported
2017	0	0	0
2018	0	0	0

#### Annual Salary and Wages Reported for Graduates Employed in the Field

Calendar Year	\$1 - \$20,000	\$20,001 - \$25,000	\$25,001 - \$30,000	\$30,001 - \$35,000	\$35,001 - \$40,000	\$40,001 - \$45,000	\$45,001 - \$50,000
2017	0	0	0	0	0	0	0
2018	0	0	0	0	0	0	0

Calendar Year	\$50,001 - \$55,000	\$55,001 - \$60,000	\$60,001 - \$65,000	\$65,001 - \$70,000	\$70,001 - \$75,000	\$75,000 and Over
2017	0	0	0	0	0	0
2018	0	0	0	0	0	0

A list of sources used to substantiate salary disclosures is available from the school. To obtain this information, please contact a local student support advisor.

Student's Initials:\_\_\_\_\_Date: \_\_\_\_\_

#### Initial only after you have had sufficient time to read and understand the information.

#### Cost of Educational Program

Total charges for the program for students completing on time in 2017: \$22,386 Total charges may be higher for students that do not complete on time.

Total charges for the program for students completing on time in 2018: \$22,386 Total charges may be higher for students that do not complete on time.

Student's Initials:\_\_\_\_\_Date: \_\_\_\_\_



# **Federal Student Loan Debt**

Calendar Year(s)	Most recent three year cohort default rate, as reported by the United States Department of Education. <sup>1</sup>	The percentage of enrolled students in 2017/18 receiving federal student loans to pay for this program.	The percentage of graduates in 2017/18 who took out federal student loans to pay for this program.	The average amount of federal student loan debt of 2017/18 graduates who took out federal student loans at this institution.
2017	11.2%	50%	0%	\$0
2018	9.9%	50%	0%	\$0

<sup>1</sup>The percentage of students who defaulted on their federal student loans is called the Cohort Default Rate (CDR). It shows the percentage of this school's students who were more than 270 days (9 months) behind on their federal student loans within three years of when the first payment was due. This is the most recent CDR reported by the U.S. Department of Education.

Student's Initials: \_\_\_\_\_ Date:



This fact sheet is filed with the Bureau for Private Postsecondary Education. Regardless of any information you may have relating to completion rates, placement rates, starting salaries, or license exam passage rates, this fact sheet contains the information as calculated pursuant to state law.

Any questions a student may have regarding this fact sheet that have not been satisfactorily answered by the institution may be directed to the Bureau for Private Postsecondary Education at 2535 Capitol Oaks Drive, Suite 400, Sacramento, CA 95833, www.bppe.ca.gov, toll-free telephone number (888) 370-7589 or by fax (916) 263-1897.

My signature below certifies that I have read and understand this School Performance Fact Sheet. The School Performance Fact Sheet was reviewed and discussed with a school official prior to signing an enrollment agreement.

Student's Name (print)

**Student's Signature** 

Date

**Advisor's Signature** 

Date



# **Definitions**

- "Number of Students Who Began the Program" means the number of students who began a program who were scheduled to complete the program within 100% of the published program length within the reporting calendar year and excludes all students who cancelled during the cancellation period.
- "Students Available for Graduation" is the number of students who began the program minus the number of students who have died, been incarcerated, or been called to active military duty.
- "Number of On-time Graduates" is the number of students who completed the program within 100% of the published program length within the reporting calendar year.
- "On-time Completion Rate" is the number of on-time graduates divided by the number of students available for graduation.
- "150% Graduates" is the number of students who completed the program within 150% of the program length (includes on-time graduates).
- "150% Completion Rate" is the number of students who completed the program in the reported calendar year within 150% of the published program length, including on-time graduates, divided by the number of students available for graduation.
- "Graduates Available for Employment" means the number of graduates minus the number of graduates unavailable for employment.
- "Graduates Unavailable for Employment" means the graduates who, after graduation, die, become incarcerated, are called to active military duty, are international students that leave the United States or do not have a visa allowing employment in the United States, or are continuing their education in an accredited or bureau-approved postsecondary institution.
- "Graduates Employed in the Field" means graduates who beginning within six months after a student completes the applicable educational program are gainfully employed, whose employment has been reported, and for whom the institution has documented verification of employment. For occupations for which the state requires passing an examination, the six month period begins after the announcement of the examination results for the first examination available after a student completes an applicable educational program.



- "Placement Rate Employed in the Field" is calculated by dividing the number of graduates gainfully employed in the field by the number of graduates available for employment.
- "Number of Graduates Taking Exam" is the number of graduates who took the first available exam in the reported calendar year.
- "First Available Exam Date" is the date for the first available exam after a student completed a program.
- "Passage Rate" is calculated by dividing the number of graduates who passed the exam by the number of graduates who took the reported licensing exam.
- "Number Who Passed First Available Exam" is the number of graduates who took and passed the first available licensing exam after completing the program.
- "Salary" is as reported by graduate or graduate's employer.
- "No Salary Information Reported" is the number of graduates for whom, after making reasonable attempts, the school was not able to obtain salary information.
- "n/a" indicates that information is not available because either the program is too new or the information is not applicable to the program.



# STATE OF CALIFORNIA STUDENT'S RIGHT TO CANCEL

# A signed and dated copy of right to cancel must be attached to the enrollment agreement/graduate registration form of every California resident enrolling at DeVry University.

The Bureau for Private Postsecondary Education (BPPE) requires a full refund will be made to any student who cancels the enrollment agreement and obtains a refund of charges paid through attendance at the first class session, or the seventh day after enrollment, whichever is later.

DeVry's California Buyer's Right to Cancel policy allows students to cancel their enrollment agreement at any time prior to midnight of the tenth business day after signing an enrollment agreement, or through attendance at the first class session, whichever is later, for a return of all monies paid. The application fee will be refunded within 10 business days. To cancel enrollment, submit a signed and dated notice stating the applicant no longer wishes to enroll with the applicant's name and address (required to process the cancellation) to:

#### By mail:

DeVry University 1200 East Diehl Road Naperville, IL 60563 Attn: Customer Service

**By fax:** 630-574-1968

By email: DVUApplicationCancellations@devry.edu

My signature below certifies that I have read and understand the information contained in the California Student's Right to Cancel and that I have received an exact copy.

Student's Name (print)	Student's Signature	Date	
Advisor's Signature	Date		



Master of Accounting and Financial Management

3.5/4 years with full-time enrollment 3880 Kilroy Airport Way Long Beach, CA 90806 562-427-0861

www.devry.edu

# SCHOOL PERFORMANCE FACT SHEET: Calendar years 2017 & 2018

**On-Time Completion Rates (Graduation Rates)** (includes data for the two calendar years prior to reporting)

Calendar Year	Number of Students Who Began The Program	Students Available for Graduation	Number of On- Time Graduates	On-Time Completion Rate
2017	44	44	14	32%
2018	29	29	9	31%

Student's Initials: \_\_\_\_\_Date: \_\_\_\_



#### Job Placement Rates (includes data for the two calendar years prior to reporting)

Calendar Year	Number of Students Who Began Program	Number of Graduates	Graduates Available for Employment	Graduates Employed in the Field	Placement Rate % Employed in the Field
2017	44	14	14	0	0%
2018	29	9	9	0	0%

You may obtain from the institution a list of the employment positions determined to be in the field for which a student received education and training. For undergraduate programs, this information is found within the academic catalog accessible at <a href="https://www.devry.edu/d/US">https://www.devry.edu/d/US</a> Catalog.pdf. For graduate programs, this information is found within the academic catalog accessible at <a href="https://www.devry.edu/d/US">https://www.devry.edu/d/US</a> Catalog.pdf. For graduate programs, this information is found within the academic catalog accessible at <a href="https://www.devry.edu/d/US">https://www.devry.edu/d/US</a> Catalog.pdf.

#### **<u>Gainfully Employed Categories</u>** (includes data for the two calendar years prior to reporting)

Calendar Year	Graduates Employed in the Field 20-29 Hours per Week	Graduates Employed in the Field at Least 30 Hours Per Week	Total Graduates Employed in the Field
2017	0	0	0
2018	0	0	0

#### Part-Time vs. Full-Time Employment

## Single Position vs. Concurrent Aggregated Position

Calendar Year	Graduates Employed in the Field in a Single Position	Graduates Employed in the Field in Concurrent Aggregated Positions	Total Graduates Employed in the Field
2017	0	0	0
2018	0	0	0



# Self-Employed / Freelance Positions

Calendar Year	Graduates Employed who are Self-Employed or Working Freelance	Total Graduates Employed in the Field
2017	0	0
2018	0	0

# **Institutional Employment**

Calendar Year	Graduates Employed in the Field who are Employed by the Institution, an Employer owned by the Institution, or an employer who Shares Ownership with the Institution.	Total Graduates Employed in the Field
2017	0	0
2018	0	0

Student's Initials: \_\_\_\_\_ Date: \_\_\_\_

Initial only after you have had sufficient time to read and understand the information.

# License Examination Passage Rates (includes data for the two calendar years prior to reporting)

This program does not prepare students for a state licensure examination or this information is not available.

Calendar Year	Number of Graduates	Number of Students Taking Exam	Number Who Passed Exam	Number Who Failed Exam	Passage Rate
2017	n/a	n/a	n/a	n/a	n/a
2018	n/a	n/a	n/a	n/a	n/a

Student's Initials: \_\_\_\_\_ Date: \_\_\_\_\_



### Salary and Wage Information (includes data for the two calendar years prior to reporting)

Calendar Year	Graduates Available for Employment	Graduates Employed in Field	No Salary Information Reported
2017	14	0	0
2018	9	0	0

#### Annual Salary and Wages Reported for Graduates Employed in the Field

Calendar Year	\$1 - \$20,000	\$20,001 - \$25,000	\$25,001 - \$30,000	\$30,001 - \$35,000	\$35,001 - \$40,000	\$40,001 - \$45,000	\$45,001 - \$50,000
2017	0	0	0	0	0	0	0
2018	0	0	0	0	0	0	0

Calendar Year	\$50,001 - \$55,000	\$55,001 - \$60,000	\$60,001 - \$65,000	\$65,001 - \$70,000	\$70,001 - \$75,000	\$75,000 and Over
2017	0	0	0	0	0	0
2018	0	0	0	0	0	0

A list of sources used to substantiate salary disclosures is available from the school. To obtain this information, please contact a local student support advisor.

Student's Initials:\_\_\_\_\_Date: \_\_\_\_\_

#### Initial only after you have had sufficient time to read and understand the information.

#### Cost of Educational Program

Total charges for the program for students completing on time in 2017: \$29,520 / \$31,344 Total charges may be higher for students that do not complete on time.

Total charges for the program for students completing on time in 2018: \$29,520 / \$31,344 Total charges may be higher for students that do not complete on time.

Student's Initials:\_\_\_\_\_Date: \_\_\_\_\_



# **Federal Student Loan Debt**

Calendar Year(s)	Most recent three year cohort default rate, as reported by the United States Department of Education. <sup>1</sup>	The percentage of enrolled students in 2017/18 receiving federal student loans to pay for this program.	The percentage of graduates in 2017/18 who took out federal student loans to pay for this program.	The average amount of federal student loan debt of 2017/18 graduates who took out federal student loans at this institution.
2017	11.2%	86%	80%	\$43,931
2018	9.9%	90%	100%	\$41,891

<sup>1</sup>The percentage of students who defaulted on their federal student loans is called the Cohort Default Rate (CDR). It shows the percentage of this school's students who were more than 270 days (9 months) behind on their federal student loans within three years of when the first payment was due. This is the most recent CDR reported by the U.S. Department of Education.

Student's Initials: \_\_\_\_\_ Date:



This fact sheet is filed with the Bureau for Private Postsecondary Education. Regardless of any information you may have relating to completion rates, placement rates, starting salaries, or license exam passage rates, this fact sheet contains the information as calculated pursuant to state law.

Any questions a student may have regarding this fact sheet that have not been satisfactorily answered by the institution may be directed to the Bureau for Private Postsecondary Education at 2535 Capitol Oaks Drive, Suite 400, Sacramento, CA 95833, www.bppe.ca.gov, toll-free telephone number (888) 370-7589 or by fax (916) 263-1897.

My signature below certifies that I have read and understand this School Performance Fact Sheet. The School Performance Fact Sheet was reviewed and discussed with a school official prior to signing an enrollment agreement.

Student's Name (print)

**Student's Signature** 

Date

**Advisor's Signature** 

Date



# **Definitions**

- "Number of Students Who Began the Program" means the number of students who began a program who were scheduled to complete the program within 100% of the published program length within the reporting calendar year and excludes all students who cancelled during the cancellation period.
- "Students Available for Graduation" is the number of students who began the program minus the number of students who have died, been incarcerated, or been called to active military duty.
- "Number of On-time Graduates" is the number of students who completed the program within 100% of the published program length within the reporting calendar year.
- "On-time Completion Rate" is the number of on-time graduates divided by the number of students available for graduation.
- "150% Graduates" is the number of students who completed the program within 150% of the program length (includes on-time graduates).
- "150% Completion Rate" is the number of students who completed the program in the reported calendar year within 150% of the published program length, including on-time graduates, divided by the number of students available for graduation.
- "Graduates Available for Employment" means the number of graduates minus the number of graduates unavailable for employment.
- "Graduates Unavailable for Employment" means the graduates who, after graduation, die, become incarcerated, are called to active military duty, are international students that leave the United States or do not have a visa allowing employment in the United States, or are continuing their education in an accredited or bureau-approved postsecondary institution.
- "Graduates Employed in the Field" means graduates who beginning within six months after a student completes the applicable educational program are gainfully employed, whose employment has been reported, and for whom the institution has documented verification of employment. For occupations for which the state requires passing an examination, the six month period begins after the announcement of the examination results for the first examination available after a student completes an applicable educational program.



- "Placement Rate Employed in the Field" is calculated by dividing the number of graduates gainfully employed in the field by the number of graduates available for employment.
- "Number of Graduates Taking Exam" is the number of graduates who took the first available exam in the reported calendar year.
- "First Available Exam Date" is the date for the first available exam after a student completed a program.
- "Passage Rate" is calculated by dividing the number of graduates who passed the exam by the number of graduates who took the reported licensing exam.
- "Number Who Passed First Available Exam" is the number of graduates who took and passed the first available licensing exam after completing the program.
- "Salary" is as reported by graduate or graduate's employer.
- "No Salary Information Reported" is the number of graduates for whom, after making reasonable attempts, the school was not able to obtain salary information.
- "n/a" indicates that information is not available because either the program is too new or the information is not applicable to the program.



# STATE OF CALIFORNIA STUDENT'S RIGHT TO CANCEL

# A signed and dated copy of right to cancel must be attached to the enrollment agreement/graduate registration form of every California resident enrolling at DeVry University.

The Bureau for Private Postsecondary Education (BPPE) requires a full refund will be made to any student who cancels the enrollment agreement and obtains a refund of charges paid through attendance at the first class session, or the seventh day after enrollment, whichever is later.

DeVry's California Buyer's Right to Cancel policy allows students to cancel their enrollment agreement at any time prior to midnight of the tenth business day after signing an enrollment agreement, or through attendance at the first class session, whichever is later, for a return of all monies paid. The application fee will be refunded within 10 business days. To cancel enrollment, submit a signed and dated notice stating the applicant no longer wishes to enroll with the applicant's name and address (required to process the cancellation) to:

#### By mail:

DeVry University 1200 East Diehl Road Naperville, IL 60563 Attn: Customer Service

**By fax:** 630-574-1968

By email: DVUApplicationCancellations@devry.edu

My signature below certifies that I have read and understand the information contained in the California Student's Right to Cancel and that I have received an exact copy.

Student's Name (print)	Student's Signature	Date	
Advisor's Signature	Date		



Master of Business Administration

4 years with full-time enrollment 3880 Kilroy Airport Way Long Beach, CA 90806 562-427-0861

www.devry.edu

# SCHOOL PERFORMANCE FACT SHEET: Calendar years 2017 & 2018

**On-Time Completion Rates (Graduation Rates)** (includes data for the two calendar years prior to reporting)

Calendar Year	Number of Students Who Began The Program	Students Available for Graduation	Number of On- Time Graduates	On-Time Completion Rate
2017	82	82	41	50%
2018	97	97	32	33%

Student's Initials: \_\_\_\_\_Date: \_\_\_\_



Calendar Year	Number of Students Who Began Program	Number of Graduates	Graduates Available for Employment	Graduates Employed in the Field	Placement Rate % Employed in the Field
2017	82	41	41	0	0%
2018	97	32	32	0	0%

Job Placement Rates (includes data for the two calendar years prior to reporting)

You may obtain from the institution a list of the employment positions determined to be in the field for which a student received education and training. For undergraduate programs, this information is found within the academic catalog accessible at <a href="https://www.devry.edu/d/US\_Catalog.pdf">https://www.devry.edu/d/US\_Catalog.pdf</a>. For graduate programs, this information is found within the academic catalog accessible at <a href="https://www.devry.edu/d/US\_Catalog.pdf">https://www.devry.edu/d/US\_Catalog.pdf</a>.

#### <u>Gainfully Employed Categories (includes data for the two calendar years prior to reporting)</u>

Calendar Year	Graduates Employed in the Field 20-29 Hours per Week	Graduates Employed in the Field at Least 30 Hours Per Week	Total Graduates Employed in the Field
2017	0	0	0
2018	0	0	0

Part-Time vs. Full-Time Employment

# Single Position vs. Concurrent Aggregated Position

Calendar Year	Graduates Employed in the Field in a Single Position	Graduates Employed in the Field in Concurrent Aggregated Positions	Total Graduates Employed in the Field
2017	0	0	0
2018	0	0	0



# Self-Employed / Freelance Positions

Calendar Year	Graduates Employed who are Self-Employed or Working Freelance	Total Graduates Employed in the Field
2017	0	0
2018	0	0

# **Institutional Employment**

Calendar Year	Graduates Employed in the Field who are Employed by the Institution, an Employer owned by the Institution, or an employer who Shares Ownership with the Institution.	Total Graduates Employed in the Field
2017	0	0
2018	0	0

Student's Initials: \_\_\_\_\_ Date: \_\_\_\_

Initial only after you have had sufficient time to read and understand the information.

# License Examination Passage Rates (includes data for the two calendar years prior to reporting)

This program does not prepare students for a state licensure examination or this information is not available.

Calendar Year	Number of Graduates	Number of Students Taking Exam	Number Who Passed Exam	Number Who Failed Exam	Passage Rate
2017	n/a	n/a	n/a	n/a	n/a
2018	n/a	n/a	n/a	n/a	n/a

Student's Initials: \_\_\_\_\_ Date: \_\_\_\_\_



## Salary and Wage Information (includes data for the two calendar years prior to reporting)

Calendar Year	Graduates Available for Employment	Graduates Employed in Field	No Salary Information Reported
2017	41	0	0
2018	32	0	0

#### Annual Salary and Wages Reported for Graduates Employed in the Field

Calendar Year	\$1 - \$20,000	\$20,001 - \$25,000	\$25,001 - \$30,000	\$30,001 - \$35,000	\$35,001 - \$40,000	\$40,001 - \$45,000	\$45,001 - \$50,000
2017	0	0	0	0	0	0	0
2018	0	0	0	0	0	0	0

Calendar Year	\$50,001 - \$55,000	\$55,001 - \$60,000	\$60,001 - \$65,000	\$65,001 - \$70,000	\$70,001 - \$75,000	\$75,000 and Over
2017	0	0	0	0	0	0
2018	0	0	0	0	0	0

A list of sources used to substantiate salary disclosures is available from the school. To obtain this information, please contact a local student support advisor.

Student's Initials:\_\_\_\_\_Date: \_\_\_\_\_

#### Initial only after you have had sufficient time to read and understand the information.

#### Cost of Educational Program

Total charges for the program for students completing on time in 2017: \$31,344 / \$38,478 / \$45,612 Total charges may be higher for students that do not complete on time.

Total charges for the program for students completing on time in 2018: \$31,344 / \$38,478 / \$45,612 Total charges may be higher for students that do not complete on time.

Student's Initials:\_\_\_\_\_Date: \_\_\_\_\_



# **Federal Student Loan Debt**

Calendar Year(s)	Most recent three year cohort default rate, as reported by the United States Department of Education. <sup>1</sup>	The percentage of enrolled students in 2017/18 receiving federal student loans to pay for this program.	The percentage of graduates in 2017/18 who took out federal student loans to pay for this program.	The average amount of federal student loan debt of 2017/18 graduates who took out federal student loans at this institution.
2017	11.2%	66%	73%	\$42,342
2018	9.9%	62%	55%	\$43,423

<sup>1</sup>The percentage of students who defaulted on their federal student loans is called the Cohort Default Rate (CDR). It shows the percentage of this school's students who were more than 270 days (9 months) behind on their federal student loans within three years of when the first payment was due. This is the most recent CDR reported by the U.S. Department of Education.

Student's Initials: \_\_\_\_\_ Date:



This fact sheet is filed with the Bureau for Private Postsecondary Education. Regardless of any information you may have relating to completion rates, placement rates, starting salaries, or license exam passage rates, this fact sheet contains the information as calculated pursuant to state law.

Any questions a student may have regarding this fact sheet that have not been satisfactorily answered by the institution may be directed to the Bureau for Private Postsecondary Education at 2535 Capitol Oaks Drive, Suite 400, Sacramento, CA 95833, www.bppe.ca.gov, toll-free telephone number (888) 370-7589 or by fax (916) 263-1897.

My signature below certifies that I have read and understand this School Performance Fact Sheet. The School Performance Fact Sheet was reviewed and discussed with a school official prior to signing an enrollment agreement.

Student's Name (print)

**Student's Signature** 

Date

**Advisor's Signature** 

Date



# **Definitions**

- "Number of Students Who Began the Program" means the number of students who began a program who were scheduled to complete the program within 100% of the published program length within the reporting calendar year and excludes all students who cancelled during the cancellation period.
- "Students Available for Graduation" is the number of students who began the program minus the number of students who have died, been incarcerated, or been called to active military duty.
- "Number of On-time Graduates" is the number of students who completed the program within 100% of the published program length within the reporting calendar year.
- "On-time Completion Rate" is the number of on-time graduates divided by the number of students available for graduation.
- "150% Graduates" is the number of students who completed the program within 150% of the program length (includes on-time graduates).
- "150% Completion Rate" is the number of students who completed the program in the reported calendar year within 150% of the published program length, including on-time graduates, divided by the number of students available for graduation.
- "Graduates Available for Employment" means the number of graduates minus the number of graduates unavailable for employment.
- "Graduates Unavailable for Employment" means the graduates who, after graduation, die, become incarcerated, are called to active military duty, are international students that leave the United States or do not have a visa allowing employment in the United States, or are continuing their education in an accredited or bureau-approved postsecondary institution.
- "Graduates Employed in the Field" means graduates who beginning within six months after a student completes the applicable educational program are gainfully employed, whose employment has been reported, and for whom the institution has documented verification of employment. For occupations for which the state requires passing an examination, the six month period begins after the announcement of the examination results for the first examination available after a student completes an applicable educational program.



- "Placement Rate Employed in the Field" is calculated by dividing the number of graduates gainfully employed in the field by the number of graduates available for employment.
- "Number of Graduates Taking Exam" is the number of graduates who took the first available exam in the reported calendar year.
- "First Available Exam Date" is the date for the first available exam after a student completed a program.
- "Passage Rate" is calculated by dividing the number of graduates who passed the exam by the number of graduates who took the reported licensing exam.
- "Number Who Passed First Available Exam" is the number of graduates who took and passed the first available licensing exam after completing the program.
- "Salary" is as reported by graduate or graduate's employer.
- "No Salary Information Reported" is the number of graduates for whom, after making reasonable attempts, the school was not able to obtain salary information.
- "n/a" indicates that information is not available because either the program is too new or the information is not applicable to the program.



# STATE OF CALIFORNIA STUDENT'S RIGHT TO CANCEL

# A signed and dated copy of right to cancel must be attached to the enrollment agreement/graduate registration form of every California resident enrolling at DeVry University.

The Bureau for Private Postsecondary Education (BPPE) requires a full refund will be made to any student who cancels the enrollment agreement and obtains a refund of charges paid through attendance at the first class session, or the seventh day after enrollment, whichever is later.

DeVry's California Buyer's Right to Cancel policy allows students to cancel their enrollment agreement at any time prior to midnight of the tenth business day after signing an enrollment agreement, or through attendance at the first class session, whichever is later, for a return of all monies paid. The application fee will be refunded within 10 business days. To cancel enrollment, submit a signed and dated notice stating the applicant no longer wishes to enroll with the applicant's name and address (required to process the cancellation) to:

#### By mail:

DeVry University 1200 East Diehl Road Naperville, IL 60563 Attn: Customer Service

**By fax:** 630-574-1968

By email: DVUApplicationCancellations@devry.edu

My signature below certifies that I have read and understand the information contained in the California Student's Right to Cancel and that I have received an exact copy.

Student's Name (print)	Student's Signature	Date	
Advisor's Signature	Date		



Master of Project Management

3.5 years with full-time enrollment3880 Kilroy Airport WayLong Beach, CA 90806562-427-0861

www.devry.edu

# SCHOOL PERFORMANCE FACT SHEET: Calendar years 2017 & 2018

**On-Time Completion Rates (Graduation Rates)** (includes data for the two calendar years prior to reporting)

Calendar Year	Number of Students Who Began The Program	Students Available for Graduation	Number of On- Time Graduates	On-Time Completion Rate
2017	18	18	9	50%
2018	12	12	6	50%

Student's Initials: \_\_\_\_\_Date: \_\_\_\_



#### Job Placement Rates (includes data for the two calendar years prior to reporting)

Calendar Year	Number of Students Who Began Program	Number of Graduates	Graduates Available for Employment	Graduates Employed in the Field	Placement Rate % Employed in the Field
2017	18	9	9	0	0%
2018	12	6	6	0	0%

You may obtain from the institution a list of the employment positions determined to be in the field for which a student received education and training. For undergraduate programs, this information is found within the academic catalog accessible at <a href="https://www.devry.edu/d/US">https://www.devry.edu/d/US</a> Catalog.pdf. For graduate programs, this information is found within the academic catalog accessible at <a href="https://www.devry.edu/d/US">https://www.devry.edu/d/US</a> Catalog.pdf. For graduate programs, this information is found within the academic catalog accessible at <a href="https://www.devry.edu/d/US">https://www.devry.edu/d/US</a> Catalog.pdf.

## **<u>Gainfully Employed Categories</u>** (includes data for the two calendar years prior to reporting)

Calendar Year	Graduates Employed in the Field 20-29 Hours per Week	Graduates Employed in the Field at Least 30 Hours Per Week	Total Graduates Employed in the Field
2017	0	0	0
2018	0	0	0

#### Part-Time vs. Full-Time Employment

## Single Position vs. Concurrent Aggregated Position

Calendar Year	Graduates Employed in the Field in a Single Position	Graduates Employed in the Field in Concurrent Aggregated Positions	Total Graduates Employed in the Field
2017	0	0	0
2018	0	0	0



# Self-Employed / Freelance Positions

Calendar Year	Graduates Employed who are Self-Employed or Working Freelance	Total Graduates Employed in the Field
2017	0	0
2018	0	0

# **Institutional Employment**

Calendar Year	Graduates Employed in the Field who are Employed by the Institution, an Employer owned by the Institution, or an employer who Shares Ownership with the Institution.	Total Graduates Employed in the Field
2017	0	0
2018	0	0

Student's Initials: \_\_\_\_\_ Date: \_\_\_\_

Initial only after you have had sufficient time to read and understand the information.

# License Examination Passage Rates (includes data for the two calendar years prior to reporting)

This program does not prepare students for a state licensure examination or this information is not available.

Calendar Year	Number of Graduates	Number of Students Taking Exam	Number Who Passed Exam	Number Who Failed Exam	Passage Rate
2017	n/a	n/a	n/a	n/a	n/a
2018	n/a	n/a	n/a	n/a	n/a

Student's Initials: \_\_\_\_\_ Date: \_\_\_\_\_



### Salary and Wage Information (includes data for the two calendar years prior to reporting)

Calendar Year	Graduates Available for Employment	Graduates Employed in Field	No Salary Information Reported
2017	9	0	0
2018	6	0	0

#### Annual Salary and Wages Reported for Graduates Employed in the Field

Calendar Year	\$1 - \$20,000	\$20,001 - \$25,000	\$25,001 - \$30,000	\$30,001 - \$35,000	\$35,001 - \$40,000	\$40,001 - \$45,000	\$45,001 - \$50,000
2017	0	0	0	0	0	0	0
2018	0	0	0	0	0	0	0

Calendar Year	\$50,001 - \$55,000	\$55,001 - \$60,000	\$60,001 - \$65,000	\$65,001 - \$70,000	\$70,001 - \$75,000	\$75,000 and Over
2017	0	0	0	0	0	0
2018	0	0	0	0	0	0

A list of sources used to substantiate salary disclosures is available from the school. To obtain this information, please contact a local student support advisor.

Student's Initials:\_\_\_\_\_Date: \_\_\_\_\_

#### Initial only after you have had sufficient time to read and understand the information.

#### Cost of Educational Program

Total charges for the program for students completing on time in 2017: \$31,344 Total charges may be higher for students that do not complete on time.

Total charges for the program for students completing on time in 2018: \$31,344 Total charges may be higher for students that do not complete on time.

Student's Initials: \_\_\_\_\_ Date: \_\_\_\_\_



# **Federal Student Loan Debt**

Calendar Year(s)	Most recent three year cohort default rate, as reported by the United States Department of Education. <sup>1</sup>	The percentage of enrolled students in 2017/18 receiving federal student loans to pay for this program.	The percentage of graduates in 2017/18 who took out federal student loans to pay for this program.	The average amount of federal student loan debt of 2017/18 graduates who took out federal student loans at this institution.
2017	11.2%	50%	40%	\$14,524
2018	9.9%	50%	75%	\$38,464

<sup>1</sup>The percentage of students who defaulted on their federal student loans is called the Cohort Default Rate (CDR). It shows the percentage of this school's students who were more than 270 days (9 months) behind on their federal student loans within three years of when the first payment was due. This is the most recent CDR reported by the U.S. Department of Education.

Student's Initials: \_\_\_\_\_ Date:



This fact sheet is filed with the Bureau for Private Postsecondary Education. Regardless of any information you may have relating to completion rates, placement rates, starting salaries, or license exam passage rates, this fact sheet contains the information as calculated pursuant to state law.

Any questions a student may have regarding this fact sheet that have not been satisfactorily answered by the institution may be directed to the Bureau for Private Postsecondary Education at 2535 Capitol Oaks Drive, Suite 400, Sacramento, CA 95833, www.bppe.ca.gov, toll-free telephone number (888) 370-7589 or by fax (916) 263-1897.

My signature below certifies that I have read and understand this School Performance Fact Sheet. The School Performance Fact Sheet was reviewed and discussed with a school official prior to signing an enrollment agreement.

Student's Name (print)

**Student's Signature** 

Date

**Advisor's Signature** 

Date



# **Definitions**

- "Number of Students Who Began the Program" means the number of students who began a program who were scheduled to complete the program within 100% of the published program length within the reporting calendar year and excludes all students who cancelled during the cancellation period.
- "Students Available for Graduation" is the number of students who began the program minus the number of students who have died, been incarcerated, or been called to active military duty.
- "Number of On-time Graduates" is the number of students who completed the program within 100% of the published program length within the reporting calendar year.
- "On-time Completion Rate" is the number of on-time graduates divided by the number of students available for graduation.
- "150% Graduates" is the number of students who completed the program within 150% of the program length (includes on-time graduates).
- "150% Completion Rate" is the number of students who completed the program in the reported calendar year within 150% of the published program length, including on-time graduates, divided by the number of students available for graduation.
- "Graduates Available for Employment" means the number of graduates minus the number of graduates unavailable for employment.
- "Graduates Unavailable for Employment" means the graduates who, after graduation, die, become incarcerated, are called to active military duty, are international students that leave the United States or do not have a visa allowing employment in the United States, or are continuing their education in an accredited or bureau-approved postsecondary institution.
- "Graduates Employed in the Field" means graduates who beginning within six months after a student completes the applicable educational program are gainfully employed, whose employment has been reported, and for whom the institution has documented verification of employment. For occupations for which the state requires passing an examination, the six month period begins after the announcement of the examination results for the first examination available after a student completes an applicable educational program.



- "Placement Rate Employed in the Field" is calculated by dividing the number of graduates gainfully employed in the field by the number of graduates available for employment.
- "Number of Graduates Taking Exam" is the number of graduates who took the first available exam in the reported calendar year.
- "First Available Exam Date" is the date for the first available exam after a student completed a program.
- "Passage Rate" is calculated by dividing the number of graduates who passed the exam by the number of graduates who took the reported licensing exam.
- "Number Who Passed First Available Exam" is the number of graduates who took and passed the first available licensing exam after completing the program.
- "Salary" is as reported by graduate or graduate's employer.
- "No Salary Information Reported" is the number of graduates for whom, after making reasonable attempts, the school was not able to obtain salary information.
- "n/a" indicates that information is not available because either the program is too new or the information is not applicable to the program.



# STATE OF CALIFORNIA STUDENT'S RIGHT TO CANCEL

# A signed and dated copy of right to cancel must be attached to the enrollment agreement/graduate registration form of every California resident enrolling at DeVry University.

The Bureau for Private Postsecondary Education (BPPE) requires a full refund will be made to any student who cancels the enrollment agreement and obtains a refund of charges paid through attendance at the first class session, or the seventh day after enrollment, whichever is later.

DeVry's California Buyer's Right to Cancel policy allows students to cancel their enrollment agreement at any time prior to midnight of the tenth business day after signing an enrollment agreement, or through attendance at the first class session, whichever is later, for a return of all monies paid. The application fee will be refunded within 10 business days. To cancel enrollment, submit a signed and dated notice stating the applicant no longer wishes to enroll with the applicant's name and address (required to process the cancellation) to:

#### By mail:

DeVry University 1200 East Diehl Road Naperville, IL 60563 Attn: Customer Service

**By fax:** 630-574-1968

By email: DVUApplicationCancellations@devry.edu

My signature below certifies that I have read and understand the information contained in the California Student's Right to Cancel and that I have received an exact copy.

Student's Name (print)	Student's Signature	Date	
Advisor's Signature	Date		



Master of Science in Accounting

2.5 years with full-time enrollment3880 Kilroy Airport WayLong Beach, CA 90806562-427-0861

www.devry.edu

# SCHOOL PERFORMANCE FACT SHEET: Calendar years 2017 & 2018

**On-Time Completion Rates (Graduation Rates)** (includes data for the two calendar years prior to reporting)

Calendar Year	Number of Students Who Began The Program	Students Available for Graduation	Number of On- Time Graduates	On-Time Completion Rate
2017	3	3	1	33%
2018	4	4	2	50%

Student's Initials:\_\_\_\_\_Date: \_\_\_\_



#### Job Placement Rates (includes data for the two calendar years prior to reporting)

Calendar Year	Number of Students Who Began Program	Number of Graduates	Graduates Available for Employment	Graduates Employed in the Field	Placement Rate % Employed in the Field
2017	3	1	1	0	0%
2018	4	2	2	0	0%

You may obtain from the institution a list of the employment positions determined to be in the field for which a student received education and training. For undergraduate programs, this information is found within the academic catalog accessible at <u>https://www.devry.edu/d/US\_Catalog.pdf</u>. For graduate programs, this information is found within the academic catalog accessible at <u>https://www.devry.edu/d/US\_Catalog.pdf</u>.

#### <u>Gainfully Employed Categories (includes data for the two calendar years prior to reporting)</u>

Calendar Year	Graduates Employed in the Field 20-29 Hours per Week	Graduates Employed in the Field at Least 30 Hours Per Week	Total Graduates Employed in the Field
2017	0	0	0
2018	0	0	0

#### Part-Time vs. Full-Time Employment

#### Single Position vs. Concurrent Aggregated Position

Calendar Year	Graduates Employed in the Field in a Single Position	Graduates Employed in the Field in Concurrent Aggregated Positions	Total Graduates Employed in the Field
2017	0	0	0
2018	0	0	0



# Self-Employed / Freelance Positions

Calendar Year	Graduates Employed who are Self-Employed or Working Freelance	Total Graduates Employed in the Field
2017	0	0
2018	0	0

# **Institutional Employment**

Calendar Year	Graduates Employed in the Field who are Employed by the Institution, an Employer owned by the Institution, or an employer who Shares Ownership with the Institution.	Total Graduates Employed in the Field
2017	0	0
2018	0	0

Student's Initials: \_\_\_\_\_ Date: \_\_\_\_

Initial only after you have had sufficient time to read and understand the information.

# License Examination Passage Rates (includes data for the two calendar years prior to reporting)

This program does not prepare students for a state licensure examination or this information is not available.

Calendar Year	Number of Graduates	Number of Students Taking Exam	Number Who Passed Exam	Number Who Failed Exam	Passage Rate
2017	n/a	n/a	n/a	n/a	n/a
2018	n/a	n/a	n/a	n/a	n/a

Student's Initials: \_\_\_\_\_ Date: \_\_\_\_\_



#### Salary and Wage Information (includes data for the two calendar years prior to reporting)

Calendar Year	Graduates Available for Employment	Graduates Employed in Field	No Salary Information Reported
2017	1	0	0
2018	2	0	0

#### Annual Salary and Wages Reported for Graduates Employed in the Field

Calendar Year	\$1 - \$20,000	\$20,001 - \$25,000	\$25,001 - \$30,000	\$30,001 - \$35,000	\$35,001 - \$40,000	\$40,001 - \$45,000	\$45,001 - \$50,000
2017	0	0	0	0	0	0	0
2018	0	0	0	0	0	0	0

Calendar Year	\$50,001 - \$55,000	\$55,001 - \$60,000	\$60,001 - \$65,000	\$65,001 - \$70,000	\$70,001 - \$75,000	\$75,000 and Over
2017	0	0	0	0	0	0
2018	0	0	0	0	0	0

A list of sources used to substantiate salary disclosures is available from the school. To obtain this information, please contact a local student support advisor.

Student's Initials:\_\_\_\_\_Date: \_\_\_\_\_

#### Initial only after you have had sufficient time to read and understand the information.

#### Cost of Educational Program

Total charges for the program for students completing on time in 2017: \$24,210 Total charges may be higher for students that do not complete on time.

Total charges for the program for students completing on time in 2018: \$24,210 Total charges may be higher for students that do not complete on time.

Student's Initials:\_\_\_\_\_Date: \_\_\_\_\_



# **Federal Student Loan Debt**

Calendar Year(s)	Most recent three year cohort default rate, as reported by the United States Department of Education. <sup>1</sup>	The percentage of enrolled students in 2017/18 receiving federal student loans to pay for this program.	The percentage of graduates in 2017/18 who took out federal student loans to pay for this program.	The average amount of federal student loan debt of 2017/18 graduates who took out federal student loans at this institution.
2017	11.2%	67%	67%	\$7,655
2018	9.9%	50%	0%	\$0

<sup>1</sup>The percentage of students who defaulted on their federal student loans is called the Cohort Default Rate (CDR). It shows the percentage of this school's students who were more than 270 days (9 months) behind on their federal student loans within three years of when the first payment was due. This is the most recent CDR reported by the U.S. Department of Education.

Student's Initials: \_\_\_\_\_ Date:



This fact sheet is filed with the Bureau for Private Postsecondary Education. Regardless of any information you may have relating to completion rates, placement rates, starting salaries, or license exam passage rates, this fact sheet contains the information as calculated pursuant to state law.

Any questions a student may have regarding this fact sheet that have not been satisfactorily answered by the institution may be directed to the Bureau for Private Postsecondary Education at 2535 Capitol Oaks Drive, Suite 400, Sacramento, CA 95833, www.bppe.ca.gov, toll-free telephone number (888) 370-7589 or by fax (916) 263-1897.

My signature below certifies that I have read and understand this School Performance Fact Sheet. The School Performance Fact Sheet was reviewed and discussed with a school official prior to signing an enrollment agreement.

Student's Name (print)

**Student's Signature** 

Date

**Advisor's Signature** 

Date



### **Definitions**

- "Number of Students Who Began the Program" means the number of students who began a program who were scheduled to complete the program within 100% of the published program length within the reporting calendar year and excludes all students who cancelled during the cancellation period.
- "Students Available for Graduation" is the number of students who began the program minus the number of students who have died, been incarcerated, or been called to active military duty.
- "Number of On-time Graduates" is the number of students who completed the program within 100% of the published program length within the reporting calendar year.
- "On-time Completion Rate" is the number of on-time graduates divided by the number of students available for graduation.
- "150% Graduates" is the number of students who completed the program within 150% of the program length (includes on-time graduates).
- "150% Completion Rate" is the number of students who completed the program in the reported calendar year within 150% of the published program length, including on-time graduates, divided by the number of students available for graduation.
- "Graduates Available for Employment" means the number of graduates minus the number of graduates unavailable for employment.
- "Graduates Unavailable for Employment" means the graduates who, after graduation, die, become incarcerated, are called to active military duty, are international students that leave the United States or do not have a visa allowing employment in the United States, or are continuing their education in an accredited or bureau-approved postsecondary institution.
- "Graduates Employed in the Field" means graduates who beginning within six months after a student completes the applicable educational program are gainfully employed, whose employment has been reported, and for whom the institution has documented verification of employment. For occupations for which the state requires passing an examination, the six month period begins after the announcement of the examination results for the first examination available after a student completes an applicable educational program.



- "Placement Rate Employed in the Field" is calculated by dividing the number of graduates gainfully employed in the field by the number of graduates available for employment.
- "Number of Graduates Taking Exam" is the number of graduates who took the first available exam in the reported calendar year.
- "First Available Exam Date" is the date for the first available exam after a student completed a program.
- "Passage Rate" is calculated by dividing the number of graduates who passed the exam by the number of graduates who took the reported licensing exam.
- "Number Who Passed First Available Exam" is the number of graduates who took and passed the first available licensing exam after completing the program.
- "Salary" is as reported by graduate or graduate's employer.
- "No Salary Information Reported" is the number of graduates for whom, after making reasonable attempts, the school was not able to obtain salary information.
- "n/a" indicates that information is not available because either the program is too new or the information is not applicable to the program.



# STATE OF CALIFORNIA STUDENT'S RIGHT TO CANCEL

# A signed and dated copy of right to cancel must be attached to the enrollment agreement/graduate registration form of every California resident enrolling at DeVry University.

The Bureau for Private Postsecondary Education (BPPE) requires a full refund will be made to any student who cancels the enrollment agreement and obtains a refund of charges paid through attendance at the first class session, or the seventh day after enrollment, whichever is later.

DeVry's California Buyer's Right to Cancel policy allows students to cancel their enrollment agreement at any time prior to midnight of the tenth business day after signing an enrollment agreement, or through attendance at the first class session, whichever is later, for a return of all monies paid. The application fee will be refunded within 10 business days. To cancel enrollment, submit a signed and dated notice stating the applicant no longer wishes to enroll with the applicant's name and address (required to process the cancellation) to:

#### By mail:

DeVry University 1200 East Diehl Road Naperville, IL 60563 Attn: Customer Service

**By fax:** 630-574-1968

By email: DVUApplicationCancellations@devry.edu

My signature below certifies that I have read and understand the information contained in the California Student's Right to Cancel and that I have received an exact copy.

Student's Name (print)	Student's Signature	Date	
Advisor's Signature	Date		



Bachelor of Science in Network and Communications Management

4 years with full-time enrollment 3880 Kilroy Airport Way Long Beach, CA 90806 562-427-0861

www.devry.edu

# SCHOOL PERFORMANCE FACT SHEET: Calendar years 2017 & 2018

**On-Time Completion Rates (Graduation Rates)** (includes data for the two calendar years prior to reporting)

Calendar Year	Number of Students Who Began The Program	Students Available for Graduation	Number of On- Time Graduates	On-Time Completion Rate
2017	51	50	12	24%
2018	45	45	9	20%

Student's Initials:\_\_\_\_\_Date: \_\_\_\_



#### Job Placement Rates (includes data for the two calendar years prior to reporting)

Calendar Year	Number of Students Who Began Program	Number of Graduates	Graduates Available for Employment	Graduates Employed in the Field	Placement Rate % Employed in the Field
2017	51	12	12	0	0%
2018	45	9	9	0	0%

You may obtain from the institution a list of the employment positions determined to be in the field for which a student received education and training. For undergraduate programs, this information is found within the academic catalog accessible at <a href="https://www.devry.edu/d/US">https://www.devry.edu/d/US</a> Catalog.pdf. For graduate programs, this information is found within the academic catalog accessible at <a href="https://www.devry.edu/d/US">https://www.devry.edu/d/US</a> Catalog.pdf. For graduate programs, this information is found within the academic catalog accessible at <a href="https://www.devry.edu/d/US">https://www.devry.edu/d/US</a> Catalog.pdf.

#### **<u>Gainfully Employed Categories</u>** (includes data for the two calendar years prior to reporting)

Calendar Year	Graduates Employed in the Field 20-29 Hours per Week	Graduates Employed in the Field at Least 30 Hours Per Week	Total Graduates Employed in the Field
2017	0	0	0
2018	0	0	0

#### Part-Time vs. Full-Time Employment

#### Single Position vs. Concurrent Aggregated Position

Calendar Year	Graduates Employed in the Field in a Single Position	Graduates Employed in the Field in Concurrent Aggregated Positions	Total Graduates Employed in the Field
2017	0	0	0
2018	0	0	0



# Self-Employed / Freelance Positions

Calendar Year	Graduates Employed who are Self-Employed or Working Freelance	Total Graduates Employed in the Field
2017	0	0
2018	0	0

# **Institutional Employment**

Calendar Year	Graduates Employed in the Field who are Employed by the Institution, an Employer owned by the Institution, or an employer who Shares Ownership with the Institution.	Total Graduates Employed in the Field
2017	0	0
2018	0	0

Student's Initials: \_\_\_\_\_ Date: \_\_\_\_

Initial only after you have had sufficient time to read and understand the information.

# License Examination Passage Rates (includes data for the two calendar years prior to reporting)

This program does not prepare students for a state licensure examination or this information is not available.

Calendar Year	Number of Graduates	Number of Students Taking Exam	Number Who Passed Exam	Number Who Failed Exam	Passage Rate
2017	n/a	n/a	n/a	n/a	n/a
2018	n/a	n/a	n/a	n/a	n/a

Student's Initials: \_\_\_\_\_ Date: \_\_\_\_\_



#### Salary and Wage Information (includes data for the two calendar years prior to reporting)

Calendar Year	Graduates Available for Employment	Graduates Employed in Field	No Salary Information Reported
2017	12	0	0
2018	9	0	0

#### Annual Salary and Wages Reported for Graduates Employed in the Field

Calendar Year	\$1 - \$20,000	\$20,001 - \$25,000	\$25,001 - \$30,000	\$30,001 - \$35,000	\$35,001 - \$40,000	\$40,001 - \$45,000	\$45,001 - \$50,000
2017	0	0	0	0	0	0	0
2018	0	0	0	0	0	0	0

Calendar Year	\$50,001 - \$55,000	\$55,001 - \$60,000	\$60,001 - \$65,000	\$65,001 - \$70,000	\$70,001 - \$75,000	\$75,000 and Over
2017	0	0	0	0	0	0
2018	0	0	0	0	0	0

A list of sources used to substantiate salary disclosures is available from the school. To obtain this information, please contact a local student support advisor.

Student's Initials:\_\_\_\_\_Date: \_\_\_\_\_

#### Initial only after you have had sufficient time to read and understand the information.

#### Cost of Educational Program

Total charges for the program for students completing on time in 2017: \$64,418 Total charges may be higher for students that do not complete on time.

Total charges for the program for students completing on time in 2018: \$65,818 Total charges may be higher for students that do not complete on time.

Student's Initials: \_\_\_\_\_ Date: \_\_\_\_\_



# **Federal Student Loan Debt**

Calendar Year(s)	Most recent three year cohort default rate, as reported by the United States Department of Education. <sup>1</sup>	The percentage of enrolled students in 2017/18 receiving federal student loans to pay for this program.	The percentage of graduates in 2017/18 who took out federal student loans to pay for this program.	The average amount of federal student loan debt of 2017/18 graduates who took out federal student loans at this institution.
2017	11.2%	68%	62%	\$47,318
2018	9.9%	74%	55%	\$45,224

<sup>1</sup>The percentage of students who defaulted on their federal student loans is called the Cohort Default Rate (CDR). It shows the percentage of this school's students who were more than 270 days (9 months) behind on their federal student loans within three years of when the first payment was due. This is the most recent CDR reported by the U.S. Department of Education.

Student's Initials: \_\_\_\_\_ Date:



This fact sheet is filed with the Bureau for Private Postsecondary Education. Regardless of any information you may have relating to completion rates, placement rates, starting salaries, or license exam passage rates, this fact sheet contains the information as calculated pursuant to state law.

Any questions a student may have regarding this fact sheet that have not been satisfactorily answered by the institution may be directed to the Bureau for Private Postsecondary Education at 2535 Capitol Oaks Drive, Suite 400, Sacramento, CA 95833, www.bppe.ca.gov, toll-free telephone number (888) 370-7589 or by fax (916) 263-1897.

My signature below certifies that I have read and understand this School Performance Fact Sheet. The School Performance Fact Sheet was reviewed and discussed with a school official prior to signing an enrollment agreement.

Student's Name (print)

**Student's Signature** 

Date

**Advisor's Signature** 

Date



### **Definitions**

- "Number of Students Who Began the Program" means the number of students who began a program who were scheduled to complete the program within 100% of the published program length within the reporting calendar year and excludes all students who cancelled during the cancellation period.
- "Students Available for Graduation" is the number of students who began the program minus the number of students who have died, been incarcerated, or been called to active military duty.
- "Number of On-time Graduates" is the number of students who completed the program within 100% of the published program length within the reporting calendar year.
- "On-time Completion Rate" is the number of on-time graduates divided by the number of students available for graduation.
- "150% Graduates" is the number of students who completed the program within 150% of the program length (includes on-time graduates).
- "150% Completion Rate" is the number of students who completed the program in the reported calendar year within 150% of the published program length, including on-time graduates, divided by the number of students available for graduation.
- "Graduates Available for Employment" means the number of graduates minus the number of graduates unavailable for employment.
- "Graduates Unavailable for Employment" means the graduates who, after graduation, die, become incarcerated, are called to active military duty, are international students that leave the United States or do not have a visa allowing employment in the United States, or are continuing their education in an accredited or bureau-approved postsecondary institution.
- "Graduates Employed in the Field" means graduates who beginning within six months after a student completes the applicable educational program are gainfully employed, whose employment has been reported, and for whom the institution has documented verification of employment. For occupations for which the state requires passing an examination, the six month period begins after the announcement of the examination results for the first examination available after a student completes an applicable educational program.



- "Placement Rate Employed in the Field" is calculated by dividing the number of graduates gainfully employed in the field by the number of graduates available for employment.
- "Number of Graduates Taking Exam" is the number of graduates who took the first available exam in the reported calendar year.
- "First Available Exam Date" is the date for the first available exam after a student completed a program.
- "Passage Rate" is calculated by dividing the number of graduates who passed the exam by the number of graduates who took the reported licensing exam.
- "Number Who Passed First Available Exam" is the number of graduates who took and passed the first available licensing exam after completing the program.
- "Salary" is as reported by graduate or graduate's employer.
- "No Salary Information Reported" is the number of graduates for whom, after making reasonable attempts, the school was not able to obtain salary information.
- "n/a" indicates that information is not available because either the program is too new or the information is not applicable to the program.



# STATE OF CALIFORNIA STUDENT'S RIGHT TO CANCEL

# A signed and dated copy of right to cancel must be attached to the enrollment agreement/graduate registration form of every California resident enrolling at DeVry University.

The Bureau for Private Postsecondary Education (BPPE) requires a full refund will be made to any student who cancels the enrollment agreement and obtains a refund of charges paid through attendance at the first class session, or the seventh day after enrollment, whichever is later.

DeVry's California Buyer's Right to Cancel policy allows students to cancel their enrollment agreement at any time prior to midnight of the tenth business day after signing an enrollment agreement, or through attendance at the first class session, whichever is later, for a return of all monies paid. The application fee will be refunded within 10 business days. To cancel enrollment, submit a signed and dated notice stating the applicant no longer wishes to enroll with the applicant's name and address (required to process the cancellation) to:

#### By mail:

DeVry University 1200 East Diehl Road Naperville, IL 60563 Attn: Customer Service

**By fax:** 630-574-1968

By email: DVUApplicationCancellations@devry.edu

My signature below certifies that I have read and understand the information contained in the California Student's Right to Cancel and that I have received an exact copy.

Student's Name (print)	Student's Signature	Date	
Advisor's Signature	Date		



Associate of Applied Science in Network Systems Administration

2.5 years with full-time enrollment3880 Kilroy Airport WayLong Beach, CA 90806562-427-0861

www.devry.edu

# SCHOOL PERFORMANCE FACT SHEET: Calendar years 2017 & 2018

**On-Time Completion Rates (Graduation Rates)** (includes data for the two calendar years prior to reporting)

Calendar Year	Number of Students Who Began The Program	Students Available for Graduation	Number of On- Time Graduates	On-Time Completion Rate
2017	25	25	8	32%
2018	19	19	3	16%

Student's Initials: \_\_\_\_\_Date: \_\_\_\_



#### Job Placement Rates (includes data for the two calendar years prior to reporting)

Calendar Year	Number of Students Who Began Program	Number of Graduates	Graduates Available for Employment	Graduates Employed in the Field	Placement Rate % Employed in the Field
2017	25	8	8	0	0%
2018	19	3	3	0	0%

You may obtain from the institution a list of the employment positions determined to be in the field for which a student received education and training. For undergraduate programs, this information is found within the academic catalog accessible at <a href="https://www.devry.edu/d/US">https://www.devry.edu/d/US</a> Catalog.pdf. For graduate programs, this information is found within the academic catalog accessible at <a href="https://www.devry.edu/d/US">https://www.devry.edu/d/US</a> Catalog.pdf. For graduate programs, this information is found within the academic catalog accessible at <a href="https://www.devry.edu/d/US">https://www.devry.edu/d/US</a> Catalog.pdf.

#### <u>Gainfully Employed Categories (includes data for the two calendar years prior to reporting)</u>

Calendar Year	Graduates Employed in the Field 20-29 Hours per Week	Graduates Employed in the Field at Least 30 Hours Per Week	Total Graduates Employed in the Field
2017	0	0	0
2018	0	0	0

#### Part-Time vs. Full-Time Employment

#### Single Position vs. Concurrent Aggregated Position

Calendar Year	Graduates Employed in the Field in a Single Position	Graduates Employed in the Field in Concurrent Aggregated Positions	Total Graduates Employed in the Field
2017	0	0	0
2018	0	0	0



# Self-Employed / Freelance Positions

Calendar Year	Graduates Employed who are Self-Employed or Working Freelance	Total Graduates Employed in the Field
2017	0	0
2018	0	0

# **Institutional Employment**

Calendar Year	Graduates Employed in the Field who are Employed by the Institution, an Employer owned by the Institution, or an employer who Shares Ownership with the Institution.	Total Graduates Employed in the Field
2017	0	0
2018	0	0

Student's Initials: \_\_\_\_\_ Date: \_\_\_\_

Initial only after you have had sufficient time to read and understand the information.

# License Examination Passage Rates (includes data for the two calendar years prior to reporting)

This program does not prepare students for a state licensure examination or this information is not available.

Calendar Year	Number of Graduates	Number of Students Taking Exam	Number Who Passed Exam	Number Who Failed Exam	Passage Rate
2017	n/a	n/a	n/a	n/a	n/a
2018	n/a	n/a	n/a	n/a	n/a

Student's Initials: \_\_\_\_\_ Date: \_\_\_\_\_



#### Salary and Wage Information (includes data for the two calendar years prior to reporting)

Calendar Year	Graduates Available for Employment	Graduates Employed in Field	No Salary Information Reported
2017	8	0	0
2018	3	0	0

#### Annual Salary and Wages Reported for Graduates Employed in the Field

Calendar Year	\$1 - \$20,000	\$20,001 - \$25,000	\$25,001 - \$30,000	\$30,001 - \$35,000	\$35,001 - \$40,000	\$40,001 - \$45,000	\$45,001 - \$50,000
2017	0	0	0	0	0	0	0
2018	0	0	0	0	0	0	0

Calendar Year	\$50,001 - \$55,000	\$55,001 - \$60,000	\$60,001 - \$65,000	\$65,001 - \$70,000	\$70,001 - \$75,000	\$75,000 and Over
2017	0	0	0	0	0	0
2018	0	0	0	0	0	0

A list of sources used to substantiate salary disclosures is available from the school. To obtain this information, please contact a local student support advisor.

Student's Initials:\_\_\_\_\_Date: \_\_\_\_\_

#### Initial only after you have had sufficient time to read and understand the information.

#### Cost of Educational Program

Total charges for the program for students completing on time in 2017: \$35,309 Total charges may be higher for students that do not complete on time.

Total charges for the program for students completing on time in 2018: \$36,079 Total charges may be higher for students that do not complete on time.

Student's Initials: \_\_\_\_\_ Date: \_\_\_\_\_



# **Federal Student Loan Debt**

Calendar Year(s)	Most recent three year cohort default rate, as reported by the United States Department of Education. <sup>1</sup>	The percentage of enrolled students in 2017/18 receiving federal student loans to pay for this program.	The percentage of graduates in 2017/18 who took out federal student loans to pay for this program.	The average amount of federal student loan debt of 2017/18 graduates who took out federal student loans at this institution.
2017	11.2%	73%	100%	\$26,417
2018	9.9%	76%	75%	\$25,259

<sup>1</sup>The percentage of students who defaulted on their federal student loans is called the Cohort Default Rate (CDR). It shows the percentage of this school's students who were more than 270 days (9 months) behind on their federal student loans within three years of when the first payment was due. This is the most recent CDR reported by the U.S. Department of Education.

Student's Initials: \_\_\_\_\_ Date:



This fact sheet is filed with the Bureau for Private Postsecondary Education. Regardless of any information you may have relating to completion rates, placement rates, starting salaries, or license exam passage rates, this fact sheet contains the information as calculated pursuant to state law.

Any questions a student may have regarding this fact sheet that have not been satisfactorily answered by the institution may be directed to the Bureau for Private Postsecondary Education at 2535 Capitol Oaks Drive, Suite 400, Sacramento, CA 95833, www.bppe.ca.gov, toll-free telephone number (888) 370-7589 or by fax (916) 263-1897.

My signature below certifies that I have read and understand this School Performance Fact Sheet. The School Performance Fact Sheet was reviewed and discussed with a school official prior to signing an enrollment agreement.

Student's Name (print)

**Student's Signature** 

Date

**Advisor's Signature** 

Date



### **Definitions**

- "Number of Students Who Began the Program" means the number of students who began a program who were scheduled to complete the program within 100% of the published program length within the reporting calendar year and excludes all students who cancelled during the cancellation period.
- "Students Available for Graduation" is the number of students who began the program minus the number of students who have died, been incarcerated, or been called to active military duty.
- "Number of On-time Graduates" is the number of students who completed the program within 100% of the published program length within the reporting calendar year.
- "On-time Completion Rate" is the number of on-time graduates divided by the number of students available for graduation.
- "150% Graduates" is the number of students who completed the program within 150% of the program length (includes on-time graduates).
- "150% Completion Rate" is the number of students who completed the program in the reported calendar year within 150% of the published program length, including on-time graduates, divided by the number of students available for graduation.
- "Graduates Available for Employment" means the number of graduates minus the number of graduates unavailable for employment.
- "Graduates Unavailable for Employment" means the graduates who, after graduation, die, become incarcerated, are called to active military duty, are international students that leave the United States or do not have a visa allowing employment in the United States, or are continuing their education in an accredited or bureau-approved postsecondary institution.
- "Graduates Employed in the Field" means graduates who beginning within six months after a student completes the applicable educational program are gainfully employed, whose employment has been reported, and for whom the institution has documented verification of employment. For occupations for which the state requires passing an examination, the six month period begins after the announcement of the examination results for the first examination available after a student completes an applicable educational program.



- "Placement Rate Employed in the Field" is calculated by dividing the number of graduates gainfully employed in the field by the number of graduates available for employment.
- "Number of Graduates Taking Exam" is the number of graduates who took the first available exam in the reported calendar year.
- "First Available Exam Date" is the date for the first available exam after a student completed a program.
- "Passage Rate" is calculated by dividing the number of graduates who passed the exam by the number of graduates who took the reported licensing exam.
- "Number Who Passed First Available Exam" is the number of graduates who took and passed the first available licensing exam after completing the program.
- "Salary" is as reported by graduate or graduate's employer.
- "No Salary Information Reported" is the number of graduates for whom, after making reasonable attempts, the school was not able to obtain salary information.
- "n/a" indicates that information is not available because either the program is too new or the information is not applicable to the program.



# STATE OF CALIFORNIA STUDENT'S RIGHT TO CANCEL

# A signed and dated copy of right to cancel must be attached to the enrollment agreement/graduate registration form of every California resident enrolling at DeVry University.

The Bureau for Private Postsecondary Education (BPPE) requires a full refund will be made to any student who cancels the enrollment agreement and obtains a refund of charges paid through attendance at the first class session, or the seventh day after enrollment, whichever is later.

DeVry's California Buyer's Right to Cancel policy allows students to cancel their enrollment agreement at any time prior to midnight of the tenth business day after signing an enrollment agreement, or through attendance at the first class session, whichever is later, for a return of all monies paid. The application fee will be refunded within 10 business days. To cancel enrollment, submit a signed and dated notice stating the applicant no longer wishes to enroll with the applicant's name and address (required to process the cancellation) to:

#### By mail:

DeVry University 1200 East Diehl Road Naperville, IL 60563 Attn: Customer Service

**By fax:** 630-574-1968

By email: DVUApplicationCancellations@devry.edu

My signature below certifies that I have read and understand the information contained in the California Student's Right to Cancel and that I have received an exact copy.

Student's Name (print)	Student's Signature	Date	
Advisor's Signature	Date		



Associate of Applied Science in Business

2 years with full-time enrollment 8000 Jarvis Avenue, Suite 220 Newark, CA 94560 510-574-1200

www.devry.edu

# SCHOOL PERFORMANCE FACT SHEET: Calendar years 2017 & 2018

**On-Time Completion Rates (Graduation Rates)** (includes data for the two calendar years prior to reporting)

Calendar Year	Number of Students Who Began The Program	Students Available for Graduation	Number of On- Time Graduates	On-Time Completion Rate
2017	n/a	n/a	n/a	n/a
2018	n/a	n/a	n/a	n/a

Student's Initials:\_\_\_\_\_Date: \_\_\_\_

Initial only after you have had sufficient time to read and understand the information.

This program is new. Therefore, the number of students who graduate, the number of students who are placed, or the starting salary you can earn after finishing the educational program are unknown at this time. Information regarding general salary and placement statistics may be available from government sources or from the institution, but is not equivalent to actual performance data.

This program was approved by the Bureau on	10/23/2017
Two full years of data for this program will be available as of	12/1/2021



#### Job Placement Rates (includes data for the two calendar years prior to reporting)

Calendar Year	Number of Students Who Began Program	Number of Graduates	Graduates Available for Employment	Graduates Employed in the Field	Placement Rate % Employed in the Field
2017	n/a	n/a	n/a	n/a	n/a
2018	n/a	n/a	n/a	n/a	n/a

You may obtain from the institution a list of the employment positions determined to be in the field for which a student received education and training. For undergraduate programs, this information is found within the academic catalog accessible at <a href="https://www.devry.edu/d/US">https://www.devry.edu/d/US</a> Catalog.pdf. For graduate programs, this information is found within the academic catalog accessible at <a href="https://www.devry.edu/d/US">https://www.devry.edu/d/US</a> Catalog.pdf. For graduate programs, this information is found within the academic catalog accessible at <a href="https://www.devry.edu/d/US">https://www.devry.edu/d/US</a> Catalog.pdf.

#### <u>Gainfully Employed Categories (includes data for the two calendar years prior to reporting)</u>

Calendar Year	Graduates Employed in the Field 20-29 Hours per Week	Graduates Employed in the Field at Least 30 Hours Per Week	Total Graduates Employed in the Field
2017	n/a	n/a	n/a
2018	n/a	n/a	n/a

#### Part-Time vs. Full-Time Employment

# Single Position vs. Concurrent Aggregated Position

Calendar Year	Graduates Employed in the Field in a Single Position	Graduates Employed in the Field in Concurrent Aggregated Positions	Total Graduates Employed in the Field
2017	n/a	n/a	n/a
2018	n/a	n/a	n/a



# Self-Employed / Freelance Positions

Calendar Year	Graduates Employed who are Self-Employed or Working Freelance	Total Graduates Employed in the Field
2017	n/a	n/a
2018	n/a	n/a

# **Institutional Employment**

Calendar Year	Graduates Employed in the Field who are Employed by the Institution, an Employer owned by the Institution, or an employer who Shares Ownership with the Institution.	Total Graduates Employed in the Field
2017	n/a	n/a
2018	n/a	n/a

Student's Initials: \_\_\_\_\_ Date: \_\_\_\_

Initial only after you have had sufficient time to read and understand the information.

# License Examination Passage Rates (includes data for the two calendar years prior to reporting)

This program does not prepare students for a state licensure examination or this information is not available.

Calendar Year	Number of Graduates	Number of Students Taking Exam	Number Who Passed Exam	Number Who Failed Exam	Passage Rate
2017	n/a	n/a	n/a	n/a	n/a
2018	n/a	n/a	n/a	n/a	n/a

Student's Initials: \_\_\_\_\_ Date: \_\_\_\_\_



#### Salary and Wage Information (includes data for the two calendar years prior to reporting)

Calendar Year	Graduates Available for Employment	Graduates Employed in Field	No Salary Information Reported
2017	n/a	n/a	n/a
2018	n/a	n/a	n/a

#### Annual Salary and Wages Reported for Graduates Employed in the Field

Calendar Year	\$1 - \$20,000	\$20,001 - \$25,000	\$25,001 - \$30,000	\$30,001 - \$35,000	\$35,001 - \$40,000	\$40,001 - \$45,000	\$45,001 - \$50,000
2017	n/a	n/a	n/a	n/a	n/a	n/a	n/a
2018	n/a	n/a	n/a	n/a	n/a	n/a	n/a

Calendar Year	\$50,001 - \$55,000	\$55,001 - \$60,000	\$60,001 - \$65,000	\$65,001 - \$70,000	\$70,001 - \$75,000	\$75,000 and Over
2017	n/a	n/a	n/a	n/a	n/a	n/a
2018	n/a	n/a	n/a	n/a	n/a	n/a

A list of sources used to substantiate salary disclosures is available from the school. To obtain this information, please contact a local student support advisor.

Student's Initials:\_\_\_\_\_Date: \_\_\_\_\_

#### Initial only after you have had sufficient time to read and understand the information.

#### Cost of Educational Program

Total charges for the program for students completing on time in 2017: \$31,897 Total charges may be higher for students that do not complete on time.

Total charges for the program for students completing on time in 2018: \$32,507 Total charges may be higher for students that do not complete on time.

Student's Initials: \_\_\_\_\_ Date: \_\_\_\_\_



# **Federal Student Loan Debt**

Calendar Year(s)	Most recent three year cohort default rate, as reported by the United States Department of Education. <sup>1</sup>	The percentage of enrolled students in 2017/18 receiving federal student loans to pay for this program.	The percentage of graduates in 2017/18 who took out federal student loans to pay for this program.	The average amount of federal student loan debt of 2017/18 graduates who took out federal student loans at this institution.
2017	11.2%	0%	n/a	n/a
2018	9.9%	62%	n/a	n/a

<sup>1</sup>The percentage of students who defaulted on their federal student loans is called the Cohort Default Rate (CDR). It shows the percentage of this school's students who were more than 270 days (9 months) behind on their federal student loans within three years of when the first payment was due. This is the most recent CDR reported by the U.S. Department of Education.

Student's Initials: \_\_\_\_\_ Date:



This fact sheet is filed with the Bureau for Private Postsecondary Education. Regardless of any information you may have relating to completion rates, placement rates, starting salaries, or license exam passage rates, this fact sheet contains the information as calculated pursuant to state law.

Any questions a student may have regarding this fact sheet that have not been satisfactorily answered by the institution may be directed to the Bureau for Private Postsecondary Education at 2535 Capitol Oaks Drive, Suite 400, Sacramento, CA 95833, www.bppe.ca.gov, toll-free telephone number (888) 370-7589 or by fax (916) 263-1897.

My signature below certifies that I have read and understand this School Performance Fact Sheet. The School Performance Fact Sheet was reviewed and discussed with a school official prior to signing an enrollment agreement.

Student's Name (print)

**Student's Signature** 

Date

**Advisor's Signature** 

Date



### **Definitions**

- "Number of Students Who Began the Program" means the number of students who began a program who were scheduled to complete the program within 100% of the published program length within the reporting calendar year and excludes all students who cancelled during the cancellation period.
- "Students Available for Graduation" is the number of students who began the program minus the number of students who have died, been incarcerated, or been called to active military duty.
- "Number of On-time Graduates" is the number of students who completed the program within 100% of the published program length within the reporting calendar year.
- "On-time Completion Rate" is the number of on-time graduates divided by the number of students available for graduation.
- "150% Graduates" is the number of students who completed the program within 150% of the program length (includes on-time graduates).
- "150% Completion Rate" is the number of students who completed the program in the reported calendar year within 150% of the published program length, including on-time graduates, divided by the number of students available for graduation.
- "Graduates Available for Employment" means the number of graduates minus the number of graduates unavailable for employment.
- "Graduates Unavailable for Employment" means the graduates who, after graduation, die, become incarcerated, are called to active military duty, are international students that leave the United States or do not have a visa allowing employment in the United States, or are continuing their education in an accredited or bureau-approved postsecondary institution.
- "Graduates Employed in the Field" means graduates who beginning within six months after a student completes the applicable educational program are gainfully employed, whose employment has been reported, and for whom the institution has documented verification of employment. For occupations for which the state requires passing an examination, the six month period begins after the announcement of the examination results for the first examination available after a student completes an applicable educational program.



- "Placement Rate Employed in the Field" is calculated by dividing the number of graduates gainfully employed in the field by the number of graduates available for employment.
- "Number of Graduates Taking Exam" is the number of graduates who took the first available exam in the reported calendar year.
- "First Available Exam Date" is the date for the first available exam after a student completed a program.
- "Passage Rate" is calculated by dividing the number of graduates who passed the exam by the number of graduates who took the reported licensing exam.
- "Number Who Passed First Available Exam" is the number of graduates who took and passed the first available licensing exam after completing the program.
- "Salary" is as reported by graduate or graduate's employer.
- "No Salary Information Reported" is the number of graduates for whom, after making reasonable attempts, the school was not able to obtain salary information.
- "n/a" indicates that information is not available because either the program is too new or the information is not applicable to the program.



# STATE OF CALIFORNIA STUDENT'S RIGHT TO CANCEL

# A signed and dated copy of right to cancel must be attached to the enrollment agreement/graduate registration form of every California resident enrolling at DeVry University.

The Bureau for Private Postsecondary Education (BPPE) requires a full refund will be made to any student who cancels the enrollment agreement and obtains a refund of charges paid through attendance at the first class session, or the seventh day after enrollment, whichever is later.

DeVry's California Buyer's Right to Cancel policy allows students to cancel their enrollment agreement at any time prior to midnight of the tenth business day after signing an enrollment agreement, or through attendance at the first class session, whichever is later, for a return of all monies paid. The application fee will be refunded within 10 business days. To cancel enrollment, submit a signed and dated notice stating the applicant no longer wishes to enroll with the applicant's name and address (required to process the cancellation) to:

#### By mail:

DeVry University 1200 East Diehl Road Naperville, IL 60563 Attn: Customer Service

**By fax:** 630-574-1968

By email: DVUApplicationCancellations@devry.edu

My signature below certifies that I have read and understand the information contained in the California Student's Right to Cancel and that I have received an exact copy.

Student's Name (print)	Student's Signature	Date	
Advisor's Signature	Date		



Associate of Applied Science in Information Technology and Networking

2 years with full-time enrollment 8000 Jarvis Avenue, Suite 220 Newark, CA 94560 510-574-1200

www.devry.edu

# SCHOOL PERFORMANCE FACT SHEET: Calendar years 2017 & 2018

**On-Time Completion Rates (Graduation Rates)** (includes data for the two calendar years prior to reporting)

Calendar Year	Number of Students Who Began The Program	Students Available for Graduation	Number of On- Time Graduates	On-Time Completion Rate
2017	n/a	n/a	n/a	n/a
2018	n/a	n/a	n/a	n/a

Student's Initials: \_\_\_\_\_ Date: \_\_\_\_

Initial only after you have had sufficient time to read and understand the information.

This program is new. Therefore, the number of students who graduate, the number of students who are placed, or the starting salary you can earn after finishing the educational program are unknown at this time. Information regarding general salary and placement statistics may be available from government sources or from the institution, but is not equivalent to actual performance data.

This program was approved by the Bureau on	1/7/2019
Two full years of data for this program will be available as of	12/1/2023



#### Job Placement Rates (includes data for the two calendar years prior to reporting)

Calendar Year	Number of Students Who Began Program	Number of Graduates	Graduates Available for Employment	Graduates Employed in the Field	Placement Rate % Employed in the Field
2017	n/a	n/a	n/a	n/a	n/a
2018	n/a	n/a	n/a	n/a	n/a

You may obtain from the institution a list of the employment positions determined to be in the field for which a student received education and training. For undergraduate programs, this information is found within the academic catalog accessible at <a href="https://ww.devry.edu/d/US">https://ww.devry.edu/d/US</a> Catalog.pdf. For graduate programs, this information is found within the academic catalog accessible at <a href="https://www.devry.edu/d/US">https://www.devry.edu/d/US</a> Catalog.pdf. For graduate programs, this information is found within the academic catalog accessible at <a href="https://www.devry.edu/d/LS">https://www.devry.edu/d/LS</a> Catalog.pdf.

#### **<u>Gainfully Employed Categories</u>** (includes data for the two calendar years prior to reporting)

Calendar Year	Graduates Employed in the Field 20-29 Hours per Week	Graduates Employed in the Field at Least 30 Hours Per Week	Total Graduates Employed in the Field
2017	n/a	n/a	n/a
2018	n/a	n/a	n/a

#### Part-Time vs. Full-Time Employment

# Single Position vs. Concurrent Aggregated Position

Calendar Year	Graduates Employed in the Field in a Single Position	Graduates Employed in the Field in Concurrent Aggregated Positions	Total Graduates Employed in the Field
2017	n/a	n/a	n/a
2018	n/a	n/a	n/a



# Self-Employed / Freelance Positions

Calendar Year	Graduates Employed who are Self-Employed or Working Freelance	Total Graduates Employed in the Field
2017	n/a	n/a
2018	n/a	n/a

# **Institutional Employment**

Calendar Year	Graduates Employed in the Field who are Employed by the Institution, an Employer owned by the Institution, or an employer who Shares Ownership with the Institution.	Total Graduates Employed in the Field
2017	n/a	n/a
2018	n/a	n/a

Student's Initials: \_\_\_\_\_ Date: \_\_\_\_

Initial only after you have had sufficient time to read and understand the information.

# License Examination Passage Rates (includes data for the two calendar years prior to reporting)

This program does not prepare students for a state licensure examination or this information is not available.

Calendar Year	Number of Graduates	Number of Students Taking Exam	Number Who Passed Exam	Number Who Failed Exam	Passage Rate
2017	n/a	n/a	n/a	n/a	n/a
2018	n/a	n/a	n/a	n/a	n/a

Student's Initials: \_\_\_\_\_ Date: \_\_\_\_\_



## Salary and Wage Information (includes data for the two calendar years prior to reporting)

Calendar Year	Graduates Available for Employment	Graduates Employed in Field	No Salary Information Reported
2017	n/a	n/a	n/a
2018	n/a	n/a	n/a

#### Annual Salary and Wages Reported for Graduates Employed in the Field

Calendar Year	\$1 - \$20,000	\$20,001 - \$25,000	\$25,001 - \$30,000	\$30,001 - \$35,000	\$35,001 - \$40,000	\$40,001 - \$45,000	\$45,001 - \$50,000
2017	n/a	n/a	n/a	n/a	n/a	n/a	n/a
2018	n/a	n/a	n/a	n/a	n/a	n/a	n/a

Calendar Year	\$50,001 - \$55,000	\$55,001 - \$60,000	\$60,001 - \$65,000	\$65,001 - \$70,000	\$70,001 - \$75,000	\$75,000 and Over
2017	n/a	n/a	n/a	n/a	n/a	n/a
2018	n/a	n/a	n/a	n/a	n/a	n/a

A list of sources used to substantiate salary disclosures is available from the school. To obtain this information, please contact a local student support advisor.

Student's Initials:\_\_\_\_\_Date: \_\_\_\_\_

#### Initial only after you have had sufficient time to read and understand the information.

#### Cost of Educational Program

Total charges for the program for students completing on time in 2017: n/a Total charges may be higher for students that do not complete on time.

Total charges for the program for students completing on time in 2018: \$34,100 Total charges may be higher for students that do not complete on time.

Student's Initials: \_\_\_\_\_ Date: \_\_\_\_\_



# **Federal Student Loan Debt**

Calendar Year(s)	Most recent three year cohort default rate, as reported by the United States Department of Education. <sup>1</sup>	The percentage of enrolled students in 2017/18 receiving federal student loans to pay for this program.	The percentage of graduates in 2017/18 who took out federal student loans to pay for this program.	The average amount of federal student loan debt of 2017/18 graduates who took out federal student loans at this
				institution.
2017	11.2%	0%	n/a	n/a

<sup>1</sup>The percentage of students who defaulted on their federal student loans is called the Cohort Default Rate (CDR). It shows the percentage of this school's students who were more than 270 days (9 months) behind on their federal student loans within three years of when the first payment was due. This is the most recent CDR reported by the U.S. Department of Education.

Student's Initials: \_\_\_\_\_ Date:



This fact sheet is filed with the Bureau for Private Postsecondary Education. Regardless of any information you may have relating to completion rates, placement rates, starting salaries, or license exam passage rates, this fact sheet contains the information as calculated pursuant to state law.

Any questions a student may have regarding this fact sheet that have not been satisfactorily answered by the institution may be directed to the Bureau for Private Postsecondary Education at 2535 Capitol Oaks Drive, Suite 400, Sacramento, CA 95833, www.bppe.ca.gov, toll-free telephone number (888) 370-7589 or by fax (916) 263-1897.

My signature below certifies that I have read and understand this School Performance Fact Sheet. The School Performance Fact Sheet was reviewed and discussed with a school official prior to signing an enrollment agreement.

Student's Name (print)

**Student's Signature** 

Date

**Advisor's Signature** 

Date



# **Definitions**

- "Number of Students Who Began the Program" means the number of students who began a program who were scheduled to complete the program within 100% of the published program length within the reporting calendar year and excludes all students who cancelled during the cancellation period.
- "Students Available for Graduation" is the number of students who began the program minus the number of students who have died, been incarcerated, or been called to active military duty.
- "Number of On-time Graduates" is the number of students who completed the program within 100% of the published program length within the reporting calendar year.
- "On-time Completion Rate" is the number of on-time graduates divided by the number of students available for graduation.
- "150% Graduates" is the number of students who completed the program within 150% of the program length (includes on-time graduates).
- "150% Completion Rate" is the number of students who completed the program in the reported calendar year within 150% of the published program length, including on-time graduates, divided by the number of students available for graduation.
- "Graduates Available for Employment" means the number of graduates minus the number of graduates unavailable for employment.
- "Graduates Unavailable for Employment" means the graduates who, after graduation, die, become incarcerated, are called to active military duty, are international students that leave the United States or do not have a visa allowing employment in the United States, or are continuing their education in an accredited or bureau-approved postsecondary institution.
- "Graduates Employed in the Field" means graduates who beginning within six months after a student completes the applicable educational program are gainfully employed, whose employment has been reported, and for whom the institution has documented verification of employment. For occupations for which the state requires passing an examination, the six month period begins after the announcement of the examination results for the first examination available after a student completes an applicable educational program.



- "Placement Rate Employed in the Field" is calculated by dividing the number of graduates gainfully employed in the field by the number of graduates available for employment.
- "Number of Graduates Taking Exam" is the number of graduates who took the first available exam in the reported calendar year.
- "First Available Exam Date" is the date for the first available exam after a student completed a program.
- "Passage Rate" is calculated by dividing the number of graduates who passed the exam by the number of graduates who took the reported licensing exam.
- "Number Who Passed First Available Exam" is the number of graduates who took and passed the first available licensing exam after completing the program.
- "Salary" is as reported by graduate or graduate's employer.
- "No Salary Information Reported" is the number of graduates for whom, after making reasonable attempts, the school was not able to obtain salary information.
- "n/a" indicates that information is not available because either the program is too new or the information is not applicable to the program.



# STATE OF CALIFORNIA STUDENT'S RIGHT TO CANCEL

# A signed and dated copy of right to cancel must be attached to the enrollment agreement/graduate registration form of every California resident enrolling at DeVry University.

The Bureau for Private Postsecondary Education (BPPE) requires a full refund will be made to any student who cancels the enrollment agreement and obtains a refund of charges paid through attendance at the first class session, or the seventh day after enrollment, whichever is later.

DeVry's California Buyer's Right to Cancel policy allows students to cancel their enrollment agreement at any time prior to midnight of the tenth business day after signing an enrollment agreement, or through attendance at the first class session, whichever is later, for a return of all monies paid. The application fee will be refunded within 10 business days. To cancel enrollment, submit a signed and dated notice stating the applicant no longer wishes to enroll with the applicant's name and address (required to process the cancellation) to:

#### By mail:

DeVry University 1200 East Diehl Road Naperville, IL 60563 Attn: Customer Service

**By fax:** 630-574-1968

By email: DVUApplicationCancellations@devry.edu

My signature below certifies that I have read and understand the information contained in the California Student's Right to Cancel and that I have received an exact copy.

Student's Name (print)	Student's Signature	Date	
Advisor's Signature	Date		



Bachelor of Science in Biomedical Engineering Technology

4.5 years with full-time enrollment 8000 Jarvis Avenue, Suite 220 Newark, CA 94560 510-574-1200

www.devry.edu

# SCHOOL PERFORMANCE FACT SHEET: Calendar years 2017 & 2018

**On-Time Completion Rates (Graduation Rates)** (includes data for the two calendar years prior to reporting)

Calendar Year	Number of Students Who Began The Program	Students Available for Graduation	Number of On- Time Graduates	On-Time Completion Rate
2017	61	61	18	30%
2018	40	39	16	41%

Student's Initials: \_\_\_\_\_ Date: \_\_\_\_



#### Job Placement Rates (includes data for the two calendar years prior to reporting)

Calendar Year	Number of Students Who Began Program	Number of Graduates	Graduates Available for Employment	Graduates Employed in the Field	Placement Rate % Employed in the Field
2017	61	18	18	0	0%
2018	40	16	16	0	0%

You may obtain from the institution a list of the employment positions determined to be in the field for which a student received education and training. For undergraduate programs, this information is found within the academic catalog accessible at <a href="https://www.devry.edu/d/US">https://www.devry.edu/d/US</a> Catalog.pdf. For graduate programs, this information is found within the academic catalog accessible at <a href="https://www.devry.edu/d/US">https://www.devry.edu/d/US</a> Catalog.pdf. For graduate programs, this information is found within the academic catalog accessible at <a href="https://www.devry.edu/d/US">https://www.devry.edu/d/US</a> Catalog.pdf.

#### **<u>Gainfully Employed Categories</u>** (includes data for the two calendar years prior to reporting)

Calendar Year	Graduates Employed in the Field 20-29 Hours per Week	Graduates Employed in the Field at Least 30 Hours Per Week	Total Graduates Employed in the Field
2017	0	0	0
2018	0	0	0

#### Part-Time vs. Full-Time Employment

## Single Position vs. Concurrent Aggregated Position

Calendar Year	Graduates Employed in the Field in a Single Position	Graduates Employed in the Field in Concurrent Aggregated Positions	Total Graduates Employed in the Field
2017	0	0	0
2018	0	0	0



# Self-Employed / Freelance Positions

Calendar Year	Graduates Employed who are Self-Employed or Working Freelance	Total Graduates Employed in the Field
2017	0	0
2018	0	0

# **Institutional Employment**

Calendar Year	Graduates Employed in the Field who are Employed by the Institution, an Employer owned by the Institution, or an employer who Shares Ownership with the Institution.	Total Graduates Employed in the Field
2017	0	0
2018	0	0

Student's Initials: \_\_\_\_\_ Date: \_\_\_\_

Initial only after you have had sufficient time to read and understand the information.

# License Examination Passage Rates (includes data for the two calendar years prior to reporting)

This program does not prepare students for a state licensure examination or this information is not available.

Calendar Year	Number of Graduates	Number of Students Taking Exam	Number Who Passed Exam	Number Who Failed Exam	Passage Rate
2017	n/a	n/a	n/a	n/a	n/a
2018	n/a	n/a	n/a	n/a	n/a

Student's Initials: \_\_\_\_\_ Date: \_\_\_\_\_



## Salary and Wage Information (includes data for the two calendar years prior to reporting)

Calendar Year	Graduates Available for Employment	Graduates Employed in Field	No Salary Information Reported
2017	18	0	0
2018	16	0	0

#### Annual Salary and Wages Reported for Graduates Employed in the Field

Calendar Year	\$1 - \$20,000	\$20,001 - \$25,000	\$25,001 - \$30,000	\$30,001 - \$35,000	\$35,001 - \$40,000	\$40,001 - \$45,000	\$45,001 - \$50,000
2017	0	0	0	0	0	0	0
2018	0	0	0	0	0	0	0

Calendar Year	\$50,001 - \$55,000	\$55,001 - \$60,000	\$60,001 - \$65,000	\$65,001 - \$70,000	\$70,001 - \$75,000	\$75,000 and Over
2017	0	0	0	0	0	0
2018	0	0	0	0	0	0

A list of sources used to substantiate salary disclosures is available from the school. To obtain this information, please contact a local student support advisor.

Student's Initials:\_\_\_\_\_Date: \_\_\_\_\_

#### Initial only after you have had sufficient time to read and understand the information.

#### Cost of Educational Program

Total charges for the program for students completing on time in 2017: \$91,831 Total charges may be higher for students that do not complete on time.

Total charges for the program for students completing on time in 2018: \$92,011 Total charges may be higher for students that do not complete on time.

Student's Initials:\_\_\_\_\_Date: \_\_\_\_\_



# **Federal Student Loan Debt**

Calendar Year(s)	Most recent three year cohort default rate, as reported by the United States Department of Education. <sup>1</sup>	The percentage of enrolled students in 2017/18 receiving federal student loans to pay for this program.	The percentage of graduates in 2017/18 who took out federal student loans to pay for this program.	The average amount of federal student loan debt of 2017/18 graduates who took out federal student loans at this institution.
2017	11.2%	64%	72%	\$46,119
2018	9.9%	69%	33%	\$2,273

<sup>1</sup>The percentage of students who defaulted on their federal student loans is called the Cohort Default Rate (CDR). It shows the percentage of this school's students who were more than 270 days (9 months) behind on their federal student loans within three years of when the first payment was due. This is the most recent CDR reported by the U.S. Department of Education.

Student's Initials: \_\_\_\_\_ Date:



This fact sheet is filed with the Bureau for Private Postsecondary Education. Regardless of any information you may have relating to completion rates, placement rates, starting salaries, or license exam passage rates, this fact sheet contains the information as calculated pursuant to state law.

Any questions a student may have regarding this fact sheet that have not been satisfactorily answered by the institution may be directed to the Bureau for Private Postsecondary Education at 2535 Capitol Oaks Drive, Suite 400, Sacramento, CA 95833, www.bppe.ca.gov, toll-free telephone number (888) 370-7589 or by fax (916) 263-1897.

My signature below certifies that I have read and understand this School Performance Fact Sheet. The School Performance Fact Sheet was reviewed and discussed with a school official prior to signing an enrollment agreement.

Student's Name (print)

**Student's Signature** 

Date

**Advisor's Signature** 

Date



# **Definitions**

- "Number of Students Who Began the Program" means the number of students who began a program who were scheduled to complete the program within 100% of the published program length within the reporting calendar year and excludes all students who cancelled during the cancellation period.
- "Students Available for Graduation" is the number of students who began the program minus the number of students who have died, been incarcerated, or been called to active military duty.
- "Number of On-time Graduates" is the number of students who completed the program within 100% of the published program length within the reporting calendar year.
- "On-time Completion Rate" is the number of on-time graduates divided by the number of students available for graduation.
- "150% Graduates" is the number of students who completed the program within 150% of the program length (includes on-time graduates).
- "150% Completion Rate" is the number of students who completed the program in the reported calendar year within 150% of the published program length, including on-time graduates, divided by the number of students available for graduation.
- "Graduates Available for Employment" means the number of graduates minus the number of graduates unavailable for employment.
- "Graduates Unavailable for Employment" means the graduates who, after graduation, die, become incarcerated, are called to active military duty, are international students that leave the United States or do not have a visa allowing employment in the United States, or are continuing their education in an accredited or bureau-approved postsecondary institution.
- "Graduates Employed in the Field" means graduates who beginning within six months after a student completes the applicable educational program are gainfully employed, whose employment has been reported, and for whom the institution has documented verification of employment. For occupations for which the state requires passing an examination, the six month period begins after the announcement of the examination results for the first examination available after a student completes an applicable educational program.



- "Placement Rate Employed in the Field" is calculated by dividing the number of graduates gainfully employed in the field by the number of graduates available for employment.
- "Number of Graduates Taking Exam" is the number of graduates who took the first available exam in the reported calendar year.
- "First Available Exam Date" is the date for the first available exam after a student completed a program.
- "Passage Rate" is calculated by dividing the number of graduates who passed the exam by the number of graduates who took the reported licensing exam.
- "Number Who Passed First Available Exam" is the number of graduates who took and passed the first available licensing exam after completing the program.
- "Salary" is as reported by graduate or graduate's employer.
- "No Salary Information Reported" is the number of graduates for whom, after making reasonable attempts, the school was not able to obtain salary information.
- "n/a" indicates that information is not available because either the program is too new or the information is not applicable to the program.



# STATE OF CALIFORNIA STUDENT'S RIGHT TO CANCEL

# A signed and dated copy of right to cancel must be attached to the enrollment agreement/graduate registration form of every California resident enrolling at DeVry University.

The Bureau for Private Postsecondary Education (BPPE) requires a full refund will be made to any student who cancels the enrollment agreement and obtains a refund of charges paid through attendance at the first class session, or the seventh day after enrollment, whichever is later.

DeVry's California Buyer's Right to Cancel policy allows students to cancel their enrollment agreement at any time prior to midnight of the tenth business day after signing an enrollment agreement, or through attendance at the first class session, whichever is later, for a return of all monies paid. The application fee will be refunded within 10 business days. To cancel enrollment, submit a signed and dated notice stating the applicant no longer wishes to enroll with the applicant's name and address (required to process the cancellation) to:

#### By mail:

DeVry University 1200 East Diehl Road Naperville, IL 60563 Attn: Customer Service

**By fax:** 630-574-1968

By email: DVUApplicationCancellations@devry.edu

My signature below certifies that I have read and understand the information contained in the California Student's Right to Cancel and that I have received an exact copy.

Student's Name (print)	Student's Signature	Date	
Advisor's Signature	Date		



Bachelor of Science in Business Administration

4 years with full-time enrollment 8000 Jarvis Avenue, Suite 220 Newark, CA 94560 510-574-1200

www.devry.edu

# SCHOOL PERFORMANCE FACT SHEET: Calendar years 2017 & 2018

**On-Time Completion Rates (Graduation Rates)** (includes data for the two calendar years prior to reporting)

Calendar Year	Number of Students Who Began The Program	Students Available for Graduation	Number of On- Time Graduates	On-Time Completion Rate
2017	212	211	40	19%
2018	273	271	47	17%

Student's Initials: \_\_\_\_\_Date: \_\_\_\_





Calendar Year	Number of Students Who Began Program	Number of Graduates	Graduates Available for Employment	Graduates Employed in the Field	Placement Rate % Employed in the Field
2017	212	40	40	0	0%
2018	273	47	47	0	0%

Job Placement Rates (includes data for the two calendar years prior to reporting)

You may obtain from the institution a list of the employment positions determined to be in the field for which a student received education and training. For undergraduate programs, this information is found within the academic catalog accessible at <a href="https://www.devry.edu/d/US\_Catalog.pdf">https://www.devry.edu/d/US\_Catalog.pdf</a>. For graduate programs, this information is found within the academic catalog accessible at <a href="https://www.devry.edu/d/US\_Catalog.pdf">https://www.devry.edu/d/US\_Catalog.pdf</a>.

## <u>Gainfully Employed Categories (includes data for the two calendar years prior to reporting)</u>

Calendar Year	Graduates Employed in the Field 20-29 Hours per Week	Graduates Employed in the Field at Least 30 Hours Per Week	Total Graduates Employed in the Field
2017	0	0	0
2018	0	0	0

Part-Time vs. Full-Time Employment

# Single Position vs. Concurrent Aggregated Position

Calendar Year	Graduates Employed in the Field in a Single Position	Graduates Employed in the Field in Concurrent Aggregated Positions	Total Graduates Employed in the Field
2017	0	0	0
2018	0	0	0



# Self-Employed / Freelance Positions

Calendar Year	Graduates Employed who are Self-Employed or Working Freelance	Total Graduates Employed in the Field
2017	0	0
2018	0	0

# **Institutional Employment**

Calendar Year	Graduates Employed in the Field who are Employed by the Institution, an Employer owned by the Institution, or an employer who Shares Ownership with the Institution.	Total Graduates Employed in the Field
2017	0	0
2018	0	0

Student's Initials: \_\_\_\_\_ Date: \_\_\_\_

Initial only after you have had sufficient time to read and understand the information.

# License Examination Passage Rates (includes data for the two calendar years prior to reporting)

This program does not prepare students for a state licensure examination or this information is not available.

Calendar Year	Number of Graduates	Number of Students Taking Exam	Number Who Passed Exam	Number Who Failed Exam	Passage Rate
2017	n/a	n/a	n/a	n/a	n/a
2018	n/a	n/a	n/a	n/a	n/a

Student's Initials: \_\_\_\_\_ Date: \_\_\_\_\_



### Salary and Wage Information (includes data for the two calendar years prior to reporting)

Calendar Year	Graduates Available for Employment	Graduates Employed in Field	No Salary Information Reported
2017	40	0	0
2018	47	0	0

#### Annual Salary and Wages Reported for Graduates Employed in the Field

Calendar Year	\$1 - \$20,000	\$20,001 - \$25,000	\$25,001 - \$30,000	\$30,001 - \$35,000	\$35,001 - \$40,000	\$40,001 - \$45,000	\$45,001 - \$50,000
2017	0	0	0	0	0	0	0
2018	0	0	0	0	0	0	0

Calendar Year	\$50,001 - \$55,000	\$55,001 - \$60,000	\$60,001 - \$65,000	\$65,001 - \$70,000	\$70,001 - \$75,000	\$75,000 and Over
2017	0	0	0	0	0	0
2018	0	0	0	0	0	0

A list of sources used to substantiate salary disclosures is available from the school. To obtain this information, please contact a local student support advisor.

Student's Initials:\_\_\_\_\_Date: \_\_\_\_\_

#### Initial only after you have had sufficient time to read and understand the information.

#### Cost of Educational Program

Total charges for the program for students completing on time in 2017: \$79,546 Total charges may be higher for students that do not complete on time.

Total charges for the program for students completing on time in 2018: \$79,706 Total charges may be higher for students that do not complete on time.

Student's Initials: \_\_\_\_\_ Date: \_\_\_\_\_



# **Federal Student Loan Debt**

Calendar Year(s)	Most recent three year cohort default rate, as reported by the United States Department of Education. <sup>1</sup>	The percentage of enrolled students in 2017/18 receiving federal student loans to pay for this program.	The percentage of graduates in 2017/18 who took out federal student loans to pay for this program.	The average amount of federal student loan debt of 2017/18 graduates who took out federal student loans at this institution.
2017	11.2%	70%	71%	\$42,673
2018	9.9%	72%	70%	\$54,459

<sup>1</sup>The percentage of students who defaulted on their federal student loans is called the Cohort Default Rate (CDR). It shows the percentage of this school's students who were more than 270 days (9 months) behind on their federal student loans within three years of when the first payment was due. This is the most recent CDR reported by the U.S. Department of Education.

Student's Initials: \_\_\_\_\_ Date:



This fact sheet is filed with the Bureau for Private Postsecondary Education. Regardless of any information you may have relating to completion rates, placement rates, starting salaries, or license exam passage rates, this fact sheet contains the information as calculated pursuant to state law.

Any questions a student may have regarding this fact sheet that have not been satisfactorily answered by the institution may be directed to the Bureau for Private Postsecondary Education at 2535 Capitol Oaks Drive, Suite 400, Sacramento, CA 95833, www.bppe.ca.gov, toll-free telephone number (888) 370-7589 or by fax (916) 263-1897.

My signature below certifies that I have read and understand this School Performance Fact Sheet. The School Performance Fact Sheet was reviewed and discussed with a school official prior to signing an enrollment agreement.

Student's Name (print)

**Student's Signature** 

Date

**Advisor's Signature** 

Date



# **Definitions**

- "Number of Students Who Began the Program" means the number of students who began a program who were scheduled to complete the program within 100% of the published program length within the reporting calendar year and excludes all students who cancelled during the cancellation period.
- "Students Available for Graduation" is the number of students who began the program minus the number of students who have died, been incarcerated, or been called to active military duty.
- "Number of On-time Graduates" is the number of students who completed the program within 100% of the published program length within the reporting calendar year.
- "On-time Completion Rate" is the number of on-time graduates divided by the number of students available for graduation.
- "150% Graduates" is the number of students who completed the program within 150% of the program length (includes on-time graduates).
- "150% Completion Rate" is the number of students who completed the program in the reported calendar year within 150% of the published program length, including on-time graduates, divided by the number of students available for graduation.
- "Graduates Available for Employment" means the number of graduates minus the number of graduates unavailable for employment.
- "Graduates Unavailable for Employment" means the graduates who, after graduation, die, become incarcerated, are called to active military duty, are international students that leave the United States or do not have a visa allowing employment in the United States, or are continuing their education in an accredited or bureau-approved postsecondary institution.
- "Graduates Employed in the Field" means graduates who beginning within six months after a student completes the applicable educational program are gainfully employed, whose employment has been reported, and for whom the institution has documented verification of employment. For occupations for which the state requires passing an examination, the six month period begins after the announcement of the examination results for the first examination available after a student completes an applicable educational program.



- "Placement Rate Employed in the Field" is calculated by dividing the number of graduates gainfully employed in the field by the number of graduates available for employment.
- "Number of Graduates Taking Exam" is the number of graduates who took the first available exam in the reported calendar year.
- "First Available Exam Date" is the date for the first available exam after a student completed a program.
- "Passage Rate" is calculated by dividing the number of graduates who passed the exam by the number of graduates who took the reported licensing exam.
- "Number Who Passed First Available Exam" is the number of graduates who took and passed the first available licensing exam after completing the program.
- "Salary" is as reported by graduate or graduate's employer.
- "No Salary Information Reported" is the number of graduates for whom, after making reasonable attempts, the school was not able to obtain salary information.
- "n/a" indicates that information is not available because either the program is too new or the information is not applicable to the program.



# STATE OF CALIFORNIA STUDENT'S RIGHT TO CANCEL

# A signed and dated copy of right to cancel must be attached to the enrollment agreement/graduate registration form of every California resident enrolling at DeVry University.

The Bureau for Private Postsecondary Education (BPPE) requires a full refund will be made to any student who cancels the enrollment agreement and obtains a refund of charges paid through attendance at the first class session, or the seventh day after enrollment, whichever is later.

DeVry's California Buyer's Right to Cancel policy allows students to cancel their enrollment agreement at any time prior to midnight of the tenth business day after signing an enrollment agreement, or through attendance at the first class session, whichever is later, for a return of all monies paid. The application fee will be refunded within 10 business days. To cancel enrollment, submit a signed and dated notice stating the applicant no longer wishes to enroll with the applicant's name and address (required to process the cancellation) to:

#### By mail:

DeVry University 1200 East Diehl Road Naperville, IL 60563 Attn: Customer Service

**By fax:** 630-574-1968

By email: DVUApplicationCancellations@devry.edu

My signature below certifies that I have read and understand the information contained in the California Student's Right to Cancel and that I have received an exact copy.

Student's Name (print)	Student's Signature	Date	
Advisor's Signature	Date		



Bachelor of Science in Justice Administration

4 years with full-time enrollment 8000 Jarvis Avenue, Suite 220 Newark, CA 94560 510-574-1200

www.devry.edu

# SCHOOL PERFORMANCE FACT SHEET: Calendar years 2017 & 2018

**On-Time Completion Rates (Graduation Rates)** (includes data for the two calendar years prior to reporting)

Calendar Year	Number of Students Who Began The Program	Students Available for Graduation	Number of On- Time Graduates	On-Time Completion Rate
2017	23	23	7	30%
2018	12	12	3	25%

Student's Initials: \_\_\_\_\_Date: \_\_\_\_



#### Job Placement Rates (includes data for the two calendar years prior to reporting)

Calendar Year	Number of Students Who Began Program	Number of Graduates	Graduates Available for Employment	Graduates Employed in the Field	Placement Rate % Employed in the Field
2017	23	7	7	0	0%
2018	12	3	3	0	0%

You may obtain from the institution a list of the employment positions determined to be in the field for which a student received education and training. For undergraduate programs, this information is found within the academic catalog accessible at <u>https://www.devry.edu/d/US\_Catalog.pdf</u>. For graduate programs, this information is found within the academic catalog accessible at <u>https://www.devry.edu/d/US\_Catalog.pdf</u>.

## <u>Gainfully Employed Categories (includes data for the two calendar years prior to reporting)</u>

Calendar Year	Graduates Employed in the Field 20-29 Hours per Week	Graduates Employed in the Field at Least 30 Hours Per Week	Total Graduates Employed in the Field
2017	0	0	0
2018	0	0	0

#### Part-Time vs. Full-Time Employment

## Single Position vs. Concurrent Aggregated Position

Calendar Year	Graduates Employed in the Field in a Single Position	Graduates Employed in the Field in Concurrent Aggregated Positions	Total Graduates Employed in the Field
2017	0	0	0
2018	0	0	0



# Self-Employed / Freelance Positions

Calendar Year	Graduates Employed who are Self-Employed or Working Freelance	Total Graduates Employed in the Field
2017	0	0
2018	0	0

# **Institutional Employment**

Calendar Year	Graduates Employed in the Field who are Employed by the Institution, an Employer owned by the Institution, or an employer who Shares Ownership with the Institution.	Total Graduates Employed in the Field
2017	0	0
2018	0	0

Student's Initials: \_\_\_\_\_ Date: \_\_\_\_

Initial only after you have had sufficient time to read and understand the information.

# License Examination Passage Rates (includes data for the two calendar years prior to reporting)

This program does not prepare students for a state licensure examination or this information is not available.

Calendar Year	Number of Graduates	Number of Students Taking Exam	Number Who Passed Exam	Number Who Failed Exam	Passage Rate
2017	n/a	n/a	n/a	n/a	n/a
2018	n/a	n/a	n/a	n/a	n/a

Student's Initials: \_\_\_\_\_ Date: \_\_\_\_\_



## Salary and Wage Information (includes data for the two calendar years prior to reporting)

Calendar Year	Graduates Available for Employment	Graduates Employed in Field	No Salary Information Reported
2017	7	0	0
2018	3	0	0

#### Annual Salary and Wages Reported for Graduates Employed in the Field

Calendar Year	\$1 - \$20,000	\$20,001 - \$25,000	\$25,001 - \$30,000	\$30,001 - \$35,000	\$35,001 - \$40,000	\$40,001 - \$45,000	\$45,001 - \$50,000
2017	0	0	0	0	0	0	0
2018	0	0	0	0	0	0	0

Calendar Year	\$50,001 - \$55,000	\$55,001 - \$60,000	\$60,001 - \$65,000	\$65,001 - \$70,000	\$70,001 - \$75,000	\$75,000 and Over
2017	0	0	0	0	0	0
2018	0	0	0	0	0	0

A list of sources used to substantiate salary disclosures is available from the school. To obtain this information, please contact a local student support advisor.

Student's Initials:\_\_\_\_\_Date: \_\_\_\_\_

#### Initial only after you have had sufficient time to read and understand the information.

#### Cost of Educational Program

Total charges for the program for students completing on time in 2017: \$78,328 Total charges may be higher for students that do not complete on time.

Total charges for the program for students completing on time in 2018: \$78,488 Total charges may be higher for students that do not complete on time.

Student's Initials: \_\_\_\_\_ Date: \_\_\_\_\_



# **Federal Student Loan Debt**

Calendar Year(s)	Most recent three year cohort default rate, as reported by the United States Department of Education. <sup>1</sup>	The percentage of enrolled students in 2017/18 receiving federal student loans to pay for this program.	The percentage of graduates in 2017/18 who took out federal student loans to pay for this program.	The average amount of federal student loan debt of 2017/18 graduates who took out federal student loans at this institution.
2017	11.2%	79%	100%	\$45,428
2018	9.9%	60%	86%	\$55,225

<sup>1</sup>The percentage of students who defaulted on their federal student loans is called the Cohort Default Rate (CDR). It shows the percentage of this school's students who were more than 270 days (9 months) behind on their federal student loans within three years of when the first payment was due. This is the most recent CDR reported by the U.S. Department of Education.

Student's Initials: \_\_\_\_\_ Date:



This fact sheet is filed with the Bureau for Private Postsecondary Education. Regardless of any information you may have relating to completion rates, placement rates, starting salaries, or license exam passage rates, this fact sheet contains the information as calculated pursuant to state law.

Any questions a student may have regarding this fact sheet that have not been satisfactorily answered by the institution may be directed to the Bureau for Private Postsecondary Education at 2535 Capitol Oaks Drive, Suite 400, Sacramento, CA 95833, www.bppe.ca.gov, toll-free telephone number (888) 370-7589 or by fax (916) 263-1897.

My signature below certifies that I have read and understand this School Performance Fact Sheet. The School Performance Fact Sheet was reviewed and discussed with a school official prior to signing an enrollment agreement.

Student's Name (print)

**Student's Signature** 

Date

**Advisor's Signature** 

Date



# **Definitions**

- "Number of Students Who Began the Program" means the number of students who began a program who were scheduled to complete the program within 100% of the published program length within the reporting calendar year and excludes all students who cancelled during the cancellation period.
- "Students Available for Graduation" is the number of students who began the program minus the number of students who have died, been incarcerated, or been called to active military duty.
- "Number of On-time Graduates" is the number of students who completed the program within 100% of the published program length within the reporting calendar year.
- "On-time Completion Rate" is the number of on-time graduates divided by the number of students available for graduation.
- "150% Graduates" is the number of students who completed the program within 150% of the program length (includes on-time graduates).
- "150% Completion Rate" is the number of students who completed the program in the reported calendar year within 150% of the published program length, including on-time graduates, divided by the number of students available for graduation.
- "Graduates Available for Employment" means the number of graduates minus the number of graduates unavailable for employment.
- "Graduates Unavailable for Employment" means the graduates who, after graduation, die, become incarcerated, are called to active military duty, are international students that leave the United States or do not have a visa allowing employment in the United States, or are continuing their education in an accredited or bureau-approved postsecondary institution.
- "Graduates Employed in the Field" means graduates who beginning within six months after a student completes the applicable educational program are gainfully employed, whose employment has been reported, and for whom the institution has documented verification of employment. For occupations for which the state requires passing an examination, the six month period begins after the announcement of the examination results for the first examination available after a student completes an applicable educational program.



- "Placement Rate Employed in the Field" is calculated by dividing the number of graduates gainfully employed in the field by the number of graduates available for employment.
- "Number of Graduates Taking Exam" is the number of graduates who took the first available exam in the reported calendar year.
- "First Available Exam Date" is the date for the first available exam after a student completed a program.
- "Passage Rate" is calculated by dividing the number of graduates who passed the exam by the number of graduates who took the reported licensing exam.
- "Number Who Passed First Available Exam" is the number of graduates who took and passed the first available licensing exam after completing the program.
- "Salary" is as reported by graduate or graduate's employer.
- "No Salary Information Reported" is the number of graduates for whom, after making reasonable attempts, the school was not able to obtain salary information.
- "n/a" indicates that information is not available because either the program is too new or the information is not applicable to the program.



# STATE OF CALIFORNIA STUDENT'S RIGHT TO CANCEL

# A signed and dated copy of right to cancel must be attached to the enrollment agreement/graduate registration form of every California resident enrolling at DeVry University.

The Bureau for Private Postsecondary Education (BPPE) requires a full refund will be made to any student who cancels the enrollment agreement and obtains a refund of charges paid through attendance at the first class session, or the seventh day after enrollment, whichever is later.

DeVry's California Buyer's Right to Cancel policy allows students to cancel their enrollment agreement at any time prior to midnight of the tenth business day after signing an enrollment agreement, or through attendance at the first class session, whichever is later, for a return of all monies paid. The application fee will be refunded within 10 business days. To cancel enrollment, submit a signed and dated notice stating the applicant no longer wishes to enroll with the applicant's name and address (required to process the cancellation) to:

#### By mail:

DeVry University 1200 East Diehl Road Naperville, IL 60563 Attn: Customer Service

**By fax:** 630-574-1968

By email: DVUApplicationCancellations@devry.edu

My signature below certifies that I have read and understand the information contained in the California Student's Right to Cancel and that I have received an exact copy.

Student's Name (print)	Student's Signature	Date	
Advisor's Signature	Date		



Bachelor of Science in Management

4 years with full-time enrollment 8000 Jarvis Avenue, Suite 220 Newark, CA 94560 510-574-1200

www.devry.edu

# SCHOOL PERFORMANCE FACT SHEET: Calendar years 2017 & 2018

**On-Time Completion Rates (Graduation Rates)** (includes data for the two calendar years prior to reporting)

Calendar Year	Number of Students Who Began The Program	Students Available for Graduation	Number of On- Time Graduates	On-Time Completion Rate
2017	6	6	1	17%
2018	4	4	2	50%

Student's Initials: \_\_\_\_\_Date: \_\_\_\_



www.devry.edu

#### Job Placement Rates (includes data for the two calendar years prior to reporting)

Calendar Year	Number of Students Who Began Program	Number of Graduates	Graduates Available for Employment	Graduates Employed in the Field	Placement Rate % Employed in the Field
2017	6	1	1	0	0%
2018	4	2	2	0	0%

You may obtain from the institution a list of the employment positions determined to be in the field for which a student received education and training. For undergraduate programs, this information is found within the academic catalog accessible at <u>https://www.devry.edu/d/US\_Catalog.pdf</u>. For graduate programs, this information is found within the academic catalog accessible at <u>https://www.devry.edu/d/US\_Catalog.pdf</u>.

#### **<u>Gainfully Employed Categories</u>** (includes data for the two calendar years prior to reporting)

Calendar Year	Graduates Employed in the Field 20-29 Hours per Week	Graduates Employed in the Field at Least 30 Hours Per Week	Total Graduates Employed in the Field
2017	0	0	0
2018	0	0	0

#### Part-Time vs. Full-Time Employment

# Single Position vs. Concurrent Aggregated Position

Calendar Year	Graduates Employed in the Field in a Single Position	Graduates Employed in the Field in Concurrent Aggregated Positions	Total Graduates Employed in the Field
2017	0	0	0
2018	0	0	0



www.devry.edu

# Self-Employed / Freelance Positions

Calendar Year	Graduates Employed who are Self-Employed or Working Freelance	Total Graduates Employed in the Field
2017	0	0
2018	0	0

# **Institutional Employment**

Calendar Year	Graduates Employed in the Field who are Employed by the Institution, an Employer owned by the Institution, or an employer who Shares Ownership with the Institution.	Total Graduates Employed in the Field
2017	0	0
2018	0	0

Student's Initials: \_\_\_\_\_ Date: \_\_\_\_

Initial only after you have had sufficient time to read and understand the information.

# License Examination Passage Rates (includes data for the two calendar years prior to reporting)

This program does not prepare students for a state licensure examination or this information is not available.

Calendar Year	Number of Graduates	Number of Students Taking Exam	Number Who Passed Exam	Number Who Failed Exam	Passage Rate
2017	n/a	n/a	n/a	n/a	n/a
2018	n/a	n/a	n/a	n/a	n/a

Student's Initials: \_\_\_\_\_ Date: \_\_\_\_\_



#### Salary and Wage Information (includes data for the two calendar years prior to reporting)

Calendar Year	Graduates Available for Employment	Graduates Employed in Field	No Salary Information Reported
2017	1	0	0
2018	2	0	0

#### Annual Salary and Wages Reported for Graduates Employed in the Field

Calendar Year	\$1 - \$20,000	\$20,001 - \$25,000	\$25,001 - \$30,000	\$30,001 - \$35,000	\$35,001 - \$40,000	\$40,001 - \$45,000	\$45,001 - \$50,000
2017	0	0	0	0	0	0	0
2018	0	0	0	0	0	0	0

Calendar Year	\$50,001 - \$55,000	\$55,001 - \$60,000	\$60,001 - \$65,000	\$65,001 - \$70,000	\$70,001 - \$75,000	\$75,000 and Over
2017	0	0	0	0	0	0
2018	0	0	0	0	0	0

A list of sources used to substantiate salary disclosures is available from the school. To obtain this information, please contact a local student support advisor.

Student's Initials:\_\_\_\_\_Date: \_\_\_\_\_

#### Initial only after you have had sufficient time to read and understand the information.

#### Cost of Educational Program

Total charges for the program for students completing on time in 2017: \$63,444 Total charges may be higher for students that do not complete on time.

Total charges for the program for students completing on time in 2018: \$64,824 Total charges may be higher for students that do not complete on time.

Student's Initials: \_\_\_\_\_ Date: \_\_\_\_\_



# **Federal Student Loan Debt**

Calendar Year(s)	Most recent three year cohort default rate, as reported by the United States Department of Education. <sup>1</sup>	The percentage of enrolled students in 2017/18 receiving federal student loans to pay for this program.	The percentage of graduates in 2017/18 who took out federal student loans to pay for this program.	The average amount of federal student loan debt of 2017/18 graduates who took out federal student loans at this institution.
2017	11.2%	60%	100%	\$29,970
2018	9.9%	67%	0%	\$0

<sup>1</sup>The percentage of students who defaulted on their federal student loans is called the Cohort Default Rate (CDR). It shows the percentage of this school's students who were more than 270 days (9 months) behind on their federal student loans within three years of when the first payment was due. This is the most recent CDR reported by the U.S. Department of Education.

Student's Initials: \_\_\_\_\_ Date:



This fact sheet is filed with the Bureau for Private Postsecondary Education. Regardless of any information you may have relating to completion rates, placement rates, starting salaries, or license exam passage rates, this fact sheet contains the information as calculated pursuant to state law.

Any questions a student may have regarding this fact sheet that have not been satisfactorily answered by the institution may be directed to the Bureau for Private Postsecondary Education at 2535 Capitol Oaks Drive, Suite 400, Sacramento, CA 95833, www.bppe.ca.gov, toll-free telephone number (888) 370-7589 or by fax (916) 263-1897.

My signature below certifies that I have read and understand this School Performance Fact Sheet. The School Performance Fact Sheet was reviewed and discussed with a school official prior to signing an enrollment agreement.

Student's Name (print)

**Student's Signature** 

Date

**Advisor's Signature** 

Date



### **Definitions**

- "Number of Students Who Began the Program" means the number of students who began a program who were scheduled to complete the program within 100% of the published program length within the reporting calendar year and excludes all students who cancelled during the cancellation period.
- "Students Available for Graduation" is the number of students who began the program minus the number of students who have died, been incarcerated, or been called to active military duty.
- "Number of On-time Graduates" is the number of students who completed the program within 100% of the published program length within the reporting calendar year.
- "On-time Completion Rate" is the number of on-time graduates divided by the number of students available for graduation.
- "150% Graduates" is the number of students who completed the program within 150% of the program length (includes on-time graduates).
- "150% Completion Rate" is the number of students who completed the program in the reported calendar year within 150% of the published program length, including on-time graduates, divided by the number of students available for graduation.
- "Graduates Available for Employment" means the number of graduates minus the number of graduates unavailable for employment.
- "Graduates Unavailable for Employment" means the graduates who, after graduation, die, become incarcerated, are called to active military duty, are international students that leave the United States or do not have a visa allowing employment in the United States, or are continuing their education in an accredited or bureau-approved postsecondary institution.
- "Graduates Employed in the Field" means graduates who beginning within six months after a student completes the applicable educational program are gainfully employed, whose employment has been reported, and for whom the institution has documented verification of employment. For occupations for which the state requires passing an examination, the six month period begins after the announcement of the examination results for the first examination available after a student completes an applicable educational program.



- "Placement Rate Employed in the Field" is calculated by dividing the number of graduates gainfully employed in the field by the number of graduates available for employment.
- "Number of Graduates Taking Exam" is the number of graduates who took the first available exam in the reported calendar year.
- "First Available Exam Date" is the date for the first available exam after a student completed a program.
- "Passage Rate" is calculated by dividing the number of graduates who passed the exam by the number of graduates who took the reported licensing exam.
- "Number Who Passed First Available Exam" is the number of graduates who took and passed the first available licensing exam after completing the program.
- "Salary" is as reported by graduate or graduate's employer.
- "No Salary Information Reported" is the number of graduates for whom, after making reasonable attempts, the school was not able to obtain salary information.
- "n/a" indicates that information is not available because either the program is too new or the information is not applicable to the program.



# STATE OF CALIFORNIA STUDENT'S RIGHT TO CANCEL

# A signed and dated copy of right to cancel must be attached to the enrollment agreement/graduate registration form of every California resident enrolling at DeVry University.

The Bureau for Private Postsecondary Education (BPPE) requires a full refund will be made to any student who cancels the enrollment agreement and obtains a refund of charges paid through attendance at the first class session, or the seventh day after enrollment, whichever is later.

DeVry's California Buyer's Right to Cancel policy allows students to cancel their enrollment agreement at any time prior to midnight of the tenth business day after signing an enrollment agreement, or through attendance at the first class session, whichever is later, for a return of all monies paid. The application fee will be refunded within 10 business days. To cancel enrollment, submit a signed and dated notice stating the applicant no longer wishes to enroll with the applicant's name and address (required to process the cancellation) to:

#### By mail:

DeVry University 1200 East Diehl Road Naperville, IL 60563 Attn: Customer Service

**By fax:** 630-574-1968

By email: DVUApplicationCancellations@devry.edu

My signature below certifies that I have read and understand the information contained in the California Student's Right to Cancel and that I have received an exact copy.

Student's Name (print)	Student's Signature	Date	
Advisor's Signature	Date		



Bachelor of Science in Technical Management

4 years with full-time enrollment 8000 Jarvis Avenue, Suite 220 Newark, CA 94560 510-574-1200

www.devry.edu

# SCHOOL PERFORMANCE FACT SHEET: Calendar years 2017 & 2018

**On-Time Completion Rates (Graduation Rates)** (includes data for the two calendar years prior to reporting)

Calendar Year	Number of Students Who Began The Program	Students Available for Graduation	Number of On- Time Graduates	On-Time Completion Rate
2017	211	211	78	37%
2018	245	245	95	39%

Student's Initials: \_\_\_\_\_Date: \_\_\_\_





Calendar Year	Number of Students Who Began Program	Number of Graduates	Graduates Available for Employment	Graduates Employed in the Field	Placement Rate % Employed in the Field
2017	211	78	78	0	0%
2018	245	95	95	0	0%

Job Placement Rates (includes data for the two calendar years prior to reporting)

You may obtain from the institution a list of the employment positions determined to be in the field for which a student received education and training. For undergraduate programs, this information is found within the academic catalog accessible at <a href="https://www.devry.edu/d/US\_Catalog.pdf">https://www.devry.edu/d/US\_Catalog.pdf</a>. For graduate programs, this information is found within the academic catalog accessible at <a href="https://www.devry.edu/d/US\_Catalog.pdf">https://www.devry.edu/d/US\_Catalog.pdf</a>.

#### <u>Gainfully Employed Categories (includes data for the two calendar years prior to reporting)</u>

Calendar Year	Graduates Employed in the Field 20-29 Hours per Week	Graduates Employed in the Field at Least 30 Hours Per Week	Total Graduates Employed in the Field
2017	0	0	0
2018	0	0	0

Part-Time vs. Full-Time Employment

# Single Position vs. Concurrent Aggregated Position

Calendar Year	Graduates Employed in the Field in a Single Position	Graduates Employed in the Field in Concurrent Aggregated Positions	Total Graduates Employed in the Field
2017	0	0	0
2018	0	0	0



www.devry.edu

# Self-Employed / Freelance Positions

Calendar Year	Graduates Employed who are Self-Employed or Working Freelance	Total Graduates Employed in the Field
2017	0	0
2018	0	0

# **Institutional Employment**

Calendar Year	Graduates Employed in the Field who are Employed by the Institution, an Employer owned by the Institution, or an employer who Shares Ownership with the Institution.	Total Graduates Employed in the Field
2017	0	0
2018	0	0

Student's Initials: \_\_\_\_\_ Date: \_\_\_\_

Initial only after you have had sufficient time to read and understand the information.

# License Examination Passage Rates (includes data for the two calendar years prior to reporting)

This program does not prepare students for a state licensure examination or this information is not available.

Calendar Year	Number of Graduates	Number of Students Taking Exam	Number Who Passed Exam	Number Who Failed Exam	Passage Rate
2017	n/a	n/a	n/a	n/a	n/a
2018	n/a	n/a	n/a	n/a	n/a

Student's Initials: \_\_\_\_\_ Date: \_\_\_\_\_



#### Salary and Wage Information (includes data for the two calendar years prior to reporting)

Calendar Year	Graduates Available for Employment	Graduates Employed in Field	No Salary Information Reported
2017	78	0	0
2018	95	0	0

#### Annual Salary and Wages Reported for Graduates Employed in the Field

Calendar Year	\$1 - \$20,000	\$20,001 - \$25,000	\$25,001 - \$30,000	\$30,001 - \$35,000	\$35,001 - \$40,000	\$40,001 - \$45,000	\$45,001 - \$50,000
2017	0	0	0	0	0	0	0
2018	0	0	0	0	0	0	0

Calendar Year	\$50,001 - \$55,000	\$55,001 - \$60,000	\$60,001 - \$65,000	\$65,001 - \$70,000	\$70,001 - \$75,000	\$75,000 and Over
2017	0	0	0	0	0	0
2018	0	0	0	0	0	0

A list of sources used to substantiate salary disclosures is available from the school. To obtain this information, please contact a local student support advisor.

Student's Initials:\_\_\_\_\_Date: \_\_\_\_\_

#### Initial only after you have had sufficient time to read and understand the information.

#### Cost of Educational Program

Total charges for the program for students completing on time in 2017: \$63,444 Total charges may be higher for students that do not complete on time.

Total charges for the program for students completing on time in 2018: \$64,824 Total charges may be higher for students that do not complete on time.

Student's Initials: \_\_\_\_\_ Date: \_\_\_\_\_



# **Federal Student Loan Debt**

Calendar Year(s)	Most recent three year cohort default rate, as reported by the United States Department of Education. <sup>1</sup>	The percentage of enrolled students in 2017/18 receiving federal student loans to pay for this program.	The percentage of graduates in 2017/18 who took out federal student loans to pay for this program.	The average amount of federal student loan debt of 2017/18 graduates who took out federal student loans at this institution.
2017	11.2%	75%	82%	\$30,659
2018	9.9%	63%	74%	\$32,111

<sup>1</sup>The percentage of students who defaulted on their federal student loans is called the Cohort Default Rate (CDR). It shows the percentage of this school's students who were more than 270 days (9 months) behind on their federal student loans within three years of when the first payment was due. This is the most recent CDR reported by the U.S. Department of Education.

Student's Initials: \_\_\_\_\_ Date:



This fact sheet is filed with the Bureau for Private Postsecondary Education. Regardless of any information you may have relating to completion rates, placement rates, starting salaries, or license exam passage rates, this fact sheet contains the information as calculated pursuant to state law.

Any questions a student may have regarding this fact sheet that have not been satisfactorily answered by the institution may be directed to the Bureau for Private Postsecondary Education at 2535 Capitol Oaks Drive, Suite 400, Sacramento, CA 95833, www.bppe.ca.gov, toll-free telephone number (888) 370-7589 or by fax (916) 263-1897.

My signature below certifies that I have read and understand this School Performance Fact Sheet. The School Performance Fact Sheet was reviewed and discussed with a school official prior to signing an enrollment agreement.

Student's Name (print)

**Student's Signature** 

Date

**Advisor's Signature** 

Date



### **Definitions**

- "Number of Students Who Began the Program" means the number of students who began a program who were scheduled to complete the program within 100% of the published program length within the reporting calendar year and excludes all students who cancelled during the cancellation period.
- "Students Available for Graduation" is the number of students who began the program minus the number of students who have died, been incarcerated, or been called to active military duty.
- "Number of On-time Graduates" is the number of students who completed the program within 100% of the published program length within the reporting calendar year.
- "On-time Completion Rate" is the number of on-time graduates divided by the number of students available for graduation.
- "150% Graduates" is the number of students who completed the program within 150% of the program length (includes on-time graduates).
- "150% Completion Rate" is the number of students who completed the program in the reported calendar year within 150% of the published program length, including on-time graduates, divided by the number of students available for graduation.
- "Graduates Available for Employment" means the number of graduates minus the number of graduates unavailable for employment.
- "Graduates Unavailable for Employment" means the graduates who, after graduation, die, become incarcerated, are called to active military duty, are international students that leave the United States or do not have a visa allowing employment in the United States, or are continuing their education in an accredited or bureau-approved postsecondary institution.
- "Graduates Employed in the Field" means graduates who beginning within six months after a student completes the applicable educational program are gainfully employed, whose employment has been reported, and for whom the institution has documented verification of employment. For occupations for which the state requires passing an examination, the six month period begins after the announcement of the examination results for the first examination available after a student completes an applicable educational program.



- "Placement Rate Employed in the Field" is calculated by dividing the number of graduates gainfully employed in the field by the number of graduates available for employment.
- "Number of Graduates Taking Exam" is the number of graduates who took the first available exam in the reported calendar year.
- "First Available Exam Date" is the date for the first available exam after a student completed a program.
- "Passage Rate" is calculated by dividing the number of graduates who passed the exam by the number of graduates who took the reported licensing exam.
- "Number Who Passed First Available Exam" is the number of graduates who took and passed the first available licensing exam after completing the program.
- "Salary" is as reported by graduate or graduate's employer.
- "No Salary Information Reported" is the number of graduates for whom, after making reasonable attempts, the school was not able to obtain salary information.
- "n/a" indicates that information is not available because either the program is too new or the information is not applicable to the program.



# STATE OF CALIFORNIA STUDENT'S RIGHT TO CANCEL

# A signed and dated copy of right to cancel must be attached to the enrollment agreement/graduate registration form of every California resident enrolling at DeVry University.

The Bureau for Private Postsecondary Education (BPPE) requires a full refund will be made to any student who cancels the enrollment agreement and obtains a refund of charges paid through attendance at the first class session, or the seventh day after enrollment, whichever is later.

DeVry's California Buyer's Right to Cancel policy allows students to cancel their enrollment agreement at any time prior to midnight of the tenth business day after signing an enrollment agreement, or through attendance at the first class session, whichever is later, for a return of all monies paid. The application fee will be refunded within 10 business days. To cancel enrollment, submit a signed and dated notice stating the applicant no longer wishes to enroll with the applicant's name and address (required to process the cancellation) to:

#### By mail:

DeVry University 1200 East Diehl Road Naperville, IL 60563 Attn: Customer Service

**By fax:** 630-574-1968

By email: DVUApplicationCancellations@devry.edu

My signature below certifies that I have read and understand the information contained in the California Student's Right to Cancel and that I have received an exact copy.

Student's Name (print)	Student's Signature	Date	
Advisor's Signature	Date		



Bachelor of Science in Computer Information Systems

4 years with full-time enrollment 8000 Jarvis Avenue, Suite 220 Newark, CA 94560 510-574-1200

www.devry.edu

# SCHOOL PERFORMANCE FACT SHEET: Calendar years 2017 & 2018

**On-Time Completion Rates (Graduation Rates)** (includes data for the two calendar years prior to reporting)

Calendar Year	Number of Students Who Began The Program	Students Available for Graduation	Number of On- Time Graduates	On-Time Completion Rate
2017	98	97	20	21%
2018	78	78	12	15%

Student's Initials: \_\_\_\_\_Date: \_\_\_\_



Calendar Year	Number of Students Who Began Program	Number of Graduates	Graduates Available for Employment	Graduates Employed in the Field	Placement Rate % Employed in the Field
2017	98	20	20	0	0%
2018	78	12	12	0	0%

Job Placement Rates (includes data for the two calendar years prior to reporting)

You may obtain from the institution a list of the employment positions determined to be in the field for which a student received education and training. For undergraduate programs, this information is found within the academic catalog accessible at <a href="https://ww.devry.edu/d/US\_Catalog.pdf">https://ww.devry.edu/d/US\_Catalog.pdf</a>. For graduate programs, this information is found within the academic catalog accessible at <a href="https://www.devry.edu/d/US\_Catalog.pdf">https://www.devry.edu/d/US\_Catalog.pdf</a>.

#### <u>Gainfully Employed Categories (includes data for the two calendar years prior to reporting)</u>

Calendar Year	Graduates Employed in the Field 20-29 Hours per Week	Graduates Employed in the Field at Least 30 Hours Per Week	Total Graduates Employed in the Field
2017	0	0	0
2018	0	0	0

Part-Time vs. Full-Time Employment

# Single Position vs. Concurrent Aggregated Position

Calendar Year	Graduates Employed in the Field in a Single Position	Graduates Employed in the Field in Concurrent Aggregated Positions	Total Graduates Employed in the Field
2017	0	0	0
2018	0	0	0



www.devry.edu

# Self-Employed / Freelance Positions

Calendar Year	Graduates Employed who are Self-Employed or Working Freelance	Total Graduates Employed in the Field
2017	0	0
2018	0	0

# **Institutional Employment**

Calendar Year	Graduates Employed in the Field who are Employed by the Institution, an Employer owned by the Institution, or an employer who Shares Ownership with the Institution.	Total Graduates Employed in the Field
2017	0	0
2018	0	0

Student's Initials: \_\_\_\_\_ Date: \_\_\_\_

Initial only after you have had sufficient time to read and understand the information.

# License Examination Passage Rates (includes data for the two calendar years prior to reporting)

This program does not prepare students for a state licensure examination or this information is not available.

Calendar Year	Number of Graduates	Number of Students Taking Exam	Number Who Passed Exam	Number Who Failed Exam	Passage Rate
2017	n/a	n/a	n/a	n/a	n/a
2018	n/a	n/a	n/a	n/a	n/a

Student's Initials: \_\_\_\_\_ Date: \_\_\_\_\_



#### Salary and Wage Information (includes data for the two calendar years prior to reporting)

Calendar Year	Graduates Available for Employment	Graduates Employed in Field	No Salary Information Reported
2017	20	0	0
2018	12	0	0

#### Annual Salary and Wages Reported for Graduates Employed in the Field

Calendar Year	\$1 - \$20,000	\$20,001 - \$25,000	\$25,001 - \$30,000	\$30,001 - \$35,000	\$35,001 - \$40,000	\$40,001 - \$45,000	\$45,001 - \$50,000
2017	0	0	0	0	0	0	0
2018	0	0	0	0	0	0	0

Calendar Year	\$50,001 - \$55,000	\$55,001 - \$60,000	\$60,001 - \$65,000	\$65,001 - \$70,000	\$70,001 - \$75,000	\$75,000 and Over
2017	0	0	0	0	0	0
2018	0	0	0	0	0	0

A list of sources used to substantiate salary disclosures is available from the school. To obtain this information, please contact a local student support advisor.

Student's Initials:\_\_\_\_\_Date: \_\_\_\_\_

#### Initial only after you have had sufficient time to read and understand the information.

#### Cost of Educational Program

Total charges for the program for students completing on time in 2017: \$64,418 Total charges may be higher for students that do not complete on time.

Total charges for the program for students completing on time in 2018: \$65,818 Total charges may be higher for students that do not complete on time.

Student's Initials:\_\_\_\_\_Date: \_\_\_\_\_



# **Federal Student Loan Debt**

Calendar Year(s)	Most recent three year cohort default rate, as reported by the United States Department of Education. <sup>1</sup>	The percentage of enrolled students in 2017/18 receiving federal student loans to pay for this program.	The percentage of graduates in 2017/18 who took out federal student loans to pay for this program.	The average amount of federal student loan debt of 2017/18 graduates who took out federal student loans at this institution.
2017	11.2%	57%	100%	\$28,417
2018	9.9%	55%	60%	\$33,020

<sup>1</sup>The percentage of students who defaulted on their federal student loans is called the Cohort Default Rate (CDR). It shows the percentage of this school's students who were more than 270 days (9 months) behind on their federal student loans within three years of when the first payment was due. This is the most recent CDR reported by the U.S. Department of Education.

Student's Initials: \_\_\_\_\_ Date:



This fact sheet is filed with the Bureau for Private Postsecondary Education. Regardless of any information you may have relating to completion rates, placement rates, starting salaries, or license exam passage rates, this fact sheet contains the information as calculated pursuant to state law.

Any questions a student may have regarding this fact sheet that have not been satisfactorily answered by the institution may be directed to the Bureau for Private Postsecondary Education at 2535 Capitol Oaks Drive, Suite 400, Sacramento, CA 95833, www.bppe.ca.gov, toll-free telephone number (888) 370-7589 or by fax (916) 263-1897.

My signature below certifies that I have read and understand this School Performance Fact Sheet. The School Performance Fact Sheet was reviewed and discussed with a school official prior to signing an enrollment agreement.

Student's Name (print)

**Student's Signature** 

Date

**Advisor's Signature** 

Date



### **Definitions**

- "Number of Students Who Began the Program" means the number of students who began a program who were scheduled to complete the program within 100% of the published program length within the reporting calendar year and excludes all students who cancelled during the cancellation period.
- "Students Available for Graduation" is the number of students who began the program minus the number of students who have died, been incarcerated, or been called to active military duty.
- "Number of On-time Graduates" is the number of students who completed the program within 100% of the published program length within the reporting calendar year.
- "On-time Completion Rate" is the number of on-time graduates divided by the number of students available for graduation.
- "150% Graduates" is the number of students who completed the program within 150% of the program length (includes on-time graduates).
- "150% Completion Rate" is the number of students who completed the program in the reported calendar year within 150% of the published program length, including on-time graduates, divided by the number of students available for graduation.
- "Graduates Available for Employment" means the number of graduates minus the number of graduates unavailable for employment.
- "Graduates Unavailable for Employment" means the graduates who, after graduation, die, become incarcerated, are called to active military duty, are international students that leave the United States or do not have a visa allowing employment in the United States, or are continuing their education in an accredited or bureau-approved postsecondary institution.
- "Graduates Employed in the Field" means graduates who beginning within six months after a student completes the applicable educational program are gainfully employed, whose employment has been reported, and for whom the institution has documented verification of employment. For occupations for which the state requires passing an examination, the six month period begins after the announcement of the examination results for the first examination available after a student completes an applicable educational program.



- "Placement Rate Employed in the Field" is calculated by dividing the number of graduates gainfully employed in the field by the number of graduates available for employment.
- "Number of Graduates Taking Exam" is the number of graduates who took the first available exam in the reported calendar year.
- "First Available Exam Date" is the date for the first available exam after a student completed a program.
- "Passage Rate" is calculated by dividing the number of graduates who passed the exam by the number of graduates who took the reported licensing exam.
- "Number Who Passed First Available Exam" is the number of graduates who took and passed the first available licensing exam after completing the program.
- "Salary" is as reported by graduate or graduate's employer.
- "No Salary Information Reported" is the number of graduates for whom, after making reasonable attempts, the school was not able to obtain salary information.
- "n/a" indicates that information is not available because either the program is too new or the information is not applicable to the program.



# STATE OF CALIFORNIA STUDENT'S RIGHT TO CANCEL

# A signed and dated copy of right to cancel must be attached to the enrollment agreement/graduate registration form of every California resident enrolling at DeVry University.

The Bureau for Private Postsecondary Education (BPPE) requires a full refund will be made to any student who cancels the enrollment agreement and obtains a refund of charges paid through attendance at the first class session, or the seventh day after enrollment, whichever is later.

DeVry's California Buyer's Right to Cancel policy allows students to cancel their enrollment agreement at any time prior to midnight of the tenth business day after signing an enrollment agreement, or through attendance at the first class session, whichever is later, for a return of all monies paid. The application fee will be refunded within 10 business days. To cancel enrollment, submit a signed and dated notice stating the applicant no longer wishes to enroll with the applicant's name and address (required to process the cancellation) to:

#### By mail:

DeVry University 1200 East Diehl Road Naperville, IL 60563 Attn: Customer Service

**By fax:** 630-574-1968

By email: DVUApplicationCancellations@devry.edu

My signature below certifies that I have read and understand the information contained in the California Student's Right to Cancel and that I have received an exact copy.

Student's Name (print)	Student's Signature	Date	
Advisor's Signature	Date		



Bachelor of Science in Electronics Engineering Technology

4.5 years with full-time enrollment 8000 Jarvis Avenue, Suite 220 Newark, CA 94560 510-574-1200

www.devry.edu

# SCHOOL PERFORMANCE FACT SHEET: Calendar years 2017 & 2018

**On-Time Completion Rates (Graduation Rates)** (includes data for the two calendar years prior to reporting)

Calendar Year	Number of Students Who Began The Program	Students Available for Graduation	Number of On- Time Graduates	On-Time Completion Rate
2017	47	47	9	19%
2018	82	82	25	30%

Student's Initials: \_\_\_\_\_ Date: \_\_\_\_



0%

0%



47

82

2017

2018

Calendar Year	Number of Students Who Began Program	Number of Graduates	Graduates Available for Employment	Graduates Employed in the Field	Placement Rate % Employed in the Field

Job Placement Rates (includes data for the two calendar years prior to reporting)

9

25

You may obtain from the institution a list of the employment positions determined to be in the field for which
a student received education and training. For undergraduate programs, this information is found within the
academic catalog accessible at <u>https://www.devry.edu/d/US_Catalog.pdf</u> . For graduate programs, this
information is found within the academic catalog accessible at https://www.devry.edu/d/Keller Catalog.pdf.

9

25

0

0

### **Gainfully Employed Categories** (includes data for the two calendar years prior to reporting)

Calendar Year	Graduates Employed in the Field 20-29 Hours per Week	Graduates Employed in the Field at Least 30 Hours Per Week	Total Graduates Employed in the Field
2017	0	0	0
2018	0	0	0

### Part-Time vs. Full-Time Employment

# Single Position vs. Concurrent Aggregated Position

Calendar Year	Graduates Employed in the Field in a Single Position	Graduates Employed in the Field in Concurrent Aggregated Positions	Total Graduates Employed in the Field
2017	0	0	0
2018	0	0	0



www.devry.edu

# Self-Employed / Freelance Positions

Calendar Year	Graduates Employed who are Self-Employed or Working Freelance	Total Graduates Employed in the Field	
2017	0	0	
2018	0	0	

# **Institutional Employment**

Calendar Year	Graduates Employed in the Field who are Employed by the Institution, an Employer owned by the Institution, or an employer who Shares Ownership with the Institution.	Total Graduates Employed in the Field
2017	0	0
2018	0	0

Student's Initials: \_\_\_\_\_ Date: \_\_\_\_

Initial only after you have had sufficient time to read and understand the information.

# License Examination Passage Rates (includes data for the two calendar years prior to reporting)

This program does not prepare students for a state licensure examination or this information is not available.

Calendar Year	Number of Graduates	Number of Students Taking Exam	Number Who Passed Exam	Number Who Failed Exam	Passage Rate
2017	n/a	n/a	n/a	n/a	n/a
2018	n/a	n/a	n/a	n/a	n/a

Student's Initials: \_\_\_\_\_ Date: \_\_\_\_\_



#### Salary and Wage Information (includes data for the two calendar years prior to reporting)

Calendar Year	Graduates Available for Employment	Graduates Employed in Field	No Salary Information Reported
2017	9	0	0
2018	25	0	0

#### Annual Salary and Wages Reported for Graduates Employed in the Field

Calendar Year	\$1 - \$20,000	\$20,001 - \$25,000	\$25,001 - \$30,000	\$30,001 - \$35,000	\$35,001 - \$40,000	\$40,001 - \$45,000	\$45,001 - \$50,000
2017	0	0	0	0	0	0	0
2018	0	0	0	0	0	0	0

Calendar Year	\$50,001 - \$55,000	\$55,001 - \$60,000	\$60,001 - \$65,000	\$65,001 - \$70,000	\$70,001 - \$75,000	\$75,000 and Over
2017	0	0	0	0	0	0
2018	0	0	0	0	0	0

A list of sources used to substantiate salary disclosures is available from the school. To obtain this information, please contact a local student support advisor.

Student's Initials:\_\_\_\_\_Date: \_\_\_\_\_

#### Initial only after you have had sufficient time to read and understand the information.

#### Cost of Educational Program

Total charges for the program for students completing on time in 2017: \$74,873 Total charges may be higher for students that do not complete on time.

Total charges for the program for students completing on time in 2018: \$76,443 Total charges may be higher for students that do not complete on time.

Student's Initials: \_\_\_\_\_ Date: \_\_\_\_\_



# **Federal Student Loan Debt**

Calendar Year(s)	Most recent three year cohort default rate, as reported by the United States Department of Education. <sup>1</sup>	The percentage of enrolled students in 2017/18 receiving federal student loans to pay for this program.	The percentage of graduates in 2017/18 who took out federal student loans to pay for this program.	The average amount of federal student loan debt of 2017/18 graduates who took out federal student loans at this institution.
2017	11.2%	63%	85%	\$47,227
2018	9.9%	51%	67%	\$28,563

<sup>1</sup>The percentage of students who defaulted on their federal student loans is called the Cohort Default Rate (CDR). It shows the percentage of this school's students who were more than 270 days (9 months) behind on their federal student loans within three years of when the first payment was due. This is the most recent CDR reported by the U.S. Department of Education.

Student's Initials: \_\_\_\_\_ Date:



This fact sheet is filed with the Bureau for Private Postsecondary Education. Regardless of any information you may have relating to completion rates, placement rates, starting salaries, or license exam passage rates, this fact sheet contains the information as calculated pursuant to state law.

Any questions a student may have regarding this fact sheet that have not been satisfactorily answered by the institution may be directed to the Bureau for Private Postsecondary Education at 2535 Capitol Oaks Drive, Suite 400, Sacramento, CA 95833, www.bppe.ca.gov, toll-free telephone number (888) 370-7589 or by fax (916) 263-1897.

My signature below certifies that I have read and understand this School Performance Fact Sheet. The School Performance Fact Sheet was reviewed and discussed with a school official prior to signing an enrollment agreement.

Student's Name (print)

**Student's Signature** 

Date

**Advisor's Signature** 

Date



### **Definitions**

- "Number of Students Who Began the Program" means the number of students who began a program who were scheduled to complete the program within 100% of the published program length within the reporting calendar year and excludes all students who cancelled during the cancellation period.
- "Students Available for Graduation" is the number of students who began the program minus the number of students who have died, been incarcerated, or been called to active military duty.
- "Number of On-time Graduates" is the number of students who completed the program within 100% of the published program length within the reporting calendar year.
- "On-time Completion Rate" is the number of on-time graduates divided by the number of students available for graduation.
- "150% Graduates" is the number of students who completed the program within 150% of the program length (includes on-time graduates).
- "150% Completion Rate" is the number of students who completed the program in the reported calendar year within 150% of the published program length, including on-time graduates, divided by the number of students available for graduation.
- "Graduates Available for Employment" means the number of graduates minus the number of graduates unavailable for employment.
- "Graduates Unavailable for Employment" means the graduates who, after graduation, die, become incarcerated, are called to active military duty, are international students that leave the United States or do not have a visa allowing employment in the United States, or are continuing their education in an accredited or bureau-approved postsecondary institution.
- "Graduates Employed in the Field" means graduates who beginning within six months after a student completes the applicable educational program are gainfully employed, whose employment has been reported, and for whom the institution has documented verification of employment. For occupations for which the state requires passing an examination, the six month period begins after the announcement of the examination results for the first examination available after a student completes an applicable educational program.



- "Placement Rate Employed in the Field" is calculated by dividing the number of graduates gainfully employed in the field by the number of graduates available for employment.
- "Number of Graduates Taking Exam" is the number of graduates who took the first available exam in the reported calendar year.
- "First Available Exam Date" is the date for the first available exam after a student completed a program.
- "Passage Rate" is calculated by dividing the number of graduates who passed the exam by the number of graduates who took the reported licensing exam.
- "Number Who Passed First Available Exam" is the number of graduates who took and passed the first available licensing exam after completing the program.
- "Salary" is as reported by graduate or graduate's employer.
- "No Salary Information Reported" is the number of graduates for whom, after making reasonable attempts, the school was not able to obtain salary information.
- "n/a" indicates that information is not available because either the program is too new or the information is not applicable to the program.



# STATE OF CALIFORNIA STUDENT'S RIGHT TO CANCEL

# A signed and dated copy of right to cancel must be attached to the enrollment agreement/graduate registration form of every California resident enrolling at DeVry University.

The Bureau for Private Postsecondary Education (BPPE) requires a full refund will be made to any student who cancels the enrollment agreement and obtains a refund of charges paid through attendance at the first class session, or the seventh day after enrollment, whichever is later.

DeVry's California Buyer's Right to Cancel policy allows students to cancel their enrollment agreement at any time prior to midnight of the tenth business day after signing an enrollment agreement, or through attendance at the first class session, whichever is later, for a return of all monies paid. The application fee will be refunded within 10 business days. To cancel enrollment, submit a signed and dated notice stating the applicant no longer wishes to enroll with the applicant's name and address (required to process the cancellation) to:

#### By mail:

DeVry University 1200 East Diehl Road Naperville, IL 60563 Attn: Customer Service

**By fax:** 630-574-1968

By email: DVUApplicationCancellations@devry.edu

My signature below certifies that I have read and understand the information contained in the California Student's Right to Cancel and that I have received an exact copy.

Student's Name (print)	Student's Signature	Date	
Advisor's Signature	Date		



Graduate Certificate in CPA Preparation

2.5 years with full-time enrollment8000 Jarvis Avenue, Suite 220Newark, CA 94560510-574-1200

www.devry.edu

# SCHOOL PERFORMANCE FACT SHEET: Calendar years 2017 & 2018

**On-Time Completion Rates (Graduation Rates)** (includes data for the two calendar years prior to reporting)

Calendar Year	Number of Students Who Began The Program	Students Available for Graduation	Number of On- Time Graduates	On-Time Completion Rate
2017	n/a	n/a	n/a	n/a
2018	n/a	n/a	n/a	n/a

Student's Initials: \_\_\_\_\_ Date: \_\_\_\_

Initial only after you have had sufficient time to read and understand the information.

This program is new. Therefore, the number of students who graduate, the number of students who are placed, or the starting salary you can earn after finishing the educational program are unknown at this time. Information regarding general salary and placement statistics may be available from government sources or from the institution, but is not equivalent to actual performance data.

This program was approved by the Bureau on	1/2/2017
--	----------

Two full years of data for this program will be available as of 12/1/2021



www.devry.edu

#### Job Placement Rates (includes data for the two calendar years prior to reporting)

Calendar Year	Number of Students Who Began Program	Number of Graduates	Graduates Available for Employment	Graduates Employed in the Field	Placement Rate % Employed in the Field
2017	n/a	n/a	n/a	n/a	n/a
2018	n/a	n/a	n/a	n/a	n/a

You may obtain from the institution a list of the employment positions determined to be in the field for which a student received education and training. For undergraduate programs, this information is found within the academic catalog accessible at <a href="https://www.devry.edu/d/US">https://www.devry.edu/d/US</a> Catalog.pdf. For graduate programs, this information is found within the academic catalog accessible at <a href="https://www.devry.edu/d/US">https://www.devry.edu/d/US</a> Catalog.pdf. For graduate programs, this information is found within the academic catalog accessible at <a href="https://www.devry.edu/d/US">https://www.devry.edu/d/US</a> Catalog.pdf.

#### <u>Gainfully Employed Categories (includes data for the two calendar years prior to reporting)</u>

Calendar Year	Graduates Employed in the Field 20-29 Hours per Week	Graduates Employed in the Field at Least 30 Hours Per Week	Total Graduates Employed in the Field
2017	n/a	n/a	n/a
2018	n/a	n/a	n/a

#### Part-Time vs. Full-Time Employment

# Single Position vs. Concurrent Aggregated Position

Calendar Year	Graduates Employed in the Field in a Single Position	Graduates Employed in the Field in Concurrent Aggregated Positions	Total Graduates Employed in the Field
2017	n/a	n/a	n/a
2018	n/a	n/a	n/a



www.devry.edu

# Self-Employed / Freelance Positions

Calendar Year	Graduates Employed who are Self-Employed or Working Freelance	Total Graduates Employed in the Field	
2017	n/a	n/a	
2018	n/a	n/a	

# **Institutional Employment**

Calendar Year	Graduates Employed in the Field who are Employed by the Institution, an Employer owned by the Institution, or an employer who Shares Ownership with the Institution.	Total Graduates Employed in the Field
2017	n/a	n/a
2018	n/a	n/a

Student's Initials: \_\_\_\_\_ Date: \_\_\_\_

Initial only after you have had sufficient time to read and understand the information.

# License Examination Passage Rates (includes data for the two calendar years prior to reporting)

This program does not prepare students for a state licensure examination or this information is not available.

Calendar Year	Number of Graduates	Number of Students Taking Exam	Number Who Passed Exam	Number Who Failed Exam	Passage Rate
2017	n/a	n/a	n/a	n/a	n/a
2018	n/a	n/a	n/a	n/a	n/a

Student's Initials: \_\_\_\_\_ Date: \_\_\_\_\_



#### Salary and Wage Information (includes data for the two calendar years prior to reporting)

Calendar Year	Graduates Available for Employment	Graduates Employed in Field	No Salary Information Reported
2017	n/a	n/a	n/a
2018	n/a	n/a	n/a

#### Annual Salary and Wages Reported for Graduates Employed in the Field

Calendar Year	\$1 - \$20,000	\$20,001 - \$25,000	\$25,001 - \$30,000	\$30,001 - \$35,000	\$35,001 - \$40,000	\$40,001 - \$45,000	\$45,001 - \$50,000
2017	n/a	n/a	n/a	n/a	n/a	n/a	n/a
2018	n/a	n/a	n/a	n/a	n/a	n/a	n/a

Calendar Year	\$50,001 - \$55,000	\$55,001 - \$60,000	\$60,001 - \$65,000	\$65,001 - \$70,000	\$70,001 - \$75,000	\$75,000 and Over
2017	n/a	n/a	n/a	n/a	n/a	n/a
2018	n/a	n/a	n/a	n/a	n/a	n/a

A list of sources used to substantiate salary disclosures is available from the school. To obtain this information, please contact a local student support advisor.

Student's Initials:\_\_\_\_\_Date: \_\_\_\_\_

#### Initial only after you have had sufficient time to read and understand the information.

#### Cost of Educational Program

Total charges for the program for students completing on time in 2017: \$22,386 Total charges may be higher for students that do not complete on time.

Total charges for the program for students completing on time in 2018: \$22,386 Total charges may be higher for students that do not complete on time.

Student's Initials: \_\_\_\_\_ Date: \_\_\_\_\_



# **Federal Student Loan Debt**

Calendar Year(s)	Most recent three year cohort default rate, as reported by the United States Department of Education. <sup>1</sup>	ee year cohortof enrolledefault rate, asstudents inported by the2017/18 receivinginited Statesfederal studentepartment ofloans to pay for		The average amount of federal student loan debt of 2017/18 graduates who took out federal student loans at this institution.
2017	11.2%	100%	n/a	n/a
2018	9.9%	50%	n/a	n/a

<sup>1</sup>The percentage of students who defaulted on their federal student loans is called the Cohort Default Rate (CDR). It shows the percentage of this school's students who were more than 270 days (9 months) behind on their federal student loans within three years of when the first payment was due. This is the most recent CDR reported by the U.S. Department of Education.

Student's Initials: \_\_\_\_\_ Date:



This fact sheet is filed with the Bureau for Private Postsecondary Education. Regardless of any information you may have relating to completion rates, placement rates, starting salaries, or license exam passage rates, this fact sheet contains the information as calculated pursuant to state law.

Any questions a student may have regarding this fact sheet that have not been satisfactorily answered by the institution may be directed to the Bureau for Private Postsecondary Education at 2535 Capitol Oaks Drive, Suite 400, Sacramento, CA 95833, www.bppe.ca.gov, toll-free telephone number (888) 370-7589 or by fax (916) 263-1897.

My signature below certifies that I have read and understand this School Performance Fact Sheet. The School Performance Fact Sheet was reviewed and discussed with a school official prior to signing an enrollment agreement.

Student's Name (print)

**Student's Signature** 

Date

**Advisor's Signature** 

Date



### **Definitions**

- "Number of Students Who Began the Program" means the number of students who began a program who were scheduled to complete the program within 100% of the published program length within the reporting calendar year and excludes all students who cancelled during the cancellation period.
- "Students Available for Graduation" is the number of students who began the program minus the number of students who have died, been incarcerated, or been called to active military duty.
- "Number of On-time Graduates" is the number of students who completed the program within 100% of the published program length within the reporting calendar year.
- "On-time Completion Rate" is the number of on-time graduates divided by the number of students available for graduation.
- "150% Graduates" is the number of students who completed the program within 150% of the program length (includes on-time graduates).
- "150% Completion Rate" is the number of students who completed the program in the reported calendar year within 150% of the published program length, including on-time graduates, divided by the number of students available for graduation.
- "Graduates Available for Employment" means the number of graduates minus the number of graduates unavailable for employment.
- "Graduates Unavailable for Employment" means the graduates who, after graduation, die, become incarcerated, are called to active military duty, are international students that leave the United States or do not have a visa allowing employment in the United States, or are continuing their education in an accredited or bureau-approved postsecondary institution.
- "Graduates Employed in the Field" means graduates who beginning within six months after a student completes the applicable educational program are gainfully employed, whose employment has been reported, and for whom the institution has documented verification of employment. For occupations for which the state requires passing an examination, the six month period begins after the announcement of the examination results for the first examination available after a student completes an applicable educational program.



- "Placement Rate Employed in the Field" is calculated by dividing the number of graduates gainfully employed in the field by the number of graduates available for employment.
- "Number of Graduates Taking Exam" is the number of graduates who took the first available exam in the reported calendar year.
- "First Available Exam Date" is the date for the first available exam after a student completed a program.
- "Passage Rate" is calculated by dividing the number of graduates who passed the exam by the number of graduates who took the reported licensing exam.
- "Number Who Passed First Available Exam" is the number of graduates who took and passed the first available licensing exam after completing the program.
- "Salary" is as reported by graduate or graduate's employer.
- "No Salary Information Reported" is the number of graduates for whom, after making reasonable attempts, the school was not able to obtain salary information.
- "n/a" indicates that information is not available because either the program is too new or the information is not applicable to the program.



# STATE OF CALIFORNIA STUDENT'S RIGHT TO CANCEL

# A signed and dated copy of right to cancel must be attached to the enrollment agreement/graduate registration form of every California resident enrolling at DeVry University.

The Bureau for Private Postsecondary Education (BPPE) requires a full refund will be made to any student who cancels the enrollment agreement and obtains a refund of charges paid through attendance at the first class session, or the seventh day after enrollment, whichever is later.

DeVry's California Buyer's Right to Cancel policy allows students to cancel their enrollment agreement at any time prior to midnight of the tenth business day after signing an enrollment agreement, or through attendance at the first class session, whichever is later, for a return of all monies paid. The application fee will be refunded within 10 business days. To cancel enrollment, submit a signed and dated notice stating the applicant no longer wishes to enroll with the applicant's name and address (required to process the cancellation) to:

#### By mail:

DeVry University 1200 East Diehl Road Naperville, IL 60563 Attn: Customer Service

**By fax:** 630-574-1968

By email: DVUApplicationCancellations@devry.edu

My signature below certifies that I have read and understand the information contained in the California Student's Right to Cancel and that I have received an exact copy.

Student's Name (print)	Student's Signature	Date	
Advisor's Signature	Date		



Master of Accounting and Financial Management

3.5 years with full-time enrollment8000 Jarvis Avenue, Suite 220Newark, CA 94560510-574-1200

www.devry.edu

# SCHOOL PERFORMANCE FACT SHEET: Calendar years 2017 & 2018

**On-Time Completion Rates (Graduation Rates)** (includes data for the two calendar years prior to reporting)

Calendar Year	Number of Students Who Began The Program	Students Available for Graduation	Number of On- Time Graduates	On-Time Completion Rate
2017	33	33	7	21%
2018	17	17	6	35%

Student's Initials: \_\_\_\_\_Date: \_\_\_\_



www.devry.edu

#### Job Placement Rates (includes data for the two calendar years prior to reporting)

Calendar Year	Number of Students Who Began Program	Number of Graduates	Graduates Available for Employment	Graduates Employed in the Field	Placement Rate % Employed in the Field
2017	33	7	7	0	0%
2018	17	6	6	0	0%

You may obtain from the institution a list of the employment positions determined to be in the field for which a student received education and training. For undergraduate programs, this information is found within the academic catalog accessible at <u>https://www.devry.edu/d/US\_Catalog.pdf</u>. For graduate programs, this information is found within the academic catalog accessible at <u>https://www.devry.edu/d/US\_Catalog.pdf</u>.

#### <u>Gainfully Employed Categories (includes data for the two calendar years prior to reporting)</u>

Calendar Year	Graduates Employed in the Field 20-29 Hours per Week	Graduates Employed in the Field at Least 30 Hours Per Week	Total Graduates Employed in the Field
2017	0	0	0
2018	0	0	0

#### Part-Time vs. Full-Time Employment

# Single Position vs. Concurrent Aggregated Position

Calendar Year	Graduates Employed in the Field in a Single Position	Graduates Employed in the Field in Concurrent Aggregated Positions	Total Graduates Employed in the Field
2017	0	0	0
2018	0	0	0



www.devry.edu

# Self-Employed / Freelance Positions

Calendar Year	Graduates Employed who are Self-Employed or Working Freelance	Total Graduates Employed in the Field
2017	0	0
2018	0	0

# **Institutional Employment**

Calendar Year	Graduates Employed in the Field who are Employed by the Institution, an Employer owned by the Institution, or an employer who Shares Ownership with the Institution.	Total Graduates Employed in the Field
2017	0	0
2018	0	0

Student's Initials: \_\_\_\_\_ Date: \_\_\_\_

Initial only after you have had sufficient time to read and understand the information.

# License Examination Passage Rates (includes data for the two calendar years prior to reporting)

This program does not prepare students for a state licensure examination or this information is not available.

Calendar Year	Number of Graduates	Number of Students Taking Exam	Number Who Passed Exam	Number Who Failed Exam	Passage Rate
2017	n/a	n/a	n/a	n/a	n/a
2018	n/a	n/a	n/a	n/a	n/a

Student's Initials: \_\_\_\_\_ Date: \_\_\_\_\_



#### Salary and Wage Information (includes data for the two calendar years prior to reporting)

Calendar Year	Graduates Available for Employment	Graduates Employed in Field	No Salary Information Reported
2017	7	0	0
2018	6	0	0

#### Annual Salary and Wages Reported for Graduates Employed in the Field

Calendar Year	\$1 - \$20,000	\$20,001 - \$25,000	\$25,001 - \$30,000	\$30,001 - \$35,000	\$35,001 - \$40,000	\$40,001 - \$45,000	\$45,001 - \$50,000
2017	0	0	0	0	0	0	0
2018	0	0	0	0	0	0	0

Calendar Year	\$50,001 - \$55,000	\$55,001 - \$60,000	\$60,001 - \$65,000	\$65,001 - \$70,000	\$70,001 - \$75,000	\$75,000 and Over
2017	0	0	0	0	0	0
2018	0	0	0	0	0	0

A list of sources used to substantiate salary disclosures is available from the school. To obtain this information, please contact a local student support advisor.

Student's Initials:\_\_\_\_\_Date: \_\_\_\_\_

#### Initial only after you have had sufficient time to read and understand the information.

#### Cost of Educational Program

Total charges for the program for students completing on time in 2017: \$31,344 / \$29,250 Total charges may be higher for students that do not complete on time.

Total charges for the program for students completing on time in 2018: \$31,344 / \$29,250 Total charges may be higher for students that do not complete on time.

Student's Initials:\_\_\_\_\_Date: \_\_\_\_\_



# **Federal Student Loan Debt**

Calendar Year(s)	Most recent three year cohort default rate, as reported by the United States Department of Education. <sup>1</sup>	The percentage of enrolled students in 2017/18 receiving federal student loans to pay for this program.	The percentage of graduates in 2017/18 who took out federal student loans to pay for this program.	The average amount of federal student loan debt of 2017/18 graduates who took out federal student loans at this institution.
2017	11.2%	26%	0%	\$0
2018	9.9%	40%	57%	\$52,613

<sup>1</sup>The percentage of students who defaulted on their federal student loans is called the Cohort Default Rate (CDR). It shows the percentage of this school's students who were more than 270 days (9 months) behind on their federal student loans within three years of when the first payment was due. This is the most recent CDR reported by the U.S. Department of Education.

Student's Initials: \_\_\_\_\_ Date:



This fact sheet is filed with the Bureau for Private Postsecondary Education. Regardless of any information you may have relating to completion rates, placement rates, starting salaries, or license exam passage rates, this fact sheet contains the information as calculated pursuant to state law.

Any questions a student may have regarding this fact sheet that have not been satisfactorily answered by the institution may be directed to the Bureau for Private Postsecondary Education at 2535 Capitol Oaks Drive, Suite 400, Sacramento, CA 95833, www.bppe.ca.gov, toll-free telephone number (888) 370-7589 or by fax (916) 263-1897.

My signature below certifies that I have read and understand this School Performance Fact Sheet. The School Performance Fact Sheet was reviewed and discussed with a school official prior to signing an enrollment agreement.

Student's Name (print)

**Student's Signature** 

Date

**Advisor's Signature** 

Date



### **Definitions**

- "Number of Students Who Began the Program" means the number of students who began a program who were scheduled to complete the program within 100% of the published program length within the reporting calendar year and excludes all students who cancelled during the cancellation period.
- "Students Available for Graduation" is the number of students who began the program minus the number of students who have died, been incarcerated, or been called to active military duty.
- "Number of On-time Graduates" is the number of students who completed the program within 100% of the published program length within the reporting calendar year.
- "On-time Completion Rate" is the number of on-time graduates divided by the number of students available for graduation.
- "150% Graduates" is the number of students who completed the program within 150% of the program length (includes on-time graduates).
- "150% Completion Rate" is the number of students who completed the program in the reported calendar year within 150% of the published program length, including on-time graduates, divided by the number of students available for graduation.
- "Graduates Available for Employment" means the number of graduates minus the number of graduates unavailable for employment.
- "Graduates Unavailable for Employment" means the graduates who, after graduation, die, become incarcerated, are called to active military duty, are international students that leave the United States or do not have a visa allowing employment in the United States, or are continuing their education in an accredited or bureau-approved postsecondary institution.
- "Graduates Employed in the Field" means graduates who beginning within six months after a student completes the applicable educational program are gainfully employed, whose employment has been reported, and for whom the institution has documented verification of employment. For occupations for which the state requires passing an examination, the six month period begins after the announcement of the examination results for the first examination available after a student completes an applicable educational program.



- "Placement Rate Employed in the Field" is calculated by dividing the number of graduates gainfully employed in the field by the number of graduates available for employment.
- "Number of Graduates Taking Exam" is the number of graduates who took the first available exam in the reported calendar year.
- "First Available Exam Date" is the date for the first available exam after a student completed a program.
- "Passage Rate" is calculated by dividing the number of graduates who passed the exam by the number of graduates who took the reported licensing exam.
- "Number Who Passed First Available Exam" is the number of graduates who took and passed the first available licensing exam after completing the program.
- "Salary" is as reported by graduate or graduate's employer.
- "No Salary Information Reported" is the number of graduates for whom, after making reasonable attempts, the school was not able to obtain salary information.
- "n/a" indicates that information is not available because either the program is too new or the information is not applicable to the program.



# STATE OF CALIFORNIA STUDENT'S RIGHT TO CANCEL

# A signed and dated copy of right to cancel must be attached to the enrollment agreement/graduate registration form of every California resident enrolling at DeVry University.

The Bureau for Private Postsecondary Education (BPPE) requires a full refund will be made to any student who cancels the enrollment agreement and obtains a refund of charges paid through attendance at the first class session, or the seventh day after enrollment, whichever is later.

DeVry's California Buyer's Right to Cancel policy allows students to cancel their enrollment agreement at any time prior to midnight of the tenth business day after signing an enrollment agreement, or through attendance at the first class session, whichever is later, for a return of all monies paid. The application fee will be refunded within 10 business days. To cancel enrollment, submit a signed and dated notice stating the applicant no longer wishes to enroll with the applicant's name and address (required to process the cancellation) to:

#### By mail:

DeVry University 1200 East Diehl Road Naperville, IL 60563 Attn: Customer Service

**By fax:** 630-574-1968

By email: DVUApplicationCancellations@devry.edu

My signature below certifies that I have read and understand the information contained in the California Student's Right to Cancel and that I have received an exact copy.

Student's Name (print)	Student's Signature	Date	
Advisor's Signature	Date		



Master of Business Administration

4 years with full-time enrollment 8000 Jarvis Avenue, Suite 220 Newark, CA 94560 510-574-1200

www.devry.edu

# SCHOOL PERFORMANCE FACT SHEET: Calendar years 2017 & 2018

**On-Time Completion Rates (Graduation Rates)** (includes data for the two calendar years prior to reporting)

Calendar Year	Number of Students Who Began The Program	Students Available for Graduation	Number of On- Time Graduates	On-Time Completion Rate
2017	97	97	43	44%
2018	87	87	43	49%

Student's Initials: \_\_\_\_\_Date: \_\_\_\_





Calendar Year	Number of Students Who Began Program	Number of Graduates	Graduates Available for Employment	Graduates Employed in the Field	Placement Rate % Employed in the Field
2017	97	43	43	0	0%
2018	87	43	43	0	0%

Job Placement Rates (includes data for the two calendar years prior to reporting)

You may obtain from the institution a list of the employment positions determined to be in the field for which a student received education and training. For undergraduate programs, this information is found within the academic catalog accessible at <a href="https://www.devry.edu/d/US\_Catalog.pdf">https://www.devry.edu/d/US\_Catalog.pdf</a>. For graduate programs, this information is found within the academic catalog accessible at <a href="https://www.devry.edu/d/US\_Catalog.pdf">https://www.devry.edu/d/US\_Catalog.pdf</a>.

#### <u>Gainfully Employed Categories (includes data for the two calendar years prior to reporting)</u>

Calendar Year	Graduates Employed in the Field 20-29 Hours per Week	Graduates Employed in the Field at Least 30 Hours Per Week	Total Graduates Employed in the Field
2017	0	0	0
2018	0	0	0

#### Part-Time vs. Full-Time Employment

# Single Position vs. Concurrent Aggregated Position

Calendar Year	Graduates Employed in the Field in a Single Position	Graduates Employed in the Field in Concurrent Aggregated Positions	Total Graduates Employed in the Field
2017	0	0	0
2018	0	0	0



www.devry.edu

# Self-Employed / Freelance Positions

Calendar Year	Graduates Employed who are Self-Employed or Working Freelance	Total Graduates Employed in the Field
2017	0	0
2018	0	0

# **Institutional Employment**

Calendar Year	Graduates Employed in the Field who are Employed by the Institution, an Employer owned by the Institution, or an employer who Shares Ownership with the Institution.	Total Graduates Employed in the Field
2017	0	0
2018	0	0

Student's Initials: \_\_\_\_\_ Date: \_\_\_\_

Initial only after you have had sufficient time to read and understand the information.

# License Examination Passage Rates (includes data for the two calendar years prior to reporting)

This program does not prepare students for a state licensure examination or this information is not available.

Calendar Year	Number of Graduates	Number of Students Taking Exam	Number Who Passed Exam	Number Who Failed Exam	Passage Rate
2017	n/a	n/a	n/a	n/a	n/a
2018	n/a	n/a	n/a	n/a	n/a

Student's Initials: \_\_\_\_\_ Date: \_\_\_\_\_



#### Salary and Wage Information (includes data for the two calendar years prior to reporting)

Calendar Year	Graduates Available for Employment	Graduates Employed in Field	No Salary Information Reported
2017	43	0	0
2018	43	0	0

#### Annual Salary and Wages Reported for Graduates Employed in the Field

Calendar Year	\$1 - \$20,000	\$20,001 - \$25,000	\$25,001 - \$30,000	\$30,001 - \$35,000	\$35,001 - \$40,000	\$40,001 - \$45,000	\$45,001 - \$50,000
2017	0	0	0	0	0	0	0
2018	0	0	0	0	0	0	0

Calendar Year	\$50,001 - \$55,000	\$55,001 - \$60,000	\$60,001 - \$65,000	\$65,001 - \$70,000	\$70,001 - \$75,000	\$75,000 and Over
2017	0	0	0	0	0	0
2018	0	0	0	0	0	0

A list of sources used to substantiate salary disclosures is available from the school. To obtain this information, please contact a local student support advisor.

Student's Initials:\_\_\_\_\_Date: \_\_\_\_\_

#### Initial only after you have had sufficient time to read and understand the information.

#### Cost of Educational Program

Total charges for the program for students completing on time in 2017: \$38,478 / \$45,612 / \$31,344 Total charges may be higher for students that do not complete on time.

Total charges for the program for students completing on time in 2018: \$38,478 / \$45,612 / \$31,344 Total charges may be higher for students that do not complete on time.

Student's Initials:\_\_\_\_\_Date: \_\_\_\_\_



# **Federal Student Loan Debt**

Calendar Year(s)	Most recent three year cohort default rate, as reported by the United States Department of Education. <sup>1</sup>	The percentage of enrolled students in 2017/18 receiving federal student loans to pay for this program.	The percentage of graduates in 2017/18 who took out federal student loans to pay for this program.	The average amount of federal student loan debt of 2017/18 graduates who took out federal student loans at this institution.
2017	11.2%	32%	42%	\$40,575
2018	9.9%	26%	45%	\$45,036

<sup>1</sup>The percentage of students who defaulted on their federal student loans is called the Cohort Default Rate (CDR). It shows the percentage of this school's students who were more than 270 days (9 months) behind on their federal student loans within three years of when the first payment was due. This is the most recent CDR reported by the U.S. Department of Education.

Student's Initials: \_\_\_\_\_ Date:



This fact sheet is filed with the Bureau for Private Postsecondary Education. Regardless of any information you may have relating to completion rates, placement rates, starting salaries, or license exam passage rates, this fact sheet contains the information as calculated pursuant to state law.

Any questions a student may have regarding this fact sheet that have not been satisfactorily answered by the institution may be directed to the Bureau for Private Postsecondary Education at 2535 Capitol Oaks Drive, Suite 400, Sacramento, CA 95833, www.bppe.ca.gov, toll-free telephone number (888) 370-7589 or by fax (916) 263-1897.

My signature below certifies that I have read and understand this School Performance Fact Sheet. The School Performance Fact Sheet was reviewed and discussed with a school official prior to signing an enrollment agreement.

Student's Name (print)

**Student's Signature** 

Date

**Advisor's Signature** 

Date



### **Definitions**

- "Number of Students Who Began the Program" means the number of students who began a program who were scheduled to complete the program within 100% of the published program length within the reporting calendar year and excludes all students who cancelled during the cancellation period.
- "Students Available for Graduation" is the number of students who began the program minus the number of students who have died, been incarcerated, or been called to active military duty.
- "Number of On-time Graduates" is the number of students who completed the program within 100% of the published program length within the reporting calendar year.
- "On-time Completion Rate" is the number of on-time graduates divided by the number of students available for graduation.
- "150% Graduates" is the number of students who completed the program within 150% of the program length (includes on-time graduates).
- "150% Completion Rate" is the number of students who completed the program in the reported calendar year within 150% of the published program length, including on-time graduates, divided by the number of students available for graduation.
- "Graduates Available for Employment" means the number of graduates minus the number of graduates unavailable for employment.
- "Graduates Unavailable for Employment" means the graduates who, after graduation, die, become incarcerated, are called to active military duty, are international students that leave the United States or do not have a visa allowing employment in the United States, or are continuing their education in an accredited or bureau-approved postsecondary institution.
- "Graduates Employed in the Field" means graduates who beginning within six months after a student completes the applicable educational program are gainfully employed, whose employment has been reported, and for whom the institution has documented verification of employment. For occupations for which the state requires passing an examination, the six month period begins after the announcement of the examination results for the first examination available after a student completes an applicable educational program.



- "Placement Rate Employed in the Field" is calculated by dividing the number of graduates gainfully employed in the field by the number of graduates available for employment.
- "Number of Graduates Taking Exam" is the number of graduates who took the first available exam in the reported calendar year.
- "First Available Exam Date" is the date for the first available exam after a student completed a program.
- "Passage Rate" is calculated by dividing the number of graduates who passed the exam by the number of graduates who took the reported licensing exam.
- "Number Who Passed First Available Exam" is the number of graduates who took and passed the first available licensing exam after completing the program.
- "Salary" is as reported by graduate or graduate's employer.
- "No Salary Information Reported" is the number of graduates for whom, after making reasonable attempts, the school was not able to obtain salary information.
- "n/a" indicates that information is not available because either the program is too new or the information is not applicable to the program.



# STATE OF CALIFORNIA STUDENT'S RIGHT TO CANCEL

# A signed and dated copy of right to cancel must be attached to the enrollment agreement/graduate registration form of every California resident enrolling at DeVry University.

The Bureau for Private Postsecondary Education (BPPE) requires a full refund will be made to any student who cancels the enrollment agreement and obtains a refund of charges paid through attendance at the first class session, or the seventh day after enrollment, whichever is later.

DeVry's California Buyer's Right to Cancel policy allows students to cancel their enrollment agreement at any time prior to midnight of the tenth business day after signing an enrollment agreement, or through attendance at the first class session, whichever is later, for a return of all monies paid. The application fee will be refunded within 10 business days. To cancel enrollment, submit a signed and dated notice stating the applicant no longer wishes to enroll with the applicant's name and address (required to process the cancellation) to:

#### By mail:

DeVry University 1200 East Diehl Road Naperville, IL 60563 Attn: Customer Service

**By fax:** 630-574-1968

By email: DVUApplicationCancellations@devry.edu

My signature below certifies that I have read and understand the information contained in the California Student's Right to Cancel and that I have received an exact copy.

Student's Name (print)	Student's Signature	Date	
Advisor's Signature	Date		



Master of Information Systems Management

4 years with full-time enrollment 8000 Jarvis Avenue, Suite 220 Newark, CA 94560 510-574-1200

www.devry.edu

# SCHOOL PERFORMANCE FACT SHEET: Calendar years 2017 & 2018

**On-Time Completion Rates (Graduation Rates)** (includes data for the two calendar years prior to reporting)

Calendar Year	Number of Students Who Began The Program	Students Available for Graduation	Number of On- Time Graduates	On-Time Completion Rate
2017	12	12	4	33%
2018	18	18	10	56%

Student's Initials: \_\_\_\_\_Date: \_\_\_\_



Calendar Year	Number of Students Who Began Program	Number of Graduates	Graduates Available for Employment	Graduates Employed in the Field	Placement Rate % Employed in the Field
2017	12	4	4	0	0%
2018	18	10	10	0	0%

Job Placement Rates (includes data for the two calendar years prior to reporting)

You may obtain from the institution a list of the employment positions determined to be in the field for which a student received education and training. For undergraduate programs, this information is found within the academic catalog accessible at <a href="https://www.devry.edu/d/US\_Catalog.pdf">https://www.devry.edu/d/US\_Catalog.pdf</a>. For graduate programs, this information is found within the academic catalog accessible at <a href="https://www.devry.edu/d/US\_Catalog.pdf">https://www.devry.edu/d/US\_Catalog.pdf</a>. For graduate programs, this information is found within the academic catalog accessible at <a href="https://www.devry.edu/d/US\_Catalog.pdf">https://www.devry.edu/d/US\_Catalog.pdf</a>.

#### <u>Gainfully Employed Categories (includes data for the two calendar years prior to reporting)</u>

Calendar Year	Graduates Employed in the Field 20-29 Hours per Week	Graduates Employed in the Field at Least 30 Hours Per Week	Total Graduates Employed in the Field
2017	0	0	0
2018	0	0	0

Part-Time vs. Full-Time Employment

# Single Position vs. Concurrent Aggregated Position

Calendar Year	Graduates Employed in the Field in a Single Position	Graduates Employed in the Field in Concurrent Aggregated Positions	Total Graduates Employed in the Field
2017	0	0	0
2018	0	0	0



www.devry.edu

# Self-Employed / Freelance Positions

Calendar Year	Graduates Employed who are Self-Employed or Working Freelance	Total Graduates Employed in the Field
2017	0	0
2018	0	0

# **Institutional Employment**

Calendar Year	Graduates Employed in the Field who are Employed by the Institution, an Employer owned by the Institution, or an employer who Shares Ownership with the Institution.	Total Graduates Employed in the Field
2017	0	0
2018	0	0

Student's Initials: \_\_\_\_\_ Date: \_\_\_\_

Initial only after you have had sufficient time to read and understand the information.

# License Examination Passage Rates (includes data for the two calendar years prior to reporting)

This program does not prepare students for a state licensure examination or this information is not available.

Calendar Year	Number of Graduates	Number of Students Taking Exam	Number Who Passed Exam	Number Who Failed Exam	Passage Rate
2017	n/a	n/a	n/a	n/a	n/a
2018	n/a	n/a	n/a	n/a	n/a

Student's Initials: \_\_\_\_\_ Date: \_\_\_\_\_



#### Salary and Wage Information (includes data for the two calendar years prior to reporting)

Calendar Year	Graduates Available for Employment	Graduates Employed in Field	No Salary Information Reported
2017	4	0	0
2018	10	0	0

#### Annual Salary and Wages Reported for Graduates Employed in the Field

Calendar Year	\$1 - \$20,000	\$20,001 - \$25,000	\$25,001 - \$30,000	\$30,001 - \$35,000	\$35,001 - \$40,000	\$40,001 - \$45,000	\$45,001 - \$50,000
2017	0	0	0	0	0	0	0
2018	0	0	0	0	0	0	0

Calendar Year	\$50,001 - \$55,000	\$55,001 - \$60,000	\$60,001 - \$65,000	\$65,001 - \$70,000	\$70,001 - \$75,000	\$75,000 and Over
2017	0	0	0	0	0	0
2018	0	0	0	0	0	0

A list of sources used to substantiate salary disclosures is available from the school. To obtain this information, please contact a local student support advisor.

Student's Initials:\_\_\_\_\_Date: \_\_\_\_\_

#### Initial only after you have had sufficient time to read and understand the information.

#### Cost of Educational Program

Total charges for the program for students completing on time in 2017: \$36,100 Total charges may be higher for students that do not complete on time.

Total charges for the program for students completing on time in 2018: \$36,100 Total charges may be higher for students that do not complete on time.

Student's Initials: \_\_\_\_\_ Date: \_\_\_\_\_



# **Federal Student Loan Debt**

Calendar Year(s)	Most recent three year cohort default rate, as reported by the United States Department of Education. <sup>1</sup>	The percentage of enrolled students in 2017/18 receiving federal student loans to pay for this program.	The percentage of graduates in 2017/18 who took out federal student loans to pay for this program.	The average amount of federal student loan debt of 2017/18 graduates who took out federal student loans at this institution.
2017	11.2%	40%	67%	\$57,651
2018	9.9%	23%	25%	\$65,717

<sup>1</sup>The percentage of students who defaulted on their federal student loans is called the Cohort Default Rate (CDR). It shows the percentage of this school's students who were more than 270 days (9 months) behind on their federal student loans within three years of when the first payment was due. This is the most recent CDR reported by the U.S. Department of Education.

Student's Initials: \_\_\_\_\_ Date:



This fact sheet is filed with the Bureau for Private Postsecondary Education. Regardless of any information you may have relating to completion rates, placement rates, starting salaries, or license exam passage rates, this fact sheet contains the information as calculated pursuant to state law.

Any questions a student may have regarding this fact sheet that have not been satisfactorily answered by the institution may be directed to the Bureau for Private Postsecondary Education at 2535 Capitol Oaks Drive, Suite 400, Sacramento, CA 95833, www.bppe.ca.gov, toll-free telephone number (888) 370-7589 or by fax (916) 263-1897.

My signature below certifies that I have read and understand this School Performance Fact Sheet. The School Performance Fact Sheet was reviewed and discussed with a school official prior to signing an enrollment agreement.

Student's Name (print)

**Student's Signature** 

Date

**Advisor's Signature** 

Date



### **Definitions**

- "Number of Students Who Began the Program" means the number of students who began a program who were scheduled to complete the program within 100% of the published program length within the reporting calendar year and excludes all students who cancelled during the cancellation period.
- "Students Available for Graduation" is the number of students who began the program minus the number of students who have died, been incarcerated, or been called to active military duty.
- "Number of On-time Graduates" is the number of students who completed the program within 100% of the published program length within the reporting calendar year.
- "On-time Completion Rate" is the number of on-time graduates divided by the number of students available for graduation.
- "150% Graduates" is the number of students who completed the program within 150% of the program length (includes on-time graduates).
- "150% Completion Rate" is the number of students who completed the program in the reported calendar year within 150% of the published program length, including on-time graduates, divided by the number of students available for graduation.
- "Graduates Available for Employment" means the number of graduates minus the number of graduates unavailable for employment.
- "Graduates Unavailable for Employment" means the graduates who, after graduation, die, become incarcerated, are called to active military duty, are international students that leave the United States or do not have a visa allowing employment in the United States, or are continuing their education in an accredited or bureau-approved postsecondary institution.
- "Graduates Employed in the Field" means graduates who beginning within six months after a student completes the applicable educational program are gainfully employed, whose employment has been reported, and for whom the institution has documented verification of employment. For occupations for which the state requires passing an examination, the six month period begins after the announcement of the examination results for the first examination available after a student completes an applicable educational program.



- "Placement Rate Employed in the Field" is calculated by dividing the number of graduates gainfully employed in the field by the number of graduates available for employment.
- "Number of Graduates Taking Exam" is the number of graduates who took the first available exam in the reported calendar year.
- "First Available Exam Date" is the date for the first available exam after a student completed a program.
- "Passage Rate" is calculated by dividing the number of graduates who passed the exam by the number of graduates who took the reported licensing exam.
- "Number Who Passed First Available Exam" is the number of graduates who took and passed the first available licensing exam after completing the program.
- "Salary" is as reported by graduate or graduate's employer.
- "No Salary Information Reported" is the number of graduates for whom, after making reasonable attempts, the school was not able to obtain salary information.
- "n/a" indicates that information is not available because either the program is too new or the information is not applicable to the program.



# STATE OF CALIFORNIA STUDENT'S RIGHT TO CANCEL

# A signed and dated copy of right to cancel must be attached to the enrollment agreement/graduate registration form of every California resident enrolling at DeVry University.

The Bureau for Private Postsecondary Education (BPPE) requires a full refund will be made to any student who cancels the enrollment agreement and obtains a refund of charges paid through attendance at the first class session, or the seventh day after enrollment, whichever is later.

DeVry's California Buyer's Right to Cancel policy allows students to cancel their enrollment agreement at any time prior to midnight of the tenth business day after signing an enrollment agreement, or through attendance at the first class session, whichever is later, for a return of all monies paid. The application fee will be refunded within 10 business days. To cancel enrollment, submit a signed and dated notice stating the applicant no longer wishes to enroll with the applicant's name and address (required to process the cancellation) to:

#### By mail:

DeVry University 1200 East Diehl Road Naperville, IL 60563 Attn: Customer Service

**By fax:** 630-574-1968

By email: DVUApplicationCancellations@devry.edu

My signature below certifies that I have read and understand the information contained in the California Student's Right to Cancel and that I have received an exact copy.

Student's Name (print)	Student's Signature	Date	
Advisor's Signature	Date		



Master of Project Management

3.5 years with full-time enrollment8000 Jarvis Avenue, Suite 220Newark, CA 94560510-574-1200

www.devry.edu

# SCHOOL PERFORMANCE FACT SHEET: Calendar years 2017 & 2018

**On-Time Completion Rates (Graduation Rates)** (includes data for the two calendar years prior to reporting)

Calendar Year	Number of Students Who Began The Program	Students Available for Graduation	Number of On- Time Graduates	On-Time Completion Rate
2017	20	20	6	30%
2018	16	15	5	33%

Student's Initials: \_\_\_\_\_ Date: \_\_\_\_



#### Job Placement Rates (includes data for the two calendar years prior to reporting)

Calendar Year	Number of Students Who Began Program	Number of Graduates	Graduates Available for Employment	Graduates Employed in the Field	Placement Rate % Employed in the Field
2017	20	6	6	0	0%
2018	16	5	5	0	0%

You may obtain from the institution a list of the employment positions determined to be in the field for which a student received education and training. For undergraduate programs, this information is found within the academic catalog accessible at <a href="https://www.devry.edu/d/US">https://www.devry.edu/d/US</a> Catalog.pdf. For graduate programs, this information is found within the academic catalog accessible at <a href="https://www.devry.edu/d/US">https://www.devry.edu/d/US</a> Catalog.pdf. For graduate programs, this information is found within the academic catalog accessible at <a href="https://www.devry.edu/d/US">https://www.devry.edu/d/US</a> Catalog.pdf.

### **<u>Gainfully Employed Categories</u>** (includes data for the two calendar years prior to reporting)

Calendar Year	Graduates Employed in the Field 20-29 Hours per Week	Graduates Employed in the Field at Least 30 Hours Per Week	Total Graduates Employed in the Field
2017	0	0	0
2018	0	0	0

#### Part-Time vs. Full-Time Employment

### Single Position vs. Concurrent Aggregated Position

Calendar Year	Graduates Employed in the Field in a Single Position	Graduates Employed in the Field in Concurrent Aggregated Positions	Total Graduates Employed in the Field
2017	0	0	0
2018	0	0	0



# Self-Employed / Freelance Positions

Calendar Year	Graduates Employed who are Self-Employed or Working Freelance	Total Graduates Employed in the Field
2017	0	0
2018	0	0

# **Institutional Employment**

Calendar Year	Graduates Employed in the Field who are Employed by the Institution, an Employer owned by the Institution, or an employer who Shares Ownership with the Institution.	Total Graduates Employed in the Field
2017	0	0
2018	0	0

Student's Initials: \_\_\_\_\_ Date: \_\_\_\_

Initial only after you have had sufficient time to read and understand the information.

# License Examination Passage Rates (includes data for the two calendar years prior to reporting)

This program does not prepare students for a state licensure examination or this information is not available.

Calendar Year	Number of Graduates	Number of Students Taking Exam	Number Who Passed Exam	Number Who Failed Exam	Passage Rate
2017	n/a	n/a	n/a	n/a	n/a
2018	n/a	n/a	n/a	n/a	n/a

Student's Initials: \_\_\_\_\_ Date: \_\_\_\_\_



### Salary and Wage Information (includes data for the two calendar years prior to reporting)

Calendar Year	Graduates Available for Employment	Graduates Employed in Field	No Salary Information Reported
2017	6	0	0
2018	5	0	0

#### Annual Salary and Wages Reported for Graduates Employed in the Field

Calendar Year	\$1 - \$20,000	\$20,001 - \$25,000	\$25,001 - \$30,000	\$30,001 - \$35,000	\$35,001 - \$40,000	\$40,001 - \$45,000	\$45,001 - \$50,000
2017	0	0	0	0	0	0	0
2018	0	0	0	0	0	0	0

Calendar Year	\$50,001 - \$55,000	\$55,001 - \$60,000	\$60,001 - \$65,000	\$65,001 - \$70,000	\$70,001 - \$75,000	\$75,000 and Over
2017	0	0	0	0	0	0
2018	0	0	0	0	0	0

A list of sources used to substantiate salary disclosures is available from the school. To obtain this information, please contact a local student support advisor.

Student's Initials:\_\_\_\_\_Date: \_\_\_\_\_

#### Initial only after you have had sufficient time to read and understand the information.

#### Cost of Educational Program

Total charges for the program for students completing on time in 2017: \$31,344 Total charges may be higher for students that do not complete on time.

Total charges for the program for students completing on time in 2018: \$31,344 Total charges may be higher for students that do not complete on time.

Student's Initials: \_\_\_\_\_ Date: \_\_\_\_\_



# **Federal Student Loan Debt**

Calendar Year(s)	Most recent three year cohort default rate, as reported by the United States Department of Education. <sup>1</sup>	The percentage of enrolled students in 2017/18 receiving federal student loans to pay for this program.	The percentage of graduates in 2017/18 who took out federal student loans to pay for this program.	The average amount of federal student loan debt of 2017/18 graduates who took out federal student loans at this institution.
2017	11.2%	25%	33%	\$20,541
2018	9.9%	56%	50%	\$26,771

<sup>1</sup>The percentage of students who defaulted on their federal student loans is called the Cohort Default Rate (CDR). It shows the percentage of this school's students who were more than 270 days (9 months) behind on their federal student loans within three years of when the first payment was due. This is the most recent CDR reported by the U.S. Department of Education.

Student's Initials: \_\_\_\_\_ Date:



This fact sheet is filed with the Bureau for Private Postsecondary Education. Regardless of any information you may have relating to completion rates, placement rates, starting salaries, or license exam passage rates, this fact sheet contains the information as calculated pursuant to state law.

Any questions a student may have regarding this fact sheet that have not been satisfactorily answered by the institution may be directed to the Bureau for Private Postsecondary Education at 2535 Capitol Oaks Drive, Suite 400, Sacramento, CA 95833, www.bppe.ca.gov, toll-free telephone number (888) 370-7589 or by fax (916) 263-1897.

My signature below certifies that I have read and understand this School Performance Fact Sheet. The School Performance Fact Sheet was reviewed and discussed with a school official prior to signing an enrollment agreement.

Student's Name (print)

**Student's Signature** 

Date

**Advisor's Signature** 

Date



## **Definitions**

- "Number of Students Who Began the Program" means the number of students who began a program who were scheduled to complete the program within 100% of the published program length within the reporting calendar year and excludes all students who cancelled during the cancellation period.
- "Students Available for Graduation" is the number of students who began the program minus the number of students who have died, been incarcerated, or been called to active military duty.
- "Number of On-time Graduates" is the number of students who completed the program within 100% of the published program length within the reporting calendar year.
- "On-time Completion Rate" is the number of on-time graduates divided by the number of students available for graduation.
- "150% Graduates" is the number of students who completed the program within 150% of the program length (includes on-time graduates).
- "150% Completion Rate" is the number of students who completed the program in the reported calendar year within 150% of the published program length, including on-time graduates, divided by the number of students available for graduation.
- "Graduates Available for Employment" means the number of graduates minus the number of graduates unavailable for employment.
- "Graduates Unavailable for Employment" means the graduates who, after graduation, die, become incarcerated, are called to active military duty, are international students that leave the United States or do not have a visa allowing employment in the United States, or are continuing their education in an accredited or bureau-approved postsecondary institution.
- "Graduates Employed in the Field" means graduates who beginning within six months after a student completes the applicable educational program are gainfully employed, whose employment has been reported, and for whom the institution has documented verification of employment. For occupations for which the state requires passing an examination, the six month period begins after the announcement of the examination results for the first examination available after a student completes an applicable educational program.



- "Placement Rate Employed in the Field" is calculated by dividing the number of graduates gainfully employed in the field by the number of graduates available for employment.
- "Number of Graduates Taking Exam" is the number of graduates who took the first available exam in the reported calendar year.
- "First Available Exam Date" is the date for the first available exam after a student completed a program.
- "Passage Rate" is calculated by dividing the number of graduates who passed the exam by the number of graduates who took the reported licensing exam.
- "Number Who Passed First Available Exam" is the number of graduates who took and passed the first available licensing exam after completing the program.
- "Salary" is as reported by graduate or graduate's employer.
- "No Salary Information Reported" is the number of graduates for whom, after making reasonable attempts, the school was not able to obtain salary information.
- "n/a" indicates that information is not available because either the program is too new or the information is not applicable to the program.



# STATE OF CALIFORNIA STUDENT'S RIGHT TO CANCEL

# A signed and dated copy of right to cancel must be attached to the enrollment agreement/graduate registration form of every California resident enrolling at DeVry University.

The Bureau for Private Postsecondary Education (BPPE) requires a full refund will be made to any student who cancels the enrollment agreement and obtains a refund of charges paid through attendance at the first class session, or the seventh day after enrollment, whichever is later.

DeVry's California Buyer's Right to Cancel policy allows students to cancel their enrollment agreement at any time prior to midnight of the tenth business day after signing an enrollment agreement, or through attendance at the first class session, whichever is later, for a return of all monies paid. The application fee will be refunded within 10 business days. To cancel enrollment, submit a signed and dated notice stating the applicant no longer wishes to enroll with the applicant's name and address (required to process the cancellation) to:

#### By mail:

DeVry University 1200 East Diehl Road Naperville, IL 60563 Attn: Customer Service

**By fax:** 630-574-1968

By email: DVUApplicationCancellations@devry.edu

My signature below certifies that I have read and understand the information contained in the California Student's Right to Cancel and that I have received an exact copy.

Student's Name (print)	Student's Signature	Date	
Advisor's Signature	Date		



Master of Science in Accounting

2.5 years with full-time enrollment8000 Jarvis Avenue, Suite 220Newark, CA 94560510-574-1200

www.devry.edu

# SCHOOL PERFORMANCE FACT SHEET: Calendar years 2017 & 2018

**On-Time Completion Rates (Graduation Rates)** (includes data for the two calendar years prior to reporting)

Calendar Year	Number of Students Who Began The Program	Students Available for Graduation	Number of On- Time Graduates	On-Time Completion Rate
2017	7	7	7	100%
2018	1	1	1	100%

Student's Initials:\_\_\_\_\_Date: \_\_\_\_



#### Job Placement Rates (includes data for the two calendar years prior to reporting)

Calendar Year	Number of Students Who Began Program	Number of Graduates	Graduates Available for Employment	Graduates Employed in the Field	Placement Rate % Employed in the Field
2017	7	7	7	0	0%
2018	1	1	1	0	0%

You may obtain from the institution a list of the employment positions determined to be in the field for which a student received education and training. For undergraduate programs, this information is found within the academic catalog accessible at <u>https://www.devry.edu/d/US\_Catalog.pdf</u>. For graduate programs, this information is found within the academic catalog accessible at <u>https://www.devry.edu/d/US\_Catalog.pdf</u>.

### **<u>Gainfully Employed Categories</u>** (includes data for the two calendar years prior to reporting)

Calendar Year	Graduates Employed in the Field 20-29 Hours per Week	Graduates Employed in the Field at Least 30 Hours Per Week	Total Graduates Employed in the Field
2017	0	0	0
2018	0	0	0

#### Part-Time vs. Full-Time Employment

# Single Position vs. Concurrent Aggregated Position

Calendar Year	Graduates Employed in the Field in a Single Position	Graduates Employed in the Field in Concurrent Aggregated Positions	Total Graduates Employed in the Field
2017	0	0	0
2018	0	0	0



# Self-Employed / Freelance Positions

Calendar Year	Graduates Employed who are Self-Employed or Working Freelance	Total Graduates Employed in the Field
2017	0	0
2018	0	0

# **Institutional Employment**

Calendar Year	Graduates Employed in the Field who are Employed by the Institution, an Employer owned by the Institution, or an employer who Shares Ownership with the Institution.	Total Graduates Employed in the Field
2017	0	0
2018	0	0

Student's Initials: \_\_\_\_\_ Date: \_\_\_\_

Initial only after you have had sufficient time to read and understand the information.

# License Examination Passage Rates (includes data for the two calendar years prior to reporting)

This program does not prepare students for a state licensure examination or this information is not available.

Calendar Year	Number of Graduates	Number of Students Taking Exam	Number Who Passed Exam	Number Who Failed Exam	Passage Rate
2017	n/a	n/a	n/a	n/a	n/a
2018	n/a	n/a	n/a	n/a	n/a

Student's Initials: \_\_\_\_\_ Date: \_\_\_\_\_



### Salary and Wage Information (includes data for the two calendar years prior to reporting)

Calendar Year	Graduates Available for Employment	Graduates Employed in Field	No Salary Information Reported
2017	7	0	0
2018	1	0	0

#### Annual Salary and Wages Reported for Graduates Employed in the Field

Calendar Year	\$1 - \$20,000	\$20,001 - \$25,000	\$25,001 - \$30,000	\$30,001 - \$35,000	\$35,001 - \$40,000	\$40,001 - \$45,000	\$45,001 - \$50,000
2017	0	0	0	0	0	0	0
2018	0	0	0	0	0	0	0

Calendar Year	\$50,001 - \$55,000	\$55,001 - \$60,000	\$60,001 - \$65,000	\$65,001 - \$70,000	\$70,001 - \$75,000	\$75,000 and Over
2017	0	0	0	0	0	0
2018	0	0	0	0	0	0

A list of sources used to substantiate salary disclosures is available from the school. To obtain this information, please contact a local student support advisor.

Student's Initials:\_\_\_\_\_Date: \_\_\_\_\_

#### Initial only after you have had sufficient time to read and understand the information.

#### Cost of Educational Program

Total charges for the program for students completing on time in 2017: \$24,210 Total charges may be higher for students that do not complete on time.

Total charges for the program for students completing on time in 2018: \$24,210 Total charges may be higher for students that do not complete on time.

Student's Initials: \_\_\_\_\_ Date: \_\_\_\_\_



# **Federal Student Loan Debt**

Calendar Year(s)	Most recent three year cohort default rate, as reported by the United States Department of Education. <sup>1</sup>	The percentage of enrolled students in 2017/18 receiving federal student loans to pay for this program.	The percentage of graduates in 2017/18 who took out federal student loans to pay for this program.	The average amount of federal student loan debt of 2017/18 graduates who took out federal student loans at this institution.
2017	11.2%	43%	50%	\$6,392
2018	9.9%	67%	0%	\$0

<sup>1</sup>The percentage of students who defaulted on their federal student loans is called the Cohort Default Rate (CDR). It shows the percentage of this school's students who were more than 270 days (9 months) behind on their federal student loans within three years of when the first payment was due. This is the most recent CDR reported by the U.S. Department of Education.

Student's Initials: \_\_\_\_\_ Date:



This fact sheet is filed with the Bureau for Private Postsecondary Education. Regardless of any information you may have relating to completion rates, placement rates, starting salaries, or license exam passage rates, this fact sheet contains the information as calculated pursuant to state law.

Any questions a student may have regarding this fact sheet that have not been satisfactorily answered by the institution may be directed to the Bureau for Private Postsecondary Education at 2535 Capitol Oaks Drive, Suite 400, Sacramento, CA 95833, www.bppe.ca.gov, toll-free telephone number (888) 370-7589 or by fax (916) 263-1897.

My signature below certifies that I have read and understand this School Performance Fact Sheet. The School Performance Fact Sheet was reviewed and discussed with a school official prior to signing an enrollment agreement.

Student's Name (print)

**Student's Signature** 

Date

**Advisor's Signature** 

Date



## **Definitions**

- "Number of Students Who Began the Program" means the number of students who began a program who were scheduled to complete the program within 100% of the published program length within the reporting calendar year and excludes all students who cancelled during the cancellation period.
- "Students Available for Graduation" is the number of students who began the program minus the number of students who have died, been incarcerated, or been called to active military duty.
- "Number of On-time Graduates" is the number of students who completed the program within 100% of the published program length within the reporting calendar year.
- "On-time Completion Rate" is the number of on-time graduates divided by the number of students available for graduation.
- "150% Graduates" is the number of students who completed the program within 150% of the program length (includes on-time graduates).
- "150% Completion Rate" is the number of students who completed the program in the reported calendar year within 150% of the published program length, including on-time graduates, divided by the number of students available for graduation.
- "Graduates Available for Employment" means the number of graduates minus the number of graduates unavailable for employment.
- "Graduates Unavailable for Employment" means the graduates who, after graduation, die, become incarcerated, are called to active military duty, are international students that leave the United States or do not have a visa allowing employment in the United States, or are continuing their education in an accredited or bureau-approved postsecondary institution.
- "Graduates Employed in the Field" means graduates who beginning within six months after a student completes the applicable educational program are gainfully employed, whose employment has been reported, and for whom the institution has documented verification of employment. For occupations for which the state requires passing an examination, the six month period begins after the announcement of the examination results for the first examination available after a student completes an applicable educational program.



- "Placement Rate Employed in the Field" is calculated by dividing the number of graduates gainfully employed in the field by the number of graduates available for employment.
- "Number of Graduates Taking Exam" is the number of graduates who took the first available exam in the reported calendar year.
- "First Available Exam Date" is the date for the first available exam after a student completed a program.
- "Passage Rate" is calculated by dividing the number of graduates who passed the exam by the number of graduates who took the reported licensing exam.
- "Number Who Passed First Available Exam" is the number of graduates who took and passed the first available licensing exam after completing the program.
- "Salary" is as reported by graduate or graduate's employer.
- "No Salary Information Reported" is the number of graduates for whom, after making reasonable attempts, the school was not able to obtain salary information.
- "n/a" indicates that information is not available because either the program is too new or the information is not applicable to the program.



# STATE OF CALIFORNIA STUDENT'S RIGHT TO CANCEL

# A signed and dated copy of right to cancel must be attached to the enrollment agreement/graduate registration form of every California resident enrolling at DeVry University.

The Bureau for Private Postsecondary Education (BPPE) requires a full refund will be made to any student who cancels the enrollment agreement and obtains a refund of charges paid through attendance at the first class session, or the seventh day after enrollment, whichever is later.

DeVry's California Buyer's Right to Cancel policy allows students to cancel their enrollment agreement at any time prior to midnight of the tenth business day after signing an enrollment agreement, or through attendance at the first class session, whichever is later, for a return of all monies paid. The application fee will be refunded within 10 business days. To cancel enrollment, submit a signed and dated notice stating the applicant no longer wishes to enroll with the applicant's name and address (required to process the cancellation) to:

#### By mail:

DeVry University 1200 East Diehl Road Naperville, IL 60563 Attn: Customer Service

**By fax:** 630-574-1968

By email: DVUApplicationCancellations@devry.edu

My signature below certifies that I have read and understand the information contained in the California Student's Right to Cancel and that I have received an exact copy.

Student's Name (print)	Student's Signature	Date	
Advisor's Signature	Date		



Bachelor of Science in Network and Communications Management

4 years with full-time enrollment 8000 Jarvis Avenue, Suite 220 Newark, CA 94560 510-574-1200

www.devry.edu

# SCHOOL PERFORMANCE FACT SHEET: Calendar years 2017 & 2018

**On-Time Completion Rates (Graduation Rates)** (includes data for the two calendar years prior to reporting)

Calendar Year	Number of Students Who Began The Program	Students Available for Graduation	Number of On- Time Graduates	On-Time Completion Rate
2017	76	76	15	20%
2018	79	78	27	35%

Student's Initials: \_\_\_\_\_ Date: \_\_\_\_



Calendar Year	Number of Students Who Began Program	Number of Graduates	Graduates Available for Employment	Graduates Employed in the Field	Placement Rate % Employed in the Field
2017	76	15	15	0	0%
2018	79	27	27	0	0%

Job Placement Rates (includes data for the two calendar years prior to reporting)

You may obtain from the institution a list of the employment positions determined to be in the field for which a student received education and training. For undergraduate programs, this information is found within the academic catalog accessible at <a href="https://www.devry.edu/d/US\_Catalog.pdf">https://www.devry.edu/d/US\_Catalog.pdf</a>. For graduate programs, this information is found within the academic catalog accessible at <a href="https://www.devry.edu/d/US\_Catalog.pdf">https://www.devry.edu/d/US\_Catalog.pdf</a>. For graduate programs, this information is found within the academic catalog accessible at <a href="https://www.devry.edu/d/US\_Catalog.pdf">https://www.devry.edu/d/US\_Catalog.pdf</a>.

#### <u>Gainfully Employed Categories (includes data for the two calendar years prior to reporting)</u>

Calendar Year	Graduates Employed in the Field 20-29 Hours per Week	Graduates Employed in the Field at Least 30 Hours Per Week	Total Graduates Employed in the Field
2017	0	0	0
2018	0	0	0

Part-Time vs. Full-Time Employment

# Single Position vs. Concurrent Aggregated Position

Calendar Year	Graduates Employed in the Field in a Single Position	Graduates Employed in the Field in Concurrent Aggregated Positions	Total Graduates Employed in the Field
2017	0	0	0
2018	0	0	0



# Self-Employed / Freelance Positions

Calendar Year	Graduates Employed who are Self-Employed or Working Freelance	Total Graduates Employed in the Field
2017	0	0
2018	0	0

# **Institutional Employment**

Calendar Year	Graduates Employed in the Field who are Employed by the Institution, an Employer owned by the Institution, or an employer who Shares Ownership with the Institution.	Total Graduates Employed in the Field
2017	0	0
2018	0	0

Student's Initials: \_\_\_\_\_ Date: \_\_\_\_

Initial only after you have had sufficient time to read and understand the information.

# License Examination Passage Rates (includes data for the two calendar years prior to reporting)

This program does not prepare students for a state licensure examination or this information is not available.

Calendar Year	Number of Graduates	Number of Students Taking Exam	Number Who Passed Exam	Number Who Failed Exam	Passage Rate
2017	n/a	n/a	n/a	n/a	n/a
2018	n/a	n/a	n/a	n/a	n/a

Student's Initials: \_\_\_\_\_ Date: \_\_\_\_\_



### Salary and Wage Information (includes data for the two calendar years prior to reporting)

Calendar Year	Graduates Available for Employment	Graduates Employed in Field	No Salary Information Reported
2017	15	0	0
2018	27	0	0

#### Annual Salary and Wages Reported for Graduates Employed in the Field

Calendar Year	\$1 - \$20,000	\$20,001 - \$25,000	\$25,001 - \$30,000	\$30,001 - \$35,000	\$35,001 - \$40,000	\$40,001 - \$45,000	\$45,001 - \$50,000
2017	0	0	0	0	0	0	0
2018	0	0	0	0	0	0	0

Calendar Year	\$50,001 - \$55,000	\$55,001 - \$60,000	\$60,001 - \$65,000	\$65,001 - \$70,000	\$70,001 - \$75,000	\$75,000 and Over
2017	0	0	0	0	0	0
2018	0	0	0	0	0	0

A list of sources used to substantiate salary disclosures is available from the school. To obtain this information, please contact a local student support advisor.

Student's Initials:\_\_\_\_\_Date: \_\_\_\_\_

#### Initial only after you have had sufficient time to read and understand the information.

#### Cost of Educational Program

Total charges for the program for students completing on time in 2017: \$64,418 Total charges may be higher for students that do not complete on time.

Total charges for the program for students completing on time in 2018: \$65,818 Total charges may be higher for students that do not complete on time.

Student's Initials: \_\_\_\_\_ Date: \_\_\_\_\_



# **Federal Student Loan Debt**

Calendar Year(s)	Most recent three year cohort default rate, as reported by the United States Department of Education. <sup>1</sup>	The percentage of enrolled students in 2017/18 receiving federal student loans to pay for this program.	The percentage of graduates in 2017/18 who took out federal student loans to pay for this program.	The average amount of federal student loan debt of 2017/18 graduates who took out federal student loans at this institution.
2017	11.2%	60%	57%	\$49,534
2018	9.9%	60%	71%	\$40,570

<sup>1</sup>The percentage of students who defaulted on their federal student loans is called the Cohort Default Rate (CDR). It shows the percentage of this school's students who were more than 270 days (9 months) behind on their federal student loans within three years of when the first payment was due. This is the most recent CDR reported by the U.S. Department of Education.

Student's Initials: \_\_\_\_\_ Date:



This fact sheet is filed with the Bureau for Private Postsecondary Education. Regardless of any information you may have relating to completion rates, placement rates, starting salaries, or license exam passage rates, this fact sheet contains the information as calculated pursuant to state law.

Any questions a student may have regarding this fact sheet that have not been satisfactorily answered by the institution may be directed to the Bureau for Private Postsecondary Education at 2535 Capitol Oaks Drive, Suite 400, Sacramento, CA 95833, www.bppe.ca.gov, toll-free telephone number (888) 370-7589 or by fax (916) 263-1897.

My signature below certifies that I have read and understand this School Performance Fact Sheet. The School Performance Fact Sheet was reviewed and discussed with a school official prior to signing an enrollment agreement.

Student's Name (print)

**Student's Signature** 

Date

**Advisor's Signature** 

Date



## **Definitions**

- "Number of Students Who Began the Program" means the number of students who began a program who were scheduled to complete the program within 100% of the published program length within the reporting calendar year and excludes all students who cancelled during the cancellation period.
- "Students Available for Graduation" is the number of students who began the program minus the number of students who have died, been incarcerated, or been called to active military duty.
- "Number of On-time Graduates" is the number of students who completed the program within 100% of the published program length within the reporting calendar year.
- "On-time Completion Rate" is the number of on-time graduates divided by the number of students available for graduation.
- "150% Graduates" is the number of students who completed the program within 150% of the program length (includes on-time graduates).
- "150% Completion Rate" is the number of students who completed the program in the reported calendar year within 150% of the published program length, including on-time graduates, divided by the number of students available for graduation.
- "Graduates Available for Employment" means the number of graduates minus the number of graduates unavailable for employment.
- "Graduates Unavailable for Employment" means the graduates who, after graduation, die, become incarcerated, are called to active military duty, are international students that leave the United States or do not have a visa allowing employment in the United States, or are continuing their education in an accredited or bureau-approved postsecondary institution.
- "Graduates Employed in the Field" means graduates who beginning within six months after a student completes the applicable educational program are gainfully employed, whose employment has been reported, and for whom the institution has documented verification of employment. For occupations for which the state requires passing an examination, the six month period begins after the announcement of the examination results for the first examination available after a student completes an applicable educational program.



- "Placement Rate Employed in the Field" is calculated by dividing the number of graduates gainfully employed in the field by the number of graduates available for employment.
- "Number of Graduates Taking Exam" is the number of graduates who took the first available exam in the reported calendar year.
- "First Available Exam Date" is the date for the first available exam after a student completed a program.
- "Passage Rate" is calculated by dividing the number of graduates who passed the exam by the number of graduates who took the reported licensing exam.
- "Number Who Passed First Available Exam" is the number of graduates who took and passed the first available licensing exam after completing the program.
- "Salary" is as reported by graduate or graduate's employer.
- "No Salary Information Reported" is the number of graduates for whom, after making reasonable attempts, the school was not able to obtain salary information.
- "n/a" indicates that information is not available because either the program is too new or the information is not applicable to the program.



# STATE OF CALIFORNIA STUDENT'S RIGHT TO CANCEL

# A signed and dated copy of right to cancel must be attached to the enrollment agreement/graduate registration form of every California resident enrolling at DeVry University.

The Bureau for Private Postsecondary Education (BPPE) requires a full refund will be made to any student who cancels the enrollment agreement and obtains a refund of charges paid through attendance at the first class session, or the seventh day after enrollment, whichever is later.

DeVry's California Buyer's Right to Cancel policy allows students to cancel their enrollment agreement at any time prior to midnight of the tenth business day after signing an enrollment agreement, or through attendance at the first class session, whichever is later, for a return of all monies paid. The application fee will be refunded within 10 business days. To cancel enrollment, submit a signed and dated notice stating the applicant no longer wishes to enroll with the applicant's name and address (required to process the cancellation) to:

#### By mail:

DeVry University 1200 East Diehl Road Naperville, IL 60563 Attn: Customer Service

**By fax:** 630-574-1968

By email: DVUApplicationCancellations@devry.edu

My signature below certifies that I have read and understand the information contained in the California Student's Right to Cancel and that I have received an exact copy.

Student's Name (print)	Student's Signature	Date	
Advisor's Signature	Date		



Associate of Applied Science in Network Systems Administration

2.5 years with full-time enrollment8000 Jarvis Avenue, Suite 220Newark, CA 94560510-574-1200

www.devry.edu

# SCHOOL PERFORMANCE FACT SHEET: Calendar years 2017 & 2018

**On-Time Completion Rates (Graduation Rates)** (includes data for the two calendar years prior to reporting)

Calendar Year	Number of Students Who Began The Program	Students Available for Graduation	Number of On- Time Graduates	On-Time Completion Rate
2017	28	27	7	26%
2018	32	32	7	22%

Student's Initials: \_\_\_\_\_Date: \_\_\_\_



#### Job Placement Rates (includes data for the two calendar years prior to reporting)

Calendar Year	Number of Students Who Began Program	Number of Graduates	Graduates Available for Employment	Graduates Employed in the Field	Placement Rate % Employed in the Field
2017	28	7	7	0	0%
2018	32	7	7	0	0%

You may obtain from the institution a list of the employment positions determined to be in the field for which a student received education and training. For undergraduate programs, this information is found within the academic catalog accessible at <u>https://www.devry.edu/d/US\_Catalog.pdf</u>. For graduate programs, this information is found within the academic catalog accessible at <u>https://www.devry.edu/d/US\_Catalog.pdf</u>.

### **<u>Gainfully Employed Categories</u>** (includes data for the two calendar years prior to reporting)

Calendar Year	Graduates Employed in the Field 20-29 Hours per Week	Graduates Employed in the Field at Least 30 Hours Per Week	Total Graduates Employed in the Field
2017	0	0	0
2018	0	0	0

#### Part-Time vs. Full-Time Employment

# Single Position vs. Concurrent Aggregated Position

Calendar Year	Graduates Employed in the Field in a Single Position	Graduates Employed in the Field in Concurrent Aggregated Positions	Total Graduates Employed in the Field
2017	0	0	0
2018	0	0	0



# Self-Employed / Freelance Positions

Calendar Year	Graduates Employed who are Self-Employed or Working Freelance	Total Graduates Employed in the Field
2017	0	0
2018	0	0

# **Institutional Employment**

Calendar Year	Graduates Employed in the Field who are Employed by the Institution, an Employer owned by the Institution, or an employer who Shares Ownership with the Institution.	Total Graduates Employed in the Field
2017	0	0
2018	0	0

Student's Initials: \_\_\_\_\_ Date: \_\_\_\_

Initial only after you have had sufficient time to read and understand the information.

# License Examination Passage Rates (includes data for the two calendar years prior to reporting)

This program does not prepare students for a state licensure examination or this information is not available.

Calendar Year	Number of Graduates	Number of Students Taking Exam	Number Who Passed Exam	Number Who Failed Exam	Passage Rate
2017	n/a	n/a	n/a	n/a	n/a
2018	n/a	n/a	n/a	n/a	n/a

Student's Initials: \_\_\_\_\_ Date: \_\_\_\_\_



### Salary and Wage Information (includes data for the two calendar years prior to reporting)

Calendar Year	Graduates Available for Employment	Graduates Employed in Field	No Salary Information Reported
2017	7	0	0
2018	7	0	0

#### Annual Salary and Wages Reported for Graduates Employed in the Field

Calendar Year	\$1 - \$20,000	\$20,001 - \$25,000	\$25,001 - \$30,000	\$30,001 - \$35,000	\$35,001 - \$40,000	\$40,001 - \$45,000	\$45,001 - \$50,000
2017	0	0	0	0	0	0	0
2018	0	0	0	0	0	0	0

Calendar Year	\$50,001 - \$55,000	\$55,001 - \$60,000	\$60,001 - \$65,000	\$65,001 - \$70,000	\$70,001 - \$75,000	\$75,000 and Over
2017	0	0	0	0	0	0
2018	0	0	0	0	0	0

A list of sources used to substantiate salary disclosures is available from the school. To obtain this information, please contact a local student support advisor.

Student's Initials:\_\_\_\_\_Date: \_\_\_\_\_

#### Initial only after you have had sufficient time to read and understand the information.

#### Cost of Educational Program

Total charges for the program for students completing on time in 2017: \$35,309 Total charges may be higher for students that do not complete on time.

Total charges for the program for students completing on time in 2018: \$36,079 Total charges may be higher for students that do not complete on time.

Student's Initials: \_\_\_\_\_ Date: \_\_\_\_\_



# **Federal Student Loan Debt**

Calendar Year(s)	Most recent three year cohort default rate, as reported by the United States Department of Education. <sup>1</sup>	The percentage of enrolled students in 2017/18 receiving federal student loans to pay for this program.	The percentage of graduates in 2017/18 who took out federal student loans to pay for this program.	The average amount of federal student loan debt of 2017/18 graduates who took out federal student loans at this institution.
2017	11.2%	64%	67%	\$26,574
2018	9.9%	52%	60%	\$30,338

<sup>1</sup>The percentage of students who defaulted on their federal student loans is called the Cohort Default Rate (CDR). It shows the percentage of this school's students who were more than 270 days (9 months) behind on their federal student loans within three years of when the first payment was due. This is the most recent CDR reported by the U.S. Department of Education.

Student's Initials: \_\_\_\_\_ Date:



This fact sheet is filed with the Bureau for Private Postsecondary Education. Regardless of any information you may have relating to completion rates, placement rates, starting salaries, or license exam passage rates, this fact sheet contains the information as calculated pursuant to state law.

Any questions a student may have regarding this fact sheet that have not been satisfactorily answered by the institution may be directed to the Bureau for Private Postsecondary Education at 2535 Capitol Oaks Drive, Suite 400, Sacramento, CA 95833, www.bppe.ca.gov, toll-free telephone number (888) 370-7589 or by fax (916) 263-1897.

My signature below certifies that I have read and understand this School Performance Fact Sheet. The School Performance Fact Sheet was reviewed and discussed with a school official prior to signing an enrollment agreement.

Student's Name (print)

**Student's Signature** 

Date

**Advisor's Signature** 

Date



## **Definitions**

- "Number of Students Who Began the Program" means the number of students who began a program who were scheduled to complete the program within 100% of the published program length within the reporting calendar year and excludes all students who cancelled during the cancellation period.
- "Students Available for Graduation" is the number of students who began the program minus the number of students who have died, been incarcerated, or been called to active military duty.
- "Number of On-time Graduates" is the number of students who completed the program within 100% of the published program length within the reporting calendar year.
- "On-time Completion Rate" is the number of on-time graduates divided by the number of students available for graduation.
- "150% Graduates" is the number of students who completed the program within 150% of the program length (includes on-time graduates).
- "150% Completion Rate" is the number of students who completed the program in the reported calendar year within 150% of the published program length, including on-time graduates, divided by the number of students available for graduation.
- "Graduates Available for Employment" means the number of graduates minus the number of graduates unavailable for employment.
- "Graduates Unavailable for Employment" means the graduates who, after graduation, die, become incarcerated, are called to active military duty, are international students that leave the United States or do not have a visa allowing employment in the United States, or are continuing their education in an accredited or bureau-approved postsecondary institution.
- "Graduates Employed in the Field" means graduates who beginning within six months after a student completes the applicable educational program are gainfully employed, whose employment has been reported, and for whom the institution has documented verification of employment. For occupations for which the state requires passing an examination, the six month period begins after the announcement of the examination results for the first examination available after a student completes an applicable educational program.



- "Placement Rate Employed in the Field" is calculated by dividing the number of graduates gainfully employed in the field by the number of graduates available for employment.
- "Number of Graduates Taking Exam" is the number of graduates who took the first available exam in the reported calendar year.
- "First Available Exam Date" is the date for the first available exam after a student completed a program.
- "Passage Rate" is calculated by dividing the number of graduates who passed the exam by the number of graduates who took the reported licensing exam.
- "Number Who Passed First Available Exam" is the number of graduates who took and passed the first available licensing exam after completing the program.
- "Salary" is as reported by graduate or graduate's employer.
- "No Salary Information Reported" is the number of graduates for whom, after making reasonable attempts, the school was not able to obtain salary information.
- "n/a" indicates that information is not available because either the program is too new or the information is not applicable to the program.



# STATE OF CALIFORNIA STUDENT'S RIGHT TO CANCEL

# A signed and dated copy of right to cancel must be attached to the enrollment agreement/graduate registration form of every California resident enrolling at DeVry University.

The Bureau for Private Postsecondary Education (BPPE) requires a full refund will be made to any student who cancels the enrollment agreement and obtains a refund of charges paid through attendance at the first class session, or the seventh day after enrollment, whichever is later.

DeVry's California Buyer's Right to Cancel policy allows students to cancel their enrollment agreement at any time prior to midnight of the tenth business day after signing an enrollment agreement, or through attendance at the first class session, whichever is later, for a return of all monies paid. The application fee will be refunded within 10 business days. To cancel enrollment, submit a signed and dated notice stating the applicant no longer wishes to enroll with the applicant's name and address (required to process the cancellation) to:

#### By mail:


DeVry University 1200 East Diehl Road Naperville, IL 60563 Attn: Customer Service

**By fax:** 630-574-1968

By email: DVUApplicationCancellations@devry.edu

My signature below certifies that I have read and understand the information contained in the California Student's Right to Cancel and that I have received an exact copy.

Student's Name (print)	Student's Signature	Date	
Advisor's Signature	Date		



Associate of Applied Science in Business

2 years with full-time enrollment 2970 E. Inland Empire Blvd., Suite 100 Ontario, CA 91764 909-622-8866

www.devry.edu

# SCHOOL PERFORMANCE FACT SHEET: Calendar years 2017 & 2018

**On-Time Completion Rates (Graduation Rates)** (includes data for the two calendar years prior to reporting)

Calendar Year	Number of Students Who Began The Program	Students Available for Graduation	Number of On- Time Graduates	On-Time Completion Rate
2017	n/a	n/a	n/a	n/a
2018	n/a	n/a	n/a	n/a

Student's Initials: \_\_\_\_\_ Date: \_\_\_\_

Initial only after you have had sufficient time to read and understand the information.

This program is new. Therefore, the number of students who graduate, the number of students who are placed, or the starting salary you can earn after finishing the educational program are unknown at this time. Information regarding general salary and placement statistics may be available from government sources or from the institution, but is not equivalent to actual performance data.

This program was approved by the Bureau on	10/23/2017
Two full years of data for this program will be available as of	12/1/2021



#### Job Placement Rates (includes data for the two calendar years prior to reporting)

Calendar Year	Number of Students Who Began Program	Number of Graduates	Graduates Available for Employment	Graduates Employed in the Field	Placement Rate % Employed in the Field
2017	n/a	n/a	n/a	n/a	n/a
2018	n/a	n/a	n/a	n/a	n/a

You may obtain from the institution a list of the employment positions determined to be in the field for which a student received education and training. For undergraduate programs, this information is found within the academic catalog accessible at <a href="https://www.devry.edu/d/US">https://www.devry.edu/d/US</a> Catalog.pdf. For graduate programs, this information is found within the academic catalog accessible at <a href="https://www.devry.edu/d/US">https://www.devry.edu/d/US</a> Catalog.pdf. For graduate programs, this information is found within the academic catalog accessible at <a href="https://www.devry.edu/d/US">https://www.devry.edu/d/US</a> Catalog.pdf.

### **<u>Gainfully Employed Categories</u>** (includes data for the two calendar years prior to reporting)

Calendar Year	Graduates Employed in the Field 20-29 Hours per Week	Graduates Employed in the Field at Least 30 Hours Per Week	Total Graduates Employed in the Field
2017	n/a	n/a	n/a
2018	n/a	n/a	n/a

#### Part-Time vs. Full-Time Employment

# Single Position vs. Concurrent Aggregated Position

Calendar Year	Graduates Employed in the Field in a Single Position	Graduates Employed in the Field in Concurrent Aggregated Positions	Total Graduates Employed in the Field
2017	n/a	n/a	n/a
2018	n/a	n/a	n/a



# Self-Employed / Freelance Positions

Calendar Year	Graduates Employed who are Self-Employed or Working Freelance	Total Graduates Employed in the Field
2017	n/a	n/a
2018	n/a	n/a

# **Institutional Employment**

Calendar Year	Graduates Employed in the Field who are Employed by the Institution, an Employer owned by the Institution, or an employer who Shares Ownership with the Institution.	Total Graduates Employed in the Field
2017	n/a	n/a
2018	n/a	n/a

Student's Initials: \_\_\_\_\_ Date: \_\_\_\_

Initial only after you have had sufficient time to read and understand the information.

# License Examination Passage Rates (includes data for the two calendar years prior to reporting)

This program does not prepare students for a state licensure examination or this information is not available.

Calendar Year	Number of Graduates	Number of Students Taking Exam	Number Who Passed Exam	Number Who Failed Exam	Passage Rate
2017	n/a	n/a	n/a	n/a	n/a
2018	n/a	n/a	n/a	n/a	n/a

Student's Initials: \_\_\_\_\_ Date: \_\_\_\_\_



### Salary and Wage Information (includes data for the two calendar years prior to reporting)

Calendar Year	Graduates Available for Employment	Graduates Employed in Field	No Salary Information Reported
2017	n/a	n/a	n/a
2018	n/a	n/a	n/a

#### Annual Salary and Wages Reported for Graduates Employed in the Field

Calendar Year	\$1 - \$20,000	\$20,001 - \$25,000	\$25,001 - \$30,000	\$30,001 - \$35,000	\$35,001 - \$40,000	\$40,001 - \$45,000	\$45,001 - \$50,000
2017	n/a	n/a	n/a	n/a	n/a	n/a	n/a
2018	n/a	n/a	n/a	n/a	n/a	n/a	n/a

Calendar Year	\$50,001 - \$55,000	\$55,001 - \$60,000	\$60,001 - \$65,000	\$65,001 - \$70,000	\$70,001 - \$75,000	\$75,000 and Over
2017	n/a	n/a	n/a	n/a	n/a	n/a
2018	n/a	n/a	n/a	n/a	n/a	n/a

A list of sources used to substantiate salary disclosures is available from the school. To obtain this information, please contact a local student support advisor.

Student's Initials:\_\_\_\_\_Date: \_\_\_\_\_

#### Initial only after you have had sufficient time to read and understand the information.

#### Cost of Educational Program

Total charges for the program for students completing on time in 2017: \$31,897 Total charges may be higher for students that do not complete on time.

Total charges for the program for students completing on time in 2018: \$32,507 Total charges may be higher for students that do not complete on time.

Student's Initials: \_\_\_\_\_ Date: \_\_\_\_\_



# **Federal Student Loan Debt**

Calendar Year(s)	Most recent three year cohort default rate, as reported by the United States Department of Education. <sup>1</sup>	The percentage of enrolled students in 2017/18 receiving federal student loans to pay for this program.	The percentage of graduates in 2017/18 who took out federal student loans to pay for this program.	The average amount of federal student loan debt of 2017/18 graduates who took out federal student loans at this institution.
2017	11.2%	0%	n/a	n/a
2018	9.9%	44%	n/a	n/a

<sup>1</sup>The percentage of students who defaulted on their federal student loans is called the Cohort Default Rate (CDR). It shows the percentage of this school's students who were more than 270 days (9 months) behind on their federal student loans within three years of when the first payment was due. This is the most recent CDR reported by the U.S. Department of Education.

Student's Initials: \_\_\_\_\_ Date:



This fact sheet is filed with the Bureau for Private Postsecondary Education. Regardless of any information you may have relating to completion rates, placement rates, starting salaries, or license exam passage rates, this fact sheet contains the information as calculated pursuant to state law.

Any questions a student may have regarding this fact sheet that have not been satisfactorily answered by the institution may be directed to the Bureau for Private Postsecondary Education at 2535 Capitol Oaks Drive, Suite 400, Sacramento, CA 95833, www.bppe.ca.gov, toll-free telephone number (888) 370-7589 or by fax (916) 263-1897.

My signature below certifies that I have read and understand this School Performance Fact Sheet. The School Performance Fact Sheet was reviewed and discussed with a school official prior to signing an enrollment agreement.

Student's Name (print)

**Student's Signature** 

Date

**Advisor's Signature** 

Date



## **Definitions**

- "Number of Students Who Began the Program" means the number of students who began a program who were scheduled to complete the program within 100% of the published program length within the reporting calendar year and excludes all students who cancelled during the cancellation period.
- "Students Available for Graduation" is the number of students who began the program minus the number of students who have died, been incarcerated, or been called to active military duty.
- "Number of On-time Graduates" is the number of students who completed the program within 100% of the published program length within the reporting calendar year.
- "On-time Completion Rate" is the number of on-time graduates divided by the number of students available for graduation.
- "150% Graduates" is the number of students who completed the program within 150% of the program length (includes on-time graduates).
- "150% Completion Rate" is the number of students who completed the program in the reported calendar year within 150% of the published program length, including on-time graduates, divided by the number of students available for graduation.
- "Graduates Available for Employment" means the number of graduates minus the number of graduates unavailable for employment.
- "Graduates Unavailable for Employment" means the graduates who, after graduation, die, become incarcerated, are called to active military duty, are international students that leave the United States or do not have a visa allowing employment in the United States, or are continuing their education in an accredited or bureau-approved postsecondary institution.
- "Graduates Employed in the Field" means graduates who beginning within six months after a student completes the applicable educational program are gainfully employed, whose employment has been reported, and for whom the institution has documented verification of employment. For occupations for which the state requires passing an examination, the six month period begins after the announcement of the examination results for the first examination available after a student completes an applicable educational program.



- "Placement Rate Employed in the Field" is calculated by dividing the number of graduates gainfully employed in the field by the number of graduates available for employment.
- "Number of Graduates Taking Exam" is the number of graduates who took the first available exam in the reported calendar year.
- "First Available Exam Date" is the date for the first available exam after a student completed a program.
- "Passage Rate" is calculated by dividing the number of graduates who passed the exam by the number of graduates who took the reported licensing exam.
- "Number Who Passed First Available Exam" is the number of graduates who took and passed the first available licensing exam after completing the program.
- "Salary" is as reported by graduate or graduate's employer.
- "No Salary Information Reported" is the number of graduates for whom, after making reasonable attempts, the school was not able to obtain salary information.
- "n/a" indicates that information is not available because either the program is too new or the information is not applicable to the program.



# STATE OF CALIFORNIA STUDENT'S RIGHT TO CANCEL

# A signed and dated copy of right to cancel must be attached to the enrollment agreement/graduate registration form of every California resident enrolling at DeVry University.

The Bureau for Private Postsecondary Education (BPPE) requires a full refund will be made to any student who cancels the enrollment agreement and obtains a refund of charges paid through attendance at the first class session, or the seventh day after enrollment, whichever is later.

DeVry's California Buyer's Right to Cancel policy allows students to cancel their enrollment agreement at any time prior to midnight of the tenth business day after signing an enrollment agreement, or through attendance at the first class session, whichever is later, for a return of all monies paid. The application fee will be refunded within 10 business days. To cancel enrollment, submit a signed and dated notice stating the applicant no longer wishes to enroll with the applicant's name and address (required to process the cancellation) to:

#### By mail:

DeVry University 1200 East Diehl Road Naperville, IL 60563 Attn: Customer Service

**By fax:** 630-574-1968

By email: DVUApplicationCancellations@devry.edu

My signature below certifies that I have read and understand the information contained in the California Student's Right to Cancel and that I have received an exact copy.

Student's Name (print)	Student's Signature	Date	
Advisor's Signature	Date		



Associate of Applied Science in Information Technology and Networking

2 years with full-time enrollment
2970 E. Inland Empire Blvd., Suite 100
Ontario, CA 91764
909-622-8866

www.devry.edu

# SCHOOL PERFORMANCE FACT SHEET: Calendar years 2017 & 2018

**On-Time Completion Rates (Graduation Rates)** (includes data for the two calendar years prior to reporting)

Calendar Year	Number of Students Who Began The Program	Students Available for Graduation	Number of On- Time Graduates	On-Time Completion Rate
2017	n/a	n/a	n/a	n/a
2018	n/a	n/a	n/a	n/a

Student's Initials:\_\_\_\_\_Date: \_\_\_\_

Initial only after you have had sufficient time to read and understand the information.

This program is new. Therefore, the number of students who graduate, the number of students who are placed, or the starting salary you can earn after finishing the educational program are unknown at this time. Information regarding general salary and placement statistics may be available from government sources or from the institution, but is not equivalent to actual performance data.

This program was approved by the Bureau on	1/7/2019
Two full years of data for this program will be available as of	12/1/2023



#### Job Placement Rates (includes data for the two calendar years prior to reporting)

Calendar Year	Number of Students Who Began Program	Number of Graduates	Graduates Available for Employment	Graduates Employed in the Field	Placement Rate % Employed in the Field
2017	n/a	n/a	n/a	n/a	n/a
2018	n/a	n/a	n/a	n/a	n/a

You may obtain from the institution a list of the employment positions determined to be in the field for which a student received education and training. For undergraduate programs, this information is found within the academic catalog accessible at <a href="https://www.devry.edu/d/US">https://www.devry.edu/d/US</a> Catalog.pdf. For graduate programs, this information is found within the academic catalog accessible at <a href="https://www.devry.edu/d/US">https://www.devry.edu/d/US</a> Catalog.pdf. For graduate programs, this information is found within the academic catalog accessible at <a href="https://www.devry.edu/d/US">https://www.devry.edu/d/US</a> Catalog.pdf.

### **<u>Gainfully Employed Categories</u>** (includes data for the two calendar years prior to reporting)

Calendar Year	Graduates Employed in the Field 20-29 Hours per WeekGraduates Employed in the Field at Least 30 Hours Per Week		Total Graduates Employed in the Field	
2017	n/a	n/a	n/a	
2018	n/a	n/a	n/a	

#### Part-Time vs. Full-Time Employment

# Single Position vs. Concurrent Aggregated Position

Calendar Year	Graduates Employed in the Field in a Single Position	Graduates Employed in the Field in Concurrent Aggregated Positions	Total Graduates Employed in the Field
2017	n/a	n/a	n/a
2018	n/a	n/a	n/a



# Self-Employed / Freelance Positions

Calendar Year	Graduates Employed who are Self-Employed or Working Freelance	Total Graduates Employed in the Field	
2017	n/a	n/a	
2018	n/a	n/a	

# **Institutional Employment**

Calendar Year	Graduates Employed in the Field who are Employed by the Institution, an Employer owned by the Institution, or an employer who Shares Ownership with the Institution.	Total Graduates Employed in the Field
2017	n/a	n/a
2018	n/a	n/a

Student's Initials: \_\_\_\_\_ Date: \_\_\_\_

Initial only after you have had sufficient time to read and understand the information.

# License Examination Passage Rates (includes data for the two calendar years prior to reporting)

This program does not prepare students for a state licensure examination or this information is not available.

Calendar Year	Number of Graduates	Number of Students Taking Exam	Number Who Passed Exam	Number Who Failed Exam	Passage Rate
2017	n/a	n/a	n/a	n/a	n/a
2018	n/a	n/a	n/a	n/a	n/a

Student's Initials: \_\_\_\_\_ Date: \_\_\_\_\_



### Salary and Wage Information (includes data for the two calendar years prior to reporting)

Calendar Year	Graduates Available for Employment	Graduates Employed in Field	No Salary Information Reported	
2017	n/a	n/a	n/a	
2018	n/a	n/a	n/a	

#### Annual Salary and Wages Reported for Graduates Employed in the Field

Calendar Year	\$1 - \$20,000	\$20,001 - \$25,000	\$25,001 - \$30,000	\$30,001 - \$35,000	\$35,001 - \$40,000	\$40,001 - \$45,000	\$45,001 - \$50,000
2017	n/a	n/a	n/a	n/a	n/a	n/a	n/a
2018	n/a	n/a	n/a	n/a	n/a	n/a	n/a

Calendar Year	\$50,001 - \$55,000	\$55,001 - \$60,000	\$60,001 - \$65,000	\$65,001 - \$70,000	\$70,001 - \$75,000	\$75,000 and Over
2017	n/a	n/a	n/a	n/a	n/a	n/a
2018	n/a	n/a	n/a	n/a	n/a	n/a

A list of sources used to substantiate salary disclosures is available from the school. To obtain this information, please contact a local student support advisor.

Student's Initials:\_\_\_\_\_Date: \_\_\_\_\_

#### Initial only after you have had sufficient time to read and understand the information.

#### Cost of Educational Program

Total charges for the program for students completing on time in 2017: n/a Total charges may be higher for students that do not complete on time.

Total charges for the program for students completing on time in 2018: \$34,100 Total charges may be higher for students that do not complete on time.

Student's Initials: \_\_\_\_\_ Date: \_\_\_\_\_



# **Federal Student Loan Debt**

Calendar Year(s)	Most recent three year cohort default rate, as reported by the United States Department of Education. <sup>1</sup>	The percentage of enrolled students in 2017/18 receiving federal student loans to pay for this program.	The percentage of graduates in 2017/18 who took out federal student loans to pay for this program.	The average amount of federal student loan debt of 2017/18 graduates who took out federal student loans at this
				institution.
2017	11.2%	0%	n/a	n/a

<sup>1</sup>The percentage of students who defaulted on their federal student loans is called the Cohort Default Rate (CDR). It shows the percentage of this school's students who were more than 270 days (9 months) behind on their federal student loans within three years of when the first payment was due. This is the most recent CDR reported by the U.S. Department of Education.

Student's Initials: \_\_\_\_\_ Date:



This fact sheet is filed with the Bureau for Private Postsecondary Education. Regardless of any information you may have relating to completion rates, placement rates, starting salaries, or license exam passage rates, this fact sheet contains the information as calculated pursuant to state law.

Any questions a student may have regarding this fact sheet that have not been satisfactorily answered by the institution may be directed to the Bureau for Private Postsecondary Education at 2535 Capitol Oaks Drive, Suite 400, Sacramento, CA 95833, www.bppe.ca.gov, toll-free telephone number (888) 370-7589 or by fax (916) 263-1897.

My signature below certifies that I have read and understand this School Performance Fact Sheet. The School Performance Fact Sheet was reviewed and discussed with a school official prior to signing an enrollment agreement.

Student's Name (print)

**Student's Signature** 

Date

**Advisor's Signature** 

Date



## **Definitions**

- "Number of Students Who Began the Program" means the number of students who began a program who were scheduled to complete the program within 100% of the published program length within the reporting calendar year and excludes all students who cancelled during the cancellation period.
- "Students Available for Graduation" is the number of students who began the program minus the number of students who have died, been incarcerated, or been called to active military duty.
- "Number of On-time Graduates" is the number of students who completed the program within 100% of the published program length within the reporting calendar year.
- "On-time Completion Rate" is the number of on-time graduates divided by the number of students available for graduation.
- "150% Graduates" is the number of students who completed the program within 150% of the program length (includes on-time graduates).
- "150% Completion Rate" is the number of students who completed the program in the reported calendar year within 150% of the published program length, including on-time graduates, divided by the number of students available for graduation.
- "Graduates Available for Employment" means the number of graduates minus the number of graduates unavailable for employment.
- "Graduates Unavailable for Employment" means the graduates who, after graduation, die, become incarcerated, are called to active military duty, are international students that leave the United States or do not have a visa allowing employment in the United States, or are continuing their education in an accredited or bureau-approved postsecondary institution.
- "Graduates Employed in the Field" means graduates who beginning within six months after a student completes the applicable educational program are gainfully employed, whose employment has been reported, and for whom the institution has documented verification of employment. For occupations for which the state requires passing an examination, the six month period begins after the announcement of the examination results for the first examination available after a student completes an applicable educational program.



- "Placement Rate Employed in the Field" is calculated by dividing the number of graduates gainfully employed in the field by the number of graduates available for employment.
- "Number of Graduates Taking Exam" is the number of graduates who took the first available exam in the reported calendar year.
- "First Available Exam Date" is the date for the first available exam after a student completed a program.
- "Passage Rate" is calculated by dividing the number of graduates who passed the exam by the number of graduates who took the reported licensing exam.
- "Number Who Passed First Available Exam" is the number of graduates who took and passed the first available licensing exam after completing the program.
- "Salary" is as reported by graduate or graduate's employer.
- "No Salary Information Reported" is the number of graduates for whom, after making reasonable attempts, the school was not able to obtain salary information.
- "n/a" indicates that information is not available because either the program is too new or the information is not applicable to the program.



# STATE OF CALIFORNIA STUDENT'S RIGHT TO CANCEL

# A signed and dated copy of right to cancel must be attached to the enrollment agreement/graduate registration form of every California resident enrolling at DeVry University.

The Bureau for Private Postsecondary Education (BPPE) requires a full refund will be made to any student who cancels the enrollment agreement and obtains a refund of charges paid through attendance at the first class session, or the seventh day after enrollment, whichever is later.

DeVry's California Buyer's Right to Cancel policy allows students to cancel their enrollment agreement at any time prior to midnight of the tenth business day after signing an enrollment agreement, or through attendance at the first class session, whichever is later, for a return of all monies paid. The application fee will be refunded within 10 business days. To cancel enrollment, submit a signed and dated notice stating the applicant no longer wishes to enroll with the applicant's name and address (required to process the cancellation) to:

#### By mail:

DeVry University 1200 East Diehl Road Naperville, IL 60563 Attn: Customer Service

**By fax:** 630-574-1968

By email: DVUApplicationCancellations@devry.edu

My signature below certifies that I have read and understand the information contained in the California Student's Right to Cancel and that I have received an exact copy.

Student's Name (print)	Student's Signature	Date	
Advisor's Signature	Date		



Bachelor of Science in Computer Information Systems

4 years with full-time enrollment 2970 E. Inland Empire Blvd., Suite 100 Ontario, CA 91764 909-622-8866

www.devry.edu

# SCHOOL PERFORMANCE FACT SHEET: Calendar years 2017 & 2018

**On-Time Completion Rates (Graduation Rates)** (includes data for the two calendar years prior to reporting)

Calendar Year	Number of Students Who Began The Program	Students Available for Graduation	Number of On- Time Graduates	On-Time Completion Rate
2017	216	216	34	16%
2018	155	154	33	21%

Student's Initials: \_\_\_\_\_ Date: \_\_\_\_



Calendar Year	Number of Students Who Began Program	Number of Graduates	Graduates Available for Employment	Graduates Employed in the Field	Placement Rate % Employed in the Field
2017	216	34	34	0	0%
2018	155	33	33	0	0%

Job Placement Rates (includes data for the two calendar years prior to reporting)

You may obtain from the institution a list of the employment positions determined to be in the field for which a student received education and training. For undergraduate programs, this information is found within the academic catalog accessible at <a href="https://www.devry.edu/d/US">https://www.devry.edu/d/US</a> Catalog.pdf. For graduate programs, this information is found within the academic catalog accessible at <a href="https://www.devry.edu/d/US">https://www.devry.edu/d/US</a> Catalog.pdf. For graduate programs, this information is found within the academic catalog accessible at <a href="https://www.devry.edu/d/US">https://www.devry.edu/d/US</a> Catalog.pdf.

#### **<u>Gainfully Employed Categories</u>** (includes data for the two calendar years prior to reporting)

Calendar Year	Graduates Employed in the Field 20-29 Hours per Week	Graduates Employed in the Field at Least 30 Hours Per Week	Total Graduates Employed in the Field
2017	0	0	0
2018	0	0	0

Part-Time vs. Full-Time Employment

# Single Position vs. Concurrent Aggregated Position

Calendar Year	Graduates Employed in the Field in a Single Position	Graduates Employed in the Field in Concurrent Aggregated Positions	Total Graduates Employed in the Field
2017	0	0	0
2018	0	0	0



# Self-Employed / Freelance Positions

Calendar Year	Graduates Employed who are Self-Employed or Working Freelance	Total Graduates Employed in the Field
2017	0	0
2018	0	0

# **Institutional Employment**

Calendar Year	Graduates Employed in the Field who are Employed by the Institution, an Employer owned by the Institution, or an employer who Shares Ownership with the Institution.	Total Graduates Employed in the Field
2017	0	0
2018	0	0

Student's Initials: \_\_\_\_\_ Date: \_\_\_\_

Initial only after you have had sufficient time to read and understand the information.

# License Examination Passage Rates (includes data for the two calendar years prior to reporting)

This program does not prepare students for a state licensure examination or this information is not available.

Calendar Year	Number of Graduates	Number of Students Taking Exam	Number Who Passed Exam	Number Who Failed Exam	Passage Rate
2017	n/a	n/a	n/a	n/a	n/a
2018	n/a	n/a	n/a	n/a	n/a

Student's Initials: \_\_\_\_\_ Date: \_\_\_\_\_



#### Salary and Wage Information (includes data for the two calendar years prior to reporting)

Calendar Year	Graduates Available for Employment	Graduates Employed in Field	No Salary Information Reported
2017	34	0	0
2018	33	0	0

#### Annual Salary and Wages Reported for Graduates Employed in the Field

Calendar Year	\$1 - \$20,000	\$20,001 - \$25,000	\$25,001 - \$30,000	\$30,001 - \$35,000	\$35,001 - \$40,000	\$40,001 - \$45,000	\$45,001 - \$50,000
2017	0	0	0	0	0	0	0
2018	0	0	0	0	0	0	0

Calendar Year	\$50,001 - \$55,000	\$55,001 - \$60,000	\$60,001 - \$65,000	\$65,001 - \$70,000	\$70,001 - \$75,000	\$75,000 and Over
2017	0	0	0	0	0	0
2018	0	0	0	0	0	0

A list of sources used to substantiate salary disclosures is available from the school. To obtain this information, please contact a local student support advisor.

Student's Initials:\_\_\_\_\_Date: \_\_\_\_\_

#### Initial only after you have had sufficient time to read and understand the information.

#### Cost of Educational Program

Total charges for the program for students completing on time in 2017: \$64,418 Total charges may be higher for students that do not complete on time.

Total charges for the program for students completing on time in 2018: \$65,818 Total charges may be higher for students that do not complete on time.

Student's Initials: \_\_\_\_\_ Date: \_\_\_\_\_



# **Federal Student Loan Debt**

Calendar Year(s)	Most recent three year cohort default rate, as reported by the United States Department of Education. <sup>1</sup>	The percentage of enrolled students in 2017/18 receiving federal student loans to pay for this program.	The percentage of graduates in 2017/18 who took out federal student loans to pay for this program.	The average amount of federal student loan debt of 2017/18 graduates who took out federal student loans at this institution.
2017	11.2%	67%	79%	\$46,170
2018	9.9%	64%	62%	\$38,071

<sup>1</sup>The percentage of students who defaulted on their federal student loans is called the Cohort Default Rate (CDR). It shows the percentage of this school's students who were more than 270 days (9 months) behind on their federal student loans within three years of when the first payment was due. This is the most recent CDR reported by the U.S. Department of Education.

Student's Initials: \_\_\_\_\_ Date:



This fact sheet is filed with the Bureau for Private Postsecondary Education. Regardless of any information you may have relating to completion rates, placement rates, starting salaries, or license exam passage rates, this fact sheet contains the information as calculated pursuant to state law.

Any questions a student may have regarding this fact sheet that have not been satisfactorily answered by the institution may be directed to the Bureau for Private Postsecondary Education at 2535 Capitol Oaks Drive, Suite 400, Sacramento, CA 95833, www.bppe.ca.gov, toll-free telephone number (888) 370-7589 or by fax (916) 263-1897.

My signature below certifies that I have read and understand this School Performance Fact Sheet. The School Performance Fact Sheet was reviewed and discussed with a school official prior to signing an enrollment agreement.

Student's Name (print)

**Student's Signature** 

Date

**Advisor's Signature** 

Date



## **Definitions**

- "Number of Students Who Began the Program" means the number of students who began a program who were scheduled to complete the program within 100% of the published program length within the reporting calendar year and excludes all students who cancelled during the cancellation period.
- "Students Available for Graduation" is the number of students who began the program minus the number of students who have died, been incarcerated, or been called to active military duty.
- "Number of On-time Graduates" is the number of students who completed the program within 100% of the published program length within the reporting calendar year.
- "On-time Completion Rate" is the number of on-time graduates divided by the number of students available for graduation.
- "150% Graduates" is the number of students who completed the program within 150% of the program length (includes on-time graduates).
- "150% Completion Rate" is the number of students who completed the program in the reported calendar year within 150% of the published program length, including on-time graduates, divided by the number of students available for graduation.
- "Graduates Available for Employment" means the number of graduates minus the number of graduates unavailable for employment.
- "Graduates Unavailable for Employment" means the graduates who, after graduation, die, become incarcerated, are called to active military duty, are international students that leave the United States or do not have a visa allowing employment in the United States, or are continuing their education in an accredited or bureau-approved postsecondary institution.
- "Graduates Employed in the Field" means graduates who beginning within six months after a student completes the applicable educational program are gainfully employed, whose employment has been reported, and for whom the institution has documented verification of employment. For occupations for which the state requires passing an examination, the six month period begins after the announcement of the examination results for the first examination available after a student completes an applicable educational program.



- "Placement Rate Employed in the Field" is calculated by dividing the number of graduates gainfully employed in the field by the number of graduates available for employment.
- "Number of Graduates Taking Exam" is the number of graduates who took the first available exam in the reported calendar year.
- "First Available Exam Date" is the date for the first available exam after a student completed a program.
- "Passage Rate" is calculated by dividing the number of graduates who passed the exam by the number of graduates who took the reported licensing exam.
- "Number Who Passed First Available Exam" is the number of graduates who took and passed the first available licensing exam after completing the program.
- "Salary" is as reported by graduate or graduate's employer.
- "No Salary Information Reported" is the number of graduates for whom, after making reasonable attempts, the school was not able to obtain salary information.
- "n/a" indicates that information is not available because either the program is too new or the information is not applicable to the program.



# STATE OF CALIFORNIA STUDENT'S RIGHT TO CANCEL

# A signed and dated copy of right to cancel must be attached to the enrollment agreement/graduate registration form of every California resident enrolling at DeVry University.

The Bureau for Private Postsecondary Education (BPPE) requires a full refund will be made to any student who cancels the enrollment agreement and obtains a refund of charges paid through attendance at the first class session, or the seventh day after enrollment, whichever is later.

DeVry's California Buyer's Right to Cancel policy allows students to cancel their enrollment agreement at any time prior to midnight of the tenth business day after signing an enrollment agreement, or through attendance at the first class session, whichever is later, for a return of all monies paid. The application fee will be refunded within 10 business days. To cancel enrollment, submit a signed and dated notice stating the applicant no longer wishes to enroll with the applicant's name and address (required to process the cancellation) to:

#### By mail:

DeVry University 1200 East Diehl Road Naperville, IL 60563 Attn: Customer Service

**By fax:** 630-574-1968

By email: DVUApplicationCancellations@devry.edu

My signature below certifies that I have read and understand the information contained in the California Student's Right to Cancel and that I have received an exact copy.

Student's Name (print)	Student's Signature	Date	
Advisor's Signature	Date		



Bachelor of Science in Information Technology and Networking

4 years with full-time enrollment2970 E. Inland Empire Blvd., Suite 100Ontario, CA 91764909-622-8866

www.devry.edu

# SCHOOL PERFORMANCE FACT SHEET: Calendar years 2017 & 2018

**On-Time Completion Rates (Graduation Rates)** (includes data for the two calendar years prior to reporting)

Calendar Year	Number of Students Who Began The Program	Students Available for Graduation	Number of On- Time Graduates	On-Time Completion Rate
2017	n/a	n/a	n/a	n/a
2018	n/a	n/a	n/a	n/a

Student's Initials: \_\_\_\_\_ Date: \_\_\_\_

Initial only after you have had sufficient time to read and understand the information.

This program is new. Therefore, the number of students who graduate, the number of students who are placed, or the starting salary you can earn after finishing the educational program are unknown at this time. Information regarding general salary and placement statistics may be available from government sources or from the institution, but is not equivalent to actual performance data.

This program was approved by the Bureau on	1/7/2019
Two full years of data for this program will be available as of	12/1/2023



#### Job Placement Rates (includes data for the two calendar years prior to reporting)

Calendar Year	Number of Students Who Began Program	Number of Graduates	Graduates Available for Employment	Graduates Employed in the Field	Placement Rate % Employed in the Field
2017	n/a	n/a	n/a	n/a	n/a
2018	n/a	n/a	n/a	n/a	n/a

You may obtain from the institution a list of the employment positions determined to be in the field for which a student received education and training. For undergraduate programs, this information is found within the academic catalog accessible at <a href="https://www.devry.edu/d/US">https://www.devry.edu/d/US</a> Catalog.pdf. For graduate programs, this information is found within the academic catalog accessible at <a href="https://www.devry.edu/d/US">https://www.devry.edu/d/US</a> Catalog.pdf. For graduate programs, this information is found within the academic catalog accessible at <a href="https://www.devry.edu/d/US">https://www.devry.edu/d/US</a> Catalog.pdf.

### **<u>Gainfully Employed Categories</u>** (includes data for the two calendar years prior to reporting)

Calendar Year	Graduates Employed in the Field 20-29 Hours per Week	Graduates Employed in the Field at Least 30 Hours Per Week	Total Graduates Employed in the Field
2017	n/a	n/a	n/a
2018	n/a	n/a	n/a

#### Part-Time vs. Full-Time Employment

# Single Position vs. Concurrent Aggregated Position

Calendar Year	Graduates Employed in the Field in a Single Position	Graduates Employed in the Field in Concurrent Aggregated Positions	Total Graduates Employed in the Field
2017	n/a	n/a	n/a
2018	n/a	n/a	n/a



# Self-Employed / Freelance Positions

Calendar Year	Graduates Employed who are Self-Employed or Working Freelance	Total Graduates Employed in the Field
2017	n/a	n/a
2018	n/a	n/a

# **Institutional Employment**

Calendar Year	Graduates Employed in the Field who are Employed by the Institution, an Employer owned by the Institution, or an employer who Shares Ownership with the Institution.	Total Graduates Employed in the Field
2017	n/a	n/a
2018	n/a	n/a

Student's Initials: \_\_\_\_\_ Date: \_\_\_\_

Initial only after you have had sufficient time to read and understand the information.

# License Examination Passage Rates (includes data for the two calendar years prior to reporting)

This program does not prepare students for a state licensure examination or this information is not available.

Calendar Year	Number of Graduates	Number of Students Taking Exam	Number Who Passed Exam	Number Who Failed Exam	Passage Rate
2017	n/a	n/a	n/a	n/a	n/a
2018	n/a	n/a	n/a	n/a	n/a

Student's Initials: \_\_\_\_\_ Date: \_\_\_\_\_



### Salary and Wage Information (includes data for the two calendar years prior to reporting)

Calendar Year	Graduates Available for Employment		
2017	n/a	n/a	n/a
2018	n/a	n/a	n/a

#### Annual Salary and Wages Reported for Graduates Employed in the Field

Calendar Year	\$1 - \$20,000	\$20,001 - \$25,000	\$25,001 - \$30,000	\$30,001 - \$35,000	\$35,001 - \$40,000	\$40,001 - \$45,000	\$45,001 - \$50,000
2017	n/a	n/a	n/a	n/a	n/a	n/a	n/a
2018	n/a	n/a	n/a	n/a	n/a	n/a	n/a

Calendar Year	\$50,001 - \$55,000	\$55,001 - \$60,000	\$60,001 - \$65,000	\$65,001 - \$70,000	\$70,001 - \$75,000	\$75,000 and Over
2017	n/a	n/a	n/a	n/a	n/a	n/a
2018	n/a	n/a	n/a	n/a	n/a	n/a

A list of sources used to substantiate salary disclosures is available from the school. To obtain this information, please contact a local student support advisor.

Student's Initials:\_\_\_\_\_Date: \_\_\_\_\_

#### Initial only after you have had sufficient time to read and understand the information.

#### Cost of Educational Program

Total charges for the program for students completing on time in 2017: n/a Total charges may be higher for students that do not complete on time.

Total charges for the program for students completing on time in 2018: \$66,230 Total charges may be higher for students that do not complete on time.

Student's Initials: \_\_\_\_\_ Date: \_\_\_\_\_



# **Federal Student Loan Debt**

Calendar Year(s)	Most recent three year cohort default rate, as reported by the United States Department of Education. <sup>1</sup>	The percentage of enrolled students in 2017/18 receiving federal student loans to pay for this program.	The percentage of graduates in 2017/18 who took out federal student loans to pay for this program.	The average amount of federal student loan debt of 2017/18 graduates who took out federal student loans at this
				institution.
2017	11.2%	0%	n/a	n/a

<sup>1</sup>The percentage of students who defaulted on their federal student loans is called the Cohort Default Rate (CDR). It shows the percentage of this school's students who were more than 270 days (9 months) behind on their federal student loans within three years of when the first payment was due. This is the most recent CDR reported by the U.S. Department of Education.

Student's Initials: \_\_\_\_\_ Date:



This fact sheet is filed with the Bureau for Private Postsecondary Education. Regardless of any information you may have relating to completion rates, placement rates, starting salaries, or license exam passage rates, this fact sheet contains the information as calculated pursuant to state law.

Any questions a student may have regarding this fact sheet that have not been satisfactorily answered by the institution may be directed to the Bureau for Private Postsecondary Education at 2535 Capitol Oaks Drive, Suite 400, Sacramento, CA 95833, www.bppe.ca.gov, toll-free telephone number (888) 370-7589 or by fax (916) 263-1897.

My signature below certifies that I have read and understand this School Performance Fact Sheet. The School Performance Fact Sheet was reviewed and discussed with a school official prior to signing an enrollment agreement.

Student's Name (print)

**Student's Signature** 

Date

**Advisor's Signature** 

Date



## **Definitions**

- "Number of Students Who Began the Program" means the number of students who began a program who were scheduled to complete the program within 100% of the published program length within the reporting calendar year and excludes all students who cancelled during the cancellation period.
- "Students Available for Graduation" is the number of students who began the program minus the number of students who have died, been incarcerated, or been called to active military duty.
- "Number of On-time Graduates" is the number of students who completed the program within 100% of the published program length within the reporting calendar year.
- "On-time Completion Rate" is the number of on-time graduates divided by the number of students available for graduation.
- "150% Graduates" is the number of students who completed the program within 150% of the program length (includes on-time graduates).
- "150% Completion Rate" is the number of students who completed the program in the reported calendar year within 150% of the published program length, including on-time graduates, divided by the number of students available for graduation.
- "Graduates Available for Employment" means the number of graduates minus the number of graduates unavailable for employment.
- "Graduates Unavailable for Employment" means the graduates who, after graduation, die, become incarcerated, are called to active military duty, are international students that leave the United States or do not have a visa allowing employment in the United States, or are continuing their education in an accredited or bureau-approved postsecondary institution.
- "Graduates Employed in the Field" means graduates who beginning within six months after a student completes the applicable educational program are gainfully employed, whose employment has been reported, and for whom the institution has documented verification of employment. For occupations for which the state requires passing an examination, the six month period begins after the announcement of the examination results for the first examination available after a student completes an applicable educational program.



- "Placement Rate Employed in the Field" is calculated by dividing the number of graduates gainfully employed in the field by the number of graduates available for employment.
- "Number of Graduates Taking Exam" is the number of graduates who took the first available exam in the reported calendar year.
- "First Available Exam Date" is the date for the first available exam after a student completed a program.
- "Passage Rate" is calculated by dividing the number of graduates who passed the exam by the number of graduates who took the reported licensing exam.
- "Number Who Passed First Available Exam" is the number of graduates who took and passed the first available licensing exam after completing the program.
- "Salary" is as reported by graduate or graduate's employer.
- "No Salary Information Reported" is the number of graduates for whom, after making reasonable attempts, the school was not able to obtain salary information.
- "n/a" indicates that information is not available because either the program is too new or the information is not applicable to the program.



# STATE OF CALIFORNIA STUDENT'S RIGHT TO CANCEL

# A signed and dated copy of right to cancel must be attached to the enrollment agreement/graduate registration form of every California resident enrolling at DeVry University.

The Bureau for Private Postsecondary Education (BPPE) requires a full refund will be made to any student who cancels the enrollment agreement and obtains a refund of charges paid through attendance at the first class session, or the seventh day after enrollment, whichever is later.

DeVry's California Buyer's Right to Cancel policy allows students to cancel their enrollment agreement at any time prior to midnight of the tenth business day after signing an enrollment agreement, or through attendance at the first class session, whichever is later, for a return of all monies paid. The application fee will be refunded within 10 business days. To cancel enrollment, submit a signed and dated notice stating the applicant no longer wishes to enroll with the applicant's name and address (required to process the cancellation) to:

#### By mail:

DeVry University 1200 East Diehl Road Naperville, IL 60563 Attn: Customer Service

**By fax:** 630-574-1968

By email: DVUApplicationCancellations@devry.edu

My signature below certifies that I have read and understand the information contained in the California Student's Right to Cancel and that I have received an exact copy.

Student's Name (print)	Student's Signature	Date	
Advisor's Signature	Date		



Bachelor of Multimedia Design and Development

4 years with full-time enrollment 2970 E. Inland Empire Blvd., Ste. 100 Ontario, CA 91764 909-622-8866

www.devry.edu

# SCHOOL PERFORMANCE FACT SHEET: Calendar years 2017 & 2018

**On-Time Completion Rates (Graduation Rates)** (includes data for the two calendar years prior to reporting)

Calendar Year	Number of Students Who Began The Program	Students Available for Graduation	Number of On- Time Graduates	On-Time Completion Rate
2017	14	14	2	14%
2018	26	26	6	23%

Student's Initials: \_\_\_\_\_ Date: \_\_\_\_



#### Job Placement Rates (includes data for the two calendar years prior to reporting)

Calendar Year	Number of Students Who Began Program	Number of Graduates	Graduates Available for Employment	Graduates Employed in the Field	Placement Rate % Employed in the Field
2017	14	2	2	0	0%
2018	26	6	6	0	0%

You may obtain from the institution a list of the employment positions determined to be in the field for which a student received education and training. For undergraduate programs, this information is found within the academic catalog accessible at <a href="https://www.devry.edu/d/US">https://www.devry.edu/d/US</a> Catalog.pdf. For graduate programs, this information is found within the academic catalog accessible at <a href="https://www.devry.edu/d/US">https://www.devry.edu/d/US</a> Catalog.pdf. For graduate programs, this information is found within the academic catalog accessible at <a href="https://www.devry.edu/d/US">https://www.devry.edu/d/US</a> Catalog.pdf.

### <u>Gainfully Employed Categories (includes data for the two calendar years prior to reporting)</u>

Calendar Year	Graduates Employed in the Field 20-29 Hours per Week	Graduates Employed in the Field at Least 30 Hours Per Week	Total Graduates Employed in the Field
2017	0	0	0
2018	0	0	0

#### Part-Time vs. Full-Time Employment

### Single Position vs. Concurrent Aggregated Position

Calendar Year	Graduates Employed in the Field in a Single Position	Graduates Employed in the Field in Concurrent Aggregated Positions	Total Graduates Employed in the Field
2017	0	0	0
2018	0	0	0



# Self-Employed / Freelance Positions

Calendar Year	Graduates Employed who are Self-Employed or Working Freelance	Total Graduates Employed in the Field	
2017	0	0	
2018	0	0	

# **Institutional Employment**

Calendar Year	Graduates Employed in the Field who are Employed by the Institution, an Employer owned by the Institution, or an employer who Shares Ownership with the Institution.	Total Graduates Employed in the Field
2017	0	0
2018	0	0

Student's Initials:\_\_\_\_\_Date: \_\_\_\_

Initial only after you have had sufficient time to read and understand the information.

# License Examination Passage Rates (includes data for the two calendar years prior to reporting)

This program does not prepare students for a state licensure examination or this information is not available.

Calendar Year	Number of Graduates	Number of Students Taking Exam	Number Who Passed Exam	Number Who Failed Exam	Passage Rate
2017	n/a	n/a	n/a	n/a	n/a
2018	n/a	n/a	n/a	n/a	n/a

Student's Initials: \_\_\_\_\_ Date: \_\_\_\_



# Salary and Wage Information (includes data for the two calendar years prior to reporting)

Calenda	r Year	Graduates Available for Employment	Graduates Employed in Field
2017		2	0
2018		6	0

#### Annual Salary and Wages Reported for Graduates Employed in the Field

Calendar Year	\$20,001 - \$25,000	\$25,001 - \$30,000	\$30,001 - \$35,000	\$35,001 - \$40,000	\$40,001 - \$45,000	\$45,001 - \$50,000	No Salary Information Reported
2017	0	0	0	0	0	0	0
2018	0	0	0	0	0	0	0

A list of sources used to substantiate salary disclosures is available from the school. To obtain this information, please contact a local student support advisor.

Student's Initials:\_\_\_\_\_Date: \_\_\_\_\_

### Initial only after you have had sufficient time to read and understand the information.

### **Cost of Educational Program**

Total charges for the program for students completing on time in 2017: \$63,444 Total charges may be higher for students that do not complete on time.

Total charges for the program for students completing on time in 2018: \$64,824 Total charges may be higher for students that do not complete on time.

Student's Initials:\_\_\_\_\_Date: \_\_\_\_\_



# **Federal Student Loan Debt**

Calendar Year(s)	Most recent three year cohort default rate, as reported by the United States Department of Education. <sup>1</sup>	The percentage of enrolled students in 2017/18 receiving federal student loans to pay for this program.	The percentage of graduates in 2017/18 who took out federal student loans to pay for this program.	The average amount of federal student loan debt of 2017/18 graduates who took out federal student loans at this institution.
2017	11.2%	86%	89%	\$37,418
2018	9.9%	78%	100%	\$55,484

<sup>1</sup>The percentage of students who defaulted on their federal student loans is called the Cohort Default Rate (CDR). It shows the percentage of this school's students who were more than 270 days (9 months) behind on their federal student loans within three years of when the first payment was due. This is the most recent CDR reported by the U.S. Department of Education.

Student's Initials: \_\_\_\_\_ Date:



This fact sheet is filed with the Bureau for Private Postsecondary Education. Regardless of any information you may have relating to completion rates, placement rates, starting salaries, or license exam passage rates, this fact sheet contains the information as calculated pursuant to state law.

Any questions a student may have regarding this fact sheet that have not been satisfactorily answered by the institution may be directed to the Bureau for Private Postsecondary Education at 1747 North Market, Suite 225, Sacramento, CA 95834, www.bppe.ca.gov, toll-free telephone number (888) 370-7589 or by fax (916) 263-1897.

My signature below certifies that I have read and understand this School Performance Fact Sheet. The School Performance Fact Sheet was reviewed and discussed with a school official prior to signing an enrollment agreement.

Student's Name (print)

**Student's Signature** 

Date

Advisor's Signature

Date



### **Definitions**

- "Number of Students Who Began the Program" means the number of students who began a program who were scheduled to complete the program within 100% of the published program length within the reporting calendar year and excludes all students who cancelled during the cancellation period.
- "Students Available for Graduation" is the number of students who began the program minus the number of students who have died, been incarcerated, or been called to active military duty.
- "Number of On-time Graduates" is the number of students who completed the program within 100% of the published program length within the reporting calendar year.
- "On-time Completion Rate" is the number of on-time graduates divided by the number of students available for graduation.
- "150% Graduates" is the number of students who completed the program within 150% of the program length (includes on-time graduates).
- "150% Completion Rate" is the number of students who completed the program in the reported calendar year within 150% of the published program length, including on-time graduates, divided by the number of students available for graduation.
- "Graduates Available for Employment" means the number of graduates minus the number of graduates unavailable for employment.
- "Graduates Unavailable for Employment" means the graduates who, after graduation, die, become incarcerated, are called to active military duty, are international students that leave the United States or do not have a visa allowing employment in the United States, or are continuing their education in an accredited or bureau-approved postsecondary institution.
- "Graduates Employed in the Field" means graduates who beginning within six months after a student completes the applicable educational program are gainfully employed, whose employment has been reported, and for whom the institution has documented verification of employment. For occupations for which the state requires passing an examination, the six month period begins after the announcement of the examination results for the first examination available after a student completes an applicable educational program.



- "Placement Rate Employed in the Field" is calculated by dividing the number of graduates gainfully employed in the field by the number of graduates available for employment.
- "Number of Graduates Taking Exam" is the number of graduates who took the first available exam in the reported calendar year.
- "First Available Exam Date" is the date for the first available exam after a student completed a program.
- "Passage Rate" is calculated by dividing the number of graduates who passed the exam by the number of graduates who took the reported licensing exam.
- "Number Who Passed First Available Exam" is the number of graduates who took and passed the first available licensing exam after completing the program.
- "Salary" is as reported by graduate or graduate's employer.
- "No Salary Information Reported" is the number of graduates for whom, after making reasonable attempts, the school was not able to obtain salary information.
- "n/a" indicates that information is not available because either the program is too new or the information is not applicable to the program.



# STATE OF CALIFORNIA STUDENT'S RIGHT TO CANCEL

# A signed and dated copy of right to cancel must be attached to the enrollment agreement/graduate registration form of every California resident enrolling at DeVry University.

The Bureau for Private Postsecondary Education (BPPE) requires a full refund will be made to any student who cancels the enrollment agreement and obtains a refund of charges paid through attendance at the first class session, or the seventh day after enrollment, whichever is later.

DeVry's California Buyer's Right to Cancel policy allows students to cancel their enrollment agreement at any time prior to midnight of the tenth business day after signing an enrollment agreement, or through attendance at the first class session, whichever is later, for a return of all monies paid. The application fee will be refunded within 10 business days. To cancel enrollment, submit a signed and dated notice stating the applicant no longer wishes to enroll with the applicant's name and address (required to process the cancellation) to:

#### By mail:

DeVry University 1200 East Diehl Road Naperville, IL 60563 Attn: Customer Service

**By fax:** 630-574-1968

By email: DVUApplicationCancellations@devry.edu

My signature below certifies that I have read and understand the information contained in the California Student's Right to Cancel and that I have received an exact copy.

Student's Name (print)	Student's Signature	Date	
Advisor's Signature	Date		



Bachelor of Science in Business Administration

4 years with full-time enrollment 2970 E. Inland Empire Boulevard, Suite 100 Ontario, CA 91764 909-622-8866

www.devry.edu

# SCHOOL PERFORMANCE FACT SHEET: Calendar years 2017 & 2018

**On-Time Completion Rates (Graduation Rates)** (includes data for the two calendar years prior to reporting)

Calendar Year	Number of Students Who Began The Program	Students Available for Graduation	Number of On- Time Graduates	On-Time Completion Rate
2017	403	403	58	14%
2018	432	429	81	19%

Student's Initials: \_\_\_\_\_ Date: \_\_\_\_



Calendar Year	Number of Students Who Began Program	Number of Graduates	Graduates Available for Employment	Graduates Employed in the Field	Placement Rate % Employed in the Field
2017	403	58	58	0	0%
2018	432	81	81	0	0%

Job Placement Rates (includes data for the two calendar years prior to reporting)

You may obtain from the institution a list of the employment positions determined to be in the field for which a student received education and training. For undergraduate programs, this information is found within the academic catalog accessible at <a href="https://www.devry.edu/d/US\_Catalog.pdf">https://www.devry.edu/d/US\_Catalog.pdf</a>. For graduate programs, this information is found within the academic catalog accessible at <a href="https://www.devry.edu/d/US\_Catalog.pdf">https://www.devry.edu/d/US\_Catalog.pdf</a>.

#### <u>Gainfully Employed Categories (includes data for the two calendar years prior to reporting)</u>

Calendar Year	Graduates Employed in the Field 20-29 Hours per Week	Graduates Employed in the Field at Least 30 Hours Per Week	Total Graduates Employed in the Field
2017	0	0	0
2018	0	0	0

Part-Time vs. Full-Time Employment

# Single Position vs. Concurrent Aggregated Position

Calendar Year	Graduates Employed in the Field in a Single Position	Graduates Employed in the Field in Concurrent Aggregated Positions	Total Graduates Employed in the Field
2017	0	0	0
2018	0	0	0



# Self-Employed / Freelance Positions

Calendar Year	Graduates Employed who are Self-Employed or Working Freelance	Total Graduates Employed in the Field
2017	0	0
2018	0	0

# **Institutional Employment**

Calendar Year	Graduates Employed in the Field who are Employed by the Institution, an Employer owned by the Institution, or an employer who Shares Ownership with the Institution.	Total Graduates Employed in the Field
2017	0	0
2018	0	0

Student's Initials: \_\_\_\_\_ Date: \_\_\_\_

Initial only after you have had sufficient time to read and understand the information.

# License Examination Passage Rates (includes data for the two calendar years prior to reporting)

This program does not prepare students for a state licensure examination or this information is not available.

Calendar Year	Number of Graduates	Number of Students Taking Exam	Number Who Passed Exam	Number Who Failed Exam	Passage Rate
2017	n/a	n/a	n/a	n/a	n/a
2018	n/a	n/a	n/a	n/a	n/a

Student's Initials: \_\_\_\_\_ Date: \_\_\_\_\_



#### Salary and Wage Information (includes data for the two calendar years prior to reporting)

Calendar Year	Graduates Available for Employment	Graduates Employed in Field	No Salary Information Reported
2017	58	0	0
2018	81	0	0

#### Annual Salary and Wages Reported for Graduates Employed in the Field

Calendar Year	\$1 - \$20,000	\$20,001 - \$25,000	\$25,001 - \$30,000	\$30,001 - \$35,000	\$35,001 - \$40,000	\$40,001 - \$45,000	\$45,001 - \$50,000
2017	0	0	0	0	0	0	0
2018	0	0	0	0	0	0	0

Calendar Year	\$50,001 - \$55,000	\$55,001 - \$60,000	\$60,001 - \$65,000	\$65,001 - \$70,000	\$70,001 - \$75,000	\$75,000 and Over
2017	0	0	0	0	0	0
2018	0	0	0	0	0	0

A list of sources used to substantiate salary disclosures is available from the school. To obtain this information, please contact a local student support advisor.

Student's Initials:\_\_\_\_\_Date: \_\_\_\_\_

#### Initial only after you have had sufficient time to read and understand the information.

#### Cost of Educational Program

Total charges for the program for students completing on time in 2017: \$79,546 Total charges may be higher for students that do not complete on time.

Total charges for the program for students completing on time in 2018: \$79,706 Total charges may be higher for students that do not complete on time.

Student's Initials: \_\_\_\_\_ Date: \_\_\_\_\_



# **Federal Student Loan Debt**

Calendar Year(s)	Most recent three year cohort default rate, as reported by the United States Department of Education. <sup>1</sup>	The percentage of enrolled students in 2017/18 receiving federal student loans to pay for this program.	The percentage of graduates in 2017/18 who took out federal student loans to pay for this program.	The average amount of federal student loan debt of 2017/18 graduates who took out federal student loans at this institution.
2017	11.2%	79%	87%	\$42,637
2018	9.9%	77%	78%	\$43,897

<sup>1</sup>The percentage of students who defaulted on their federal student loans is called the Cohort Default Rate (CDR). It shows the percentage of this school's students who were more than 270 days (9 months) behind on their federal student loans within three years of when the first payment was due. This is the most recent CDR reported by the U.S. Department of Education.

Student's Initials: \_\_\_\_\_ Date:



This fact sheet is filed with the Bureau for Private Postsecondary Education. Regardless of any information you may have relating to completion rates, placement rates, starting salaries, or license exam passage rates, this fact sheet contains the information as calculated pursuant to state law.

Any questions a student may have regarding this fact sheet that have not been satisfactorily answered by the institution may be directed to the Bureau for Private Postsecondary Education at 2535 Capitol Oaks Drive, Suite 400, Sacramento, CA 95833, www.bppe.ca.gov, toll-free telephone number (888) 370-7589 or by fax (916) 263-1897.

My signature below certifies that I have read and understand this School Performance Fact Sheet. The School Performance Fact Sheet was reviewed and discussed with a school official prior to signing an enrollment agreement.

Student's Name (print)

**Student's Signature** 

Date

**Advisor's Signature** 

Date



## **Definitions**

- "Number of Students Who Began the Program" means the number of students who began a program who were scheduled to complete the program within 100% of the published program length within the reporting calendar year and excludes all students who cancelled during the cancellation period.
- "Students Available for Graduation" is the number of students who began the program minus the number of students who have died, been incarcerated, or been called to active military duty.
- "Number of On-time Graduates" is the number of students who completed the program within 100% of the published program length within the reporting calendar year.
- "On-time Completion Rate" is the number of on-time graduates divided by the number of students available for graduation.
- "150% Graduates" is the number of students who completed the program within 150% of the program length (includes on-time graduates).
- "150% Completion Rate" is the number of students who completed the program in the reported calendar year within 150% of the published program length, including on-time graduates, divided by the number of students available for graduation.
- "Graduates Available for Employment" means the number of graduates minus the number of graduates unavailable for employment.
- "Graduates Unavailable for Employment" means the graduates who, after graduation, die, become incarcerated, are called to active military duty, are international students that leave the United States or do not have a visa allowing employment in the United States, or are continuing their education in an accredited or bureau-approved postsecondary institution.
- "Graduates Employed in the Field" means graduates who beginning within six months after a student completes the applicable educational program are gainfully employed, whose employment has been reported, and for whom the institution has documented verification of employment. For occupations for which the state requires passing an examination, the six month period begins after the announcement of the examination results for the first examination available after a student completes an applicable educational program.



- "Placement Rate Employed in the Field" is calculated by dividing the number of graduates gainfully employed in the field by the number of graduates available for employment.
- "Number of Graduates Taking Exam" is the number of graduates who took the first available exam in the reported calendar year.
- "First Available Exam Date" is the date for the first available exam after a student completed a program.
- "Passage Rate" is calculated by dividing the number of graduates who passed the exam by the number of graduates who took the reported licensing exam.
- "Number Who Passed First Available Exam" is the number of graduates who took and passed the first available licensing exam after completing the program.
- "Salary" is as reported by graduate or graduate's employer.
- "No Salary Information Reported" is the number of graduates for whom, after making reasonable attempts, the school was not able to obtain salary information.
- "n/a" indicates that information is not available because either the program is too new or the information is not applicable to the program.



# STATE OF CALIFORNIA STUDENT'S RIGHT TO CANCEL

# A signed and dated copy of right to cancel must be attached to the enrollment agreement/graduate registration form of every California resident enrolling at DeVry University.

The Bureau for Private Postsecondary Education (BPPE) requires a full refund will be made to any student who cancels the enrollment agreement and obtains a refund of charges paid through attendance at the first class session, or the seventh day after enrollment, whichever is later.

DeVry's California Buyer's Right to Cancel policy allows students to cancel their enrollment agreement at any time prior to midnight of the tenth business day after signing an enrollment agreement, or through attendance at the first class session, whichever is later, for a return of all monies paid. The application fee will be refunded within 10 business days. To cancel enrollment, submit a signed and dated notice stating the applicant no longer wishes to enroll with the applicant's name and address (required to process the cancellation) to:

#### By mail:

DeVry University 1200 East Diehl Road Naperville, IL 60563 Attn: Customer Service

**By fax:** 630-574-1968

By email: DVUApplicationCancellations@devry.edu

My signature below certifies that I have read and understand the information contained in the California Student's Right to Cancel and that I have received an exact copy.

Student's Name (print)	Student's Signature	Date	
Advisor's Signature	Date		



Bachelor of Science in Healthcare Administration

4 years with full-time enrollment 2970 E. Inland Empire Blvd., Suite 100 Ontario, CA 91764 909-622-8866

www.devry.edu

# SCHOOL PERFORMANCE FACT SHEET: Calendar years 2017 & 2018

**On-Time Completion Rates (Graduation Rates)** (includes data for the two calendar years prior to reporting)

Calendar Year	Number of Students Who Began The Program	Students Available for Graduation	Number of On- Time Graduates	On-Time Completion Rate
2017	13	13	4	31%
2018	17	17	3	18%

Student's Initials: \_\_\_\_\_ Date: \_\_\_\_



#### Job Placement Rates (includes data for the two calendar years prior to reporting)

Calendar Year	Number of Students Who Began Program	Number of Graduates	Graduates Available for Employment	Graduates Employed in the Field	Placement Rate % Employed in the Field
2017	13	4	4	0	0%
2018	17	3	3	0	0%

You may obtain from the institution a list of the employment positions determined to be in the field for which a student received education and training. For undergraduate programs, this information is found within the academic catalog accessible at <a href="https://www.devry.edu/d/US">https://www.devry.edu/d/US</a> Catalog.pdf. For graduate programs, this information is found within the academic catalog accessible at <a href="https://www.devry.edu/d/US">https://www.devry.edu/d/US</a> Catalog.pdf. For graduate programs, this information is found within the academic catalog accessible at <a href="https://www.devry.edu/d/US">https://www.devry.edu/d/US</a> Catalog.pdf.

### <u>Gainfully Employed Categories (includes data for the two calendar years prior to reporting)</u>

Calendar Year	Graduates Employed in the Field 20-29 Hours per Week	Graduates Employed in the Field at Least 30 Hours Per Week	Total Graduates Employed in the Field
2017	0	0	0
2018	0	0	0

#### Part-Time vs. Full-Time Employment

# Single Position vs. Concurrent Aggregated Position

Calendar Year	Graduates Employed in the Field in a Single Position	Graduates Employed in the Field in Concurrent Aggregated Positions	Total Graduates Employed in the Field
2017	0	0	0
2018	0	0	0



# Self-Employed / Freelance Positions

Calendar Year	Graduates Employed who are Self-Employed or Working Freelance	Total Graduates Employed in the Field
2017	0	0
2018	0	0

# **Institutional Employment**

Calendar Year	Graduates Employed in the Field who are Employed by the Institution, an Employer owned by the Institution, or an employer who Shares Ownership with the Institution.	Total Graduates Employed in the Field
2017	0	0
2018	0	0

Student's Initials: \_\_\_\_\_ Date: \_\_\_\_

Initial only after you have had sufficient time to read and understand the information.

# License Examination Passage Rates (includes data for the two calendar years prior to reporting)

This program does not prepare students for a state licensure examination or this information is not available.

Calendar Year	Number of Graduates	Number of Students Taking Exam	Number Who Passed Exam	Number Who Failed Exam	Passage Rate
2017	n/a	n/a	n/a	n/a	n/a
2018	n/a	n/a	n/a	n/a	n/a

Student's Initials: \_\_\_\_\_ Date: \_\_\_\_\_



#### Salary and Wage Information (includes data for the two calendar years prior to reporting)

Calendar Year	Graduates Available for Employment	Graduates Employed in Field	No Salary Information Reported
2017	4	0	0
2018	3	0	0

#### Annual Salary and Wages Reported for Graduates Employed in the Field

Calendar Year	\$1 - \$20,000	\$20,001 - \$25,000	\$25,001 - \$30,000	\$30,001 - \$35,000	\$35,001 - \$40,000	\$40,001 - \$45,000	\$45,001 - \$50,000
2017	0	0	0	0	0	0	0
2018	0	0	0	0	0	0	0

Calendar Year	\$50,001 - \$55,000	\$55,001 - \$60,000	\$60,001 - \$65,000	\$65,001 - \$70,000	\$70,001 - \$75,000	\$75,000 and Over
2017	0	0	0	0	0	0
2018	0	0	0	0	0	0

A list of sources used to substantiate salary disclosures is available from the school. To obtain this information, please contact a local student support advisor.

Student's Initials:\_\_\_\_\_Date: \_\_\_\_\_

#### Initial only after you have had sufficient time to read and understand the information.

#### Cost of Educational Program

Total charges for the program for students completing on time in 2017: \$65,392 Total charges may be higher for students that do not complete on time.

Total charges for the program for students completing on time in 2018: \$66,812 Total charges may be higher for students that do not complete on time.

Student's Initials: \_\_\_\_\_ Date: \_\_\_\_\_



# **Federal Student Loan Debt**

Calendar Year(s)	Most recent three year cohort default rate, as reported by the United States Department of Education. <sup>1</sup>	The percentage of enrolled students in 2017/18 receiving federal student loans to pay for this program.	The percentage of graduates in 2017/18 who took out federal student loans to pay for this program.	The average amount of federal student loan debt of 2017/18 graduates who took out federal student loans at this institution.
2017	11.2%	86%	100%	\$47,656
2018	9.9%	69%	100%	\$44,972

<sup>1</sup>The percentage of students who defaulted on their federal student loans is called the Cohort Default Rate (CDR). It shows the percentage of this school's students who were more than 270 days (9 months) behind on their federal student loans within three years of when the first payment was due. This is the most recent CDR reported by the U.S. Department of Education.

Student's Initials: \_\_\_\_\_ Date:



This fact sheet is filed with the Bureau for Private Postsecondary Education. Regardless of any information you may have relating to completion rates, placement rates, starting salaries, or license exam passage rates, this fact sheet contains the information as calculated pursuant to state law.

Any questions a student may have regarding this fact sheet that have not been satisfactorily answered by the institution may be directed to the Bureau for Private Postsecondary Education at 2535 Capitol Oaks Drive, Suite 400, Sacramento, CA 95833, www.bppe.ca.gov, toll-free telephone number (888) 370-7589 or by fax (916) 263-1897.

My signature below certifies that I have read and understand this School Performance Fact Sheet. The School Performance Fact Sheet was reviewed and discussed with a school official prior to signing an enrollment agreement.

Student's Name (print)

**Student's Signature** 

Date

**Advisor's Signature** 

Date



## **Definitions**

- "Number of Students Who Began the Program" means the number of students who began a program who were scheduled to complete the program within 100% of the published program length within the reporting calendar year and excludes all students who cancelled during the cancellation period.
- "Students Available for Graduation" is the number of students who began the program minus the number of students who have died, been incarcerated, or been called to active military duty.
- "Number of On-time Graduates" is the number of students who completed the program within 100% of the published program length within the reporting calendar year.
- "On-time Completion Rate" is the number of on-time graduates divided by the number of students available for graduation.
- "150% Graduates" is the number of students who completed the program within 150% of the program length (includes on-time graduates).
- "150% Completion Rate" is the number of students who completed the program in the reported calendar year within 150% of the published program length, including on-time graduates, divided by the number of students available for graduation.
- "Graduates Available for Employment" means the number of graduates minus the number of graduates unavailable for employment.
- "Graduates Unavailable for Employment" means the graduates who, after graduation, die, become incarcerated, are called to active military duty, are international students that leave the United States or do not have a visa allowing employment in the United States, or are continuing their education in an accredited or bureau-approved postsecondary institution.
- "Graduates Employed in the Field" means graduates who beginning within six months after a student completes the applicable educational program are gainfully employed, whose employment has been reported, and for whom the institution has documented verification of employment. For occupations for which the state requires passing an examination, the six month period begins after the announcement of the examination results for the first examination available after a student completes an applicable educational program.



- "Placement Rate Employed in the Field" is calculated by dividing the number of graduates gainfully employed in the field by the number of graduates available for employment.
- "Number of Graduates Taking Exam" is the number of graduates who took the first available exam in the reported calendar year.
- "First Available Exam Date" is the date for the first available exam after a student completed a program.
- "Passage Rate" is calculated by dividing the number of graduates who passed the exam by the number of graduates who took the reported licensing exam.
- "Number Who Passed First Available Exam" is the number of graduates who took and passed the first available licensing exam after completing the program.
- "Salary" is as reported by graduate or graduate's employer.
- "No Salary Information Reported" is the number of graduates for whom, after making reasonable attempts, the school was not able to obtain salary information.
- "n/a" indicates that information is not available because either the program is too new or the information is not applicable to the program.



# STATE OF CALIFORNIA STUDENT'S RIGHT TO CANCEL

# A signed and dated copy of right to cancel must be attached to the enrollment agreement/graduate registration form of every California resident enrolling at DeVry University.

The Bureau for Private Postsecondary Education (BPPE) requires a full refund will be made to any student who cancels the enrollment agreement and obtains a refund of charges paid through attendance at the first class session, or the seventh day after enrollment, whichever is later.

DeVry's California Buyer's Right to Cancel policy allows students to cancel their enrollment agreement at any time prior to midnight of the tenth business day after signing an enrollment agreement, or through attendance at the first class session, whichever is later, for a return of all monies paid. The application fee will be refunded within 10 business days. To cancel enrollment, submit a signed and dated notice stating the applicant no longer wishes to enroll with the applicant's name and address (required to process the cancellation) to:

#### By mail:

DeVry University 1200 East Diehl Road Naperville, IL 60563 Attn: Customer Service

**By fax:** 630-574-1968

By email: DVUApplicationCancellations@devry.edu

My signature below certifies that I have read and understand the information contained in the California Student's Right to Cancel and that I have received an exact copy.

Student's Name (print)	Student's Signature	Date	
Advisor's Signature	Date		



Bachelor of Science in Justice Administration

4 years with full-time enrollment 2970 E. Inland Empire Blvd., Suite 100 Ontario, CA 91764 909-622-8866

www.devry.edu

# SCHOOL PERFORMANCE FACT SHEET: Calendar years 2017 & 2018

**On-Time Completion Rates (Graduation Rates)** (includes data for the two calendar years prior to reporting)

Calendar Year	Number of Students Who Began The Program	Students Available for Graduation	Number of On- Time Graduates	On-Time Completion Rate
2017	35	35	7	20%
2018	26	26	4	15%

Student's Initials: \_\_\_\_\_ Date: \_\_\_\_



#### Job Placement Rates (includes data for the two calendar years prior to reporting)

Calendar Year	Number of Students Who Began Program	Number of Graduates	Graduates Available for Employment	Graduates Employed in the Field	Placement Rate % Employed in the Field
2017	35	7	7	0	0%
2018	26	4	4	0	0%

You may obtain from the institution a list of the employment positions determined to be in the field for which a student received education and training. For undergraduate programs, this information is found within the academic catalog accessible at <u>https://www.devry.edu/d/US\_Catalog.pdf</u>. For graduate programs, this information is found within the academic catalog accessible at <u>https://www.devry.edu/d/US\_Catalog.pdf</u>.

### <u>Gainfully Employed Categories (includes data for the two calendar years prior to reporting)</u>

Calendar Year	Graduates Employed in the Field 20-29 Hours per Week	Graduates Employed in the Field at Least 30 Hours Per Week	Total Graduates Employed in the Field
2017	0	0	0
2018	0	0	0

#### Part-Time vs. Full-Time Employment

### Single Position vs. Concurrent Aggregated Position

Calendar Year	Graduates Employed in the Field in a Single Position	Graduates Employed in the Field in Concurrent Aggregated Positions	Total Graduates Employed in the Field
2017	0	0	0
2018	0	0	0



# Self-Employed / Freelance Positions

Calendar Year	Graduates Employed who are Self-Employed or Working Freelance	Total Graduates Employed in the Field
2017	0	0
2018	0	0

# **Institutional Employment**

Calendar Year	Graduates Employed in the Field who are Employed by the Institution, an Employer owned by the Institution, or an employer who Shares Ownership with the Institution.	Total Graduates Employed in the Field
2017	0	0
2018	0	0

Student's Initials: \_\_\_\_\_ Date: \_\_\_\_

Initial only after you have had sufficient time to read and understand the information.

# License Examination Passage Rates (includes data for the two calendar years prior to reporting)

This program does not prepare students for a state licensure examination or this information is not available.

Calendar Year	Number of Graduates	Number of Students Taking Exam	Number Who Passed Exam	Number Who Failed Exam	Passage Rate
2017	n/a	n/a	n/a	n/a	n/a
2018	n/a	n/a	n/a	n/a	n/a

Student's Initials: \_\_\_\_\_ Date: \_\_\_\_\_



### Salary and Wage Information (includes data for the two calendar years prior to reporting)

Calendar Year	Graduates Available for Employment	Graduates Employed in Field	No Salary Information Reported
2017	7	0	0
2018	4	0	0

#### Annual Salary and Wages Reported for Graduates Employed in the Field

Calendar Year	\$1 - \$20,000	\$20,001 - \$25,000	\$25,001 - \$30,000	\$30,001 - \$35,000	\$35,001 - \$40,000	\$40,001 - \$45,000	\$45,001 - \$50,000
2017	0	0	0	0	0	0	0
2018	0	0	0	0	0	0	0

Calendar Year	\$50,001 - \$55,000	\$55,001 - \$60,000	\$60,001 - \$65,000	\$65,001 - \$70,000	\$70,001 - \$75,000	\$75,000 and Over
2017	0	0	0	0	0	0
2018	0	0	0	0	0	0

A list of sources used to substantiate salary disclosures is available from the school. To obtain this information, please contact a local student support advisor.

Student's Initials:\_\_\_\_\_Date: \_\_\_\_\_

#### Initial only after you have had sufficient time to read and understand the information.

#### Cost of Educational Program

Total charges for the program for students completing on time in 2017: \$78,328 Total charges may be higher for students that do not complete on time.

Total charges for the program for students completing on time in 2018: \$78,488 Total charges may be higher for students that do not complete on time.

Student's Initials: \_\_\_\_\_ Date: \_\_\_\_\_



# **Federal Student Loan Debt**

Calendar Year(s)	Most recent three year cohort default rate, as reported by the United States Department of Education. <sup>1</sup>	The percentage of enrolled students in 2017/18 receiving federal student loans to pay for this program.	The percentage of graduates in 2017/18 who took out federal student loans to pay for this program.	The average amount of federal student loan debt of 2017/18 graduates who took out federal student loans at this institution.
2017	11.2%	54%	67%	\$46,938
2018	9.9%	64%	40%	\$16,611

<sup>1</sup>The percentage of students who defaulted on their federal student loans is called the Cohort Default Rate (CDR). It shows the percentage of this school's students who were more than 270 days (9 months) behind on their federal student loans within three years of when the first payment was due. This is the most recent CDR reported by the U.S. Department of Education.

Student's Initials: \_\_\_\_\_ Date:



This fact sheet is filed with the Bureau for Private Postsecondary Education. Regardless of any information you may have relating to completion rates, placement rates, starting salaries, or license exam passage rates, this fact sheet contains the information as calculated pursuant to state law.

Any questions a student may have regarding this fact sheet that have not been satisfactorily answered by the institution may be directed to the Bureau for Private Postsecondary Education at 2535 Capitol Oaks Drive, Suite 400, Sacramento, CA 95833, www.bppe.ca.gov, toll-free telephone number (888) 370-7589 or by fax (916) 263-1897.

My signature below certifies that I have read and understand this School Performance Fact Sheet. The School Performance Fact Sheet was reviewed and discussed with a school official prior to signing an enrollment agreement.

Student's Name (print)

**Student's Signature** 

Date

**Advisor's Signature** 

Date



## **Definitions**

- "Number of Students Who Began the Program" means the number of students who began a program who were scheduled to complete the program within 100% of the published program length within the reporting calendar year and excludes all students who cancelled during the cancellation period.
- "Students Available for Graduation" is the number of students who began the program minus the number of students who have died, been incarcerated, or been called to active military duty.
- "Number of On-time Graduates" is the number of students who completed the program within 100% of the published program length within the reporting calendar year.
- "On-time Completion Rate" is the number of on-time graduates divided by the number of students available for graduation.
- "150% Graduates" is the number of students who completed the program within 150% of the program length (includes on-time graduates).
- "150% Completion Rate" is the number of students who completed the program in the reported calendar year within 150% of the published program length, including on-time graduates, divided by the number of students available for graduation.
- "Graduates Available for Employment" means the number of graduates minus the number of graduates unavailable for employment.
- "Graduates Unavailable for Employment" means the graduates who, after graduation, die, become incarcerated, are called to active military duty, are international students that leave the United States or do not have a visa allowing employment in the United States, or are continuing their education in an accredited or bureau-approved postsecondary institution.
- "Graduates Employed in the Field" means graduates who beginning within six months after a student completes the applicable educational program are gainfully employed, whose employment has been reported, and for whom the institution has documented verification of employment. For occupations for which the state requires passing an examination, the six month period begins after the announcement of the examination results for the first examination available after a student completes an applicable educational program.



- "Placement Rate Employed in the Field" is calculated by dividing the number of graduates gainfully employed in the field by the number of graduates available for employment.
- "Number of Graduates Taking Exam" is the number of graduates who took the first available exam in the reported calendar year.
- "First Available Exam Date" is the date for the first available exam after a student completed a program.
- "Passage Rate" is calculated by dividing the number of graduates who passed the exam by the number of graduates who took the reported licensing exam.
- "Number Who Passed First Available Exam" is the number of graduates who took and passed the first available licensing exam after completing the program.
- "Salary" is as reported by graduate or graduate's employer.
- "No Salary Information Reported" is the number of graduates for whom, after making reasonable attempts, the school was not able to obtain salary information.
- "n/a" indicates that information is not available because either the program is too new or the information is not applicable to the program.



# STATE OF CALIFORNIA STUDENT'S RIGHT TO CANCEL

# A signed and dated copy of right to cancel must be attached to the enrollment agreement/graduate registration form of every California resident enrolling at DeVry University.

The Bureau for Private Postsecondary Education (BPPE) requires a full refund will be made to any student who cancels the enrollment agreement and obtains a refund of charges paid through attendance at the first class session, or the seventh day after enrollment, whichever is later.

DeVry's California Buyer's Right to Cancel policy allows students to cancel their enrollment agreement at any time prior to midnight of the tenth business day after signing an enrollment agreement, or through attendance at the first class session, whichever is later, for a return of all monies paid. The application fee will be refunded within 10 business days. To cancel enrollment, submit a signed and dated notice stating the applicant no longer wishes to enroll with the applicant's name and address (required to process the cancellation) to:

#### By mail:

DeVry University 1200 East Diehl Road Naperville, IL 60563 Attn: Customer Service

**By fax:** 630-574-1968

By email: DVUApplicationCancellations@devry.edu

My signature below certifies that I have read and understand the information contained in the California Student's Right to Cancel and that I have received an exact copy.

Student's Name (print)	Student's Signature	Date	
Advisor's Signature	Date		



Bachelor of Science in Management

4 years with full-time enrollment 2970 E. Inland Empire Blvd., Suite 100 Ontario, CA 91764 909-622-8866

www.devry.edu

# SCHOOL PERFORMANCE FACT SHEET: Calendar years 2017 & 2018

**On-Time Completion Rates (Graduation Rates)** (includes data for the two calendar years prior to reporting)

Calendar Year	Number of Students Who Began The Program	Students Available for Graduation	Number of On- Time Graduates	On-Time Completion Rate
2017	1	1	1	100%
2018	4	4	1	25%

Student's Initials:\_\_\_\_\_Date: \_\_\_\_



#### Job Placement Rates (includes data for the two calendar years prior to reporting)

Calendar Year	Number of Students Who Began Program	Number of Graduates	Graduates Available for Employment	Graduates Employed in the Field	Placement Rate % Employed in the Field
2017	1	1	1	0	0%
2018	4	1	1	0	0%

You may obtain from the institution a list of the employment positions determined to be in the field for which a student received education and training. For undergraduate programs, this information is found within the academic catalog accessible at <u>https://www.devry.edu/d/US\_Catalog.pdf</u>. For graduate programs, this information is found within the academic catalog accessible at <u>https://www.devry.edu/d/US\_Catalog.pdf</u>.

### **<u>Gainfully Employed Categories</u>** (includes data for the two calendar years prior to reporting)

Calendar Year	Graduates Employed in the Field 20-29 Hours per Week	Graduates Employed in the Field at Least 30 Hours Per Week	Total Graduates Employed in the Field
2017	0	0	0
2018	0	0	0

#### Part-Time vs. Full-Time Employment

# Single Position vs. Concurrent Aggregated Position

Calendar Year	Graduates Employed in the Field in a Single Position	Graduates Employed in the Field in Concurrent Aggregated Positions	Total Graduates Employed in the Field
2017	0	0	0
2018	0	0	0



# Self-Employed / Freelance Positions

Calendar Year	Graduates Employed who are Self-Employed or Working Freelance	Total Graduates Employed in the Field
2017	0	0
2018	0	0

# **Institutional Employment**

Calendar Year	Graduates Employed in the Field who are Employed by the Institution, an Employer owned by the Institution, or an employer who Shares Ownership with the Institution.	Total Graduates Employed in the Field
2017	0	0
2018	0	0

Student's Initials: \_\_\_\_\_ Date: \_\_\_\_

Initial only after you have had sufficient time to read and understand the information.

# License Examination Passage Rates (includes data for the two calendar years prior to reporting)

This program does not prepare students for a state licensure examination or this information is not available.

Calendar Year	Number of Graduates	Number of Students Taking Exam	Number Who Passed Exam	Number Who Failed Exam	Passage Rate
2017	n/a	n/a	n/a	n/a	n/a
2018	n/a	n/a	n/a	n/a	n/a

Student's Initials: \_\_\_\_\_ Date: \_\_\_\_\_



### Salary and Wage Information (includes data for the two calendar years prior to reporting)

Calendar Year	Graduates Available for Employment	Graduates Employed in Field	No Salary Information Reported
2017	1	0	0
2018	1	0	0

#### Annual Salary and Wages Reported for Graduates Employed in the Field

Calendar Year	\$1 - \$20,000	\$20,001 - \$25,000	\$25,001 - \$30,000	\$30,001 - \$35,000	\$35,001 - \$40,000	\$40,001 - \$45,000	\$45,001 - \$50,000
2017	0	0	0	0	0	0	0
2018	0	0	0	0	0	0	0

Calendar Year	\$50,001 - \$55,000	\$55,001 - \$60,000	\$60,001 - \$65,000	\$65,001 - \$70,000	\$70,001 - \$75,000	\$75,000 and Over
2017	0	0	0	0	0	0
2018	0	0	0	0	0	0

A list of sources used to substantiate salary disclosures is available from the school. To obtain this information, please contact a local student support advisor.

Student's Initials:\_\_\_\_\_Date: \_\_\_\_\_

#### Initial only after you have had sufficient time to read and understand the information.

#### Cost of Educational Program

Total charges for the program for students completing on time in 2017: \$63,444 Total charges may be higher for students that do not complete on time:

Total charges for the program for students completing on time in 2018: \$64,824 Total charges may be higher for students that do not complete on time.

Student's Initials: \_\_\_\_\_ Date: \_\_\_\_\_



# **Federal Student Loan Debt**

Calendar Year(s)	Most recent three year cohort default rate, as reported by the United States Department of Education. <sup>1</sup>	The percentage of enrolled students in 2017/18 receiving federal student loans to pay for this program.	The percentage of graduates in 2017/18 who took out federal student loans to pay for this program.	The average amount of federal student loan debt of 2017/18 graduates who took out federal student loans at this institution.
2017	11.2%	50%	67%	\$52,829
2018	9.9%	67%	75%	\$28,251

<sup>1</sup>The percentage of students who defaulted on their federal student loans is called the Cohort Default Rate (CDR). It shows the percentage of this school's students who were more than 270 days (9 months) behind on their federal student loans within three years of when the first payment was due. This is the most recent CDR reported by the U.S. Department of Education.

Student's Initials: \_\_\_\_\_ Date:



This fact sheet is filed with the Bureau for Private Postsecondary Education. Regardless of any information you may have relating to completion rates, placement rates, starting salaries, or license exam passage rates, this fact sheet contains the information as calculated pursuant to state law.

Any questions a student may have regarding this fact sheet that have not been satisfactorily answered by the institution may be directed to the Bureau for Private Postsecondary Education at 2535 Capitol Oaks Drive, Suite 400, Sacramento, CA 95833, www.bppe.ca.gov, toll-free telephone number (888) 370-7589 or by fax (916) 263-1897.

My signature below certifies that I have read and understand this School Performance Fact Sheet. The School Performance Fact Sheet was reviewed and discussed with a school official prior to signing an enrollment agreement.

Student's Name (print)

**Student's Signature** 

Date

**Advisor's Signature** 

Date



## **Definitions**

- "Number of Students Who Began the Program" means the number of students who began a program who were scheduled to complete the program within 100% of the published program length within the reporting calendar year and excludes all students who cancelled during the cancellation period.
- "Students Available for Graduation" is the number of students who began the program minus the number of students who have died, been incarcerated, or been called to active military duty.
- "Number of On-time Graduates" is the number of students who completed the program within 100% of the published program length within the reporting calendar year.
- "On-time Completion Rate" is the number of on-time graduates divided by the number of students available for graduation.
- "150% Graduates" is the number of students who completed the program within 150% of the program length (includes on-time graduates).
- "150% Completion Rate" is the number of students who completed the program in the reported calendar year within 150% of the published program length, including on-time graduates, divided by the number of students available for graduation.
- "Graduates Available for Employment" means the number of graduates minus the number of graduates unavailable for employment.
- "Graduates Unavailable for Employment" means the graduates who, after graduation, die, become incarcerated, are called to active military duty, are international students that leave the United States or do not have a visa allowing employment in the United States, or are continuing their education in an accredited or bureau-approved postsecondary institution.
- "Graduates Employed in the Field" means graduates who beginning within six months after a student completes the applicable educational program are gainfully employed, whose employment has been reported, and for whom the institution has documented verification of employment. For occupations for which the state requires passing an examination, the six month period begins after the announcement of the examination results for the first examination available after a student completes an applicable educational program.



- "Placement Rate Employed in the Field" is calculated by dividing the number of graduates gainfully employed in the field by the number of graduates available for employment.
- "Number of Graduates Taking Exam" is the number of graduates who took the first available exam in the reported calendar year.
- "First Available Exam Date" is the date for the first available exam after a student completed a program.
- "Passage Rate" is calculated by dividing the number of graduates who passed the exam by the number of graduates who took the reported licensing exam.
- "Number Who Passed First Available Exam" is the number of graduates who took and passed the first available licensing exam after completing the program.
- "Salary" is as reported by graduate or graduate's employer.
- "No Salary Information Reported" is the number of graduates for whom, after making reasonable attempts, the school was not able to obtain salary information.
- "n/a" indicates that information is not available because either the program is too new or the information is not applicable to the program.



# STATE OF CALIFORNIA STUDENT'S RIGHT TO CANCEL

# A signed and dated copy of right to cancel must be attached to the enrollment agreement/graduate registration form of every California resident enrolling at DeVry University.

The Bureau for Private Postsecondary Education (BPPE) requires a full refund will be made to any student who cancels the enrollment agreement and obtains a refund of charges paid through attendance at the first class session, or the seventh day after enrollment, whichever is later.

DeVry's California Buyer's Right to Cancel policy allows students to cancel their enrollment agreement at any time prior to midnight of the tenth business day after signing an enrollment agreement, or through attendance at the first class session, whichever is later, for a return of all monies paid. The application fee will be refunded within 10 business days. To cancel enrollment, submit a signed and dated notice stating the applicant no longer wishes to enroll with the applicant's name and address (required to process the cancellation) to:

#### By mail:

DeVry University 1200 East Diehl Road Naperville, IL 60563 Attn: Customer Service

**By fax:** 630-574-1968

By email: DVUApplicationCancellations@devry.edu

My signature below certifies that I have read and understand the information contained in the California Student's Right to Cancel and that I have received an exact copy.

Student's Name (print)	Student's Signature	Date	
Advisor's Signature	Date		



Bachelor of Science in Technical Management

4 years with full-time enrollment 2970 E. Inland Empire Boulevard, Suite 100 Ontario, CA 91764 909-622-8866

www.devry.edu

# SCHOOL PERFORMANCE FACT SHEET: Calendar years 2017 & 2018

**On-Time Completion Rates (Graduation Rates)** (includes data for the two calendar years prior to reporting)

Calendar Year	Number of Students Who Began The Program	Students Available for Graduation	Number of On- Time Graduates	On-Time Completion Rate
2017	352	350	128	37%
2018	315	314	146	46%

Student's Initials: \_\_\_\_\_ Date: \_\_\_\_



Calendar Year	Number of Students Who Began Program	Number of Graduates	Graduates Available for Employment	Graduates Employed in the Field	Placement Rate % Employed in the Field
2017	352	128	128	0	0%
2018	315	146	146	0	0%

Job Placement Rates (includes data for the two calendar years prior to reporting)

You may obtain from the institution a list of the employment positions determined to be in the field for which a student received education and training. For undergraduate programs, this information is found within the academic catalog accessible at <a href="https://www.devry.edu/d/US">https://www.devry.edu/d/US</a> Catalog.pdf. For graduate programs, this information is found within the academic catalog accessible at <a href="https://www.devry.edu/d/US">https://www.devry.edu/d/US</a> Catalog.pdf. For graduate programs, this information is found within the academic catalog accessible at <a href="https://www.devry.edu/d/US">https://www.devry.edu/d/US</a> Catalog.pdf.

#### <u>Gainfully Employed Categories (includes data for the two calendar years prior to reporting)</u>

Calendar Year	Graduates Employed in the Field 20-29 Hours per Week	Graduates Employed in the Field at Least 30 Hours Per Week	Total Graduates Employed in the Field
2017	0	0	0
2018	0	0	0

Part-Time vs. Full-Time Employment

# Single Position vs. Concurrent Aggregated Position

Calendar Year	Graduates Employed in the Field in a Single Position	Graduates Employed in the Field in Concurrent Aggregated Positions	Total Graduates Employed in the Field
2017	0	0	0
2018	0	0	0



# Self-Employed / Freelance Positions

Calendar Year	Graduates Employed who are Self-Employed or Working Freelance	Total Graduates Employed in the Field
2017	0	0
2018	0	0

# **Institutional Employment**

Calendar Year	Graduates Employed in the Field who are Employed by the Institution, an Employer owned by the Institution, or an employer who Shares Ownership with the Institution.	Total Graduates Employed in the Field
2017	0	0
2018	0	0

Student's Initials: \_\_\_\_\_ Date: \_\_\_\_

Initial only after you have had sufficient time to read and understand the information.

# License Examination Passage Rates (includes data for the two calendar years prior to reporting)

This program does not prepare students for a state licensure examination or this information is not available.

Calendar Year	Number of Graduates	Number of Students Taking Exam	Number Who Passed Exam	Number Who Failed Exam	Passage Rate
2017	n/a	n/a	n/a	n/a	n/a
2018	n/a	n/a	n/a	n/a	n/a

Student's Initials: \_\_\_\_\_ Date: \_\_\_\_\_



### Salary and Wage Information (includes data for the two calendar years prior to reporting)

Calendar Year	Graduates Available for Employment	Graduates Employed in Field	No Salary Information Reported
2017	128	0	0
2018	146	0	0

#### Annual Salary and Wages Reported for Graduates Employed in the Field

Calendar Year	\$1 - \$20,000	\$20,001 - \$25,000	\$25,001 - \$30,000	\$30,001 - \$35,000	\$35,001 - \$40,000	\$40,001 - \$45,000	\$45,001 - \$50,000
2017	0	0	0	0	0	0	0
2018	0	0	0	0	0	0	0

Calendar Year	\$50,001 - \$55,000	\$55,001 - \$60,000	\$60,001 - \$65,000	\$65,001 - \$70,000	\$70,001 - \$75,000	\$75,000 and Over
2017	0	0	0	0	0	0
2018	0	0	0	0	0	0

A list of sources used to substantiate salary disclosures is available from the school. To obtain this information, please contact a local student support advisor.

Student's Initials:\_\_\_\_\_Date: \_\_\_\_\_

#### Initial only after you have had sufficient time to read and understand the information.

#### Cost of Educational Program

Total charges for the program for students completing on time in 2017: \$63,444 Total charges may be higher for students that do not complete on time.

Total charges for the program for students completing on time in 2018: \$64,824 Total charges may be higher for students that do not complete on time.

Student's Initials: \_\_\_\_\_ Date: \_\_\_\_\_



# **Federal Student Loan Debt**

Calendar Year(s)	Most recent three year cohort default rate, as reported by the United States Department of Education. <sup>1</sup>	The percentage of enrolled students in 2017/18 receiving federal student loans to pay for this program.	The percentage of graduates in 2017/18 who took out federal student loans to pay for this program.	The average amount of federal student loan debt of 2017/18 graduates who took out federal student loans at this institution.
2017	11.2%	65%	73%	\$30,208
2018	9.9%	61%	76%	\$30,873

<sup>1</sup>The percentage of students who defaulted on their federal student loans is called the Cohort Default Rate (CDR). It shows the percentage of this school's students who were more than 270 days (9 months) behind on their federal student loans within three years of when the first payment was due. This is the most recent CDR reported by the U.S. Department of Education.

Student's Initials: \_\_\_\_\_ Date:



This fact sheet is filed with the Bureau for Private Postsecondary Education. Regardless of any information you may have relating to completion rates, placement rates, starting salaries, or license exam passage rates, this fact sheet contains the information as calculated pursuant to state law.

Any questions a student may have regarding this fact sheet that have not been satisfactorily answered by the institution may be directed to the Bureau for Private Postsecondary Education at 2535 Capitol Oaks Drive, Suite 400, Sacramento, CA 95833, www.bppe.ca.gov, toll-free telephone number (888) 370-7589 or by fax (916) 263-1897.

My signature below certifies that I have read and understand this School Performance Fact Sheet. The School Performance Fact Sheet was reviewed and discussed with a school official prior to signing an enrollment agreement.

Student's Name (print)

**Student's Signature** 

Date

**Advisor's Signature** 

Date



## **Definitions**

- "Number of Students Who Began the Program" means the number of students who began a program who were scheduled to complete the program within 100% of the published program length within the reporting calendar year and excludes all students who cancelled during the cancellation period.
- "Students Available for Graduation" is the number of students who began the program minus the number of students who have died, been incarcerated, or been called to active military duty.
- "Number of On-time Graduates" is the number of students who completed the program within 100% of the published program length within the reporting calendar year.
- "On-time Completion Rate" is the number of on-time graduates divided by the number of students available for graduation.
- "150% Graduates" is the number of students who completed the program within 150% of the program length (includes on-time graduates).
- "150% Completion Rate" is the number of students who completed the program in the reported calendar year within 150% of the published program length, including on-time graduates, divided by the number of students available for graduation.
- "Graduates Available for Employment" means the number of graduates minus the number of graduates unavailable for employment.
- "Graduates Unavailable for Employment" means the graduates who, after graduation, die, become incarcerated, are called to active military duty, are international students that leave the United States or do not have a visa allowing employment in the United States, or are continuing their education in an accredited or bureau-approved postsecondary institution.
- "Graduates Employed in the Field" means graduates who beginning within six months after a student completes the applicable educational program are gainfully employed, whose employment has been reported, and for whom the institution has documented verification of employment. For occupations for which the state requires passing an examination, the six month period begins after the announcement of the examination results for the first examination available after a student completes an applicable educational program.



- "Placement Rate Employed in the Field" is calculated by dividing the number of graduates gainfully employed in the field by the number of graduates available for employment.
- "Number of Graduates Taking Exam" is the number of graduates who took the first available exam in the reported calendar year.
- "First Available Exam Date" is the date for the first available exam after a student completed a program.
- "Passage Rate" is calculated by dividing the number of graduates who passed the exam by the number of graduates who took the reported licensing exam.
- "Number Who Passed First Available Exam" is the number of graduates who took and passed the first available licensing exam after completing the program.
- "Salary" is as reported by graduate or graduate's employer.
- "No Salary Information Reported" is the number of graduates for whom, after making reasonable attempts, the school was not able to obtain salary information.
- "n/a" indicates that information is not available because either the program is too new or the information is not applicable to the program.



# STATE OF CALIFORNIA STUDENT'S RIGHT TO CANCEL

# A signed and dated copy of right to cancel must be attached to the enrollment agreement/graduate registration form of every California resident enrolling at DeVry University.

The Bureau for Private Postsecondary Education (BPPE) requires a full refund will be made to any student who cancels the enrollment agreement and obtains a refund of charges paid through attendance at the first class session, or the seventh day after enrollment, whichever is later.

DeVry's California Buyer's Right to Cancel policy allows students to cancel their enrollment agreement at any time prior to midnight of the tenth business day after signing an enrollment agreement, or through attendance at the first class session, whichever is later, for a return of all monies paid. The application fee will be refunded within 10 business days. To cancel enrollment, submit a signed and dated notice stating the applicant no longer wishes to enroll with the applicant's name and address (required to process the cancellation) to:

#### By mail:

DeVry University 1200 East Diehl Road Naperville, IL 60563 Attn: Customer Service

**By fax:** 630-574-1968

By email: DVUApplicationCancellations@devry.edu

My signature below certifies that I have read and understand the information contained in the California Student's Right to Cancel and that I have received an exact copy.

Student's Name (print)	Student's Signature	Date	
Advisor's Signature	Date		



Bachelor of Science in Computer Engineering Technology

4.5 years with full-time enrollment2970 E. Inland Empire Blvd., Suite 100Ontario, CA 91764909-622-8866

www.devry.edu

# SCHOOL PERFORMANCE FACT SHEET: Calendar years 2017 & 2018

**On-Time Completion Rates (Graduation Rates)** (includes data for the two calendar years prior to reporting)

Calendar Year	Number of Students Who Began The Program	Students Available for Graduation	Number of On- Time Graduates	On-Time Completion Rate
2017	27	27	1	4%
2018	38	38	3	8%

Student's Initials: \_\_\_\_\_ Date: \_\_\_\_



#### Job Placement Rates (includes data for the two calendar years prior to reporting)

Calendar Year	Number of Students Who Began Program	Number of Graduates	Graduates Available for Employment	Graduates Employed in the Field	Placement Rate % Employed in the Field
2017	27	1	1	0	0%
2018	38	3	3	0	0%

You may obtain from the institution a list of the employment positions determined to be in the field for which a student received education and training. For undergraduate programs, this information is found within the academic catalog accessible at <u>https://www.devry.edu/d/US\_Catalog.pdf</u>. For graduate programs, this information is found within the academic catalog accessible at <u>https://www.devry.edu/d/US\_Catalog.pdf</u>.

### **<u>Gainfully Employed Categories</u>** (includes data for the two calendar years prior to reporting)

Calendar Year	Graduates Employed in the Field 20-29 Hours per Week	Graduates Employed in the Field at Least 30 Hours Per Week	Total Graduates Employed in the Field
2017	0	0	0
2018	0	0	0

#### Part-Time vs. Full-Time Employment

# Single Position vs. Concurrent Aggregated Position

Calendar Year	Graduates Employed in the Field in a Single Position	Graduates Employed in the Field in Concurrent Aggregated Positions	Total Graduates Employed in the Field
2017	0	0	0
2018	0	0	0



# Self-Employed / Freelance Positions

Calendar Year	Graduates Employed who are Self-Employed or Working Freelance	Total Graduates Employed in the Field
2017	0	0
2018	0	0

# **Institutional Employment**

Calendar Year	Graduates Employed in the Field who are Employed by the Institution, an Employer owned by the Institution, or an employer who Shares Ownership with the Institution.	Total Graduates Employed in the Field
2017	0	0
2018	0	0

Student's Initials: \_\_\_\_\_ Date: \_\_\_\_

Initial only after you have had sufficient time to read and understand the information.

# License Examination Passage Rates (includes data for the two calendar years prior to reporting)

This program does not prepare students for a state licensure examination or this information is not available.

Calendar Year	Number of Graduates	Number of Students Taking Exam	Number Who Passed Exam	Number Who Failed Exam	Passage Rate
2017	n/a	n/a	n/a	n/a	n/a
2018	n/a	n/a	n/a	n/a	n/a

Student's Initials: \_\_\_\_\_ Date: \_\_\_\_\_



#### Salary and Wage Information (includes data for the two calendar years prior to reporting)

Calendar Year	Graduates Available for Employment	Graduates Employed in Field	No Salary Information Reported
2017	1	0	0
2018	3	0	0

#### Annual Salary and Wages Reported for Graduates Employed in the Field

Calendar Year	\$1 - \$20,000	\$20,001 - \$25,000	\$25,001 - \$30,000	\$30,001 - \$35,000	\$35,001 - \$40,000	\$40,001 - \$45,000	\$45,001 - \$50,000
2017	0	0	0	0	0	0	0
2018	0	0	0	0	0	0	0

Calendar Year	\$50,001 - \$55,000	\$55,001 - \$60,000	\$60,001 - \$65,000	\$65,001 - \$70,000	\$70,001 - \$75,000	\$75,000 and Over
2017	0	0	0	0	0	0
2018	0	0	0	0	0	0

A list of sources used to substantiate salary disclosures is available from the school. To obtain this information, please contact a local student support advisor.

Student's Initials:\_\_\_\_\_Date: \_\_\_\_\_

#### Initial only after you have had sufficient time to read and understand the information.

#### Cost of Educational Program

Total charges for the program for students completing on time in 2017: \$74,873 Total charges may be higher for students that do not complete on time.

Total charges for the program for students completing on time in 2018: \$76,443 Total charges may be higher for students that do not complete on time.

Student's Initials: \_\_\_\_\_ Date: \_\_\_\_\_



# **Federal Student Loan Debt**

Calendar Year(s)	Most recent three year cohort default rate, as reported by the United States Department of Education. <sup>1</sup>	The percentage of enrolled students in 2017/18 receiving federal student loans to pay for this program.	The percentage of graduates in 2017/18 who took out federal student loans to pay for this program.	The average amount of federal student loan debt of 2017/18 graduates who took out federal student loans at this institution.
2017	11.2%	70%	50%	\$21,526
2018	9.9%	71%	50%	\$52,277

<sup>1</sup>The percentage of students who defaulted on their federal student loans is called the Cohort Default Rate (CDR). It shows the percentage of this school's students who were more than 270 days (9 months) behind on their federal student loans within three years of when the first payment was due. This is the most recent CDR reported by the U.S. Department of Education.

Student's Initials: \_\_\_\_\_ Date:



This fact sheet is filed with the Bureau for Private Postsecondary Education. Regardless of any information you may have relating to completion rates, placement rates, starting salaries, or license exam passage rates, this fact sheet contains the information as calculated pursuant to state law.

Any questions a student may have regarding this fact sheet that have not been satisfactorily answered by the institution may be directed to the Bureau for Private Postsecondary Education at 2535 Capitol Oaks Drive, Suite 400, Sacramento, CA 95833, www.bppe.ca.gov, toll-free telephone number (888) 370-7589 or by fax (916) 263-1897.

My signature below certifies that I have read and understand this School Performance Fact Sheet. The School Performance Fact Sheet was reviewed and discussed with a school official prior to signing an enrollment agreement.

Student's Name (print)

**Student's Signature** 

Date

**Advisor's Signature** 

Date



## **Definitions**

- "Number of Students Who Began the Program" means the number of students who began a program who were scheduled to complete the program within 100% of the published program length within the reporting calendar year and excludes all students who cancelled during the cancellation period.
- "Students Available for Graduation" is the number of students who began the program minus the number of students who have died, been incarcerated, or been called to active military duty.
- "Number of On-time Graduates" is the number of students who completed the program within 100% of the published program length within the reporting calendar year.
- "On-time Completion Rate" is the number of on-time graduates divided by the number of students available for graduation.
- "150% Graduates" is the number of students who completed the program within 150% of the program length (includes on-time graduates).
- "150% Completion Rate" is the number of students who completed the program in the reported calendar year within 150% of the published program length, including on-time graduates, divided by the number of students available for graduation.
- "Graduates Available for Employment" means the number of graduates minus the number of graduates unavailable for employment.
- "Graduates Unavailable for Employment" means the graduates who, after graduation, die, become incarcerated, are called to active military duty, are international students that leave the United States or do not have a visa allowing employment in the United States, or are continuing their education in an accredited or bureau-approved postsecondary institution.
- "Graduates Employed in the Field" means graduates who beginning within six months after a student completes the applicable educational program are gainfully employed, whose employment has been reported, and for whom the institution has documented verification of employment. For occupations for which the state requires passing an examination, the six month period begins after the announcement of the examination results for the first examination available after a student completes an applicable educational program.



- "Placement Rate Employed in the Field" is calculated by dividing the number of graduates gainfully employed in the field by the number of graduates available for employment.
- "Number of Graduates Taking Exam" is the number of graduates who took the first available exam in the reported calendar year.
- "First Available Exam Date" is the date for the first available exam after a student completed a program.
- "Passage Rate" is calculated by dividing the number of graduates who passed the exam by the number of graduates who took the reported licensing exam.
- "Number Who Passed First Available Exam" is the number of graduates who took and passed the first available licensing exam after completing the program.
- "Salary" is as reported by graduate or graduate's employer.
- "No Salary Information Reported" is the number of graduates for whom, after making reasonable attempts, the school was not able to obtain salary information.
- "n/a" indicates that information is not available because either the program is too new or the information is not applicable to the program.



# STATE OF CALIFORNIA STUDENT'S RIGHT TO CANCEL

# A signed and dated copy of right to cancel must be attached to the enrollment agreement/graduate registration form of every California resident enrolling at DeVry University.

The Bureau for Private Postsecondary Education (BPPE) requires a full refund will be made to any student who cancels the enrollment agreement and obtains a refund of charges paid through attendance at the first class session, or the seventh day after enrollment, whichever is later.

DeVry's California Buyer's Right to Cancel policy allows students to cancel their enrollment agreement at any time prior to midnight of the tenth business day after signing an enrollment agreement, or through attendance at the first class session, whichever is later, for a return of all monies paid. The application fee will be refunded within 10 business days. To cancel enrollment, submit a signed and dated notice stating the applicant no longer wishes to enroll with the applicant's name and address (required to process the cancellation) to:

#### By mail:

DeVry University 1200 East Diehl Road Naperville, IL 60563 Attn: Customer Service

**By fax:** 630-574-1968

By email: DVUApplicationCancellations@devry.edu

My signature below certifies that I have read and understand the information contained in the California Student's Right to Cancel and that I have received an exact copy.

Student's Name (print)	Student's Signature	Date	
Advisor's Signature	Date		



Associate of Applied Science in Electronics and Computer Technology

2.5 years with full-time enrollment2970 E. Inland Empire Blvd., Suite 100Ontario, CA 91764909-622-8866

www.devry.edu

# SCHOOL PERFORMANCE FACT SHEET: Calendar years 2017 & 2018

**On-Time Completion Rates (Graduation Rates)** (includes data for the two calendar years prior to reporting)

Calendar Year	Number of Students Who Began The Program	Students Available for Graduation	Number of On- Time Graduates	On-Time Completion Rate
2017	75	75	5	7%
2018	40	40	8	20%

Student's Initials: \_\_\_\_\_ Date: \_\_\_\_



#### Job Placement Rates (includes data for the two calendar years prior to reporting)

Calendar Year	Number of Students Who Began Program	Number of Graduates	Graduates Available for Employment	Graduates Employed in the Field	Placement Rate % Employed in the Field
2017	75	5	5	0	0%
2018	40	8	8	0	0%

You may obtain from the institution a list of the employment positions determined to be in the field for which a student received education and training. For undergraduate programs, this information is found within the academic catalog accessible at <a href="https://www.devry.edu/d/US">https://www.devry.edu/d/US</a> Catalog.pdf. For graduate programs, this information is found within the academic catalog accessible at <a href="https://www.devry.edu/d/US">https://www.devry.edu/d/US</a> Catalog.pdf. For graduate programs, this information is found within the academic catalog accessible at <a href="https://www.devry.edu/d/US">https://www.devry.edu/d/US</a> Catalog.pdf.

### **<u>Gainfully Employed Categories</u>** (includes data for the two calendar years prior to reporting)

Calendar Year	Graduates Employed in the Field 20-29 Hours per Week	Graduates Employed in the Field at Least 30 Hours Per Week	Total Graduates Employed in the Field
2017	0	0	0
2018	0	0	0

#### Part-Time vs. Full-Time Employment

### Single Position vs. Concurrent Aggregated Position

Calendar Year	Graduates Employed in the Field in a Single Position	Graduates Employed in the Field in Concurrent Aggregated Positions	Total Graduates Employed in the Field
2017	0	0	0
2018	0	0	0



# Self-Employed / Freelance Positions

Calendar Year	Graduates Employed who are Self-Employed or Working Freelance	Total Graduates Employed in the Field
2017	0	0
2018	0	0

# **Institutional Employment**

Calendar Year	Graduates Employed in the Field who are Employed by the Institution, an Employer owned by the Institution, or an employer who Shares Ownership with the Institution.	Total Graduates Employed in the Field
2017	0	0
2018	0	0

Student's Initials: \_\_\_\_\_ Date: \_\_\_\_

Initial only after you have had sufficient time to read and understand the information.

# License Examination Passage Rates (includes data for the two calendar years prior to reporting)

This program does not prepare students for a state licensure examination or this information is not available.

Calendar Year	Number of Graduates	Number of Students Taking Exam	Number Who Passed Exam	Number Who Failed Exam	Passage Rate
2017	n/a	n/a	n/a	n/a	n/a
2018	n/a	n/a	n/a	n/a	n/a

Student's Initials: \_\_\_\_\_ Date: \_\_\_\_\_



### Salary and Wage Information (includes data for the two calendar years prior to reporting)

Calendar Year	Graduates Available for Employment	Graduates Employed in Field	No Salary Information Reported
2017	5	0	0
2018	8	0	0

#### Annual Salary and Wages Reported for Graduates Employed in the Field

Calendar Year	\$1 - \$20,000	\$20,001 - \$25,000	\$25,001 - \$30,000	\$30,001 - \$35,000	\$35,001 - \$40,000	\$40,001 - \$45,000	\$45,001 - \$50,000
2017	0	0	0	0	0	0	0
2018	0	0	0	0	0	0	0

Calendar Year	\$50,001 - \$55,000	\$55,001 - \$60,000	\$60,001 - \$65,000	\$65,001 - \$70,000	\$70,001 - \$75,000	\$75,000 and Over
2017	0	0	0	0	0	0
2018	0	0	0	0	0	0

A list of sources used to substantiate salary disclosures is available from the school. To obtain this information, please contact a local student support advisor.

Student's Initials:\_\_\_\_\_Date: \_\_\_\_\_

#### Initial only after you have had sufficient time to read and understand the information.

#### Cost of Educational Program

Total charges for the program for students completing on time in 2017: \$41,007 Total charges may be higher for students that do not complete on time.

Total charges for the program for students completing on time in 2018: \$41,817 Total charges may be higher for students that do not complete on time.

Student's Initials: \_\_\_\_\_ Date: \_\_\_\_\_



# **Federal Student Loan Debt**

Calendar Year(s)	Most recent three year cohort default rate, as reported by the United States Department of Education. <sup>1</sup>	The percentage of enrolled students in 2017/18 receiving federal student loans to pay for this program.	The percentage of graduates in 2017/18 who took out federal student loans to pay for this program.	The average amount of federal student loan debt of 2017/18 graduates who took out federal student loans at this institution.
2017	11.2%	61%	100%	\$26,432
2018	9.9%	49%	50%	\$18,047

<sup>1</sup>The percentage of students who defaulted on their federal student loans is called the Cohort Default Rate (CDR). It shows the percentage of this school's students who were more than 270 days (9 months) behind on their federal student loans within three years of when the first payment was due. This is the most recent CDR reported by the U.S. Department of Education.

Student's Initials: \_\_\_\_\_ Date:



This fact sheet is filed with the Bureau for Private Postsecondary Education. Regardless of any information you may have relating to completion rates, placement rates, starting salaries, or license exam passage rates, this fact sheet contains the information as calculated pursuant to state law.

Any questions a student may have regarding this fact sheet that have not been satisfactorily answered by the institution may be directed to the Bureau for Private Postsecondary Education at 2535 Capitol Oaks Drive, Suite 400, Sacramento, CA 95833, www.bppe.ca.gov, toll-free telephone number (888) 370-7589 or by fax (916) 263-1897.

My signature below certifies that I have read and understand this School Performance Fact Sheet. The School Performance Fact Sheet was reviewed and discussed with a school official prior to signing an enrollment agreement.

Student's Name (print)

**Student's Signature** 

Date

**Advisor's Signature** 

Date



## **Definitions**

- "Number of Students Who Began the Program" means the number of students who began a program who were scheduled to complete the program within 100% of the published program length within the reporting calendar year and excludes all students who cancelled during the cancellation period.
- "Students Available for Graduation" is the number of students who began the program minus the number of students who have died, been incarcerated, or been called to active military duty.
- "Number of On-time Graduates" is the number of students who completed the program within 100% of the published program length within the reporting calendar year.
- "On-time Completion Rate" is the number of on-time graduates divided by the number of students available for graduation.
- "150% Graduates" is the number of students who completed the program within 150% of the program length (includes on-time graduates).
- "150% Completion Rate" is the number of students who completed the program in the reported calendar year within 150% of the published program length, including on-time graduates, divided by the number of students available for graduation.
- "Graduates Available for Employment" means the number of graduates minus the number of graduates unavailable for employment.
- "Graduates Unavailable for Employment" means the graduates who, after graduation, die, become incarcerated, are called to active military duty, are international students that leave the United States or do not have a visa allowing employment in the United States, or are continuing their education in an accredited or bureau-approved postsecondary institution.
- "Graduates Employed in the Field" means graduates who beginning within six months after a student completes the applicable educational program are gainfully employed, whose employment has been reported, and for whom the institution has documented verification of employment. For occupations for which the state requires passing an examination, the six month period begins after the announcement of the examination results for the first examination available after a student completes an applicable educational program.



- "Placement Rate Employed in the Field" is calculated by dividing the number of graduates gainfully employed in the field by the number of graduates available for employment.
- "Number of Graduates Taking Exam" is the number of graduates who took the first available exam in the reported calendar year.
- "First Available Exam Date" is the date for the first available exam after a student completed a program.
- "Passage Rate" is calculated by dividing the number of graduates who passed the exam by the number of graduates who took the reported licensing exam.
- "Number Who Passed First Available Exam" is the number of graduates who took and passed the first available licensing exam after completing the program.
- "Salary" is as reported by graduate or graduate's employer.
- "No Salary Information Reported" is the number of graduates for whom, after making reasonable attempts, the school was not able to obtain salary information.
- "n/a" indicates that information is not available because either the program is too new or the information is not applicable to the program.



# STATE OF CALIFORNIA STUDENT'S RIGHT TO CANCEL

# A signed and dated copy of right to cancel must be attached to the enrollment agreement/graduate registration form of every California resident enrolling at DeVry University.

The Bureau for Private Postsecondary Education (BPPE) requires a full refund will be made to any student who cancels the enrollment agreement and obtains a refund of charges paid through attendance at the first class session, or the seventh day after enrollment, whichever is later.

DeVry's California Buyer's Right to Cancel policy allows students to cancel their enrollment agreement at any time prior to midnight of the tenth business day after signing an enrollment agreement, or through attendance at the first class session, whichever is later, for a return of all monies paid. The application fee will be refunded within 10 business days. To cancel enrollment, submit a signed and dated notice stating the applicant no longer wishes to enroll with the applicant's name and address (required to process the cancellation) to:

#### By mail:

DeVry University 1200 East Diehl Road Naperville, IL 60563 Attn: Customer Service

**By fax:** 630-574-1968

By email: DVUApplicationCancellations@devry.edu

My signature below certifies that I have read and understand the information contained in the California Student's Right to Cancel and that I have received an exact copy.

Student's Name (print)	Student's Signature	Date	
Advisor's Signature	Date		



Bachelor of Science in Electronics Engineering Technology

4.5 years with full-time enrollment2970 E. Inland Empire Blvd., Suite 100Ontario, CA 91764909-622-8866

www.devry.edu

# SCHOOL PERFORMANCE FACT SHEET: Calendar years 2017 & 2018

**On-Time Completion Rates (Graduation Rates)** (includes data for the two calendar years prior to reporting)

Calendar Year	Number of Students Who Began The Program	Students Available for Graduation	Number of On- Time Graduates	On-Time Completion Rate
2017	65	65	14	22%
2018	100	98	12	12%

Student's Initials: \_\_\_\_\_ Date: \_\_\_\_



Calendar Year	Number of Students Who Began Program	Number of Graduates	Graduates Available for Employment	Graduates Employed in the Field	Placement Rate % Employed in the Field
2017	65	14	14	0	0%
2018	100	12	12	0	0%

Job Placement Rates (includes data for the two calendar years prior to reporting)

You may obtain from the institution a list of the employment positions determined to be in the field for which a student received education and training. For undergraduate programs, this information is found within the academic catalog accessible at <a href="https://www.devry.edu/d/US\_Catalog.pdf">https://www.devry.edu/d/US\_Catalog.pdf</a>. For graduate programs, this information is found within the academic catalog accessible at <a href="https://www.devry.edu/d/US\_Catalog.pdf">https://www.devry.edu/d/US\_Catalog.pdf</a>. For graduate programs, this information is found within the academic catalog accessible at <a href="https://www.devry.edu/d/US\_Catalog.pdf">https://www.devry.edu/d/US\_Catalog.pdf</a>.

#### **<u>Gainfully Employed Categories</u>** (includes data for the two calendar years prior to reporting)

Calendar Year	Graduates Employed in the Field 20-29 Hours per Week	Graduates Employed in the Field at Least 30 Hours Per Week	Total Graduates Employed in the Field
2017	0	0	0
2018	0	0	0

Part-Time vs. Full-Time Employment

# Single Position vs. Concurrent Aggregated Position

Calendar Year	Graduates Employed in the Field in a Single Position	Graduates Employed in the Field in Concurrent Aggregated Positions	Total Graduates Employed in the Field
2017	0	0	0
2018	0	0	0



www.devry.edu

# Self-Employed / Freelance Positions

Calendar Year	Graduates Employed who are Self-Employed or Working Freelance	Total Graduates Employed in the Field
2017	0	0
2018	0	0

# **Institutional Employment**

Calendar Year	Graduates Employed in the Field who are Employed by the Institution, an Employer owned by the Institution, or an employer who Shares Ownership with the Institution.	Total Graduates Employed in the Field
2017	0	0
2018	0	0

Student's Initials: \_\_\_\_\_ Date: \_\_\_\_

Initial only after you have had sufficient time to read and understand the information.

# License Examination Passage Rates (includes data for the two calendar years prior to reporting)

This program does not prepare students for a state licensure examination or this information is not available.

Calendar Year	Number of Graduates	Number of Students Taking Exam	Number Who Passed Exam	Number Who Failed Exam	Passage Rate
2017	n/a	n/a	n/a	n/a	n/a
2018	n/a	n/a	n/a	n/a	n/a

Student's Initials: \_\_\_\_\_ Date: \_\_\_\_\_



#### Salary and Wage Information (includes data for the two calendar years prior to reporting)

Calendar Year	Graduates Available for Employment	Graduates Employed in Field	No Salary Information Reported
2017	14	0	0
2018	12	0	0

#### Annual Salary and Wages Reported for Graduates Employed in the Field

Calendar Year	\$1 - \$20,000	\$20,001 - \$25,000	\$25,001 - \$30,000	\$30,001 - \$35,000	\$35,001 - \$40,000	\$40,001 - \$45,000	\$45,001 - \$50,000
2017	0	0	0	0	0	0	0
2018	0	0	0	0	0	0	0

Calendar Year	\$50,001 - \$55,000	\$55,001 - \$60,000	\$60,001 - \$65,000	\$65,001 - \$70,000	\$70,001 - \$75,000	\$75,000 and Over
2017	0	0	0	0	0	0
2018	0	0	0	0	0	0

A list of sources used to substantiate salary disclosures is available from the school. To obtain this information, please contact a local student support advisor.

Student's Initials:\_\_\_\_\_Date: \_\_\_\_\_

#### Initial only after you have had sufficient time to read and understand the information.

#### Cost of Educational Program

Total charges for the program for students completing on time in 2017: \$74,873 Total charges may be higher for students that do not complete on time.

Total charges for the program for students completing on time in 2018: \$76,443 Total charges may be higher for students that do not complete on time.

Student's Initials: \_\_\_\_\_ Date: \_\_\_\_\_



# **Federal Student Loan Debt**

Calendar Year(s)	Most recent three year cohort default rate, as reported by the United States Department of Education. <sup>1</sup>	The percentage of enrolled students in 2017/18 receiving federal student loans to pay for this program.	The percentage of graduates in 2017/18 who took out federal student loans to pay for this program.	The average amount of federal student loan debt of 2017/18 graduates who took out federal student loans at this institution.
2017	11.2%	69%	90%	\$29,959
2018	9.9%	67%	100%	\$45,144

<sup>1</sup>The percentage of students who defaulted on their federal student loans is called the Cohort Default Rate (CDR). It shows the percentage of this school's students who were more than 270 days (9 months) behind on their federal student loans within three years of when the first payment was due. This is the most recent CDR reported by the U.S. Department of Education.

Student's Initials: \_\_\_\_\_ Date:



This fact sheet is filed with the Bureau for Private Postsecondary Education. Regardless of any information you may have relating to completion rates, placement rates, starting salaries, or license exam passage rates, this fact sheet contains the information as calculated pursuant to state law.

Any questions a student may have regarding this fact sheet that have not been satisfactorily answered by the institution may be directed to the Bureau for Private Postsecondary Education at 2535 Capitol Oaks Drive, Suite 400, Sacramento, CA 95833, www.bppe.ca.gov, toll-free telephone number (888) 370-7589 or by fax (916) 263-1897.

My signature below certifies that I have read and understand this School Performance Fact Sheet. The School Performance Fact Sheet was reviewed and discussed with a school official prior to signing an enrollment agreement.

Student's Name (print)

**Student's Signature** 

Date

**Advisor's Signature** 

Date



### **Definitions**

- "Number of Students Who Began the Program" means the number of students who began a program who were scheduled to complete the program within 100% of the published program length within the reporting calendar year and excludes all students who cancelled during the cancellation period.
- "Students Available for Graduation" is the number of students who began the program minus the number of students who have died, been incarcerated, or been called to active military duty.
- "Number of On-time Graduates" is the number of students who completed the program within 100% of the published program length within the reporting calendar year.
- "On-time Completion Rate" is the number of on-time graduates divided by the number of students available for graduation.
- "150% Graduates" is the number of students who completed the program within 150% of the program length (includes on-time graduates).
- "150% Completion Rate" is the number of students who completed the program in the reported calendar year within 150% of the published program length, including on-time graduates, divided by the number of students available for graduation.
- "Graduates Available for Employment" means the number of graduates minus the number of graduates unavailable for employment.
- "Graduates Unavailable for Employment" means the graduates who, after graduation, die, become incarcerated, are called to active military duty, are international students that leave the United States or do not have a visa allowing employment in the United States, or are continuing their education in an accredited or bureau-approved postsecondary institution.
- "Graduates Employed in the Field" means graduates who beginning within six months after a student completes the applicable educational program are gainfully employed, whose employment has been reported, and for whom the institution has documented verification of employment. For occupations for which the state requires passing an examination, the six month period begins after the announcement of the examination results for the first examination available after a student completes an applicable educational program.



- "Placement Rate Employed in the Field" is calculated by dividing the number of graduates gainfully employed in the field by the number of graduates available for employment.
- "Number of Graduates Taking Exam" is the number of graduates who took the first available exam in the reported calendar year.
- "First Available Exam Date" is the date for the first available exam after a student completed a program.
- "Passage Rate" is calculated by dividing the number of graduates who passed the exam by the number of graduates who took the reported licensing exam.
- "Number Who Passed First Available Exam" is the number of graduates who took and passed the first available licensing exam after completing the program.
- "Salary" is as reported by graduate or graduate's employer.
- "No Salary Information Reported" is the number of graduates for whom, after making reasonable attempts, the school was not able to obtain salary information.
- "n/a" indicates that information is not available because either the program is too new or the information is not applicable to the program.



# STATE OF CALIFORNIA STUDENT'S RIGHT TO CANCEL

# A signed and dated copy of right to cancel must be attached to the enrollment agreement/graduate registration form of every California resident enrolling at DeVry University.

The Bureau for Private Postsecondary Education (BPPE) requires a full refund will be made to any student who cancels the enrollment agreement and obtains a refund of charges paid through attendance at the first class session, or the seventh day after enrollment, whichever is later.

DeVry's California Buyer's Right to Cancel policy allows students to cancel their enrollment agreement at any time prior to midnight of the tenth business day after signing an enrollment agreement, or through attendance at the first class session, whichever is later, for a return of all monies paid. The application fee will be refunded within 10 business days. To cancel enrollment, submit a signed and dated notice stating the applicant no longer wishes to enroll with the applicant's name and address (required to process the cancellation) to:

#### By mail:

DeVry University 1200 East Diehl Road Naperville, IL 60563 Attn: Customer Service

**By fax:** 630-574-1968

By email: DVUApplicationCancellations@devry.edu

My signature below certifies that I have read and understand the information contained in the California Student's Right to Cancel and that I have received an exact copy.

Student's Name (print)	Student's Signature	Date	
Advisor's Signature	Date		



Graduate Certificate in CPA Preparation

2.5 years with full-time enrollment2970 E. Inland Empire Blvd., Suite 100Ontario, CA 91764902-622-8866

www.devry.edu

# SCHOOL PERFORMANCE FACT SHEET: Calendar years 2017 & 2018

**On-Time Completion Rates (Graduation Rates)** (includes data for the two calendar years prior to reporting)

Calendar Year	Number of Students Who Began The Program	Students Available for Graduation	Number of On- Time Graduates	On-Time Completion Rate
2017	0	0	0	n/a
2018	2	2	0	0%

Student's Initials:\_\_\_\_\_Date: \_\_\_\_



www.devry.edu

#### Job Placement Rates (includes data for the two calendar years prior to reporting)

Calendar Year	Number of Students Who Began Program	Number of Graduates	Graduates Available for Employment	Graduates Employed in the Field	Placement Rate % Employed in the Field
2017	0	0	0	0	0%
2018	2	0	0	0	0%

You may obtain from the institution a list of the employment positions determined to be in the field for which a student received education and training. For undergraduate programs, this information is found within the academic catalog accessible at <u>https://www.devry.edu/d/US\_Catalog.pdf</u>. For graduate programs, this information is found within the academic catalog accessible at <u>https://www.devry.edu/d/US\_Catalog.pdf</u>.

#### **<u>Gainfully Employed Categories</u>** (includes data for the two calendar years prior to reporting)

Calendar Year	Graduates Employed in the Field 20-29 Hours per Week	Graduates Employed in the Field at Least 30 Hours Per Week	Total Graduates Employed in the Field
2017	0	0	0
2018	0	0	0

#### Part-Time vs. Full-Time Employment

# Single Position vs. Concurrent Aggregated Position

Calendar Year	Graduates Employed in the Field in a Single Position	Graduates Employed in the Field in Concurrent Aggregated Positions	Total Graduates Employed in the Field
2017	0	0	0
2018	0	0	0



www.devry.edu

# Self-Employed / Freelance Positions

Calendar Year	Graduates Employed who are Self-Employed or Working Freelance	Total Graduates Employed in the Field
2017	0	0
2018	0	0

# **Institutional Employment**

Calendar Year	Graduates Employed in the Field who are Employed by the Institution, an Employer owned by the Institution, or an employer who Shares Ownership with the Institution.	Total Graduates Employed in the Field
2017	0	0
2018	0	0

Student's Initials: \_\_\_\_\_ Date: \_\_\_\_

Initial only after you have had sufficient time to read and understand the information.

# License Examination Passage Rates (includes data for the two calendar years prior to reporting)

This program does not prepare students for a state licensure examination or this information is not available.

Calendar Year	Number of Graduates	Number of Students Taking Exam	Number Who Passed Exam	Number Who Failed Exam	Passage Rate
2017	n/a	n/a	n/a	n/a	n/a
2018	n/a	n/a	n/a	n/a	n/a

Student's Initials: \_\_\_\_\_ Date: \_\_\_\_\_



#### Salary and Wage Information (includes data for the two calendar years prior to reporting)

Calendar Year	Graduates Available for Employment	Graduates Employed in Field	No Salary Information Reported
2017	0	0	0
2018	0	0	0

#### Annual Salary and Wages Reported for Graduates Employed in the Field

Calendar Year	\$1 - \$20,000	\$20,001 - \$25,000	\$25,001 - \$30,000	\$30,001 - \$35,000	\$35,001 - \$40,000	\$40,001 - \$45,000	\$45,001 - \$50,000
2017	0	0	0	0	0	0	0
2018	0	0	0	0	0	0	0

Calendar Year	\$50,001 - \$55,000	\$55,001 - \$60,000	\$60,001 - \$65,000	\$65,001 - \$70,000	\$70,001 - \$75,000	\$75,000 and Over
2017	0	0	0	0	0	0
2018	0	0	0	0	0	0

A list of sources used to substantiate salary disclosures is available from the school. To obtain this information, please contact a local student support advisor.

Student's Initials:\_\_\_\_\_Date: \_\_\_\_\_

#### Initial only after you have had sufficient time to read and understand the information.

#### Cost of Educational Program

Total charges for the program for students completing on time in 2017: \$22,386 Total charges may be higher for students that do not complete on time.

Total charges for the program for students completing on time in 2018: \$22,386 Total charges may be higher for students that do not complete on time.

Student's Initials:\_\_\_\_\_Date: \_\_\_\_\_



# **Federal Student Loan Debt**

Calendar Year(s)	Most recent three year cohort default rate, as reported by the United States Department of Education. <sup>1</sup>	The percentage of enrolled students in 2017/18 receiving federal student loans to pay for this program.	The percentage of graduates in 2017/18 who took out federal student loans to pay for this program.	The average amount of federal student loan debt of 2017/18 graduates who took out federal student loans at this institution.
2017	11.2%	0%	0%	\$0
2018	9.9%	100%	0%	\$0

<sup>1</sup>The percentage of students who defaulted on their federal student loans is called the Cohort Default Rate (CDR). It shows the percentage of this school's students who were more than 270 days (9 months) behind on their federal student loans within three years of when the first payment was due. This is the most recent CDR reported by the U.S. Department of Education.

Student's Initials: \_\_\_\_\_ Date:



This fact sheet is filed with the Bureau for Private Postsecondary Education. Regardless of any information you may have relating to completion rates, placement rates, starting salaries, or license exam passage rates, this fact sheet contains the information as calculated pursuant to state law.

Any questions a student may have regarding this fact sheet that have not been satisfactorily answered by the institution may be directed to the Bureau for Private Postsecondary Education at 2535 Capitol Oaks Drive, Suite 400, Sacramento, CA 95833, www.bppe.ca.gov, toll-free telephone number (888) 370-7589 or by fax (916) 263-1897.

My signature below certifies that I have read and understand this School Performance Fact Sheet. The School Performance Fact Sheet was reviewed and discussed with a school official prior to signing an enrollment agreement.

Student's Name (print)

**Student's Signature** 

Date

**Advisor's Signature** 

Date



### **Definitions**

- "Number of Students Who Began the Program" means the number of students who began a program who were scheduled to complete the program within 100% of the published program length within the reporting calendar year and excludes all students who cancelled during the cancellation period.
- "Students Available for Graduation" is the number of students who began the program minus the number of students who have died, been incarcerated, or been called to active military duty.
- "Number of On-time Graduates" is the number of students who completed the program within 100% of the published program length within the reporting calendar year.
- "On-time Completion Rate" is the number of on-time graduates divided by the number of students available for graduation.
- "150% Graduates" is the number of students who completed the program within 150% of the program length (includes on-time graduates).
- "150% Completion Rate" is the number of students who completed the program in the reported calendar year within 150% of the published program length, including on-time graduates, divided by the number of students available for graduation.
- "Graduates Available for Employment" means the number of graduates minus the number of graduates unavailable for employment.
- "Graduates Unavailable for Employment" means the graduates who, after graduation, die, become incarcerated, are called to active military duty, are international students that leave the United States or do not have a visa allowing employment in the United States, or are continuing their education in an accredited or bureau-approved postsecondary institution.
- "Graduates Employed in the Field" means graduates who beginning within six months after a student completes the applicable educational program are gainfully employed, whose employment has been reported, and for whom the institution has documented verification of employment. For occupations for which the state requires passing an examination, the six month period begins after the announcement of the examination results for the first examination available after a student completes an applicable educational program.



- "Placement Rate Employed in the Field" is calculated by dividing the number of graduates gainfully employed in the field by the number of graduates available for employment.
- "Number of Graduates Taking Exam" is the number of graduates who took the first available exam in the reported calendar year.
- "First Available Exam Date" is the date for the first available exam after a student completed a program.
- "Passage Rate" is calculated by dividing the number of graduates who passed the exam by the number of graduates who took the reported licensing exam.
- "Number Who Passed First Available Exam" is the number of graduates who took and passed the first available licensing exam after completing the program.
- "Salary" is as reported by graduate or graduate's employer.
- "No Salary Information Reported" is the number of graduates for whom, after making reasonable attempts, the school was not able to obtain salary information.
- "n/a" indicates that information is not available because either the program is too new or the information is not applicable to the program.



# STATE OF CALIFORNIA STUDENT'S RIGHT TO CANCEL

# A signed and dated copy of right to cancel must be attached to the enrollment agreement/graduate registration form of every California resident enrolling at DeVry University.

The Bureau for Private Postsecondary Education (BPPE) requires a full refund will be made to any student who cancels the enrollment agreement and obtains a refund of charges paid through attendance at the first class session, or the seventh day after enrollment, whichever is later.

DeVry's California Buyer's Right to Cancel policy allows students to cancel their enrollment agreement at any time prior to midnight of the tenth business day after signing an enrollment agreement, or through attendance at the first class session, whichever is later, for a return of all monies paid. The application fee will be refunded within 10 business days. To cancel enrollment, submit a signed and dated notice stating the applicant no longer wishes to enroll with the applicant's name and address (required to process the cancellation) to:

#### By mail:

DeVry University 1200 East Diehl Road Naperville, IL 60563 Attn: Customer Service

**By fax:** 630-574-1968

By email: DVUApplicationCancellations@devry.edu

My signature below certifies that I have read and understand the information contained in the California Student's Right to Cancel and that I have received an exact copy.

Student's Name (print)	Student's Signature	Date	
Advisor's Signature	Date		



Master of Accounting and Financial Management

3.5/4 years with full-time enrollment 2970 E. Inland Empire Blvd., Suite 100 Ontario, CA 91764 909-622-8866

www.devry.edu

# SCHOOL PERFORMANCE FACT SHEET: Calendar years 2017 & 2018

**On-Time Completion Rates (Graduation Rates)** (includes data for the two calendar years prior to reporting)

Calendar Year	Number of Students Who Began The Program	Students Available for Graduation	Number of On- Time Graduates	On-Time Completion Rate
2017	44	44	16	36%
2018	37	37	17	46%

Student's Initials: \_\_\_\_\_ Date: \_\_\_\_



Calendar Year	Number of Students Who Began Program	Number of Graduates	Graduates Available for Employment	Graduates Employed in the Field	Placement Rate % Employed in the Field
2017	44	16	16	0	0%
2018	37	17	17	0	0%

Job Placement Rates (includes data for the two calendar years prior to reporting)

You may obtain from the institution a list of the employment positions determined to be in the field for which a student received education and training. For undergraduate programs, this information is found within the academic catalog accessible at <a href="https://www.devry.edu/d/US\_Catalog.pdf">https://www.devry.edu/d/US\_Catalog.pdf</a>. For graduate programs, this information is found within the academic catalog accessible at <a href="https://www.devry.edu/d/US\_Catalog.pdf">https://www.devry.edu/d/US\_Catalog.pdf</a>. For graduate programs, this information is found within the academic catalog accessible at <a href="https://www.devry.edu/d/US\_Catalog.pdf">https://www.devry.edu/d/US\_Catalog.pdf</a>.

#### <u>Gainfully Employed Categories (includes data for the two calendar years prior to reporting)</u>

Calendar Year	Graduates Employed in the Field 20-29 Hours per Week	Graduates Employed in the Field at Least 30 Hours Per Week	Total Graduates Employed in the Field
2017	0	0	0
2018	0	0	0

Part-Time vs. Full-Time Employment

# Single Position vs. Concurrent Aggregated Position

Calendar Year	Graduates Employed in the Field in a Single Position	Graduates Employed in the Field in Concurrent Aggregated Positions	Total Graduates Employed in the Field
2017	0	0	0
2018	0	0	0



www.devry.edu

# Self-Employed / Freelance Positions

Calendar Year	Graduates Employed who are Self-Employed or Working Freelance	Total Graduates Employed in the Field
2017	0	0
2018	0	0

# **Institutional Employment**

Calendar Year	Graduates Employed in the Field who are Employed by the Institution, an Employer owned by the Institution, or an employer who Shares Ownership with the Institution.	Total Graduates Employed in the Field
2017	0	0
2018	0	0

Student's Initials: \_\_\_\_\_ Date: \_\_\_\_

Initial only after you have had sufficient time to read and understand the information.

# License Examination Passage Rates (includes data for the two calendar years prior to reporting)

This program does not prepare students for a state licensure examination or this information is not available.

Calendar Year	Number of Graduates	Number of Students Taking Exam	Number Who Passed Exam	Number Who Failed Exam	Passage Rate
2017	n/a	n/a	n/a	n/a	n/a
2018	n/a	n/a	n/a	n/a	n/a

Student's Initials: \_\_\_\_\_ Date: \_\_\_\_\_



#### Salary and Wage Information (includes data for the two calendar years prior to reporting)

Calendar Year	Graduates Available for Employment	Graduates Employed in Field	No Salary Information Reported
2017	16	0	0
2018	17	0	0

#### Annual Salary and Wages Reported for Graduates Employed in the Field

Calendar Year	\$1 - \$20,000	\$20,001 - \$25,000	\$25,001 - \$30,000	\$30,001 - \$35,000	\$35,001 - \$40,000	\$40,001 - \$45,000	\$45,001 - \$50,000
2017	0	0	0	0	0	0	0
2018	0	0	0	0	0	0	0

Calendar Year	\$50,001 - \$55,000	\$55,001 - \$60,000	\$60,001 - \$65,000	\$65,001 - \$70,000	\$70,001 - \$75,000	\$75,000 and Over
2017	0	0	0	0	0	0
2018	0	0	0	0	0	0

A list of sources used to substantiate salary disclosures is available from the school. To obtain this information, please contact a local student support advisor.

Student's Initials:\_\_\_\_\_Date: \_\_\_\_\_

#### Initial only after you have had sufficient time to read and understand the information.

#### Cost of Educational Program

Total charges for the program for students completing on time in 2017: \$29,520 / \$31,344 Total charges may be higher for students that do not complete on time.

Total charges for the program for students completing on time in 2018: \$29,520 / \$31,344 Total charges may be higher for students that do not complete on time.

Student's Initials: \_\_\_\_\_ Date: \_\_\_\_\_



# **Federal Student Loan Debt**

Calendar Year(s)	Most recent three year cohort default rate, as reported by the United States Department of Education. <sup>1</sup>	The percentage of enrolled students in 2017/18 receiving federal student loans to pay for this program.	The percentage of graduates in 2017/18 who took out federal student loans to pay for this program.	The average amount of federal student loan debt of 2017/18 graduates who took out federal student loans at this institution.
2017	11.2%	58%	75%	\$45,210
2018	9.9%	52%	71%	\$48,605

<sup>1</sup>The percentage of students who defaulted on their federal student loans is called the Cohort Default Rate (CDR). It shows the percentage of this school's students who were more than 270 days (9 months) behind on their federal student loans within three years of when the first payment was due. This is the most recent CDR reported by the U.S. Department of Education.

Student's Initials: \_\_\_\_\_ Date:



This fact sheet is filed with the Bureau for Private Postsecondary Education. Regardless of any information you may have relating to completion rates, placement rates, starting salaries, or license exam passage rates, this fact sheet contains the information as calculated pursuant to state law.

Any questions a student may have regarding this fact sheet that have not been satisfactorily answered by the institution may be directed to the Bureau for Private Postsecondary Education at 2535 Capitol Oaks Drive, Suite 400, Sacramento, CA 95833, www.bppe.ca.gov, toll-free telephone number (888) 370-7589 or by fax (916) 263-1897.

My signature below certifies that I have read and understand this School Performance Fact Sheet. The School Performance Fact Sheet was reviewed and discussed with a school official prior to signing an enrollment agreement.

Student's Name (print)

**Student's Signature** 

Date

**Advisor's Signature** 

Date



### **Definitions**

- "Number of Students Who Began the Program" means the number of students who began a program who were scheduled to complete the program within 100% of the published program length within the reporting calendar year and excludes all students who cancelled during the cancellation period.
- "Students Available for Graduation" is the number of students who began the program minus the number of students who have died, been incarcerated, or been called to active military duty.
- "Number of On-time Graduates" is the number of students who completed the program within 100% of the published program length within the reporting calendar year.
- "On-time Completion Rate" is the number of on-time graduates divided by the number of students available for graduation.
- "150% Graduates" is the number of students who completed the program within 150% of the program length (includes on-time graduates).
- "150% Completion Rate" is the number of students who completed the program in the reported calendar year within 150% of the published program length, including on-time graduates, divided by the number of students available for graduation.
- "Graduates Available for Employment" means the number of graduates minus the number of graduates unavailable for employment.
- "Graduates Unavailable for Employment" means the graduates who, after graduation, die, become incarcerated, are called to active military duty, are international students that leave the United States or do not have a visa allowing employment in the United States, or are continuing their education in an accredited or bureau-approved postsecondary institution.
- "Graduates Employed in the Field" means graduates who beginning within six months after a student completes the applicable educational program are gainfully employed, whose employment has been reported, and for whom the institution has documented verification of employment. For occupations for which the state requires passing an examination, the six month period begins after the announcement of the examination results for the first examination available after a student completes an applicable educational program.



- "Placement Rate Employed in the Field" is calculated by dividing the number of graduates gainfully employed in the field by the number of graduates available for employment.
- "Number of Graduates Taking Exam" is the number of graduates who took the first available exam in the reported calendar year.
- "First Available Exam Date" is the date for the first available exam after a student completed a program.
- "Passage Rate" is calculated by dividing the number of graduates who passed the exam by the number of graduates who took the reported licensing exam.
- "Number Who Passed First Available Exam" is the number of graduates who took and passed the first available licensing exam after completing the program.
- "Salary" is as reported by graduate or graduate's employer.
- "No Salary Information Reported" is the number of graduates for whom, after making reasonable attempts, the school was not able to obtain salary information.
- "n/a" indicates that information is not available because either the program is too new or the information is not applicable to the program.



# STATE OF CALIFORNIA STUDENT'S RIGHT TO CANCEL

# A signed and dated copy of right to cancel must be attached to the enrollment agreement/graduate registration form of every California resident enrolling at DeVry University.

The Bureau for Private Postsecondary Education (BPPE) requires a full refund will be made to any student who cancels the enrollment agreement and obtains a refund of charges paid through attendance at the first class session, or the seventh day after enrollment, whichever is later.

DeVry's California Buyer's Right to Cancel policy allows students to cancel their enrollment agreement at any time prior to midnight of the tenth business day after signing an enrollment agreement, or through attendance at the first class session, whichever is later, for a return of all monies paid. The application fee will be refunded within 10 business days. To cancel enrollment, submit a signed and dated notice stating the applicant no longer wishes to enroll with the applicant's name and address (required to process the cancellation) to:

#### By mail:

DeVry University 1200 East Diehl Road Naperville, IL 60563 Attn: Customer Service

**By fax:** 630-574-1968

By email: DVUApplicationCancellations@devry.edu

My signature below certifies that I have read and understand the information contained in the California Student's Right to Cancel and that I have received an exact copy.

Student's Name (print)	Student's Signature	Date	
Advisor's Signature	Date		



Master of Business Administration

4 years with full-time enrollment 2970 E. Inland Empire Blvd., Suite 100 Ontario, CA 91764 909-622-8866

www.devry.edu

# SCHOOL PERFORMANCE FACT SHEET: Calendar years 2017 & 2018

**On-Time Completion Rates (Graduation Rates)** (includes data for the two calendar years prior to reporting)

Calendar Year	Number of Students Who Began The Program	Students Available for Graduation	Number of On- Time Graduates	On-Time Completion Rate
2017	134	133	58	44%
2018	125	125	60	48%

Student's Initials: \_\_\_\_\_ Date: \_\_\_\_





www.devry.edu

#### Job Placement Rates (includes data for the two calendar years prior to reporting)

Calendar Year	Number of Students Who Began Program	Number of Graduates	Graduates Available for Employment	Graduates Employed in the Field	Placement Rate % Employed in the Field
2017	134	58	58	0	0%
2018	125	60	60	0	0%

You may obtain from the institution a list of the employment positions determined to be in the field for which a student received education and training. For undergraduate programs, this information is found within the academic catalog accessible at <u>https://www.devry.edu/d/US\_Catalog.pdf</u>. For graduate programs, this information is found within the academic catalog accessible at <u>https://www.devry.edu/d/US\_Catalog.pdf</u>.

#### **<u>Gainfully Employed Categories</u>** (includes data for the two calendar years prior to reporting)

Calendar Year	Graduates Employed in the Field 20-29 Hours per Week	Graduates Employed in the Field at Least 30 Hours Per Week	Total Graduates Employed in the Field
2017	0	0	0
2018	0	0	0

#### Part-Time vs. Full-Time Employment

# Single Position vs. Concurrent Aggregated Position

Calendar Year	Graduates Employed in the Field in a Single Position	Graduates Employed in the Field in Concurrent Aggregated Positions	Total Graduates Employed in the Field
2017	0	0	0
2018	0	0	0



www.devry.edu

# Self-Employed / Freelance Positions

Calendar Year	Graduates Employed who are Self-Employed or Working Freelance	Total Graduates Employed in the Field
2017	0	0
2018	0	0

# **Institutional Employment**

Calendar Year	Graduates Employed in the Field who are Employed by the Institution, an Employer owned by the Institution, or an employer who Shares Ownership with the Institution.	Total Graduates Employed in the Field
2017	0	0
2018	0	0

Student's Initials: \_\_\_\_\_ Date: \_\_\_\_

Initial only after you have had sufficient time to read and understand the information.

# License Examination Passage Rates (includes data for the two calendar years prior to reporting)

This program does not prepare students for a state licensure examination or this information is not available.

Calendar Year	Number of Graduates	Number of Students Taking Exam	Number Who Passed Exam	Number Who Failed Exam	Passage Rate
2017	n/a	n/a	n/a	n/a	n/a
2018	n/a	n/a	n/a	n/a	n/a

Student's Initials: \_\_\_\_\_ Date: \_\_\_\_\_



#### Salary and Wage Information (includes data for the two calendar years prior to reporting)

Calendar Year	Graduates Available for Employment	Graduates Employed in Field	No Salary Information Reported
2017	58	0	0
2018	60	0	0

#### Annual Salary and Wages Reported for Graduates Employed in the Field

Calendar Year	\$1 - \$20,000	\$20,001 - \$25,000	\$25,001 - \$30,000	\$30,001 - \$35,000	\$35,001 - \$40,000	\$40,001 - \$45,000	\$45,001 - \$50,000
2017	0	0	0	0	0	0	0
2018	0	0	0	0	0	0	0

Calendar Year	\$50,001 - \$55,000	\$55,001 - \$60,000	\$60,001 - \$65,000	\$65,001 - \$70,000	\$70,001 - \$75,000	\$75,000 and Over
2017	0	0	0	0	0	0
2018	0	0	0	0	0	0

A list of sources used to substantiate salary disclosures is available from the school. To obtain this information, please contact a local student support advisor.

Student's Initials:\_\_\_\_\_Date: \_\_\_\_\_

#### Initial only after you have had sufficient time to read and understand the information.

#### Cost of Educational Program

Total charges for the program for students completing on time in 2017: \$31,344 / \$38,478 / \$45,612 Total charges may be higher for students that do not complete on time.

Total charges for the program for students completing on time in 2018: \$31,344 / \$38,478 / \$45,612 Total charges may be higher for students that do not complete on time.

Student's Initials:\_\_\_\_\_Date: \_\_\_\_\_



# **Federal Student Loan Debt**

Calendar Year(s)	Most recent three year cohort default rate, as reported by the United States Department of Education. <sup>1</sup>	The percentage of enrolled students in 2017/18 receiving federal student loans to pay for this program.	The percentage of graduates in 2017/18 who took out federal student loans to pay for this program.	The average amount of federal student loan debt of 2017/18 graduates who took out federal student loans at this institution.
2017	11.2%	47%	50%	\$48,736
2018	9.9%	42%	50%	\$43,060

<sup>1</sup>The percentage of students who defaulted on their federal student loans is called the Cohort Default Rate (CDR). It shows the percentage of this school's students who were more than 270 days (9 months) behind on their federal student loans within three years of when the first payment was due. This is the most recent CDR reported by the U.S. Department of Education.

Student's Initials: \_\_\_\_\_ Date:



This fact sheet is filed with the Bureau for Private Postsecondary Education. Regardless of any information you may have relating to completion rates, placement rates, starting salaries, or license exam passage rates, this fact sheet contains the information as calculated pursuant to state law.

Any questions a student may have regarding this fact sheet that have not been satisfactorily answered by the institution may be directed to the Bureau for Private Postsecondary Education at 2535 Capitol Oaks Drive, Suite 400, Sacramento, CA 95833, www.bppe.ca.gov, toll-free telephone number (888) 370-7589 or by fax (916) 263-1897.

My signature below certifies that I have read and understand this School Performance Fact Sheet. The School Performance Fact Sheet was reviewed and discussed with a school official prior to signing an enrollment agreement.

Student's Name (print)

**Student's Signature** 

Date

**Advisor's Signature** 

Date



### **Definitions**

- "Number of Students Who Began the Program" means the number of students who began a program who were scheduled to complete the program within 100% of the published program length within the reporting calendar year and excludes all students who cancelled during the cancellation period.
- "Students Available for Graduation" is the number of students who began the program minus the number of students who have died, been incarcerated, or been called to active military duty.
- "Number of On-time Graduates" is the number of students who completed the program within 100% of the published program length within the reporting calendar year.
- "On-time Completion Rate" is the number of on-time graduates divided by the number of students available for graduation.
- "150% Graduates" is the number of students who completed the program within 150% of the program length (includes on-time graduates).
- "150% Completion Rate" is the number of students who completed the program in the reported calendar year within 150% of the published program length, including on-time graduates, divided by the number of students available for graduation.
- "Graduates Available for Employment" means the number of graduates minus the number of graduates unavailable for employment.
- "Graduates Unavailable for Employment" means the graduates who, after graduation, die, become incarcerated, are called to active military duty, are international students that leave the United States or do not have a visa allowing employment in the United States, or are continuing their education in an accredited or bureau-approved postsecondary institution.
- "Graduates Employed in the Field" means graduates who beginning within six months after a student completes the applicable educational program are gainfully employed, whose employment has been reported, and for whom the institution has documented verification of employment. For occupations for which the state requires passing an examination, the six month period begins after the announcement of the examination results for the first examination available after a student completes an applicable educational program.



- "Placement Rate Employed in the Field" is calculated by dividing the number of graduates gainfully employed in the field by the number of graduates available for employment.
- "Number of Graduates Taking Exam" is the number of graduates who took the first available exam in the reported calendar year.
- "First Available Exam Date" is the date for the first available exam after a student completed a program.
- "Passage Rate" is calculated by dividing the number of graduates who passed the exam by the number of graduates who took the reported licensing exam.
- "Number Who Passed First Available Exam" is the number of graduates who took and passed the first available licensing exam after completing the program.
- "Salary" is as reported by graduate or graduate's employer.
- "No Salary Information Reported" is the number of graduates for whom, after making reasonable attempts, the school was not able to obtain salary information.
- "n/a" indicates that information is not available because either the program is too new or the information is not applicable to the program.



# STATE OF CALIFORNIA STUDENT'S RIGHT TO CANCEL

# A signed and dated copy of right to cancel must be attached to the enrollment agreement/graduate registration form of every California resident enrolling at DeVry University.

The Bureau for Private Postsecondary Education (BPPE) requires a full refund will be made to any student who cancels the enrollment agreement and obtains a refund of charges paid through attendance at the first class session, or the seventh day after enrollment, whichever is later.

DeVry's California Buyer's Right to Cancel policy allows students to cancel their enrollment agreement at any time prior to midnight of the tenth business day after signing an enrollment agreement, or through attendance at the first class session, whichever is later, for a return of all monies paid. The application fee will be refunded within 10 business days. To cancel enrollment, submit a signed and dated notice stating the applicant no longer wishes to enroll with the applicant's name and address (required to process the cancellation) to:

#### By mail:

DeVry University 1200 East Diehl Road Naperville, IL 60563 Attn: Customer Service

**By fax:** 630-574-1968

By email: DVUApplicationCancellations@devry.edu

My signature below certifies that I have read and understand the information contained in the California Student's Right to Cancel and that I have received an exact copy.

Student's Name (print)	Student's Signature	Date	
Advisor's Signature	Date		



Master of Human Resource Management

3.5 years with full-time enrollment2970 E. Inland Empire Blvd., Suite 100Ontario, CA 91764909-622-8866

www.devry.edu

# SCHOOL PERFORMANCE FACT SHEET: Calendar years 2017 & 2018

**On-Time Completion Rates (Graduation Rates)** (includes data for the two calendar years prior to reporting)

Calendar Year	Number of Students Who Began The Program	Students Available for Graduation	Number of On- Time Graduates	On-Time Completion Rate
2017	13	13	6	46%
2018	16	16	5	31%

Student's Initials: \_\_\_\_\_ Date: \_\_\_\_



www.devry.edu

#### Job Placement Rates (includes data for the two calendar years prior to reporting)

Calendar Year	Number of Students Who Began Program	Number of Graduates	Graduates Available for Employment	Graduates Employed in the Field	Placement Rate % Employed in the Field
2017	13	6	6	0	0%
2018	16	5	5	0	0%

You may obtain from the institution a list of the employment positions determined to be in the field for which a student received education and training. For undergraduate programs, this information is found within the academic catalog accessible at <a href="https://www.devry.edu/d/US">https://www.devry.edu/d/US</a> Catalog.pdf. For graduate programs, this information is found within the academic catalog accessible at <a href="https://www.devry.edu/d/US">https://www.devry.edu/d/US</a> Catalog.pdf. For graduate programs, this information is found within the academic catalog accessible at <a href="https://www.devry.edu/d/US">https://www.devry.edu/d/US</a> Catalog.pdf.

#### <u>Gainfully Employed Categories (includes data for the two calendar years prior to reporting)</u>

Calendar Year	Graduates Employed in the Field 20-29 Hours per Week	Graduates Employed in the Field at Least 30 Hours Per Week	Total Graduates Employed in the Field
2017	0	0	0
2018	0	0	0

#### Part-Time vs. Full-Time Employment

#### Single Position vs. Concurrent Aggregated Position

Calendar Year	Graduates Employed in the Field in a Single Position	Graduates Employed in the Field in Concurrent Aggregated Positions	Total Graduates Employed in the Field
2017	0	0	0
2018	0	0	0



www.devry.edu

# Self-Employed / Freelance Positions

Calendar Year	Graduates Employed who are Self-Employed or Working Freelance	Total Graduates Employed in the Field
2017	0	0
2018	0	0

# **Institutional Employment**

Calendar Year	Graduates Employed in the Field who are Employed by the Institution, an Employer owned by the Institution, or an employer who Shares Ownership with the Institution.	Total Graduates Employed in the Field
2017	0	0
2018	0	0

Student's Initials: \_\_\_\_\_ Date: \_\_\_\_

Initial only after you have had sufficient time to read and understand the information.

# License Examination Passage Rates (includes data for the two calendar years prior to reporting)

This program does not prepare students for a state licensure examination or this information is not available.

Calendar Year	Number of Graduates	Number of Students Taking Exam	Number Who Passed Exam	Number Who Failed Exam	Passage Rate
2017	n/a	n/a	n/a	n/a	n/a
2018	n/a	n/a	n/a	n/a	n/a

Student's Initials: \_\_\_\_\_ Date: \_\_\_\_\_



#### Salary and Wage Information (includes data for the two calendar years prior to reporting)

Calendar Year	Graduates Available for Employment	Graduates Employed in Field	No Salary Information Reported
2017	6	0	0
2018	5	0	0

#### Annual Salary and Wages Reported for Graduates Employed in the Field

Calendar Year	\$1 - \$20,000	\$20,001 - \$25,000	\$25,001 - \$30,000	\$30,001 - \$35,000	\$35,001 - \$40,000	\$40,001 - \$45,000	\$45,001 - \$50,000
2017	0	0	0	0	0	0	0
2018	0	0	0	0	0	0	0

Calendar Year	\$50,001 - \$55,000	\$55,001 - \$60,000	\$60,001 - \$65,000	\$65,001 - \$70,000	\$70,001 - \$75,000	\$75,000 and Over
2017	0	0	0	0	0	0
2018	0	0	0	0	0	0

A list of sources used to substantiate salary disclosures is available from the school. To obtain this information, please contact a local student support advisor.

Student's Initials:\_\_\_\_\_Date: \_\_\_\_\_

#### Initial only after you have had sufficient time to read and understand the information.

#### Cost of Educational Program

Total charges for the program for students completing on time in 2017: \$31,344 Total charges may be higher for students that do not complete on time.

Total charges for the program for students completing on time in 2018: \$31,344 Total charges may be higher for students that do not complete on time.

Student's Initials: \_\_\_\_\_ Date: \_\_\_\_\_



# **Federal Student Loan Debt**

Calendar Year(s)	Most recent three year cohort default rate, as reported by the United States Department of Education. <sup>1</sup>	The percentage of enrolled students in 2017/18 receiving federal student loans to pay for this program.	The percentage of graduates in 2017/18 who took out federal student loans to pay for this program.	The average amount of federal student loan debt of 2017/18 graduates who took out federal student loans at this institution.
2017	11.2%	69%	100%	\$39,142
2018	9.9%	60%	75%	\$26,843

<sup>1</sup>The percentage of students who defaulted on their federal student loans is called the Cohort Default Rate (CDR). It shows the percentage of this school's students who were more than 270 days (9 months) behind on their federal student loans within three years of when the first payment was due. This is the most recent CDR reported by the U.S. Department of Education.

Student's Initials: \_\_\_\_\_ Date:



This fact sheet is filed with the Bureau for Private Postsecondary Education. Regardless of any information you may have relating to completion rates, placement rates, starting salaries, or license exam passage rates, this fact sheet contains the information as calculated pursuant to state law.

Any questions a student may have regarding this fact sheet that have not been satisfactorily answered by the institution may be directed to the Bureau for Private Postsecondary Education at 2535 Capitol Oaks Drive, Suite 400, Sacramento, CA 95833, www.bppe.ca.gov, toll-free telephone number (888) 370-7589 or by fax (916) 263-1897.

My signature below certifies that I have read and understand this School Performance Fact Sheet. The School Performance Fact Sheet was reviewed and discussed with a school official prior to signing an enrollment agreement.

Student's Name (print)

**Student's Signature** 

Date

**Advisor's Signature** 

Date



## **Definitions**

- "Number of Students Who Began the Program" means the number of students who began a program who were scheduled to complete the program within 100% of the published program length within the reporting calendar year and excludes all students who cancelled during the cancellation period.
- "Students Available for Graduation" is the number of students who began the program minus the number of students who have died, been incarcerated, or been called to active military duty.
- "Number of On-time Graduates" is the number of students who completed the program within 100% of the published program length within the reporting calendar year.
- "On-time Completion Rate" is the number of on-time graduates divided by the number of students available for graduation.
- "150% Graduates" is the number of students who completed the program within 150% of the program length (includes on-time graduates).
- "150% Completion Rate" is the number of students who completed the program in the reported calendar year within 150% of the published program length, including on-time graduates, divided by the number of students available for graduation.
- "Graduates Available for Employment" means the number of graduates minus the number of graduates unavailable for employment.
- "Graduates Unavailable for Employment" means the graduates who, after graduation, die, become incarcerated, are called to active military duty, are international students that leave the United States or do not have a visa allowing employment in the United States, or are continuing their education in an accredited or bureau-approved postsecondary institution.
- "Graduates Employed in the Field" means graduates who beginning within six months after a student completes the applicable educational program are gainfully employed, whose employment has been reported, and for whom the institution has documented verification of employment. For occupations for which the state requires passing an examination, the six month period begins after the announcement of the examination results for the first examination available after a student completes an applicable educational program.



- "Placement Rate Employed in the Field" is calculated by dividing the number of graduates gainfully employed in the field by the number of graduates available for employment.
- "Number of Graduates Taking Exam" is the number of graduates who took the first available exam in the reported calendar year.
- "First Available Exam Date" is the date for the first available exam after a student completed a program.
- "Passage Rate" is calculated by dividing the number of graduates who passed the exam by the number of graduates who took the reported licensing exam.
- "Number Who Passed First Available Exam" is the number of graduates who took and passed the first available licensing exam after completing the program.
- "Salary" is as reported by graduate or graduate's employer.
- "No Salary Information Reported" is the number of graduates for whom, after making reasonable attempts, the school was not able to obtain salary information.
- "n/a" indicates that information is not available because either the program is too new or the information is not applicable to the program.



# STATE OF CALIFORNIA STUDENT'S RIGHT TO CANCEL

# A signed and dated copy of right to cancel must be attached to the enrollment agreement/graduate registration form of every California resident enrolling at DeVry University.

The Bureau for Private Postsecondary Education (BPPE) requires a full refund will be made to any student who cancels the enrollment agreement and obtains a refund of charges paid through attendance at the first class session, or the seventh day after enrollment, whichever is later.

DeVry's California Buyer's Right to Cancel policy allows students to cancel their enrollment agreement at any time prior to midnight of the tenth business day after signing an enrollment agreement, or through attendance at the first class session, whichever is later, for a return of all monies paid. The application fee will be refunded within 10 business days. To cancel enrollment, submit a signed and dated notice stating the applicant no longer wishes to enroll with the applicant's name and address (required to process the cancellation) to:

#### By mail:

DeVry University 1200 East Diehl Road Naperville, IL 60563 Attn: Customer Service

**By fax:** 630-574-1968

By email: DVUApplicationCancellations@devry.edu

My signature below certifies that I have read and understand the information contained in the California Student's Right to Cancel and that I have received an exact copy.

Student's Name (print)	Student's Signature	Date	
Advisor's Signature	Date		



Master of Information Systems Management

4 years with full-time enrollment 2970 E. Inland Empire Blvd., Suite 100 Ontario, CA 91764 909-622-8866

www.devry.edu

# SCHOOL PERFORMANCE FACT SHEET: Calendar years 2017 & 2018

**On-Time Completion Rates (Graduation Rates)** (includes data for the two calendar years prior to reporting)

Calendar Year	Number of Students Who Began The Program	Students Available for Graduation	Number of On- Time Graduates	On-Time Completion Rate
2017	18	18	9	50%
2018	20	20	10	50%

Student's Initials: \_\_\_\_\_ Date: \_\_\_\_





Calendar Year	Number of Students Who Began Program	Number of Graduates	Graduates Available for Employment	Graduates Employed in the Field	Placement Rate % Employed in the Field
2017	18	9	9	0	0%
2018	20	10	10	0	0%

You may obtain from the institution a list of the employment positions determined to be in the field for which a student received education and training. For undergraduate programs, this information is found within the academic catalog accessible at <u>https://www.devry.edu/d/US\_Catalog.pdf</u>. For graduate programs, this information is found within the academic catalog accessible at <u>https://www.devry.edu/d/US\_Catalog.pdf</u>.

## <u>Gainfully Employed Categories (includes data for the two calendar years prior to reporting)</u>

Calendar Year	Graduates Employed in the Field 20-29 Hours per Week	Graduates Employed in the Field at Least 30 Hours Per Week	Total Graduates Employed in the Field
2017	0	0	0
2018	0	0	0

## Part-Time vs. Full-Time Employment

# Single Position vs. Concurrent Aggregated Position

Calendar Year	Graduates Employed in the Field in a Single Position	Graduates Employed in the Field in Concurrent Aggregated Positions	Total Graduates Employed in the Field
2017	0	0	0
2018	0	0	0



www.devry.edu

# Self-Employed / Freelance Positions

Calendar Year	Graduates Employed who are Self-Employed or Working Freelance	Total Graduates Employed in the Field
2017	0	0
2018	0	0

# **Institutional Employment**

Calendar Year	Graduates Employed in the Field who are Employed by the Institution, an Employer owned by the Institution, or an employer who Shares Ownership with the Institution.	Total Graduates Employed in the Field
2017	0	0
2018	0	0

Student's Initials: \_\_\_\_\_ Date: \_\_\_\_

Initial only after you have had sufficient time to read and understand the information.

# License Examination Passage Rates (includes data for the two calendar years prior to reporting)

This program does not prepare students for a state licensure examination or this information is not available.

Calendar Year	Number of Graduates	Number of Students Taking Exam	Number Who Passed Exam	Number Who Failed Exam	Passage Rate
2017	n/a	n/a	n/a	n/a	n/a
2018	n/a	n/a	n/a	n/a	n/a

Student's Initials: \_\_\_\_\_ Date: \_\_\_\_\_



#### Salary and Wage Information (includes data for the two calendar years prior to reporting)

Calendar Year	Graduates Available for Employment	Graduates Employed in Field	No Salary Information Reported
2017	9	0	0
2018	10	0	0

#### Annual Salary and Wages Reported for Graduates Employed in the Field

Calendar Year	\$1 - \$20,000	\$20,001 - \$25,000	\$25,001 - \$30,000	\$30,001 - \$35,000	\$35,001 - \$40,000	\$40,001 - \$45,000	\$45,001 - \$50,000
2017	0	0	0	0	0	0	0
2018	0	0	0	0	0	0	0

Calendar Year	\$50,001 - \$55,000	\$55,001 - \$60,000	\$60,001 - \$65,000	\$65,001 - \$70,000	\$70,001 - \$75,000	\$75,000 and Over
2017	0	0	0	0	0	0
2018	0	0	0	0	0	0

A list of sources used to substantiate salary disclosures is available from the school. To obtain this information, please contact a local student support advisor.

Student's Initials:\_\_\_\_\_Date: \_\_\_\_\_

#### Initial only after you have had sufficient time to read and understand the information.

#### Cost of Educational Program

Total charges for the program for students completing on time in 2017: \$36,100 Total charges may be higher for students that do not complete on time.

Total charges for the program for students completing on time in 2018: \$36,100 Total charges may be higher for students that do not complete on time.

Student's Initials:\_\_\_\_\_Date: \_\_\_\_\_



# **Federal Student Loan Debt**

Calendar Year(s)	Most recent three year cohort default rate, as reported by the United States Department of Education. <sup>1</sup>	The percentage of enrolled students in 2017/18 receiving federal student loans to pay for this program.	The percentage of graduates in 2017/18 who took out federal student loans to pay for this program.	The average amount of federal student loan debt of 2017/18 graduates who took out federal student loans at this institution.
2017	11.2%	68%	100%	\$46,139
2018	9.9%	42%	67%	\$45,243

<sup>1</sup>The percentage of students who defaulted on their federal student loans is called the Cohort Default Rate (CDR). It shows the percentage of this school's students who were more than 270 days (9 months) behind on their federal student loans within three years of when the first payment was due. This is the most recent CDR reported by the U.S. Department of Education.

Student's Initials: \_\_\_\_\_ Date:



This fact sheet is filed with the Bureau for Private Postsecondary Education. Regardless of any information you may have relating to completion rates, placement rates, starting salaries, or license exam passage rates, this fact sheet contains the information as calculated pursuant to state law.

Any questions a student may have regarding this fact sheet that have not been satisfactorily answered by the institution may be directed to the Bureau for Private Postsecondary Education at 2535 Capitol Oaks Drive, Suite 400, Sacramento, CA 95833, www.bppe.ca.gov, toll-free telephone number (888) 370-7589 or by fax (916) 263-1897.

My signature below certifies that I have read and understand this School Performance Fact Sheet. The School Performance Fact Sheet was reviewed and discussed with a school official prior to signing an enrollment agreement.

Student's Name (print)

**Student's Signature** 

Date

**Advisor's Signature** 

Date



## **Definitions**

- "Number of Students Who Began the Program" means the number of students who began a program who were scheduled to complete the program within 100% of the published program length within the reporting calendar year and excludes all students who cancelled during the cancellation period.
- "Students Available for Graduation" is the number of students who began the program minus the number of students who have died, been incarcerated, or been called to active military duty.
- "Number of On-time Graduates" is the number of students who completed the program within 100% of the published program length within the reporting calendar year.
- "On-time Completion Rate" is the number of on-time graduates divided by the number of students available for graduation.
- "150% Graduates" is the number of students who completed the program within 150% of the program length (includes on-time graduates).
- "150% Completion Rate" is the number of students who completed the program in the reported calendar year within 150% of the published program length, including on-time graduates, divided by the number of students available for graduation.
- "Graduates Available for Employment" means the number of graduates minus the number of graduates unavailable for employment.
- "Graduates Unavailable for Employment" means the graduates who, after graduation, die, become incarcerated, are called to active military duty, are international students that leave the United States or do not have a visa allowing employment in the United States, or are continuing their education in an accredited or bureau-approved postsecondary institution.
- "Graduates Employed in the Field" means graduates who beginning within six months after a student completes the applicable educational program are gainfully employed, whose employment has been reported, and for whom the institution has documented verification of employment. For occupations for which the state requires passing an examination, the six month period begins after the announcement of the examination results for the first examination available after a student completes an applicable educational program.



- "Placement Rate Employed in the Field" is calculated by dividing the number of graduates gainfully employed in the field by the number of graduates available for employment.
- "Number of Graduates Taking Exam" is the number of graduates who took the first available exam in the reported calendar year.
- "First Available Exam Date" is the date for the first available exam after a student completed a program.
- "Passage Rate" is calculated by dividing the number of graduates who passed the exam by the number of graduates who took the reported licensing exam.
- "Number Who Passed First Available Exam" is the number of graduates who took and passed the first available licensing exam after completing the program.
- "Salary" is as reported by graduate or graduate's employer.
- "No Salary Information Reported" is the number of graduates for whom, after making reasonable attempts, the school was not able to obtain salary information.
- "n/a" indicates that information is not available because either the program is too new or the information is not applicable to the program.



# STATE OF CALIFORNIA STUDENT'S RIGHT TO CANCEL

# A signed and dated copy of right to cancel must be attached to the enrollment agreement/graduate registration form of every California resident enrolling at DeVry University.

The Bureau for Private Postsecondary Education (BPPE) requires a full refund will be made to any student who cancels the enrollment agreement and obtains a refund of charges paid through attendance at the first class session, or the seventh day after enrollment, whichever is later.

DeVry's California Buyer's Right to Cancel policy allows students to cancel their enrollment agreement at any time prior to midnight of the tenth business day after signing an enrollment agreement, or through attendance at the first class session, whichever is later, for a return of all monies paid. The application fee will be refunded within 10 business days. To cancel enrollment, submit a signed and dated notice stating the applicant no longer wishes to enroll with the applicant's name and address (required to process the cancellation) to:

#### By mail:

DeVry University 1200 East Diehl Road Naperville, IL 60563 Attn: Customer Service

**By fax:** 630-574-1968

By email: DVUApplicationCancellations@devry.edu

My signature below certifies that I have read and understand the information contained in the California Student's Right to Cancel and that I have received an exact copy.

Student's Name (print)	Student's Signature	Date	
Advisor's Signature	Date		



Master of Project Management

3.5 years with full-time enrollment2970 E. Inland Empire Blvd., Suite 100Ontario, CA 91764909-622-8866

www.devry.edu

# SCHOOL PERFORMANCE FACT SHEET: Calendar years 2017 & 2018

**On-Time Completion Rates (Graduation Rates)** (includes data for the two calendar years prior to reporting)

Calendar Year	Number of Students Who Began The Program	Students Available for Graduation	Number of On- Time Graduates	On-Time Completion Rate
2017	12	12	6	50%
2018	12	12	5	42%

Student's Initials: \_\_\_\_\_ Date: \_\_\_\_



www.devry.edu

#### Job Placement Rates (includes data for the two calendar years prior to reporting)

Calendar Year	Number of Students Who Began Program	Number of Graduates	Graduates Available for Employment	Graduates Employed in the Field	Placement Rate % Employed in the Field
2017	12	6	6	0	0%
2018	12	5	5	0	0%

You may obtain from the institution a list of the employment positions determined to be in the field for which a student received education and training. For undergraduate programs, this information is found within the academic catalog accessible at <a href="https://www.devry.edu/d/US">https://www.devry.edu/d/US</a> Catalog.pdf. For graduate programs, this information is found within the academic catalog accessible at <a href="https://www.devry.edu/d/US">https://www.devry.edu/d/US</a> Catalog.pdf. For graduate programs, this information is found within the academic catalog accessible at <a href="https://www.devry.edu/d/US">https://www.devry.edu/d/US</a> Catalog.pdf.

#### <u>Gainfully Employed Categories (includes data for the two calendar years prior to reporting)</u>

Calendar Year	Graduates Employed in the Field 20-29 Hours per Week	Graduates Employed in the Field at Least 30 Hours Per Week	Total Graduates Employed in the Field
2017	0	0	0
2018	0	0	0

#### Part-Time vs. Full-Time Employment

#### Single Position vs. Concurrent Aggregated Position

Calendar Year	Graduates Employed in the Field in a Single Position	Graduates Employed in the Field in Concurrent Aggregated Positions	Total Graduates Employed in the Field
2017	0	0	0
2018	0	0	0



www.devry.edu

# Self-Employed / Freelance Positions

Calendar Year	Graduates Employed who are Self-Employed or Working Freelance	Total Graduates Employed in the Field
2017	0	0
2018	0	0

# **Institutional Employment**

Calendar Year	Graduates Employed in the Field who are Employed by the Institution, an Employer owned by the Institution, or an employer who Shares Ownership with the Institution.	Total Graduates Employed in the Field
2017	0	0
2018	0	0

Student's Initials: \_\_\_\_\_ Date: \_\_\_\_

Initial only after you have had sufficient time to read and understand the information.

# License Examination Passage Rates (includes data for the two calendar years prior to reporting)

This program does not prepare students for a state licensure examination or this information is not available.

Calendar Year	Number of Graduates	Number of Students Taking Exam	Number Who Passed Exam	Number Who Failed Exam	Passage Rate
2017	n/a	n/a	n/a	n/a	n/a
2018	n/a	n/a	n/a	n/a	n/a

Student's Initials: \_\_\_\_\_ Date: \_\_\_\_\_



#### Salary and Wage Information (includes data for the two calendar years prior to reporting)

Calendar Year	Graduates Available for Employment	Graduates Employed in Field	No Salary Information Reported
2017	6	0	0
2018	5	0	0

#### Annual Salary and Wages Reported for Graduates Employed in the Field

Calendar Year	\$1 - \$20,000	\$20,001 - \$25,000	\$25,001 - \$30,000	\$30,001 - \$35,000	\$35,001 - \$40,000	\$40,001 - \$45,000	\$45,001 - \$50,000
2017	0	0	0	0	0	0	0
2018	0	0	0	0	0	0	0

Calendar Year	\$50,001 - \$55,000	\$55,001 - \$60,000	\$60,001 - \$65,000	\$65,001 - \$70,000	\$70,001 - \$75,000	\$75,000 and Over
2017	0	0	0	0	0	0
2018	0	0	0	0	0	0

A list of sources used to substantiate salary disclosures is available from the school. To obtain this information, please contact a local student support advisor.

Student's Initials:\_\_\_\_\_Date: \_\_\_\_\_

#### Initial only after you have had sufficient time to read and understand the information.

#### Cost of Educational Program

Total charges for the program for students completing on time in 2017: \$31,344 Total charges may be higher for students that do not complete on time.

Total charges for the program for students completing on time in 2018: \$31,344 Total charges may be higher for students that do not complete on time.

Student's Initials: \_\_\_\_\_ Date: \_\_\_\_\_



# **Federal Student Loan Debt**

Calendar Year(s)	Most recent three year cohort default rate, as reported by the United States Department of Education. <sup>1</sup>	The percentage of enrolled students in 2017/18 receiving federal student loans to pay for this program.	The percentage of graduates in 2017/18 who took out federal student loans to pay for this program.	The average amount of federal student loan debt of 2017/18 graduates who took out federal student loans at this institution.
2017	11.2%	33%	100%	\$21,055
2018	9.9%	9%	50%	\$41,004

<sup>1</sup>The percentage of students who defaulted on their federal student loans is called the Cohort Default Rate (CDR). It shows the percentage of this school's students who were more than 270 days (9 months) behind on their federal student loans within three years of when the first payment was due. This is the most recent CDR reported by the U.S. Department of Education.

Student's Initials: \_\_\_\_\_ Date:



This fact sheet is filed with the Bureau for Private Postsecondary Education. Regardless of any information you may have relating to completion rates, placement rates, starting salaries, or license exam passage rates, this fact sheet contains the information as calculated pursuant to state law.

Any questions a student may have regarding this fact sheet that have not been satisfactorily answered by the institution may be directed to the Bureau for Private Postsecondary Education at 2535 Capitol Oaks Drive, Suite 400, Sacramento, CA 95833, www.bppe.ca.gov, toll-free telephone number (888) 370-7589 or by fax (916) 263-1897.

My signature below certifies that I have read and understand this School Performance Fact Sheet. The School Performance Fact Sheet was reviewed and discussed with a school official prior to signing an enrollment agreement.

Student's Name (print)

**Student's Signature** 

Date

**Advisor's Signature** 

Date



## **Definitions**

- "Number of Students Who Began the Program" means the number of students who began a program who were scheduled to complete the program within 100% of the published program length within the reporting calendar year and excludes all students who cancelled during the cancellation period.
- "Students Available for Graduation" is the number of students who began the program minus the number of students who have died, been incarcerated, or been called to active military duty.
- "Number of On-time Graduates" is the number of students who completed the program within 100% of the published program length within the reporting calendar year.
- "On-time Completion Rate" is the number of on-time graduates divided by the number of students available for graduation.
- "150% Graduates" is the number of students who completed the program within 150% of the program length (includes on-time graduates).
- "150% Completion Rate" is the number of students who completed the program in the reported calendar year within 150% of the published program length, including on-time graduates, divided by the number of students available for graduation.
- "Graduates Available for Employment" means the number of graduates minus the number of graduates unavailable for employment.
- "Graduates Unavailable for Employment" means the graduates who, after graduation, die, become incarcerated, are called to active military duty, are international students that leave the United States or do not have a visa allowing employment in the United States, or are continuing their education in an accredited or bureau-approved postsecondary institution.
- "Graduates Employed in the Field" means graduates who beginning within six months after a student completes the applicable educational program are gainfully employed, whose employment has been reported, and for whom the institution has documented verification of employment. For occupations for which the state requires passing an examination, the six month period begins after the announcement of the examination results for the first examination available after a student completes an applicable educational program.



- "Placement Rate Employed in the Field" is calculated by dividing the number of graduates gainfully employed in the field by the number of graduates available for employment.
- "Number of Graduates Taking Exam" is the number of graduates who took the first available exam in the reported calendar year.
- "First Available Exam Date" is the date for the first available exam after a student completed a program.
- "Passage Rate" is calculated by dividing the number of graduates who passed the exam by the number of graduates who took the reported licensing exam.
- "Number Who Passed First Available Exam" is the number of graduates who took and passed the first available licensing exam after completing the program.
- "Salary" is as reported by graduate or graduate's employer.
- "No Salary Information Reported" is the number of graduates for whom, after making reasonable attempts, the school was not able to obtain salary information.
- "n/a" indicates that information is not available because either the program is too new or the information is not applicable to the program.



# STATE OF CALIFORNIA STUDENT'S RIGHT TO CANCEL

# A signed and dated copy of right to cancel must be attached to the enrollment agreement/graduate registration form of every California resident enrolling at DeVry University.

The Bureau for Private Postsecondary Education (BPPE) requires a full refund will be made to any student who cancels the enrollment agreement and obtains a refund of charges paid through attendance at the first class session, or the seventh day after enrollment, whichever is later.

DeVry's California Buyer's Right to Cancel policy allows students to cancel their enrollment agreement at any time prior to midnight of the tenth business day after signing an enrollment agreement, or through attendance at the first class session, whichever is later, for a return of all monies paid. The application fee will be refunded within 10 business days. To cancel enrollment, submit a signed and dated notice stating the applicant no longer wishes to enroll with the applicant's name and address (required to process the cancellation) to:

#### By mail:

DeVry University 1200 East Diehl Road Naperville, IL 60563 Attn: Customer Service

**By fax:** 630-574-1968

By email: DVUApplicationCancellations@devry.edu

My signature below certifies that I have read and understand the information contained in the California Student's Right to Cancel and that I have received an exact copy.

Student's Name (print)	Student's Signature	Date	
Advisor's Signature	Date		



Master of Science in Accounting

2.5 years with full-time enrollment2970 E. Inland Empire Blvd., Suite 100Ontario, CA 91764909-622-8866

www.devry.edu

# SCHOOL PERFORMANCE FACT SHEET: Calendar years 2017 & 2018

**On-Time Completion Rates (Graduation Rates)** (includes data for the two calendar years prior to reporting)

Calendar Year	Number of Students Who Began The Program	Students Available for Graduation	Number of On- Time Graduates	On-Time Completion Rate
2017	8	8	2	25%
2018	14	14	12	86%

Student's Initials: \_\_\_\_\_ Date: \_\_\_\_



Calendar Year	Number of Students Who Began Program	Number of Graduates	Graduates Available for Employment	Graduates Employed in the Field	Placement Rate % Employed in the Field
2017	8	2	2	0	0%
2018	14	12	12	0	0%

Job Placement Rates (includes data for the two calendar years prior to reporting)

You may obtain from the institution a list of the employment positions determined to be in the field for which a student received education and training. For undergraduate programs, this information is found within the academic catalog accessible at <a href="https://www.devry.edu/d/US">https://www.devry.edu/d/US</a> Catalog.pdf. For graduate programs, this information is found within the academic catalog accessible at <a href="https://www.devry.edu/d/US">https://www.devry.edu/d/US</a> Catalog.pdf. For graduate programs, this information is found within the academic catalog accessible at <a href="https://www.devry.edu/d/US">https://www.devry.edu/d/US</a> Catalog.pdf.

#### <u>Gainfully Employed Categories (includes data for the two calendar years prior to reporting)</u>

Calendar Year	Graduates Employed in the Field 20-29 Hours per Week	Graduates Employed in the Field at Least 30 Hours Per Week	Total Graduates Employed in the Field
2017	0	0	0
2018	0	0	0

Part-Time vs. Full-Time Employment

# Single Position vs. Concurrent Aggregated Position

Calendar Year	Graduates Employed in the Field in a Single Position	Graduates Employed in the Field in Concurrent Aggregated Positions	Total Graduates Employed in the Field
2017	0	0	0
2018	0	0	0



www.devry.edu

# Self-Employed / Freelance Positions

Calendar Year	Graduates Employed who are Self-Employed or Working Freelance	Total Graduates Employed in the Field
2017	0	0
2018	0	0

# **Institutional Employment**

Calendar Year	Graduates Employed in the Field who are Employed by the Institution, an Employer owned by the Institution, or an employer who Shares Ownership with the Institution.	Total Graduates Employed in the Field
2017	0	0
2018	0	0

Student's Initials:\_\_\_\_\_Date: \_\_\_\_

Initial only after you have had sufficient time to read and understand the information.

#### License Examination Passage Rates (includes data for the two calendar years prior to reporting)

This program does not prepare students for a state licensure examination or this information is not available.

Calendar Year	Number of Graduates	Number of Students Taking Exam	Number Who Passed Exam	Number Who Failed Exam	Passage Rate
2017	n/a	n/a	n/a	n/a	n/a
2018	n/a	n/a	n/a	n/a	n/a

Student's Initials: \_\_\_\_\_ Date: \_\_\_\_



#### Salary and Wage Information (includes data for the two calendar years prior to reporting)

Calendar Year	Graduates Available for Employment	Graduates Employed in Field	No Salary Information Reported
2017	2	0	0
2018	12	0	0

#### Annual Salary and Wages Reported for Graduates Employed in the Field

Calendar Year	\$1 - \$20,000	\$20,001 - \$25,000	\$25,001 - \$30,000	\$30,001 - \$35,000	\$35,001 - \$40,000	\$40,001 - \$45,000	\$45,001 - \$50,000
2017	0	0	0	0	0	0	0
2018	0	0	0	0	0	0	0

Calendar Year	\$50,001 - \$55,000	\$55,001 - \$60,000	\$60,001 - \$65,000	\$65,001 - \$70,000	\$70,001 - \$75,000	\$75,000 and Over
2017	0	0	0	0	0	0
2018	0	0	0	0	0	0

A list of sources used to substantiate salary disclosures is available from the school. To obtain this information, please contact a local student support advisor.

Student's Initials:\_\_\_\_\_Date: \_\_\_\_\_

#### Initial only after you have had sufficient time to read and understand the information.

#### Cost of Educational Program

Total charges for the program for students completing on time in 2017: \$24,210 Total charges may be higher for students that do not complete on time.

Total charges for the program for students completing on time in 2018: \$24,210 Total charges may be higher for students that do not complete on time.

Student's Initials: \_\_\_\_\_ Date: \_\_\_\_\_



# **Federal Student Loan Debt**

Calendar Year(s)	Most recent three year cohort default rate, as reported by the United States Department of Education. <sup>1</sup>	The percentage of enrolled students in 2017/18 receiving federal student loans to pay for this program.	The percentage of graduates in 2017/18 who took out federal student loans to pay for this program.	The average amount of federal student loan debt of 2017/18 graduates who took out federal student loans at this institution.
2017	11.2%	39%	50%	\$30,746
2018	9.9%	47%	17%	\$32,652

<sup>1</sup>The percentage of students who defaulted on their federal student loans is called the Cohort Default Rate (CDR). It shows the percentage of this school's students who were more than 270 days (9 months) behind on their federal student loans within three years of when the first payment was due. This is the most recent CDR reported by the U.S. Department of Education.

Student's Initials: \_\_\_\_\_ Date:



This fact sheet is filed with the Bureau for Private Postsecondary Education. Regardless of any information you may have relating to completion rates, placement rates, starting salaries, or license exam passage rates, this fact sheet contains the information as calculated pursuant to state law.

Any questions a student may have regarding this fact sheet that have not been satisfactorily answered by the institution may be directed to the Bureau for Private Postsecondary Education at 2535 Capitol Oaks Drive, Suite 400, Sacramento, CA 95833, www.bppe.ca.gov, toll-free telephone number (888) 370-7589 or by fax (916) 263-1897.

My signature below certifies that I have read and understand this School Performance Fact Sheet. The School Performance Fact Sheet was reviewed and discussed with a school official prior to signing an enrollment agreement.

Student's Name (print)

Student's Signature

Date

**Advisor's Signature** 

Date



## **Definitions**

- "Number of Students Who Began the Program" means the number of students who began a program who were scheduled to complete the program within 100% of the published program length within the reporting calendar year and excludes all students who cancelled during the cancellation period.
- "Students Available for Graduation" is the number of students who began the program minus the number of students who have died, been incarcerated, or been called to active military duty.
- "Number of On-time Graduates" is the number of students who completed the program within 100% of the published program length within the reporting calendar year.
- "On-time Completion Rate" is the number of on-time graduates divided by the number of students available for graduation.
- "150% Graduates" is the number of students who completed the program within 150% of the program length (includes on-time graduates).
- "150% Completion Rate" is the number of students who completed the program in the reported calendar year within 150% of the published program length, including on-time graduates, divided by the number of students available for graduation.
- "Graduates Available for Employment" means the number of graduates minus the number of graduates unavailable for employment.
- "Graduates Unavailable for Employment" means the graduates who, after graduation, die, become incarcerated, are called to active military duty, are international students that leave the United States or do not have a visa allowing employment in the United States, or are continuing their education in an accredited or bureau-approved postsecondary institution.
- "Graduates Employed in the Field" means graduates who beginning within six months after a student completes the applicable educational program are gainfully employed, whose employment has been reported, and for whom the institution has documented verification of employment. For occupations for which the state requires passing an examination, the six month period begins after the announcement of the examination results for the first examination available after a student completes an applicable educational program.



- "Placement Rate Employed in the Field" is calculated by dividing the number of graduates gainfully employed in the field by the number of graduates available for employment.
- "Number of Graduates Taking Exam" is the number of graduates who took the first available exam in the reported calendar year.
- "First Available Exam Date" is the date for the first available exam after a student completed a program.
- "Passage Rate" is calculated by dividing the number of graduates who passed the exam by the number of graduates who took the reported licensing exam.
- "Number Who Passed First Available Exam" is the number of graduates who took and passed the first available licensing exam after completing the program.
- "Salary" is as reported by graduate or graduate's employer.
- "No Salary Information Reported" is the number of graduates for whom, after making reasonable attempts, the school was not able to obtain salary information.
- "n/a" indicates that information is not available because either the program is too new or the information is not applicable to the program.



# STATE OF CALIFORNIA STUDENT'S RIGHT TO CANCEL

# A signed and dated copy of right to cancel must be attached to the enrollment agreement/graduate registration form of every California resident enrolling at DeVry University.

The Bureau for Private Postsecondary Education (BPPE) requires a full refund will be made to any student who cancels the enrollment agreement and obtains a refund of charges paid through attendance at the first class session, or the seventh day after enrollment, whichever is later.

DeVry's California Buyer's Right to Cancel policy allows students to cancel their enrollment agreement at any time prior to midnight of the tenth business day after signing an enrollment agreement, or through attendance at the first class session, whichever is later, for a return of all monies paid. The application fee will be refunded within 10 business days. To cancel enrollment, submit a signed and dated notice stating the applicant no longer wishes to enroll with the applicant's name and address (required to process the cancellation) to:

#### By mail:

DeVry University 1200 East Diehl Road Naperville, IL 60563 Attn: Customer Service

**By fax:** 630-574-1968

By email: DVUApplicationCancellations@devry.edu

My signature below certifies that I have read and understand the information contained in the California Student's Right to Cancel and that I have received an exact copy.

Student's Name (print)	Student's Signature	Date	
Advisor's Signature	Date		



Bachelor of Science in Network and Communications Management

4 years with full-time enrollment 2970 E. Inland Empire Boulevard, Suite 100 Ontario, CA 91764 909-622-8866

www.devry.edu

# SCHOOL PERFORMANCE FACT SHEET: Calendar years 2017 & 2018

**On-Time Completion Rates (Graduation Rates)** (includes data for the two calendar years prior to reporting)

Calendar Year	Number of Students Who Began The Program	Students Available for Graduation	Number of On- Time Graduates	On-Time Completion Rate
2017	105	105	24	23%
2018	94	94	19	20%

Student's Initials: \_\_\_\_\_ Date: \_\_\_\_



Calendar Year	Number of Students Who Began Program	Number of Graduates	Graduates Available for Employment	Graduates Employed in the Field	Placement Rate % Employed in the Field
2017	105	24	24	0	0%
2018	94	19	19	0	0%

Job Placement Rates (includes data for the two calendar years prior to reporting)

You may obtain from the institution a list of the employment positions determined to be in the field for which a student received education and training. For undergraduate programs, this information is found within the academic catalog accessible at <a href="https://www.devry.edu/d/US\_Catalog.pdf">https://www.devry.edu/d/US\_Catalog.pdf</a>. For graduate programs, this information is found within the academic catalog accessible at <a href="https://www.devry.edu/d/US\_Catalog.pdf">https://www.devry.edu/d/US\_Catalog.pdf</a>. For graduate programs, this information is found within the academic catalog accessible at <a href="https://www.devry.edu/d/US\_Catalog.pdf">https://www.devry.edu/d/US\_Catalog.pdf</a>.

#### <u>Gainfully Employed Categories (includes data for the two calendar years prior to reporting)</u>

Calendar Year	Graduates Employed in the Field 20-29 Hours per Week	Graduates Employed in the Field at Least 30 Hours Per Week	Total Graduates Employed in the Field
2017	0	0	0
2018	0	0	0

Part-Time vs. Full-Time Employment

# Single Position vs. Concurrent Aggregated Position

Calendar Year	Graduates Employed in the Field in a Single Position	Graduates Employed in the Field in Concurrent Aggregated Positions	Total Graduates Employed in the Field
2017	0	0	0
2018	0	0	0



# Self-Employed / Freelance Positions

Calendar Year	Graduates Employed who are Self-Employed or Working Freelance	Total Graduates Employed in the Field
2017	0	0
2018	0	0

# **Institutional Employment**

Calendar Year	Graduates Employed in the Field who are Employed by the Institution, an Employer owned by the Institution, or an employer who Shares Ownership with the Institution.	Total Graduates Employed in the Field
2017	0	0
2018	0	0

Student's Initials: \_\_\_\_\_ Date: \_\_\_\_

Initial only after you have had sufficient time to read and understand the information.

# License Examination Passage Rates (includes data for the two calendar years prior to reporting)

This program does not prepare students for a state licensure examination or this information is not available.

Calendar Year	Number of Graduates	Number of Students Taking Exam	Number Who Passed Exam	Number Who Failed Exam	Passage Rate
2017	n/a	n/a	n/a	n/a	n/a
2018	n/a	n/a	n/a	n/a	n/a

Student's Initials: \_\_\_\_\_ Date: \_\_\_\_\_



#### Salary and Wage Information (includes data for the two calendar years prior to reporting)

Calendar Year	Graduates Available for Employment	Graduates Employed in Field	No Salary Information Reported
2017	24	0	0
2018	19	0	0

#### Annual Salary and Wages Reported for Graduates Employed in the Field

Calendar Year	\$1 - \$20,000	\$20,001 - \$25,000	\$25,001 - \$30,000	\$30,001 - \$35,000	\$35,001 - \$40,000	\$40,001 - \$45,000	\$45,001 - \$50,000
2017	0	0	0	0	0	0	0
2018	0	0	0	0	0	0	0

Calendar Year	\$50,001 - \$55,000	\$55,001 - \$60,000	\$60,001 - \$65,000	\$65,001 - \$70,000	\$70,001 - \$75,000	\$75,000 and Over
2017	0	0	0	0	0	0
2018	0	0	0	0	0	0

A list of sources used to substantiate salary disclosures is available from the school. To obtain this information, please contact a local student support advisor.

Student's Initials:\_\_\_\_\_Date: \_\_\_\_\_

#### Initial only after you have had sufficient time to read and understand the information.

#### Cost of Educational Program

Total charges for the program for students completing on time in 2017: \$64,418 Total charges may be higher for students that do not complete on time.

Total charges for the program for students completing on time in 2018: \$65,818 Total charges may be higher for students that do not complete on time.

Student's Initials: \_\_\_\_\_ Date: \_\_\_\_\_



# **Federal Student Loan Debt**

Calendar Year(s)	Most recent three year cohort default rate, as reported by the United States Department of Education. <sup>1</sup>	The percentage of enrolled students in 2017/18 receiving federal student loans to pay for this program.	The percentage of graduates in 2017/18 who took out federal student loans to pay for this program.	The average amount of federal student loan debt of 2017/18 graduates who took out federal student loans at this institution.
2017	11.2%	73%	69%	\$32,278
2018	9.9%	65%	94%	\$41,058

<sup>1</sup>The percentage of students who defaulted on their federal student loans is called the Cohort Default Rate (CDR). It shows the percentage of this school's students who were more than 270 days (9 months) behind on their federal student loans within three years of when the first payment was due. This is the most recent CDR reported by the U.S. Department of Education.

Student's Initials: \_\_\_\_\_ Date:



This fact sheet is filed with the Bureau for Private Postsecondary Education. Regardless of any information you may have relating to completion rates, placement rates, starting salaries, or license exam passage rates, this fact sheet contains the information as calculated pursuant to state law.

Any questions a student may have regarding this fact sheet that have not been satisfactorily answered by the institution may be directed to the Bureau for Private Postsecondary Education at 2535 Capitol Oaks Drive, Suite 400, Sacramento, CA 95833, www.bppe.ca.gov, toll-free telephone number (888) 370-7589 or by fax (916) 263-1897.

My signature below certifies that I have read and understand this School Performance Fact Sheet. The School Performance Fact Sheet was reviewed and discussed with a school official prior to signing an enrollment agreement.

Student's Name (print)

**Student's Signature** 

Date

**Advisor's Signature** 

Date



### **Definitions**

- "Number of Students Who Began the Program" means the number of students who began a program who were scheduled to complete the program within 100% of the published program length within the reporting calendar year and excludes all students who cancelled during the cancellation period.
- "Students Available for Graduation" is the number of students who began the program minus the number of students who have died, been incarcerated, or been called to active military duty.
- "Number of On-time Graduates" is the number of students who completed the program within 100% of the published program length within the reporting calendar year.
- "On-time Completion Rate" is the number of on-time graduates divided by the number of students available for graduation.
- "150% Graduates" is the number of students who completed the program within 150% of the program length (includes on-time graduates).
- "150% Completion Rate" is the number of students who completed the program in the reported calendar year within 150% of the published program length, including on-time graduates, divided by the number of students available for graduation.
- "Graduates Available for Employment" means the number of graduates minus the number of graduates unavailable for employment.
- "Graduates Unavailable for Employment" means the graduates who, after graduation, die, become incarcerated, are called to active military duty, are international students that leave the United States or do not have a visa allowing employment in the United States, or are continuing their education in an accredited or bureau-approved postsecondary institution.
- "Graduates Employed in the Field" means graduates who beginning within six months after a student completes the applicable educational program are gainfully employed, whose employment has been reported, and for whom the institution has documented verification of employment. For occupations for which the state requires passing an examination, the six month period begins after the announcement of the examination results for the first examination available after a student completes an applicable educational program.



- "Placement Rate Employed in the Field" is calculated by dividing the number of graduates gainfully employed in the field by the number of graduates available for employment.
- "Number of Graduates Taking Exam" is the number of graduates who took the first available exam in the reported calendar year.
- "First Available Exam Date" is the date for the first available exam after a student completed a program.
- "Passage Rate" is calculated by dividing the number of graduates who passed the exam by the number of graduates who took the reported licensing exam.
- "Number Who Passed First Available Exam" is the number of graduates who took and passed the first available licensing exam after completing the program.
- "Salary" is as reported by graduate or graduate's employer.
- "No Salary Information Reported" is the number of graduates for whom, after making reasonable attempts, the school was not able to obtain salary information.
- "n/a" indicates that information is not available because either the program is too new or the information is not applicable to the program.



# STATE OF CALIFORNIA STUDENT'S RIGHT TO CANCEL

# A signed and dated copy of right to cancel must be attached to the enrollment agreement/graduate registration form of every California resident enrolling at DeVry University.

The Bureau for Private Postsecondary Education (BPPE) requires a full refund will be made to any student who cancels the enrollment agreement and obtains a refund of charges paid through attendance at the first class session, or the seventh day after enrollment, whichever is later.

DeVry's California Buyer's Right to Cancel policy allows students to cancel their enrollment agreement at any time prior to midnight of the tenth business day after signing an enrollment agreement, or through attendance at the first class session, whichever is later, for a return of all monies paid. The application fee will be refunded within 10 business days. To cancel enrollment, submit a signed and dated notice stating the applicant no longer wishes to enroll with the applicant's name and address (required to process the cancellation) to:

#### By mail:

DeVry University 1200 East Diehl Road Naperville, IL 60563 Attn: Customer Service

**By fax:** 630-574-1968

By email: DVUApplicationCancellations@devry.edu

My signature below certifies that I have read and understand the information contained in the California Student's Right to Cancel and that I have received an exact copy.

Student's Name (print)	Student's Signature	Date	
Advisor's Signature	Date		



Associate of Applied Science in Network Systems Administration

2.5 years with full-time enrollment2970 E. Inland Empire Boulevard, Suite 100Ontario, CA 91764909-622-8866

www.devry.edu

# SCHOOL PERFORMANCE FACT SHEET: Calendar years 2017 & 2018

**On-Time Completion Rates (Graduation Rates)** (includes data for the two calendar years prior to reporting)

Calendar Year	Number of Students Who Began The Program	Students Available for Graduation	Number of On- Time Graduates	On-Time Completion Rate
2017	59	59	14	24%
2018	45	44	9	20%

Student's Initials: \_\_\_\_\_ Date: \_\_\_\_



#### Job Placement Rates (includes data for the two calendar years prior to reporting)

Calendar Year	Number of Students Who Began Program	Number of Graduates	Graduates Available for Employment	Graduates Employed in the Field	Placement Rate % Employed in the Field
2017	59	14	14	0	0%
2018	45	9	9	0	0%

You may obtain from the institution a list of the employment positions determined to be in the field for which a student received education and training. For undergraduate programs, this information is found within the academic catalog accessible at <u>https://www.devry.edu/d/US\_Catalog.pdf</u>. For graduate programs, this information is found within the academic catalog accessible at <u>https://www.devry.edu/d/US\_Catalog.pdf</u>.

#### <u>Gainfully Employed Categories (includes data for the two calendar years prior to reporting)</u>

Calendar Year	Graduates Employed in the Field 20-29 Hours per Week	Graduates Employed in the Field at Least 30 Hours Per Week	Total Graduates Employed in the Field
2017	0	0	0
2018	0	0	0

#### Part-Time vs. Full-Time Employment

#### Single Position vs. Concurrent Aggregated Position

Calendar Year	Graduates Employed in the Field in a Single Position	Graduates Employed in the Field in Concurrent Aggregated Positions	Total Graduates Employed in the Field
2017	0	0	0
2018	0	0	0



# Self-Employed / Freelance Positions

Calendar Year	Graduates Employed who are Self-Employed or Working Freelance	Total Graduates Employed in the Field
2017	0	0
2018	0	0

# **Institutional Employment**

Calendar Year	Graduates Employed in the Field who are Employed by the Institution, an Employer owned by the Institution, or an employer who Shares Ownership with the Institution.	Total Graduates Employed in the Field
2017	0	0
2018	0	0

Student's Initials: \_\_\_\_\_ Date: \_\_\_\_

Initial only after you have had sufficient time to read and understand the information.

# License Examination Passage Rates (includes data for the two calendar years prior to reporting)

This program does not prepare students for a state licensure examination or this information is not available.

Calendar Year	Number of Graduates	Number of Students Taking Exam	Number Who Passed Exam	Number Who Failed Exam	Passage Rate
2017	n/a	n/a	n/a	n/a	n/a
2018	n/a	n/a	n/a	n/a	n/a

Student's Initials: \_\_\_\_\_ Date: \_\_\_\_\_



#### Salary and Wage Information (includes data for the two calendar years prior to reporting)

Calendar Year	Graduates Available for Employment	Graduates Employed in Field	No Salary Information Reported
2017	14	0	0
2018	9	0	0

#### Annual Salary and Wages Reported for Graduates Employed in the Field

Calendar Year	\$1 - \$20,000	\$20,001 - \$25,000	\$25,001 - \$30,000	\$30,001 - \$35,000	\$35,001 - \$40,000	\$40,001 - \$45,000	\$45,001 - \$50,000
2017	0	0	0	0	0	0	0
2018	0	0	0	0	0	0	0

Calendar Year	\$50,001 - \$55,000	\$55,001 - \$60,000	\$60,001 - \$65,000	\$65,001 - \$70,000	\$70,001 - \$75,000	\$75,000 and Over
2017	0	0	0	0	0	0
2018	0	0	0	0	0	0

A list of sources used to substantiate salary disclosures is available from the school. To obtain this information, please contact a local student support advisor.

Student's Initials:\_\_\_\_\_Date: \_\_\_\_\_

#### Initial only after you have had sufficient time to read and understand the information.

#### Cost of Educational Program

Total charges for the program for students completing on time in 2017: \$35,309 Total charges may be higher for students that do not complete on time.

Total charges for the program for students completing on time in 2018: \$36,079 Total charges may be higher for students that do not complete on time.

Student's Initials: \_\_\_\_\_ Date: \_\_\_\_\_



# **Federal Student Loan Debt**

Calendar Year(s)	Most recent three year cohort default rate, as reported by the United States Department of Education. <sup>1</sup>	The percentage of enrolled students in 2017/18 receiving federal student loans to pay for this program.	The percentage of graduates in 2017/18 who took out federal student loans to pay for this program.	The average amount of federal student loan debt of 2017/18 graduates who took out federal student loans at this institution.
2017	11.2%	63%	50%	\$6,496
2018	9.9%	67%	62%	\$24,843

<sup>1</sup>The percentage of students who defaulted on their federal student loans is called the Cohort Default Rate (CDR). It shows the percentage of this school's students who were more than 270 days (9 months) behind on their federal student loans within three years of when the first payment was due. This is the most recent CDR reported by the U.S. Department of Education.

Student's Initials: \_\_\_\_\_ Date:



This fact sheet is filed with the Bureau for Private Postsecondary Education. Regardless of any information you may have relating to completion rates, placement rates, starting salaries, or license exam passage rates, this fact sheet contains the information as calculated pursuant to state law.

Any questions a student may have regarding this fact sheet that have not been satisfactorily answered by the institution may be directed to the Bureau for Private Postsecondary Education at 2535 Capitol Oaks Drive, Suite 400, Sacramento, CA 95833, www.bppe.ca.gov, toll-free telephone number (888) 370-7589 or by fax (916) 263-1897.

My signature below certifies that I have read and understand this School Performance Fact Sheet. The School Performance Fact Sheet was reviewed and discussed with a school official prior to signing an enrollment agreement.

Student's Name (print)

**Student's Signature** 

Date

**Advisor's Signature** 

Date



### **Definitions**

- "Number of Students Who Began the Program" means the number of students who began a program who were scheduled to complete the program within 100% of the published program length within the reporting calendar year and excludes all students who cancelled during the cancellation period.
- "Students Available for Graduation" is the number of students who began the program minus the number of students who have died, been incarcerated, or been called to active military duty.
- "Number of On-time Graduates" is the number of students who completed the program within 100% of the published program length within the reporting calendar year.
- "On-time Completion Rate" is the number of on-time graduates divided by the number of students available for graduation.
- "150% Graduates" is the number of students who completed the program within 150% of the program length (includes on-time graduates).
- "150% Completion Rate" is the number of students who completed the program in the reported calendar year within 150% of the published program length, including on-time graduates, divided by the number of students available for graduation.
- "Graduates Available for Employment" means the number of graduates minus the number of graduates unavailable for employment.
- "Graduates Unavailable for Employment" means the graduates who, after graduation, die, become incarcerated, are called to active military duty, are international students that leave the United States or do not have a visa allowing employment in the United States, or are continuing their education in an accredited or bureau-approved postsecondary institution.
- "Graduates Employed in the Field" means graduates who beginning within six months after a student completes the applicable educational program are gainfully employed, whose employment has been reported, and for whom the institution has documented verification of employment. For occupations for which the state requires passing an examination, the six month period begins after the announcement of the examination results for the first examination available after a student completes an applicable educational program.



- "Placement Rate Employed in the Field" is calculated by dividing the number of graduates gainfully employed in the field by the number of graduates available for employment.
- "Number of Graduates Taking Exam" is the number of graduates who took the first available exam in the reported calendar year.
- "First Available Exam Date" is the date for the first available exam after a student completed a program.
- "Passage Rate" is calculated by dividing the number of graduates who passed the exam by the number of graduates who took the reported licensing exam.
- "Number Who Passed First Available Exam" is the number of graduates who took and passed the first available licensing exam after completing the program.
- "Salary" is as reported by graduate or graduate's employer.
- "No Salary Information Reported" is the number of graduates for whom, after making reasonable attempts, the school was not able to obtain salary information.
- "n/a" indicates that information is not available because either the program is too new or the information is not applicable to the program.



# STATE OF CALIFORNIA STUDENT'S RIGHT TO CANCEL

# A signed and dated copy of right to cancel must be attached to the enrollment agreement/graduate registration form of every California resident enrolling at DeVry University.

The Bureau for Private Postsecondary Education (BPPE) requires a full refund will be made to any student who cancels the enrollment agreement and obtains a refund of charges paid through attendance at the first class session, or the seventh day after enrollment, whichever is later.

DeVry's California Buyer's Right to Cancel policy allows students to cancel their enrollment agreement at any time prior to midnight of the tenth business day after signing an enrollment agreement, or through attendance at the first class session, whichever is later, for a return of all monies paid. The application fee will be refunded within 10 business days. To cancel enrollment, submit a signed and dated notice stating the applicant no longer wishes to enroll with the applicant's name and address (required to process the cancellation) to:

#### By mail:


DeVry University 1200 East Diehl Road Naperville, IL 60563 Attn: Customer Service

**By fax:** 630-574-1968

By email: DVUApplicationCancellations@devry.edu

My signature below certifies that I have read and understand the information contained in the California Student's Right to Cancel and that I have received an exact copy.

Student's Name (print)	Student's Signature	Date	
Advisor's Signature	Date		



Associate of Applied Science in Business

2 years with full-time enrollment 2655 Camino Del Rio N., Ste. 360 San Diego, CA 92108 619-683-2446

www.devry.edu

# SCHOOL PERFORMANCE FACT SHEET: Calendar years 2017 & 2018

**On-Time Completion Rates (Graduation Rates)** (includes data for the two calendar years prior to reporting)

Calendar Year	Number of Students Who Began The Program	Students Available for Graduation	Number of On- Time Graduates	On-Time Completion Rate
2017	n/a	n/a	n/a	n/a
2018	n/a	n/a	n/a	n/a

Student's Initials:\_\_\_\_\_Date: \_\_\_\_

Initial only after you have had sufficient time to read and understand the information.

This program is new. Therefore, the number of students who graduate, the number of students who are placed, or the starting salary you can earn after finishing the educational program are unknown at this time. Information regarding general salary and placement statistics may be available from government sources or from the institution, but is not equivalent to actual performance data.

This program was approved by the Bureau on	1/1/2018
Two full years of data for this program will be available as of	12/1/2022



#### Job Placement Rates (includes data for the two calendar years prior to reporting)

Calendar Year	Number of Students Who Began Program	Number of Graduates	Graduates Available for Employment	Graduates Employed in the Field	Placement Rate % Employed in the Field
2017	n/a	n/a	n/a	n/a	n/a
2018	n/a	n/a	n/a	n/a	n/a

You may obtain from the institution a list of the employment positions determined to be in the field for which a student received education and training. For undergraduate programs, this information is found within the academic catalog accessible at <a href="https://www.devry.edu/d/US">https://www.devry.edu/d/US</a> Catalog.pdf. For graduate programs, this information is found within the academic catalog accessible at <a href="https://www.devry.edu/d/US">https://www.devry.edu/d/US</a> Catalog.pdf. For graduate programs, this information is found within the academic catalog accessible at <a href="https://www.devry.edu/d/US">https://www.devry.edu/d/US</a> Catalog.pdf.

#### **<u>Gainfully Employed Categories</u>** (includes data for the two calendar years prior to reporting)

Calendar Year	Graduates Employed in the Field 20-29 Hours per Week	Graduates Employed in the Field at Least 30 Hours Per Week	Total Graduates Employed in the Field
2017	n/a	n/a	n/a
2018	n/a	n/a	n/a

#### Part-Time vs. Full-Time Employment

#### Single Position vs. Concurrent Aggregated Position

Calendar Year	Graduates Employed in the Field in a Single Position	Graduates Employed in the Field in Concurrent Aggregated Positions	Total Graduates Employed in the Field
2017	n/a	n/a	n/a
2018	n/a	n/a	n/a



# Self-Employed / Freelance Positions

Calendar Year	Graduates Employed who are Self-Employed or Working Freelance	Total Graduates Employed in the Field
2017	n/a	n/a
2018	n/a	n/a

# **Institutional Employment**

Calendar Year	Graduates Employed in the Field who are Employed by the Institution, an Employer owned by the Institution, or an employer who Shares Ownership with the Institution.	Total Graduates Employed in the Field
2017	n/a	n/a
2018	n/a	n/a

Student's Initials: \_\_\_\_\_ Date: \_\_\_\_

Initial only after you have had sufficient time to read and understand the information.

# License Examination Passage Rates (includes data for the two calendar years prior to reporting)

This program does not prepare students for a state licensure examination or this information is not available.

Calendar Year	Number of Graduates	Number of Students Taking Exam	Number Who Passed Exam	Number Who Failed Exam	Passage Rate
2017	n/a	n/a	n/a	n/a	n/a
2018	n/a	n/a	n/a	n/a	n/a

Student's Initials: \_\_\_\_\_ Date: \_\_\_\_\_



#### Salary and Wage Information (includes data for the two calendar years prior to reporting)

Calendar Year	Graduates Available for Employment	Graduates Employed in Field	No Salary Information Reported
2017	n/a	n/a	n/a
2018	n/a	n/a	n/a

#### Annual Salary and Wages Reported for Graduates Employed in the Field

Calendar Year	\$1 - \$20,000	\$20,001 - \$25,000	\$25,001 - \$30,000	\$30,001 - \$35,000	\$35,001 - \$40,000	\$40,001 - \$45,000	\$45,001 - \$50,000
2017	n/a	n/a	n/a	n/a	n/a	n/a	n/a
2018	n/a	n/a	n/a	n/a	n/a	n/a	n/a

Calendar Year	\$50,001 - \$55,000	\$55,001 - \$60,000	\$60,001 - \$65,000	\$65,001 - \$70,000	\$70,001 - \$75,000	\$75,000 and Over
2017	n/a	n/a	n/a	n/a	n/a	n/a
2018	n/a	n/a	n/a	n/a	n/a	n/a

A list of sources used to substantiate salary disclosures is available from the school. To obtain this information, please contact a local student support advisor.

Student's Initials:\_\_\_\_\_Date: \_\_\_\_\_

#### Initial only after you have had sufficient time to read and understand the information.

#### Cost of Educational Program

Total charges for the program for students completing on time in 2017: \$31,897 Total charges may be higher for students that do not complete on time.

Total charges for the program for students completing on time in 2018: \$32,507 Total charges may be higher for students that do not complete on time.

Student's Initials: \_\_\_\_\_ Date: \_\_\_\_\_



# **Federal Student Loan Debt**

Calendar Year(s)	Most recent three year cohort default rate, as reported by the United States Department of Education. <sup>1</sup>	The percentage of enrolled students in 2017/18 receiving federal student loans to pay for this program.	The percentage of graduates in 2017/18 who took out federal student loans to pay for this program.	The average amount of federal student loan debt of 2017/18 graduates who took out federal student loans at this
				institution.
2017	11.2%	0%	n/a	n/a

<sup>1</sup>The percentage of students who defaulted on their federal student loans is called the Cohort Default Rate (CDR). It shows the percentage of this school's students who were more than 270 days (9 months) behind on their federal student loans within three years of when the first payment was due. This is the most recent CDR reported by the U.S. Department of Education.

Student's Initials: \_\_\_\_\_ Date:



This fact sheet is filed with the Bureau for Private Postsecondary Education. Regardless of any information you may have relating to completion rates, placement rates, starting salaries, or license exam passage rates, this fact sheet contains the information as calculated pursuant to state law.

Any questions a student may have regarding this fact sheet that have not been satisfactorily answered by the institution may be directed to the Bureau for Private Postsecondary Education at 2535 Capitol Oaks Drive, Suite 400, Sacramento, CA 95833, www.bppe.ca.gov, toll-free telephone number (888) 370-7589 or by fax (916) 263-1897.

My signature below certifies that I have read and understand this School Performance Fact Sheet. The School Performance Fact Sheet was reviewed and discussed with a school official prior to signing an enrollment agreement.

Student's Name (print)

**Student's Signature** 

Date

**Advisor's Signature** 

Date



### **Definitions**

- "Number of Students Who Began the Program" means the number of students who began a program who were scheduled to complete the program within 100% of the published program length within the reporting calendar year and excludes all students who cancelled during the cancellation period.
- "Students Available for Graduation" is the number of students who began the program minus the number of students who have died, been incarcerated, or been called to active military duty.
- "Number of On-time Graduates" is the number of students who completed the program within 100% of the published program length within the reporting calendar year.
- "On-time Completion Rate" is the number of on-time graduates divided by the number of students available for graduation.
- "150% Graduates" is the number of students who completed the program within 150% of the program length (includes on-time graduates).
- "150% Completion Rate" is the number of students who completed the program in the reported calendar year within 150% of the published program length, including on-time graduates, divided by the number of students available for graduation.
- "Graduates Available for Employment" means the number of graduates minus the number of graduates unavailable for employment.
- "Graduates Unavailable for Employment" means the graduates who, after graduation, die, become incarcerated, are called to active military duty, are international students that leave the United States or do not have a visa allowing employment in the United States, or are continuing their education in an accredited or bureau-approved postsecondary institution.
- "Graduates Employed in the Field" means graduates who beginning within six months after a student completes the applicable educational program are gainfully employed, whose employment has been reported, and for whom the institution has documented verification of employment. For occupations for which the state requires passing an examination, the six month period begins after the announcement of the examination results for the first examination available after a student completes an applicable educational program.



- "Placement Rate Employed in the Field" is calculated by dividing the number of graduates gainfully employed in the field by the number of graduates available for employment.
- "Number of Graduates Taking Exam" is the number of graduates who took the first available exam in the reported calendar year.
- "First Available Exam Date" is the date for the first available exam after a student completed a program.
- "Passage Rate" is calculated by dividing the number of graduates who passed the exam by the number of graduates who took the reported licensing exam.
- "Number Who Passed First Available Exam" is the number of graduates who took and passed the first available licensing exam after completing the program.
- "Salary" is as reported by graduate or graduate's employer.
- "No Salary Information Reported" is the number of graduates for whom, after making reasonable attempts, the school was not able to obtain salary information.
- "n/a" indicates that information is not available because either the program is too new or the information is not applicable to the program.



# STATE OF CALIFORNIA STUDENT'S RIGHT TO CANCEL

# A signed and dated copy of right to cancel must be attached to the enrollment agreement/graduate registration form of every California resident enrolling at DeVry University.

The Bureau for Private Postsecondary Education (BPPE) requires a full refund will be made to any student who cancels the enrollment agreement and obtains a refund of charges paid through attendance at the first class session, or the seventh day after enrollment, whichever is later.

DeVry's California Buyer's Right to Cancel policy allows students to cancel their enrollment agreement at any time prior to midnight of the tenth business day after signing an enrollment agreement, or through attendance at the first class session, whichever is later, for a return of all monies paid. The application fee will be refunded within 10 business days. To cancel enrollment, submit a signed and dated notice stating the applicant no longer wishes to enroll with the applicant's name and address (required to process the cancellation) to:

#### By mail:

DeVry University 1200 East Diehl Road Naperville, IL 60563 Attn: Customer Service

**By fax:** 630-574-1968

By email: DVUApplicationCancellations@devry.edu

My signature below certifies that I have read and understand the information contained in the California Student's Right to Cancel and that I have received an exact copy.

Student's Name (print)	Student's Signature	Date	
Advisor's Signature	Date		



Associate of Applied Science in Information Technology and Networking

2 years with full-time enrollment 2655 Camino Del Rio N., Ste. 360 San Diego, CA 92108 619-683-2446

www.devry.edu

# SCHOOL PERFORMANCE FACT SHEET: Calendar years 2017 & 2018

**On-Time Completion Rates (Graduation Rates)** (includes data for the two calendar years prior to reporting)

Calendar Year	Number of Students Who Began The Program	Students Available for Graduation	Number of On- Time Graduates	On-Time Completion Rate
2017	n/a	n/a	n/a	n/a
2018	n/a	n/a	n/a	n/a

Student's Initials: \_\_\_\_\_Date: \_\_\_\_

Initial only after you have had sufficient time to read and understand the information.

This program is new. Therefore, the number of students who graduate, the number of students who are placed, or the starting salary you can earn after finishing the educational program are unknown at this time. Information regarding general salary and placement statistics may be available from government sources or from the institution, but is not equivalent to actual performance data.

This program was approved by the Bureau on	3/4/2019
Two full years of data for this program will be available as of	12/1/2023



#### Job Placement Rates (includes data for the two calendar years prior to reporting)

Calendar Year	Number of Students Who Began Program	Number of Graduates	Graduates Available for Employment	Graduates Employed in the Field	Placement Rate % Employed in the Field
2017	n/a	n/a	n/a	n/a	n/a
2018	n/a	n/a	n/a	n/a	n/a

You may obtain from the institution a list of the employment positions determined to be in the field for which a student received education and training. For undergraduate programs, this information is found within the academic catalog accessible at <a href="https://www.devry.edu/d/US">https://www.devry.edu/d/US</a> Catalog.pdf. For graduate programs, this information is found within the academic catalog accessible at <a href="https://www.devry.edu/d/US">https://www.devry.edu/d/US</a> Catalog.pdf. For graduate programs, this information is found within the academic catalog accessible at <a href="https://www.devry.edu/d/US">https://www.devry.edu/d/US</a> Catalog.pdf.

#### <u>Gainfully Employed Categories (includes data for the two calendar years prior to reporting)</u>

Calendar Year	Graduates Employed in the Field 20-29 HoursGraduates Employed in the Field at Least 30 Hours Per Week		Total Graduates Employed in the Field	
2017	n/a	n/a	n/a	
2018	n/a	n/a	n/a	

#### Part-Time vs. Full-Time Employment

# Single Position vs. Concurrent Aggregated Position

Calendar Year	Graduates Employed in the Field in a Single Position	Graduates Employed in the Field in Concurrent Aggregated Positions	Total Graduates Employed in the Field
2017	n/a	n/a	n/a
2018	n/a	n/a	n/a



# Self-Employed / Freelance Positions

Calendar Year	Graduates Employed who are Self-Employed or Working Freelance	Total Graduates Employed in the Field	
2017	n/a	n/a	
2018	n/a	n/a	

# **Institutional Employment**

Calendar Year	Graduates Employed in the Field who are Employed by the Institution, an Employer owned by the Institution, or an employer who Shares Ownership with the Institution.	Total Graduates Employed in the Field
2017	n/a	n/a
2018	n/a	n/a

Student's Initials: \_\_\_\_\_ Date: \_\_\_\_

Initial only after you have had sufficient time to read and understand the information.

# License Examination Passage Rates (includes data for the two calendar years prior to reporting)

This program does not prepare students for a state licensure examination or this information is not available.

Calendar Year	Number of Graduates	Number of Students Taking Exam	Number Who Passed Exam	Number Who Failed Exam	Passage Rate
2017	n/a	n/a	n/a	n/a	n/a
2018	n/a	n/a	n/a	n/a	n/a

Student's Initials: \_\_\_\_\_ Date: \_\_\_\_\_



#### Salary and Wage Information (includes data for the two calendar years prior to reporting)

Calendar Year	Graduates Available for Employment	Graduates Employed in Field	No Salary Information Reported	
2017	n/a	n/a	n/a	
2018	n/a	n/a	n/a	

#### Annual Salary and Wages Reported for Graduates Employed in the Field

Calendar Year	\$1 - \$20,000	\$20,001 - \$25,000	\$25,001 - \$30,000	\$30,001 - \$35,000	\$35,001 - \$40,000	\$40,001 - \$45,000	\$45,001 - \$50,000
2017	n/a	n/a	n/a	n/a	n/a	n/a	n/a
2018	n/a	n/a	n/a	n/a	n/a	n/a	n/a

Calendar Year	\$50,001 - \$55,000	\$55,001 - \$60,000	\$60,001 - \$65,000	\$65,001 - \$70,000	\$70,001 - \$75,000	\$75,000 and Over
2017	n/a	n/a	n/a	n/a	n/a	n/a
2018	n/a	n/a	n/a	n/a	n/a	n/a

A list of sources used to substantiate salary disclosures is available from the school. To obtain this information, please contact a local student support advisor.

Student's Initials:\_\_\_\_\_Date: \_\_\_\_\_

#### Initial only after you have had sufficient time to read and understand the information.

#### Cost of Educational Program

Total charges for the program for students completing on time in 2017: n/a Total charges may be higher for students that do not complete on time.

Total charges for the program for students completing on time in 2018: \$34,100 Total charges may be higher for students that do not complete on time.

Student's Initials: \_\_\_\_\_ Date: \_\_\_\_\_



# **Federal Student Loan Debt**

Calendar Year(s)	Most recent three year cohort default rate, as reported by the United States Department of Education. <sup>1</sup>	The percentage of enrolled students in 2017/18 receiving federal student loans to pay for this program.	The percentage of graduates in 2017/18 who took out federal student loans to pay for this program.	The average amount of federal student loan debt of 2017/18 graduates who took out federal student loans at this
				institution.
2017	11.2%	0%	n/a	n/a

<sup>1</sup>The percentage of students who defaulted on their federal student loans is called the Cohort Default Rate (CDR). It shows the percentage of this school's students who were more than 270 days (9 months) behind on their federal student loans within three years of when the first payment was due. This is the most recent CDR reported by the U.S. Department of Education.

Student's Initials: \_\_\_\_\_ Date:



This fact sheet is filed with the Bureau for Private Postsecondary Education. Regardless of any information you may have relating to completion rates, placement rates, starting salaries, or license exam passage rates, this fact sheet contains the information as calculated pursuant to state law.

Any questions a student may have regarding this fact sheet that have not been satisfactorily answered by the institution may be directed to the Bureau for Private Postsecondary Education at 2535 Capitol Oaks Drive, Suite 400, Sacramento, CA 95833, www.bppe.ca.gov, toll-free telephone number (888) 370-7589 or by fax (916) 263-1897.

My signature below certifies that I have read and understand this School Performance Fact Sheet. The School Performance Fact Sheet was reviewed and discussed with a school official prior to signing an enrollment agreement.

Student's Name (print)

**Student's Signature** 

Date

**Advisor's Signature** 

Date



### **Definitions**

- "Number of Students Who Began the Program" means the number of students who began a program who were scheduled to complete the program within 100% of the published program length within the reporting calendar year and excludes all students who cancelled during the cancellation period.
- "Students Available for Graduation" is the number of students who began the program minus the number of students who have died, been incarcerated, or been called to active military duty.
- "Number of On-time Graduates" is the number of students who completed the program within 100% of the published program length within the reporting calendar year.
- "On-time Completion Rate" is the number of on-time graduates divided by the number of students available for graduation.
- "150% Graduates" is the number of students who completed the program within 150% of the program length (includes on-time graduates).
- "150% Completion Rate" is the number of students who completed the program in the reported calendar year within 150% of the published program length, including on-time graduates, divided by the number of students available for graduation.
- "Graduates Available for Employment" means the number of graduates minus the number of graduates unavailable for employment.
- "Graduates Unavailable for Employment" means the graduates who, after graduation, die, become incarcerated, are called to active military duty, are international students that leave the United States or do not have a visa allowing employment in the United States, or are continuing their education in an accredited or bureau-approved postsecondary institution.
- "Graduates Employed in the Field" means graduates who beginning within six months after a student completes the applicable educational program are gainfully employed, whose employment has been reported, and for whom the institution has documented verification of employment. For occupations for which the state requires passing an examination, the six month period begins after the announcement of the examination results for the first examination available after a student completes an applicable educational program.



- "Placement Rate Employed in the Field" is calculated by dividing the number of graduates gainfully employed in the field by the number of graduates available for employment.
- "Number of Graduates Taking Exam" is the number of graduates who took the first available exam in the reported calendar year.
- "First Available Exam Date" is the date for the first available exam after a student completed a program.
- "Passage Rate" is calculated by dividing the number of graduates who passed the exam by the number of graduates who took the reported licensing exam.
- "Number Who Passed First Available Exam" is the number of graduates who took and passed the first available licensing exam after completing the program.
- "Salary" is as reported by graduate or graduate's employer.
- "No Salary Information Reported" is the number of graduates for whom, after making reasonable attempts, the school was not able to obtain salary information.
- "n/a" indicates that information is not available because either the program is too new or the information is not applicable to the program.



# STATE OF CALIFORNIA STUDENT'S RIGHT TO CANCEL

# A signed and dated copy of right to cancel must be attached to the enrollment agreement/graduate registration form of every California resident enrolling at DeVry University.

The Bureau for Private Postsecondary Education (BPPE) requires a full refund will be made to any student who cancels the enrollment agreement and obtains a refund of charges paid through attendance at the first class session, or the seventh day after enrollment, whichever is later.

DeVry's California Buyer's Right to Cancel policy allows students to cancel their enrollment agreement at any time prior to midnight of the tenth business day after signing an enrollment agreement, or through attendance at the first class session, whichever is later, for a return of all monies paid. The application fee will be refunded within 10 business days. To cancel enrollment, submit a signed and dated notice stating the applicant no longer wishes to enroll with the applicant's name and address (required to process the cancellation) to:

#### By mail:

DeVry University 1200 East Diehl Road Naperville, IL 60563 Attn: Customer Service

**By fax:** 630-574-1968

By email: DVUApplicationCancellations@devry.edu

My signature below certifies that I have read and understand the information contained in the California Student's Right to Cancel and that I have received an exact copy.

Student's Name (print)	Student's Signature	Date	
Advisor's Signature	Date		



Bachelor of Science in Business Administration

4 years with full-time enrollment 2655 Camino Del Rio N., Ste. 360 San Diego, CA 92108 619-683-2446

www.devry.edu

# SCHOOL PERFORMANCE FACT SHEET: Calendar years 2017 & 2018

**On-Time Completion Rates (Graduation Rates)** (includes data for the two calendar years prior to reporting)

Calendar Year	Number of Students Who Began The Program	Students Available for Graduation	Number of On- Time Graduates	On-Time Completion Rate
2017	89	89	16	18%
2018	73	73	9	12%

Student's Initials: \_\_\_\_\_Date: \_\_\_\_



#### Job Placement Rates (includes data for the two calendar years prior to reporting)

Calendar Year	Number of Students Who Began Program	Number of Graduates	Graduates Available for Employment	Graduates Employed in the Field	Placement Rate % Employed in the Field
2017	89	16	16	0	0%
2018	73	9	9	0	0%

You may obtain from the institution a list of the employment positions determined to be in the field for which a student received education and training. For undergraduate programs, this information is found within the academic catalog accessible at <u>https://www.devry.edu/d/US\_Catalog.pdf</u>. For graduate programs, this information is found within the academic catalog accessible at <u>https://www.devry.edu/d/US\_Catalog.pdf</u>.

#### <u>Gainfully Employed Categories (includes data for the two calendar years prior to reporting)</u>

Calendar Year	Graduates Employed in the Field 20-29 Hours per Week	Graduates Employed in the Field at Least 30 Hours Per Week	Total Graduates Employed in the Field
2017	0	0	0
2018	0	0	0

#### Part-Time vs. Full-Time Employment

#### Single Position vs. Concurrent Aggregated Position

Calendar Year	Graduates Employed in the Field in a Single Position	Graduates Employed in the Field in Concurrent Aggregated Positions	Total Graduates Employed in the Field
2017	0	0	0
2018	0	0	0



# Self-Employed / Freelance Positions

Calendar Year	Graduates Employed who are Self-Employed or Working Freelance	Total Graduates Employed in the Field
2017	0	0
2018	0	0

# **Institutional Employment**

Calendar Year	Graduates Employed in the Field who are Employed by the Institution, an Employer owned by the Institution, or an employer who Shares Ownership with the Institution.	Total Graduates Employed in the Field
2017	0	0
2018	0	0

Student's Initials: \_\_\_\_\_ Date: \_\_\_\_

Initial only after you have had sufficient time to read and understand the information.

# License Examination Passage Rates (includes data for the two calendar years prior to reporting)

This program does not prepare students for a state licensure examination or this information is not available.

Calendar Year	Number of Graduates	Number of Students Taking Exam	Number Who Passed Exam	Number Who Failed Exam	Passage Rate
2017	n/a	n/a	n/a	n/a	n/a
2018	n/a	n/a	n/a	n/a	n/a

Student's Initials: \_\_\_\_\_ Date: \_\_\_\_\_



#### Salary and Wage Information (includes data for the two calendar years prior to reporting)

Calendar Year	Graduates Available for Employment	Graduates Employed in Field	No Salary Information Reported
2017	16	0	0
2018	9	0	0

#### Annual Salary and Wages Reported for Graduates Employed in the Field

Calendar Year	\$1 - \$20,000	\$20,001 - \$25,000	\$25,001 - \$30,000	\$30,001 - \$35,000	\$35,001 - \$40,000	\$40,001 - \$45,000	\$45,001 - \$50,000
2017	0	0	0	0	0	0	0
2018	0	0	0	0	0	0	0

Calendar Year	\$50,001 - \$55,000	\$55,001 - \$60,000	\$60,001 - \$65,000	\$65,001 - \$70,000	\$70,001 - \$75,000	\$75,000 and Over
2017	0	0	0	0	0	0
2018	0	0	0	0	0	0

A list of sources used to substantiate salary disclosures is available from the school. To obtain this information, please contact a local student support advisor.

Student's Initials:\_\_\_\_\_Date: \_\_\_\_\_

#### Initial only after you have had sufficient time to read and understand the information.

#### Cost of Educational Program

Total charges for the program for students completing on time in 2017: \$79,546 Total charges may be higher for students that do not complete on time.

Total charges for the program for students completing on time in 2018: \$79,706 Total charges may be higher for students that do not complete on time.

Student's Initials: \_\_\_\_\_ Date: \_\_\_\_\_



# **Federal Student Loan Debt**

Calendar Year(s)	Most recent three year cohort default rate, as reported by the United States Department of Education. <sup>1</sup>	The percentage of enrolled students in 2017/18 receiving federal student loans to pay for this program.	The percentage of graduates in 2017/18 who took out federal student loans to pay for this program.	The average amount of federal student loan debt of 2017/18 graduates who took out federal student loans at this institution.
2017	11.2%	47%	55%	\$44,381
2018	9.9%	30%	29%	\$34,668

<sup>1</sup>The percentage of students who defaulted on their federal student loans is called the Cohort Default Rate (CDR). It shows the percentage of this school's students who were more than 270 days (9 months) behind on their federal student loans within three years of when the first payment was due. This is the most recent CDR reported by the U.S. Department of Education.

Student's Initials: \_\_\_\_\_ Date:



This fact sheet is filed with the Bureau for Private Postsecondary Education. Regardless of any information you may have relating to completion rates, placement rates, starting salaries, or license exam passage rates, this fact sheet contains the information as calculated pursuant to state law.

Any questions a student may have regarding this fact sheet that have not been satisfactorily answered by the institution may be directed to the Bureau for Private Postsecondary Education at 2535 Capitol Oaks Drive, Suite 400, Sacramento, CA 95833, www.bppe.ca.gov, toll-free telephone number (888) 370-7589 or by fax (916) 263-1897.

My signature below certifies that I have read and understand this School Performance Fact Sheet. The School Performance Fact Sheet was reviewed and discussed with a school official prior to signing an enrollment agreement.

Student's Name (print)

**Student's Signature** 

Date

**Advisor's Signature** 

Date



### **Definitions**

- "Number of Students Who Began the Program" means the number of students who began a program who were scheduled to complete the program within 100% of the published program length within the reporting calendar year and excludes all students who cancelled during the cancellation period.
- "Students Available for Graduation" is the number of students who began the program minus the number of students who have died, been incarcerated, or been called to active military duty.
- "Number of On-time Graduates" is the number of students who completed the program within 100% of the published program length within the reporting calendar year.
- "On-time Completion Rate" is the number of on-time graduates divided by the number of students available for graduation.
- "150% Graduates" is the number of students who completed the program within 150% of the program length (includes on-time graduates).
- "150% Completion Rate" is the number of students who completed the program in the reported calendar year within 150% of the published program length, including on-time graduates, divided by the number of students available for graduation.
- "Graduates Available for Employment" means the number of graduates minus the number of graduates unavailable for employment.
- "Graduates Unavailable for Employment" means the graduates who, after graduation, die, become incarcerated, are called to active military duty, are international students that leave the United States or do not have a visa allowing employment in the United States, or are continuing their education in an accredited or bureau-approved postsecondary institution.
- "Graduates Employed in the Field" means graduates who beginning within six months after a student completes the applicable educational program are gainfully employed, whose employment has been reported, and for whom the institution has documented verification of employment. For occupations for which the state requires passing an examination, the six month period begins after the announcement of the examination results for the first examination available after a student completes an applicable educational program.



- "Placement Rate Employed in the Field" is calculated by dividing the number of graduates gainfully employed in the field by the number of graduates available for employment.
- "Number of Graduates Taking Exam" is the number of graduates who took the first available exam in the reported calendar year.
- "First Available Exam Date" is the date for the first available exam after a student completed a program.
- "Passage Rate" is calculated by dividing the number of graduates who passed the exam by the number of graduates who took the reported licensing exam.
- "Number Who Passed First Available Exam" is the number of graduates who took and passed the first available licensing exam after completing the program.
- "Salary" is as reported by graduate or graduate's employer.
- "No Salary Information Reported" is the number of graduates for whom, after making reasonable attempts, the school was not able to obtain salary information.
- "n/a" indicates that information is not available because either the program is too new or the information is not applicable to the program.



# STATE OF CALIFORNIA STUDENT'S RIGHT TO CANCEL

# A signed and dated copy of right to cancel must be attached to the enrollment agreement/graduate registration form of every California resident enrolling at DeVry University.

The Bureau for Private Postsecondary Education (BPPE) requires a full refund will be made to any student who cancels the enrollment agreement and obtains a refund of charges paid through attendance at the first class session, or the seventh day after enrollment, whichever is later.

DeVry's California Buyer's Right to Cancel policy allows students to cancel their enrollment agreement at any time prior to midnight of the tenth business day after signing an enrollment agreement, or through attendance at the first class session, whichever is later, for a return of all monies paid. The application fee will be refunded within 10 business days. To cancel enrollment, submit a signed and dated notice stating the applicant no longer wishes to enroll with the applicant's name and address (required to process the cancellation) to:

#### By mail:

DeVry University 1200 East Diehl Road Naperville, IL 60563 Attn: Customer Service

**By fax:** 630-574-1968

By email: DVUApplicationCancellations@devry.edu

My signature below certifies that I have read and understand the information contained in the California Student's Right to Cancel and that I have received an exact copy.

Student's Name (print)	Student's Signature	Date	
Advisor's Signature	Date		



Bachelor of Science in Healthcare Administration

4 years with full-time enrollment 2655 Camino Del Rio N., Ste. 360 San Diego, CA 92108 619-683-2466

www.devry.edu

# SCHOOL PERFORMANCE FACT SHEET: Calendar years 2017 & 2018

**On-Time Completion Rates (Graduation Rates)** (includes data for the two calendar years prior to reporting)

Calendar Year	Number of Students Who Began The Program	Students Available for Graduation	Number of On- Time Graduates	On-Time Completion Rate
2017	10	10	2	20%
2018	5	5	2	40%

Student's Initials: \_\_\_\_\_Date: \_\_\_\_



#### Job Placement Rates (includes data for the two calendar years prior to reporting)

Calendar Year	Number of Students Who Began Program	Number of Graduates	Graduates Available for Employment	Graduates Employed in the Field	Placement Rate % Employed in the Field
2017	10	2	2	0	0%
2018	5	2	2	0	0%

You may obtain from the institution a list of the employment positions determined to be in the field for which a student received education and training. For undergraduate programs, this information is found within the academic catalog accessible at <u>https://www.devry.edu/d/US\_Catalog.pdf</u>. For graduate programs, this information is found within the academic catalog accessible at <u>https://www.devry.edu/d/US\_Catalog.pdf</u>.

#### <u>Gainfully Employed Categories (includes data for the two calendar years prior to reporting)</u>

Calendar Year	Graduates Employed in the Field 20-29 Hours per Week	Graduates Employed in the Field at Least 30 Hours Per Week	Total Graduates Employed in the Field
2017	0	0	0
2018	0	0	0

#### Part-Time vs. Full-Time Employment

#### Single Position vs. Concurrent Aggregated Position

Calendar Year	Graduates Employed in the Field in a Single Position	Graduates Employed in the Field in Concurrent Aggregated Positions	Total Graduates Employed in the Field
2017	0	0	0
2018	0	0	0



# Self-Employed / Freelance Positions

Calendar Year	Graduates Employed who are Self-Employed or Working Freelance	Total Graduates Employed in the Field
2017	0	0
2018	0	0

# **Institutional Employment**

Calendar Year	Graduates Employed in the Field who are Employed by the Institution, an Employer owned by the Institution, or an employer who Shares Ownership with the Institution.	Total Graduates Employed in the Field
2017	0	0
2018	0	0

Student's Initials: \_\_\_\_\_ Date: \_\_\_\_

Initial only after you have had sufficient time to read and understand the information.

# License Examination Passage Rates (includes data for the two calendar years prior to reporting)

This program does not prepare students for a state licensure examination or this information is not available.

Calendar Year	Number of Graduates	Number of Students Taking Exam	Number Who Passed Exam	Number Who Failed Exam	Passage Rate
2017	n/a	n/a	n/a	n/a	n/a
2018	n/a	n/a	n/a	n/a	n/a

Student's Initials: \_\_\_\_\_ Date: \_\_\_\_\_



#### Salary and Wage Information (includes data for the two calendar years prior to reporting)

Calendar Year	Graduates Available for Employment	Graduates Employed in Field	No Salary Information Reported
2017	2	0	0
2018	2	0	0

#### Annual Salary and Wages Reported for Graduates Employed in the Field

Calendar Year	\$1 - \$20,000	\$20,001 - \$25,000	\$25,001 - \$30,000	\$30,001 - \$35,000	\$35,001 - \$40,000	\$40,001 - \$45,000	\$45,001 - \$50,000
2017	0	0	0	0	0	0	0
2018	0	0	0	0	0	0	0

Calendar Year	\$50,001 - \$55,000	\$55,001 - \$60,000	\$60,001 - \$65,000	\$65,001 - \$70,000	\$70,001 - \$75,000	\$75,000 and Over
2017	0	0	0	0	0	0
2018	0	0	0	0	0	0

A list of sources used to substantiate salary disclosures is available from the school. To obtain this information, please contact a local student support advisor.

Student's Initials:\_\_\_\_\_Date: \_\_\_\_\_

#### Initial only after you have had sufficient time to read and understand the information.

#### Cost of Educational Program

Total charges for the program for students completing on time in 2017: \$65,392 Total charges may be higher for students that do not complete on time.

Total charges for the program for students completing on time in 2018: \$66,812 Total charges may be higher for students that do not complete on time.

Student's Initials: \_\_\_\_\_ Date: \_\_\_\_\_



# **Federal Student Loan Debt**

Calendar Year(s)	Most recent three year cohort default rate, as reported by the United States Department of Education. <sup>1</sup>	The percentage of enrolled students in 2017/18 receiving federal student loans to pay for this program.	The percentage of graduates in 2017/18 who took out federal student loans to pay for this program.	The average amount of federal student loan debt of 2017/18 graduates who took out federal student loans at this institution.
2017	11.2%	50%	100%	\$38,308
2018	9.9%	17%	0%	\$0

<sup>1</sup>The percentage of students who defaulted on their federal student loans is called the Cohort Default Rate (CDR). It shows the percentage of this school's students who were more than 270 days (9 months) behind on their federal student loans within three years of when the first payment was due. This is the most recent CDR reported by the U.S. Department of Education.

Student's Initials: \_\_\_\_\_ Date:



This fact sheet is filed with the Bureau for Private Postsecondary Education. Regardless of any information you may have relating to completion rates, placement rates, starting salaries, or license exam passage rates, this fact sheet contains the information as calculated pursuant to state law.

Any questions a student may have regarding this fact sheet that have not been satisfactorily answered by the institution may be directed to the Bureau for Private Postsecondary Education at 2535 Capitol Oaks Drive, Suite 400, Sacramento, CA 95833, www.bppe.ca.gov, toll-free telephone number (888) 370-7589 or by fax (916) 263-1897.

My signature below certifies that I have read and understand this School Performance Fact Sheet. The School Performance Fact Sheet was reviewed and discussed with a school official prior to signing an enrollment agreement.

Student's Name (print)

**Student's Signature** 

Date

**Advisor's Signature** 

Date



### **Definitions**

- "Number of Students Who Began the Program" means the number of students who began a program who were scheduled to complete the program within 100% of the published program length within the reporting calendar year and excludes all students who cancelled during the cancellation period.
- "Students Available for Graduation" is the number of students who began the program minus the number of students who have died, been incarcerated, or been called to active military duty.
- "Number of On-time Graduates" is the number of students who completed the program within 100% of the published program length within the reporting calendar year.
- "On-time Completion Rate" is the number of on-time graduates divided by the number of students available for graduation.
- "150% Graduates" is the number of students who completed the program within 150% of the program length (includes on-time graduates).
- "150% Completion Rate" is the number of students who completed the program in the reported calendar year within 150% of the published program length, including on-time graduates, divided by the number of students available for graduation.
- "Graduates Available for Employment" means the number of graduates minus the number of graduates unavailable for employment.
- "Graduates Unavailable for Employment" means the graduates who, after graduation, die, become incarcerated, are called to active military duty, are international students that leave the United States or do not have a visa allowing employment in the United States, or are continuing their education in an accredited or bureau-approved postsecondary institution.
- "Graduates Employed in the Field" means graduates who beginning within six months after a student completes the applicable educational program are gainfully employed, whose employment has been reported, and for whom the institution has documented verification of employment. For occupations for which the state requires passing an examination, the six month period begins after the announcement of the examination results for the first examination available after a student completes an applicable educational program.



- "Placement Rate Employed in the Field" is calculated by dividing the number of graduates gainfully employed in the field by the number of graduates available for employment.
- "Number of Graduates Taking Exam" is the number of graduates who took the first available exam in the reported calendar year.
- "First Available Exam Date" is the date for the first available exam after a student completed a program.
- "Passage Rate" is calculated by dividing the number of graduates who passed the exam by the number of graduates who took the reported licensing exam.
- "Number Who Passed First Available Exam" is the number of graduates who took and passed the first available licensing exam after completing the program.
- "Salary" is as reported by graduate or graduate's employer.
- "No Salary Information Reported" is the number of graduates for whom, after making reasonable attempts, the school was not able to obtain salary information.
- "n/a" indicates that information is not available because either the program is too new or the information is not applicable to the program.



# STATE OF CALIFORNIA STUDENT'S RIGHT TO CANCEL

# A signed and dated copy of right to cancel must be attached to the enrollment agreement/graduate registration form of every California resident enrolling at DeVry University.

The Bureau for Private Postsecondary Education (BPPE) requires a full refund will be made to any student who cancels the enrollment agreement and obtains a refund of charges paid through attendance at the first class session, or the seventh day after enrollment, whichever is later.

DeVry's California Buyer's Right to Cancel policy allows students to cancel their enrollment agreement at any time prior to midnight of the tenth business day after signing an enrollment agreement, or through attendance at the first class session, whichever is later, for a return of all monies paid. The application fee will be refunded within 10 business days. To cancel enrollment, submit a signed and dated notice stating the applicant no longer wishes to enroll with the applicant's name and address (required to process the cancellation) to:

#### By mail:

DeVry University 1200 East Diehl Road Naperville, IL 60563 Attn: Customer Service

**By fax:** 630-574-1968

By email: DVUApplicationCancellations@devry.edu

My signature below certifies that I have read and understand the information contained in the California Student's Right to Cancel and that I have received an exact copy.

Student's Name (print)	Student's Signature	Date	
Advisor's Signature	Date		



Bachelor of Science in Justice Administration

4 years with full-time enrollment 2655 Camino Del Rio N., Ste. 360 San Diego, CA 92108 619-683-2446

www.devry.edu

# SCHOOL PERFORMANCE FACT SHEET: Calendar years 2017 & 2018

**On-Time Completion Rates (Graduation Rates)** (includes data for the two calendar years prior to reporting)

Calendar Year	Number of Students Who Began The Program	Students Available for Graduation	Number of On- Time Graduates	On-Time Completion Rate
2017	28	28	8	29%
2018	16	16	2	13%

Student's Initials: \_\_\_\_\_Date: \_\_\_\_



#### Job Placement Rates (includes data for the two calendar years prior to reporting)

Calendar Year	Number of Students Who Began Program	Number of Graduates	Graduates Available for Employment	Graduates Employed in the Field	Placement Rate % Employed in the Field
2017	28	8	8	0	0%
2018	16	2	2	0	0%

You may obtain from the institution a list of the employment positions determined to be in the field for which a student received education and training. For undergraduate programs, this information is found within the academic catalog accessible at <u>https://www.devry.edu/d/US\_Catalog.pdf</u>. For graduate programs, this information is found within the academic catalog accessible at <u>https://www.devry.edu/d/US\_Catalog.pdf</u>.

#### <u>Gainfully Employed Categories (includes data for the two calendar years prior to reporting)</u>

Calendar Year	Graduates Employed in the Field 20-29 Hours per Week	Graduates Employed in the Field at Least 30 Hours Per Week	Total Graduates Employed in the Field
2017	0	0	0
2018	0	0	0

#### Part-Time vs. Full-Time Employment

#### Single Position vs. Concurrent Aggregated Position

Calendar Year	Graduates Employed in the Field in a Single Position	Graduates Employed in the Field in Concurrent Aggregated Positions	Total Graduates Employed in the Field
2017	0	0	0
2018	0	0	0



# Self-Employed / Freelance Positions

Calendar Year	Graduates Employed who are Self-Employed or Working Freelance	Total Graduates Employed in the Field
2017	0	0
2018	0	0

# **Institutional Employment**

Calendar Year	Graduates Employed in the Field who are Employed by the Institution, an Employer owned by the Institution, or an employer who Shares Ownership with the Institution.	Total Graduates Employed in the Field
2017	0	0
2018	0	0

Student's Initials: \_\_\_\_\_ Date: \_\_\_\_

Initial only after you have had sufficient time to read and understand the information.

# License Examination Passage Rates (includes data for the two calendar years prior to reporting)

This program does not prepare students for a state licensure examination or this information is not available.

Calendar Year	Number of Graduates	Number of Students Taking Exam	Number Who Passed Exam	Number Who Failed Exam	Passage Rate
2017	n/a	n/a	n/a	n/a	n/a
2018	n/a	n/a	n/a	n/a	n/a

Student's Initials: \_\_\_\_\_ Date: \_\_\_\_\_



#### Salary and Wage Information (includes data for the two calendar years prior to reporting)

Calendar Year	Graduates Available for Employment	Graduates Employed in Field	No Salary Information Reported
2017	8	0	0
2018	2	0	0

#### Annual Salary and Wages Reported for Graduates Employed in the Field

Calendar Year	\$1 - \$20,000	\$20,001 - \$25,000	\$25,001 - \$30,000	\$30,001 - \$35,000	\$35,001 - \$40,000	\$40,001 - \$45,000	\$45,001 - \$50,000
2017	0	0	0	0	0	0	0
2018	0	0	0	0	0	0	0

Calendar Year	\$50,001 - \$55,000	\$55,001 - \$60,000	\$60,001 - \$65,000	\$65,001 - \$70,000	\$70,001 - \$75,000	\$75,000 and Over
2017	0	0	0	0	0	0
2018	0	0	0	0	0	0

A list of sources used to substantiate salary disclosures is available from the school. To obtain this information, please contact a local student support advisor.

Student's Initials:\_\_\_\_\_Date: \_\_\_\_\_

#### Initial only after you have had sufficient time to read and understand the information.

#### Cost of Educational Program

Total charges for the program for students completing on time in 2017: \$78,328 Total charges may be higher for students that do not complete on time.

Total charges for the program for students completing on time in 2018: \$78,488 Total charges may be higher for students that do not complete on time.

Student's Initials: \_\_\_\_\_ Date: \_\_\_\_\_



# **Federal Student Loan Debt**

Calendar Year(s)	Most recent three year cohort default rate, as reported by the United States Department of Education. <sup>1</sup>	The percentage of enrolled students in 2017/18 receiving federal student loans to pay for this program.	The percentage of graduates in 2017/18 who took out federal student loans to pay for this program.	The average amount of federal student loan debt of 2017/18 graduates who took out federal student loans at this institution.
2017	11.2%	31%	50%	\$35,568
2018	9.9%	33%	0%	\$0

<sup>1</sup>The percentage of students who defaulted on their federal student loans is called the Cohort Default Rate (CDR). It shows the percentage of this school's students who were more than 270 days (9 months) behind on their federal student loans within three years of when the first payment was due. This is the most recent CDR reported by the U.S. Department of Education.

Student's Initials: \_\_\_\_\_ Date:



This fact sheet is filed with the Bureau for Private Postsecondary Education. Regardless of any information you may have relating to completion rates, placement rates, starting salaries, or license exam passage rates, this fact sheet contains the information as calculated pursuant to state law.

Any questions a student may have regarding this fact sheet that have not been satisfactorily answered by the institution may be directed to the Bureau for Private Postsecondary Education at 2535 Capitol Oaks Drive, Suite 400, Sacramento, CA 95833, www.bppe.ca.gov, toll-free telephone number (888) 370-7589 or by fax (916) 263-1897.

My signature below certifies that I have read and understand this School Performance Fact Sheet. The School Performance Fact Sheet was reviewed and discussed with a school official prior to signing an enrollment agreement.

Student's Name (print)

**Student's Signature** 

Date

**Advisor's Signature** 

Date



### **Definitions**

- "Number of Students Who Began the Program" means the number of students who began a program who were scheduled to complete the program within 100% of the published program length within the reporting calendar year and excludes all students who cancelled during the cancellation period.
- "Students Available for Graduation" is the number of students who began the program minus the number of students who have died, been incarcerated, or been called to active military duty.
- "Number of On-time Graduates" is the number of students who completed the program within 100% of the published program length within the reporting calendar year.
- "On-time Completion Rate" is the number of on-time graduates divided by the number of students available for graduation.
- "150% Graduates" is the number of students who completed the program within 150% of the program length (includes on-time graduates).
- "150% Completion Rate" is the number of students who completed the program in the reported calendar year within 150% of the published program length, including on-time graduates, divided by the number of students available for graduation.
- "Graduates Available for Employment" means the number of graduates minus the number of graduates unavailable for employment.
- "Graduates Unavailable for Employment" means the graduates who, after graduation, die, become incarcerated, are called to active military duty, are international students that leave the United States or do not have a visa allowing employment in the United States, or are continuing their education in an accredited or bureau-approved postsecondary institution.
- "Graduates Employed in the Field" means graduates who beginning within six months after a student completes the applicable educational program are gainfully employed, whose employment has been reported, and for whom the institution has documented verification of employment. For occupations for which the state requires passing an examination, the six month period begins after the announcement of the examination results for the first examination available after a student completes an applicable educational program.



- "Placement Rate Employed in the Field" is calculated by dividing the number of graduates gainfully employed in the field by the number of graduates available for employment.
- "Number of Graduates Taking Exam" is the number of graduates who took the first available exam in the reported calendar year.
- "First Available Exam Date" is the date for the first available exam after a student completed a program.
- "Passage Rate" is calculated by dividing the number of graduates who passed the exam by the number of graduates who took the reported licensing exam.
- "Number Who Passed First Available Exam" is the number of graduates who took and passed the first available licensing exam after completing the program.
- "Salary" is as reported by graduate or graduate's employer.
- "No Salary Information Reported" is the number of graduates for whom, after making reasonable attempts, the school was not able to obtain salary information.
- "n/a" indicates that information is not available because either the program is too new or the information is not applicable to the program.



# STATE OF CALIFORNIA STUDENT'S RIGHT TO CANCEL

# A signed and dated copy of right to cancel must be attached to the enrollment agreement/graduate registration form of every California resident enrolling at DeVry University.

The Bureau for Private Postsecondary Education (BPPE) requires a full refund will be made to any student who cancels the enrollment agreement and obtains a refund of charges paid through attendance at the first class session, or the seventh day after enrollment, whichever is later.

DeVry's California Buyer's Right to Cancel policy allows students to cancel their enrollment agreement at any time prior to midnight of the tenth business day after signing an enrollment agreement, or through attendance at the first class session, whichever is later, for a return of all monies paid. The application fee will be refunded within 10 business days. To cancel enrollment, submit a signed and dated notice stating the applicant no longer wishes to enroll with the applicant's name and address (required to process the cancellation) to:

#### By mail:

DeVry University 1200 East Diehl Road Naperville, IL 60563 Attn: Customer Service

**By fax:** 630-574-1968

By email: DVUApplicationCancellations@devry.edu

My signature below certifies that I have read and understand the information contained in the California Student's Right to Cancel and that I have received an exact copy.

Student's Name (print)	Student's Signature	Date	
Advisor's Signature	Date		



Bachelor of Science in Management

4 years with full-time enrollment 2655 Camino Del Rio N., Ste. 360 San Diego, CA 92108 619-683-2446

www.devry.edu

# SCHOOL PERFORMANCE FACT SHEET: Calendar years 2017 & 2018

**On-Time Completion Rates (Graduation Rates)** (includes data for the two calendar years prior to reporting)

Calendar Year	Number of Students Who Began The Program	Students Available for Graduation	Number of On- Time Graduates	On-Time Completion Rate
2017	14	14	5	36%
2018	13	13	3	23%

Student's Initials: \_\_\_\_\_ Date: \_\_\_\_



#### Job Placement Rates (includes data for the two calendar years prior to reporting)

Calendar Year	Number of Students Who Began Program	Number of Graduates	Graduates Available for Employment	Graduates Employed in the Field	Placement Rate % Employed in the Field
2017	14	5	5	0	0%
2018	13	3	3	0	0%

You may obtain from the institution a list of the employment positions determined to be in the field for which a student received education and training. For undergraduate programs, this information is found within the academic catalog accessible at <u>https://www.devry.edu/d/US\_Catalog.pdf</u>. For graduate programs, this information is found within the academic catalog accessible at <u>https://www.devry.edu/d/US\_Catalog.pdf</u>.

#### <u>Gainfully Employed Categories (includes data for the two calendar years prior to reporting)</u>

Calendar Year	Graduates Employed in the Field 20-29 Hours per Week	Graduates Employed in the Field at Least 30 Hours Per Week	Total Graduates Employed in the Field
2017	0	0	0
2018	0	0	0

#### Part-Time vs. Full-Time Employment

#### Single Position vs. Concurrent Aggregated Position

Calendar Year	Graduates Employed in the Field in a Single Position	Graduates Employed in the Field in Concurrent Aggregated Positions	Total Graduates Employed in the Field
2017	0	0	0
2018	0	0	0



# Self-Employed / Freelance Positions

Calendar Year	Graduates Employed who are Self-Employed or Working Freelance	Total Graduates Employed in the Field
2017	0	0
2018	0	0

# **Institutional Employment**

Calendar Year	Graduates Employed in the Field who are Employed by the Institution, an Employer owned by the Institution, or an employer who Shares Ownership with the Institution.	Total Graduates Employed in the Field
2017	0	0
2018	0	0

Student's Initials: \_\_\_\_\_ Date: \_\_\_\_

Initial only after you have had sufficient time to read and understand the information.

# License Examination Passage Rates (includes data for the two calendar years prior to reporting)

This program does not prepare students for a state licensure examination or this information is not available.

Calendar Year	Number of Graduates	Number of Students Taking Exam	Number Who Passed Exam	Number Who Failed Exam	Passage Rate
2017	n/a	n/a	n/a	n/a	n/a
2018	n/a	n/a	n/a	n/a	n/a

Student's Initials: \_\_\_\_\_ Date: \_\_\_\_\_



#### Salary and Wage Information (includes data for the two calendar years prior to reporting)

Calendar Year	Graduates Available for Employment	Graduates Employed in Field	No Salary Information Reported
2017	5	0	0
2018	3	0	0

#### Annual Salary and Wages Reported for Graduates Employed in the Field

Calendar Year	\$1 - \$20,000	\$20,001 - \$25,000	\$25,001 - \$30,000	\$30,001 - \$35,000	\$35,001 - \$40,000	\$40,001 - \$45,000	\$45,001 - \$50,000
2017	0	0	0	0	0	0	0
2018	0	0	0	0	0	0	0

Calendar Year	\$50,001 - \$55,000	\$55,001 - \$60,000	\$60,001 - \$65,000	\$65,001 - \$70,000	\$70,001 - \$75,000	\$75,000 and Over
2017	0	0	0	0	0	0
2018	0	0	0	0	0	0

A list of sources used to substantiate salary disclosures is available from the school. To obtain this information, please contact a local student support advisor.

Student's Initials:\_\_\_\_\_Date: \_\_\_\_\_

#### Initial only after you have had sufficient time to read and understand the information.

#### Cost of Educational Program

Total charges for the program for students completing on time in 2017: \$63,444 Total charges may be higher for students that do not complete on time.

Total charges for the program for students completing on time in 2018: \$63,824 Total charges may be higher for students that do not complete on time.

Student's Initials: \_\_\_\_\_ Date: \_\_\_\_\_



# **Federal Student Loan Debt**

Calendar Year(s)	Most recent three year cohort default rate, as reported by the United States Department of Education. <sup>1</sup>	The percentage of enrolled students in 2017/18 receiving federal student loans to pay for this program.	The percentage of graduates in 2017/18 who took out federal student loans to pay for this program.	The average amount of federal student loan debt of 2017/18 graduates who took out federal student loans at this institution.
2017	11.2%	33%	20%	\$38,850
2018	9.9%	28%	33%	\$54,607

<sup>1</sup>The percentage of students who defaulted on their federal student loans is called the Cohort Default Rate (CDR). It shows the percentage of this school's students who were more than 270 days (9 months) behind on their federal student loans within three years of when the first payment was due. This is the most recent CDR reported by the U.S. Department of Education.

Student's Initials: \_\_\_\_\_ Date:



This fact sheet is filed with the Bureau for Private Postsecondary Education. Regardless of any information you may have relating to completion rates, placement rates, starting salaries, or license exam passage rates, this fact sheet contains the information as calculated pursuant to state law.

Any questions a student may have regarding this fact sheet that have not been satisfactorily answered by the institution may be directed to the Bureau for Private Postsecondary Education at 2535 Capitol Oaks Drive, Suite 400, Sacramento, CA 95833, www.bppe.ca.gov, toll-free telephone number (888) 370-7589 or by fax (916) 263-1897.

My signature below certifies that I have read and understand this School Performance Fact Sheet. The School Performance Fact Sheet was reviewed and discussed with a school official prior to signing an enrollment agreement.

Student's Name (print)

**Student's Signature** 

Date

**Advisor's Signature** 

Date



### **Definitions**

- "Number of Students Who Began the Program" means the number of students who began a program who were scheduled to complete the program within 100% of the published program length within the reporting calendar year and excludes all students who cancelled during the cancellation period.
- "Students Available for Graduation" is the number of students who began the program minus the number of students who have died, been incarcerated, or been called to active military duty.
- "Number of On-time Graduates" is the number of students who completed the program within 100% of the published program length within the reporting calendar year.
- "On-time Completion Rate" is the number of on-time graduates divided by the number of students available for graduation.
- "150% Graduates" is the number of students who completed the program within 150% of the program length (includes on-time graduates).
- "150% Completion Rate" is the number of students who completed the program in the reported calendar year within 150% of the published program length, including on-time graduates, divided by the number of students available for graduation.
- "Graduates Available for Employment" means the number of graduates minus the number of graduates unavailable for employment.
- "Graduates Unavailable for Employment" means the graduates who, after graduation, die, become incarcerated, are called to active military duty, are international students that leave the United States or do not have a visa allowing employment in the United States, or are continuing their education in an accredited or bureau-approved postsecondary institution.
- "Graduates Employed in the Field" means graduates who beginning within six months after a student completes the applicable educational program are gainfully employed, whose employment has been reported, and for whom the institution has documented verification of employment. For occupations for which the state requires passing an examination, the six month period begins after the announcement of the examination results for the first examination available after a student completes an applicable educational program.



- "Placement Rate Employed in the Field" is calculated by dividing the number of graduates gainfully employed in the field by the number of graduates available for employment.
- "Number of Graduates Taking Exam" is the number of graduates who took the first available exam in the reported calendar year.
- "First Available Exam Date" is the date for the first available exam after a student completed a program.
- "Passage Rate" is calculated by dividing the number of graduates who passed the exam by the number of graduates who took the reported licensing exam.
- "Number Who Passed First Available Exam" is the number of graduates who took and passed the first available licensing exam after completing the program.
- "Salary" is as reported by graduate or graduate's employer.
- "No Salary Information Reported" is the number of graduates for whom, after making reasonable attempts, the school was not able to obtain salary information.
- "n/a" indicates that information is not available because either the program is too new or the information is not applicable to the program.



# STATE OF CALIFORNIA STUDENT'S RIGHT TO CANCEL

# A signed and dated copy of right to cancel must be attached to the enrollment agreement/graduate registration form of every California resident enrolling at DeVry University.

The Bureau for Private Postsecondary Education (BPPE) requires a full refund will be made to any student who cancels the enrollment agreement and obtains a refund of charges paid through attendance at the first class session, or the seventh day after enrollment, whichever is later.

DeVry's California Buyer's Right to Cancel policy allows students to cancel their enrollment agreement at any time prior to midnight of the tenth business day after signing an enrollment agreement, or through attendance at the first class session, whichever is later, for a return of all monies paid. The application fee will be refunded within 10 business days. To cancel enrollment, submit a signed and dated notice stating the applicant no longer wishes to enroll with the applicant's name and address (required to process the cancellation) to:

#### By mail:

DeVry University 1200 East Diehl Road Naperville, IL 60563 Attn: Customer Service

**By fax:** 630-574-1968

By email: DVUApplicationCancellations@devry.edu

My signature below certifies that I have read and understand the information contained in the California Student's Right to Cancel and that I have received an exact copy.

Student's Name (print)	Student's Signature	Date	
Advisor's Signature	Date		



Bachelor of Science in Technical Management

4 years with full-time enrollment 2655 Camino Del Rio N., Ste. 360 San Diego, CA 92108 619-683-2446

www.devry.edu

# SCHOOL PERFORMANCE FACT SHEET: Calendar years 2017 & 2018

**On-Time Completion Rates (Graduation Rates)** (includes data for the two calendar years prior to reporting)

Calendar Year	Number of Students Who Began The Program	Students Available for Graduation	Number of On- Time Graduates	On-Time Completion Rate
2017	182	179	78	44%
2018	189	189	81	43%

Student's Initials: \_\_\_\_\_ Date: \_\_\_\_



Calendar Year	Number of Students Who Began Program	Number of Graduates	Graduates Available for Employment	Graduates Employed in the Field	Placement Rate % Employed in the Field
2017	182	78	78	0	0%
2018	189	81	81	0	0%

Job Placement Rates (includes data for the two calendar years prior to reporting)

You may obtain from the institution a list of the employment positions determined to be in the field for which a student received education and training. For undergraduate programs, this information is found within the academic catalog accessible at <a href="https://www.devry.edu/d/US\_Catalog.pdf">https://www.devry.edu/d/US\_Catalog.pdf</a>. For graduate programs, this information is found within the academic catalog accessible at <a href="https://www.devry.edu/d/US\_Catalog.pdf">https://www.devry.edu/d/US\_Catalog.pdf</a>. For graduate programs, this information is found within the academic catalog accessible at <a href="https://www.devry.edu/d/US\_Catalog.pdf">https://www.devry.edu/d/US\_Catalog.pdf</a>.

#### <u>Gainfully Employed Categories (includes data for the two calendar years prior to reporting)</u>

Calendar Year	Graduates Employed in the Field 20-29 Hours per Week	Graduates Employed in the Field at Least 30 Hours Per Week	Total Graduates Employed in the Field
2017	0	0	0
2018	0	0	0

Part-Time vs. Full-Time Employment

# Single Position vs. Concurrent Aggregated Position

Calendar Year	Graduates Employed in the Field in a Single Position	Graduates Employed in the Field in Concurrent Aggregated Positions	Total Graduates Employed in the Field
2017	0	0	0
2018	0	0	0



www.devry.edu

# Self-Employed / Freelance Positions

Calendar Year	Graduates Employed who are Self-Employed or Working Freelance	Total Graduates Employed in the Field
2017	0	0
2018	0	0

# **Institutional Employment**

Calendar Year	Graduates Employed in the Field who are Employed by the Institution, an Employer owned by the Institution, or an employer who Shares Ownership with the Institution.	Total Graduates Employed in the Field
2017	0	0
2018	0	0

Student's Initials: \_\_\_\_\_ Date: \_\_\_\_

Initial only after you have had sufficient time to read and understand the information.

# License Examination Passage Rates (includes data for the two calendar years prior to reporting)

This program does not prepare students for a state licensure examination or this information is not available.

Calendar Year	Number of Graduates	Number of Students Taking Exam	Number Who Passed Exam	Number Who Failed Exam	Passage Rate
2017	n/a	n/a	n/a	n/a	n/a
2018	n/a	n/a	n/a	n/a	n/a

Student's Initials: \_\_\_\_\_ Date: \_\_\_\_\_



#### Salary and Wage Information (includes data for the two calendar years prior to reporting)

Calendar Year	Graduates Available for Employment	Graduates Employed in Field	No Salary Information Reported
2017	78	0	0
2018	81	0	0

#### Annual Salary and Wages Reported for Graduates Employed in the Field

Calendar Year	\$1 - \$20,000	\$20,001 - \$25,000	\$25,001 - \$30,000	\$30,001 - \$35,000	\$35,001 - \$40,000	\$40,001 - \$45,000	\$45,001 - \$50,000
2017	0	0	0	0	0	0	0
2018	0	0	0	0	0	0	0

Calendar Year	\$50,001 - \$55,000	\$55,001 - \$60,000	\$60,001 - \$65,000	\$65,001 - \$70,000	\$70,001 - \$75,000	\$75,000 and Over
2017	0	0	0	0	0	0
2018	0	0	0	0	0	0

A list of sources used to substantiate salary disclosures is available from the school. To obtain this information, please contact a local student support advisor.

Student's Initials:\_\_\_\_\_Date: \_\_\_\_\_

#### Initial only after you have had sufficient time to read and understand the information.

#### Cost of Educational Program

Total charges for the program for students completing on time in 2017: \$63,444 Total charges may be higher for students that do not complete on time.

Total charges for the program for students completing on time in 2018: \$64,824 Total charges may be higher for students that do not complete on time.

Student's Initials:\_\_\_\_\_Date: \_\_\_\_\_



# **Federal Student Loan Debt**

Calendar Year(s)	Most recent three year cohort default rate, as reported by the United States Department of Education. <sup>1</sup>	The percentage of enrolled students in 2017/18 receiving federal student loans to pay for this program.	The percentage of graduates in 2017/18 who took out federal student loans to pay for this program.	The average amount of federal student loan debt of 2017/18 graduates who took out federal student loans at this institution.
2017	11.2%	29%	36%	\$25,416
2018	9.9%	29%	30%	\$24,799

<sup>1</sup>The percentage of students who defaulted on their federal student loans is called the Cohort Default Rate (CDR). It shows the percentage of this school's students who were more than 270 days (9 months) behind on their federal student loans within three years of when the first payment was due. This is the most recent CDR reported by the U.S. Department of Education.

Student's Initials: \_\_\_\_\_ Date:



This fact sheet is filed with the Bureau for Private Postsecondary Education. Regardless of any information you may have relating to completion rates, placement rates, starting salaries, or license exam passage rates, this fact sheet contains the information as calculated pursuant to state law.

Any questions a student may have regarding this fact sheet that have not been satisfactorily answered by the institution may be directed to the Bureau for Private Postsecondary Education at 2535 Capitol Oaks Drive, Suite 400, Sacramento, CA 95833, www.bppe.ca.gov, toll-free telephone number (888) 370-7589 or by fax (916) 263-1897.

My signature below certifies that I have read and understand this School Performance Fact Sheet. The School Performance Fact Sheet was reviewed and discussed with a school official prior to signing an enrollment agreement.

Student's Name (print)

**Student's Signature** 

Date

**Advisor's Signature** 

Date



## **Definitions**

- "Number of Students Who Began the Program" means the number of students who began a program who were scheduled to complete the program within 100% of the published program length within the reporting calendar year and excludes all students who cancelled during the cancellation period.
- "Students Available for Graduation" is the number of students who began the program minus the number of students who have died, been incarcerated, or been called to active military duty.
- "Number of On-time Graduates" is the number of students who completed the program within 100% of the published program length within the reporting calendar year.
- "On-time Completion Rate" is the number of on-time graduates divided by the number of students available for graduation.
- "150% Graduates" is the number of students who completed the program within 150% of the program length (includes on-time graduates).
- "150% Completion Rate" is the number of students who completed the program in the reported calendar year within 150% of the published program length, including on-time graduates, divided by the number of students available for graduation.
- "Graduates Available for Employment" means the number of graduates minus the number of graduates unavailable for employment.
- "Graduates Unavailable for Employment" means the graduates who, after graduation, die, become incarcerated, are called to active military duty, are international students that leave the United States or do not have a visa allowing employment in the United States, or are continuing their education in an accredited or bureau-approved postsecondary institution.
- "Graduates Employed in the Field" means graduates who beginning within six months after a student completes the applicable educational program are gainfully employed, whose employment has been reported, and for whom the institution has documented verification of employment. For occupations for which the state requires passing an examination, the six month period begins after the announcement of the examination results for the first examination available after a student completes an applicable educational program.



- "Placement Rate Employed in the Field" is calculated by dividing the number of graduates gainfully employed in the field by the number of graduates available for employment.
- "Number of Graduates Taking Exam" is the number of graduates who took the first available exam in the reported calendar year.
- "First Available Exam Date" is the date for the first available exam after a student completed a program.
- "Passage Rate" is calculated by dividing the number of graduates who passed the exam by the number of graduates who took the reported licensing exam.
- "Number Who Passed First Available Exam" is the number of graduates who took and passed the first available licensing exam after completing the program.
- "Salary" is as reported by graduate or graduate's employer.
- "No Salary Information Reported" is the number of graduates for whom, after making reasonable attempts, the school was not able to obtain salary information.
- "n/a" indicates that information is not available because either the program is too new or the information is not applicable to the program.



# STATE OF CALIFORNIA STUDENT'S RIGHT TO CANCEL

# A signed and dated copy of right to cancel must be attached to the enrollment agreement/graduate registration form of every California resident enrolling at DeVry University.

The Bureau for Private Postsecondary Education (BPPE) requires a full refund will be made to any student who cancels the enrollment agreement and obtains a refund of charges paid through attendance at the first class session, or the seventh day after enrollment, whichever is later.

DeVry's California Buyer's Right to Cancel policy allows students to cancel their enrollment agreement at any time prior to midnight of the tenth business day after signing an enrollment agreement, or through attendance at the first class session, whichever is later, for a return of all monies paid. The application fee will be refunded within 10 business days. To cancel enrollment, submit a signed and dated notice stating the applicant no longer wishes to enroll with the applicant's name and address (required to process the cancellation) to:

#### By mail:

DeVry University 1200 East Diehl Road Naperville, IL 60563 Attn: Customer Service

**By fax:** 630-574-1968

By email: DVUApplicationCancellations@devry.edu

My signature below certifies that I have read and understand the information contained in the California Student's Right to Cancel and that I have received an exact copy.

Student's Name (print)	Student's Signature	Date	
Advisor's Signature	Date		



Bachelor of Science in Computer Information Systems

4 years with full-time enrollment 2655 Camino Del Rio N., Ste. 360 San Diego, CA 92108 619-683-2446

www.devry.edu

# SCHOOL PERFORMANCE FACT SHEET: Calendar years 2017 & 2018

**On-Time Completion Rates (Graduation Rates)** (includes data for the two calendar years prior to reporting)

Calendar Year	Number of Students Who Began The Program	Students Available for Graduation	Number of On- Time Graduates	On-Time Completion Rate
2017	74	74	10	14%
2018	44	44	12	27%

Student's Initials: \_\_\_\_\_ Date: \_\_\_\_



Calendar Year	Number of Students Who Began Program	Number of Graduates	Graduates Available for Employment	Graduates Employed in the Field	Placement Rate % Employed in the Field
2017	74	10	10	0	0%
2018	44	12	12	0	0%

Job Placement Rates (includes data for the two calendar years prior to reporting)

You may obtain from the institution a list of the employment positions determined to be in the field for which a student received education and training. For undergraduate programs, this information is found within the academic catalog accessible at <a href="https://www.devry.edu/d/US\_Catalog.pdf">https://www.devry.edu/d/US\_Catalog.pdf</a>. For graduate programs, this information is found within the academic catalog accessible at <a href="https://www.devry.edu/d/US\_Catalog.pdf">https://www.devry.edu/d/US\_Catalog.pdf</a>. For graduate programs, this information is found within the academic catalog accessible at <a href="https://www.devry.edu/d/US\_Catalog.pdf">https://www.devry.edu/d/US\_Catalog.pdf</a>.

#### <u>Gainfully Employed Categories (includes data for the two calendar years prior to reporting)</u>

Calendar Year	Graduates Employed in the Field 20-29 Hours per Week	Graduates Employed in the Field at Least 30 Hours Per Week	Total Graduates Employed in the Field
2017	0	0	0
2018	0	0	0

Part-Time vs. Full-Time Employment

# Single Position vs. Concurrent Aggregated Position

Calendar Year	Graduates Employed in the Field in a Single Position	Graduates Employed in the Field in Concurrent Aggregated Positions	Total Graduates Employed in the Field
2017	0	0	0
2018	0	0	0



www.devry.edu

# Self-Employed / Freelance Positions

Calendar Year	Graduates Employed who are Self-Employed or Working Freelance	Total Graduates Employed in the Field
2017	0	0
2018	0	0

# **Institutional Employment**

Calendar Year	Graduates Employed in the Field who are Employed by the Institution, an Employer owned by the Institution, or an employer who Shares Ownership with the Institution.	Total Graduates Employed in the Field
2017	0	0
2018	0	0

Student's Initials: \_\_\_\_\_ Date: \_\_\_\_

Initial only after you have had sufficient time to read and understand the information.

# License Examination Passage Rates (includes data for the two calendar years prior to reporting)

This program does not prepare students for a state licensure examination or this information is not available.

Calendar Year	Number of Graduates	Number of Students Taking Exam	Number Who Passed Exam	Number Who Failed Exam	Passage Rate
2017	n/a	n/a	n/a	n/a	n/a
2018	n/a	n/a	n/a	n/a	n/a

Student's Initials: \_\_\_\_\_ Date: \_\_\_\_\_



#### Salary and Wage Information (includes data for the two calendar years prior to reporting)

Calendar Year	Graduates Available for Employment	Graduates Employed in Field	No Salary Information Reported
2017	10	0	0
2018	12	0	0

#### Annual Salary and Wages Reported for Graduates Employed in the Field

Calendar Year	\$1 - \$20,000	\$20,001 - \$25,000	\$25,001 - \$30,000	\$30,001 - \$35,000	\$35,001 - \$40,000	\$40,001 - \$45,000	\$45,001 - \$50,000
2017	0	0	0	0	0	0	0
2018	0	0	0	0	0	0	0

Calendar Year	\$50,001 - \$55,000	\$55,001 - \$60,000	\$60,001 - \$65,000	\$65,001 - \$70,000	\$70,001 - \$75,000	\$75,000 and Over
2017	0	0	0	0	0	0
2018	0	0	0	0	0	0

A list of sources used to substantiate salary disclosures is available from the school. To obtain this information, please contact a local student support advisor.

Student's Initials:\_\_\_\_\_Date: \_\_\_\_\_

#### Initial only after you have had sufficient time to read and understand the information.

#### Cost of Educational Program

Total charges for the program for students completing on time in 2017: \$64,418 Total charges may be higher for students that do not complete on time.

Total charges for the program for students completing on time in 2018: \$65,818 Total charges may be higher for students that do not complete on time.

Student's Initials: \_\_\_\_\_ Date: \_\_\_\_\_



# **Federal Student Loan Debt**

Calendar Year(s)	Most recent three year cohort default rate, as reported by the United States Department of Education. <sup>1</sup>	The percentage of enrolled students in 2017/18 receiving federal student loans to pay for this program.	The percentage of graduates in 2017/18 who took out federal student loans to pay for this program.	The average amount of federal student loan debt of 2017/18 graduates who took out federal student loans at this institution.
2017	11.2%	35%	78%	\$34,657
2018	9.9%	36%	33%	\$59,002

<sup>1</sup>The percentage of students who defaulted on their federal student loans is called the Cohort Default Rate (CDR). It shows the percentage of this school's students who were more than 270 days (9 months) behind on their federal student loans within three years of when the first payment was due. This is the most recent CDR reported by the U.S. Department of Education.

Student's Initials: \_\_\_\_\_ Date:



This fact sheet is filed with the Bureau for Private Postsecondary Education. Regardless of any information you may have relating to completion rates, placement rates, starting salaries, or license exam passage rates, this fact sheet contains the information as calculated pursuant to state law.

Any questions a student may have regarding this fact sheet that have not been satisfactorily answered by the institution may be directed to the Bureau for Private Postsecondary Education at 2535 Capitol Oaks Drive, Suite 400, Sacramento, CA 95833, www.bppe.ca.gov, toll-free telephone number (888) 370-7589 or by fax (916) 263-1897.

My signature below certifies that I have read and understand this School Performance Fact Sheet. The School Performance Fact Sheet was reviewed and discussed with a school official prior to signing an enrollment agreement.

Student's Name (print)

**Student's Signature** 

Date

**Advisor's Signature** 

Date



## **Definitions**

- "Number of Students Who Began the Program" means the number of students who began a program who were scheduled to complete the program within 100% of the published program length within the reporting calendar year and excludes all students who cancelled during the cancellation period.
- "Students Available for Graduation" is the number of students who began the program minus the number of students who have died, been incarcerated, or been called to active military duty.
- "Number of On-time Graduates" is the number of students who completed the program within 100% of the published program length within the reporting calendar year.
- "On-time Completion Rate" is the number of on-time graduates divided by the number of students available for graduation.
- "150% Graduates" is the number of students who completed the program within 150% of the program length (includes on-time graduates).
- "150% Completion Rate" is the number of students who completed the program in the reported calendar year within 150% of the published program length, including on-time graduates, divided by the number of students available for graduation.
- "Graduates Available for Employment" means the number of graduates minus the number of graduates unavailable for employment.
- "Graduates Unavailable for Employment" means the graduates who, after graduation, die, become incarcerated, are called to active military duty, are international students that leave the United States or do not have a visa allowing employment in the United States, or are continuing their education in an accredited or bureau-approved postsecondary institution.
- "Graduates Employed in the Field" means graduates who beginning within six months after a student completes the applicable educational program are gainfully employed, whose employment has been reported, and for whom the institution has documented verification of employment. For occupations for which the state requires passing an examination, the six month period begins after the announcement of the examination results for the first examination available after a student completes an applicable educational program.



- "Placement Rate Employed in the Field" is calculated by dividing the number of graduates gainfully employed in the field by the number of graduates available for employment.
- "Number of Graduates Taking Exam" is the number of graduates who took the first available exam in the reported calendar year.
- "First Available Exam Date" is the date for the first available exam after a student completed a program.
- "Passage Rate" is calculated by dividing the number of graduates who passed the exam by the number of graduates who took the reported licensing exam.
- "Number Who Passed First Available Exam" is the number of graduates who took and passed the first available licensing exam after completing the program.
- "Salary" is as reported by graduate or graduate's employer.
- "No Salary Information Reported" is the number of graduates for whom, after making reasonable attempts, the school was not able to obtain salary information.
- "n/a" indicates that information is not available because either the program is too new or the information is not applicable to the program.



# STATE OF CALIFORNIA STUDENT'S RIGHT TO CANCEL

# A signed and dated copy of right to cancel must be attached to the enrollment agreement/graduate registration form of every California resident enrolling at DeVry University.

The Bureau for Private Postsecondary Education (BPPE) requires a full refund will be made to any student who cancels the enrollment agreement and obtains a refund of charges paid through attendance at the first class session, or the seventh day after enrollment, whichever is later.

DeVry's California Buyer's Right to Cancel policy allows students to cancel their enrollment agreement at any time prior to midnight of the tenth business day after signing an enrollment agreement, or through attendance at the first class session, whichever is later, for a return of all monies paid. The application fee will be refunded within 10 business days. To cancel enrollment, submit a signed and dated notice stating the applicant no longer wishes to enroll with the applicant's name and address (required to process the cancellation) to:

#### By mail:

DeVry University 1200 East Diehl Road Naperville, IL 60563 Attn: Customer Service

**By fax:** 630-574-1968

By email: DVUApplicationCancellations@devry.edu

My signature below certifies that I have read and understand the information contained in the California Student's Right to Cancel and that I have received an exact copy.

Student's Name (print)	Student's Signature	Date	
Advisor's Signature	Date		



Associate of Applied Science in Electronics and Computer Technology

2.5 years with full-time enrollment2655 Camino Del Rio N., Ste. 360San Diego, CA 92108619-683-2446

www.devry.edu

# SCHOOL PERFORMANCE FACT SHEET: Calendar years 2017 & 2018

**On-Time Completion Rates (Graduation Rates)** (includes data for the two calendar years prior to reporting)

Calendar Year	Number of Students Who Began The Program	Students Available for Graduation	Number of On- Time Graduates	On-Time Completion Rate
2017	29	29	8	28%
2018	29	29	3	10%

Student's Initials: \_\_\_\_\_ Date: \_\_\_\_



www.devry.edu

#### Job Placement Rates (includes data for the two calendar years prior to reporting)

Calendar Year	Number of Students Who Began Program	Number of Graduates	Graduates Available for Employment	Graduates Employed in the Field	Placement Rate % Employed in the Field
2017	29	8	8	0	0%
2018	29	3	3	0	0%

You may obtain from the institution a list of the employment positions determined to be in the field for which a student received education and training. For undergraduate programs, this information is found within the academic catalog accessible at <a href="https://www.devry.edu/d/US">https://www.devry.edu/d/US</a> Catalog.pdf. For graduate programs, this information is found within the academic catalog accessible at <a href="https://www.devry.edu/d/US">https://www.devry.edu/d/US</a> Catalog.pdf. For graduate programs, this information is found within the academic catalog accessible at <a href="https://www.devry.edu/d/US">https://www.devry.edu/d/US</a> Catalog.pdf.

#### **<u>Gainfully Employed Categories</u>** (includes data for the two calendar years prior to reporting)

Calendar Year	Graduates Employed in the Field 20-29 Hours per Week	Graduates Employed in the Field at Least 30 Hours Per Week	Total Graduates Employed in the Field
2017	0	0	0
2018	0	0	0

#### Part-Time vs. Full-Time Employment

### Single Position vs. Concurrent Aggregated Position

Calendar Year	Graduates Employed in the Field in a Single Position	Graduates Employed in the Field in Concurrent Aggregated Positions	Total Graduates Employed in the Field
2017	0	0	0
2018	0	0	0



www.devry.edu

# Self-Employed / Freelance Positions

Calendar Year	Graduates Employed who are Self-Employed or Working Freelance	Total Graduates Employed in the Field
2017	0	0
2018	0	0

# **Institutional Employment**

Calendar Year	Graduates Employed in the Field who are Employed by the Institution, an Employer owned by the Institution, or an employer who Shares Ownership with the Institution.	Total Graduates Employed in the Field
2017	0	0
2018	0	0

Student's Initials: \_\_\_\_\_ Date: \_\_\_\_

Initial only after you have had sufficient time to read and understand the information.

# License Examination Passage Rates (includes data for the two calendar years prior to reporting)

This program does not prepare students for a state licensure examination or this information is not available.

Calendar Year	Number of Graduates	Number of Students Taking Exam	Number Who Passed Exam	Number Who Failed Exam	Passage Rate
2017	n/a	n/a	n/a	n/a	n/a
2018	n/a	n/a	n/a	n/a	n/a

Student's Initials: \_\_\_\_\_ Date: \_\_\_\_\_



#### Salary and Wage Information (includes data for the two calendar years prior to reporting)

Calendar Year	Graduates Available for Employment	Graduates Employed in Field	No Salary Information Reported
2017	8	0	0
2018	3	0	0

#### Annual Salary and Wages Reported for Graduates Employed in the Field

Calendar Year	\$1 - \$20,000	\$20,001 - \$25,000	\$25,001 - \$30,000	\$30,001 - \$35,000	\$35,001 - \$40,000	\$40,001 - \$45,000	\$45,001 - \$50,000
2017	0	0	0	0	0	0	0
2018	0	0	0	0	0	0	0

Calendar Year	\$50,001 - \$55,000	\$55,001 - \$60,000	\$60,001 - \$65,000	\$65,001 - \$70,000	\$70,001 - \$75,000	\$75,000 and Over
2017	0	0	0	0	0	0
2018	0	0	0	0	0	0

A list of sources used to substantiate salary disclosures is available from the school. To obtain this information, please contact a local student support advisor.

Student's Initials:\_\_\_\_\_Date: \_\_\_\_\_

#### Initial only after you have had sufficient time to read and understand the information.

#### Cost of Educational Program

Total charges for the program for students completing on time in 2017: \$41,007 Total charges may be higher for students that do not complete on time.

Total charges for the program for students completing on time in 2018: \$41,817 Total charges may be higher for students that do not complete on time.

Student's Initials:\_\_\_\_\_Date: \_\_\_\_\_



# **Federal Student Loan Debt**

Calendar Year(s)	Most recent three year cohort default rate, as reported by the United States Department of Education. <sup>1</sup>	The percentage of enrolled students in 2017/18 receiving federal student loans to pay for this program.	The percentage of graduates in 2017/18 who took out federal student loans to pay for this program.	The average amount of federal student loan debt of 2017/18 graduates who took out federal student loans at this institution.
2017	11.2%	46%	0%	\$0
2018	9.9%	45%	0%	\$0

<sup>1</sup>The percentage of students who defaulted on their federal student loans is called the Cohort Default Rate (CDR). It shows the percentage of this school's students who were more than 270 days (9 months) behind on their federal student loans within three years of when the first payment was due. This is the most recent CDR reported by the U.S. Department of Education.

Student's Initials: \_\_\_\_\_ Date:



This fact sheet is filed with the Bureau for Private Postsecondary Education. Regardless of any information you may have relating to completion rates, placement rates, starting salaries, or license exam passage rates, this fact sheet contains the information as calculated pursuant to state law.

Any questions a student may have regarding this fact sheet that have not been satisfactorily answered by the institution may be directed to the Bureau for Private Postsecondary Education at 2535 Capitol Oaks Drive, Suite 400, Sacramento, CA 95833, www.bppe.ca.gov, toll-free telephone number (888) 370-7589 or by fax (916) 263-1897.

My signature below certifies that I have read and understand this School Performance Fact Sheet. The School Performance Fact Sheet was reviewed and discussed with a school official prior to signing an enrollment agreement.

Student's Name (print)

**Student's Signature** 

Date

**Advisor's Signature** 

Date



## **Definitions**

- "Number of Students Who Began the Program" means the number of students who began a program who were scheduled to complete the program within 100% of the published program length within the reporting calendar year and excludes all students who cancelled during the cancellation period.
- "Students Available for Graduation" is the number of students who began the program minus the number of students who have died, been incarcerated, or been called to active military duty.
- "Number of On-time Graduates" is the number of students who completed the program within 100% of the published program length within the reporting calendar year.
- "On-time Completion Rate" is the number of on-time graduates divided by the number of students available for graduation.
- "150% Graduates" is the number of students who completed the program within 150% of the program length (includes on-time graduates).
- "150% Completion Rate" is the number of students who completed the program in the reported calendar year within 150% of the published program length, including on-time graduates, divided by the number of students available for graduation.
- "Graduates Available for Employment" means the number of graduates minus the number of graduates unavailable for employment.
- "Graduates Unavailable for Employment" means the graduates who, after graduation, die, become incarcerated, are called to active military duty, are international students that leave the United States or do not have a visa allowing employment in the United States, or are continuing their education in an accredited or bureau-approved postsecondary institution.
- "Graduates Employed in the Field" means graduates who beginning within six months after a student completes the applicable educational program are gainfully employed, whose employment has been reported, and for whom the institution has documented verification of employment. For occupations for which the state requires passing an examination, the six month period begins after the announcement of the examination results for the first examination available after a student completes an applicable educational program.



- "Placement Rate Employed in the Field" is calculated by dividing the number of graduates gainfully employed in the field by the number of graduates available for employment.
- "Number of Graduates Taking Exam" is the number of graduates who took the first available exam in the reported calendar year.
- "First Available Exam Date" is the date for the first available exam after a student completed a program.
- "Passage Rate" is calculated by dividing the number of graduates who passed the exam by the number of graduates who took the reported licensing exam.
- "Number Who Passed First Available Exam" is the number of graduates who took and passed the first available licensing exam after completing the program.
- "Salary" is as reported by graduate or graduate's employer.
- "No Salary Information Reported" is the number of graduates for whom, after making reasonable attempts, the school was not able to obtain salary information.
- "n/a" indicates that information is not available because either the program is too new or the information is not applicable to the program.



# STATE OF CALIFORNIA STUDENT'S RIGHT TO CANCEL

# A signed and dated copy of right to cancel must be attached to the enrollment agreement/graduate registration form of every California resident enrolling at DeVry University.

The Bureau for Private Postsecondary Education (BPPE) requires a full refund will be made to any student who cancels the enrollment agreement and obtains a refund of charges paid through attendance at the first class session, or the seventh day after enrollment, whichever is later.

DeVry's California Buyer's Right to Cancel policy allows students to cancel their enrollment agreement at any time prior to midnight of the tenth business day after signing an enrollment agreement, or through attendance at the first class session, whichever is later, for a return of all monies paid. The application fee will be refunded within 10 business days. To cancel enrollment, submit a signed and dated notice stating the applicant no longer wishes to enroll with the applicant's name and address (required to process the cancellation) to:

#### By mail:

DeVry University 1200 East Diehl Road Naperville, IL 60563 Attn: Customer Service

**By fax:** 630-574-1968

By email: DVUApplicationCancellations@devry.edu

My signature below certifies that I have read and understand the information contained in the California Student's Right to Cancel and that I have received an exact copy.

Student's Name (print)	Student's Signature	Date	
Advisor's Signature	Date		



Graduate Certificate in CPA Preparation

2.5 years with full-time enrollment2655 Camino Del Rio N., Ste. 360San Diego, CA 92108619-683-2446

www.devry.edu

# SCHOOL PERFORMANCE FACT SHEET: Calendar years 2017 & 2018

**On-Time Completion Rates (Graduation Rates)** (includes data for the two calendar years prior to reporting)

Calendar Year	Number of Students Who Began The Program	Students Available for Graduation	Number of On- Time Graduates	On-Time Completion Rate
2017	1	1	0	0%
2018	1	1	1	100%

Student's Initials:\_\_\_\_\_Date: \_\_\_\_



www.devry.edu

#### Job Placement Rates (includes data for the two calendar years prior to reporting)

Calendar Year	Number of Students Who Began Program	Number of Graduates	Graduates Available for Employment	Graduates Employed in the Field	Placement Rate % Employed in the Field
2017	1	0	0	0	0%
2018	1	1	1	0	0%

You may obtain from the institution a list of the employment positions determined to be in the field for which a student received education and training. For undergraduate programs, this information is found within the academic catalog accessible at <u>https://www.devry.edu/d/US\_Catalog.pdf</u>. For graduate programs, this information is found within the academic catalog accessible at <u>https://www.devry.edu/d/US\_Catalog.pdf</u>.

### <u>Gainfully Employed Categories (includes data for the two calendar years prior to reporting)</u>

Calendar Year	Graduates Employed in the Field 20-29 Hours per Week	Graduates Employed in the Field at Least 30 Hours Per Week	Total Graduates Employed in the Field
2017	0	0	0
2018	0	0	0

#### Part-Time vs. Full-Time Employment

# Single Position vs. Concurrent Aggregated Position

Calendar Year	Graduates Employed in the Field in a Single Position	Graduates Employed in the Field in Concurrent Aggregated Positions	Total Graduates Employed in the Field
2017	0	0	0
2018	0	0	0



www.devry.edu

# Self-Employed / Freelance Positions

Calendar Year	Graduates Employed who are Self-Employed or Working Freelance	Total Graduates Employed in the Field
2017	0	0
2018	0	0

# **Institutional Employment**

Calendar Year	Graduates Employed in the Field who are Employed by the Institution, an Employer owned by the Institution, or an employer who Shares Ownership with the Institution.	Total Graduates Employed in the Field
2017	0	0
2018	0	0

Student's Initials: \_\_\_\_\_ Date: \_\_\_\_

Initial only after you have had sufficient time to read and understand the information.

# License Examination Passage Rates (includes data for the two calendar years prior to reporting)

This program does not prepare students for a state licensure examination or this information is not available.

Calendar Year	Number of Graduates	Number of Students Taking Exam	Number Who Passed Exam	Number Who Failed Exam	Passage Rate
2017	n/a	n/a	n/a	n/a	n/a
2018	n/a	n/a	n/a	n/a	n/a

Student's Initials: \_\_\_\_\_ Date: \_\_\_\_\_



### Salary and Wage Information (includes data for the two calendar years prior to reporting)

Calendar Year	Graduates Available for Employment	Graduates Employed in Field	No Salary Information Reported
2017	0	0	0
2018	1	0	0

#### Annual Salary and Wages Reported for Graduates Employed in the Field

Calendar Year	\$1 - \$20,000	\$20,001 - \$25,000	\$25,001 - \$30,000	\$30,001 - \$35,000	\$35,001 - \$40,000	\$40,001 - \$45,000	\$45,001 - \$50,000
2017	0	0	0	0	0	0	0
2018	0	0	0	0	0	0	0

Calendar Year	\$50,001 - \$55,000	\$55,001 - \$60,000	\$60,001 - \$65,000	\$65,001 - \$70,000	\$70,001 - \$75,000	\$75,000 and Over
2017	0	0	0	0	0	0
2018	0	0	0	0	0	0

A list of sources used to substantiate salary disclosures is available from the school. To obtain this information, please contact a local student support advisor.

Student's Initials:\_\_\_\_\_Date: \_\_\_\_\_

#### Initial only after you have had sufficient time to read and understand the information.

#### Cost of Educational Program

Total charges for the program for students completing on time in 2017: \$22,386 Total charges may be higher for students that do not complete on time.

Total charges for the program for students completing on time in 2018: \$22,386 Total charges may be higher for students that do not complete on time.

Student's Initials:\_\_\_\_\_Date: \_\_\_\_\_



# **Federal Student Loan Debt**

Calendar Year(s)	Most recent three year cohort default rate, as reported by the United States Department of Education. <sup>1</sup>	The percentage of enrolled students in 2017/18 receiving federal student loans to pay for this program.	The percentage of graduates in 2017/18 who took out federal student loans to pay for this program.	The average amount of federal student loan debt of 2017/18 graduates who took out federal student loans at this institution.
2017	11.2%	100%	100%	\$23,443
2018	9.9%	0%	0%	\$0

<sup>1</sup>The percentage of students who defaulted on their federal student loans is called the Cohort Default Rate (CDR). It shows the percentage of this school's students who were more than 270 days (9 months) behind on their federal student loans within three years of when the first payment was due. This is the most recent CDR reported by the U.S. Department of Education.

Student's Initials: \_\_\_\_\_ Date:



This fact sheet is filed with the Bureau for Private Postsecondary Education. Regardless of any information you may have relating to completion rates, placement rates, starting salaries, or license exam passage rates, this fact sheet contains the information as calculated pursuant to state law.

Any questions a student may have regarding this fact sheet that have not been satisfactorily answered by the institution may be directed to the Bureau for Private Postsecondary Education at 2535 Capitol Oaks Drive, Suite 400, Sacramento, CA 95833, www.bppe.ca.gov, toll-free telephone number (888) 370-7589 or by fax (916) 263-1897.

My signature below certifies that I have read and understand this School Performance Fact Sheet. The School Performance Fact Sheet was reviewed and discussed with a school official prior to signing an enrollment agreement.

Student's Name (print)

**Student's Signature** 

Date

**Advisor's Signature** 

Date



## **Definitions**

- "Number of Students Who Began the Program" means the number of students who began a program who were scheduled to complete the program within 100% of the published program length within the reporting calendar year and excludes all students who cancelled during the cancellation period.
- "Students Available for Graduation" is the number of students who began the program minus the number of students who have died, been incarcerated, or been called to active military duty.
- "Number of On-time Graduates" is the number of students who completed the program within 100% of the published program length within the reporting calendar year.
- "On-time Completion Rate" is the number of on-time graduates divided by the number of students available for graduation.
- "150% Graduates" is the number of students who completed the program within 150% of the program length (includes on-time graduates).
- "150% Completion Rate" is the number of students who completed the program in the reported calendar year within 150% of the published program length, including on-time graduates, divided by the number of students available for graduation.
- "Graduates Available for Employment" means the number of graduates minus the number of graduates unavailable for employment.
- "Graduates Unavailable for Employment" means the graduates who, after graduation, die, become incarcerated, are called to active military duty, are international students that leave the United States or do not have a visa allowing employment in the United States, or are continuing their education in an accredited or bureau-approved postsecondary institution.
- "Graduates Employed in the Field" means graduates who beginning within six months after a student completes the applicable educational program are gainfully employed, whose employment has been reported, and for whom the institution has documented verification of employment. For occupations for which the state requires passing an examination, the six month period begins after the announcement of the examination results for the first examination available after a student completes an applicable educational program.



- "Placement Rate Employed in the Field" is calculated by dividing the number of graduates gainfully employed in the field by the number of graduates available for employment.
- "Number of Graduates Taking Exam" is the number of graduates who took the first available exam in the reported calendar year.
- "First Available Exam Date" is the date for the first available exam after a student completed a program.
- "Passage Rate" is calculated by dividing the number of graduates who passed the exam by the number of graduates who took the reported licensing exam.
- "Number Who Passed First Available Exam" is the number of graduates who took and passed the first available licensing exam after completing the program.
- "Salary" is as reported by graduate or graduate's employer.
- "No Salary Information Reported" is the number of graduates for whom, after making reasonable attempts, the school was not able to obtain salary information.
- "n/a" indicates that information is not available because either the program is too new or the information is not applicable to the program.



# STATE OF CALIFORNIA STUDENT'S RIGHT TO CANCEL

# A signed and dated copy of right to cancel must be attached to the enrollment agreement/graduate registration form of every California resident enrolling at DeVry University.

The Bureau for Private Postsecondary Education (BPPE) requires a full refund will be made to any student who cancels the enrollment agreement and obtains a refund of charges paid through attendance at the first class session, or the seventh day after enrollment, whichever is later.

DeVry's California Buyer's Right to Cancel policy allows students to cancel their enrollment agreement at any time prior to midnight of the tenth business day after signing an enrollment agreement, or through attendance at the first class session, whichever is later, for a return of all monies paid. The application fee will be refunded within 10 business days. To cancel enrollment, submit a signed and dated notice stating the applicant no longer wishes to enroll with the applicant's name and address (required to process the cancellation) to:

#### By mail:

DeVry University 1200 East Diehl Road Naperville, IL 60563 Attn: Customer Service

**By fax:** 630-574-1968

By email: DVUApplicationCancellations@devry.edu

My signature below certifies that I have read and understand the information contained in the California Student's Right to Cancel and that I have received an exact copy.

Student's Name (print)	Student's Signature	Date	
Advisor's Signature	Date		



Master of Business Administration

4 years with full-time enrollment 2655 Camino Del Rio N., Ste. 360 San Diego, CA 92108 619-683-2446

www.devry.edu

# SCHOOL PERFORMANCE FACT SHEET: Calendar years 2017 & 2018

**On-Time Completion Rates (Graduation Rates)** (includes data for the two calendar years prior to reporting)

Calendar Year	Number of Students Who Began The Program	Students Available for Graduation	Number of On- Time Graduates	On-Time Completion Rate
2017	79	79	39	49%
2018	86	86	33	38%

Student's Initials: \_\_\_\_\_ Date: \_\_\_\_





Job Placement Rates (includes data for the two calendar years prior to reporting)	
---	--

Calendar Year	Number of Students Who Began Program	Number of Graduates	Graduates Available for Employment	Graduates Employed in the Field	Placement Rate % Employed in the Field
2017	79	39	39	0	0%
2018	86	33	33	0	0%

You may obtain from the institution a list of the employment positions determined to be in the field for which a student received education and training. For undergraduate programs, this information is found within the academic catalog accessible at <u>https://www.devry.edu/d/US\_Catalog.pdf</u>. For graduate programs, this information is found within the academic catalog accessible at <u>https://www.devry.edu/d/US\_Catalog.pdf</u>.

## <u>Gainfully Employed Categories (includes data for the two calendar years prior to reporting)</u>

Calendar Year	Graduates Employed in the Field 20-29 Hours per Week	Graduates Employed in the Field at Least 30 Hours Per Week	Total Graduates Employed in the Field
2017	0	0	0
2018	0	0	0

## Part-Time vs. Full-Time Employment

# Single Position vs. Concurrent Aggregated Position

Calendar Year	Graduates Employed in the Field in a Single Position	Graduates Employed in the Field in Concurrent Aggregated Positions	Total Graduates Employed in the Field
2017	0	0	0
2018	0	0	0



www.devry.edu

# Self-Employed / Freelance Positions

Calendar Year	Graduates Employed who are Self-Employed or Working Freelance	Total Graduates Employed in the Field
2017	0	0
2018	0	0

# **Institutional Employment**

Calendar Year	Graduates Employed in the Field who are Employed by the Institution, an Employer owned by the Institution, or an employer who Shares Ownership with the Institution.	Total Graduates Employed in the Field
2017	0	0
2018	0	0

Student's Initials: \_\_\_\_\_ Date: \_\_\_\_

Initial only after you have had sufficient time to read and understand the information.

# License Examination Passage Rates (includes data for the two calendar years prior to reporting)

This program does not prepare students for a state licensure examination or this information is not available.

Calendar Year	Number of Graduates	Number of Students Taking Exam	Number Who Passed Exam	Number Who Failed Exam	Passage Rate
2017	n/a	n/a	n/a	n/a	n/a
2018	n/a	n/a	n/a	n/a	n/a

Student's Initials: \_\_\_\_\_ Date: \_\_\_\_\_



### Salary and Wage Information (includes data for the two calendar years prior to reporting)

Calendar Year	Graduates Available for Employment	Graduates Employed in Field	No Salary Information Reported
2017	39	0	0
2018	33	0	0

#### Annual Salary and Wages Reported for Graduates Employed in the Field

Calendar Year	\$1 - \$20,000	\$20,001 - \$25,000	\$25,001 - \$30,000	\$30,001 - \$35,000	\$35,001 - \$40,000	\$40,001 - \$45,000	\$45,001 - \$50,000
2017	0	0	0	0	0	0	0
2018	0	0	0	0	0	0	0

Calendar Year	\$50,001 - \$55,000	\$55,001 - \$60,000	\$60,001 - \$65,000	\$65,001 - \$70,000	\$70,001 - \$75,000	\$75,000 and Over
2017	0	0	0	0	0	0
2018	0	0	0	0	0	0

A list of sources used to substantiate salary disclosures is available from the school. To obtain this information, please contact a local student support advisor.

Student's Initials:\_\_\_\_\_Date: \_\_\_\_\_

#### Initial only after you have had sufficient time to read and understand the information.

#### Cost of Educational Program

Total charges for the program for students completing on time in 2017: \$31,344 / \$38,478 / \$45,612 Total charges may be higher for students that do not complete on time.

Total charges for the program for students completing on time in 2018: \$31,344 / \$38,478 / \$45,612 Total charges may be higher for students that do not complete on time.

Student's Initials: \_\_\_\_\_ Date: \_\_\_\_\_



# **Federal Student Loan Debt**

Calendar Year(s)	Most recent three year cohort default rate, as reported by the United States Department of Education. <sup>1</sup>	The percentage of enrolled students in 2017/18 receiving federal student loans to pay for this program.	The percentage of graduates in 2017/18 who took out federal student loans to pay for this program.	The average amount of federal student loan debt of 2017/18 graduates who took out federal student loans at this institution.
2017	11.2%	28%	48%	\$39,326
2018	9.9%	31%	33%	\$56,721

<sup>1</sup>The percentage of students who defaulted on their federal student loans is called the Cohort Default Rate (CDR). It shows the percentage of this school's students who were more than 270 days (9 months) behind on their federal student loans within three years of when the first payment was due. This is the most recent CDR reported by the U.S. Department of Education.

Student's Initials: \_\_\_\_\_ Date:



This fact sheet is filed with the Bureau for Private Postsecondary Education. Regardless of any information you may have relating to completion rates, placement rates, starting salaries, or license exam passage rates, this fact sheet contains the information as calculated pursuant to state law.

Any questions a student may have regarding this fact sheet that have not been satisfactorily answered by the institution may be directed to the Bureau for Private Postsecondary Education at 2535 Capitol Oaks Drive, Suite 400, Sacramento, CA 95833, www.bppe.ca.gov, toll-free telephone number (888) 370-7589 or by fax (916) 263-1897.

My signature below certifies that I have read and understand this School Performance Fact Sheet. The School Performance Fact Sheet was reviewed and discussed with a school official prior to signing an enrollment agreement.

Student's Name (print)

**Student's Signature** 

Date

**Advisor's Signature** 

Date



## **Definitions**

- "Number of Students Who Began the Program" means the number of students who began a program who were scheduled to complete the program within 100% of the published program length within the reporting calendar year and excludes all students who cancelled during the cancellation period.
- "Students Available for Graduation" is the number of students who began the program minus the number of students who have died, been incarcerated, or been called to active military duty.
- "Number of On-time Graduates" is the number of students who completed the program within 100% of the published program length within the reporting calendar year.
- "On-time Completion Rate" is the number of on-time graduates divided by the number of students available for graduation.
- "150% Graduates" is the number of students who completed the program within 150% of the program length (includes on-time graduates).
- "150% Completion Rate" is the number of students who completed the program in the reported calendar year within 150% of the published program length, including on-time graduates, divided by the number of students available for graduation.
- "Graduates Available for Employment" means the number of graduates minus the number of graduates unavailable for employment.
- "Graduates Unavailable for Employment" means the graduates who, after graduation, die, become incarcerated, are called to active military duty, are international students that leave the United States or do not have a visa allowing employment in the United States, or are continuing their education in an accredited or bureau-approved postsecondary institution.
- "Graduates Employed in the Field" means graduates who beginning within six months after a student completes the applicable educational program are gainfully employed, whose employment has been reported, and for whom the institution has documented verification of employment. For occupations for which the state requires passing an examination, the six month period begins after the announcement of the examination results for the first examination available after a student completes an applicable educational program.



- "Placement Rate Employed in the Field" is calculated by dividing the number of graduates gainfully employed in the field by the number of graduates available for employment.
- "Number of Graduates Taking Exam" is the number of graduates who took the first available exam in the reported calendar year.
- "First Available Exam Date" is the date for the first available exam after a student completed a program.
- "Passage Rate" is calculated by dividing the number of graduates who passed the exam by the number of graduates who took the reported licensing exam.
- "Number Who Passed First Available Exam" is the number of graduates who took and passed the first available licensing exam after completing the program.
- "Salary" is as reported by graduate or graduate's employer.
- "No Salary Information Reported" is the number of graduates for whom, after making reasonable attempts, the school was not able to obtain salary information.
- "n/a" indicates that information is not available because either the program is too new or the information is not applicable to the program.



# STATE OF CALIFORNIA STUDENT'S RIGHT TO CANCEL

# A signed and dated copy of right to cancel must be attached to the enrollment agreement/graduate registration form of every California resident enrolling at DeVry University.

The Bureau for Private Postsecondary Education (BPPE) requires a full refund will be made to any student who cancels the enrollment agreement and obtains a refund of charges paid through attendance at the first class session, or the seventh day after enrollment, whichever is later.

DeVry's California Buyer's Right to Cancel policy allows students to cancel their enrollment agreement at any time prior to midnight of the tenth business day after signing an enrollment agreement, or through attendance at the first class session, whichever is later, for a return of all monies paid. The application fee will be refunded within 10 business days. To cancel enrollment, submit a signed and dated notice stating the applicant no longer wishes to enroll with the applicant's name and address (required to process the cancellation) to:

#### By mail:

DeVry University 1200 East Diehl Road Naperville, IL 60563 Attn: Customer Service

**By fax:** 630-574-1968

By email: DVUApplicationCancellations@devry.edu

My signature below certifies that I have read and understand the information contained in the California Student's Right to Cancel and that I have received an exact copy.

Student's Name (print)	Student's Signature	Date	
Advisor's Signature	Date		



Master of Human Resource Management

3.5 years with full-time enrollment2655 Camino Del Rio N., Ste. 360San Diego, CA 92108619-683-2446

www.devry.edu

# SCHOOL PERFORMANCE FACT SHEET: Calendar years 2017 & 2018

**On-Time Completion Rates (Graduation Rates)** (includes data for the two calendar years prior to reporting)

Calendar Year	Number of Students Who Began The Program	Students Available for Graduation	Number of On- Time Graduates	On-Time Completion Rate
2017	22	22	9	41%
2018	8	8	4	50%

Student's Initials: \_\_\_\_\_ Date: \_\_\_\_



www.devry.edu

#### Job Placement Rates (includes data for the two calendar years prior to reporting)

Calendar Year	Number of Students Who Began Program	Number of Graduates	Graduates Available for Employment	Graduates Employed in the Field	Placement Rate % Employed in the Field
2017	22	9	9	0	0%
2018	8	4	4	0	0%

You may obtain from the institution a list of the employment positions determined to be in the field for which a student received education and training. For undergraduate programs, this information is found within the academic catalog accessible at <a href="https://www.devry.edu/d/US">https://www.devry.edu/d/US</a> Catalog.pdf. For graduate programs, this information is found within the academic catalog accessible at <a href="https://www.devry.edu/d/US">https://www.devry.edu/d/US</a> Catalog.pdf. For graduate programs, this information is found within the academic catalog accessible at <a href="https://www.devry.edu/d/US">https://www.devry.edu/d/US</a> Catalog.pdf.

### <u>Gainfully Employed Categories (includes data for the two calendar years prior to reporting)</u>

Calendar Year	Graduates Employed in the Field 20-29 Hours per Week	Graduates Employed in the Field at Least 30 Hours Per Week	Total Graduates Employed in the Field
2017	0	0	0
2018	0	0	0

#### Part-Time vs. Full-Time Employment

### Single Position vs. Concurrent Aggregated Position

Calendar Year	Graduates Employed in the Field in a Single Position	Graduates Employed in the Field in Concurrent Aggregated Positions	Total Graduates Employed in the Field
2017	0	0	0
2018	0	0	0



www.devry.edu

# Self-Employed / Freelance Positions

Calendar Year	Graduates Employed who are Self-Employed or Working Freelance	Total Graduates Employed in the Field
2017	0	0
2018	0	0

# **Institutional Employment**

Calendar Year	Graduates Employed in the Field who are Employed by the Institution, an Employer owned by the Institution, or an employer who Shares Ownership with the Institution.	Total Graduates Employed in the Field
2017	0	0
2018	0	0

Student's Initials: \_\_\_\_\_ Date: \_\_\_\_

Initial only after you have had sufficient time to read and understand the information.

# License Examination Passage Rates (includes data for the two calendar years prior to reporting)

This program does not prepare students for a state licensure examination or this information is not available.

Calendar Year	Number of Graduates	Number of Students Taking Exam	Number Who Passed Exam	Number Who Failed Exam	Passage Rate
2017	n/a	n/a	n/a	n/a	n/a
2018	n/a	n/a	n/a	n/a	n/a

Student's Initials: \_\_\_\_\_ Date: \_\_\_\_\_



#### Salary and Wage Information (includes data for the two calendar years prior to reporting)

Calendar Year	Graduates Available for Employment	Graduates Employed in Field	No Salary Information Reported
2017	9	0	0
2018	4	0	0

#### Annual Salary and Wages Reported for Graduates Employed in the Field

Calendar Year	\$1 - \$20,000	\$20,001 - \$25,000	\$25,001 - \$30,000	\$30,001 - \$35,000	\$35,001 - \$40,000	\$40,001 - \$45,000	\$45,001 - \$50,000
2017	0	0	0	0	0	0	0
2018	0	0	0	0	0	0	0

Calendar Year	\$50,001 - \$55,000	\$55,001 - \$60,000	\$60,001 - \$65,000	\$65,001 - \$70,000	\$70,001 - \$75,000	\$75,000 and Over
2017	0	0	0	0	0	0
2018	0	0	0	0	0	0

A list of sources used to substantiate salary disclosures is available from the school. To obtain this information, please contact a local student support advisor.

Student's Initials:\_\_\_\_\_Date: \_\_\_\_\_

#### Initial only after you have had sufficient time to read and understand the information.

#### Cost of Educational Program

Total charges for the program for students completing on time in 2017: \$31,344 Total charges may be higher for students that do not complete on time.

Total charges for the program for students completing on time in 2018: \$31,344 Total charges may be higher for students that do not complete on time.

Student's Initials: \_\_\_\_\_ Date: \_\_\_\_\_



# **Federal Student Loan Debt**

Calendar Year(s)	Most recent three year cohort default rate, as reported by the United States Department of Education. <sup>1</sup>	The percentage of enrolled students in 2017/18 receiving federal student loans to pay for this program.	The percentage of graduates in 2017/18 who took out federal student loans to pay for this program.	The average amount of federal student loan debt of 2017/18 graduates who took out federal student loans at this institution.
2017	11.2%	20%	50%	\$29,901
2018	9.9%	17%	25%	\$36,261

<sup>1</sup>The percentage of students who defaulted on their federal student loans is called the Cohort Default Rate (CDR). It shows the percentage of this school's students who were more than 270 days (9 months) behind on their federal student loans within three years of when the first payment was due. This is the most recent CDR reported by the U.S. Department of Education.

Student's Initials: \_\_\_\_\_ Date:



This fact sheet is filed with the Bureau for Private Postsecondary Education. Regardless of any information you may have relating to completion rates, placement rates, starting salaries, or license exam passage rates, this fact sheet contains the information as calculated pursuant to state law.

Any questions a student may have regarding this fact sheet that have not been satisfactorily answered by the institution may be directed to the Bureau for Private Postsecondary Education at 2535 Capitol Oaks Drive, Suite 400, Sacramento, CA 95833, www.bppe.ca.gov, toll-free telephone number (888) 370-7589 or by fax (916) 263-1897.

My signature below certifies that I have read and understand this School Performance Fact Sheet. The School Performance Fact Sheet was reviewed and discussed with a school official prior to signing an enrollment agreement.

Student's Name (print)

**Student's Signature** 

Date

**Advisor's Signature** 

Date



## **Definitions**

- "Number of Students Who Began the Program" means the number of students who began a program who were scheduled to complete the program within 100% of the published program length within the reporting calendar year and excludes all students who cancelled during the cancellation period.
- "Students Available for Graduation" is the number of students who began the program minus the number of students who have died, been incarcerated, or been called to active military duty.
- "Number of On-time Graduates" is the number of students who completed the program within 100% of the published program length within the reporting calendar year.
- "On-time Completion Rate" is the number of on-time graduates divided by the number of students available for graduation.
- "150% Graduates" is the number of students who completed the program within 150% of the program length (includes on-time graduates).
- "150% Completion Rate" is the number of students who completed the program in the reported calendar year within 150% of the published program length, including on-time graduates, divided by the number of students available for graduation.
- "Graduates Available for Employment" means the number of graduates minus the number of graduates unavailable for employment.
- "Graduates Unavailable for Employment" means the graduates who, after graduation, die, become incarcerated, are called to active military duty, are international students that leave the United States or do not have a visa allowing employment in the United States, or are continuing their education in an accredited or bureau-approved postsecondary institution.
- "Graduates Employed in the Field" means graduates who beginning within six months after a student completes the applicable educational program are gainfully employed, whose employment has been reported, and for whom the institution has documented verification of employment. For occupations for which the state requires passing an examination, the six month period begins after the announcement of the examination results for the first examination available after a student completes an applicable educational program.



- "Placement Rate Employed in the Field" is calculated by dividing the number of graduates gainfully employed in the field by the number of graduates available for employment.
- "Number of Graduates Taking Exam" is the number of graduates who took the first available exam in the reported calendar year.
- "First Available Exam Date" is the date for the first available exam after a student completed a program.
- "Passage Rate" is calculated by dividing the number of graduates who passed the exam by the number of graduates who took the reported licensing exam.
- "Number Who Passed First Available Exam" is the number of graduates who took and passed the first available licensing exam after completing the program.
- "Salary" is as reported by graduate or graduate's employer.
- "No Salary Information Reported" is the number of graduates for whom, after making reasonable attempts, the school was not able to obtain salary information.
- "n/a" indicates that information is not available because either the program is too new or the information is not applicable to the program.



# STATE OF CALIFORNIA STUDENT'S RIGHT TO CANCEL

# A signed and dated copy of right to cancel must be attached to the enrollment agreement/graduate registration form of every California resident enrolling at DeVry University.

The Bureau for Private Postsecondary Education (BPPE) requires a full refund will be made to any student who cancels the enrollment agreement and obtains a refund of charges paid through attendance at the first class session, or the seventh day after enrollment, whichever is later.

DeVry's California Buyer's Right to Cancel policy allows students to cancel their enrollment agreement at any time prior to midnight of the tenth business day after signing an enrollment agreement, or through attendance at the first class session, whichever is later, for a return of all monies paid. The application fee will be refunded within 10 business days. To cancel enrollment, submit a signed and dated notice stating the applicant no longer wishes to enroll with the applicant's name and address (required to process the cancellation) to:

#### By mail:

DeVry University 1200 East Diehl Road Naperville, IL 60563 Attn: Customer Service

**By fax:** 630-574-1968

By email: DVUApplicationCancellations@devry.edu

My signature below certifies that I have read and understand the information contained in the California Student's Right to Cancel and that I have received an exact copy.

Student's Name (print)	Student's Signature	Date	
Advisor's Signature	Date		



Master of Project Management

3.5 years with full-time enrollment2655 Camino Del Rio N., Ste. 360San Diego, CA 92108619-683-2446

www.devry.edu

# SCHOOL PERFORMANCE FACT SHEET: Calendar years 2017 & 2018

**On-Time Completion Rates (Graduation Rates)** (includes data for the two calendar years prior to reporting)

Calendar Year	Number of Students Who Began The Program	Students Available for Graduation	Number of On- Time Graduates	On-Time Completion Rate
2017	30	30	12	40%
2018	21	21	11	52%

Student's Initials: \_\_\_\_\_ Date: \_\_\_\_



Calendar Year	Number of Students Who Began Program	Number of Graduates	Graduates Available for Employment	Graduates Employed in the Field	Placement Rate % Employed in the Field
2017	30	12	12	0	0%
2018	21	11	11	0	0%

Job Placement Rates (includes data for the two calendar years prior to reporting)

You may obtain from the institution a list of the employment positions determined to be in the field for which a student received education and training. For undergraduate programs, this information is found within the academic catalog accessible at <a href="https://www.devry.edu/d/US\_Catalog.pdf">https://www.devry.edu/d/US\_Catalog.pdf</a>. For graduate programs, this information is found within the academic catalog accessible at <a href="https://www.devry.edu/d/US\_Catalog.pdf">https://www.devry.edu/d/US\_Catalog.pdf</a>. For graduate programs, this information is found within the academic catalog accessible at <a href="https://www.devry.edu/d/US\_Catalog.pdf">https://www.devry.edu/d/US\_Catalog.pdf</a>.

#### <u>Gainfully Employed Categories (includes data for the two calendar years prior to reporting)</u>

Calendar Year	Graduates Employed in the Field 20-29 Hours per Week	Graduates Employed in the Field at Least 30 Hours Per Week	Total Graduates Employed in the Field
2017	0	0	0
2018	0	0	0

Part-Time vs. Full-Time Employment

# Single Position vs. Concurrent Aggregated Position

Calendar Year	Graduates Employed in the Field in a Single Position	Graduates Employed in the Field in Concurrent Aggregated Positions	Total Graduates Employed in the Field
2017	0	0	0
2018	0	0	0



www.devry.edu

# Self-Employed / Freelance Positions

Calendar Year	Graduates Employed who are Self-Employed or Working Freelance	Total Graduates Employed in the Field
2017	0	0
2018	0	0

# **Institutional Employment**

Calendar Year	Graduates Employed in the Field who are Employed by the Institution, an Employer owned by the Institution, or an employer who Shares Ownership with the Institution.	Total Graduates Employed in the Field
2017	0	0
2018	0	0

Student's Initials: \_\_\_\_\_ Date: \_\_\_\_

Initial only after you have had sufficient time to read and understand the information.

# License Examination Passage Rates (includes data for the two calendar years prior to reporting)

This program does not prepare students for a state licensure examination or this information is not available.

Calendar Year	Number of Graduates	Number of Students Taking Exam	Number Who Passed Exam	Number Who Failed Exam	Passage Rate
2017	n/a	n/a	n/a	n/a	n/a
2018	n/a	n/a	n/a	n/a	n/a

Student's Initials: \_\_\_\_\_ Date: \_\_\_\_\_



#### Salary and Wage Information (includes data for the two calendar years prior to reporting)

Calendar Year	Graduates Available for Employment	Graduates Employed in Field	No Salary Information Reported
2017	12	0	0
2018	11	0	0

#### Annual Salary and Wages Reported for Graduates Employed in the Field

Calendar Year	\$1 - \$20,000	\$20,001 - \$25,000	\$25,001 - \$30,000	\$30,001 - \$35,000	\$35,001 - \$40,000	\$40,001 - \$45,000	\$45,001 - \$50,000
2017	0	0	0	0	0	0	0
2018	0	0	0	0	0	0	0

Calendar Year	\$50,001 - \$55,000	\$55,001 - \$60,000	\$60,001 - \$65,000	\$65,001 - \$70,000	\$70,001 - \$75,000	\$75,000 and Over
2017	0	0	0	0	0	0
2018	0	0	0	0	0	0

A list of sources used to substantiate salary disclosures is available from the school. To obtain this information, please contact a local student support advisor.

Student's Initials:\_\_\_\_\_Date: \_\_\_\_\_

#### Initial only after you have had sufficient time to read and understand the information.

#### Cost of Educational Program

Total charges for the program for students completing on time in 2017: \$31,344 Total charges may be higher for students that do not complete on time.

Total charges for the program for students completing on time in 2018: \$31,344 Total charges may be higher for students that do not complete on time.

Student's Initials: \_\_\_\_\_ Date: \_\_\_\_\_



# **Federal Student Loan Debt**

Calendar Year(s)	Most recent three year cohort default rate, as reported by the United States Department of Education. <sup>1</sup>	The percentage of enrolled students in 2017/18 receiving federal student loans to pay for this program.	The percentage of graduates in 2017/18 who took out federal student loans to pay for this program.	The average amount of federal student loan debt of 2017/18 graduates who took out federal student loans at this institution.
2017	11.2%	33%	50%	\$30,312
2018	9.9%	20%	0%	\$0

<sup>1</sup>The percentage of students who defaulted on their federal student loans is called the Cohort Default Rate (CDR). It shows the percentage of this school's students who were more than 270 days (9 months) behind on their federal student loans within three years of when the first payment was due. This is the most recent CDR reported by the U.S. Department of Education.

Student's Initials: \_\_\_\_\_ Date:



This fact sheet is filed with the Bureau for Private Postsecondary Education. Regardless of any information you may have relating to completion rates, placement rates, starting salaries, or license exam passage rates, this fact sheet contains the information as calculated pursuant to state law.

Any questions a student may have regarding this fact sheet that have not been satisfactorily answered by the institution may be directed to the Bureau for Private Postsecondary Education at 2535 Capitol Oaks Drive, Suite 400, Sacramento, CA 95833, www.bppe.ca.gov, toll-free telephone number (888) 370-7589 or by fax (916) 263-1897.

My signature below certifies that I have read and understand this School Performance Fact Sheet. The School Performance Fact Sheet was reviewed and discussed with a school official prior to signing an enrollment agreement.

Student's Name (print)

**Student's Signature** 

Date

**Advisor's Signature** 

Date



## **Definitions**

- "Number of Students Who Began the Program" means the number of students who began a program who were scheduled to complete the program within 100% of the published program length within the reporting calendar year and excludes all students who cancelled during the cancellation period.
- "Students Available for Graduation" is the number of students who began the program minus the number of students who have died, been incarcerated, or been called to active military duty.
- "Number of On-time Graduates" is the number of students who completed the program within 100% of the published program length within the reporting calendar year.
- "On-time Completion Rate" is the number of on-time graduates divided by the number of students available for graduation.
- "150% Graduates" is the number of students who completed the program within 150% of the program length (includes on-time graduates).
- "150% Completion Rate" is the number of students who completed the program in the reported calendar year within 150% of the published program length, including on-time graduates, divided by the number of students available for graduation.
- "Graduates Available for Employment" means the number of graduates minus the number of graduates unavailable for employment.
- "Graduates Unavailable for Employment" means the graduates who, after graduation, die, become incarcerated, are called to active military duty, are international students that leave the United States or do not have a visa allowing employment in the United States, or are continuing their education in an accredited or bureau-approved postsecondary institution.
- "Graduates Employed in the Field" means graduates who beginning within six months after a student completes the applicable educational program are gainfully employed, whose employment has been reported, and for whom the institution has documented verification of employment. For occupations for which the state requires passing an examination, the six month period begins after the announcement of the examination results for the first examination available after a student completes an applicable educational program.



- "Placement Rate Employed in the Field" is calculated by dividing the number of graduates gainfully employed in the field by the number of graduates available for employment.
- "Number of Graduates Taking Exam" is the number of graduates who took the first available exam in the reported calendar year.
- "First Available Exam Date" is the date for the first available exam after a student completed a program.
- "Passage Rate" is calculated by dividing the number of graduates who passed the exam by the number of graduates who took the reported licensing exam.
- "Number Who Passed First Available Exam" is the number of graduates who took and passed the first available licensing exam after completing the program.
- "Salary" is as reported by graduate or graduate's employer.
- "No Salary Information Reported" is the number of graduates for whom, after making reasonable attempts, the school was not able to obtain salary information.
- "n/a" indicates that information is not available because either the program is too new or the information is not applicable to the program.



# STATE OF CALIFORNIA STUDENT'S RIGHT TO CANCEL

# A signed and dated copy of right to cancel must be attached to the enrollment agreement/graduate registration form of every California resident enrolling at DeVry University.

The Bureau for Private Postsecondary Education (BPPE) requires a full refund will be made to any student who cancels the enrollment agreement and obtains a refund of charges paid through attendance at the first class session, or the seventh day after enrollment, whichever is later.

DeVry's California Buyer's Right to Cancel policy allows students to cancel their enrollment agreement at any time prior to midnight of the tenth business day after signing an enrollment agreement, or through attendance at the first class session, whichever is later, for a return of all monies paid. The application fee will be refunded within 10 business days. To cancel enrollment, submit a signed and dated notice stating the applicant no longer wishes to enroll with the applicant's name and address (required to process the cancellation) to:

#### By mail:

DeVry University 1200 East Diehl Road Naperville, IL 60563 Attn: Customer Service

**By fax:** 630-574-1968

By email: DVUApplicationCancellations@devry.edu

My signature below certifies that I have read and understand the information contained in the California Student's Right to Cancel and that I have received an exact copy.

Student's Name (print)	Student's Signature	Date	
Advisor's Signature	Date		



Master of Science in Accounting

2.5 years with full-time enrollment2655 Camino Del Rio N., Ste. 360San Diego, CA 92108619-683-2446

www.devry.edu

# SCHOOL PERFORMANCE FACT SHEET: Calendar years 2017 & 2018

**On-Time Completion Rates (Graduation Rates)** (includes data for the two calendar years prior to reporting)

Calendar Year	Number of Students Who Began The Program	Students Available for Graduation	Number of On- Time Graduates	On-Time Completion Rate
2017	14	14	3	21%
2018	16	16	9	56%

Student's Initials: \_\_\_\_\_ Date: \_\_\_\_



www.devry.edu

#### Job Placement Rates (includes data for the two calendar years prior to reporting)

Calendar Year	Number of Students Who Began Program	Number of Graduates	Graduates Available for Employment	Graduates Employed in the Field	Placement Rate % Employed in the Field
2017	14	3	3	0	0%
2018	16	9	9	0	0%

You may obtain from the institution a list of the employment positions determined to be in the field for which a student received education and training. For undergraduate programs, this information is found within the academic catalog accessible at <a href="https://www.devry.edu/d/US">https://www.devry.edu/d/US</a> Catalog.pdf. For graduate programs, this information is found within the academic catalog accessible at <a href="https://www.devry.edu/d/US">https://www.devry.edu/d/US</a> Catalog.pdf. For graduate programs, this information is found within the academic catalog accessible at <a href="https://www.devry.edu/d/US">https://www.devry.edu/d/US</a> Catalog.pdf.

### <u>Gainfully Employed Categories (includes data for the two calendar years prior to reporting)</u>

Calendar Year	Graduates Employed in the Field 20-29 Hours per Week	Graduates Employed in the Field at Least 30 Hours Per Week	Total Graduates Employed in the Field
2017	0	0	0
2018	0	0	0

#### Part-Time vs. Full-Time Employment

### Single Position vs. Concurrent Aggregated Position

Calendar Year	Graduates Employed in the Field in a Single Position	Graduates Employed in the Field in Concurrent Aggregated Positions	Total Graduates Employed in the Field
2017	0	0	0
2018	0	0	0



www.devry.edu

# Self-Employed / Freelance Positions

Calendar Year	Graduates Employed who are Self-Employed or Working Freelance	Total Graduates Employed in the Field
2017	0	0
2018	0	0

# **Institutional Employment**

Calendar Year	Graduates Employed in the Field who are Employed by the Institution, an Employer owned by the Institution, or an employer who Shares Ownership with the Institution.	Total Graduates Employed in the Field
2017	0	0
2018	0	0

Student's Initials: \_\_\_\_\_ Date: \_\_\_\_

Initial only after you have had sufficient time to read and understand the information.

# License Examination Passage Rates (includes data for the two calendar years prior to reporting)

This program does not prepare students for a state licensure examination or this information is not available.

Calendar Year	Number of Graduates	Number of Students Taking Exam	Number Who Passed Exam	Number Who Failed Exam	Passage Rate
2017	n/a	n/a	n/a	n/a	n/a
2018	n/a	n/a	n/a	n/a	n/a

Student's Initials: \_\_\_\_\_ Date: \_\_\_\_\_



#### Salary and Wage Information (includes data for the two calendar years prior to reporting)

Calendar Year	Graduates Available for Employment	Graduates Employed in Field	No Salary Information Reported
2017	3	0	0
2018	9	0	0

#### Annual Salary and Wages Reported for Graduates Employed in the Field

Calendar Year	\$1 - \$20,000	\$20,001 - \$25,000	\$25,001 - \$30,000	\$30,001 - \$35,000	\$35,001 - \$40,000	\$40,001 - \$45,000	\$45,001 - \$50,000
2017	0	0	0	0	0	0	0
2018	0	0	0	0	0	0	0

Calendar Year	\$50,001 - \$55,000	\$55,001 - \$60,000	\$60,001 - \$65,000	\$65,001 - \$70,000	\$70,001 - \$75,000	\$75,000 and Over
2017	0	0	0	0	0	0
2018	0	0	0	0	0	0

A list of sources used to substantiate salary disclosures is available from the school. To obtain this information, please contact a local student support advisor.

Student's Initials:\_\_\_\_\_Date: \_\_\_\_\_

#### Initial only after you have had sufficient time to read and understand the information.

#### Cost of Educational Program

Total charges for the program for students completing on time in 2017: \$24,210 Total charges may be higher for students that do not complete on time.

Total charges for the program for students completing on time in 2018: \$24,210 Total charges may be higher for students that do not complete on time.

Student's Initials:\_\_\_\_\_Date: \_\_\_\_\_



# **Federal Student Loan Debt**

Calendar Year(s)	Most recent three year cohort default rate, as reported by the United States Department of Education. <sup>1</sup>	The percentage of enrolled students in 2017/18 receiving federal student loans to pay for this program.	The percentage of graduates in 2017/18 who took out federal student loans to pay for this program.	The average amount of federal student loan debt of 2017/18 graduates who took out federal student loans at this institution.
2017	11.2%	100%	100%	\$24,101
2018	9.9%	100%	0%	\$0

<sup>1</sup>The percentage of students who defaulted on their federal student loans is called the Cohort Default Rate (CDR). It shows the percentage of this school's students who were more than 270 days (9 months) behind on their federal student loans within three years of when the first payment was due. This is the most recent CDR reported by the U.S. Department of Education.

Student's Initials: \_\_\_\_\_ Date:



This fact sheet is filed with the Bureau for Private Postsecondary Education. Regardless of any information you may have relating to completion rates, placement rates, starting salaries, or license exam passage rates, this fact sheet contains the information as calculated pursuant to state law.

Any questions a student may have regarding this fact sheet that have not been satisfactorily answered by the institution may be directed to the Bureau for Private Postsecondary Education at 2535 Capitol Oaks Drive, Suite 400, Sacramento, CA 95833, www.bppe.ca.gov, toll-free telephone number (888) 370-7589 or by fax (916) 263-1897.

My signature below certifies that I have read and understand this School Performance Fact Sheet. The School Performance Fact Sheet was reviewed and discussed with a school official prior to signing an enrollment agreement.

Student's Name (print)

**Student's Signature** 

Date

**Advisor's Signature** 

Date



## **Definitions**

- "Number of Students Who Began the Program" means the number of students who began a program who were scheduled to complete the program within 100% of the published program length within the reporting calendar year and excludes all students who cancelled during the cancellation period.
- "Students Available for Graduation" is the number of students who began the program minus the number of students who have died, been incarcerated, or been called to active military duty.
- "Number of On-time Graduates" is the number of students who completed the program within 100% of the published program length within the reporting calendar year.
- "On-time Completion Rate" is the number of on-time graduates divided by the number of students available for graduation.
- "150% Graduates" is the number of students who completed the program within 150% of the program length (includes on-time graduates).
- "150% Completion Rate" is the number of students who completed the program in the reported calendar year within 150% of the published program length, including on-time graduates, divided by the number of students available for graduation.
- "Graduates Available for Employment" means the number of graduates minus the number of graduates unavailable for employment.
- "Graduates Unavailable for Employment" means the graduates who, after graduation, die, become incarcerated, are called to active military duty, are international students that leave the United States or do not have a visa allowing employment in the United States, or are continuing their education in an accredited or bureau-approved postsecondary institution.
- "Graduates Employed in the Field" means graduates who beginning within six months after a student completes the applicable educational program are gainfully employed, whose employment has been reported, and for whom the institution has documented verification of employment. For occupations for which the state requires passing an examination, the six month period begins after the announcement of the examination results for the first examination available after a student completes an applicable educational program.



- "Placement Rate Employed in the Field" is calculated by dividing the number of graduates gainfully employed in the field by the number of graduates available for employment.
- "Number of Graduates Taking Exam" is the number of graduates who took the first available exam in the reported calendar year.
- "First Available Exam Date" is the date for the first available exam after a student completed a program.
- "Passage Rate" is calculated by dividing the number of graduates who passed the exam by the number of graduates who took the reported licensing exam.
- "Number Who Passed First Available Exam" is the number of graduates who took and passed the first available licensing exam after completing the program.
- "Salary" is as reported by graduate or graduate's employer.
- "No Salary Information Reported" is the number of graduates for whom, after making reasonable attempts, the school was not able to obtain salary information.
- "n/a" indicates that information is not available because either the program is too new or the information is not applicable to the program.



# STATE OF CALIFORNIA STUDENT'S RIGHT TO CANCEL

# A signed and dated copy of right to cancel must be attached to the enrollment agreement/graduate registration form of every California resident enrolling at DeVry University.

The Bureau for Private Postsecondary Education (BPPE) requires a full refund will be made to any student who cancels the enrollment agreement and obtains a refund of charges paid through attendance at the first class session, or the seventh day after enrollment, whichever is later.

DeVry's California Buyer's Right to Cancel policy allows students to cancel their enrollment agreement at any time prior to midnight of the tenth business day after signing an enrollment agreement, or through attendance at the first class session, whichever is later, for a return of all monies paid. The application fee will be refunded within 10 business days. To cancel enrollment, submit a signed and dated notice stating the applicant no longer wishes to enroll with the applicant's name and address (required to process the cancellation) to:

#### By mail:

DeVry University 1200 East Diehl Road Naperville, IL 60563 Attn: Customer Service

**By fax:** 630-574-1968

By email: DVUApplicationCancellations@devry.edu

My signature below certifies that I have read and understand the information contained in the California Student's Right to Cancel and that I have received an exact copy.

Student's Name (print)	Student's Signature	Date	
Advisor's Signature	Date		



Bachelor of Science in Network and Communications Management

4 years with full-time enrollment 2655 Camino Del Rio N., Ste. 360 San Diego, CA 92108 619-683-2446

www.devry.edu

# SCHOOL PERFORMANCE FACT SHEET: Calendar years 2017 & 2018

**On-Time Completion Rates (Graduation Rates)** (includes data for the two calendar years prior to reporting)

Calendar Year	Number of Students Who Began The Program	Students Available for Graduation	Number of On- Time Graduates	On-Time Completion Rate
2017	23	23	7	30%
2018	26	26	5	19%

Student's Initials: \_\_\_\_\_ Date: \_\_\_\_



#### Job Placement Rates (includes data for the two calendar years prior to reporting)

Calendar Year	Number of Students Who Began Program	Number of Graduates	Graduates Available for Employment	Graduates Employed in the Field	Placement Rate % Employed in the Field
2017	23	7	7	0	0%
2018	26	5	5	0	0%

You may obtain from the institution a list of the employment positions determined to be in the field for which a student received education and training. For undergraduate programs, this information is found within the academic catalog accessible at <u>https://www.devry.edu/d/US\_Catalog.pdf</u>. For graduate programs, this information is found within the academic catalog accessible at <u>https://www.devry.edu/d/US\_Catalog.pdf</u>.

#### **<u>Gainfully Employed Categories</u>** (includes data for the two calendar years prior to reporting)

Calendar Year	Graduates Employed in the Field 20-29 Hours per Week	Graduates Employed in the Field at Least 30 Hours Per Week	Total Graduates Employed in the Field
2017	0	0	0
2018	0	0	0

#### Part-Time vs. Full-Time Employment

# Single Position vs. Concurrent Aggregated Position

Calendar Year	Graduates Employed in the Field in a Single Position	Graduates Employed in the Field in Concurrent Aggregated Positions	Total Graduates Employed in the Field
2017	0	0	0
2018	0	0	0



# Self-Employed / Freelance Positions

Calendar Year	Graduates Employed who are Self-Employed or Working Freelance	Total Graduates Employed in the Field
2017	0	0
2018	0	0

# **Institutional Employment**

Calendar Year	Graduates Employed in the Field who are Employed by the Institution, an Employer owned by the Institution, or an employer who Shares Ownership with the Institution.	Total Graduates Employed in the Field
2017	0	0
2018	0	0

Student's Initials:\_\_\_\_\_Date: \_\_\_\_

Initial only after you have had sufficient time to read and understand the information.

#### License Examination Passage Rates (includes data for the two calendar years prior to reporting)

This program does not prepare students for a state licensure examination or this information is not available.

Calendar Year	Number of Graduates	Number of Students Taking Exam	Number Who Passed Exam	Number Who Failed Exam	Passage Rate
2017	n/a	n/a	n/a	n/a	n/a
2018	n/a	n/a	n/a	n/a	n/a

Student's Initials: \_\_\_\_\_ Date: \_\_\_\_



#### Salary and Wage Information (includes data for the two calendar years prior to reporting)

Calendar Year	Graduates Available for Employment	Graduates Employed in Field	No Salary Information Reported
2017	7	0	0
2018	5	0	0

#### Annual Salary and Wages Reported for Graduates Employed in the Field

Calendar Year	\$1 - \$20,000	\$20,001 - \$25,000	\$25,001 - \$30,000	\$30,001 - \$35,000	\$35,001 - \$40,000	\$40,001 - \$45,000	\$45,001 - \$50,000
2017	0	0	0	0	0	0	0
2018	0	0	0	0	0	0	0

Calendar Year	\$50,001 - \$55,000	\$55,001 - \$60,000	\$60,001 - \$65,000	\$65,001 - \$70,000	\$70,001 - \$75,000	\$75,000 and Over
2017	0	0	0	0	0	0
2018	0	0	0	0	0	0

A list of sources used to substantiate salary disclosures is available from the school. To obtain this information, please contact a local student support advisor.

Student's Initials:\_\_\_\_\_Date: \_\_\_\_\_

#### Initial only after you have had sufficient time to read and understand the information.

#### Cost of Educational Program

Total charges for the program for students completing on time in 2017: \$64,418 Total charges may be higher for students that do not complete on time.

Total charges for the program for students completing on time in 2018: \$65,818 Total charges may be higher for students that do not complete on time.

Student's Initials: \_\_\_\_\_ Date: \_\_\_\_\_



# **Federal Student Loan Debt**

Calendar Year(s)	Most recent three year cohort default rate, as reported by the United States Department of Education. <sup>1</sup>	The percentage of enrolled students in 2017/18 receiving federal student loans to pay for this program.	The percentage of graduates in 2017/18 who took out federal student loans to pay for this program.	The average amount of federal student loan debt of 2017/18 graduates who took out federal student loans at this institution.
2017	11.2%	23%	50%	\$21,061
2018	9.9%	26%	33%	\$52,293

<sup>1</sup>The percentage of students who defaulted on their federal student loans is called the Cohort Default Rate (CDR). It shows the percentage of this school's students who were more than 270 days (9 months) behind on their federal student loans within three years of when the first payment was due. This is the most recent CDR reported by the U.S. Department of Education.

Student's Initials: \_\_\_\_\_ Date:



This fact sheet is filed with the Bureau for Private Postsecondary Education. Regardless of any information you may have relating to completion rates, placement rates, starting salaries, or license exam passage rates, this fact sheet contains the information as calculated pursuant to state law.

Any questions a student may have regarding this fact sheet that have not been satisfactorily answered by the institution may be directed to the Bureau for Private Postsecondary Education at 2535 Capitol Oaks Drive, Suite 400, Sacramento, CA 95833, www.bppe.ca.gov, toll-free telephone number (888) 370-7589 or by fax (916) 263-1897.

My signature below certifies that I have read and understand this School Performance Fact Sheet. The School Performance Fact Sheet was reviewed and discussed with a school official prior to signing an enrollment agreement.

Student's Name (print)

**Student's Signature** 

Date

**Advisor's Signature** 

Date



### **Definitions**

- "Number of Students Who Began the Program" means the number of students who began a program who were scheduled to complete the program within 100% of the published program length within the reporting calendar year and excludes all students who cancelled during the cancellation period.
- "Students Available for Graduation" is the number of students who began the program minus the number of students who have died, been incarcerated, or been called to active military duty.
- "Number of On-time Graduates" is the number of students who completed the program within 100% of the published program length within the reporting calendar year.
- "On-time Completion Rate" is the number of on-time graduates divided by the number of students available for graduation.
- "150% Graduates" is the number of students who completed the program within 150% of the program length (includes on-time graduates).
- "150% Completion Rate" is the number of students who completed the program in the reported calendar year within 150% of the published program length, including on-time graduates, divided by the number of students available for graduation.
- "Graduates Available for Employment" means the number of graduates minus the number of graduates unavailable for employment.
- "Graduates Unavailable for Employment" means the graduates who, after graduation, die, become incarcerated, are called to active military duty, are international students that leave the United States or do not have a visa allowing employment in the United States, or are continuing their education in an accredited or bureau-approved postsecondary institution.
- "Graduates Employed in the Field" means graduates who beginning within six months after a student completes the applicable educational program are gainfully employed, whose employment has been reported, and for whom the institution has documented verification of employment. For occupations for which the state requires passing an examination, the six month period begins after the announcement of the examination results for the first examination available after a student completes an applicable educational program.



- "Placement Rate Employed in the Field" is calculated by dividing the number of graduates gainfully employed in the field by the number of graduates available for employment.
- "Number of Graduates Taking Exam" is the number of graduates who took the first available exam in the reported calendar year.
- "First Available Exam Date" is the date for the first available exam after a student completed a program.
- "Passage Rate" is calculated by dividing the number of graduates who passed the exam by the number of graduates who took the reported licensing exam.
- "Number Who Passed First Available Exam" is the number of graduates who took and passed the first available licensing exam after completing the program.
- "Salary" is as reported by graduate or graduate's employer.
- "No Salary Information Reported" is the number of graduates for whom, after making reasonable attempts, the school was not able to obtain salary information.
- "n/a" indicates that information is not available because either the program is too new or the information is not applicable to the program.



# STATE OF CALIFORNIA STUDENT'S RIGHT TO CANCEL

# A signed and dated copy of right to cancel must be attached to the enrollment agreement/graduate registration form of every California resident enrolling at DeVry University.

The Bureau for Private Postsecondary Education (BPPE) requires a full refund will be made to any student who cancels the enrollment agreement and obtains a refund of charges paid through attendance at the first class session, or the seventh day after enrollment, whichever is later.

DeVry's California Buyer's Right to Cancel policy allows students to cancel their enrollment agreement at any time prior to midnight of the tenth business day after signing an enrollment agreement, or through attendance at the first class session, whichever is later, for a return of all monies paid. The application fee will be refunded within 10 business days. To cancel enrollment, submit a signed and dated notice stating the applicant no longer wishes to enroll with the applicant's name and address (required to process the cancellation) to:

#### By mail:

DeVry University 1200 East Diehl Road Naperville, IL 60563 Attn: Customer Service

**By fax:** 630-574-1968

By email: DVUApplicationCancellations@devry.edu

My signature below certifies that I have read and understand the information contained in the California Student's Right to Cancel and that I have received an exact copy.

Student's Name (print)	Student's Signature	Date	
Advisor's Signature	Date		



Associate of Applied Science in Network Systems Administration

2.5 years with full-time enrollment2655 Camino Del Rio N., Ste. 360San Diego, CA 92108619-683-2446

www.devry.edu

# SCHOOL PERFORMANCE FACT SHEET: Calendar years 2017 & 2018

**On-Time Completion Rates (Graduation Rates)** (includes data for the two calendar years prior to reporting)

Calendar Year	Number of Students Who Began The Program	Students Available for Graduation	Number of On- Time Graduates	On-Time Completion Rate
2017	19	19	0	0%
2018	22	22	5	23%

Student's Initials: \_\_\_\_\_ Date: \_\_\_\_



#### Job Placement Rates (includes data for the two calendar years prior to reporting)

Calendar Year	Number of Students Who Began Program	Number of Graduates	Graduates Available for Employment	Graduates Employed in the Field	Placement Rate % Employed in the Field
2017	19	0	0	0	0%
2018	22	5	5	0	0%

You may obtain from the institution a list of the employment positions determined to be in the field for which a student received education and training. For undergraduate programs, this information is found within the academic catalog accessible at <u>https://www.devry.edu/d/US\_Catalog.pdf</u>. For graduate programs, this information is found within the academic catalog accessible at <u>https://www.devry.edu/d/US\_Catalog.pdf</u>.

#### **<u>Gainfully Employed Categories</u>** (includes data for the two calendar years prior to reporting)

Calendar Year	Graduates Employed in the Field 20-29 Hours per Week	Graduates Employed in the Field at Least 30 Hours Per Week	Total Graduates Employed in the Field
2017	0	0	0
2018	0	0	0

#### Part-Time vs. Full-Time Employment

# Single Position vs. Concurrent Aggregated Position

Calendar Year	Graduates Employed in the Field in a Single Position	Graduates Employed in the Field in Concurrent Aggregated Positions	Total Graduates Employed in the Field
2017	0	0	0
2018	0	0	0



# Self-Employed / Freelance Positions

Calendar Year	Graduates Employed who are Self-Employed or Working Freelance	Total Graduates Employed in the Field
2017	0	0
2018	0	0

# **Institutional Employment**

Calendar Year	Graduates Employed in the Field who are Employed by the Institution, an Employer owned by the Institution, or an employer who Shares Ownership with the Institution.	Total Graduates Employed in the Field
2017	0	0
2018	0	0

Student's Initials: \_\_\_\_\_ Date: \_\_\_\_

Initial only after you have had sufficient time to read and understand the information.

# License Examination Passage Rates (includes data for the two calendar years prior to reporting)

This program does not prepare students for a state licensure examination or this information is not available.

Calendar Year	Number of Graduates	Number of Students Taking Exam	Number Who Passed Exam	Number Who Failed Exam	Passage Rate
2017	n/a	n/a	n/a	n/a	n/a
2018	n/a	n/a	n/a	n/a	n/a

Student's Initials: \_\_\_\_\_ Date: \_\_\_\_\_



#### Salary and Wage Information (includes data for the two calendar years prior to reporting)

Calendar Year	Graduates Available for Employment	Graduates Employed in Field	No Salary Information Reported
2017	0	0	0
2018	5	0	0

#### Annual Salary and Wages Reported for Graduates Employed in the Field

Calendar Year	\$1 - \$20,000	\$20,001 - \$25,000	\$25,001 - \$30,000	\$30,001 - \$35,000	\$35,001 - \$40,000	\$40,001 - \$45,000	\$45,001 - \$50,000
2017	0	0	0	0	0	0	0
2018	0	0	0	0	0	0	0

Calendar Year	\$50,001 - \$55,000	\$55,001 - \$60,000	\$60,001 - \$65,000	\$65,001 - \$70,000	\$70,001 - \$75,000	\$75,000 and Over
2017	0	0	0	0	0	0
2018	0	0	0	0	0	0

A list of sources used to substantiate salary disclosures is available from the school. To obtain this information, please contact a local student support advisor.

Student's Initials:\_\_\_\_\_Date: \_\_\_\_\_

#### Initial only after you have had sufficient time to read and understand the information.

#### Cost of Educational Program

Total charges for the program for students completing on time in 2017: \$35,309 Total charges may be higher for students that do not complete on time.

Total charges for the program for students completing on time in 2018: \$36,079 Total charges may be higher for students that do not complete on time.

Student's Initials: \_\_\_\_\_ Date: \_\_\_\_\_



# **Federal Student Loan Debt**

Calendar Year(s)	Most recent three year cohort default rate, as reported by the United States Department of Education. <sup>1</sup>	The percentage of enrolled students in 2017/18 receiving federal student loans to pay for this program.	The percentage of graduates in 2017/18 who took out federal student loans to pay for this program.	The average amount of federal student loan debt of 2017/18 graduates who took out federal student loans at this institution.
2017	11.2%	33%	50%	\$20,469
2018	9.9%	56%	100%	\$20,250

<sup>1</sup>The percentage of students who defaulted on their federal student loans is called the Cohort Default Rate (CDR). It shows the percentage of this school's students who were more than 270 days (9 months) behind on their federal student loans within three years of when the first payment was due. This is the most recent CDR reported by the U.S. Department of Education.

Student's Initials: \_\_\_\_\_ Date:



This fact sheet is filed with the Bureau for Private Postsecondary Education. Regardless of any information you may have relating to completion rates, placement rates, starting salaries, or license exam passage rates, this fact sheet contains the information as calculated pursuant to state law.

Any questions a student may have regarding this fact sheet that have not been satisfactorily answered by the institution may be directed to the Bureau for Private Postsecondary Education at 2535 Capitol Oaks Drive, Suite 400, Sacramento, CA 95833, www.bppe.ca.gov, toll-free telephone number (888) 370-7589 or by fax (916) 263-1897.

My signature below certifies that I have read and understand this School Performance Fact Sheet. The School Performance Fact Sheet was reviewed and discussed with a school official prior to signing an enrollment agreement.

Student's Name (print)

**Student's Signature** 

Date

**Advisor's Signature** 

Date



### **Definitions**

- "Number of Students Who Began the Program" means the number of students who began a program who were scheduled to complete the program within 100% of the published program length within the reporting calendar year and excludes all students who cancelled during the cancellation period.
- "Students Available for Graduation" is the number of students who began the program minus the number of students who have died, been incarcerated, or been called to active military duty.
- "Number of On-time Graduates" is the number of students who completed the program within 100% of the published program length within the reporting calendar year.
- "On-time Completion Rate" is the number of on-time graduates divided by the number of students available for graduation.
- "150% Graduates" is the number of students who completed the program within 150% of the program length (includes on-time graduates).
- "150% Completion Rate" is the number of students who completed the program in the reported calendar year within 150% of the published program length, including on-time graduates, divided by the number of students available for graduation.
- "Graduates Available for Employment" means the number of graduates minus the number of graduates unavailable for employment.
- "Graduates Unavailable for Employment" means the graduates who, after graduation, die, become incarcerated, are called to active military duty, are international students that leave the United States or do not have a visa allowing employment in the United States, or are continuing their education in an accredited or bureau-approved postsecondary institution.
- "Graduates Employed in the Field" means graduates who beginning within six months after a student completes the applicable educational program are gainfully employed, whose employment has been reported, and for whom the institution has documented verification of employment. For occupations for which the state requires passing an examination, the six month period begins after the announcement of the examination results for the first examination available after a student completes an applicable educational program.



- "Placement Rate Employed in the Field" is calculated by dividing the number of graduates gainfully employed in the field by the number of graduates available for employment.
- "Number of Graduates Taking Exam" is the number of graduates who took the first available exam in the reported calendar year.
- "First Available Exam Date" is the date for the first available exam after a student completed a program.
- "Passage Rate" is calculated by dividing the number of graduates who passed the exam by the number of graduates who took the reported licensing exam.
- "Number Who Passed First Available Exam" is the number of graduates who took and passed the first available licensing exam after completing the program.
- "Salary" is as reported by graduate or graduate's employer.
- "No Salary Information Reported" is the number of graduates for whom, after making reasonable attempts, the school was not able to obtain salary information.
- "n/a" indicates that information is not available because either the program is too new or the information is not applicable to the program.



# STATE OF CALIFORNIA STUDENT'S RIGHT TO CANCEL

# A signed and dated copy of right to cancel must be attached to the enrollment agreement/graduate registration form of every California resident enrolling at DeVry University.

The Bureau for Private Postsecondary Education (BPPE) requires a full refund will be made to any student who cancels the enrollment agreement and obtains a refund of charges paid through attendance at the first class session, or the seventh day after enrollment, whichever is later.

DeVry's California Buyer's Right to Cancel policy allows students to cancel their enrollment agreement at any time prior to midnight of the tenth business day after signing an enrollment agreement, or through attendance at the first class session, whichever is later, for a return of all monies paid. The application fee will be refunded within 10 business days. To cancel enrollment, submit a signed and dated notice stating the applicant no longer wishes to enroll with the applicant's name and address (required to process the cancellation) to:

#### By mail:


DeVry University 1200 East Diehl Road Naperville, IL 60563 Attn: Customer Service

**By fax:** 630-574-1968

By email: DVUApplicationCancellations@devry.edu

My signature below certifies that I have read and understand the information contained in the California Student's Right to Cancel and that I have received an exact copy.

Student's Name (print)	Student's Signature	Date	
Advisor's Signature	Date		



Associate of Applied Science in Business

2 years with full-time enrollment 2160 Lundy Ave., Ste. 250 San Jose, CA 95131 408-571-3760

www.devry.edu

# SCHOOL PERFORMANCE FACT SHEET: Calendar years 2017 & 2018

**On-Time Completion Rates (Graduation Rates)** (includes data for the two calendar years prior to reporting)

Calendar Year	Number of Students Who Began The Program	Students Available for Graduation	Number of On- Time Graduates	On-Time Completion Rate
2017	n/a	n/a	n/a	n/a
2018	n/a	n/a	n/a	n/a

Student's Initials: \_\_\_\_\_ Date: \_\_\_\_

Initial only after you have had sufficient time to read and understand the information.

This program is new. Therefore, the number of students who graduate, the number of students who are placed, or the starting salary you can earn after finishing the educational program are unknown at this time. Information regarding general salary and placement statistics may be available from government sources or from the institution, but is not equivalent to actual performance data.

This program was approved by the Bureau on	10/23/2017
Two full years of data for this program will be available as of	12/1/2021



#### Job Placement Rates (includes data for the two calendar years prior to reporting)

Calendar Year	Number of Students Who Began Program	Number of Graduates	Graduates Available for Employment	Graduates Employed in the Field	Placement Rate % Employed in the Field
2017	n/a	n/a	n/a	n/a	n/a
2018	n/a	n/a	n/a	n/a	n/a

You may obtain from the institution a list of the employment positions determined to be in the field for which a student received education and training. For undergraduate programs, this information is found within the academic catalog accessible at <a href="https://www.devry.edu/d/US">https://www.devry.edu/d/US</a> Catalog.pdf. For graduate programs, this information is found within the academic catalog accessible at <a href="https://www.devry.edu/d/US">https://www.devry.edu/d/US</a> Catalog.pdf. For graduate programs, this information is found within the academic catalog accessible at <a href="https://www.devry.edu/d/US">https://www.devry.edu/d/US</a> Catalog.pdf.

#### **<u>Gainfully Employed Categories</u>** (includes data for the two calendar years prior to reporting)

Calendar Year	Graduates Employed in the Field 20-29 Hours per Week	Graduates Employed in the Field at Least 30 Hours Per Week	Total Graduates Employed in the Field
2017	n/a	n/a	n/a
2018	n/a	n/a	n/a

#### Part-Time vs. Full-Time Employment

# Single Position vs. Concurrent Aggregated Position

Calendar Year	Graduates Employed in the Field in a Single Position	Graduates Employed in the Field in Concurrent Aggregated Positions	Total Graduates Employed in the Field
2017	n/a	n/a	n/a
2018	n/a	n/a	n/a



# Self-Employed / Freelance Positions

Calendar Year	Graduates Employed who are Self-Employed or Working Freelance	Total Graduates Employed in the Field
2017	n/a	n/a
2018	n/a	n/a

# **Institutional Employment**

Calendar Year	Graduates Employed in the Field who are Employed by the Institution, an Employer owned by the Institution, or an employer who Shares Ownership with the Institution.	Total Graduates Employed in the Field
2017	n/a	n/a
2018	n/a	n/a

Student's Initials: \_\_\_\_\_ Date: \_\_\_\_

Initial only after you have had sufficient time to read and understand the information.

# License Examination Passage Rates (includes data for the two calendar years prior to reporting)

This program does not prepare students for a state licensure examination or this information is not available.

Calendar Year	Number of Graduates	Number of Students Taking Exam	Number Who Passed Exam	Number Who Failed Exam	Passage Rate
2017	n/a	n/a	n/a	n/a	n/a
2018	n/a	n/a	n/a	n/a	n/a

Student's Initials: \_\_\_\_\_ Date: \_\_\_\_\_



#### Salary and Wage Information (includes data for the two calendar years prior to reporting)

Calendar Year	Graduates Available for Employment	Graduates Employed in Field	No Salary Information Reported
2017	n/a	n/a	n/a
2018	n/a	n/a	n/a

#### Annual Salary and Wages Reported for Graduates Employed in the Field

Calendar Year	\$1 - \$20,000	\$20,001 - \$25,000	\$25,001 - \$30,000	\$30,001 - \$35,000	\$35,001 - \$40,000	\$40,001 - \$45,000	\$45,001 - \$50,000
2017	n/a	n/a	n/a	n/a	n/a	n/a	n/a
2018	n/a	n/a	n/a	n/a	n/a	n/a	n/a

Calendar Year	\$50,001 - \$55,000	\$55,001 - \$60,000	\$60,001 - \$65,000	\$65,001 - \$70,000	\$70,001 - \$75,000	\$75,000 and Over
2017	n/a	n/a	n/a	n/a	n/a	n/a
2018	n/a	n/a	n/a	n/a	n/a	n/a

A list of sources used to substantiate salary disclosures is available from the school. To obtain this information, please contact a local student support advisor.

Student's Initials:\_\_\_\_\_Date: \_\_\_\_\_

#### Initial only after you have had sufficient time to read and understand the information.

#### Cost of Educational Program

Total charges for the program for students completing on time in 2017: \$31,897 Total charges may be higher for students that do not complete on time.

Total charges for the program for students completing on time in 2018: \$32,507 Total charges may be higher for students that do not complete on time.

Student's Initials: \_\_\_\_\_ Date: \_\_\_\_\_



# **Federal Student Loan Debt**

Calendar Year(s)	Most recent three year cohort default rate, as reported by the United States Department of Education. <sup>1</sup>	The percentage of enrolled students in 2017/18 receiving federal student loans to pay for this program.	The percentage of graduates in 2017/18 who took out federal student loans to pay for this program.	The average amount of federal student loan debt of 2017/18 graduates who took out federal student loans at this
				institution.
2017	11.2%	0%	n/a	n/a

<sup>1</sup>The percentage of students who defaulted on their federal student loans is called the Cohort Default Rate (CDR). It shows the percentage of this school's students who were more than 270 days (9 months) behind on their federal student loans within three years of when the first payment was due. This is the most recent CDR reported by the U.S. Department of Education.

Student's Initials: \_\_\_\_\_ Date:



This fact sheet is filed with the Bureau for Private Postsecondary Education. Regardless of any information you may have relating to completion rates, placement rates, starting salaries, or license exam passage rates, this fact sheet contains the information as calculated pursuant to state law.

Any questions a student may have regarding this fact sheet that have not been satisfactorily answered by the institution may be directed to the Bureau for Private Postsecondary Education at 2535 Capitol Oaks Drive, Suite 400, Sacramento, CA 95833, www.bppe.ca.gov, toll-free telephone number (888) 370-7589 or by fax (916) 263-1897.

My signature below certifies that I have read and understand this School Performance Fact Sheet. The School Performance Fact Sheet was reviewed and discussed with a school official prior to signing an enrollment agreement.

Student's Name (print)

**Student's Signature** 

Date

**Advisor's Signature** 

Date



### **Definitions**

- "Number of Students Who Began the Program" means the number of students who began a program who were scheduled to complete the program within 100% of the published program length within the reporting calendar year and excludes all students who cancelled during the cancellation period.
- "Students Available for Graduation" is the number of students who began the program minus the number of students who have died, been incarcerated, or been called to active military duty.
- "Number of On-time Graduates" is the number of students who completed the program within 100% of the published program length within the reporting calendar year.
- "On-time Completion Rate" is the number of on-time graduates divided by the number of students available for graduation.
- "150% Graduates" is the number of students who completed the program within 150% of the program length (includes on-time graduates).
- "150% Completion Rate" is the number of students who completed the program in the reported calendar year within 150% of the published program length, including on-time graduates, divided by the number of students available for graduation.
- "Graduates Available for Employment" means the number of graduates minus the number of graduates unavailable for employment.
- "Graduates Unavailable for Employment" means the graduates who, after graduation, die, become incarcerated, are called to active military duty, are international students that leave the United States or do not have a visa allowing employment in the United States, or are continuing their education in an accredited or bureau-approved postsecondary institution.
- "Graduates Employed in the Field" means graduates who beginning within six months after a student completes the applicable educational program are gainfully employed, whose employment has been reported, and for whom the institution has documented verification of employment. For occupations for which the state requires passing an examination, the six month period begins after the announcement of the examination results for the first examination available after a student completes an applicable educational program.



- "Placement Rate Employed in the Field" is calculated by dividing the number of graduates gainfully employed in the field by the number of graduates available for employment.
- "Number of Graduates Taking Exam" is the number of graduates who took the first available exam in the reported calendar year.
- "First Available Exam Date" is the date for the first available exam after a student completed a program.
- "Passage Rate" is calculated by dividing the number of graduates who passed the exam by the number of graduates who took the reported licensing exam.
- "Number Who Passed First Available Exam" is the number of graduates who took and passed the first available licensing exam after completing the program.
- "Salary" is as reported by graduate or graduate's employer.
- "No Salary Information Reported" is the number of graduates for whom, after making reasonable attempts, the school was not able to obtain salary information.
- "n/a" indicates that information is not available because either the program is too new or the information is not applicable to the program.



# STATE OF CALIFORNIA STUDENT'S RIGHT TO CANCEL

# A signed and dated copy of right to cancel must be attached to the enrollment agreement/graduate registration form of every California resident enrolling at DeVry University.

The Bureau for Private Postsecondary Education (BPPE) requires a full refund will be made to any student who cancels the enrollment agreement and obtains a refund of charges paid through attendance at the first class session, or the seventh day after enrollment, whichever is later.

DeVry's California Buyer's Right to Cancel policy allows students to cancel their enrollment agreement at any time prior to midnight of the tenth business day after signing an enrollment agreement, or through attendance at the first class session, whichever is later, for a return of all monies paid. The application fee will be refunded within 10 business days. To cancel enrollment, submit a signed and dated notice stating the applicant no longer wishes to enroll with the applicant's name and address (required to process the cancellation) to:

#### By mail:

DeVry University 1200 East Diehl Road Naperville, IL 60563 Attn: Customer Service

**By fax:** 630-574-1968

By email: DVUApplicationCancellations@devry.edu

My signature below certifies that I have read and understand the information contained in the California Student's Right to Cancel and that I have received an exact copy.

Student's Name (print)	Student's Signature	Date	
Advisor's Signature	Date		



2 years with full-time enrollment2160 Lundy Ave., Ste. 250San Jose, CA 95131408-571-3760

www.devry.edu

# SCHOOL PERFORMANCE FACT SHEET: Calendar years 2017 & 2018

**On-Time Completion Rates (Graduation Rates)** (includes data for the two calendar years prior to reporting)

Calendar Year	Number of Students Who Began The Program	Students Available for Graduation	Number of On- Time Graduates	On-Time Completion Rate
2017	n/a	n/a	n/a	n/a
2018	n/a	n/a	n/a	n/a

Student's Initials:\_\_\_\_\_Date: \_\_\_\_

Initial only after you have had sufficient time to read and understand the information.

This program is new. Therefore, the number of students who graduate, the number of students who are placed, or the starting salary you can earn after finishing the educational program are unknown at this time. Information regarding general salary and placement statistics may be available from government sources or from the institution, but is not equivalent to actual performance data.

This program was approved by the Bureau on	5/6/2019
Two full years of data for this program will be available as of	12/1/2023



#### Job Placement Rates (includes data for the two calendar years prior to reporting)

Calendar Year	Number of Students Who Began Program	Number of Graduates	Graduates Available for Employment	Graduates Employed in the Field	Placement Rate % Employed in the Field
2017	n/a	n/a	n/a	n/a	n/a
2018	n/a	n/a	n/a	n/a	n/a

You may obtain from the institution a list of the employment positions determined to be in the field for which a student received education and training. For undergraduate programs, this information is found within the academic catalog accessible at <a href="https://www.devry.edu/d/US">https://www.devry.edu/d/US</a> Catalog.pdf. For graduate programs, this information is found within the academic catalog accessible at <a href="https://www.devry.edu/d/US">https://www.devry.edu/d/US</a> Catalog.pdf. For graduate programs, this information is found within the academic catalog accessible at <a href="https://www.devry.edu/d/US">https://www.devry.edu/d/US</a> Catalog.pdf.

#### **<u>Gainfully Employed Categories</u>** (includes data for the two calendar years prior to reporting)

Calendar Year	Graduates Employed in the Field 20-29 Hours per WeekGraduates Employed in the Field at Least 30 Hours Per Week		Total Graduates Employed in the Field	
2017	n/a	n/a	n/a	
2018	n/a	n/a	n/a	

#### Part-Time vs. Full-Time Employment

# Single Position vs. Concurrent Aggregated Position

Calendar Year	Graduates Employed in the Field in a Single Position	Graduates Employed in the Field in Concurrent Aggregated Positions	Total Graduates Employed in the Field
2017	n/a	n/a	n/a
2018	n/a	n/a	n/a



# Self-Employed / Freelance Positions

Calendar Year	Graduates Employed who are Self-Employed or Working Freelance	Total Graduates Employed in the Field	
2017	n/a	n/a	
2018	n/a	n/a	

# **Institutional Employment**

Calendar Year	Graduates Employed in the Field who are Employed by the Institution, an Employer owned by the Institution, or an employer who Shares Ownership with the Institution.	Total Graduates Employed in the Field
2017	n/a	n/a
2018	n/a	n/a

Student's Initials: \_\_\_\_\_ Date: \_\_\_\_

Initial only after you have had sufficient time to read and understand the information.

# License Examination Passage Rates (includes data for the two calendar years prior to reporting)

This program does not prepare students for a state licensure examination or this information is not available.

Calendar Year	Number of Graduates	Number of Students Taking Exam	Number Who Passed Exam	Number Who Failed Exam	Passage Rate
2017	n/a	n/a	n/a	n/a	n/a
2018	n/a	n/a	n/a	n/a	n/a

Student's Initials: \_\_\_\_\_ Date: \_\_\_\_\_



#### Salary and Wage Information (includes data for the two calendar years prior to reporting)

Calendar Year	Graduates Available for Employment	Graduates Employed in Field	No Salary Information Reported	
2017	n/a	n/a	n/a	
2018	n/a	n/a	n/a	

#### Annual Salary and Wages Reported for Graduates Employed in the Field

Calendar Year	\$1 - \$20,000	\$20,001 - \$25,000	\$25,001 - \$30,000	\$30,001 - \$35,000	\$35,001 - \$40,000	\$40,001 - \$45,000	\$45,001 - \$50,000
2017	n/a	n/a	n/a	n/a	n/a	n/a	n/a
2018	n/a	n/a	n/a	n/a	n/a	n/a	n/a

Calendar Year	\$50,001 - \$55,000	\$55,001 - \$60,000	\$60,001 - \$65,000	\$65,001 - \$70,000	\$70,001 - \$75,000	\$75,000 and Over
2017	n/a	n/a	n/a	n/a	n/a	n/a
2018	n/a	n/a	n/a	n/a	n/a	n/a

A list of sources used to substantiate salary disclosures is available from the school. To obtain this information, please contact a local student support advisor.

Student's Initials:\_\_\_\_\_Date: \_\_\_\_\_

#### Initial only after you have had sufficient time to read and understand the information.

#### Cost of Educational Program

Total charges for the program for students completing on time in 2017: n/a Total charges may be higher for students that do not complete on time.

Total charges for the program for students completing on time in 2018: \$34,100 Total charges may be higher for students that do not complete on time.

Student's Initials: \_\_\_\_\_ Date: \_\_\_\_\_



# **Federal Student Loan Debt**

Calendar Year(s)	Most recent three year cohort default rate, as reported by the United States Department of Education. <sup>1</sup>	The percentage of enrolled students in 2017/18 receiving federal student loans to pay for this program.	The percentage of graduates in 2017/18 who took out federal student loans to pay for this program.	The average amount of federal student loan debt of 2017/18 graduates who took out federal student loans at this
				institution.
2017	11.2%	0%	n/a	n/a

<sup>1</sup>The percentage of students who defaulted on their federal student loans is called the Cohort Default Rate (CDR). It shows the percentage of this school's students who were more than 270 days (9 months) behind on their federal student loans within three years of when the first payment was due. This is the most recent CDR reported by the U.S. Department of Education.

Student's Initials: \_\_\_\_\_ Date:



This fact sheet is filed with the Bureau for Private Postsecondary Education. Regardless of any information you may have relating to completion rates, placement rates, starting salaries, or license exam passage rates, this fact sheet contains the information as calculated pursuant to state law.

Any questions a student may have regarding this fact sheet that have not been satisfactorily answered by the institution may be directed to the Bureau for Private Postsecondary Education at 2535 Capitol Oaks Drive, Suite 400, Sacramento, CA 95833, www.bppe.ca.gov, toll-free telephone number (888) 370-7589 or by fax (916) 263-1897.

My signature below certifies that I have read and understand this School Performance Fact Sheet. The School Performance Fact Sheet was reviewed and discussed with a school official prior to signing an enrollment agreement.

Student's Name (print)

**Student's Signature** 

Date

**Advisor's Signature** 

Date



### **Definitions**

- "Number of Students Who Began the Program" means the number of students who began a program who were scheduled to complete the program within 100% of the published program length within the reporting calendar year and excludes all students who cancelled during the cancellation period.
- "Students Available for Graduation" is the number of students who began the program minus the number of students who have died, been incarcerated, or been called to active military duty.
- "Number of On-time Graduates" is the number of students who completed the program within 100% of the published program length within the reporting calendar year.
- "On-time Completion Rate" is the number of on-time graduates divided by the number of students available for graduation.
- "150% Graduates" is the number of students who completed the program within 150% of the program length (includes on-time graduates).
- "150% Completion Rate" is the number of students who completed the program in the reported calendar year within 150% of the published program length, including on-time graduates, divided by the number of students available for graduation.
- "Graduates Available for Employment" means the number of graduates minus the number of graduates unavailable for employment.
- "Graduates Unavailable for Employment" means the graduates who, after graduation, die, become incarcerated, are called to active military duty, are international students that leave the United States or do not have a visa allowing employment in the United States, or are continuing their education in an accredited or bureau-approved postsecondary institution.
- "Graduates Employed in the Field" means graduates who beginning within six months after a student completes the applicable educational program are gainfully employed, whose employment has been reported, and for whom the institution has documented verification of employment. For occupations for which the state requires passing an examination, the six month period begins after the announcement of the examination results for the first examination available after a student completes an applicable educational program.



- "Placement Rate Employed in the Field" is calculated by dividing the number of graduates gainfully employed in the field by the number of graduates available for employment.
- "Number of Graduates Taking Exam" is the number of graduates who took the first available exam in the reported calendar year.
- "First Available Exam Date" is the date for the first available exam after a student completed a program.
- "Passage Rate" is calculated by dividing the number of graduates who passed the exam by the number of graduates who took the reported licensing exam.
- "Number Who Passed First Available Exam" is the number of graduates who took and passed the first available licensing exam after completing the program.
- "Salary" is as reported by graduate or graduate's employer.
- "No Salary Information Reported" is the number of graduates for whom, after making reasonable attempts, the school was not able to obtain salary information.
- "n/a" indicates that information is not available because either the program is too new or the information is not applicable to the program.



# STATE OF CALIFORNIA STUDENT'S RIGHT TO CANCEL

# A signed and dated copy of right to cancel must be attached to the enrollment agreement/graduate registration form of every California resident enrolling at DeVry University.

The Bureau for Private Postsecondary Education (BPPE) requires a full refund will be made to any student who cancels the enrollment agreement and obtains a refund of charges paid through attendance at the first class session, or the seventh day after enrollment, whichever is later.

DeVry's California Buyer's Right to Cancel policy allows students to cancel their enrollment agreement at any time prior to midnight of the tenth business day after signing an enrollment agreement, or through attendance at the first class session, whichever is later, for a return of all monies paid. The application fee will be refunded within 10 business days. To cancel enrollment, submit a signed and dated notice stating the applicant no longer wishes to enroll with the applicant's name and address (required to process the cancellation) to:

#### By mail:

DeVry University 1200 East Diehl Road Naperville, IL 60563 Attn: Customer Service

**By fax:** 630-574-1968

By email: DVUApplicationCancellations@devry.edu

My signature below certifies that I have read and understand the information contained in the California Student's Right to Cancel and that I have received an exact copy.

Student's Name (print)	Student's Signature	Date	
Advisor's Signature	Date		



Bachelor of Science in Business Administration

4 years with full-time enrollment 2160 Lundy Ave., Ste. 250 San Jose, CA 95131 408-571-3760

www.devry.edu

# SCHOOL PERFORMANCE FACT SHEET: Calendar years 2017 & 2018

**On-Time Completion Rates (Graduation Rates)** (includes data for the two calendar years prior to reporting)

Calendar Year	Number of Students Who Began The Program	Students Available for Graduation	Number of On- Time Graduates	On-Time Completion Rate
2017	59	59	8	14%
2018	73	73	10	14%

Student's Initials: \_\_\_\_\_Date: \_\_\_\_





Calendar Year	Number of Students Who Began Program	Number of Graduates	Graduates Available for Employment	Graduates Employed in the Field	Placement Rate % Employed in the Field
2017	59	8	8	0	0%
2018	73	10	10	0	0%

You may obtain from the institution a list of the employment positions determined to be in the field for which a student received education and training. For undergraduate programs, this information is found within the academic catalog accessible at <u>https://www.devry.edu/d/US\_Catalog.pdf</u>. For graduate programs, this information is found within the academic catalog accessible at <u>https://www.devry.edu/d/US\_Catalog.pdf</u>.

### <u>Gainfully Employed Categories (includes data for the two calendar years prior to reporting)</u>

Calendar Year	Graduates Employed in the Field 20-29 Hours per Week	Graduates Employed in the Field at Least 30 Hours Per Week	Total Graduates Employed in the Field
2017	0	0	0
2018	0	0	0

Part-Time vs. Full-Time Employment

# Single Position vs. Concurrent Aggregated Position

Calendar Year	Graduates Employed in the Field in a Single Position	Graduates Employed in the Field in Concurrent Aggregated Positions	Total Graduates Employed in the Field
2017	0	0	0
2018	0	0	0



www.devry.edu

# Self-Employed / Freelance Positions

Calendar Year	Graduates Employed who are Self-Employed or Working Freelance	Total Graduates Employed in the Field
2017	0	0
2018	0	0

# **Institutional Employment**

Calendar Year	Graduates Employed in the Field who are Employed by the Institution, an Employer owned by the Institution, or an employer who Shares Ownership with the Institution.	Total Graduates Employed in the Field
2017	0	0
2018	0	0

Student's Initials: \_\_\_\_\_ Date: \_\_\_\_

Initial only after you have had sufficient time to read and understand the information.

# License Examination Passage Rates (includes data for the two calendar years prior to reporting)

This program does not prepare students for a state licensure examination or this information is not available.

Calendar Year	Number of Graduates	Number of Students Taking Exam	Number Who Passed Exam	Number Who Failed Exam	Passage Rate
2017	n/a	n/a	n/a	n/a	n/a
2018	n/a	n/a	n/a	n/a	n/a

Student's Initials: \_\_\_\_\_ Date: \_\_\_\_\_



#### Salary and Wage Information (includes data for the two calendar years prior to reporting)

Calendar Year	Graduates Available for Employment	Graduates Employed in Field	No Salary Information Reported
2017	8	0	0
2018	10	0	0

#### Annual Salary and Wages Reported for Graduates Employed in the Field

Calendar Year	\$1 - \$20,000	\$20,001 - \$25,000	\$25,001 - \$30,000	\$30,001 - \$35,000	\$35,001 - \$40,000	\$40,001 - \$45,000	\$45,001 - \$50,000
2017	0	0	0	0	0	0	0
2018	0	0	0	0	0	0	0

Calendar Year	\$50,001 - \$55,000	\$55,001 - \$60,000	\$60,001 - \$65,000	\$65,001 - \$70,000	\$70,001 - \$75,000	\$75,000 and Over
2017	0	0	0	0	0	0
2018	0	0	0	0	0	0

A list of sources used to substantiate salary disclosures is available from the school. To obtain this information, please contact a local student support advisor.

Student's Initials:\_\_\_\_\_Date: \_\_\_\_\_

#### Initial only after you have had sufficient time to read and understand the information.

#### Cost of Educational Program

Total charges for the program for students completing on time in 2017: \$79,546 Total charges may be higher for students that do not complete on time.

Total charges for the program for students completing on time in 2018: \$79,706 Total charges may be higher for students that do not complete on time.

Student's Initials: \_\_\_\_\_ Date: \_\_\_\_\_



# **Federal Student Loan Debt**

Calendar Year(s)	Most recent three year cohort default rate, as reported by the United States Department of Education. <sup>1</sup>	The percentage of enrolled students in 2017/18 receiving federal student loans to pay for this program.	The percentage of graduates in 2017/18 who took out federal student loans to pay for this program.	The average amount of federal student loan debt of 2017/18 graduates who took out federal student loans at this institution.
2017	11.2%	72%	100%	\$42,084
2018	9.9%	48%	50%	\$39,227

<sup>1</sup>The percentage of students who defaulted on their federal student loans is called the Cohort Default Rate (CDR). It shows the percentage of this school's students who were more than 270 days (9 months) behind on their federal student loans within three years of when the first payment was due. This is the most recent CDR reported by the U.S. Department of Education.

Student's Initials: \_\_\_\_\_ Date:



This fact sheet is filed with the Bureau for Private Postsecondary Education. Regardless of any information you may have relating to completion rates, placement rates, starting salaries, or license exam passage rates, this fact sheet contains the information as calculated pursuant to state law.

Any questions a student may have regarding this fact sheet that have not been satisfactorily answered by the institution may be directed to the Bureau for Private Postsecondary Education at 2535 Capitol Oaks Drive, Suite 400, Sacramento, CA 95833, www.bppe.ca.gov, toll-free telephone number (888) 370-7589 or by fax (916) 263-1897.

My signature below certifies that I have read and understand this School Performance Fact Sheet. The School Performance Fact Sheet was reviewed and discussed with a school official prior to signing an enrollment agreement.

Student's Name (print)

**Student's Signature** 

Date

**Advisor's Signature** 

Date



### **Definitions**

- "Number of Students Who Began the Program" means the number of students who began a program who were scheduled to complete the program within 100% of the published program length within the reporting calendar year and excludes all students who cancelled during the cancellation period.
- "Students Available for Graduation" is the number of students who began the program minus the number of students who have died, been incarcerated, or been called to active military duty.
- "Number of On-time Graduates" is the number of students who completed the program within 100% of the published program length within the reporting calendar year.
- "On-time Completion Rate" is the number of on-time graduates divided by the number of students available for graduation.
- "150% Graduates" is the number of students who completed the program within 150% of the program length (includes on-time graduates).
- "150% Completion Rate" is the number of students who completed the program in the reported calendar year within 150% of the published program length, including on-time graduates, divided by the number of students available for graduation.
- "Graduates Available for Employment" means the number of graduates minus the number of graduates unavailable for employment.
- "Graduates Unavailable for Employment" means the graduates who, after graduation, die, become incarcerated, are called to active military duty, are international students that leave the United States or do not have a visa allowing employment in the United States, or are continuing their education in an accredited or bureau-approved postsecondary institution.
- "Graduates Employed in the Field" means graduates who beginning within six months after a student completes the applicable educational program are gainfully employed, whose employment has been reported, and for whom the institution has documented verification of employment. For occupations for which the state requires passing an examination, the six month period begins after the announcement of the examination results for the first examination available after a student completes an applicable educational program.



- "Placement Rate Employed in the Field" is calculated by dividing the number of graduates gainfully employed in the field by the number of graduates available for employment.
- "Number of Graduates Taking Exam" is the number of graduates who took the first available exam in the reported calendar year.
- "First Available Exam Date" is the date for the first available exam after a student completed a program.
- "Passage Rate" is calculated by dividing the number of graduates who passed the exam by the number of graduates who took the reported licensing exam.
- "Number Who Passed First Available Exam" is the number of graduates who took and passed the first available licensing exam after completing the program.
- "Salary" is as reported by graduate or graduate's employer.
- "No Salary Information Reported" is the number of graduates for whom, after making reasonable attempts, the school was not able to obtain salary information.
- "n/a" indicates that information is not available because either the program is too new or the information is not applicable to the program.



# STATE OF CALIFORNIA STUDENT'S RIGHT TO CANCEL

# A signed and dated copy of right to cancel must be attached to the enrollment agreement/graduate registration form of every California resident enrolling at DeVry University.

The Bureau for Private Postsecondary Education (BPPE) requires a full refund will be made to any student who cancels the enrollment agreement and obtains a refund of charges paid through attendance at the first class session, or the seventh day after enrollment, whichever is later.

DeVry's California Buyer's Right to Cancel policy allows students to cancel their enrollment agreement at any time prior to midnight of the tenth business day after signing an enrollment agreement, or through attendance at the first class session, whichever is later, for a return of all monies paid. The application fee will be refunded within 10 business days. To cancel enrollment, submit a signed and dated notice stating the applicant no longer wishes to enroll with the applicant's name and address (required to process the cancellation) to:

#### By mail:

DeVry University 1200 East Diehl Road Naperville, IL 60563 Attn: Customer Service

**By fax:** 630-574-1968

By email: DVUApplicationCancellations@devry.edu

My signature below certifies that I have read and understand the information contained in the California Student's Right to Cancel and that I have received an exact copy.

Student's Name (print)	Student's Signature	Date	
Advisor's Signature	Date		



Bachelor of Science in Management

4 years with full-time enrollment 2160 Lundy Ave., Ste. 250 San Jose, CA 95131 408-571-3760

www.devry.edu

# SCHOOL PERFORMANCE FACT SHEET: Calendar years 2017 & 2018

**On-Time Completion Rates (Graduation Rates)** (includes data for the two calendar years prior to reporting)

Calendar Year	Number of Students Who Began The Program	Students Available for Graduation	Number of On- Time Graduates	On-Time Completion Rate
2017	5	5	2	40%
2018	2	2	0	0%

Student's Initials:\_\_\_\_\_Date: \_\_\_\_



www.devry.edu

#### Job Placement Rates (includes data for the two calendar years prior to reporting)

Calendar Year	Number of Students Who Began Program	Number of Graduates	Graduates Available for Employment	Graduates Employed in the Field	Placement Rate % Employed in the Field
2017	5	2	2	0	0%
2018	2	0	0	0	0%

You may obtain from the institution a list of the employment positions determined to be in the field for which a student received education and training. For undergraduate programs, this information is found within the academic catalog accessible at <a href="https://www.devry.edu/d/US">https://www.devry.edu/d/US</a> Catalog.pdf. For graduate programs, this information is found within the academic catalog accessible at <a href="https://www.devry.edu/d/US">https://www.devry.edu/d/US</a> Catalog.pdf. For graduate programs, this information is found within the academic catalog accessible at <a href="https://www.devry.edu/d/US">https://www.devry.edu/d/US</a> Catalog.pdf.

#### **<u>Gainfully Employed Categories</u>** (includes data for the two calendar years prior to reporting)

Calendar Year	Graduates Employed in the Field 20-29 Hours per Week	Graduates Employed in the Field at Least 30 Hours Per Week	Total Graduates Employed in the Field
2017	0	0	0
2018	0	0	0

#### **Part-Time vs. Full-Time Employment**

# Single Position vs. Concurrent Aggregated Position

Calendar Year	Graduates Employed in the Field in a Single Position	Graduates Employed in the Field in Concurrent Aggregated Positions	Total Graduates Employed in the Field
2017	0	0	0
2018	0	0	0



www.devry.edu

# Self-Employed / Freelance Positions

Calendar Year	Graduates Employed who are Self-Employed or Working Freelance	Total Graduates Employed in the Field
2017	0	0
2018	0	0

# **Institutional Employment**

Calendar Year	Graduates Employed in the Field who are Employed by the Institution, an Employer owned by the Institution, or an employer who Shares Ownership with the Institution.	Total Graduates Employed in the Field
2017	0	0
2018	0	0

Student's Initials: \_\_\_\_\_ Date: \_\_\_\_

Initial only after you have had sufficient time to read and understand the information.

# License Examination Passage Rates (includes data for the two calendar years prior to reporting)

This program does not prepare students for a state licensure examination or this information is not available.

Calendar Year	Number of Graduates	Number of Students Taking Exam	Number Who Passed Exam	Number Who Failed Exam	Passage Rate
2017	n/a	n/a	n/a	n/a	n/a
2018	n/a	n/a	n/a	n/a	n/a

Student's Initials: \_\_\_\_\_ Date: \_\_\_\_\_



#### Salary and Wage Information (includes data for the two calendar years prior to reporting)

Calendar Year	Graduates Available for Employment	Graduates Employed in Field	No Salary Information Reported
2017	2	0	0
2018	0	0	0

#### Annual Salary and Wages Reported for Graduates Employed in the Field

Calendar Year	\$1 - \$20,000	\$20,001 - \$25,000	\$25,001 - \$30,000	\$30,001 - \$35,000	\$35,001 - \$40,000	\$40,001 - \$45,000	\$45,001 - \$50,000
2017	0	0	0	0	0	0	0
2018	0	0	0	0	0	0	0

Calendar Year	\$50,001 - \$55,000	\$55,001 - \$60,000	\$60,001 - \$65,000	\$65,001 - \$70,000	\$70,001 - \$75,000	\$75,000 and Over
2017	0	0	0	0	0	0
2018	0	0	0	0	0	0

A list of sources used to substantiate salary disclosures is available from the school. To obtain this information, please contact a local student support advisor.

Student's Initials:\_\_\_\_\_Date: \_\_\_\_\_

#### Initial only after you have had sufficient time to read and understand the information.

#### Cost of Educational Program

Total charges for the program for students completing on time in 2017: \$63,444 Total charges may be higher for students that do not complete on time.

Total charges for the program for students completing on time in 2018: \$64,824 Total charges may be higher for students that do not complete on time.

Student's Initials: \_\_\_\_\_ Date: \_\_\_\_\_



# **Federal Student Loan Debt**

Calendar Year(s)	Most recent three year cohort default rate, as reported by the United States Department of Education. <sup>1</sup>	The percentage of enrolled students in 2017/18 receiving federal student loans to pay for this program.	The percentage of graduates in 2017/18 who took out federal student loans to pay for this program.	The average amount of federal student loan debt of 2017/18 graduates who took out federal student loans at this institution.
2017	11.2%	100%	0%	\$0
2018	9.9%	40%	100%	\$34,024

<sup>1</sup>The percentage of students who defaulted on their federal student loans is called the Cohort Default Rate (CDR). It shows the percentage of this school's students who were more than 270 days (9 months) behind on their federal student loans within three years of when the first payment was due. This is the most recent CDR reported by the U.S. Department of Education.

Student's Initials: \_\_\_\_\_ Date:



This fact sheet is filed with the Bureau for Private Postsecondary Education. Regardless of any information you may have relating to completion rates, placement rates, starting salaries, or license exam passage rates, this fact sheet contains the information as calculated pursuant to state law.

Any questions a student may have regarding this fact sheet that have not been satisfactorily answered by the institution may be directed to the Bureau for Private Postsecondary Education at 2535 Capitol Oaks Drive, Suite 400, Sacramento, CA 95833, www.bppe.ca.gov, toll-free telephone number (888) 370-7589 or by fax (916) 263-1897.

My signature below certifies that I have read and understand this School Performance Fact Sheet. The School Performance Fact Sheet was reviewed and discussed with a school official prior to signing an enrollment agreement.

Student's Name (print)

**Student's Signature** 

Date

**Advisor's Signature** 

Date



### **Definitions**

- "Number of Students Who Began the Program" means the number of students who began a program who were scheduled to complete the program within 100% of the published program length within the reporting calendar year and excludes all students who cancelled during the cancellation period.
- "Students Available for Graduation" is the number of students who began the program minus the number of students who have died, been incarcerated, or been called to active military duty.
- "Number of On-time Graduates" is the number of students who completed the program within 100% of the published program length within the reporting calendar year.
- "On-time Completion Rate" is the number of on-time graduates divided by the number of students available for graduation.
- "150% Graduates" is the number of students who completed the program within 150% of the program length (includes on-time graduates).
- "150% Completion Rate" is the number of students who completed the program in the reported calendar year within 150% of the published program length, including on-time graduates, divided by the number of students available for graduation.
- "Graduates Available for Employment" means the number of graduates minus the number of graduates unavailable for employment.
- "Graduates Unavailable for Employment" means the graduates who, after graduation, die, become incarcerated, are called to active military duty, are international students that leave the United States or do not have a visa allowing employment in the United States, or are continuing their education in an accredited or bureau-approved postsecondary institution.
- "Graduates Employed in the Field" means graduates who beginning within six months after a student completes the applicable educational program are gainfully employed, whose employment has been reported, and for whom the institution has documented verification of employment. For occupations for which the state requires passing an examination, the six month period begins after the announcement of the examination results for the first examination available after a student completes an applicable educational program.



- "Placement Rate Employed in the Field" is calculated by dividing the number of graduates gainfully employed in the field by the number of graduates available for employment.
- "Number of Graduates Taking Exam" is the number of graduates who took the first available exam in the reported calendar year.
- "First Available Exam Date" is the date for the first available exam after a student completed a program.
- "Passage Rate" is calculated by dividing the number of graduates who passed the exam by the number of graduates who took the reported licensing exam.
- "Number Who Passed First Available Exam" is the number of graduates who took and passed the first available licensing exam after completing the program.
- "Salary" is as reported by graduate or graduate's employer.
- "No Salary Information Reported" is the number of graduates for whom, after making reasonable attempts, the school was not able to obtain salary information.
- "n/a" indicates that information is not available because either the program is too new or the information is not applicable to the program.



# STATE OF CALIFORNIA STUDENT'S RIGHT TO CANCEL

# A signed and dated copy of right to cancel must be attached to the enrollment agreement/graduate registration form of every California resident enrolling at DeVry University.

The Bureau for Private Postsecondary Education (BPPE) requires a full refund will be made to any student who cancels the enrollment agreement and obtains a refund of charges paid through attendance at the first class session, or the seventh day after enrollment, whichever is later.

DeVry's California Buyer's Right to Cancel policy allows students to cancel their enrollment agreement at any time prior to midnight of the tenth business day after signing an enrollment agreement, or through attendance at the first class session, whichever is later, for a return of all monies paid. The application fee will be refunded within 10 business days. To cancel enrollment, submit a signed and dated notice stating the applicant no longer wishes to enroll with the applicant's name and address (required to process the cancellation) to:

#### By mail:

DeVry University 1200 East Diehl Road Naperville, IL 60563 Attn: Customer Service

**By fax:** 630-574-1968

By email: DVUApplicationCancellations@devry.edu

My signature below certifies that I have read and understand the information contained in the California Student's Right to Cancel and that I have received an exact copy.

Student's Name (print)	Student's Signature	Date	
Advisor's Signature	Date		



Bachelor of Science in Technical Management

4 years with full-time enrollment 2160 Lundy Ave., Ste. 250 San Jose, CA 95131 408-571-3760

www.devry.edu

# SCHOOL PERFORMANCE FACT SHEET: Calendar years 2017 & 2018

**On-Time Completion Rates (Graduation Rates)** (includes data for the two calendar years prior to reporting)

Calendar Year	Number of Students Who Began The Program	Students Available for Graduation	Number of On- Time Graduates	On-Time Completion Rate
2017	80	80	31	39%
2018	103	103	43	42%

Student's Initials: \_\_\_\_\_Date: \_\_\_\_



Calendar Year	Number of Students Who Began Program	Number of Graduates	Graduates Available for Employment	Graduates Employed in the Field	Placement Rate % Employed in the Field
2017	80	31	31	0	0%
2018	103	43	43	0	0%

Job Placement Rates (includes data for the two calendar years prior to reporting)

You may obtain from the institution a list of the employment positions determined to be in the field for which a student received education and training. For undergraduate programs, this information is found within the academic catalog accessible at <a href="https://www.devry.edu/d/US">https://www.devry.edu/d/US</a> Catalog.pdf. For graduate programs, this information is found within the academic catalog accessible at <a href="https://www.devry.edu/d/US">https://www.devry.edu/d/US</a> Catalog.pdf. For graduate programs, this information is found within the academic catalog accessible at <a href="https://www.devry.edu/d/US">https://www.devry.edu/d/US</a> Catalog.pdf.

#### <u>Gainfully Employed Categories (includes data for the two calendar years prior to reporting)</u>

Calendar Year	Graduates Employed in the Field 20-29 Hours per Week	Graduates Employed in the Field at Least 30 Hours Per Week	Total Graduates Employed in the Field
2017	0	0	0
2018	0	0	0

Part-Time vs. Full-Time Employment

# Single Position vs. Concurrent Aggregated Position

Calendar Year	Graduates Employed in the Field in a Single Position	Graduates Employed in the Field in Concurrent Aggregated Positions	Total Graduates Employed in the Field
2017	0	0	0
2018	0	0	0



www.devry.edu

# Self-Employed / Freelance Positions

Calendar Year	Graduates Employed who are Self-Employed or Working Freelance	Total Graduates Employed in the Field
2017	0	0
2018	0	0

# **Institutional Employment**

Calendar Year	Graduates Employed in the Field who are Employed by the Institution, an Employer owned by the Institution, or an employer who Shares Ownership with the Institution.	Total Graduates Employed in the Field
2017	0	0
2018	0	0

Student's Initials: \_\_\_\_\_ Date: \_\_\_\_

Initial only after you have had sufficient time to read and understand the information.

# License Examination Passage Rates (includes data for the two calendar years prior to reporting)

This program does not prepare students for a state licensure examination or this information is not available.

Calendar Year	Number of Graduates	Number of Students Taking Exam	Number Who Passed Exam	Number Who Failed Exam	Passage Rate
2017	n/a	n/a	n/a	n/a	n/a
2018	n/a	n/a	n/a	n/a	n/a

Student's Initials: \_\_\_\_\_ Date: \_\_\_\_\_



#### Salary and Wage Information (includes data for the two calendar years prior to reporting)

Calendar Year	Graduates Available for Employment	Graduates Employed in Field	No Salary Information Reported
2017	31	0	0
2018	43	0	0

#### Annual Salary and Wages Reported for Graduates Employed in the Field

Calendar Year	\$1 - \$20,000	\$20,001 - \$25,000	\$25,001 - \$30,000	\$30,001 - \$35,000	\$35,001 - \$40,000	\$40,001 - \$45,000	\$45,001 - \$50,000
2017	0	0	0	0	0	0	0
2018	0	0	0	0	0	0	0

Calendar Year	\$50,001 - \$55,000	\$55,001 - \$60,000	\$60,001 - \$65,000	\$65,001 - \$70,000	\$70,001 - \$75,000	\$75,000 and Over
2017	0	0	0	0	0	0
2018	0	0	0	0	0	0

A list of sources used to substantiate salary disclosures is available from the school. To obtain this information, please contact a local student support advisor.

Student's Initials:\_\_\_\_\_Date: \_\_\_\_\_

#### Initial only after you have had sufficient time to read and understand the information.

#### Cost of Educational Program

Total charges for the program for students completing on time in 2017: \$63,444 Total charges may be higher for students that do not complete on time.

Total charges for the program for students completing on time in 2018: \$64,824 Total charges may be higher for students that do not complete on time.

Student's Initials: \_\_\_\_\_ Date: \_\_\_\_\_



# **Federal Student Loan Debt**

Calendar Year(s)	Most recent three year cohort default rate, as reported by the United States Department of Education. <sup>1</sup>	The percentage of enrolled students in 2017/18 receiving federal student loans to pay for this program.	The percentage of graduates in 2017/18 who took out federal student loans to pay for this program.	The average amount of federal student loan debt of 2017/18 graduates who took out federal student loans at this institution.
2017	11.2%	69%	67%	\$26,992
2018	9.9%	43%	85%	\$28,634

<sup>1</sup>The percentage of students who defaulted on their federal student loans is called the Cohort Default Rate (CDR). It shows the percentage of this school's students who were more than 270 days (9 months) behind on their federal student loans within three years of when the first payment was due. This is the most recent CDR reported by the U.S. Department of Education.

Student's Initials: \_\_\_\_\_ Date:



This fact sheet is filed with the Bureau for Private Postsecondary Education. Regardless of any information you may have relating to completion rates, placement rates, starting salaries, or license exam passage rates, this fact sheet contains the information as calculated pursuant to state law.

Any questions a student may have regarding this fact sheet that have not been satisfactorily answered by the institution may be directed to the Bureau for Private Postsecondary Education at 2535 Capitol Oaks Drive, Suite 400, Sacramento, CA 95833, www.bppe.ca.gov, toll-free telephone number (888) 370-7589 or by fax (916) 263-1897.

My signature below certifies that I have read and understand this School Performance Fact Sheet. The School Performance Fact Sheet was reviewed and discussed with a school official prior to signing an enrollment agreement.

Student's Name (print)

**Student's Signature** 

Date

**Advisor's Signature** 

Date



### **Definitions**

- "Number of Students Who Began the Program" means the number of students who began a program who were scheduled to complete the program within 100% of the published program length within the reporting calendar year and excludes all students who cancelled during the cancellation period.
- "Students Available for Graduation" is the number of students who began the program minus the number of students who have died, been incarcerated, or been called to active military duty.
- "Number of On-time Graduates" is the number of students who completed the program within 100% of the published program length within the reporting calendar year.
- "On-time Completion Rate" is the number of on-time graduates divided by the number of students available for graduation.
- "150% Graduates" is the number of students who completed the program within 150% of the program length (includes on-time graduates).
- "150% Completion Rate" is the number of students who completed the program in the reported calendar year within 150% of the published program length, including on-time graduates, divided by the number of students available for graduation.
- "Graduates Available for Employment" means the number of graduates minus the number of graduates unavailable for employment.
- "Graduates Unavailable for Employment" means the graduates who, after graduation, die, become incarcerated, are called to active military duty, are international students that leave the United States or do not have a visa allowing employment in the United States, or are continuing their education in an accredited or bureau-approved postsecondary institution.
- "Graduates Employed in the Field" means graduates who beginning within six months after a student completes the applicable educational program are gainfully employed, whose employment has been reported, and for whom the institution has documented verification of employment. For occupations for which the state requires passing an examination, the six month period begins after the announcement of the examination results for the first examination available after a student completes an applicable educational program.



- "Placement Rate Employed in the Field" is calculated by dividing the number of graduates gainfully employed in the field by the number of graduates available for employment.
- "Number of Graduates Taking Exam" is the number of graduates who took the first available exam in the reported calendar year.
- "First Available Exam Date" is the date for the first available exam after a student completed a program.
- "Passage Rate" is calculated by dividing the number of graduates who passed the exam by the number of graduates who took the reported licensing exam.
- "Number Who Passed First Available Exam" is the number of graduates who took and passed the first available licensing exam after completing the program.
- "Salary" is as reported by graduate or graduate's employer.
- "No Salary Information Reported" is the number of graduates for whom, after making reasonable attempts, the school was not able to obtain salary information.
- "n/a" indicates that information is not available because either the program is too new or the information is not applicable to the program.



# STATE OF CALIFORNIA STUDENT'S RIGHT TO CANCEL

# A signed and dated copy of right to cancel must be attached to the enrollment agreement/graduate registration form of every California resident enrolling at DeVry University.

The Bureau for Private Postsecondary Education (BPPE) requires a full refund will be made to any student who cancels the enrollment agreement and obtains a refund of charges paid through attendance at the first class session, or the seventh day after enrollment, whichever is later.

DeVry's California Buyer's Right to Cancel policy allows students to cancel their enrollment agreement at any time prior to midnight of the tenth business day after signing an enrollment agreement, or through attendance at the first class session, whichever is later, for a return of all monies paid. The application fee will be refunded within 10 business days. To cancel enrollment, submit a signed and dated notice stating the applicant no longer wishes to enroll with the applicant's name and address (required to process the cancellation) to:

#### By mail:

DeVry University 1200 East Diehl Road Naperville, IL 60563 Attn: Customer Service

**By fax:** 630-574-1968

By email: DVUApplicationCancellations@devry.edu

My signature below certifies that I have read and understand the information contained in the California Student's Right to Cancel and that I have received an exact copy.

Student's Name (print)	Student's Signature	Date	
Advisor's Signature	Date		



Bachelor of Science in Computer Information Systems

4 years with full-time enrollment 2160 Lundy Ave., Ste. 250 San Jose, CA 95131 408-571-3760

www.devry.edu

# SCHOOL PERFORMANCE FACT SHEET: Calendar years 2017 & 2018

**On-Time Completion Rates (Graduation Rates)** (includes data for the two calendar years prior to reporting)

Calendar Year	Number of Students Who Began The Program	Students Available for Graduation	Number of On- Time Graduates	On-Time Completion Rate
2017	8	8	2	25%
2018	12	12	2	17%

Student's Initials: \_\_\_\_\_Date: \_\_\_\_



www.devry.edu

#### Job Placement Rates (includes data for the two calendar years prior to reporting)

Calendar Year	Number of Students Who Began Program	Number of Graduates	Graduates Available for Employment	Graduates Employed in the Field	Placement Rate % Employed in the Field
2017	8	2	2	0	0%
2018	12	2	2	0	0%

You may obtain from the institution a list of the employment positions determined to be in the field for which a student received education and training. For undergraduate programs, this information is found within the academic catalog accessible at <u>https://www.devry.edu/d/US\_Catalog.pdf</u>. For graduate programs, this information is found within the academic catalog accessible at <u>https://www.devry.edu/d/US\_Catalog.pdf</u>.

#### <u>Gainfully Employed Categories (includes data for the two calendar years prior to reporting)</u>

Calendar Year	Graduates Employed in the Field 20-29 Hours per Week	Graduates Employed in the Field at Least 30 Hours Per Week	Total Graduates Employed in the Field
2017	0	0	0
2018	0	0	0

#### Part-Time vs. Full-Time Employment

# Single Position vs. Concurrent Aggregated Position

Calendar Year	Graduates Employed in the Field in a Single Position	Graduates Employed in the Field in Concurrent Aggregated Positions	Total Graduates Employed in the Field
2017	0	0	0
2018	0	0	0



www.devry.edu

# Self-Employed / Freelance Positions

Calendar Year	Graduates Employed who are Self-Employed or Working Freelance	Total Graduates Employed in the Field
2017	0	0
2018	0	0

# **Institutional Employment**

Calendar Year	Graduates Employed in the Field who are Employed by the Institution, an Employer owned by the Institution, or an employer who Shares Ownership with the Institution.	Total Graduates Employed in the Field
2017	0	0
2018	0	0

Student's Initials: \_\_\_\_\_ Date: \_\_\_\_

Initial only after you have had sufficient time to read and understand the information.

# License Examination Passage Rates (includes data for the two calendar years prior to reporting)

This program does not prepare students for a state licensure examination or this information is not available.

Calendar Year	Number of Graduates	Number of Students Taking Exam	Number Who Passed Exam	Number Who Failed Exam	Passage Rate
2017	n/a	n/a	n/a	n/a	n/a
2018	n/a	n/a	n/a	n/a	n/a

Student's Initials: \_\_\_\_\_ Date: \_\_\_\_\_



#### Salary and Wage Information (includes data for the two calendar years prior to reporting)

Calendar Year	Graduates Available for Employment	Graduates Employed in Field	No Salary Information Reported
2017	2	0	0
2018	2	0	0

#### Annual Salary and Wages Reported for Graduates Employed in the Field

Calendar Year	\$1 - \$20,000	\$20,001 - \$25,000	\$25,001 - \$30,000	\$30,001 - \$35,000	\$35,001 - \$40,000	\$40,001 - \$45,000	\$45,001 - \$50,000
2017	0	0	0	0	0	0	0
2018	0	0	0	0	0	0	0

Calendar Year	\$50,001 - \$55,000	\$55,001 - \$60,000	\$60,001 - \$65,000	\$65,001 - \$70,000	\$70,001 - \$75,000	\$75,000 and Over
2017	0	0	0	0	0	0
2018	0	0	0	0	0	0

A list of sources used to substantiate salary disclosures is available from the school. To obtain this information, please contact a local student support advisor.

Student's Initials:\_\_\_\_\_Date: \_\_\_\_\_

#### Initial only after you have had sufficient time to read and understand the information.

#### Cost of Educational Program

Total charges for the program for students completing on time in 2017: \$64,418 Total charges may be higher for students that do not complete on time.

Total charges for the program for students completing on time in 2018: \$65,818 Total charges may be higher for students that do not complete on time.

Student's Initials: \_\_\_\_\_ Date: \_\_\_\_\_



# **Federal Student Loan Debt**

Calendar Year(s)	Most recent three year cohort default rate, as reported by the United States Department of Education. <sup>1</sup>	The percentage of enrolled students in 2017/18 receiving federal student loans to pay for this program.	The percentage of graduates in 2017/18 who took out federal student loans to pay for this program.	The average amount of federal student loan debt of 2017/18 graduates who took out federal student loans at this institution.
2017	11.2%	35%	60%	\$39,511
2018	9.9%	47%	50%	\$24,064

<sup>1</sup>The percentage of students who defaulted on their federal student loans is called the Cohort Default Rate (CDR). It shows the percentage of this school's students who were more than 270 days (9 months) behind on their federal student loans within three years of when the first payment was due. This is the most recent CDR reported by the U.S. Department of Education.

Student's Initials: \_\_\_\_\_ Date:



This fact sheet is filed with the Bureau for Private Postsecondary Education. Regardless of any information you may have relating to completion rates, placement rates, starting salaries, or license exam passage rates, this fact sheet contains the information as calculated pursuant to state law.

Any questions a student may have regarding this fact sheet that have not been satisfactorily answered by the institution may be directed to the Bureau for Private Postsecondary Education at 2535 Capitol Oaks Drive, Suite 400, Sacramento, CA 95833, www.bppe.ca.gov, toll-free telephone number (888) 370-7589 or by fax (916) 263-1897.

My signature below certifies that I have read and understand this School Performance Fact Sheet. The School Performance Fact Sheet was reviewed and discussed with a school official prior to signing an enrollment agreement.

Student's Name (print)

**Student's Signature** 

Date

**Advisor's Signature** 

Date



### **Definitions**

- "Number of Students Who Began the Program" means the number of students who began a program who were scheduled to complete the program within 100% of the published program length within the reporting calendar year and excludes all students who cancelled during the cancellation period.
- "Students Available for Graduation" is the number of students who began the program minus the number of students who have died, been incarcerated, or been called to active military duty.
- "Number of On-time Graduates" is the number of students who completed the program within 100% of the published program length within the reporting calendar year.
- "On-time Completion Rate" is the number of on-time graduates divided by the number of students available for graduation.
- "150% Graduates" is the number of students who completed the program within 150% of the program length (includes on-time graduates).
- "150% Completion Rate" is the number of students who completed the program in the reported calendar year within 150% of the published program length, including on-time graduates, divided by the number of students available for graduation.
- "Graduates Available for Employment" means the number of graduates minus the number of graduates unavailable for employment.
- "Graduates Unavailable for Employment" means the graduates who, after graduation, die, become incarcerated, are called to active military duty, are international students that leave the United States or do not have a visa allowing employment in the United States, or are continuing their education in an accredited or bureau-approved postsecondary institution.
- "Graduates Employed in the Field" means graduates who beginning within six months after a student completes the applicable educational program are gainfully employed, whose employment has been reported, and for whom the institution has documented verification of employment. For occupations for which the state requires passing an examination, the six month period begins after the announcement of the examination results for the first examination available after a student completes an applicable educational program.



- "Placement Rate Employed in the Field" is calculated by dividing the number of graduates gainfully employed in the field by the number of graduates available for employment.
- "Number of Graduates Taking Exam" is the number of graduates who took the first available exam in the reported calendar year.
- "First Available Exam Date" is the date for the first available exam after a student completed a program.
- "Passage Rate" is calculated by dividing the number of graduates who passed the exam by the number of graduates who took the reported licensing exam.
- "Number Who Passed First Available Exam" is the number of graduates who took and passed the first available licensing exam after completing the program.
- "Salary" is as reported by graduate or graduate's employer.
- "No Salary Information Reported" is the number of graduates for whom, after making reasonable attempts, the school was not able to obtain salary information.
- "n/a" indicates that information is not available because either the program is too new or the information is not applicable to the program.



# STATE OF CALIFORNIA STUDENT'S RIGHT TO CANCEL

# A signed and dated copy of right to cancel must be attached to the enrollment agreement/graduate registration form of every California resident enrolling at DeVry University.

The Bureau for Private Postsecondary Education (BPPE) requires a full refund will be made to any student who cancels the enrollment agreement and obtains a refund of charges paid through attendance at the first class session, or the seventh day after enrollment, whichever is later.

DeVry's California Buyer's Right to Cancel policy allows students to cancel their enrollment agreement at any time prior to midnight of the tenth business day after signing an enrollment agreement, or through attendance at the first class session, whichever is later, for a return of all monies paid. The application fee will be refunded within 10 business days. To cancel enrollment, submit a signed and dated notice stating the applicant no longer wishes to enroll with the applicant's name and address (required to process the cancellation) to:

#### By mail:

DeVry University 1200 East Diehl Road Naperville, IL 60563 Attn: Customer Service

**By fax:** 630-574-1968

By email: DVUApplicationCancellations@devry.edu

My signature below certifies that I have read and understand the information contained in the California Student's Right to Cancel and that I have received an exact copy.

Student's Name (print)	Student's Signature	Date	
Advisor's Signature	Date		



Master of Business Administration

4 years with full-time enrollment 2160 Lundy Ave., Ste. 250 San Jose, CA 95131 408-571-3760

www.devry.edu

# SCHOOL PERFORMANCE FACT SHEET: Calendar years 2017 & 2018

**On-Time Completion Rates (Graduation Rates)** (includes data for the two calendar years prior to reporting)

Calendar Year	Number of Students Who Began The Program	Students Available for Graduation	Number of On- Time Graduates	On-Time Completion Rate
2017	44	43	14	33%
2018	47	47	18	38%

Student's Initials: \_\_\_\_\_Date: \_\_\_\_



Calendar Year	Number of Students Who Began Program	Number of Graduates	Graduates Available for Employment	Graduates Employed in the Field	Placement Rate % Employed in the Field
2017	44	14	14	0	0%
2018	47	18	18	0	0%

Job Placement Rates (includes data for the two calendar years prior to reporting)

You may obtain from the institution a list of the employment positions determined to be in the field for which a student received education and training. For undergraduate programs, this information is found within the academic catalog accessible at <a href="https://www.devry.edu/d/US\_Catalog.pdf">https://www.devry.edu/d/US\_Catalog.pdf</a>. For graduate programs, this information is found within the academic catalog accessible at <a href="https://www.devry.edu/d/US\_Catalog.pdf">https://www.devry.edu/d/US\_Catalog.pdf</a>. For graduate programs, this information is found within the academic catalog accessible at <a href="https://www.devry.edu/d/US\_Catalog.pdf">https://www.devry.edu/d/US\_Catalog.pdf</a>.

#### <u>Gainfully Employed Categories (includes data for the two calendar years prior to reporting)</u>

Calendar Year	Graduates Employed in the Field 20-29 Hours per Week	Graduates Employed in the Field at Least 30 Hours Per Week	Total Graduates Employed in the Field
2017	0	0	0
2018	0	0	0

Part-Time vs. Full-Time Employment

# Single Position vs. Concurrent Aggregated Position

Calendar Year	Graduates Employed in the Field in a Single Position	Graduates Employed in the Field in Concurrent Aggregated Positions	Total Graduates Employed in the Field
2017	0	0	0
2018	0	0	0



# Self-Employed / Freelance Positions

Calendar Year	Graduates Employed who are Self-Employed or Working Freelance	Total Graduates Employed in the Field
2017	0	0
2018	0	0

# **Institutional Employment**

Calendar Year	Graduates Employed in the Field who are Employed by the Institution, an Employer owned by the Institution, or an employer who Shares Ownership with the Institution.	Total Graduates Employed in the Field
2017	0	0
2018	0	0

Student's Initials: \_\_\_\_\_ Date: \_\_\_\_

Initial only after you have had sufficient time to read and understand the information.

# License Examination Passage Rates (includes data for the two calendar years prior to reporting)

This program does not prepare students for a state licensure examination or this information is not available.

Calendar Year	Number of Graduates	Number of Students Taking Exam	Number Who Passed Exam	Number Who Failed Exam	Passage Rate
2017	n/a	n/a	n/a	n/a	n/a
2018	n/a	n/a	n/a	n/a	n/a

Student's Initials: \_\_\_\_\_ Date: \_\_\_\_\_



#### Salary and Wage Information (includes data for the two calendar years prior to reporting)

Calendar Year	Graduates Available for Employment	Graduates Employed in Field	No Salary Information Reported
2017	14	0	0
2018	18	0	0

#### Annual Salary and Wages Reported for Graduates Employed in the Field

Calendar Year	\$1 - \$20,000	\$20,001 - \$25,000	\$25,001 - \$30,000	\$30,001 - \$35,000	\$35,001 - \$40,000	\$40,001 - \$45,000	\$45,001 - \$50,000
2017	0	0	0	0	0	0	0
2018	0	0	0	0	0	0	0

Calendar Year	\$50,001 - \$55,000	\$55,001 - \$60,000	\$60,001 - \$65,000	\$65,001 - \$70,000	\$70,001 - \$75,000	\$75,000 and Over
2017	0	0	0	0	0	0
2018	0	0	0	0	0	0

A list of sources used to substantiate salary disclosures is available from the school. To obtain this information, please contact a local student support advisor.

Student's Initials: \_\_\_\_\_ Date: \_\_\_\_\_

#### Initial only after you have had sufficient time to read and understand the information.

#### Cost of Educational Program

Total charges for the program for students completing on time in 2017: \$31,344 / \$38,478 / \$45,612 Total charges may be higher for students that do not complete on time.

Total charges for the program for students completing on time in 2018: \$31,344 / \$38,478 / \$45,612 Total charges may be higher for students that do not complete on time.

Student's Initials: \_\_\_\_\_ Date: \_\_\_\_\_



# **Federal Student Loan Debt**

Calendar Year(s)	Most recent three year cohort default rate, as reported by the United States Department of Education. <sup>1</sup>	The percentage of enrolled students in 2017/18 receiving federal student loans to pay for this program.	The percentage of graduates in 2017/18 who took out federal student loans to pay for this program.	The average amount of federal student loan debt of 2017/18 graduates who took out federal student loans at this institution.
2017	11.2%	61%	78%	\$36,746
2018	9.9%	43%	75%	\$30,587

<sup>1</sup>The percentage of students who defaulted on their federal student loans is called the Cohort Default Rate (CDR). It shows the percentage of this school's students who were more than 270 days (9 months) behind on their federal student loans within three years of when the first payment was due. This is the most recent CDR reported by the U.S. Department of Education.

Student's Initials: \_\_\_\_\_ Date:



This fact sheet is filed with the Bureau for Private Postsecondary Education. Regardless of any information you may have relating to completion rates, placement rates, starting salaries, or license exam passage rates, this fact sheet contains the information as calculated pursuant to state law.

Any questions a student may have regarding this fact sheet that have not been satisfactorily answered by the institution may be directed to the Bureau for Private Postsecondary Education at 2535 Capitol Oaks Drive, Suite 400, Sacramento, CA 95833, www.bppe.ca.gov, toll-free telephone number (888) 370-7589 or by fax (916) 263-1897.

My signature below certifies that I have read and understand this School Performance Fact Sheet. The School Performance Fact Sheet was reviewed and discussed with a school official prior to signing an enrollment agreement.

Student's Name (print)

**Student's Signature** 

Date

**Advisor's Signature** 

Date



### **Definitions**

- "Number of Students Who Began the Program" means the number of students who began a program who were scheduled to complete the program within 100% of the published program length within the reporting calendar year and excludes all students who cancelled during the cancellation period.
- "Students Available for Graduation" is the number of students who began the program minus the number of students who have died, been incarcerated, or been called to active military duty.
- "Number of On-time Graduates" is the number of students who completed the program within 100% of the published program length within the reporting calendar year.
- "On-time Completion Rate" is the number of on-time graduates divided by the number of students available for graduation.
- "150% Graduates" is the number of students who completed the program within 150% of the program length (includes on-time graduates).
- "150% Completion Rate" is the number of students who completed the program in the reported calendar year within 150% of the published program length, including on-time graduates, divided by the number of students available for graduation.
- "Graduates Available for Employment" means the number of graduates minus the number of graduates unavailable for employment.
- "Graduates Unavailable for Employment" means the graduates who, after graduation, die, become incarcerated, are called to active military duty, are international students that leave the United States or do not have a visa allowing employment in the United States, or are continuing their education in an accredited or bureau-approved postsecondary institution.
- "Graduates Employed in the Field" means graduates who beginning within six months after a student completes the applicable educational program are gainfully employed, whose employment has been reported, and for whom the institution has documented verification of employment. For occupations for which the state requires passing an examination, the six month period begins after the announcement of the examination results for the first examination available after a student completes an applicable educational program.



- "Placement Rate Employed in the Field" is calculated by dividing the number of graduates gainfully employed in the field by the number of graduates available for employment.
- "Number of Graduates Taking Exam" is the number of graduates who took the first available exam in the reported calendar year.
- "First Available Exam Date" is the date for the first available exam after a student completed a program.
- "Passage Rate" is calculated by dividing the number of graduates who passed the exam by the number of graduates who took the reported licensing exam.
- "Number Who Passed First Available Exam" is the number of graduates who took and passed the first available licensing exam after completing the program.
- "Salary" is as reported by graduate or graduate's employer.
- "No Salary Information Reported" is the number of graduates for whom, after making reasonable attempts, the school was not able to obtain salary information.
- "n/a" indicates that information is not available because either the program is too new or the information is not applicable to the program.



# STATE OF CALIFORNIA STUDENT'S RIGHT TO CANCEL

# A signed and dated copy of right to cancel must be attached to the enrollment agreement/graduate registration form of every California resident enrolling at DeVry University.

The Bureau for Private Postsecondary Education (BPPE) requires a full refund will be made to any student who cancels the enrollment agreement and obtains a refund of charges paid through attendance at the first class session, or the seventh day after enrollment, whichever is later.

DeVry's California Buyer's Right to Cancel policy allows students to cancel their enrollment agreement at any time prior to midnight of the tenth business day after signing an enrollment agreement, or through attendance at the first class session, whichever is later, for a return of all monies paid. The application fee will be refunded within 10 business days. To cancel enrollment, submit a signed and dated notice stating the applicant no longer wishes to enroll with the applicant's name and address (required to process the cancellation) to:

#### By mail:

DeVry University 1200 East Diehl Road Naperville, IL 60563 Attn: Customer Service

**By fax:** 630-574-1968

By email: DVUApplicationCancellations@devry.edu

My signature below certifies that I have read and understand the information contained in the California Student's Right to Cancel and that I have received an exact copy.

Student's Name (print)	Student's Signature	Date	
Advisor's Signature	Date		



Bachelor of Science in Network and Communications Management

4 years with full-time enrollment 2160 Lundy Ave., Ste. 250 San Jose, CA 95131 408-571-3760

www.devry.edu

# SCHOOL PERFORMANCE FACT SHEET: Calendar years 2017 & 2018

**On-Time Completion Rates (Graduation Rates)** (includes data for the two calendar years prior to reporting)

Calendar Year	Number of Students Who Began The Program	Students Available for Graduation	Number of On- Time Graduates	On-Time Completion Rate
2017	9	9	5	56%
2018	14	14	7	50%

Student's Initials: \_\_\_\_\_ Date: \_\_\_\_



#### Job Placement Rates (includes data for the two calendar years prior to reporting)

Calendar Year	Number of Students Who Began Program	Number of Graduates	Graduates Available for Employment	Graduates Employed in the Field	Placement Rate % Employed in the Field
2017	9	5	5	0	0%
2018	14	7	5	0	0%

You may obtain from the institution a list of the employment positions determined to be in the field for which a student received education and training. For undergraduate programs, this information is found within the academic catalog accessible at <a href="https://www.devry.edu/d/US">https://www.devry.edu/d/US</a> Catalog.pdf. For graduate programs, this information is found within the academic catalog accessible at <a href="https://www.devry.edu/d/US">https://www.devry.edu/d/US</a> Catalog.pdf. For graduate programs, this information is found within the academic catalog accessible at <a href="https://www.devry.edu/d/US">https://www.devry.edu/d/US</a> Catalog.pdf.

#### **<u>Gainfully Employed Categories</u>** (includes data for the two calendar years prior to reporting)

Calendar Year	Graduates Employed in the Field 20-29 Hours per Week	Graduates Employed in the Field at Least 30 Hours Per Week	Total Graduates Employed in the Field
2017	0	0	0
2018	0	0	0

#### Part-Time vs. Full-Time Employment

#### Single Position vs. Concurrent Aggregated Position

Calendar Year	Graduates Employed in the Field in a Single Position	Graduates Employed in the Field in Concurrent Aggregated Positions	Total Graduates Employed in the Field
2017	0	0	0
2018	0	0	0



# Self-Employed / Freelance Positions

Calendar Year	Graduates Employed who are Self-Employed or Working Freelance	Total Graduates Employed in the Field
2017	0	0
2018	0	0

# **Institutional Employment**

Calendar Year	Graduates Employed in the Field who are Employed by the Institution, an Employer owned by the Institution, or an employer who Shares Ownership with the Institution.	Total Graduates Employed in the Field
2017	0	0
2018	0	0

Student's Initials: \_\_\_\_\_ Date: \_\_\_\_

Initial only after you have had sufficient time to read and understand the information.

# License Examination Passage Rates (includes data for the two calendar years prior to reporting)

This program does not prepare students for a state licensure examination or this information is not available.

Calendar Year	Number of Graduates	Number of Students Taking Exam	Number Who Passed Exam	Number Who Failed Exam	Passage Rate
2017	n/a	n/a	n/a	n/a	n/a
2018	n/a	n/a	n/a	n/a	n/a

Student's Initials: \_\_\_\_\_ Date: \_\_\_\_\_



#### Salary and Wage Information (includes data for the two calendar years prior to reporting)

Calendar Year	Graduates Available for Employment	Graduates Employed in Field	No Salary Information Reported
2017	5	0	0
2018	5	0	0

#### Annual Salary and Wages Reported for Graduates Employed in the Field

Calendar Year	\$1 - \$20,000	\$20,001 - \$25,000	\$25,001 - \$30,000	\$30,001 - \$35,000	\$35,001 - \$40,000	\$40,001 - \$45,000	\$45,001 - \$50,000
2017	0	0	0	0	0	0	0
2018	0	0	0	0	0	0	0

Calendar Year	\$50,001 - \$55,000	\$55,001 - \$60,000	\$60,001 - \$65,000	\$65,001 - \$70,000	\$70,001 - \$75,000	\$75,000 and Over
2017	0	0	0	0	0	0
2018	0	0	0	0	0	0

A list of sources used to substantiate salary disclosures is available from the school. To obtain this information, please contact a local student support advisor.

Student's Initials:\_\_\_\_\_Date: \_\_\_\_\_

#### Initial only after you have had sufficient time to read and understand the information.

#### Cost of Educational Program

Total charges for the program for students completing on time in 2017: \$64,418 Total charges may be higher for students that do not complete on time.

Total charges for the program for students completing on time in 2018: \$65,818 Total charges may be higher for students that do not complete on time.

Student's Initials: \_\_\_\_\_ Date: \_\_\_\_\_



# **Federal Student Loan Debt**

Calendar Year(s)	Most recent three year cohort default rate, as reported by the United States Department of Education. <sup>1</sup>	The percentage of enrolled students in 2017/18 receiving federal student loans to pay for this program.	The percentage of graduates in 2017/18 who took out federal student loans to pay for this program.	The average amount of federal student loan debt of 2017/18 graduates who took out federal student loans at this institution.
2017	11.2%	54%	75%	\$36,339
2018	9.9%	56%	80%	\$19,834

<sup>1</sup>The percentage of students who defaulted on their federal student loans is called the Cohort Default Rate (CDR). It shows the percentage of this school's students who were more than 270 days (9 months) behind on their federal student loans within three years of when the first payment was due. This is the most recent CDR reported by the U.S. Department of Education.

Student's Initials: \_\_\_\_\_ Date:



This fact sheet is filed with the Bureau for Private Postsecondary Education. Regardless of any information you may have relating to completion rates, placement rates, starting salaries, or license exam passage rates, this fact sheet contains the information as calculated pursuant to state law.

Any questions a student may have regarding this fact sheet that have not been satisfactorily answered by the institution may be directed to the Bureau for Private Postsecondary Education at 2535 Capitol Oaks Drive, Suite 400, Sacramento, CA 95833, www.bppe.ca.gov, toll-free telephone number (888) 370-7589 or by fax (916) 263-1897.

My signature below certifies that I have read and understand this School Performance Fact Sheet. The School Performance Fact Sheet was reviewed and discussed with a school official prior to signing an enrollment agreement.

Student's Name (print)

**Student's Signature** 

Date

**Advisor's Signature** 

Date



### **Definitions**

- "Number of Students Who Began the Program" means the number of students who began a program who were scheduled to complete the program within 100% of the published program length within the reporting calendar year and excludes all students who cancelled during the cancellation period.
- "Students Available for Graduation" is the number of students who began the program minus the number of students who have died, been incarcerated, or been called to active military duty.
- "Number of On-time Graduates" is the number of students who completed the program within 100% of the published program length within the reporting calendar year.
- "On-time Completion Rate" is the number of on-time graduates divided by the number of students available for graduation.
- "150% Graduates" is the number of students who completed the program within 150% of the program length (includes on-time graduates).
- "150% Completion Rate" is the number of students who completed the program in the reported calendar year within 150% of the published program length, including on-time graduates, divided by the number of students available for graduation.
- "Graduates Available for Employment" means the number of graduates minus the number of graduates unavailable for employment.
- "Graduates Unavailable for Employment" means the graduates who, after graduation, die, become incarcerated, are called to active military duty, are international students that leave the United States or do not have a visa allowing employment in the United States, or are continuing their education in an accredited or bureau-approved postsecondary institution.
- "Graduates Employed in the Field" means graduates who beginning within six months after a student completes the applicable educational program are gainfully employed, whose employment has been reported, and for whom the institution has documented verification of employment. For occupations for which the state requires passing an examination, the six month period begins after the announcement of the examination results for the first examination available after a student completes an applicable educational program.



- "Placement Rate Employed in the Field" is calculated by dividing the number of graduates gainfully employed in the field by the number of graduates available for employment.
- "Number of Graduates Taking Exam" is the number of graduates who took the first available exam in the reported calendar year.
- "First Available Exam Date" is the date for the first available exam after a student completed a program.
- "Passage Rate" is calculated by dividing the number of graduates who passed the exam by the number of graduates who took the reported licensing exam.
- "Number Who Passed First Available Exam" is the number of graduates who took and passed the first available licensing exam after completing the program.
- "Salary" is as reported by graduate or graduate's employer.
- "No Salary Information Reported" is the number of graduates for whom, after making reasonable attempts, the school was not able to obtain salary information.
- "n/a" indicates that information is not available because either the program is too new or the information is not applicable to the program.



# STATE OF CALIFORNIA STUDENT'S RIGHT TO CANCEL

# A signed and dated copy of right to cancel must be attached to the enrollment agreement/graduate registration form of every California resident enrolling at DeVry University.

The Bureau for Private Postsecondary Education (BPPE) requires a full refund will be made to any student who cancels the enrollment agreement and obtains a refund of charges paid through attendance at the first class session, or the seventh day after enrollment, whichever is later.

DeVry's California Buyer's Right to Cancel policy allows students to cancel their enrollment agreement at any time prior to midnight of the tenth business day after signing an enrollment agreement, or through attendance at the first class session, whichever is later, for a return of all monies paid. The application fee will be refunded within 10 business days. To cancel enrollment, submit a signed and dated notice stating the applicant no longer wishes to enroll with the applicant's name and address (required to process the cancellation) to:

#### By mail:

DeVry University 1200 East Diehl Road Naperville, IL 60563 Attn: Customer Service

**By fax:** 630-574-1968

By email: DVUApplicationCancellations@devry.edu

My signature below certifies that I have read and understand the information contained in the California Student's Right to Cancel and that I have received an exact copy.

Student's Name (print)	Student's Signature	Date	
Advisor's Signature	Date		



Associate of Applied Science in Network Systems Administration

2.5 years with full-time enrollment2160 Lundy Ave., Ste. 250San Jose, CA 95131408-571-3760

www.devry.edu

# SCHOOL PERFORMANCE FACT SHEET: Calendar years 2017 & 2018

**On-Time Completion Rates (Graduation Rates)** (includes data for the two calendar years prior to reporting)

Calendar Year	Number of Students Who Began The Program	Students Available for Graduation	Number of On- Time Graduates	On-Time Completion Rate
2017	14	13	5	38%
2018	12	12	4	33%

Student's Initials: \_\_\_\_\_Date: \_\_\_\_



#### Job Placement Rates (includes data for the two calendar years prior to reporting)

Calendar Year	Number of Students Who Began Program	Number of Graduates	Graduates Available for Employment	Graduates Employed in the Field	Placement Rate % Employed in the Field
2017	14	5	5	0	0%
2018	12	4	4	0	0%

You may obtain from the institution a list of the employment positions determined to be in the field for which a student received education and training. For undergraduate programs, this information is found within the academic catalog accessible at <a href="https://www.devry.edu/d/US">https://www.devry.edu/d/US</a> Catalog.pdf. For graduate programs, this information is found within the academic catalog accessible at <a href="https://www.devry.edu/d/US">https://www.devry.edu/d/US</a> Catalog.pdf. For graduate programs, this information is found within the academic catalog accessible at <a href="https://www.devry.edu/d/US">https://www.devry.edu/d/US</a> Catalog.pdf.

#### **<u>Gainfully Employed Categories</u>** (includes data for the two calendar years prior to reporting)

Calendar Year	Graduates Employed in the Field 20-29 Hours per Week	Graduates Employed in the Field at Least 30 Hours Per Week	Total Graduates Employed in the Field
2017	0	0	0
2018	0	0	0

#### Part-Time vs. Full-Time Employment

#### Single Position vs. Concurrent Aggregated Position

Calendar Year	Graduates Employed in the Field in a Single Position	Graduates Employed in the Field in Concurrent Aggregated Positions	Total Graduates Employed in the Field
2017	0	0	0
2018	0	0	0



# Self-Employed / Freelance Positions

Calendar Year	Graduates Employed who are Self-Employed or Working Freelance	Total Graduates Employed in the Field
2017	0	0
2018	0	0

# **Institutional Employment**

Calendar Year	Graduates Employed in the Field who are Employed by the Institution, an Employer owned by the Institution, or an employer who Shares Ownership with the Institution.	Total Graduates Employed in the Field
2017	0	0
2018	0	0

Student's Initials: \_\_\_\_\_ Date: \_\_\_\_

Initial only after you have had sufficient time to read and understand the information.

# License Examination Passage Rates (includes data for the two calendar years prior to reporting)

This program does not prepare students for a state licensure examination or this information is not available.

Calendar Year	Number of Graduates	Number of Students Taking Exam	Number Who Passed Exam	Number Who Failed Exam	Passage Rate
2017	n/a	n/a	n/a	n/a	n/a
2018	n/a	n/a	n/a	n/a	n/a

Student's Initials: \_\_\_\_\_ Date: \_\_\_\_\_



#### Salary and Wage Information (includes data for the two calendar years prior to reporting)

Calendar Year	Graduates Available for Employment	Graduates Employed in Field	No Salary Information Reported
2017	5	0	0
2018	4	0	0

#### Annual Salary and Wages Reported for Graduates Employed in the Field

Calendar Year	\$1 - \$20,000	\$20,001 - \$25,000	\$25,001 - \$30,000	\$30,001 - \$35,000	\$35,001 - \$40,000	\$40,001 - \$45,000	\$45,001 - \$50,000
2017	0	0	0	0	0	0	0
2018	0	0	0	0	0	0	0

Calendar Year	\$50,001 - \$55,000	\$55,001 - \$60,000	\$60,001 - \$65,000	\$65,001 - \$70,000	\$70,001 - \$75,000	\$75,000 and Over
2017	0	0	0	0	0	0
2018	0	0	0	0	0	0

A list of sources used to substantiate salary disclosures is available from the school. To obtain this information, please contact a local student support advisor.

Student's Initials:\_\_\_\_\_Date: \_\_\_\_\_

#### Initial only after you have had sufficient time to read and understand the information.

#### Cost of Educational Program

Total charges for the program for students completing on time in 2017: \$35,309 Total charges may be higher for students that do not complete on time.

Total charges for the program for students completing on time in 2018: \$36,079 Total charges may be higher for students that do not complete on time.

Student's Initials: \_\_\_\_\_ Date: \_\_\_\_\_



# **Federal Student Loan Debt**

Calendar Year(s)	Most recent three year cohort default rate, as reported by the United States Department of Education. <sup>1</sup>	The percentage of enrolled students in 2017/18 receiving federal student loans to pay for this program.	The percentage of graduates in 2017/18 who took out federal student loans to pay for this program.	The average amount of federal student loan debt of 2017/18 graduates who took out federal student loans at this institution.
2017	11.2%	42%	0%	\$0
2018	9.9%	44%	50%	\$21,355

<sup>1</sup>The percentage of students who defaulted on their federal student loans is called the Cohort Default Rate (CDR). It shows the percentage of this school's students who were more than 270 days (9 months) behind on their federal student loans within three years of when the first payment was due. This is the most recent CDR reported by the U.S. Department of Education.

Student's Initials: \_\_\_\_\_ Date:



This fact sheet is filed with the Bureau for Private Postsecondary Education. Regardless of any information you may have relating to completion rates, placement rates, starting salaries, or license exam passage rates, this fact sheet contains the information as calculated pursuant to state law.

Any questions a student may have regarding this fact sheet that have not been satisfactorily answered by the institution may be directed to the Bureau for Private Postsecondary Education at 2535 Capitol Oaks Drive, Suite 400, Sacramento, CA 95833, www.bppe.ca.gov, toll-free telephone number (888) 370-7589 or by fax (916) 263-1897.

My signature below certifies that I have read and understand this School Performance Fact Sheet. The School Performance Fact Sheet was reviewed and discussed with a school official prior to signing an enrollment agreement.

Student's Name (print)

**Student's Signature** 

Date

**Advisor's Signature** 

Date



### **Definitions**

- "Number of Students Who Began the Program" means the number of students who began a program who were scheduled to complete the program within 100% of the published program length within the reporting calendar year and excludes all students who cancelled during the cancellation period.
- "Students Available for Graduation" is the number of students who began the program minus the number of students who have died, been incarcerated, or been called to active military duty.
- "Number of On-time Graduates" is the number of students who completed the program within 100% of the published program length within the reporting calendar year.
- "On-time Completion Rate" is the number of on-time graduates divided by the number of students available for graduation.
- "150% Graduates" is the number of students who completed the program within 150% of the program length (includes on-time graduates).
- "150% Completion Rate" is the number of students who completed the program in the reported calendar year within 150% of the published program length, including on-time graduates, divided by the number of students available for graduation.
- "Graduates Available for Employment" means the number of graduates minus the number of graduates unavailable for employment.
- "Graduates Unavailable for Employment" means the graduates who, after graduation, die, become incarcerated, are called to active military duty, are international students that leave the United States or do not have a visa allowing employment in the United States, or are continuing their education in an accredited or bureau-approved postsecondary institution.
- "Graduates Employed in the Field" means graduates who beginning within six months after a student completes the applicable educational program are gainfully employed, whose employment has been reported, and for whom the institution has documented verification of employment. For occupations for which the state requires passing an examination, the six month period begins after the announcement of the examination results for the first examination available after a student completes an applicable educational program.



- "Placement Rate Employed in the Field" is calculated by dividing the number of graduates gainfully employed in the field by the number of graduates available for employment.
- "Number of Graduates Taking Exam" is the number of graduates who took the first available exam in the reported calendar year.
- "First Available Exam Date" is the date for the first available exam after a student completed a program.
- "Passage Rate" is calculated by dividing the number of graduates who passed the exam by the number of graduates who took the reported licensing exam.
- "Number Who Passed First Available Exam" is the number of graduates who took and passed the first available licensing exam after completing the program.
- "Salary" is as reported by graduate or graduate's employer.
- "No Salary Information Reported" is the number of graduates for whom, after making reasonable attempts, the school was not able to obtain salary information.
- "n/a" indicates that information is not available because either the program is too new or the information is not applicable to the program.



# STATE OF CALIFORNIA STUDENT'S RIGHT TO CANCEL

# A signed and dated copy of right to cancel must be attached to the enrollment agreement/graduate registration form of every California resident enrolling at DeVry University.

The Bureau for Private Postsecondary Education (BPPE) requires a full refund will be made to any student who cancels the enrollment agreement and obtains a refund of charges paid through attendance at the first class session, or the seventh day after enrollment, whichever is later.

DeVry's California Buyer's Right to Cancel policy allows students to cancel their enrollment agreement at any time prior to midnight of the tenth business day after signing an enrollment agreement, or through attendance at the first class session, whichever is later, for a return of all monies paid. The application fee will be refunded within 10 business days. To cancel enrollment, submit a signed and dated notice stating the applicant no longer wishes to enroll with the applicant's name and address (required to process the cancellation) to:

#### By mail:


DeVry University 1200 East Diehl Road Naperville, IL 60563 Attn: Customer Service

**By fax:** 630-574-1968

By email: DVUApplicationCancellations@devry.edu

My signature below certifies that I have read and understand the information contained in the California Student's Right to Cancel and that I have received an exact copy.

Student's Name (print)	Student's Signature	Date	
Advisor's Signature	Date		



Associate of Applied Science in Business

2 years with full-time enrollment 15301 Ventura Blvd., Building D-100 Sherman Oaks, CA 91403 818-713-8111

www.devry.edu

# SCHOOL PERFORMANCE FACT SHEET: Calendar years 2017 & 2018

**On-Time Completion Rates (Graduation Rates)** (includes data for the two calendar years prior to reporting)

Calendar Year	Number of Students Who Began The Program	Students Available for Graduation	Number of On- Time Graduates	On-Time Completion Rate
2017	n/a	n/a	n/a	n/a
2018	n/a	n/a	n/a	n/a

Student's Initials: \_\_\_\_\_ Date: \_\_\_\_

Initial only after you have had sufficient time to read and understand the information.

This program is new. Therefore, the number of students who graduate, the number of students who are placed, or the starting salary you can earn after finishing the educational program are unknown at this time. Information regarding general salary and placement statistics may be available from government sources or from the institution, but is not equivalent to actual performance data.

This program was approved by the Bureau on	10/23/2017
Two full years of data for this program will be available as of	12/1/2021



#### Job Placement Rates (includes data for the two calendar years prior to reporting)

Calendar Year	Number of Students Who Began Program	Number of Graduates	Graduates Available for Employment	Graduates Employed in the Field	Placement Rate % Employed in the Field
2017	n/a	n/a	n/a	n/a	n/a
2018	n/a	n/a	n/a	n/a	n/a

You may obtain from the institution a list of the employment positions determined to be in the field for which a student received education and training. For undergraduate programs, this information is found within the academic catalog accessible at <a href="https://www.devry.edu/d/US">https://www.devry.edu/d/US</a> Catalog.pdf. For graduate programs, this information is found within the academic catalog accessible at <a href="https://www.devry.edu/d/US">https://www.devry.edu/d/US</a> Catalog.pdf. For graduate programs, this information is found within the academic catalog accessible at <a href="https://www.devry.edu/d/US">https://www.devry.edu/d/US</a> Catalog.pdf.

#### **<u>Gainfully Employed Categories</u>** (includes data for the two calendar years prior to reporting)

Calendar Year	Graduates Employed in the Field 20-29 Hours per Week	Graduates Employed in the Field at Least 30 Hours Per Week	Total Graduates Employed in the Field
2017	n/a	n/a	n/a
2018	n/a	n/a	n/a

#### Part-Time vs. Full-Time Employment

# Single Position vs. Concurrent Aggregated Position

Calendar Year	Graduates Employed in the Field in a Single Position	Graduates Employed in the Field in Concurrent Aggregated Positions	Total Graduates Employed in the Field
2017	n/a	n/a	n/a
2018	n/a	n/a	n/a



# Self-Employed / Freelance Positions

Calendar Year	Graduates Employed who are Self-Employed or Working Freelance	Total Graduates Employed in the Field
2017	n/a	n/a
2018	n/a	n/a

# **Institutional Employment**

Calendar Year	Graduates Employed in the Field who are Employed by the Institution, an Employer owned by the Institution, or an employer who Shares Ownership with the Institution.	Total Graduates Employed in the Field
2017	n/a	n/a
2018	n/a	n/a

Student's Initials: \_\_\_\_\_ Date: \_\_\_\_

Initial only after you have had sufficient time to read and understand the information.

# License Examination Passage Rates (includes data for the two calendar years prior to reporting)

This program does not prepare students for a state licensure examination or this information is not available.

Calendar Year	Number of Graduates	Number of Students Taking Exam	Number Who Passed Exam	Number Who Failed Exam	Passage Rate
2017	n/a	n/a	n/a	n/a	n/a
2018	n/a	n/a	n/a	n/a	n/a

Student's Initials: \_\_\_\_\_ Date: \_\_\_\_\_



#### Salary and Wage Information (includes data for the two calendar years prior to reporting)

Calendar Year	Graduates Available for Employment	Graduates Employed in Field	No Salary Information Reported
2017	n/a	n/a	n/a
2018	n/a	n/a	n/a

#### Annual Salary and Wages Reported for Graduates Employed in the Field

Calendar Year	\$1 - \$20,000	\$20,001 - \$25,000	\$25,001 - \$30,000	\$30,001 - \$35,000	\$35,001 - \$40,000	\$40,001 - \$45,000	\$45,001 - \$50,000
2017	n/a	n/a	n/a	n/a	n/a	n/a	n/a
2018	n/a	n/a	n/a	n/a	n/a	n/a	n/a

Calendar Year	\$50,001 - \$55,000	\$55,001 - \$60,000	\$60,001 - \$65,000	\$65,001 - \$70,000	\$70,001 - \$75,000	\$75,000 and Over
2017	n/a	n/a	n/a	n/a	n/a	n/a
2018	n/a	n/a	n/a	n/a	n/a	n/a

A list of sources used to substantiate salary disclosures is available from the school. To obtain this information, please contact a local student support advisor.

Student's Initials:\_\_\_\_\_Date: \_\_\_\_\_

#### Initial only after you have had sufficient time to read and understand the information.

#### Cost of Educational Program

Total charges for the program for students completing on time in 2017: \$31,897 Total charges may be higher for students that do not complete on time.

Total charges for the program for students completing on time in 2018: \$32,507 Total charges may be higher for students that do not complete on time.

Student's Initials: \_\_\_\_\_ Date: \_\_\_\_\_



# **Federal Student Loan Debt**

Calendar Year(s)	Most recent three year cohort default rate, as reported by the United States Department of Education. <sup>1</sup>	The percentage of enrolled students in 2017/18 receiving federal student loans to pay for this program.	The percentage of graduates in 2017/18 who took out federal student loans to pay for this program.	The average amount of federal student loan debt of 2017/18 graduates who took out federal student loans at this institution.
2017	11.2%	0%	n/a	n/a
2018	9.9%	21%	n/a	n/a

<sup>1</sup>The percentage of students who defaulted on their federal student loans is called the Cohort Default Rate (CDR). It shows the percentage of this school's students who were more than 270 days (9 months) behind on their federal student loans within three years of when the first payment was due. This is the most recent CDR reported by the U.S. Department of Education.

Student's Initials: \_\_\_\_\_ Date:



This fact sheet is filed with the Bureau for Private Postsecondary Education. Regardless of any information you may have relating to completion rates, placement rates, starting salaries, or license exam passage rates, this fact sheet contains the information as calculated pursuant to state law.

Any questions a student may have regarding this fact sheet that have not been satisfactorily answered by the institution may be directed to the Bureau for Private Postsecondary Education at 2535 Capitol Oaks Drive, Suite 400, Sacramento, CA 95833, www.bppe.ca.gov, toll-free telephone number (888) 370-7589 or by fax (916) 263-1897.

My signature below certifies that I have read and understand this School Performance Fact Sheet. The School Performance Fact Sheet was reviewed and discussed with a school official prior to signing an enrollment agreement.

Student's Name (print)

**Student's Signature** 

Date

**Advisor's Signature** 

Date



### **Definitions**

- "Number of Students Who Began the Program" means the number of students who began a program who were scheduled to complete the program within 100% of the published program length within the reporting calendar year and excludes all students who cancelled during the cancellation period.
- "Students Available for Graduation" is the number of students who began the program minus the number of students who have died, been incarcerated, or been called to active military duty.
- "Number of On-time Graduates" is the number of students who completed the program within 100% of the published program length within the reporting calendar year.
- "On-time Completion Rate" is the number of on-time graduates divided by the number of students available for graduation.
- "150% Graduates" is the number of students who completed the program within 150% of the program length (includes on-time graduates).
- "150% Completion Rate" is the number of students who completed the program in the reported calendar year within 150% of the published program length, including on-time graduates, divided by the number of students available for graduation.
- "Graduates Available for Employment" means the number of graduates minus the number of graduates unavailable for employment.
- "Graduates Unavailable for Employment" means the graduates who, after graduation, die, become incarcerated, are called to active military duty, are international students that leave the United States or do not have a visa allowing employment in the United States, or are continuing their education in an accredited or bureau-approved postsecondary institution.
- "Graduates Employed in the Field" means graduates who beginning within six months after a student completes the applicable educational program are gainfully employed, whose employment has been reported, and for whom the institution has documented verification of employment. For occupations for which the state requires passing an examination, the six month period begins after the announcement of the examination results for the first examination available after a student completes an applicable educational program.



- "Placement Rate Employed in the Field" is calculated by dividing the number of graduates gainfully employed in the field by the number of graduates available for employment.
- "Number of Graduates Taking Exam" is the number of graduates who took the first available exam in the reported calendar year.
- "First Available Exam Date" is the date for the first available exam after a student completed a program.
- "Passage Rate" is calculated by dividing the number of graduates who passed the exam by the number of graduates who took the reported licensing exam.
- "Number Who Passed First Available Exam" is the number of graduates who took and passed the first available licensing exam after completing the program.
- "Salary" is as reported by graduate or graduate's employer.
- "No Salary Information Reported" is the number of graduates for whom, after making reasonable attempts, the school was not able to obtain salary information.
- "n/a" indicates that information is not available because either the program is too new or the information is not applicable to the program.



# STATE OF CALIFORNIA STUDENT'S RIGHT TO CANCEL

# A signed and dated copy of right to cancel must be attached to the enrollment agreement/graduate registration form of every California resident enrolling at DeVry University.

The Bureau for Private Postsecondary Education (BPPE) requires a full refund will be made to any student who cancels the enrollment agreement and obtains a refund of charges paid through attendance at the first class session, or the seventh day after enrollment, whichever is later.

DeVry's California Buyer's Right to Cancel policy allows students to cancel their enrollment agreement at any time prior to midnight of the tenth business day after signing an enrollment agreement, or through attendance at the first class session, whichever is later, for a return of all monies paid. The application fee will be refunded within 10 business days. To cancel enrollment, submit a signed and dated notice stating the applicant no longer wishes to enroll with the applicant's name and address (required to process the cancellation) to:

#### By mail:

DeVry University 1200 East Diehl Road Naperville, IL 60563 Attn: Customer Service

**By fax:** 630-574-1968

By email: DVUApplicationCancellations@devry.edu

My signature below certifies that I have read and understand the information contained in the California Student's Right to Cancel and that I have received an exact copy.

Student's Name (print)	Student's Signature	Date	
Advisor's Signature	Date		



Bachelor of Science in Business Administration

4 years with full-time enrollment 15301 Ventura Blvd., Building D-100 Sherman Oaks, CA 91403 818-713-8111

www.devry.edu

# SCHOOL PERFORMANCE FACT SHEET: Calendar years 2017 & 2018

**On-Time Completion Rates (Graduation Rates)** (includes data for the two calendar years prior to reporting)

Calendar Year	Number of Students Who Began The Program	Students Available for Graduation	Number of On- Time Graduates	On-Time Completion Rate
2017	142	142	31	22%
2018	179	179	26	15%

Student's Initials: \_\_\_\_\_ Date: \_\_\_\_



Calendar Year	Number of Students Who Began Program	Number of Graduates	Graduates Available for Employment	Graduates Employed in the Field	Placement Rate % Employed in the Field
2017	142	31	31	0	0%
2018	179	26	26	0	0%

Job Placement Rates (includes data for the two calendar years prior to reporting)

You may obtain from the institution a list of the employment positions determined to be in the field for which a student received education and training. For undergraduate programs, this information is found within the academic catalog accessible at <a href="https://www.devry.edu/d/US\_Catalog.pdf">https://www.devry.edu/d/US\_Catalog.pdf</a>. For graduate programs, this information is found within the academic catalog accessible at <a href="https://www.devry.edu/d/US\_Catalog.pdf">https://www.devry.edu/d/US\_Catalog.pdf</a>. For graduate programs, this information is found within the academic catalog accessible at <a href="https://www.devry.edu/d/US\_Catalog.pdf">https://www.devry.edu/d/US\_Catalog.pdf</a>.

#### <u>Gainfully Employed Categories (includes data for the two calendar years prior to reporting)</u>

Calendar Year	Graduates Employed in the Field 20-29 Hours per Week	Graduates Employed in the Field at Least 30 Hours Per Week	Total Graduates Employed in the Field
2017	0	0	0
2018	0	0	0

Part-Time vs. Full-Time Employment

# Single Position vs. Concurrent Aggregated Position

Calendar Year	Graduates Employed in the Field in a Single Position	Graduates Employed in the Field in Concurrent Aggregated Positions	Total Graduates Employed in the Field
2017	0	0	0
2018	0	0	0



www.devry.edu

# Self-Employed / Freelance Positions

Calendar Year	Graduates Employed who are Self-Employed or Working Freelance	Total Graduates Employed in the Field
2017	0	0
2018	0	0

# **Institutional Employment**

Calendar Year	Graduates Employed in the Field who are Employed by the Institution, an Employer owned by the Institution, or an employer who Shares Ownership with the Institution.	Total Graduates Employed in the Field
2017	0	0
2018	0	0

Student's Initials: \_\_\_\_\_ Date: \_\_\_\_

Initial only after you have had sufficient time to read and understand the information.

# License Examination Passage Rates (includes data for the two calendar years prior to reporting)

This program does not prepare students for a state licensure examination or this information is not available.

Calendar Year	Number of Graduates	Number of Students Taking Exam	Number Who Passed Exam	Number Who Failed Exam	Passage Rate
2017	n/a	n/a	n/a	n/a	n/a
2018	n/a	n/a	n/a	n/a	n/a

Student's Initials: \_\_\_\_\_ Date: \_\_\_\_\_



#### Salary and Wage Information (includes data for the two calendar years prior to reporting)

Calendar Year	Graduates Available for Employment	Graduates Employed in Field	No Salary Information Reported
2017	31	0	0
2018	26	0	0

#### Annual Salary and Wages Reported for Graduates Employed in the Field

Calendar Year	\$1 - \$20,000	\$20,001 - \$25,000	\$25,001 - \$30,000	\$30,001 - \$35,000	\$35,001 - \$40,000	\$40,001 - \$45,000	\$45,001 - \$50,000
2017	0	0	0	0	0	0	0
2018	0	0	0	0	0	0	0

Calendar Year	\$50,001 - \$55,000	\$55,001 - \$60,000	\$60,001 - \$65,000	\$65,001 - \$70,000	\$70,001 - \$75,000	\$75,000 and Over
2017	0	0	0	0	0	0
2018	0	0	0	0	0	0

A list of sources used to substantiate salary disclosures is available from the school. To obtain this information, please contact a local student support advisor.

Student's Initials:\_\_\_\_\_Date: \_\_\_\_\_

#### Initial only after you have had sufficient time to read and understand the information.

#### Cost of Educational Program

Total charges for the program for students completing on time in 2017: \$79,546 Total charges may be higher for students that do not complete on time.

Total charges for the program for students completing on time in 2018: \$79,706 Total charges may be higher for students that do not complete on time.

Student's Initials: \_\_\_\_\_ Date: \_\_\_\_\_



# **Federal Student Loan Debt**

Calendar Year(s)	Most recent three year cohort default rate, as reported by the United States Department of Education. <sup>1</sup>	The percentage of enrolled students in 2017/18 receiving federal student loans to pay for this program.	The percentage of graduates in 2017/18 who took out federal student loans to pay for this program.	The average amount of federal student loan debt of 2017/18 graduates who took out federal student loans at this institution.
2017	11.2%	52%	37%	\$41,595
2018	9.9%	49%	60%	\$37,796

<sup>1</sup>The percentage of students who defaulted on their federal student loans is called the Cohort Default Rate (CDR). It shows the percentage of this school's students who were more than 270 days (9 months) behind on their federal student loans within three years of when the first payment was due. This is the most recent CDR reported by the U.S. Department of Education.

Student's Initials: \_\_\_\_\_ Date:



This fact sheet is filed with the Bureau for Private Postsecondary Education. Regardless of any information you may have relating to completion rates, placement rates, starting salaries, or license exam passage rates, this fact sheet contains the information as calculated pursuant to state law.

Any questions a student may have regarding this fact sheet that have not been satisfactorily answered by the institution may be directed to the Bureau for Private Postsecondary Education at 2535 Capitol Oaks Drive, Suite 400, Sacramento, CA 95833, www.bppe.ca.gov, toll-free telephone number (888) 370-7589 or by fax (916) 263-1897.

My signature below certifies that I have read and understand this School Performance Fact Sheet. The School Performance Fact Sheet was reviewed and discussed with a school official prior to signing an enrollment agreement.

Student's Name (print)

**Student's Signature** 

Date

**Advisor's Signature** 

Date



### **Definitions**

- "Number of Students Who Began the Program" means the number of students who began a program who were scheduled to complete the program within 100% of the published program length within the reporting calendar year and excludes all students who cancelled during the cancellation period.
- "Students Available for Graduation" is the number of students who began the program minus the number of students who have died, been incarcerated, or been called to active military duty.
- "Number of On-time Graduates" is the number of students who completed the program within 100% of the published program length within the reporting calendar year.
- "On-time Completion Rate" is the number of on-time graduates divided by the number of students available for graduation.
- "150% Graduates" is the number of students who completed the program within 150% of the program length (includes on-time graduates).
- "150% Completion Rate" is the number of students who completed the program in the reported calendar year within 150% of the published program length, including on-time graduates, divided by the number of students available for graduation.
- "Graduates Available for Employment" means the number of graduates minus the number of graduates unavailable for employment.
- "Graduates Unavailable for Employment" means the graduates who, after graduation, die, become incarcerated, are called to active military duty, are international students that leave the United States or do not have a visa allowing employment in the United States, or are continuing their education in an accredited or bureau-approved postsecondary institution.
- "Graduates Employed in the Field" means graduates who beginning within six months after a student completes the applicable educational program are gainfully employed, whose employment has been reported, and for whom the institution has documented verification of employment. For occupations for which the state requires passing an examination, the six month period begins after the announcement of the examination results for the first examination available after a student completes an applicable educational program.



- "Placement Rate Employed in the Field" is calculated by dividing the number of graduates gainfully employed in the field by the number of graduates available for employment.
- "Number of Graduates Taking Exam" is the number of graduates who took the first available exam in the reported calendar year.
- "First Available Exam Date" is the date for the first available exam after a student completed a program.
- "Passage Rate" is calculated by dividing the number of graduates who passed the exam by the number of graduates who took the reported licensing exam.
- "Number Who Passed First Available Exam" is the number of graduates who took and passed the first available licensing exam after completing the program.
- "Salary" is as reported by graduate or graduate's employer.
- "No Salary Information Reported" is the number of graduates for whom, after making reasonable attempts, the school was not able to obtain salary information.
- "n/a" indicates that information is not available because either the program is too new or the information is not applicable to the program.



# STATE OF CALIFORNIA STUDENT'S RIGHT TO CANCEL

# A signed and dated copy of right to cancel must be attached to the enrollment agreement/graduate registration form of every California resident enrolling at DeVry University.

The Bureau for Private Postsecondary Education (BPPE) requires a full refund will be made to any student who cancels the enrollment agreement and obtains a refund of charges paid through attendance at the first class session, or the seventh day after enrollment, whichever is later.

DeVry's California Buyer's Right to Cancel policy allows students to cancel their enrollment agreement at any time prior to midnight of the tenth business day after signing an enrollment agreement, or through attendance at the first class session, whichever is later, for a return of all monies paid. The application fee will be refunded within 10 business days. To cancel enrollment, submit a signed and dated notice stating the applicant no longer wishes to enroll with the applicant's name and address (required to process the cancellation) to:

#### By mail:

DeVry University 1200 East Diehl Road Naperville, IL 60563 Attn: Customer Service

**By fax:** 630-574-1968

By email: DVUApplicationCancellations@devry.edu

My signature below certifies that I have read and understand the information contained in the California Student's Right to Cancel and that I have received an exact copy.

Student's Name (print)	Student's Signature	Date	
Advisor's Signature	Date		



Bachelor of Science in Healthcare Administration

4 years with full-time enrollment 15301 Ventura Blvd., Building D-100 Sherman Oaks, CA 91403 818-713-8111

www.devry.edu

# SCHOOL PERFORMANCE FACT SHEET: Calendar years 2017 & 2018

**On-Time Completion Rates (Graduation Rates)** (includes data for the two calendar years prior to reporting)

Calendar Year	Number of Students Who Began The Program	Students Available for Graduation	Number of On- Time Graduates	On-Time Completion Rate
2017	16	16	3	19%
2018	9	9	1	11%

Student's Initials: \_\_\_\_\_ Date: \_\_\_\_



www.devry.edu

#### Job Placement Rates (includes data for the two calendar years prior to reporting)

Calendar Year	Number of Students Who Began Program	Number of Graduates	Graduates Available for Employment	Graduates Employed in the Field	Placement Rate % Employed in the Field
2017	16	3	3	0	0%
2018	9	1	1	0	0%

You may obtain from the institution a list of the employment positions determined to be in the field for which a student received education and training. For undergraduate programs, this information is found within the academic catalog accessible at <a href="https://www.devry.edu/d/US">https://www.devry.edu/d/US</a> Catalog.pdf. For graduate programs, this information is found within the academic catalog accessible at <a href="https://www.devry.edu/d/US">https://www.devry.edu/d/US</a> Catalog.pdf. For graduate programs, this information is found within the academic catalog accessible at <a href="https://www.devry.edu/d/US">https://www.devry.edu/d/US</a> Catalog.pdf.

#### <u>Gainfully Employed Categories (includes data for the two calendar years prior to reporting)</u>

Calendar Year	Graduates Employed in the Field 20-29 Hours per Week	Graduates Employed in the Field at Least 30 Hours Per Week	Total Graduates Employed in the Field
2017	0	0	0
2018	0	0	0

#### Part-Time vs. Full-Time Employment

#### Single Position vs. Concurrent Aggregated Position

Calendar Year	Graduates Employed in the Field in a Single Position	Graduates Employed in the Field in Concurrent Aggregated Positions	Total Graduates Employed in the Field
2017	0	0	0
2018	0	0	0



www.devry.edu

# Self-Employed / Freelance Positions

Calendar Year	Graduates Employed who are Self-Employed or Working Freelance	Total Graduates Employed in the Field
2017	0	0
2018	0	0

# **Institutional Employment**

Calendar Year	Graduates Employed in the Field who are Employed by the Institution, an Employer owned by the Institution, or an employer who Shares Ownership with the Institution.	Total Graduates Employed in the Field
2017	0	0
2018	0	0

Student's Initials: \_\_\_\_\_ Date: \_\_\_\_

Initial only after you have had sufficient time to read and understand the information.

# License Examination Passage Rates (includes data for the two calendar years prior to reporting)

This program does not prepare students for a state licensure examination or this information is not available.

Calendar Year	Number of Graduates	Number of Students Taking Exam	Number Who Passed Exam	Number Who Failed Exam	Passage Rate
2017	n/a	n/a	n/a	n/a	n/a
2018	n/a	n/a	n/a	n/a	n/a

Student's Initials: \_\_\_\_\_ Date: \_\_\_\_\_



#### Salary and Wage Information (includes data for the two calendar years prior to reporting)

Calendar Year	Graduates Available for Employment	Graduates Employed in Field	No Salary Information Reported
2017	3	0	0
2018	1	0	0

#### Annual Salary and Wages Reported for Graduates Employed in the Field

Calendar Year	\$1 - \$20,000	\$20,001 - \$25,000	\$25,001 - \$30,000	\$30,001 - \$35,000	\$35,001 - \$40,000	\$40,001 - \$45,000	\$45,001 - \$50,000
2017	0	0	0	0	0	0	0
2018	0	0	0	0	0	0	0

Calendar Year	\$50,001 - \$55,000	\$55,001 - \$60,000	\$60,001 - \$65,000	\$65,001 - \$70,000	\$70,001 - \$75,000	\$75,000 and Over
2017	0	0	0	0	0	0
2018	0	0	0	0	0	0

A list of sources used to substantiate salary disclosures is available from the school. To obtain this information, please contact a local student support advisor.

Student's Initials:\_\_\_\_\_Date: \_\_\_\_\_

#### Initial only after you have had sufficient time to read and understand the information.

#### Cost of Educational Program

Total charges for the program for students completing on time in 2017: \$65,392 Total charges may be higher for students that do not complete on time.

Total charges for the program for students completing on time in 2018: \$66,812 Total charges may be higher for students that do not complete on time.

Student's Initials: \_\_\_\_\_ Date: \_\_\_\_\_



# **Federal Student Loan Debt**

Calendar Year(s)	Most recent three year cohort default rate, as reported by the United States Department of Education. <sup>1</sup>	The percentage of enrolled students in 2017/18 receiving federal student loans to pay for this program.	The percentage of graduates in 2017/18 who took out federal student loans to pay for this program.	The average amount of federal student loan debt of 2017/18 graduates who took out federal student loans at this institution.
2017	11.2%	82%	100%	\$39,445
2018	9.9%	78%	100%	\$43,144

<sup>1</sup>The percentage of students who defaulted on their federal student loans is called the Cohort Default Rate (CDR). It shows the percentage of this school's students who were more than 270 days (9 months) behind on their federal student loans within three years of when the first payment was due. This is the most recent CDR reported by the U.S. Department of Education.

Student's Initials: \_\_\_\_\_ Date:



This fact sheet is filed with the Bureau for Private Postsecondary Education. Regardless of any information you may have relating to completion rates, placement rates, starting salaries, or license exam passage rates, this fact sheet contains the information as calculated pursuant to state law.

Any questions a student may have regarding this fact sheet that have not been satisfactorily answered by the institution may be directed to the Bureau for Private Postsecondary Education at 2535 Capitol Oaks Drive, Suite 400, Sacramento, CA 95833, www.bppe.ca.gov, toll-free telephone number (888) 370-7589 or by fax (916) 263-1897.

My signature below certifies that I have read and understand this School Performance Fact Sheet. The School Performance Fact Sheet was reviewed and discussed with a school official prior to signing an enrollment agreement.

Student's Name (print)

**Student's Signature** 

Date

**Advisor's Signature** 

Date



### **Definitions**

- "Number of Students Who Began the Program" means the number of students who began a program who were scheduled to complete the program within 100% of the published program length within the reporting calendar year and excludes all students who cancelled during the cancellation period.
- "Students Available for Graduation" is the number of students who began the program minus the number of students who have died, been incarcerated, or been called to active military duty.
- "Number of On-time Graduates" is the number of students who completed the program within 100% of the published program length within the reporting calendar year.
- "On-time Completion Rate" is the number of on-time graduates divided by the number of students available for graduation.
- "150% Graduates" is the number of students who completed the program within 150% of the program length (includes on-time graduates).
- "150% Completion Rate" is the number of students who completed the program in the reported calendar year within 150% of the published program length, including on-time graduates, divided by the number of students available for graduation.
- "Graduates Available for Employment" means the number of graduates minus the number of graduates unavailable for employment.
- "Graduates Unavailable for Employment" means the graduates who, after graduation, die, become incarcerated, are called to active military duty, are international students that leave the United States or do not have a visa allowing employment in the United States, or are continuing their education in an accredited or bureau-approved postsecondary institution.
- "Graduates Employed in the Field" means graduates who beginning within six months after a student completes the applicable educational program are gainfully employed, whose employment has been reported, and for whom the institution has documented verification of employment. For occupations for which the state requires passing an examination, the six month period begins after the announcement of the examination results for the first examination available after a student completes an applicable educational program.



- "Placement Rate Employed in the Field" is calculated by dividing the number of graduates gainfully employed in the field by the number of graduates available for employment.
- "Number of Graduates Taking Exam" is the number of graduates who took the first available exam in the reported calendar year.
- "First Available Exam Date" is the date for the first available exam after a student completed a program.
- "Passage Rate" is calculated by dividing the number of graduates who passed the exam by the number of graduates who took the reported licensing exam.
- "Number Who Passed First Available Exam" is the number of graduates who took and passed the first available licensing exam after completing the program.
- "Salary" is as reported by graduate or graduate's employer.
- "No Salary Information Reported" is the number of graduates for whom, after making reasonable attempts, the school was not able to obtain salary information.
- "n/a" indicates that information is not available because either the program is too new or the information is not applicable to the program.



# STATE OF CALIFORNIA STUDENT'S RIGHT TO CANCEL

# A signed and dated copy of right to cancel must be attached to the enrollment agreement/graduate registration form of every California resident enrolling at DeVry University.

The Bureau for Private Postsecondary Education (BPPE) requires a full refund will be made to any student who cancels the enrollment agreement and obtains a refund of charges paid through attendance at the first class session, or the seventh day after enrollment, whichever is later.

DeVry's California Buyer's Right to Cancel policy allows students to cancel their enrollment agreement at any time prior to midnight of the tenth business day after signing an enrollment agreement, or through attendance at the first class session, whichever is later, for a return of all monies paid. The application fee will be refunded within 10 business days. To cancel enrollment, submit a signed and dated notice stating the applicant no longer wishes to enroll with the applicant's name and address (required to process the cancellation) to:

#### By mail:

DeVry University 1200 East Diehl Road Naperville, IL 60563 Attn: Customer Service

**By fax:** 630-574-1968

By email: DVUApplicationCancellations@devry.edu

My signature below certifies that I have read and understand the information contained in the California Student's Right to Cancel and that I have received an exact copy.

Student's Name (print)	Student's Signature	Date	
Advisor's Signature	Date		



Bachelor of Science in Management

4 years with full-time enrollment 15301 Ventura Blvd., Building D-100 Sherman Oaks, CA 91403 818-713-8111

www.devry.edu

# SCHOOL PERFORMANCE FACT SHEET: Calendar years 2017 & 2018

**On-Time Completion Rates (Graduation Rates)** (includes data for the two calendar years prior to reporting)

Calendar Year	Number of Students Who Began The Program	Students Available for Graduation	Number of On- Time Graduates	On-Time Completion Rate
2017	3	3	1	33%
2018	1	1	0	0%

Student's Initials:\_\_\_\_\_Date: \_\_\_\_



www.devry.edu

#### Job Placement Rates (includes data for the two calendar years prior to reporting)

Calendar Year	Number of Students Who Began Program	Number of Graduates	Graduates Available for Employment	Graduates Employed in the Field	Placement Rate % Employed in the Field
2017	3	1	1	0	0%
2018	1	0	0	0	0%

You may obtain from the institution a list of the employment positions determined to be in the field for which a student received education and training. For undergraduate programs, this information is found within the academic catalog accessible at <a href="https://www.devry.edu/d/US">https://www.devry.edu/d/US</a> Catalog.pdf. For graduate programs, this information is found within the academic catalog accessible at <a href="https://www.devry.edu/d/US">https://www.devry.edu/d/US</a> Catalog.pdf. For graduate programs, this information is found within the academic catalog accessible at <a href="https://www.devry.edu/d/US">https://www.devry.edu/d/US</a> Catalog.pdf.

#### **<u>Gainfully Employed Categories</u>** (includes data for the two calendar years prior to reporting)

Calendar Year	Graduates Employed in the Field 20-29 Hours per Week	Graduates Employed in the Field at Least 30 Hours Per Week	Total Graduates Employed in the Field
2017	0	0	0
2018	0	0	0

#### Part-Time vs. Full-Time Employment

#### Single Position vs. Concurrent Aggregated Position

Calendar Year	Graduates Employed in the Field in a Single Position	Graduates Employed in the Field in Concurrent Aggregated Positions	Total Graduates Employed in the Field
2017	0	0	0
2018	0	0	0



www.devry.edu

# Self-Employed / Freelance Positions

Calendar Year	Graduates Employed who are Self-Employed or Working Freelance	Total Graduates Employed in the Field
2017	0	0
2018	0	0

# **Institutional Employment**

Calendar Year	Graduates Employed in the Field who are Employed by the Institution, an Employer owned by the Institution, or an employer who Shares Ownership with the Institution.	Total Graduates Employed in the Field
2017	0	0
2018	0	0

Student's Initials: \_\_\_\_\_ Date: \_\_\_\_

Initial only after you have had sufficient time to read and understand the information.

# License Examination Passage Rates (includes data for the two calendar years prior to reporting)

This program does not prepare students for a state licensure examination or this information is not available.

Calendar Year	Number of Graduates	Number of Students Taking Exam	Number Who Passed Exam	Number Who Failed Exam	Passage Rate
2017	n/a	n/a	n/a	n/a	n/a
2018	n/a	n/a	n/a	n/a	n/a

Student's Initials: \_\_\_\_\_ Date: \_\_\_\_\_



#### Salary and Wage Information (includes data for the two calendar years prior to reporting)

Calendar Year	Graduates Available for Employment	Graduates Employed in Field	No Salary Information Reported
2017	1	0	0
2018	0	0	0

#### Annual Salary and Wages Reported for Graduates Employed in the Field

Calendar Year	\$1 - \$20,000	\$20,001 - \$25,000	\$25,001 - \$30,000	\$30,001 - \$35,000	\$35,001 - \$40,000	\$40,001 - \$45,000	\$45,001 - \$50,000
2017	0	0	0	0	0	0	0
2018	0	0	0	0	0	0	0

Calendar Year	\$50,001 - \$55,000	\$55,001 - \$60,000	\$60,001 - \$65,000	\$65,001 - \$70,000	\$70,001 - \$75,000	\$75,000 and Over
2017	0	0	0	0	0	0
2018	0	0	0	0	0	0

A list of sources used to substantiate salary disclosures is available from the school. To obtain this information, please contact a local student support advisor.

Student's Initials:\_\_\_\_\_Date: \_\_\_\_\_

#### Initial only after you have had sufficient time to read and understand the information.

#### Cost of Educational Program

Total charges for the program for students completing on time in 2017: \$63,444 Total charges may be higher for students that do not complete on time.

Total charges for the program for students completing on time in 2018: \$64,824 Total charges may be higher for students that do not complete on time.

Student's Initials: \_\_\_\_\_ Date: \_\_\_\_\_



# **Federal Student Loan Debt**

Calendar Year(s)	Most recent three year cohort default rate, as reported by the United States Department of Education. <sup>1</sup>	The percentage of enrolled students in 2017/18 receiving federal student loans to pay for this program.	The percentage of graduates in 2017/18 who took out federal student loans to pay for this program.	The average amount of federal student loan debt of 2017/18 graduates who took out federal student loans at this institution.
2017	11.2%	83%	100%	\$29,226
2018	9.9%	64%	100%	\$14,620

<sup>1</sup>The percentage of students who defaulted on their federal student loans is called the Cohort Default Rate (CDR). It shows the percentage of this school's students who were more than 270 days (9 months) behind on their federal student loans within three years of when the first payment was due. This is the most recent CDR reported by the U.S. Department of Education.

Student's Initials: \_\_\_\_\_ Date:



This fact sheet is filed with the Bureau for Private Postsecondary Education. Regardless of any information you may have relating to completion rates, placement rates, starting salaries, or license exam passage rates, this fact sheet contains the information as calculated pursuant to state law.

Any questions a student may have regarding this fact sheet that have not been satisfactorily answered by the institution may be directed to the Bureau for Private Postsecondary Education at 2535 Capitol Oaks Drive, Suite 400, Sacramento, CA 95833, www.bppe.ca.gov, toll-free telephone number (888) 370-7589 or by fax (916) 263-1897.

My signature below certifies that I have read and understand this School Performance Fact Sheet. The School Performance Fact Sheet was reviewed and discussed with a school official prior to signing an enrollment agreement.

Student's Name (print)

**Student's Signature** 

Date

**Advisor's Signature** 

Date



### **Definitions**

- "Number of Students Who Began the Program" means the number of students who began a program who were scheduled to complete the program within 100% of the published program length within the reporting calendar year and excludes all students who cancelled during the cancellation period.
- "Students Available for Graduation" is the number of students who began the program minus the number of students who have died, been incarcerated, or been called to active military duty.
- "Number of On-time Graduates" is the number of students who completed the program within 100% of the published program length within the reporting calendar year.
- "On-time Completion Rate" is the number of on-time graduates divided by the number of students available for graduation.
- "150% Graduates" is the number of students who completed the program within 150% of the program length (includes on-time graduates).
- "150% Completion Rate" is the number of students who completed the program in the reported calendar year within 150% of the published program length, including on-time graduates, divided by the number of students available for graduation.
- "Graduates Available for Employment" means the number of graduates minus the number of graduates unavailable for employment.
- "Graduates Unavailable for Employment" means the graduates who, after graduation, die, become incarcerated, are called to active military duty, are international students that leave the United States or do not have a visa allowing employment in the United States, or are continuing their education in an accredited or bureau-approved postsecondary institution.
- "Graduates Employed in the Field" means graduates who beginning within six months after a student completes the applicable educational program are gainfully employed, whose employment has been reported, and for whom the institution has documented verification of employment. For occupations for which the state requires passing an examination, the six month period begins after the announcement of the examination results for the first examination available after a student completes an applicable educational program.



- "Placement Rate Employed in the Field" is calculated by dividing the number of graduates gainfully employed in the field by the number of graduates available for employment.
- "Number of Graduates Taking Exam" is the number of graduates who took the first available exam in the reported calendar year.
- "First Available Exam Date" is the date for the first available exam after a student completed a program.
- "Passage Rate" is calculated by dividing the number of graduates who passed the exam by the number of graduates who took the reported licensing exam.
- "Number Who Passed First Available Exam" is the number of graduates who took and passed the first available licensing exam after completing the program.
- "Salary" is as reported by graduate or graduate's employer.
- "No Salary Information Reported" is the number of graduates for whom, after making reasonable attempts, the school was not able to obtain salary information.
- "n/a" indicates that information is not available because either the program is too new or the information is not applicable to the program.



# STATE OF CALIFORNIA STUDENT'S RIGHT TO CANCEL

# A signed and dated copy of right to cancel must be attached to the enrollment agreement/graduate registration form of every California resident enrolling at DeVry University.

The Bureau for Private Postsecondary Education (BPPE) requires a full refund will be made to any student who cancels the enrollment agreement and obtains a refund of charges paid through attendance at the first class session, or the seventh day after enrollment, whichever is later.

DeVry's California Buyer's Right to Cancel policy allows students to cancel their enrollment agreement at any time prior to midnight of the tenth business day after signing an enrollment agreement, or through attendance at the first class session, whichever is later, for a return of all monies paid. The application fee will be refunded within 10 business days. To cancel enrollment, submit a signed and dated notice stating the applicant no longer wishes to enroll with the applicant's name and address (required to process the cancellation) to:

#### By mail:

DeVry University 1200 East Diehl Road Naperville, IL 60563 Attn: Customer Service

**By fax:** 630-574-1968

By email: DVUApplicationCancellations@devry.edu

My signature below certifies that I have read and understand the information contained in the California Student's Right to Cancel and that I have received an exact copy.

Student's Name (print)	Student's Signature	Date	
Advisor's Signature	Date		



Bachelor of Science in Technical Management

4 years with full-time enrollment 15301 Ventura Blvd., Building D-100 Sherman Oaks, CA 91403 818-713-8111

www.devry.edu

# SCHOOL PERFORMANCE FACT SHEET: Calendar years 2017 & 2018

**On-Time Completion Rates (Graduation Rates)** (includes data for the two calendar years prior to reporting)

Calendar Year	Number of Students Who Began The Program	Students Available for Graduation	Number of On- Time Graduates	On-Time Completion Rate
2017	99	99	47	47%
2018	135	135	63	47%

Student's Initials: \_\_\_\_\_ Date: \_\_\_\_





Calendar Year	Number of Students Who Began Program	Number of Graduates	Graduates Available for Employment	Graduates Employed in the Field	Placement Rate % Employed in the Field
2017	99	47	47	0	0%
2018	135	63	63	0	0%

Job Placement Rates (includes data for the two calendar years prior to reporting)

You may obtain from the institution a list of the employment positions determined to be in the field for which a student received education and training. For undergraduate programs, this information is found within the academic catalog accessible at <a href="https://www.devry.edu/d/US\_Catalog.pdf">https://www.devry.edu/d/US\_Catalog.pdf</a>. For graduate programs, this information is found within the academic catalog accessible at <a href="https://www.devry.edu/d/US\_Catalog.pdf">https://www.devry.edu/d/US\_Catalog.pdf</a>.

#### <u>Gainfully Employed Categories (includes data for the two calendar years prior to reporting)</u>

Calendar Year	Graduates Employed in the Field 20-29 Hours per Week	Graduates Employed in the Field at Least 30 Hours Per Week	Total Graduates Employed in the Field
2017	0	0	0
2018	0	0	0

Part-Time vs. Full-Time Employment

# Single Position vs. Concurrent Aggregated Position

Calendar Year	Graduates Employed in the Field in a Single Position	Graduates Employed in the Field in Concurrent Aggregated Positions	Total Graduates Employed in the Field
2017	0	0	0
2018	0	0	0



www.devry.edu

# Self-Employed / Freelance Positions

Calendar Year	Graduates Employed who are Self-Employed or Working Freelance	Total Graduates Employed in the Field
2017	0	0
2018	0	0

# **Institutional Employment**

Calendar Year	Graduates Employed in the Field who are Employed by the Institution, an Employer owned by the Institution, or an employer who Shares Ownership with the Institution.	Total Graduates Employed in the Field
2017	0	0
2018	0	0

Student's Initials: \_\_\_\_\_ Date: \_\_\_\_

Initial only after you have had sufficient time to read and understand the information.

# License Examination Passage Rates (includes data for the two calendar years prior to reporting)

This program does not prepare students for a state licensure examination or this information is not available.

Calendar Year	Number of Graduates	Number of Students Taking Exam	Number Who Passed Exam	Number Who Failed Exam	Passage Rate
2017	n/a	n/a	n/a	n/a	n/a
2018	n/a	n/a	n/a	n/a	n/a

Student's Initials: \_\_\_\_\_ Date: \_\_\_\_\_



#### Salary and Wage Information (includes data for the two calendar years prior to reporting)

Calendar Year	Graduates Available for Employment	Graduates Employed in Field	No Salary Information Reported
2017	47	0	0
2018	63	0	0

#### Annual Salary and Wages Reported for Graduates Employed in the Field

Calendar Year	\$1 - \$20,000	\$20,001 - \$25,000	\$25,001 - \$30,000	\$30,001 - \$35,000	\$35,001 - \$40,000	\$40,001 - \$45,000	\$45,001 - \$50,000
2017	0	0	0	0	0	0	0
2018	0	0	0	0	0	0	0

Calendar Year	\$50,001 - \$55,000	\$55,001 - \$60,000	\$60,001 - \$65,000	\$65,001 - \$70,000	\$70,001 - \$75,000	\$75,000 and Over
2017	0	0	0	0	0	0
2018	0	0	0	0	0	0

A list of sources used to substantiate salary disclosures is available from the school. To obtain this information, please contact a local student support advisor.

Student's Initials:\_\_\_\_\_Date: \_\_\_\_\_

#### Initial only after you have had sufficient time to read and understand the information.

#### Cost of Educational Program

Total charges for the program for students completing on time in 2017: \$63,444 Total charges may be higher for students that do not complete on time.

Total charges for the program for students completing on time in 2018: \$68,824 Total charges may be higher for students that do not complete on time.

Student's Initials: \_\_\_\_\_ Date: \_\_\_\_\_



# **Federal Student Loan Debt**

Calendar Year(s)	Most recent three year cohort default rate, as reported by the United States Department of Education. <sup>1</sup>	The percentage of enrolled students in 2017/18 receiving federal student loans to pay for this program.	The percentage of graduates in 2017/18 who took out federal student loans to pay for this program.	The average amount of federal student loan debt of 2017/18 graduates who took out federal student loans at this institution.
2017	11.2%	54%	56%	\$31,877
2018	9.9%	47%	57%	\$25,917

<sup>1</sup>The percentage of students who defaulted on their federal student loans is called the Cohort Default Rate (CDR). It shows the percentage of this school's students who were more than 270 days (9 months) behind on their federal student loans within three years of when the first payment was due. This is the most recent CDR reported by the U.S. Department of Education.

Student's Initials: \_\_\_\_\_ Date:



This fact sheet is filed with the Bureau for Private Postsecondary Education. Regardless of any information you may have relating to completion rates, placement rates, starting salaries, or license exam passage rates, this fact sheet contains the information as calculated pursuant to state law.

Any questions a student may have regarding this fact sheet that have not been satisfactorily answered by the institution may be directed to the Bureau for Private Postsecondary Education at 2535 Capitol Oaks Drive, Suite 400, Sacramento, CA 95833, www.bppe.ca.gov, toll-free telephone number (888) 370-7589 or by fax (916) 263-1897.

My signature below certifies that I have read and understand this School Performance Fact Sheet. The School Performance Fact Sheet was reviewed and discussed with a school official prior to signing an enrollment agreement.

Student's Name (print)

**Student's Signature** 

Date

**Advisor's Signature** 

Date



### **Definitions**

- "Number of Students Who Began the Program" means the number of students who began a program who were scheduled to complete the program within 100% of the published program length within the reporting calendar year and excludes all students who cancelled during the cancellation period.
- "Students Available for Graduation" is the number of students who began the program minus the number of students who have died, been incarcerated, or been called to active military duty.
- "Number of On-time Graduates" is the number of students who completed the program within 100% of the published program length within the reporting calendar year.
- "On-time Completion Rate" is the number of on-time graduates divided by the number of students available for graduation.
- "150% Graduates" is the number of students who completed the program within 150% of the program length (includes on-time graduates).
- "150% Completion Rate" is the number of students who completed the program in the reported calendar year within 150% of the published program length, including on-time graduates, divided by the number of students available for graduation.
- "Graduates Available for Employment" means the number of graduates minus the number of graduates unavailable for employment.
- "Graduates Unavailable for Employment" means the graduates who, after graduation, die, become incarcerated, are called to active military duty, are international students that leave the United States or do not have a visa allowing employment in the United States, or are continuing their education in an accredited or bureau-approved postsecondary institution.
- "Graduates Employed in the Field" means graduates who beginning within six months after a student completes the applicable educational program are gainfully employed, whose employment has been reported, and for whom the institution has documented verification of employment. For occupations for which the state requires passing an examination, the six month period begins after the announcement of the examination results for the first examination available after a student completes an applicable educational program.



- "Placement Rate Employed in the Field" is calculated by dividing the number of graduates gainfully employed in the field by the number of graduates available for employment.
- "Number of Graduates Taking Exam" is the number of graduates who took the first available exam in the reported calendar year.
- "First Available Exam Date" is the date for the first available exam after a student completed a program.
- "Passage Rate" is calculated by dividing the number of graduates who passed the exam by the number of graduates who took the reported licensing exam.
- "Number Who Passed First Available Exam" is the number of graduates who took and passed the first available licensing exam after completing the program.
- "Salary" is as reported by graduate or graduate's employer.
- "No Salary Information Reported" is the number of graduates for whom, after making reasonable attempts, the school was not able to obtain salary information.
- "n/a" indicates that information is not available because either the program is too new or the information is not applicable to the program.



# STATE OF CALIFORNIA STUDENT'S RIGHT TO CANCEL

# A signed and dated copy of right to cancel must be attached to the enrollment agreement/graduate registration form of every California resident enrolling at DeVry University.

The Bureau for Private Postsecondary Education (BPPE) requires a full refund will be made to any student who cancels the enrollment agreement and obtains a refund of charges paid through attendance at the first class session, or the seventh day after enrollment, whichever is later.

DeVry's California Buyer's Right to Cancel policy allows students to cancel their enrollment agreement at any time prior to midnight of the tenth business day after signing an enrollment agreement, or through attendance at the first class session, whichever is later, for a return of all monies paid. The application fee will be refunded within 10 business days. To cancel enrollment, submit a signed and dated notice stating the applicant no longer wishes to enroll with the applicant's name and address (required to process the cancellation) to:

#### By mail:

DeVry University 1200 East Diehl Road Naperville, IL 60563 Attn: Customer Service

**By fax:** 630-574-1968

By email: DVUApplicationCancellations@devry.edu

My signature below certifies that I have read and understand the information contained in the California Student's Right to Cancel and that I have received an exact copy.

Student's Name (print)	Student's Signature	Date	
Advisor's Signature	Date		



Bachelor of Science in Computer Information Systems

4 years with full-time enrollment
15301 Ventura Blvd., Building D-100
Sherman Oaks, CA 91403
818-713-8111

www.devry.edu

# SCHOOL PERFORMANCE FACT SHEET: Calendar years 2017 & 2018

**On-Time Completion Rates (Graduation Rates)** (includes data for the two calendar years prior to reporting)

Calendar Year	Number of Students Who Began The Program	Students Available for Graduation	Number of On- Time Graduates	On-Time Completion Rate
2017	61	61	17	28%
2018	61	61	7	11%

Student's Initials: \_\_\_\_\_ Date: \_\_\_\_



#### Job Placement Rates (includes data for the two calendar years prior to reporting)

Calendar Year	Number of Students Who Began Program	Number of Graduates	Graduates Available for Employment	Graduates Employed in the Field	Placement Rate % Employed in the Field
2017	61	17	17	0	0%
2018	61	7	7	0	0%

You may obtain from the institution a list of the employment positions determined to be in the field for which a student received education and training. For undergraduate programs, this information is found within the academic catalog accessible at <u>https://www.devry.edu/d/US\_Catalog.pdf</u>. For graduate programs, this information is found within the academic catalog accessible at <u>https://www.devry.edu/d/US\_Catalog.pdf</u>.

#### **<u>Gainfully Employed Categories</u>** (includes data for the two calendar years prior to reporting)

Calendar Year	Graduates Employed in the Field 20-29 Hours per Week	Graduates Employed in the Field at Least 30 Hours Per Week	Total Graduates Employed in the Field
2017	0	0	0
2018	0	0	0

#### Part-Time vs. Full-Time Employment

# Single Position vs. Concurrent Aggregated Position

Calendar Year	Graduates Employed in the Field in a Single Position	Graduates Employed in the Field in Concurrent Aggregated Positions	Total Graduates Employed in the Field
2017	0	0	0
2018	0	0	0



# Self-Employed / Freelance Positions

Calendar Year	Graduates Employed who are Self-Employed or Working Freelance	Total Graduates Employed in the Field
2017	0	0
2018	0	0

# **Institutional Employment**

Calendar Year	Graduates Employed in the Field who are Employed by the Institution, an Employer owned by the Institution, or an employer who Shares Ownership with the Institution.	Total Graduates Employed in the Field
2017	0	0
2018	0	0

Student's Initials: \_\_\_\_\_ Date: \_\_\_\_

Initial only after you have had sufficient time to read and understand the information.

# License Examination Passage Rates (includes data for the two calendar years prior to reporting)

This program does not prepare students for a state licensure examination or this information is not available.

Calendar Year	Number of Graduates	Number of Students Taking Exam	Number Who Passed Exam	Number Who Failed Exam	Passage Rate
2017	n/a	n/a	n/a	n/a	n/a
2018	n/a	n/a	n/a	n/a	n/a

Student's Initials: \_\_\_\_\_ Date: \_\_\_\_\_



#### Salary and Wage Information (includes data for the two calendar years prior to reporting)

Calendar Year	Graduates Available for Employment	Graduates Employed in Field	No Salary Information Reported
2017	17	0	0
2018	7	0	0

#### Annual Salary and Wages Reported for Graduates Employed in the Field

Calendar Year	\$1 - \$20,000	\$20,001 - \$25,000	\$25,001 - \$30,000	\$30,001 - \$35,000	\$35,001 - \$40,000	\$40,001 - \$45,000	\$45,001 - \$50,000
2017	0	0	0	0	0	0	0
2018	0	0	0	0	0	0	0

Calendar Year	\$50,001 - \$55,000	\$55,001 - \$60,000	\$60,001 - \$65,000	\$65,001 - \$70,000	\$70,001 - \$75,000	\$75,000 and Over
2017	0	0	0	0	0	0
2018	0	0	0	0	0	0

A list of sources used to substantiate salary disclosures is available from the school. To obtain this information, please contact a local student support advisor.

Student's Initials:\_\_\_\_\_Date: \_\_\_\_\_

#### Initial only after you have had sufficient time to read and understand the information.

#### Cost of Educational Program

Total charges for the program for students completing on time in 2017: \$64,418 Total charges may be higher for students that do not complete on time.

Total charges for the program for students completing on time in 2018: \$65,818 Total charges may be higher for students that do not complete on time.

Student's Initials: \_\_\_\_\_ Date: \_\_\_\_\_



# **Federal Student Loan Debt**

Calendar Year(s)	Most recent three year cohort default rate, as reported by the United States Department of Education. <sup>1</sup>	The percentage of enrolled students in 2017/18 receiving federal student loans to pay for this program.	The percentage of graduates in 2017/18 who took out federal student loans to pay for this program.	The average amount of federal student loan debt of 2017/18 graduates who took out federal student loans at this institution.
2017	11.2%	50%	0%	\$0
2018	9.9%	57%	50%	\$51,941

<sup>1</sup>The percentage of students who defaulted on their federal student loans is called the Cohort Default Rate (CDR). It shows the percentage of this school's students who were more than 270 days (9 months) behind on their federal student loans within three years of when the first payment was due. This is the most recent CDR reported by the U.S. Department of Education.

Student's Initials: \_\_\_\_\_ Date:



This fact sheet is filed with the Bureau for Private Postsecondary Education. Regardless of any information you may have relating to completion rates, placement rates, starting salaries, or license exam passage rates, this fact sheet contains the information as calculated pursuant to state law.

Any questions a student may have regarding this fact sheet that have not been satisfactorily answered by the institution may be directed to the Bureau for Private Postsecondary Education at 2535 Capitol Oaks Drive, Suite 400, Sacramento, CA 95833, www.bppe.ca.gov, toll-free telephone number (888) 370-7589 or by fax (916) 263-1897.

My signature below certifies that I have read and understand this School Performance Fact Sheet. The School Performance Fact Sheet was reviewed and discussed with a school official prior to signing an enrollment agreement.

Student's Name (print)

**Student's Signature** 

Date

**Advisor's Signature** 

Date



### **Definitions**

- "Number of Students Who Began the Program" means the number of students who began a program who were scheduled to complete the program within 100% of the published program length within the reporting calendar year and excludes all students who cancelled during the cancellation period.
- "Students Available for Graduation" is the number of students who began the program minus the number of students who have died, been incarcerated, or been called to active military duty.
- "Number of On-time Graduates" is the number of students who completed the program within 100% of the published program length within the reporting calendar year.
- "On-time Completion Rate" is the number of on-time graduates divided by the number of students available for graduation.
- "150% Graduates" is the number of students who completed the program within 150% of the program length (includes on-time graduates).
- "150% Completion Rate" is the number of students who completed the program in the reported calendar year within 150% of the published program length, including on-time graduates, divided by the number of students available for graduation.
- "Graduates Available for Employment" means the number of graduates minus the number of graduates unavailable for employment.
- "Graduates Unavailable for Employment" means the graduates who, after graduation, die, become incarcerated, are called to active military duty, are international students that leave the United States or do not have a visa allowing employment in the United States, or are continuing their education in an accredited or bureau-approved postsecondary institution.
- "Graduates Employed in the Field" means graduates who beginning within six months after a student completes the applicable educational program are gainfully employed, whose employment has been reported, and for whom the institution has documented verification of employment. For occupations for which the state requires passing an examination, the six month period begins after the announcement of the examination results for the first examination available after a student completes an applicable educational program.



- "Placement Rate Employed in the Field" is calculated by dividing the number of graduates gainfully employed in the field by the number of graduates available for employment.
- "Number of Graduates Taking Exam" is the number of graduates who took the first available exam in the reported calendar year.
- "First Available Exam Date" is the date for the first available exam after a student completed a program.
- "Passage Rate" is calculated by dividing the number of graduates who passed the exam by the number of graduates who took the reported licensing exam.
- "Number Who Passed First Available Exam" is the number of graduates who took and passed the first available licensing exam after completing the program.
- "Salary" is as reported by graduate or graduate's employer.
- "No Salary Information Reported" is the number of graduates for whom, after making reasonable attempts, the school was not able to obtain salary information.
- "n/a" indicates that information is not available because either the program is too new or the information is not applicable to the program.



# STATE OF CALIFORNIA STUDENT'S RIGHT TO CANCEL

# A signed and dated copy of right to cancel must be attached to the enrollment agreement/graduate registration form of every California resident enrolling at DeVry University.

The Bureau for Private Postsecondary Education (BPPE) requires a full refund will be made to any student who cancels the enrollment agreement and obtains a refund of charges paid through attendance at the first class session, or the seventh day after enrollment, whichever is later.

DeVry's California Buyer's Right to Cancel policy allows students to cancel their enrollment agreement at any time prior to midnight of the tenth business day after signing an enrollment agreement, or through attendance at the first class session, whichever is later, for a return of all monies paid. The application fee will be refunded within 10 business days. To cancel enrollment, submit a signed and dated notice stating the applicant no longer wishes to enroll with the applicant's name and address (required to process the cancellation) to:

#### By mail:

DeVry University 1200 East Diehl Road Naperville, IL 60563 Attn: Customer Service

**By fax:** 630-574-1968

By email: DVUApplicationCancellations@devry.edu

My signature below certifies that I have read and understand the information contained in the California Student's Right to Cancel and that I have received an exact copy.

Student's Name (print)	Student's Signature	Date	
Advisor's Signature	Date		



Graduate Certificate in CPA Preparation

2.5 years with full-time enrollment15301 Ventura Blvd., Building D-100Sherman Oaks, CA 91403818-713-8111

www.devry.edu

# SCHOOL PERFORMANCE FACT SHEET: Calendar years 2017 & 2018

**On-Time Completion Rates (Graduation Rates)** (includes data for the two calendar years prior to reporting)

Calendar Year	Number of Students Who Began The Program	Students Available for Graduation	Number of On- Time Graduates	On-Time Completion Rate
2017	0	0	0	0%
2018	0	0	0	0%

Student's Initials:\_\_\_\_\_Date: \_\_\_\_



#### Job Placement Rates (includes data for the two calendar years prior to reporting)

Calendar Year	Number of Students Who Began Program	Number of Graduates	Graduates Available for Employment	Graduates Employed in the Field	Placement Rate % Employed in the Field
2017	0	0	0	0	0%
2018	0	0	0	0	0%

You may obtain from the institution a list of the employment positions determined to be in the field for which a student received education and training. For undergraduate programs, this information is found within the academic catalog accessible at <u>https://www.devry.edu/d/US\_Catalog.pdf</u>. For graduate programs, this information is found within the academic catalog accessible at <u>https://www.devry.edu/d/US\_Catalog.pdf</u>.

#### **<u>Gainfully Employed Categories</u>** (includes data for the two calendar years prior to reporting)

Calendar Year	Graduates Employed in the Field 20-29 Hours per Week	Graduates Employed in the Field at Least 30 Hours Per Week	Total Graduates Employed in the Field
2017	0	0	0
2018	0	0	0

#### Part-Time vs. Full-Time Employment

# Single Position vs. Concurrent Aggregated Position

Calendar Year	Graduates Employed in the Field in a Single Position	Graduates Employed in the Field in Concurrent Aggregated Positions	Total Graduates Employed in the Field
2017	0	0	0
2018	0	0	0



# Self-Employed / Freelance Positions

Calendar Year	Graduates Employed who are Self-Employed or Working Freelance	Total Graduates Employed in the Field
2017	0	0
2018	0	0

# **Institutional Employment**

Calendar Year	Graduates Employed in the Field who are Employed by the Institution, an Employer owned by the Institution, or an employer who Shares Ownership with the Institution.	Total Graduates Employed in the Field
2017	0	0
2018	0	0

Student's Initials: \_\_\_\_\_ Date: \_\_\_\_

Initial only after you have had sufficient time to read and understand the information.

# License Examination Passage Rates (includes data for the two calendar years prior to reporting)

This program does not prepare students for a state licensure examination or this information is not available.

Calendar Year	Number of Graduates	Number of Students Taking Exam	Number Who Passed Exam	Number Who Failed Exam	Passage Rate
2017	n/a	n/a	n/a	n/a	n/a
2018	n/a	n/a	n/a	n/a	n/a

Student's Initials: \_\_\_\_\_ Date: \_\_\_\_\_



#### Salary and Wage Information (includes data for the two calendar years prior to reporting)

Calendar Year	Graduates Available for Employment	Graduates Employed in Field	No Salary Information Reported
2017	0	0	0
2018	0	0	0

#### Annual Salary and Wages Reported for Graduates Employed in the Field

Calendar Year	\$1 - \$20,000	\$20,001 - \$25,000	\$25,001 - \$30,000	\$30,001 - \$35,000	\$35,001 - \$40,000	\$40,001 - \$45,000	\$45,001 - \$50,000
2017	0	0	0	0	0	0	0
2018	0	0	0	0	0	0	0

Calendar Year	\$50,001 - \$55,000	\$55,001 - \$60,000	\$60,001 - \$65,000	\$65,001 - \$70,000	\$70,001 - \$75,000	\$75,000 and Over
2017	0	0	0	0	0	0
2018	0	0	0	0	0	0

A list of sources used to substantiate salary disclosures is available from the school. To obtain this information, please contact a local student support advisor.

Student's Initials:\_\_\_\_\_Date: \_\_\_\_\_

#### Initial only after you have had sufficient time to read and understand the information.

#### Cost of Educational Program

Total charges for the program for students completing on time in 2017: \$22,386 Total charges may be higher for students that do not complete on time.

Total charges for the program for students completing on time in 2018: \$22,386 Total charges may be higher for students that do not complete on time.

Student's Initials:\_\_\_\_\_Date: \_\_\_\_\_



# **Federal Student Loan Debt**

Calendar Year(s)	Most recent three year cohort default rate, as reported by the United States Department of Education. <sup>1</sup>	The percentage of enrolled students in 2017/18 receiving federal student loans to pay for this program.	The percentage of graduates in 2017/18 who took out federal student loans to pay for this program.	The average amount of federal student loan debt of 2017/18 graduates who took out federal student loans at this institution.
2017	11.2%	0%	0%	\$0
2018	9.9%	100%	0%	\$0

<sup>1</sup>The percentage of students who defaulted on their federal student loans is called the Cohort Default Rate (CDR). It shows the percentage of this school's students who were more than 270 days (9 months) behind on their federal student loans within three years of when the first payment was due. This is the most recent CDR reported by the U.S. Department of Education.

Student's Initials: \_\_\_\_\_ Date:



This fact sheet is filed with the Bureau for Private Postsecondary Education. Regardless of any information you may have relating to completion rates, placement rates, starting salaries, or license exam passage rates, this fact sheet contains the information as calculated pursuant to state law.

Any questions a student may have regarding this fact sheet that have not been satisfactorily answered by the institution may be directed to the Bureau for Private Postsecondary Education at 2535 Capitol Oaks Drive, Suite 400, Sacramento, CA 95833, www.bppe.ca.gov, toll-free telephone number (888) 370-7589 or by fax (916) 263-1897.

My signature below certifies that I have read and understand this School Performance Fact Sheet. The School Performance Fact Sheet was reviewed and discussed with a school official prior to signing an enrollment agreement.

Student's Name (print)

**Student's Signature** 

Date

**Advisor's Signature** 

Date



### **Definitions**

- "Number of Students Who Began the Program" means the number of students who began a program who were scheduled to complete the program within 100% of the published program length within the reporting calendar year and excludes all students who cancelled during the cancellation period.
- "Students Available for Graduation" is the number of students who began the program minus the number of students who have died, been incarcerated, or been called to active military duty.
- "Number of On-time Graduates" is the number of students who completed the program within 100% of the published program length within the reporting calendar year.
- "On-time Completion Rate" is the number of on-time graduates divided by the number of students available for graduation.
- "150% Graduates" is the number of students who completed the program within 150% of the program length (includes on-time graduates).
- "150% Completion Rate" is the number of students who completed the program in the reported calendar year within 150% of the published program length, including on-time graduates, divided by the number of students available for graduation.
- "Graduates Available for Employment" means the number of graduates minus the number of graduates unavailable for employment.
- "Graduates Unavailable for Employment" means the graduates who, after graduation, die, become incarcerated, are called to active military duty, are international students that leave the United States or do not have a visa allowing employment in the United States, or are continuing their education in an accredited or bureau-approved postsecondary institution.
- "Graduates Employed in the Field" means graduates who beginning within six months after a student completes the applicable educational program are gainfully employed, whose employment has been reported, and for whom the institution has documented verification of employment. For occupations for which the state requires passing an examination, the six month period begins after the announcement of the examination results for the first examination available after a student completes an applicable educational program.



- "Placement Rate Employed in the Field" is calculated by dividing the number of graduates gainfully employed in the field by the number of graduates available for employment.
- "Number of Graduates Taking Exam" is the number of graduates who took the first available exam in the reported calendar year.
- "First Available Exam Date" is the date for the first available exam after a student completed a program.
- "Passage Rate" is calculated by dividing the number of graduates who passed the exam by the number of graduates who took the reported licensing exam.
- "Number Who Passed First Available Exam" is the number of graduates who took and passed the first available licensing exam after completing the program.
- "Salary" is as reported by graduate or graduate's employer.
- "No Salary Information Reported" is the number of graduates for whom, after making reasonable attempts, the school was not able to obtain salary information.
- "n/a" indicates that information is not available because either the program is too new or the information is not applicable to the program.



# STATE OF CALIFORNIA STUDENT'S RIGHT TO CANCEL

# A signed and dated copy of right to cancel must be attached to the enrollment agreement/graduate registration form of every California resident enrolling at DeVry University.

The Bureau for Private Postsecondary Education (BPPE) requires a full refund will be made to any student who cancels the enrollment agreement and obtains a refund of charges paid through attendance at the first class session, or the seventh day after enrollment, whichever is later.

DeVry's California Buyer's Right to Cancel policy allows students to cancel their enrollment agreement at any time prior to midnight of the tenth business day after signing an enrollment agreement, or through attendance at the first class session, whichever is later, for a return of all monies paid. The application fee will be refunded within 10 business days. To cancel enrollment, submit a signed and dated notice stating the applicant no longer wishes to enroll with the applicant's name and address (required to process the cancellation) to:

#### By mail:

DeVry University 1200 East Diehl Road Naperville, IL 60563 Attn: Customer Service

**By fax:** 630-574-1968

By email: DVUApplicationCancellations@devry.edu

My signature below certifies that I have read and understand the information contained in the California Student's Right to Cancel and that I have received an exact copy.

Student's Name (print)	Student's Signature	Date	
Advisor's Signature	Date		



Master of Accounting and Financial Management

3.5/4 years with full-time enrollment 15301 Ventura Blvd., Building D-100 Sherman Oaks, CA 91403 818-713-8111

www.devry.edu

# SCHOOL PERFORMANCE FACT SHEET: Calendar years 2017 & 2018

**On-Time Completion Rates (Graduation Rates)** (includes data for the two calendar years prior to reporting)

Calendar Year	Number of Students Who Began The Program	Students Available for Graduation	Number of On- Time Graduates	On-Time Completion Rate
2017	24	24	10	42%
2018	25	25	4	16%

Student's Initials:\_\_\_\_\_Date: \_\_\_\_



#### Job Placement Rates (includes data for the two calendar years prior to reporting)

Calendar Year	Number of Students Who Began Program	Number of Graduates	Graduates Available for Employment	Graduates Employed in the Field	Placement Rate % Employed in the Field
2017	24	10	10	0	0%
2018	25	4	4	0	0%

You may obtain from the institution a list of the employment positions determined to be in the field for which a student received education and training. For undergraduate programs, this information is found within the academic catalog accessible at <a href="https://www.devry.edu/d/US">https://www.devry.edu/d/US</a> Catalog.pdf. For graduate programs, this information is found within the academic catalog accessible at <a href="https://www.devry.edu/d/US">https://www.devry.edu/d/US</a> Catalog.pdf. For graduate programs, this information is found within the academic catalog accessible at <a href="https://www.devry.edu/d/US">https://www.devry.edu/d/US</a> Catalog.pdf.

#### **<u>Gainfully Employed Categories</u>** (includes data for the two calendar years prior to reporting)

Calendar Year	Graduates Employed in the Field 20-29 Hours per Week	Graduates Employed in the Field at Least 30 Hours Per Week	Total Graduates Employed in the Field
2017	0	0	0
2018	0	0	0

#### Part-Time vs. Full-Time Employment

#### Single Position vs. Concurrent Aggregated Position

Calendar Year	Graduates Employed in the Field in a Single Position	Graduates Employed in the Field in Concurrent Aggregated Positions	Total Graduates Employed in the Field
2017	0	0	0
2018	0	0	0



# Self-Employed / Freelance Positions

Calendar Year	Graduates Employed who are Self-Employed or Working Freelance	Total Graduates Employed in the Field
2017	0	0
2018	0	0

# **Institutional Employment**

Calendar Year	Graduates Employed in the Field who are Employed by the Institution, an Employer owned by the Institution, or an employer who Shares Ownership with the Institution.	Total Graduates Employed in the Field
2017	0	0
2018	0	0

Student's Initials: \_\_\_\_\_ Date: \_\_\_\_

Initial only after you have had sufficient time to read and understand the information.

# License Examination Passage Rates (includes data for the two calendar years prior to reporting)

This program does not prepare students for a state licensure examination or this information is not available.

Calendar Year	Number of Graduates	Number of Students Taking Exam	Number Who Passed Exam	Number Who Failed Exam	Passage Rate
2017	n/a	n/a	n/a	n/a	n/a
2018	n/a	n/a	n/a	n/a	n/a

Student's Initials: \_\_\_\_\_ Date: \_\_\_\_\_



#### Salary and Wage Information (includes data for the two calendar years prior to reporting)

Calendar Year	Graduates Available for Employment	Graduates Employed in Field	No Salary Information Reported
2017	10	0	0
2018	4	0	0

#### Annual Salary and Wages Reported for Graduates Employed in the Field

Calendar Year	\$1 - \$20,000	\$20,001 - \$25,000	\$25,001 - \$30,000	\$30,001 - \$35,000	\$35,001 - \$40,000	\$40,001 - \$45,000	\$45,001 - \$50,000
2017	0	0	0	0	0	0	0
2018	0	0	0	0	0	0	0

Calendar Year	\$50,001 - \$55,000	\$55,001 - \$60,000	\$60,001 - \$65,000	\$65,001 - \$70,000	\$70,001 - \$75,000	\$75,000 and Over
2017	0	0	0	0	0	0
2018	0	0	0	0	0	0

A list of sources used to substantiate salary disclosures is available from the school. To obtain this information, please contact a local student support advisor.

Student's Initials:\_\_\_\_\_Date: \_\_\_\_\_

#### Initial only after you have had sufficient time to read and understand the information.

#### Cost of Educational Program

Total charges for the program for students completing on time in 2017: \$29,520 / \$31,344 Total charges may be higher for students that do not complete on time.

Total charges for the program for students completing on time in 2018: \$29,520 / \$31,344 Total charges may be higher for students that do not complete on time.

Student's Initials: \_\_\_\_\_ Date: \_\_\_\_\_



# **Federal Student Loan Debt**

Calendar Year(s)	Most recent three year cohort default rate, as reported by the United States Department of Education. <sup>1</sup>	The percentage of enrolled students in 2017/18 receiving federal student loans to pay for this program.	The percentage of graduates in 2017/18 who took out federal student loans to pay for this program.	The average amount of federal student loan debt of 2017/18 graduates who took out federal student loans at this institution.
2017	11.2%	37%	50%	\$78,338
2018	9.9%	56%	0%	\$0

<sup>1</sup>The percentage of students who defaulted on their federal student loans is called the Cohort Default Rate (CDR). It shows the percentage of this school's students who were more than 270 days (9 months) behind on their federal student loans within three years of when the first payment was due. This is the most recent CDR reported by the U.S. Department of Education.

Student's Initials: \_\_\_\_\_ Date:



This fact sheet is filed with the Bureau for Private Postsecondary Education. Regardless of any information you may have relating to completion rates, placement rates, starting salaries, or license exam passage rates, this fact sheet contains the information as calculated pursuant to state law.

Any questions a student may have regarding this fact sheet that have not been satisfactorily answered by the institution may be directed to the Bureau for Private Postsecondary Education at 2535 Capitol Oaks Drive, Suite 400, Sacramento, CA 95833, www.bppe.ca.gov, toll-free telephone number (888) 370-7589 or by fax (916) 263-1897.

My signature below certifies that I have read and understand this School Performance Fact Sheet. The School Performance Fact Sheet was reviewed and discussed with a school official prior to signing an enrollment agreement.

Student's Name (print)

**Student's Signature** 

Date

**Advisor's Signature** 

Date



### **Definitions**

- "Number of Students Who Began the Program" means the number of students who began a program who were scheduled to complete the program within 100% of the published program length within the reporting calendar year and excludes all students who cancelled during the cancellation period.
- "Students Available for Graduation" is the number of students who began the program minus the number of students who have died, been incarcerated, or been called to active military duty.
- "Number of On-time Graduates" is the number of students who completed the program within 100% of the published program length within the reporting calendar year.
- "On-time Completion Rate" is the number of on-time graduates divided by the number of students available for graduation.
- "150% Graduates" is the number of students who completed the program within 150% of the program length (includes on-time graduates).
- "150% Completion Rate" is the number of students who completed the program in the reported calendar year within 150% of the published program length, including on-time graduates, divided by the number of students available for graduation.
- "Graduates Available for Employment" means the number of graduates minus the number of graduates unavailable for employment.
- "Graduates Unavailable for Employment" means the graduates who, after graduation, die, become incarcerated, are called to active military duty, are international students that leave the United States or do not have a visa allowing employment in the United States, or are continuing their education in an accredited or bureau-approved postsecondary institution.
- "Graduates Employed in the Field" means graduates who beginning within six months after a student completes the applicable educational program are gainfully employed, whose employment has been reported, and for whom the institution has documented verification of employment. For occupations for which the state requires passing an examination, the six month period begins after the announcement of the examination results for the first examination available after a student completes an applicable educational program.



- "Placement Rate Employed in the Field" is calculated by dividing the number of graduates gainfully employed in the field by the number of graduates available for employment.
- "Number of Graduates Taking Exam" is the number of graduates who took the first available exam in the reported calendar year.
- "First Available Exam Date" is the date for the first available exam after a student completed a program.
- "Passage Rate" is calculated by dividing the number of graduates who passed the exam by the number of graduates who took the reported licensing exam.
- "Number Who Passed First Available Exam" is the number of graduates who took and passed the first available licensing exam after completing the program.
- "Salary" is as reported by graduate or graduate's employer.
- "No Salary Information Reported" is the number of graduates for whom, after making reasonable attempts, the school was not able to obtain salary information.
- "n/a" indicates that information is not available because either the program is too new or the information is not applicable to the program.



# STATE OF CALIFORNIA STUDENT'S RIGHT TO CANCEL

# A signed and dated copy of right to cancel must be attached to the enrollment agreement/graduate registration form of every California resident enrolling at DeVry University.

The Bureau for Private Postsecondary Education (BPPE) requires a full refund will be made to any student who cancels the enrollment agreement and obtains a refund of charges paid through attendance at the first class session, or the seventh day after enrollment, whichever is later.

DeVry's California Buyer's Right to Cancel policy allows students to cancel their enrollment agreement at any time prior to midnight of the tenth business day after signing an enrollment agreement, or through attendance at the first class session, whichever is later, for a return of all monies paid. The application fee will be refunded within 10 business days. To cancel enrollment, submit a signed and dated notice stating the applicant no longer wishes to enroll with the applicant's name and address (required to process the cancellation) to:

#### By mail:

DeVry University 1200 East Diehl Road Naperville, IL 60563 Attn: Customer Service

**By fax:** 630-574-1968

By email: DVUApplicationCancellations@devry.edu

My signature below certifies that I have read and understand the information contained in the California Student's Right to Cancel and that I have received an exact copy.

Student's Name (print)	Student's Signature	Date	
Advisor's Signature	Date		



Master of Business Administration

4 years with full-time enrollment 15301 Ventura Blvd., Building D-100 Sherman Oaks, CA 91403 818-713-8111

www.devry.edu

# SCHOOL PERFORMANCE FACT SHEET: Calendar years 2017 & 2018

**On-Time Completion Rates (Graduation Rates)** (includes data for the two calendar years prior to reporting)

Calendar Year	Number of Students Who Began The Program	Students Available for Graduation	Number of On- Time Graduates	On-Time Completion Rate
2017	75	75	42	56%
2018	83	83	38	46%

Student's Initials: \_\_\_\_\_ Date: \_\_\_\_



Calendar Year	Number of Students Who Began Program	Number of Graduates	Graduates Available for Employment	Graduates Employed in the Field	Placement Rate % Employed in the Field
2017	75	42	42	0	0%
2018	83	38	38	0	0%

Job Placement Rates (includes data for the two calendar years prior to reporting)

You may obtain from the institution a list of the employment positions determined to be in the field for which a student received education and training. For undergraduate programs, this information is found within the academic catalog accessible at <a href="https://www.devry.edu/d/US\_Catalog.pdf">https://www.devry.edu/d/US\_Catalog.pdf</a>. For graduate programs, this information is found within the academic catalog accessible at <a href="https://www.devry.edu/d/US\_Catalog.pdf">https://www.devry.edu/d/US\_Catalog.pdf</a>. For graduate programs, this information is found within the academic catalog accessible at <a href="https://www.devry.edu/d/US\_Catalog.pdf">https://www.devry.edu/d/US\_Catalog.pdf</a>.

#### <u>Gainfully Employed Categories (includes data for the two calendar years prior to reporting)</u>

Calendar Year	Graduates Employed in the Field 20-29 Hours per Week	Graduates Employed in the Field at Least 30 Hours Per Week	Total Graduates Employed in the Field
2017	0	0	0
2018	0	0	0

Part-Time vs. Full-Time Employment

# Single Position vs. Concurrent Aggregated Position

Calendar Year	Graduates Employed in the Field in a Single Position	Graduates Employed in the Field in Concurrent Aggregated Positions	Total Graduates Employed in the Field
2017	0	0	0
2018	0	0	0



# Self-Employed / Freelance Positions

Calendar Year	Graduates Employed who are Self-Employed or Working Freelance	Total Graduates Employed in the Field
2017	0	0
2018	0	0

# **Institutional Employment**

Calendar Year	Graduates Employed in the Field who are Employed by the Institution, an Employer owned by the Institution, or an employer who Shares Ownership with the Institution.	Total Graduates Employed in the Field
2017	0	0
2018	0	0

Student's Initials: \_\_\_\_\_ Date: \_\_\_\_

Initial only after you have had sufficient time to read and understand the information.

# License Examination Passage Rates (includes data for the two calendar years prior to reporting)

This program does not prepare students for a state licensure examination or this information is not available.

Calendar Year	Number of Graduates	Number of Students Taking Exam	Number Who Passed Exam	Number Who Failed Exam	Passage Rate
2017	n/a	n/a	n/a	n/a	n/a
2018	n/a	n/a	n/a	n/a	n/a

Student's Initials: \_\_\_\_\_ Date: \_\_\_\_\_



#### Salary and Wage Information (includes data for the two calendar years prior to reporting)

Calendar Year	Graduates Available for Employment	Graduates Employed in Field	No Salary Information Reported
2017	42	0	0
2018	38	0	0

#### Annual Salary and Wages Reported for Graduates Employed in the Field

Calendar Year	\$1 - \$20,000	\$20,001 - \$25,000	\$25,001 - \$30,000	\$30,001 - \$35,000	\$35,001 - \$40,000	\$40,001 - \$45,000	\$45,001 - \$50,000
2017	0	0	0	0	0	0	0
2018	0	0	0	0	0	0	0

Calendar Year	\$50,001 - \$55,000	\$55,001 - \$60,000	\$60,001 - \$65,000	\$65,001 - \$70,000	\$70,001 - \$75,000	\$75,000 and Over
2017	0	0	0	0	0	0
2018	0	0	0	0	0	0

A list of sources used to substantiate salary disclosures is available from the school. To obtain this information, please contact a local student support advisor.

Student's Initials:\_\_\_\_\_Date: \_\_\_\_\_

#### Initial only after you have had sufficient time to read and understand the information.

#### Cost of Educational Program

Total charges for the program for students completing on time in 2017: \$31,344 / \$38,478 / \$45,612 Total charges may be higher for students that do not complete on time.

Total charges for the program for students completing on time in 2018: \$31,344 / \$38,478 / \$45,612 Total charges may be higher for students that do not complete on time.

Student's Initials: \_\_\_\_\_ Date: \_\_\_\_\_



# **Federal Student Loan Debt**

Calendar Year(s)	Most recent three year cohort default rate, as reported by the United States Department of Education. <sup>1</sup>	The percentage of enrolled students in 2017/18 receiving federal student loans to pay for this program.	The percentage of graduates in 2017/18 who took out federal student loans to pay for this program.	The average amount of federal student loan debt of 2017/18 graduates who took out federal student loans at this institution.
2017	11.2%	34%	38%	\$49,545
2018	9.9%	36%	47%	\$39,543

<sup>1</sup>The percentage of students who defaulted on their federal student loans is called the Cohort Default Rate (CDR). It shows the percentage of this school's students who were more than 270 days (9 months) behind on their federal student loans within three years of when the first payment was due. This is the most recent CDR reported by the U.S. Department of Education.

Student's Initials: \_\_\_\_\_ Date:



This fact sheet is filed with the Bureau for Private Postsecondary Education. Regardless of any information you may have relating to completion rates, placement rates, starting salaries, or license exam passage rates, this fact sheet contains the information as calculated pursuant to state law.

Any questions a student may have regarding this fact sheet that have not been satisfactorily answered by the institution may be directed to the Bureau for Private Postsecondary Education at 2535 Capitol Oaks Drive, Suite 400, Sacramento, CA 95833, www.bppe.ca.gov, toll-free telephone number (888) 370-7589 or by fax (916) 263-1897.

My signature below certifies that I have read and understand this School Performance Fact Sheet. The School Performance Fact Sheet was reviewed and discussed with a school official prior to signing an enrollment agreement.

Student's Name (print)

**Student's Signature** 

Date

**Advisor's Signature** 

Date



### **Definitions**

- "Number of Students Who Began the Program" means the number of students who began a program who were scheduled to complete the program within 100% of the published program length within the reporting calendar year and excludes all students who cancelled during the cancellation period.
- "Students Available for Graduation" is the number of students who began the program minus the number of students who have died, been incarcerated, or been called to active military duty.
- "Number of On-time Graduates" is the number of students who completed the program within 100% of the published program length within the reporting calendar year.
- "On-time Completion Rate" is the number of on-time graduates divided by the number of students available for graduation.
- "150% Graduates" is the number of students who completed the program within 150% of the program length (includes on-time graduates).
- "150% Completion Rate" is the number of students who completed the program in the reported calendar year within 150% of the published program length, including on-time graduates, divided by the number of students available for graduation.
- "Graduates Available for Employment" means the number of graduates minus the number of graduates unavailable for employment.
- "Graduates Unavailable for Employment" means the graduates who, after graduation, die, become incarcerated, are called to active military duty, are international students that leave the United States or do not have a visa allowing employment in the United States, or are continuing their education in an accredited or bureau-approved postsecondary institution.
- "Graduates Employed in the Field" means graduates who beginning within six months after a student completes the applicable educational program are gainfully employed, whose employment has been reported, and for whom the institution has documented verification of employment. For occupations for which the state requires passing an examination, the six month period begins after the announcement of the examination results for the first examination available after a student completes an applicable educational program.



- "Placement Rate Employed in the Field" is calculated by dividing the number of graduates gainfully employed in the field by the number of graduates available for employment.
- "Number of Graduates Taking Exam" is the number of graduates who took the first available exam in the reported calendar year.
- "First Available Exam Date" is the date for the first available exam after a student completed a program.
- "Passage Rate" is calculated by dividing the number of graduates who passed the exam by the number of graduates who took the reported licensing exam.
- "Number Who Passed First Available Exam" is the number of graduates who took and passed the first available licensing exam after completing the program.
- "Salary" is as reported by graduate or graduate's employer.
- "No Salary Information Reported" is the number of graduates for whom, after making reasonable attempts, the school was not able to obtain salary information.
- "n/a" indicates that information is not available because either the program is too new or the information is not applicable to the program.



# STATE OF CALIFORNIA STUDENT'S RIGHT TO CANCEL

# A signed and dated copy of right to cancel must be attached to the enrollment agreement/graduate registration form of every California resident enrolling at DeVry University.

The Bureau for Private Postsecondary Education (BPPE) requires a full refund will be made to any student who cancels the enrollment agreement and obtains a refund of charges paid through attendance at the first class session, or the seventh day after enrollment, whichever is later.

DeVry's California Buyer's Right to Cancel policy allows students to cancel their enrollment agreement at any time prior to midnight of the tenth business day after signing an enrollment agreement, or through attendance at the first class session, whichever is later, for a return of all monies paid. The application fee will be refunded within 10 business days. To cancel enrollment, submit a signed and dated notice stating the applicant no longer wishes to enroll with the applicant's name and address (required to process the cancellation) to:

#### By mail:

DeVry University 1200 East Diehl Road Naperville, IL 60563 Attn: Customer Service

**By fax:** 630-574-1968

By email: DVUApplicationCancellations@devry.edu

My signature below certifies that I have read and understand the information contained in the California Student's Right to Cancel and that I have received an exact copy.

Student's Name (print)	Student's Signature	Date	
Advisor's Signature	Date		



Master of Human Resource Management

3.5 years with full-time enrollment15301 Ventura Blvd., Building D-100Sherman Oaks, CA 91403818-713-8111

www.devry.edu

# SCHOOL PERFORMANCE FACT SHEET: Calendar years 2017 & 2018

**On-Time Completion Rates (Graduation Rates)** (includes data for the two calendar years prior to reporting)

Calendar Year	Number of Students Who Began The Program	Students Available for Graduation	Number of On- Time Graduates	On-Time Completion Rate
2017	10	10	6	60%
2018	14	14	7	50%

Student's Initials: \_\_\_\_\_ Date: \_\_\_\_



#### Job Placement Rates (includes data for the two calendar years prior to reporting)

Calendar Year	Number of Students Who Began Program	Number of Graduates	Graduates Available for Employment	Graduates Employed in the Field	Placement Rate % Employed in the Field
2017	10	6	6	0	0%
2018	14	7	7	0	0%

You may obtain from the institution a list of the employment positions determined to be in the field for which a student received education and training. For undergraduate programs, this information is found within the academic catalog accessible at <a href="https://www.devry.edu/d/US">https://www.devry.edu/d/US</a> Catalog.pdf. For graduate programs, this information is found within the academic catalog accessible at <a href="https://www.devry.edu/d/US">https://www.devry.edu/d/US</a> Catalog.pdf. For graduate programs, this information is found within the academic catalog accessible at <a href="https://www.devry.edu/d/US">https://www.devry.edu/d/US</a> Catalog.pdf.

#### <u>Gainfully Employed Categories (includes data for the two calendar years prior to reporting)</u>

Calendar Year	Graduates Employed in the Field 20-29 Hours per Week	Graduates Employed in the Field at Least 30 Hours Per Week	Total Graduates Employed in the Field
2017	0	0	0
2018	0	0	0

#### Part-Time vs. Full-Time Employment

#### Single Position vs. Concurrent Aggregated Position

Calendar Year	Graduates Employed in the Field in a Single Position	Graduates Employed in the Field in Concurrent Aggregated Positions	Total Graduates Employed in the Field
2017	0	0	0
2018	0	0	0



# Self-Employed / Freelance Positions

Calendar Year	Graduates Employed who are Self-Employed or Working Freelance	Total Graduates Employed in the Field
2017	0	0
2018	0	0

# **Institutional Employment**

Calendar Year	Graduates Employed in the Field who are Employed by the Institution, an Employer owned by the Institution, or an employer who Shares Ownership with the Institution.	Total Graduates Employed in the Field
2017	0	0
2018	0	0

Student's Initials: \_\_\_\_\_ Date: \_\_\_\_

Initial only after you have had sufficient time to read and understand the information.

# License Examination Passage Rates (includes data for the two calendar years prior to reporting)

This program does not prepare students for a state licensure examination or this information is not available.

Calendar Year	Number of Graduates	Number of Students Taking Exam	Number Who Passed Exam	Number Who Failed Exam	Passage Rate
2017	n/a	n/a	n/a	n/a	n/a
2018	n/a	n/a	n/a	n/a	n/a

Student's Initials: \_\_\_\_\_ Date: \_\_\_\_\_



#### Salary and Wage Information (includes data for the two calendar years prior to reporting)

Calendar Year	Graduates Available for Employment	Graduates Employed in Field	No Salary Information Reported
2017	6	0	0
2018	7	0	0

#### Annual Salary and Wages Reported for Graduates Employed in the Field

Calendar Year	\$1 - \$20,000	\$20,001 - \$25,000	\$25,001 - \$30,000	\$30,001 - \$35,000	\$35,001 - \$40,000	\$40,001 - \$45,000	\$45,001 - \$50,000
2017	0	0	0	0	0	0	0
2018	0	0	0	0	0	0	0

Calendar Year	\$50,001 - \$55,000	\$55,001 - \$60,000	\$60,001 - \$65,000	\$65,001 - \$70,000	\$70,001 - \$75,000	\$75,000 and Over
2017	0	0	0	0	0	0
2018	0	0	0	0	0	0

A list of sources used to substantiate salary disclosures is available from the school. To obtain this information, please contact a local student support advisor.

Student's Initials:\_\_\_\_\_Date: \_\_\_\_\_

#### Initial only after you have had sufficient time to read and understand the information.

#### Cost of Educational Program

Total charges for the program for students completing on time in 2017: \$31,344 Total charges may be higher for students that do not complete on time.

Total charges for the program for students completing on time in 2018: \$31,344 Total charges may be higher for students that do not complete on time.

Student's Initials: \_\_\_\_\_ Date: \_\_\_\_\_



# **Federal Student Loan Debt**

Calendar Year(s)	Most recent three year cohort default rate, as reported by the United States Department of Education. <sup>1</sup>	The percentage of enrolled students in 2017/18 receiving federal student loans to pay for this program.	The percentage of graduates in 2017/18 who took out federal student loans to pay for this program.	The average amount of federal student loan debt of 2017/18 graduates who took out federal student loans at this institution.
2017	11.2%	60%	100%	\$50,307
2018	9.9%	75%	80%	\$54,219

<sup>1</sup>The percentage of students who defaulted on their federal student loans is called the Cohort Default Rate (CDR). It shows the percentage of this school's students who were more than 270 days (9 months) behind on their federal student loans within three years of when the first payment was due. This is the most recent CDR reported by the U.S. Department of Education.

Student's Initials: \_\_\_\_\_ Date:



This fact sheet is filed with the Bureau for Private Postsecondary Education. Regardless of any information you may have relating to completion rates, placement rates, starting salaries, or license exam passage rates, this fact sheet contains the information as calculated pursuant to state law.

Any questions a student may have regarding this fact sheet that have not been satisfactorily answered by the institution may be directed to the Bureau for Private Postsecondary Education at 2535 Capitol Oaks Drive, Suite 400, Sacramento, CA 95833, www.bppe.ca.gov, toll-free telephone number (888) 370-7589 or by fax (916) 263-1897.

My signature below certifies that I have read and understand this School Performance Fact Sheet. The School Performance Fact Sheet was reviewed and discussed with a school official prior to signing an enrollment agreement.

Student's Name (print)

**Student's Signature** 

Date

**Advisor's Signature** 

Date



### **Definitions**

- "Number of Students Who Began the Program" means the number of students who began a program who were scheduled to complete the program within 100% of the published program length within the reporting calendar year and excludes all students who cancelled during the cancellation period.
- "Students Available for Graduation" is the number of students who began the program minus the number of students who have died, been incarcerated, or been called to active military duty.
- "Number of On-time Graduates" is the number of students who completed the program within 100% of the published program length within the reporting calendar year.
- "On-time Completion Rate" is the number of on-time graduates divided by the number of students available for graduation.
- "150% Graduates" is the number of students who completed the program within 150% of the program length (includes on-time graduates).
- "150% Completion Rate" is the number of students who completed the program in the reported calendar year within 150% of the published program length, including on-time graduates, divided by the number of students available for graduation.
- "Graduates Available for Employment" means the number of graduates minus the number of graduates unavailable for employment.
- "Graduates Unavailable for Employment" means the graduates who, after graduation, die, become incarcerated, are called to active military duty, are international students that leave the United States or do not have a visa allowing employment in the United States, or are continuing their education in an accredited or bureau-approved postsecondary institution.
- "Graduates Employed in the Field" means graduates who beginning within six months after a student completes the applicable educational program are gainfully employed, whose employment has been reported, and for whom the institution has documented verification of employment. For occupations for which the state requires passing an examination, the six month period begins after the announcement of the examination results for the first examination available after a student completes an applicable educational program.



- "Placement Rate Employed in the Field" is calculated by dividing the number of graduates gainfully employed in the field by the number of graduates available for employment.
- "Number of Graduates Taking Exam" is the number of graduates who took the first available exam in the reported calendar year.
- "First Available Exam Date" is the date for the first available exam after a student completed a program.
- "Passage Rate" is calculated by dividing the number of graduates who passed the exam by the number of graduates who took the reported licensing exam.
- "Number Who Passed First Available Exam" is the number of graduates who took and passed the first available licensing exam after completing the program.
- "Salary" is as reported by graduate or graduate's employer.
- "No Salary Information Reported" is the number of graduates for whom, after making reasonable attempts, the school was not able to obtain salary information.
- "n/a" indicates that information is not available because either the program is too new or the information is not applicable to the program.



# STATE OF CALIFORNIA STUDENT'S RIGHT TO CANCEL

# A signed and dated copy of right to cancel must be attached to the enrollment agreement/graduate registration form of every California resident enrolling at DeVry University.

The Bureau for Private Postsecondary Education (BPPE) requires a full refund will be made to any student who cancels the enrollment agreement and obtains a refund of charges paid through attendance at the first class session, or the seventh day after enrollment, whichever is later.

DeVry's California Buyer's Right to Cancel policy allows students to cancel their enrollment agreement at any time prior to midnight of the tenth business day after signing an enrollment agreement, or through attendance at the first class session, whichever is later, for a return of all monies paid. The application fee will be refunded within 10 business days. To cancel enrollment, submit a signed and dated notice stating the applicant no longer wishes to enroll with the applicant's name and address (required to process the cancellation) to:

#### By mail:

DeVry University 1200 East Diehl Road Naperville, IL 60563 Attn: Customer Service

**By fax:** 630-574-1968

By email: DVUApplicationCancellations@devry.edu

My signature below certifies that I have read and understand the information contained in the California Student's Right to Cancel and that I have received an exact copy.

Student's Name (print)	Student's Signature	Date	
Advisor's Signature	Date		



Master of Information Systems Management

4 years with full-time enrollment
15301 Ventura Blvd., Building D-100
Sherman Oaks, CA 91403
818-713-8111

www.devry.edu

# SCHOOL PERFORMANCE FACT SHEET: Calendar years 2017 & 2018

**On-Time Completion Rates (Graduation Rates)** (includes data for the two calendar years prior to reporting)

Calendar Year	Number of Students Who Began The Program	Students Available for Graduation	Number of On- Time Graduates	On-Time Completion Rate
2017	23	23	7	30%
2018	22	22	11	50%

Student's Initials: \_\_\_\_\_ Date: \_\_\_\_



#### Job Placement Rates (includes data for the two calendar years prior to reporting)

Calendar Year	Number of Students Who Began Program	Number of Graduates	Graduates Available for Employment	Graduates Employed in the Field	Placement Rate % Employed in the Field
2017	23	7	7	0	0%
2018	22	11	11	0	0%

You may obtain from the institution a list of the employment positions determined to be in the field for which a student received education and training. For undergraduate programs, this information is found within the academic catalog accessible at <a href="https://www.devry.edu/d/US">https://www.devry.edu/d/US</a> Catalog.pdf. For graduate programs, this information is found within the academic catalog accessible at <a href="https://www.devry.edu/d/US">https://www.devry.edu/d/US</a> Catalog.pdf. For graduate programs, this information is found within the academic catalog accessible at <a href="https://www.devry.edu/d/US">https://www.devry.edu/d/US</a> Catalog.pdf.

#### <u>Gainfully Employed Categories (includes data for the two calendar years prior to reporting)</u>

Calendar Year	Graduates Employed in the Field 20-29 Hours per Week	Graduates Employed in the Field at Least 30 Hours Per Week	Total Graduates Employed in the Field
2017	0	0	0
2018	0	0	0

#### Part-Time vs. Full-Time Employment

# Single Position vs. Concurrent Aggregated Position

Calendar Year	Graduates Employed in the Field in a Single Position	Graduates Employed in the Field in Concurrent Aggregated Positions	Total Graduates Employed in the Field
2017	0	0	0
2018	0	0	0



# Self-Employed / Freelance Positions

Calendar Year	Graduates Employed who are Self-Employed or Working Freelance	Total Graduates Employed in the Field
2017	0	0
2018	0	0

# **Institutional Employment**

Calendar Year	Graduates Employed in the Field who are Employed by the Institution, an Employer owned by the Institution, or an employer who Shares Ownership with the Institution.	Total Graduates Employed in the Field
2017	0	0
2018	0	0

Student's Initials: \_\_\_\_\_ Date: \_\_\_\_

Initial only after you have had sufficient time to read and understand the information.

# License Examination Passage Rates (includes data for the two calendar years prior to reporting)

This program does not prepare students for a state licensure examination or this information is not available.

Calendar Year	Number of Graduates	Number of Students Taking Exam	Number Who Passed Exam	Number Who Failed Exam	Passage Rate
2017	n/a	n/a	n/a	n/a	n/a
2018	n/a	n/a	n/a	n/a	n/a

Student's Initials: \_\_\_\_\_ Date: \_\_\_\_\_



#### Salary and Wage Information (includes data for the two calendar years prior to reporting)

Calendar Year	Graduates Available for Employment	Graduates Employed in Field	No Salary Information Reported
2017	7	0	0
2018	11	0	0

#### Annual Salary and Wages Reported for Graduates Employed in the Field

Calendar Year	\$1 - \$20,000	\$20,001 - \$25,000	\$25,001 - \$30,000	\$30,001 - \$35,000	\$35,001 - \$40,000	\$40,001 - \$45,000	\$45,001 - \$50,000
2017	0	0	0	0	0	0	0
2018	0	0	0	0	0	0	0

Calendar Year	\$50,001 - \$55,000	\$55,001 - \$60,000	\$60,001 - \$65,000	\$65,001 - \$70,000	\$70,001 - \$75,000	\$75,000 and Over
2017	0	0	0	0	0	0
2018	0	0	0	0	0	0

A list of sources used to substantiate salary disclosures is available from the school. To obtain this information, please contact a local student support advisor.

Student's Initials:\_\_\_\_\_Date: \_\_\_\_\_

#### Initial only after you have had sufficient time to read and understand the information.

#### Cost of Educational Program

Total charges for the program for students completing on time in 2017: \$36,100 Total charges may be higher for students that do not complete on time.

Total charges for the program for students completing on time in 2018: \$36,100 Total charges may be higher for students that do not complete on time.

Student's Initials: \_\_\_\_\_ Date: \_\_\_\_\_



# **Federal Student Loan Debt**

Calendar Year(s)	Most recent three year cohort default rate, as reported by the United States Department of Education. <sup>1</sup>	The percentage of enrolled students in 2017/18 receiving federal student loans to pay for this program.	The percentage of graduates in 2017/18 who took out federal student loans to pay for this program.	The average amount of federal student loan debt of 2017/18 graduates who took out federal student loans at this institution.
2017	11.2%	81%	75%	\$30,761
2018	9.9%	63%	100%	\$50,505

<sup>1</sup>The percentage of students who defaulted on their federal student loans is called the Cohort Default Rate (CDR). It shows the percentage of this school's students who were more than 270 days (9 months) behind on their federal student loans within three years of when the first payment was due. This is the most recent CDR reported by the U.S. Department of Education.

Student's Initials: \_\_\_\_\_ Date:



This fact sheet is filed with the Bureau for Private Postsecondary Education. Regardless of any information you may have relating to completion rates, placement rates, starting salaries, or license exam passage rates, this fact sheet contains the information as calculated pursuant to state law.

Any questions a student may have regarding this fact sheet that have not been satisfactorily answered by the institution may be directed to the Bureau for Private Postsecondary Education at 2535 Capitol Oaks Drive, Suite 400, Sacramento, CA 95833, www.bppe.ca.gov, toll-free telephone number (888) 370-7589 or by fax (916) 263-1897.

My signature below certifies that I have read and understand this School Performance Fact Sheet. The School Performance Fact Sheet was reviewed and discussed with a school official prior to signing an enrollment agreement.

Student's Name (print)

**Student's Signature** 

Date

**Advisor's Signature** 

Date



### **Definitions**

- "Number of Students Who Began the Program" means the number of students who began a program who were scheduled to complete the program within 100% of the published program length within the reporting calendar year and excludes all students who cancelled during the cancellation period.
- "Students Available for Graduation" is the number of students who began the program minus the number of students who have died, been incarcerated, or been called to active military duty.
- "Number of On-time Graduates" is the number of students who completed the program within 100% of the published program length within the reporting calendar year.
- "On-time Completion Rate" is the number of on-time graduates divided by the number of students available for graduation.
- "150% Graduates" is the number of students who completed the program within 150% of the program length (includes on-time graduates).
- "150% Completion Rate" is the number of students who completed the program in the reported calendar year within 150% of the published program length, including on-time graduates, divided by the number of students available for graduation.
- "Graduates Available for Employment" means the number of graduates minus the number of graduates unavailable for employment.
- "Graduates Unavailable for Employment" means the graduates who, after graduation, die, become incarcerated, are called to active military duty, are international students that leave the United States or do not have a visa allowing employment in the United States, or are continuing their education in an accredited or bureau-approved postsecondary institution.
- "Graduates Employed in the Field" means graduates who beginning within six months after a student completes the applicable educational program are gainfully employed, whose employment has been reported, and for whom the institution has documented verification of employment. For occupations for which the state requires passing an examination, the six month period begins after the announcement of the examination results for the first examination available after a student completes an applicable educational program.



- "Placement Rate Employed in the Field" is calculated by dividing the number of graduates gainfully employed in the field by the number of graduates available for employment.
- "Number of Graduates Taking Exam" is the number of graduates who took the first available exam in the reported calendar year.
- "First Available Exam Date" is the date for the first available exam after a student completed a program.
- "Passage Rate" is calculated by dividing the number of graduates who passed the exam by the number of graduates who took the reported licensing exam.
- "Number Who Passed First Available Exam" is the number of graduates who took and passed the first available licensing exam after completing the program.
- "Salary" is as reported by graduate or graduate's employer.
- "No Salary Information Reported" is the number of graduates for whom, after making reasonable attempts, the school was not able to obtain salary information.
- "n/a" indicates that information is not available because either the program is too new or the information is not applicable to the program.



# STATE OF CALIFORNIA STUDENT'S RIGHT TO CANCEL

# A signed and dated copy of right to cancel must be attached to the enrollment agreement/graduate registration form of every California resident enrolling at DeVry University.

The Bureau for Private Postsecondary Education (BPPE) requires a full refund will be made to any student who cancels the enrollment agreement and obtains a refund of charges paid through attendance at the first class session, or the seventh day after enrollment, whichever is later.

DeVry's California Buyer's Right to Cancel policy allows students to cancel their enrollment agreement at any time prior to midnight of the tenth business day after signing an enrollment agreement, or through attendance at the first class session, whichever is later, for a return of all monies paid. The application fee will be refunded within 10 business days. To cancel enrollment, submit a signed and dated notice stating the applicant no longer wishes to enroll with the applicant's name and address (required to process the cancellation) to:

#### By mail:

DeVry University 1200 East Diehl Road Naperville, IL 60563 Attn: Customer Service

**By fax:** 630-574-1968

By email: DVUApplicationCancellations@devry.edu

My signature below certifies that I have read and understand the information contained in the California Student's Right to Cancel and that I have received an exact copy.

Student's Name (print)	Student's Signature	Date	
Advisor's Signature	Date		



Master of Project Management

3.5 years with full-time enrollment15301 Ventura Blvd., Building D-100Sherman Oaks, CA 91403818-713-8111

www.devry.edu

# SCHOOL PERFORMANCE FACT SHEET: Calendar years 2017 & 2018

**On-Time Completion Rates (Graduation Rates)** (includes data for the two calendar years prior to reporting)

Calendar Year	Number of Students Who Began The Program	Students Available for Graduation	Number of On- Time Graduates	On-Time Completion Rate
2017	20	20	9	45%
2018	12	12	5	42%

Student's Initials: \_\_\_\_\_ Date: \_\_\_\_



#### Job Placement Rates (includes data for the two calendar years prior to reporting)

Calendar Year	Number of Students Who Began Program	Number of Graduates	Graduates Available for Employment	Graduates Employed in the Field	Placement Rate % Employed in the Field
2017	20	9	9	0	0%
2018	12	5	5	0	0%

You may obtain from the institution a list of the employment positions determined to be in the field for which a student received education and training. For undergraduate programs, this information is found within the academic catalog accessible at <a href="https://www.devry.edu/d/US">https://www.devry.edu/d/US</a> Catalog.pdf. For graduate programs, this information is found within the academic catalog accessible at <a href="https://www.devry.edu/d/US">https://www.devry.edu/d/US</a> Catalog.pdf. For graduate programs, this information is found within the academic catalog accessible at <a href="https://www.devry.edu/d/US">https://www.devry.edu/d/US</a> Catalog.pdf.

#### <u>Gainfully Employed Categories (includes data for the two calendar years prior to reporting)</u>

Calendar Year	Graduates Employed in the Field 20-29 Hours per Week	Graduates Employed in the Field at Least 30 Hours Per Week	Total Graduates Employed in the Field
2017	0	0	0
2018	0	0	0

#### Part-Time vs. Full-Time Employment

#### Single Position vs. Concurrent Aggregated Position

Calendar Year	Graduates Employed in the Field in a Single Position	Graduates Employed in the Field in Concurrent Aggregated Positions	Total Graduates Employed in the Field
2017	0	0	0
2018	0	0	0



# Self-Employed / Freelance Positions

Calendar Year	Graduates Employed who are Self-Employed or Working Freelance	Total Graduates Employed in the Field
2017	0	0
2018	0	0

# **Institutional Employment**

Calendar Year	Graduates Employed in the Field who are Employed by the Institution, an Employer owned by the Institution, or an employer who Shares Ownership with the Institution.	Total Graduates Employed in the Field
2017	0	0
2018	0	0

Student's Initials: \_\_\_\_\_ Date: \_\_\_\_

Initial only after you have had sufficient time to read and understand the information.

# License Examination Passage Rates (includes data for the two calendar years prior to reporting)

This program does not prepare students for a state licensure examination or this information is not available.

Calendar Year	Number of Graduates	Number of Students Taking Exam	Number Who Passed Exam	Number Who Failed Exam	Passage Rate
2017	n/a	n/a	n/a	n/a	n/a
2018	n/a	n/a	n/a	n/a	n/a

Student's Initials: \_\_\_\_\_ Date: \_\_\_\_\_



#### Salary and Wage Information (includes data for the two calendar years prior to reporting)

Calendar Year	Graduates Available for Employment	Graduates Employed in Field	No Salary Information Reported
2017	9	0	0
2018	5	0	0

#### Annual Salary and Wages Reported for Graduates Employed in the Field

Calendar Year	\$1 - \$20,000	\$20,001 - \$25,000	\$25,001 - \$30,000	\$30,001 - \$35,000	\$35,001 - \$40,000	\$40,001 - \$45,000	\$45,001 - \$50,000
2017	0	0	0	0	0	0	0
2018	0	0	0	0	0	0	0

Calendar Year	\$50,001 - \$55,000	\$55,001 - \$60,000	\$60,001 - \$65,000	\$65,001 - \$70,000	\$70,001 - \$75,000	\$75,000 and Over
2017	0	0	0	0	0	0
2018	0	0	0	0	0	0

A list of sources used to substantiate salary disclosures is available from the school. To obtain this information, please contact a local student support advisor.

Student's Initials:\_\_\_\_\_Date: \_\_\_\_\_

#### Initial only after you have had sufficient time to read and understand the information.

#### Cost of Educational Program

Total charges for the program for students completing on time in 2017: \$31,344 Total charges may be higher for students that do not complete on time.

Total charges for the program for students completing on time in 2018: \$31,344 Total charges may be higher for students that do not complete on time.

Student's Initials: \_\_\_\_\_ Date: \_\_\_\_\_



# **Federal Student Loan Debt**

Calendar Year(s)	Most recent three year cohort default rate, as reported by the United States Department of Education. <sup>1</sup>	The percentage of enrolled students in 2017/18 receiving federal student loans to pay for this program.	The percentage of graduates in 2017/18 who took out federal student loans to pay for this program.	The average amount of federal student loan debt of 2017/18 graduates who took out federal student loans at this institution.
2017	11.2%	40%	0%	\$0
2018	9.9%	44%	50%	\$35,138

<sup>1</sup>The percentage of students who defaulted on their federal student loans is called the Cohort Default Rate (CDR). It shows the percentage of this school's students who were more than 270 days (9 months) behind on their federal student loans within three years of when the first payment was due. This is the most recent CDR reported by the U.S. Department of Education.

Student's Initials: \_\_\_\_\_ Date:



This fact sheet is filed with the Bureau for Private Postsecondary Education. Regardless of any information you may have relating to completion rates, placement rates, starting salaries, or license exam passage rates, this fact sheet contains the information as calculated pursuant to state law.

Any questions a student may have regarding this fact sheet that have not been satisfactorily answered by the institution may be directed to the Bureau for Private Postsecondary Education at 2535 Capitol Oaks Drive, Suite 400, Sacramento, CA 95833, www.bppe.ca.gov, toll-free telephone number (888) 370-7589 or by fax (916) 263-1897.

My signature below certifies that I have read and understand this School Performance Fact Sheet. The School Performance Fact Sheet was reviewed and discussed with a school official prior to signing an enrollment agreement.

Student's Name (print)

**Student's Signature** 

Date

**Advisor's Signature** 

Date



### **Definitions**

- "Number of Students Who Began the Program" means the number of students who began a program who were scheduled to complete the program within 100% of the published program length within the reporting calendar year and excludes all students who cancelled during the cancellation period.
- "Students Available for Graduation" is the number of students who began the program minus the number of students who have died, been incarcerated, or been called to active military duty.
- "Number of On-time Graduates" is the number of students who completed the program within 100% of the published program length within the reporting calendar year.
- "On-time Completion Rate" is the number of on-time graduates divided by the number of students available for graduation.
- "150% Graduates" is the number of students who completed the program within 150% of the program length (includes on-time graduates).
- "150% Completion Rate" is the number of students who completed the program in the reported calendar year within 150% of the published program length, including on-time graduates, divided by the number of students available for graduation.
- "Graduates Available for Employment" means the number of graduates minus the number of graduates unavailable for employment.
- "Graduates Unavailable for Employment" means the graduates who, after graduation, die, become incarcerated, are called to active military duty, are international students that leave the United States or do not have a visa allowing employment in the United States, or are continuing their education in an accredited or bureau-approved postsecondary institution.
- "Graduates Employed in the Field" means graduates who beginning within six months after a student completes the applicable educational program are gainfully employed, whose employment has been reported, and for whom the institution has documented verification of employment. For occupations for which the state requires passing an examination, the six month period begins after the announcement of the examination results for the first examination available after a student completes an applicable educational program.



- "Placement Rate Employed in the Field" is calculated by dividing the number of graduates gainfully employed in the field by the number of graduates available for employment.
- "Number of Graduates Taking Exam" is the number of graduates who took the first available exam in the reported calendar year.
- "First Available Exam Date" is the date for the first available exam after a student completed a program.
- "Passage Rate" is calculated by dividing the number of graduates who passed the exam by the number of graduates who took the reported licensing exam.
- "Number Who Passed First Available Exam" is the number of graduates who took and passed the first available licensing exam after completing the program.
- "Salary" is as reported by graduate or graduate's employer.
- "No Salary Information Reported" is the number of graduates for whom, after making reasonable attempts, the school was not able to obtain salary information.
- "n/a" indicates that information is not available because either the program is too new or the information is not applicable to the program.



# STATE OF CALIFORNIA STUDENT'S RIGHT TO CANCEL

# A signed and dated copy of right to cancel must be attached to the enrollment agreement/graduate registration form of every California resident enrolling at DeVry University.

The Bureau for Private Postsecondary Education (BPPE) requires a full refund will be made to any student who cancels the enrollment agreement and obtains a refund of charges paid through attendance at the first class session, or the seventh day after enrollment, whichever is later.

DeVry's California Buyer's Right to Cancel policy allows students to cancel their enrollment agreement at any time prior to midnight of the tenth business day after signing an enrollment agreement, or through attendance at the first class session, whichever is later, for a return of all monies paid. The application fee will be refunded within 10 business days. To cancel enrollment, submit a signed and dated notice stating the applicant no longer wishes to enroll with the applicant's name and address (required to process the cancellation) to:

#### By mail:

DeVry University 1200 East Diehl Road Naperville, IL 60563 Attn: Customer Service

**By fax:** 630-574-1968

By email: DVUApplicationCancellations@devry.edu

My signature below certifies that I have read and understand the information contained in the California Student's Right to Cancel and that I have received an exact copy.

Student's Name (print)	Student's Signature	Date	
Advisor's Signature	Date		



Master of Science in Accounting

2.5 years with full-time enrollment
15301 Ventura Blvd., Building D-100
Sherman Oaks, CA 91403
818-713-8111

www.devry.edu

# SCHOOL PERFORMANCE FACT SHEET: Calendar years 2017 & 2018

**On-Time Completion Rates (Graduation Rates)** (includes data for the two calendar years prior to reporting)

Calendar Year	Number of Students Who Began The Program	Students Available for Graduation	Number of On- Time Graduates	On-Time Completion Rate
2017	2	2	1	50%
2018	4	4	2	50%

Student's Initials: \_\_\_\_\_ Date: \_\_\_\_



#### Job Placement Rates (includes data for the two calendar years prior to reporting)

Calendar Year	Number of Students Who Began Program	Number of Graduates	Graduates Available for Employment	Graduates Employed in the Field	Placement Rate % Employed in the Field
2017	2	1	1	0	0%
2018	4	2	1	0	0%

You may obtain from the institution a list of the employment positions determined to be in the field for which a student received education and training. For undergraduate programs, this information is found within the academic catalog accessible at <a href="https://www.devry.edu/d/US">https://www.devry.edu/d/US</a> Catalog.pdf. For graduate programs, this information is found within the academic catalog accessible at <a href="https://www.devry.edu/d/US">https://www.devry.edu/d/US</a> Catalog.pdf. For graduate programs, this information is found within the academic catalog accessible at <a href="https://www.devry.edu/d/US">https://www.devry.edu/d/US</a> Catalog.pdf.

#### **<u>Gainfully Employed Categories</u>** (includes data for the two calendar years prior to reporting)

Calendar Year	Graduates Employed in the Field 20-29 Hours per Week	Graduates Employed in the Field at Least 30 Hours Per Week	Total Graduates Employed in the Field
2017	0	0	0
2018	0	0	0

#### Part-Time vs. Full-Time Employment

# Single Position vs. Concurrent Aggregated Position

Calendar Year	Graduates Employed in the Field in a Single Position	Graduates Employed in the Field in Concurrent Aggregated Positions	Total Graduates Employed in the Field
2017	0	0	0
2018	0	0	0



# Self-Employed / Freelance Positions

Calendar Year	Graduates Employed who are Self-Employed or Working Freelance	Total Graduates Employed in the Field
2017	0	0
2018	0	0

# **Institutional Employment**

Calendar Year	Graduates Employed in the Field who are Employed by the Institution, an Employer owned by the Institution, or an employer who Shares Ownership with the Institution.	Total Graduates Employed in the Field
2017	0	0
2018	0	0

Student's Initials: \_\_\_\_\_ Date: \_\_\_\_

Initial only after you have had sufficient time to read and understand the information.

# License Examination Passage Rates (includes data for the two calendar years prior to reporting)

This program does not prepare students for a state licensure examination or this information is not available.

Calendar Year	Number of Graduates	Number of Students Taking Exam	Number Who Passed Exam	Number Who Failed Exam	Passage Rate
2017	n/a	n/a	n/a	n/a	n/a
2018	n/a	n/a	n/a	n/a	n/a

Student's Initials: \_\_\_\_\_ Date: \_\_\_\_\_



#### Salary and Wage Information (includes data for the two calendar years prior to reporting)

Calendar Year	Graduates Available for Employment	Graduates Employed in Field	No Salary Information Reported
2017	1	0	0
2018	1	0	0

#### Annual Salary and Wages Reported for Graduates Employed in the Field

Calendar Year	\$1 - \$20,000	\$20,001 - \$25,000	\$25,001 - \$30,000	\$30,001 - \$35,000	\$35,001 - \$40,000	\$40,001 - \$45,000	\$45,001 - \$50,000
2017	0	0	0	0	0	0	0
2018	0	0	0	0	0	0	0

Calendar Year	\$50,001 - \$55,000	\$55,001 - \$60,000	\$60,001 - \$65,000	\$65,001 - \$70,000	\$70,001 - \$75,000	\$75,000 and Over
2017	0	0	0	0	0	0
2018	0	0	0	0	0	0

A list of sources used to substantiate salary disclosures is available from the school. To obtain this information, please contact a local student support advisor.

Student's Initials:\_\_\_\_\_Date: \_\_\_\_\_

#### Initial only after you have had sufficient time to read and understand the information.

#### Cost of Educational Program

Total charges for the program for students completing on time in 2017: \$24,210 Total charges may be higher for students that do not complete on time.

Total charges for the program for students completing on time in 2018: \$24,210 Total charges may be higher for students that do not complete on time.

Student's Initials:\_\_\_\_\_Date: \_\_\_\_\_



# **Federal Student Loan Debt**

Calendar Year(s)	Most recent three year cohort default rate, as reported by the United States Department of Education. <sup>1</sup>	The percentage of enrolled students in 2017/18 receiving federal student loans to pay for this program.	The percentage of graduates in 2017/18 who took out federal student loans to pay for this program.	The average amount of federal student loan debt of 2017/18 graduates who took out federal student loans at this institution.
2017	11.2%	40%	0%	\$0
2018	9.9%	50%	0%	\$0

<sup>1</sup>The percentage of students who defaulted on their federal student loans is called the Cohort Default Rate (CDR). It shows the percentage of this school's students who were more than 270 days (9 months) behind on their federal student loans within three years of when the first payment was due. This is the most recent CDR reported by the U.S. Department of Education.

Student's Initials: \_\_\_\_\_ Date:



This fact sheet is filed with the Bureau for Private Postsecondary Education. Regardless of any information you may have relating to completion rates, placement rates, starting salaries, or license exam passage rates, this fact sheet contains the information as calculated pursuant to state law.

Any questions a student may have regarding this fact sheet that have not been satisfactorily answered by the institution may be directed to the Bureau for Private Postsecondary Education at 2535 Capitol Oaks Drive, Suite 400, Sacramento, CA 95833, www.bppe.ca.gov, toll-free telephone number (888) 370-7589 or by fax (916) 263-1897.

My signature below certifies that I have read and understand this School Performance Fact Sheet. The School Performance Fact Sheet was reviewed and discussed with a school official prior to signing an enrollment agreement.

Student's Name (print)

**Student's Signature** 

Date

**Advisor's Signature** 

Date



### **Definitions**

- "Number of Students Who Began the Program" means the number of students who began a program who were scheduled to complete the program within 100% of the published program length within the reporting calendar year and excludes all students who cancelled during the cancellation period.
- "Students Available for Graduation" is the number of students who began the program minus the number of students who have died, been incarcerated, or been called to active military duty.
- "Number of On-time Graduates" is the number of students who completed the program within 100% of the published program length within the reporting calendar year.
- "On-time Completion Rate" is the number of on-time graduates divided by the number of students available for graduation.
- "150% Graduates" is the number of students who completed the program within 150% of the program length (includes on-time graduates).
- "150% Completion Rate" is the number of students who completed the program in the reported calendar year within 150% of the published program length, including on-time graduates, divided by the number of students available for graduation.
- "Graduates Available for Employment" means the number of graduates minus the number of graduates unavailable for employment.
- "Graduates Unavailable for Employment" means the graduates who, after graduation, die, become incarcerated, are called to active military duty, are international students that leave the United States or do not have a visa allowing employment in the United States, or are continuing their education in an accredited or bureau-approved postsecondary institution.
- "Graduates Employed in the Field" means graduates who beginning within six months after a student completes the applicable educational program are gainfully employed, whose employment has been reported, and for whom the institution has documented verification of employment. For occupations for which the state requires passing an examination, the six month period begins after the announcement of the examination results for the first examination available after a student completes an applicable educational program.



- "Placement Rate Employed in the Field" is calculated by dividing the number of graduates gainfully employed in the field by the number of graduates available for employment.
- "Number of Graduates Taking Exam" is the number of graduates who took the first available exam in the reported calendar year.
- "First Available Exam Date" is the date for the first available exam after a student completed a program.
- "Passage Rate" is calculated by dividing the number of graduates who passed the exam by the number of graduates who took the reported licensing exam.
- "Number Who Passed First Available Exam" is the number of graduates who took and passed the first available licensing exam after completing the program.
- "Salary" is as reported by graduate or graduate's employer.
- "No Salary Information Reported" is the number of graduates for whom, after making reasonable attempts, the school was not able to obtain salary information.
- "n/a" indicates that information is not available because either the program is too new or the information is not applicable to the program.



# STATE OF CALIFORNIA STUDENT'S RIGHT TO CANCEL

# A signed and dated copy of right to cancel must be attached to the enrollment agreement/graduate registration form of every California resident enrolling at DeVry University.

The Bureau for Private Postsecondary Education (BPPE) requires a full refund will be made to any student who cancels the enrollment agreement and obtains a refund of charges paid through attendance at the first class session, or the seventh day after enrollment, whichever is later.

DeVry's California Buyer's Right to Cancel policy allows students to cancel their enrollment agreement at any time prior to midnight of the tenth business day after signing an enrollment agreement, or through attendance at the first class session, whichever is later, for a return of all monies paid. The application fee will be refunded within 10 business days. To cancel enrollment, submit a signed and dated notice stating the applicant no longer wishes to enroll with the applicant's name and address (required to process the cancellation) to:

#### By mail:

DeVry University 1200 East Diehl Road Naperville, IL 60563 Attn: Customer Service

**By fax:** 630-574-1968

By email: DVUApplicationCancellations@devry.edu

My signature below certifies that I have read and understand the information contained in the California Student's Right to Cancel and that I have received an exact copy.

Student's Name (print)	Student's Signature	Date	
Advisor's Signature	Date		