

## **School Performance Fact Sheet** Calendar Years 2017 & 2018

Educational Program: Medical Assisting **Program Length:** 9 months

## **On-Time Completion Rates (Graduation Rates)**

Includes data for the two calendar years prior to reporting.

Calendar Year	Number of Students Who Began the Program	Students Available for Graduation	Number of On- Time Graduates	On-Time Completion Rate
2017	71	71	55	77%
2018	76	76	55	72%

Student's Initials:	: Date:	
Initial only after y	ou have had sufficient time to	o read and understand the information.

#### Job Placement Rates (includes data for the two calendar years prior to reporting)

Calendar Year	Number of Students Who Began the Program	Number of Graduates	Graduates Available for Employment	Graduates Employed in the Field	Placement Rate % Employed in the Field
2017	71	56	54	22	41%
2018	76	55	53	38	72%

The following information is available upon request from the Career Services Department or Campus Director: a list of the employment positions determined to be within this program's field of study, and used to calculate job placement rates.

## Gainfully Employed Categories (includes data for the two calendar years prior to reporting)

## Part-Time vs. Full-Time Employment

Calendar Year	Graduate Employed in the Field 20-29 Hours Per Week	Graduates Employed in the Field at Least 30 Hours Per Week	Total Graduates Employed in the Field
2017	2	20	22
2018	6	29	38

Calendar Year	Graduates Employed in the Field in a Single Position	Graduates Employed in the Field in Concurrent Aggregated Positions	Total Graduates Employed in the Field
2017	22	0	22
2018	38	0	38



Calendar	Graduates Employed who are Self Employed	Total Graduates Employed in the
Year	or Working Freelance	Field
2017	0	22
2018	0	38

#### **Institution Employment**

Calendar Year	Graduates Employed in the Field who are Employed by the Institution, an Employer Owned by the Institution, or an Employer who Shares Ownership with the Institution	Total Graduates Employed in the Field
2017	0	22
2018	0	38

Student's Initials:	Date:
Initial only after you have had	ufficient time to read and understand the information

## License Examination Pass Rates (includes data for the two calendar year prior to reporting)

Calendar Year	Number of Graduates in Calendar Year	Number of Graduates Taking Exam	Number Who Passed First Available Exam	Number Who Failed First Available Exam	Pass Rate
2017	**	**	**	**	**
2018	**	**	**	**	**

<sup>\*\*</sup>This program does not lead to employment requiring licensure.

Student's Initials:	Date:
Initial only after you have had su	ufficient time to read and understand the information.

## Salary and Wage Information (includes data for the two calendar years prior to reporting)

Calendar Year	Graduates Available for Employment	Graduates Employed in Field	\$20,001 - \$35,000	\$35,001 - \$40,000	\$40,001 - \$45,000	\$45,001 - \$60,000	No Salary Information Reported
2017	54	22	10	8	1	0	3
2018	53	38	20	9	2	2	5

A list of sources used to substantiate salary disclosures is available from the school. This information can be obtained upon request from the Career Services Department or Campus Director.

Student's Initials:	Date:
Student 5 initials.	Date.



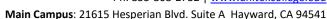
**School Official** 

## **Cost of Education Program**

Total charges for the program for students completing on-time in 2018: \$13,645.00. Additional charges may be incurred if the program is not completed on-time.

	nitials: after you have had suf	Date:ficient time to read and	understand the inform	mation.
		<u>Federal Student L</u>	oan Debt	
Calendar Year(s)	Most recent three year cohort default rate, as reported by the United State Department of Education <sup>1</sup>	The percentage of enrolled students in 2017/18 receiving federal student loans to pay for this program	The percentage of graduates in 2017/18 who took out federal student loans to pay for this program	The average amount of federal student loan debt of 2017/18 graduates who took out federal student loans at this institution
2017	7.3%	89%	89%	\$15,468
2018	6%	83%	81%	\$13,956
1The nerse	ntage of students when	dofaultad on thair fadara	l studont loons is salla	d the Cohert Default Det
(CDR). It she their feder reported but This fact she you may had this fact she hy questions stitution may	nows the percentage of al student loans within a the U.S. Department of the U.S. Department of the Burer is filed with the Burer is filed with the Burer is a student may have reay be directed to the Burer is a student may have reay be directed to the Burer is a student may have reay be directed to the Burer is a student may have reay be directed to the Burer is a student may have reay be directed to the Burer is a student may have reay be directed to the Burer is a student may have reay be directed to the Burer is a student may have reay the student may have reay be directed to the Burer is a student may have reay be directed to the Burer is a student may have reay be directed to the Burer is a student may have reay be directed to the Burer is a student may have reay be directed to the Burer is a student may have reay be directed to the Burer is a student may have reay but the Burer is a student may have a student may have a student may have a student may have a stu	this school's students whethree years of when the for Education for the OPEI reau for Private Postsecon on rates, placement rates ation as calculated pursuing this fact sheet the reau for Private Postsecon	no were more than 27 first payment was due D of this institution. Indary Education. Regardant to state law. Indary Education at 25 products of the state of the s	ed the Cohort Default Rate 0 days (9 months) behind . This is the most recent ardless of any information license exam passage rate of actorily answered by the 135 Capitol Oaks Drive, St. 1589 or fax (916) 263-189
(CDR). It she their feder reported but This fact she you may had this fact she hy questions stitution may	nows the percentage of al student loans within a the U.S. Department of the U.S. Department of the Burer is filed with the Burer is filed with the Burer is eet contains the inform as a student may have reay be directed to the Burer in the U.S. Department in the Burer is a student may have reay be directed to the Burer in the U.S. Department in the Burer in the U.S. Department in the U.S.	this school's students whethree years of when the for Education for the OPEI reau for Private Postsecon on rates, placement rates ation as calculated pursuing this fact sheet the reau for Private Postsecon	no were more than 27 first payment was due D of this institution. Indary Education. Regardant to state law. Indary Education at 25 products of the state of the s	O days (9 months) behind This is the most recent ardless of any informatio license exam passage rate sfactorily answered by the

Date





- "Number of Students Who Began the Program" means the number of students who began a program who were scheduled to complete the program within 100% of the published program length within the reporting calendar year and excludes all students who cancelled during the cancellation period.
- "Students Available for Graduation" is the number of students who began the program minus the number of students who have died, been incarcerated, or been called to active military duty.
- "Number of On-time Graduates" is the number of students who completed the program within 100% of the published program length within the reporting calendar year.
- "On-time Completion Rate" is the number of on-time graduates divided by the number of students available for graduation.
- "150% Graduates" is the number of students who completed the program within 150% of the program length (includes on-time graduates).
- "150% Completion Rate" is the number of students who completed the program in the reported calendar year within 150% of the published program length, including on-time graduates, divided by the number of students available for graduation.
- "Graduates Available for Employment" means the number of graduates minus the number of graduates unavailable for employment.
- "Graduates Unavailable for Employment" means the graduates who, after graduation, die, become incarcerated, are called to active military duty, are international students that leave the United States or do not have a visa allowing employment in the United States, or are continuing their education in an accredited or bureau-approved postsecondary institution.
- "Graduates Employed in the Field" means graduates who beginning within six months after a student completes the applicable educational program are gainfully employed, whose employment has been reported, and for whom the institution has documented verification of employment. For occupations for which the state requires passing an examination, the six months period begins after the announcement of the examination results for the first examination available after a student completes an applicable educational program.
- "Placement Rate Employed in the Field" is calculated by dividing the number of graduates gainfully employed in the field by the number of graduates available for employment.
- "Number of Graduates Taking Exam" is the number of graduates who took the first available exam in the reported calendar year.
- "First Available Exam Date" is the date for the first available exam after a student completed a program.
- "Passage Rate" is calculated by dividing the number of graduates who passed the exam by the number of graduates who took the reported licensing exam.
- "Number Who Passed First Available Exam" is the number of graduates who took and passed the first available licensing exam after completing the program.
- "Salary" is as reported by graduate or graduate's employer.
- "No Salary Information Reported" is the number of graduates for whom, after making reasonable attempts, the school was not able to obtain salary information.



- 1. The student has the right to cancel and obtain a refund of charges paid through attendance at the first class session, or the seventh (7th) day after enrollment, whichever is later.
- 2. Student must exercise the right to cancel by the seventh (7th) calendar day after the scheduled program start date.
- 3. Students may withdraw from the School at any time after the cancellation period and receive a pro rata refund if they have completed 60 percent or less of the scheduled days in their program's current payment period through the last day of attendance. The refund will be less a registration or administration fee not to exceed \$150.00. If a Student has completed more than 60 percent of the period of attendance for which the Student was charged, the tuition is considered earned and the Student will not receive a refund.
- 4. Cancellation shall occur when the student provides notice of cancellation at the address of their respective campus. This can be communicated by mail, email or hand delivery.
- 5. The notice of cancellation, if sent by mail, is effective when deposited in the mail properly addressed with proper postage.
- 6. A cancellation notice need not take any particular form and, however expressed, it is effective if it shows that the student no longer wishes to be bound by the Enrollment Agreement.
- 7. If an enrollment is cancelled, the school will refund the student any moneys/he paid, less a registration / administration fee not to exceed \$150.00, and less deductions for equipment not returned in good condition, within 45 days after the notice of cancellation is received.
- 8. Registration Fee is Non Refundable if cancellation request is received more than 3 calendar days after signing the enrollment agreement.

# School Performance Fact Sheet Calendar Years 2017 & 2018

**Educational Program:** Vocational Nursing **Program Length:** 11 & 16 months

#### **On-Time Completion Rates (Graduation Rates)**

Includes data for the two calendar years prior to repor1ting.

Calendar Year	Number of Students Who Began the Program	Students Available for Graduation	Number of On- Time Graduates	On-Time Completion Rate	
2017	106	106	53	50%	
2018	100	100	62	62%	

Student's Initials:	Date:	

Initial only after you have had sufficient time to read and understand the information.

#### Job Placement Rates (includes data for the two calendar years prior to reporting)

Calendar Year	Number of Students Who Began the Program	Number of Graduates	Graduates Available for Employment	Graduates Employed in the Field	Placement Rate % Employed in the Field
2017	106	80	69	51	74%
2018	100	62	58	43	74%

The following information is available upon request from the Career Services Department or Campus Director: a list of the employment positions determined to be within this program's field of study, and used to calculate job placement rates.

## Gainfully Employed Categories (includes data for the two calendar years prior to reporting)

#### Part-Time vs. Full-Time Employment

Calendar	Graduate Employed in the	Graduates Employed in the Field	Total Graduates	
Year	Field 20-29 Hours Per Week	at Least 30 Hours Per Week	Employed in the Field	
2017	4	15	51	
2018	7	35	43	

Calendar Year	Graduates Employed in the Field in a Single Position	Graduates Employed in the Field in Concurrent Aggregated Positions	Total Graduates Employed in the Field
2017	51	0	51
2018	43	0	43



Calendar	Graduates Employed who are Self Employed	Total Graduates Employed in the		
Year	or Working Freelance	Field		
2017	0	51		
2018	0	43		

#### **Institution Employment**

Calendar	Graduates Employed in the Field who are Employed by the	Total Graduates
Year	Institution, an Employer Owned by the Institution, or an Employer who Shares Ownership with the Institution	Employed in the Field
2017	0	51
2018	0	43

Student's Initials:	Date:	
Initial only after you h	ave had sufficient time to read	and understand the information

## License Examination Pass Rates (includes data for the two calendar year prior to reporting)

Calendar Year	Number of Graduates in Calendar Year	Number of Graduates Taking Exam	Number Who Passed First Available Exam	Number Who Failed First Available Exam	Pass Rate
2017	79	79	48	31	61%
2018	73	67	62	5	93%

Student's Initials:	Date:
---------------------	-------

Initial only after you have had sufficient time to read and understand the information.

## Salary and Wage Information (includes data for the two calendar years prior to reporting)

Calendar	Graduates Available for	Graduates Employed in	\$20,001	\$40,001	\$50,001 -	\$60,001 -	No Salary Information
Year	Employment	Field	\$40,000	\$50,000	\$60,000	\$80,000	Reported
2017	69	51	1	42	41	0	8
2018	58	43	0	3	22	10	8

A list of sources used to substantiate salary disclosures is available from the school. This information can be obtained upon request from the Career Services Department or Campus Director.

Student's Initials:	Date:
---------------------	-------



**School Official** 

## **Cost of Education Program**

Total charges for the program for students completing on-time in 2018: \$34,485.00. Additional charges may be incurred if the program is not completed on-time.

	nitials:	Date:		
Initial only	after you have had suf	ficient time to read and	understand the infori	nation.
		Federal Student L	oan Debt	
Calendar Year(s)	Most recent three year cohort default rate, as reported by the United State Department of Education <sup>1</sup>	The percentage of enrolled students in 2017/18 receiving federal student loans to pay for this program	The percentage of graduates in 2017/18 who took out federal student loans to pay for this program	The average amount of federal student loan debt of 2017/18 graduates who took out federal student loans at this institution
2017	7.3%	80%	89%	\$15,468
2018	6%	80%	81%	\$13,956
(CDR). It sh their federa	nows the percentage of all student loans within to the U.S. Department of	this school's students whe three years of when the f of Education for the OPEI	no were more than 27 First payment was due D of this institution. ndary Education. Reg	d the Cohort Default Rate 0 days (9 months) behind . This is the most recent ( ardless of any information
you may ha this fact sho ny questions stitution ma	eve relating to completi eet contains the inform s a student may have re ay be directed to the Bu	reau for Private Postseco	ant to state law. at have not been satis indary Education at 25	sfactorily answered by the 335 Capitol Oaks Drive, Su 589 or fax (916) 263-1897
you may ha this fact sho Any questions nstitution ma	eve relating to completi eet contains the inform s a student may have re ay be directed to the Bu	ation as calculated pursu garding this fact sheet th reau for Private Postseco	ant to state law. at have not been sati andary Education at 2	5

Date



- "Number of Students Who Began the Program" means the number of students who began a program who were scheduled to complete the program within 100% of the published program length within the reporting calendar year and excludes all students who cancelled during the cancellation period.
- "Students Available for Graduation" is the number of students who began the program minus the number of students who have died, been incarcerated, or been called to active military duty.
- "Number of On-time Graduates" is the number of students who completed the program within 100% of the published program length within the reporting calendar year.
- "On-time Completion Rate" is the number of on-time graduates divided by the number of students available for graduation.
- "150% Graduates" is the number of students who completed the program within 150% of the program length (includes on-time graduates).
- "150% Completion Rate" is the number of students who completed the program in the reported calendar year within 150% of the published program length, including on-time graduates, divided by the number of students available for graduation.
- "Graduates Available for Employment" means the number of graduates minus the number of graduates unavailable for employment.
- "Graduates Unavailable for Employment" means the graduates who, after graduation, die, become incarcerated, are called to active military duty, are international students that leave the United States or do not have a visa allowing employment in the United States, or are continuing their education in an accredited or bureau-approved postsecondary institution.
- "Graduates Employed in the Field" means graduates who beginning within six months after a student
  completes the applicable educational program are gainfully employed, whose employment has been
  reported, and for whom the institution has documented verification of employment. For occupations for
  which the state requires passing an examination, the six months period begins after the announcement of
  the examination results for the first examination available after a student completes an applicable
  educational program.
- "Placement Rate Employed in the Field" is calculated by dividing the number of graduates gainfully employed in the field by the number of graduates available for employment.
- "Number of Graduates Taking Exam" is the number of graduates who took the first available exam in the reported calendar year.
- "First Available Exam Date" is the date for the first available exam after a student completed a program.
- "Passage Rate" is calculated by dividing the number of graduates who passed the exam by the number of graduates who took the reported licensing exam.
- "Number Who Passed First Available Exam" is the number of graduates who took and passed the first available licensing exam after completing the program.
- "Salary" is as reported by graduate or graduate's employer.
- "No Salary Information Reported" is the number of graduates for whom, after making reasonable attempts, the school was not able to obtain salary information.



- 1. The student has the right to cancel and obtain a refund of charges paid through attendance at the first class session, or the seventh (7th) day after enrollment, whichever is later.
- 2. Student must exercise the right to cancel by the seventh (7th) calendar day after the scheduled program start date.
- 3. Students may withdraw from the School at any time after the cancellation period and receive a pro rata refund if they have completed 60 percent or less of the scheduled days in their program's current payment period through the last day of attendance. The refund will be less a registration or administration fee not to exceed \$150.00. If a Student has completed more than 60 percent of the period of attendance for which the Student was charged, the tuition is considered earned and the Student will not receive a refund.
- 4. Cancellation shall occur when the student provides notice of cancellation at the address of their respective campus. This can be communicated by mail, email or hand delivery.
- 5. The notice of cancellation, if sent by mail, is effective when deposited in the mail properly addressed with proper postage.
- 6. A cancellation notice need not take any particular form and, however expressed, it is effective if it shows that the student no longer wishes to be bound by the Enrollment Agreement.
- 7. If an enrollment is cancelled, the school will refund the student any moneys/he paid, less a registration / administration fee not to exceed \$150.00, and less deductions for equipment not returned in good condition, within 45 days after the notice of cancellation is received.
- 8. Registration Fee is Non Refundable if cancellation request is received more than 3 calendar days after signing the enrollment agreement.

# School Performance Fact Sheet Calendar Years 2017 & 2018

Educational Program: Vocational Nursing Prerequisite Course Program Length: 1 month

#### **On-Time Completion Rates (Graduation Rates)**

Includes data for the two calendar years prior to reporting.

Calendar Year	Number of Students Who Began the Program	Students Available for Graduation	Number of On- Time Graduates	On-Time Completion Rate
2017	115	115	95	83%
2018	141	141	131	93%

Student's Initials:	Date:	
---------------------	-------	--

Initial only after you have had sufficient time to read and understand the information.

#### Job Placement Rates (includes data for the two calendar years prior to reporting)

Calendar Year	Number of Students Who Began the Program	Number of Graduates	Graduates Available for Employment	Graduates Employed in the Field	Placement Rate % Employed in the Field
2017	115	95	95	0	0
2018	141	131	131	0	0

The following information is available upon request from the Career Services Department or Campus Director: a list of the employment positions determined to be within this program's field of study, and used to calculate job placement rates. Note that as an avocational course required for admission to the Vocational Nursing program, this course does not lead to employment.

## Gainfully Employed Categories (includes data for the two calendar years prior to reporting)

#### Part-Time vs. Full-Time Employment

Calendar Year	Graduate Employed in the Field 20-29 Hours Per Week	Graduates Employed in the Field at Least 30 Hours Per Week	Total Graduates Employed in the Field
2017	0	0	0
2018	0	0	0

Calendar Year	Graduates Employed in the Field in a Single Position	Graduates Employed in the Field in Concurrent Aggregated Positions	Total Graduates Employed in the Field
2017	0	0	0
2018	0	0	0



Calendar	Graduates Employed who are Self Employed	Total Graduates Employed in the
Year	or Working Freelance	Field
2017	0	0
2018	0	0

#### **Institution Employment**

Calendar Year	Graduates Employed in the Field who are Employed by the Institution, an Employer Owned by the Institution, or an Employer who Shares Ownership with the Institution	Total Graduates Employed in the Field
2017	0	0
2018	0	0

Student's Initials:	_ Date:	
Initial only after you have had	sufficient time to r	ead and understand the information

## License Examination Pass Rates (includes data for the two calendar year prior to reporting)

Calendar Year	Number of Graduates in Calendar Year	Number of Graduates Taking Exam	Number Who Passed First Available Exam	Number Who Failed First Available Exam	Pass Rate
2017	**	**	**	**	**
2018	**	**	**	**	**

<sup>\*\*</sup>This program does not lead to employment requiring licensure.

Student's Initials:	Date:	
Initial only after you have	e had sufficient time to read	and understand the information.

## Salary and Wage Information (includes data for the two calendar years prior to reporting)

Calendar Year	Graduates Available for Employment	Graduates Employed in Field	\$20,001 - \$35,000	\$35,001 - \$40,000	\$40,001 - \$45,000	\$45,001 - \$50,000	No Salary Information Reported
2017	95	0	0	0	0	0	0
2018	131	0	0	0	0	0	0

A list of sources used to substantiate salary disclosures is available from the school. This information can be obtained upon request from the Career Services Department or Campus Director.

Student's Initials:	Date:	
---------------------	-------	--



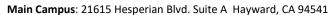
**School Official** 

## **Cost of Education Program**

Total charges for the program for students completing on-time in 2018	: \$3,150.00.	Additional	charges r	may be
incurred if the program is not completed on-time.				

	Student's Initials:	Date:			
	Initial only after you have	e had sufficient time to re	ead and understand the info	rmation.	
		<u>Federal Stu</u>	udent Loan Debt		
	Most recent three year cohort default rate, as reported by the United State Department of Education <sup>1</sup>	The percentage of enrolled students in 2018 receiving federal student loans to pay for this program	The average amount of federal student loan debt of 2018 graduates who took out federal student loans at this institution	The percentage of graduates in 2018 with federal student loans as calculated by the institution	
	6%	0%	\$13,956	81%	
	<sup>1</sup> The percentage of studer (CDR). It shows the perce their federal student loan	nts who defaulted on the ntage of this school's stu s within three years of wl	ir federal student loans is cal dents who were more than 2 nen the first payment was du	70 days (9 months) behir	d o
	<sup>1</sup> The percentage of studer (CDR). It shows the perce their federal student loan reported by the U.S. Depa This fact sheet is filed witl	nts who defaulted on the ntage of this school's stu s within three years of wl rtment of Education for t n the Bureau for Private F completion rates, placem	ir federal student loans is cal dents who were more than 2 nen the first payment was du the OPEID of this institution. Postsecondary Education. Re ent rates, starting salaries, o	70 days (9 months) behinge. This is the most recent	d oi t CD on
A: in	<sup>1</sup> The percentage of studer (CDR). It shows the perce their federal student loan reported by the U.S. Department fact sheet is filed with you may have relating to this fact sheet contains the student may questions a student may stitution may be directed	nts who defaulted on the ntage of this school's stus within three years of what within three years of what the Bureau for Private Prompletion rates, placeme information as calculated to the Bureau for Private to the Bureau for Private	ir federal student loans is cal dents who were more than 2 nen the first payment was du the OPEID of this institution. Postsecondary Education. Re ent rates, starting salaries, o	70 days (9 months) behing. This is the most recent gardless of any information license exam passage rapitisfactorily answered by 12535 Capitol Oaks Drive,	d on tes, tes, suit
Ain 40	<sup>1</sup> The percentage of studer (CDR). It shows the perce their federal student loan reported by the U.S. Department fact sheet is filed with you may have relating to this fact sheet contains the student may questions a student may stitution may be directed	nts who defaulted on the ntage of this school's stus within three years of what within three years of what the Bureau for Private Prompletion rates, placeme information as calculated to the Bureau for Private to the Bureau for Private	ir federal student loans is cal dents who were more than 2 nen the first payment was du the OPEID of this institution. Postsecondary Education. Re ent rates, starting salaries, o ed pursuant to state law.	70 days (9 months) behing. This is the most recent gardless of any information license exam passage rapitisfactorily answered by 12535 Capitol Oaks Drive,	d on tes, tes, suit

Date





- "Number of Students Who Began the Program" means the number of students who began a program who were scheduled to complete the program within 100% of the published program length within the reporting calendar year and excludes all students who cancelled during the cancellation period.
- "Students Available for Graduation" is the number of students who began the program minus the number of students who have died, been incarcerated, or been called to active military duty.
- "Number of On-time Graduates" is the number of students who completed the program within 100% of the published program length within the reporting calendar year.
- "On-time Completion Rate" is the number of on-time graduates divided by the number of students available for graduation.
- "150% Graduates" is the number of students who completed the program within 150% of the program length (includes on-time graduates).
- "150% Completion Rate" is the number of students who completed the program in the reported calendar year within 150% of the published program length, including on-time graduates, divided by the number of students available for graduation.
- "Graduates Available for Employment" means the number of graduates minus the number of graduates unavailable for employment.
- "Graduates Unavailable for Employment" means the graduates who, after graduation, die, become incarcerated, are called to active military duty, are international students that leave the United States or do not have a visa allowing employment in the United States, or are continuing their education in an accredited or bureau-approved postsecondary institution.
- "Graduates Employed in the Field" means graduates who beginning within six months after a student
  completes the applicable educational program are gainfully employed, whose employment has been
  reported, and for whom the institution has documented verification of employment. For occupations for
  which the state requires passing an examination, the six months period begins after the announcement of
  the examination results for the first examination available after a student completes an applicable
  educational program.
- "Placement Rate Employed in the Field" is calculated by dividing the number of graduates gainfully employed in the field by the number of graduates available for employment.
- "Number of Graduates Taking Exam" is the number of graduates who took the first available exam in the reported calendar year.
- "First Available Exam Date" is the date for the first available exam after a student completed a program.
- "Passage Rate" is calculated by dividing the number of graduates who passed the exam by the number of graduates who took the reported licensing exam.
- "Number Who Passed First Available Exam" is the number of graduates who took and passed the first available licensing exam after completing the program.
- "Salary" is as reported by graduate or graduate's employer.
- "No Salary Information Reported" is the number of graduates for whom, after making reasonable attempts, the school was not able to obtain salary information.



- 1. The student has the right to cancel and obtain a refund of charges paid through attendance at the first class session, or the seventh (7th) day after enrollment, whichever is later.
- 2. Student must exercise the right to cancel by the seventh (7th) calendar day after the scheduled program start date.
- 3. Students may withdraw from the School at any time after the cancellation period and receive a pro rata refund if they have completed 60 percent or less of the scheduled days in their program's current payment period through the last day of attendance. The refund will be less a registration or administration fee not to exceed \$150.00. If a Student has completed more than 60 percent of the period of attendance for which the Student was charged, the tuition is considered earned and the Student will not receive a refund.
- 4. Cancellation shall occur when the student provides notice of cancellation at the address of their respective campus. This can be communicated by mail, email or hand delivery.
- 5. The notice of cancellation, if sent by mail, is effective when deposited in the mail properly addressed with proper postage.
- 6. A cancellation notice need not take any particular form and, however expressed, it is effective if it shows that the student no longer wishes to be bound by the Enrollment Agreement.
- 7. If an enrollment is cancelled, the school will refund the student any moneys/he paid, less a registration / administration fee not to exceed \$150.00, and less deductions for equipment not returned in good condition, within 45 days after the notice of cancellation is received.
- 8. Registration Fee is Non Refundable if cancellation request is received more than 3 calendar days after signing the enrollment agreement.



# School Performance Fact Sheet Calendar Years 2017 & 2018

**Educational Program:** Medical Assisting **Program Length:** 9 months

#### **On-Time Completion Rates (Graduation Rates)**

Includes data for the two calendar years prior to reporting.

Calendar	Number of Students	Number of Students  Students Available  Number of On-		On-Time
Year	Who Began the Program	for Graduation	Time Graduates	<b>Completion Rate</b>
2017	35	35	27	77%
2018	29	29	23	79%

Student's Initials:	Date:	

Initial only after you have had sufficient time to read and understand the information.

#### Job Placement Rates (includes data for the two calendar years prior to reporting)

Calendar Year	Number of Students Who Began the Program	Number of Graduates	Graduates Available for Employment	Graduates Employed in the Field	Placement Rate % Employed in the Field
2017	35	27	26	14	54%
2018	29	23	23	23	100%

The following information is available upon request from the Career Services Department or Campus Director: a list of the employment positions determined to be within this program's field of study, and used to calculate job placement rates.

## Gainfully Employed Categories (includes data for the two calendar years prior to reporting)

#### Part-Time vs. Full-Time Employment

Calendar	Graduate Employed in the	Graduates Employed in the Field	Total Graduates
Year	Field 20-29 Hours Per Week	at Least 30 Hours Per Week	Employed in the Field
2017	1	14	15
2018	0	23	23

Calendar Year	Graduates Employed in the Field in a Single Position	Graduates Employed in the Field in Concurrent Aggregated Positions	Total Graduates Employed in the Field
2017	15	0	15
2018	23	0	23



Calendar Year	Graduates Employed who are Self Employed or Working Freelance	Total Graduates Employed in the Field
2017	0	15
2018	0	23

## **Institution Employment**

Calendar	Graduates Employed in the Field who are Employed by the	Total Graduates
Year	Institution, an Employer Owned by the Institution, or an	Employed in the
	Employer who Shares Ownership with the Institution	Field
2017	0	15
2018	0	23

Student's Ini	itials:	Date:			
Initial only a	fter you have had s	ufficient time to r	ead and understan	d the information	
icense Exa	amination Pass R	ates (includes d	lata for the two	calendar year p	rior to reportin
Calendar	Number of Graduates in	Number of Graduates	Number Who Passed First	Number Who Failed First	Pass Rate
Year	Calendar Year	Taking Exam	Available Exam	Available Exam	
2017	**	**	**	**	**
2018	**	**	**	**	**
*This progr	am does not lead to	employment requ	uiring licensure.	,	
Student's In	itials:	Date:			
nitial only a	fter you have had s	ufficient time to r	ead and understan	d the information.	

## Salary and Wage Information (includes data for the two calendar years prior to reporting)

Calendar Year	Graduates Available for Employment	Graduates Employed in Field	\$20,001 - \$35,000	\$35,001 - \$40,000	\$40,001 - \$50,000	\$50,001 - \$55,000	No Salary Information Reported
2017	26	14	8	6	0	0	0
2018	23	23	5	9	0	3	6

A list of sources used to substantiate salary disclosures is available from the school. This information can be obtained upon request from the Career Services Department or Campus Director.

Student's Initials:	Date:	
---------------------	-------	--





**School Official** 

## **Cost of Education Program**

Total charges for the program for students completing on-time in 2018: \$13,645.00. Additional charges may be incurred if the program is not completed on-time.

Stuaent's I	nitials:	Date:		
Initial only	after you have had suf	ficient time to read and	understand the inform	mation.
		Federal Student L	oan Debt	
Calendar Year(s)	Most recent three year cohort default rate, as reported by the United State Department of	The percentage of enrolled students in 2017/18 receiving federal student loans to pay for this	The percentage of graduates in 2017/18 who took out federal student loans to	The average amount of federal student loan debt of 2017/18 graduates who took out federal student
	Education <sup>1</sup>	program	pay for this	loans at this
2215	<b>- - - - - - - - - -</b>	222	program	institution
2017	7.3% 6%	86% 86%	85% 81%	\$14,855 \$13,956
=	<del>-</del>			d the Cohort Default Rate
(CDR). It sl their feder reported b This fact sh you may ha this fact sh ny questions	nows the percentage of al student loans within a y the U.S. Department of the Burer is filed with the Burer is filed with the Burer is eet contains the inform as a student may have reay be directed to the Burer is a student may have reay be directed to the Burer is a student may have reay be directed to the Burer is a student may have reay be directed to the Burer is a student may have reay be directed to the Burer is a student may have reay be directed to the Burer is a student may have reay be directed to the Burer is a student may have reay be directed to the Burer is a student may have reay be directed to the Burer is a student may have reay be directed to the Burer is a student may have reay be directed to the Burer is a student may have reay be directed to the Burer is a student may have reay be directed to the Burer is a student may have reay be directed to the Burer is a student may have reay but the sum of the Burer is a student may have reay but the Burer is a student may have a student may have a student may have a student may have a s	this school's students whethree years of when the for Education for the OPEI reau for Private Postsecon on rates, placement rates ation as calculated pursuing this fact sheet the reau for Private Postsecon	no were more than 27 first payment was due D of this institution. ndary Education. Regardant to state law. at have not been satisfied and 25 federal Education at 25 federal E	d the Cohort Default Rate 0 days (9 months) behind This is the most recent ardless of any information license exam passage rate factorily answered by the S5 Capitol Oaks Drive, Su 589 or fax (916) 263-189

Date



- "Number of Students Who Began the Program" means the number of students who began a program
  who were scheduled to complete the program within 100% of the published program length within the
  reporting calendar year and excludes all students who cancelled during the cancellation period.
- "Students Available for Graduation" is the number of students who began the program minus the number of students who have died, been incarcerated, or been called to active military duty.
- "Number of On-time Graduates" is the number of students who completed the program within 100% of the published program length within the reporting calendar year.
- "On-time Completion Rate" is the number of on-time graduates divided by the number of students available for graduation.
- "150% Graduates" is the number of students who completed the program within 150% of the program length (includes on-time graduates).
- "150% Completion Rate" is the number of students who completed the program in the reported calendar year within 150% of the published program length, including on-time graduates, divided by the number of students available for graduation.
- "Graduates Available for Employment" means the number of graduates minus the number of graduates unavailable for employment.
- "Graduates Unavailable for Employment" means the graduates who, after graduation, die, become incarcerated, are called to active military duty, are international students that leave the United States or do not have a visa allowing employment in the United States, or are continuing their education in an accredited or bureau-approved postsecondary institution.
- "Graduates Employed in the Field" means graduates who beginning within six months after a student
  completes the applicable educational program are gainfully employed, whose employment has been
  reported, and for whom the institution has documented verification of employment. For occupations for
  which the state requires passing an examination, the six months period begins after the announcement of
  the examination results for the first examination available after a student completes an applicable
  educational program.
- "Placement Rate Employed in the Field" is calculated by dividing the number of graduates gainfully employed in the field by the number of graduates available for employment.
- "Number of Graduates Taking Exam" is the number of graduates who took the first available exam in the reported calendar year.
- "First Available Exam Date" is the date for the first available exam after a student completed a program.
- "Passage Rate" is calculated by dividing the number of graduates who passed the exam by the number of graduates who took the reported licensing exam.
- "Number Who Passed First Available Exam" is the number of graduates who took and passed the first available licensing exam after completing the program.
- "Salary" is as reported by graduate or graduate's employer.
- "No Salary Information Reported" is the number of graduates for whom, after making reasonable attempts, the school was not able to obtain salary information.



**Unitek**COLLEGE

- 1. The student has the right to cancel and obtain a refund of charges paid through attendance at the first class session, or the seventh (7th) day after enrollment, whichever is later.
- 2. Student must exercise the right to cancel by the seventh (7th) calendar day after the scheduled program start date.
- 3. Students may withdraw from the School at any time after the cancellation period and receive a pro rata refund if they have completed 60 percent or less of the scheduled days in their program's current payment period through the last day of attendance. The refund will be less a registration or administration fee not to exceed \$150.00. If a Student has completed more than 60 percent of the period of attendance for which the Student was charged, the tuition is considered earned and the Student will not receive a refund.
- 4. Cancellation shall occur when the student provides notice of cancellation at the address of their respective campus. This can be communicated by mail, email or hand delivery.
- 5. The notice of cancellation, if sent by mail, is effective when deposited in the mail properly addressed with proper postage.
- 6. A cancellation notice need not take any particular form and, however expressed, it is effective if it shows that the student no longer wishes to be bound by the Enrollment Agreement.
- 7. If an enrollment is cancelled, the school will refund the student any moneys/he paid, less a registration / administration fee not to exceed \$150.00, and less deductions for equipment not returned in good condition, within 45 days after the notice of cancellation is received.
- 8. Registration Fee is Non Refundable if cancellation request is received more than 3 calendar days after signing the enrollment agreement.



# School Performance Fact Sheet Calendar Years 2017 & 2018

**Educational Program:** Vocational Nursing **Program Length:** 11 & 12 months

#### **On-Time Completion Rates (Graduation Rates)**

Includes data for the two calendar years prior to reporting.

Calendar	Number of Students	Students Available	Number of On-	On-Time	
Year	Who Began the Program	for Graduation	Time Graduates	Completion Rate	
2017	64	64	45	70%	
2018	87	87	57	66%	

Student's initials	s: Dat	e:		
Initial only after	you have had sufficient	time to read and u	nderstand the inform	ation.

#### Job Placement Rates (includes data for the two calendar years prior to reporting)

Calendar Year	Number of Students Who Began the Program	Number of Graduates	Graduates Available for Employment	Graduates Employed in the Field	Placement Rate % Employed in the Field
2017	64	46	44	35	80%
2018	87	57	52	45	87%

The following information is available upon request from the Career Services Department or Campus Director: a list of the employment positions determined to be within this program's field of study, and used to calculate job placement rates.

## Gainfully Employed Categories (includes data for the two calendar years prior to reporting)

#### **Part-Time vs. Full-Time Employment**

Calendar Year	Graduate Employed in the Field 20-29 Hours Per Week	Graduates Employed in the Field at Least 30 Hours Per Week	Total Graduates Employed in the Field
2017	0	11	35
2018	2	43	45

Calendar Year	Graduates Employed in the Field in a Single Position	Graduates Employed in the Field in Concurrent Aggregated Positions	Total Graduates Employed in the Field
2017	35	0	35
2018	45	0	45



Calendar Year	Graduates Employed who are Self Employed or Working Freelance	Total Graduates Employed in the Field
2017	0	35
2018	0	45

#### **Institution Employment**

Calendar Year	Graduates Employed in the Field who are Employed by the Institution, an Employer Owned by the Institution, or an Employer who Shares Ownership with the Institution	Total Graduates Employed in the Field
2017	0	35
2018	0	45

Student's Initials:	Date:	<del></del>
Initial only after you have	had sufficient time to re	ead and understand the information

#### License Examination Pass Rates (includes data for the two calendar year prior to reporting)

Calendar Year	Number of Graduates in Calendar Year	Number of Graduates Taking Exam	Number Who Passed First Available Exam	Number Who Failed First Available Exam	Pass Rate
2017	46	46	34	12	74%
2018	69	68	67	1	99%

Student's Initials:	Date:	
	<del></del>	

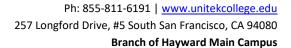
Initial only after you have had sufficient time to read and understand the information.

## Salary and Wage Information (includes data for the two calendar years prior to reporting)

Calendar Year	Graduates Available for Employment	Graduates Employed in Field	\$20,001 - \$40,000	\$40,001 - \$50,000	\$50,001 - \$65,000	\$65,001 - \$80,000	No Salary Information Reported
2017	44	35	0	28	0	0	7
2018	52	45	0	1	36	2	6

A list of sources used to substantiate salary disclosures is available from the school. This information can be obtained upon request from the Career Services Department or Campus Director.

Student's Initials: Date	e:
--------------------------	----





**School Official** 

## **Cost of Education Program**

Total charges for the program for students completing on-time in 2018: \$34,485.00. Additional charges may be incurred if the program is not completed on-time.

Initial only  Calendar	after you have had suf	ficient time to read and	understand the inforr	nation.
Calendar				
Calendar		Federal Student L	oan Debt	
Year(s)	Most recent three year cohort default rate, as reported by the United State Department of	The percentage of enrolled students in 2017/18 receiving federal student loans to pay for this	The percentage of graduates in 2017/18 who took out federal student loans to	The average amount of federal student loan debt of 2017/18 graduates who took out federal student
	Education <sup>1</sup>	program	pay for this	loans at this
=		201	program	institution
2017	7.3% 6%	89% 89%	89% 81%	\$14,855 \$13,956
their feder reported b This fact sh you may he this fact sh ny questions	al student loans within y the U.S. Department on the U.S. Department on the Burnave relating to completine to contains the inform as a student may have reay be directed to the Burnave reay be directed to the Burnave reay.	three years of when the for Education for the OPEI reau for Private Postsecon on rates, placement rates ation as calculated pursu garding this fact sheet th reau for Private Postseco	irst payment was due D of this institution. Indary Education. Rega s, starting salaries, or l ant to state law. at have not been satis ndary Education at 25	O days (9 months) behind This is the most recent ardless of any information license exam passage rate factorily answered by the
ou, Sacrame		ppe.ca.gov, toll-free phon _	e number (888) 370-7	589 or fax (916) 263-189

Date



- "Number of Students Who Began the Program" means the number of students who began a program who were scheduled to complete the program within 100% of the published program length within the reporting calendar year and excludes all students who cancelled during the cancellation period.
- "Students Available for Graduation" is the number of students who began the program minus the number of students who have died, been incarcerated, or been called to active military duty.
- "Number of On-time Graduates" is the number of students who completed the program within 100% of the published program length within the reporting calendar year.
- "On-time Completion Rate" is the number of on-time graduates divided by the number of students available for graduation.
- "150% Graduates" is the number of students who completed the program within 150% of the program length (includes on-time graduates).
- "150% Completion Rate" is the number of students who completed the program in the reported calendar year within 150% of the published program length, including on-time graduates, divided by the number of students available for graduation.
- "Graduates Available for Employment" means the number of graduates minus the number of graduates unavailable for employment.
- "Graduates Unavailable for Employment" means the graduates who, after graduation, die, become
  incarcerated, are called to active military duty, are international students that leave the United States or
  do not have a visa allowing employment in the United States, or are continuing their education in an
  accredited or bureau-approved postsecondary institution.
- "Graduates Employed in the Field" means graduates who beginning within six months after a student
  completes the applicable educational program are gainfully employed, whose employment has been
  reported, and for whom the institution has documented verification of employment. For occupations for
  which the state requires passing an examination, the six months period begins after the announcement of
  the examination results for the first examination available after a student completes an applicable
  educational program.
- "Placement Rate Employed in the Field" is calculated by dividing the number of graduates gainfully employed in the field by the number of graduates available for employment.
- "Number of Graduates Taking Exam" is the number of graduates who took the first available exam in the reported calendar year.
- "First Available Exam Date" is the date for the first available exam after a student completed a program.
- "Passage Rate" is calculated by dividing the number of graduates who passed the exam by the number of graduates who took the reported licensing exam.
- "Number Who Passed First Available Exam" is the number of graduates who took and passed the first available licensing exam after completing the program.
- "Salary" is as reported by graduate or graduate's employer.
- "No Salary Information Reported" is the number of graduates for whom, after making reasonable attempts, the school was not able to obtain salary information.



- 1. The student has the right to cancel and obtain a refund of charges paid through attendance at the first class session, or the seventh (7th) day after enrollment, whichever is later.
- 2. Student must exercise the right to cancel by the seventh (7th) calendar day after the scheduled program start date.
- 3. Students may withdraw from the School at any time after the cancellation period and receive a pro rata refund if they have completed 60 percent or less of the scheduled days in their program's current payment period through the last day of attendance. The refund will be less a registration or administration fee not to exceed \$150.00. If a Student has completed more than 60 percent of the period of attendance for which the Student was charged, the tuition is considered earned and the Student will not receive a refund.
- 4. Cancellation shall occur when the student provides notice of cancellation at the address of their respective campus. This can be communicated by mail, email or hand delivery.
- 5. The notice of cancellation, if sent by mail, is effective when deposited in the mail properly addressed with proper postage.
- 6. A cancellation notice need not take any particular form and, however expressed, it is effective if it shows that the student no longer wishes to be bound by the Enrollment Agreement.
- 7. If an enrollment is cancelled, the school will refund the student any moneys/he paid, less a registration / administration fee not to exceed \$150.00, and less deductions for equipment not returned in good condition, within 45 days after the notice of cancellation is received.
- 8. Registration Fee is Non Refundable if cancellation request is received more than 3 calendar days after signing the enrollment agreement.



# School Performance Fact Sheet Calendar Years 2017 & 2018

Educational Program: Vocational Nursing Prerequisite Course Program Length: 1 month

#### **On-Time Completion Rates (Graduation Rates)**

Includes data for the two calendar years prior to reporting.

Calendar Year	Number of Students Who Began the Program	Students Available for Graduation	Number of On- Time Graduates	On-Time Completion Rate
2017	94	94	86	91%
2018	143	143	139	97%

Student's Initials:	Date:	

Initial only after you have had sufficient time to read and understand the information.

#### Job Placement Rates (includes data for the two calendar years prior to reporting)

Calendar Year	Number of Students Who Began the Program	Number of Graduates	Graduates Available for Employment	Graduates Employed in the Field	Placement Rate % Employed in the Field
2017	94	86	86	0	0
2018	143	139	139	0	0

The following information is available upon request from the Career Services Department or Campus Director: a list of the employment positions determined to be within this program's field of study, and used to calculate job placement rates. Note that as an avocational course required for admission to the Vocational Nursing program, this course does not lead to employment.

## Gainfully Employed Categories (includes data for the two calendar years prior to reporting)

#### Part-Time vs. Full-Time Employment

Calendar Year	Graduate Employed in the Field 20-29 Hours Per Week	Graduates Employed in the Field at Least 30 Hours Per Week	Total Graduates Employed in the Field
2017	0	0	0
2018	0	0	0

Calendar Year	Graduates Employed in the Field in a Single Position	Graduates Employed in the Field in Concurrent Aggregated Positions	Total Graduates Employed in the Field
2017	0	0	0
2018	0	0	0



Calendar Year	Graduates Employed who are Self Employed or Working Freelance	Total Graduates Employed in the Field
2017	0	0
2018	0	0

## **Institution Employment**

Calendar	Graduates Employed in the Field who are Employed by the	Total Graduates
Year	Institution, an Employer Owned by the Institution, or an Employer who Shares Ownership with the Institution	Employed in the Field
2017	0	0
2018	0	0

Student's Initials:	Date:
Initial only after you have had suffice	cient time to read and understand the information

#### License Examination Pass Rates (includes data for the two calendar year prior to reporting)

Calendar Year	Number of Graduates in Calendar Year	Number of Graduates Taking Exam	Number Who Passed First Available Exam	Number Who Failed First Available Exam	Pass Rate
2017	**	**	**	**	**
2018	**	**	**	**	**

<sup>\*\*</sup>This program does not lead to employment requiring licensure.

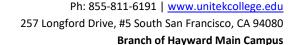
Student's Initials:	Date:
Initial only after you have had suffice	cient time to read and understand the information.

## Salary and Wage Information (includes data for the two calendar years prior to reporting)

Calendar Year	Graduates Available for Employment	Graduates Employed in Field	\$20,001 - \$35,000	\$35,001 - \$40,000	\$40,001 - \$45,000	\$45,001 - \$50,000	No Salary Information Reported
2017	86	0	0	0	0	0	0
2018	139	0	0	0	0	0	0

A list of sources used to substantiate salary disclosures is available from the school. This information can be obtained upon request from the Career Services Department or Campus Director.

Student's Initials: D	ate:
-----------------------	------





#### **Cost of Education Program**

Total charges for the program for students completing on-time in 2018: \$3,150.00	Additional charges may be
incurred if the program is not completed on-time.	

Student's Initials: \_\_\_\_\_ Date: \_\_\_\_\_
Initial only after you have had sufficient time to read and understand the information.

#### **Federal Student Loan Debt**

Most recent three year	The percentage of	The average amount of	The percentage of
cohort default rate, as	enrolled students in	federal student loan debt	graduates in 2018
reported by the United	2018 receiving federal	of 2018 graduates who	with federal student
State Department of	student loans to pay	took out federal student	loans as calculated
Education <sup>1</sup>	for this program	loans at this institution	by the institution
6%	0%	\$13,956	81%

<sup>1</sup>The percentage of students who defaulted on their federal student loans is called the Cohort Default Rate (CDR). It shows the percentage of this school's students who were more than 270 days (9 months) behind on their federal student loans within three years of when the first payment was due. This is the most recent CDR reported by the U.S. Department of Education for the OPEID of this institution.

This fact sheet is filed with the Bureau for Private Postsecondary Education. Regardless of any information you may have relating to completion rates, placement rates, starting salaries, or license exam passage rates, this fact sheet contains the information as calculated pursuant to state law.

Any questions a student may have regarding this fact sheet that have not been satisfactorily answered by the institution may be directed to the Bureau for Private Postsecondary Education at 2535 Capitol Oaks Drive, Suite 400, Sacramento, CA 95833, www.bppe.ca.gov, toll-free phone number (888) 370-7589 or fax (916) 263-1897.

Student Name – Print	_
Student Signature	Date
School Official	



- "Number of Students Who Began the Program" means the number of students who began a program
  who were scheduled to complete the program within 100% of the published program length within the
  reporting calendar year and excludes all students who cancelled during the cancellation period.
- "Students Available for Graduation" is the number of students who began the program minus the number of students who have died, been incarcerated, or been called to active military duty.
- "Number of On-time Graduates" is the number of students who completed the program within 100% of the published program length within the reporting calendar year.
- "On-time Completion Rate" is the number of on-time graduates divided by the number of students available for graduation.
- "150% Graduates" is the number of students who completed the program within 150% of the program length (includes on-time graduates).
- "150% Completion Rate" is the number of students who completed the program in the reported calendar year within 150% of the published program length, including on-time graduates, divided by the number of students available for graduation.
- "Graduates Available for Employment" means the number of graduates minus the number of graduates unavailable for employment.
- "Graduates Unavailable for Employment" means the graduates who, after graduation, die, become
  incarcerated, are called to active military duty, are international students that leave the United States or
  do not have a visa allowing employment in the United States, or are continuing their education in an
  accredited or bureau-approved postsecondary institution.
- "Graduates Employed in the Field" means graduates who beginning within six months after a student
  completes the applicable educational program are gainfully employed, whose employment has been
  reported, and for whom the institution has documented verification of employment. For occupations for
  which the state requires passing an examination, the six months period begins after the announcement of
  the examination results for the first examination available after a student completes an applicable
  educational program.
- "Placement Rate Employed in the Field" is calculated by dividing the number of graduates gainfully employed in the field by the number of graduates available for employment.
- "Number of Graduates Taking Exam" is the number of graduates who took the first available exam in the reported calendar year.
- "First Available Exam Date" is the date for the first available exam after a student completed a program.
- "Passage Rate" is calculated by dividing the number of graduates who passed the exam by the number of graduates who took the reported licensing exam.
- "Number Who Passed First Available Exam" is the number of graduates who took and passed the first available licensing exam after completing the program.
- "Salary" is as reported by graduate or graduate's employer.
- "No Salary Information Reported" is the number of graduates for whom, after making reasonable attempts, the school was not able to obtain salary information.



- 1. The student has the right to cancel and obtain a refund of charges paid through attendance at the first class session, or the seventh (7th) day after enrollment, whichever is later.
- 2. Student must exercise the right to cancel by the seventh (7th) calendar day after the scheduled program start date.
- 3. Students may withdraw from the School at any time after the cancellation period and receive a pro rata refund if they have completed 60 percent or less of the scheduled days in their program's current payment period through the last day of attendance. The refund will be less a registration or administration fee not to exceed \$150.00. If a Student has completed more than 60 percent of the period of attendance for which the Student was charged, the tuition is considered earned and the Student will not receive a refund.
- 4. Cancellation shall occur when the student provides notice of cancellation at the address of their respective campus. This can be communicated by mail, email or hand delivery.
- 5. The notice of cancellation, if sent by mail, is effective when deposited in the mail properly addressed with proper postage.
- 6. A cancellation notice need not take any particular form and, however expressed, it is effective if it shows that the student no longer wishes to be bound by the Enrollment Agreement.
- 7. If an enrollment is cancelled, the school will refund the student any moneys/he paid, less a registration / administration fee not to exceed \$150.00, and less deductions for equipment not returned in good condition, within 45 days after the notice of cancellation is received.
- 8. Registration Fee is Non Refundable if cancellation request is received more than 3 calendar days after signing the enrollment agreement.