

# SCHOOL PERFORMANCE FACT SHEET CALENDAR YEARS 2021 & 2020

## Advanced Critical Care Course 240 Hours

#### **On-Time Completion Rates (Graduation Rates)**

Includes data for the two calendar years prior to reporting.

Calendar Year	Number of Students Who Began the Program	Students Available for Graduation	Number of On- Time Graduates	On-Time Completion Rate
2021	0	0	0	0%
2020	0	0	0	0%

Student's Initials	s:Date:	
Initial only after v	you have had sufficier	nt time to read and understand the information.

#### Job Placement Rates (includes data for the two calendar years prior to reporting)

Calendar	Number of	Number of	Graduates	Graduates	Placement Rate %
Year	Students	Graduates	Available for	Employed in the	Employed in the
	Who		Employment	Field	Field
	Began				
	Program				
2021	NA	NA	NA	NA	NA
2020	NA	NA	NA	NA	NA

<sup>\*</sup> This is an avocational program, so it doesn't lead to job placement. You may obtain from the institution a list of The employment positions where this training help with info@cshs.edu

# Gainfully Employed Categories (includes data for the two calendar years prior to reporting) Part-Time vs. Full-Time Employment

Calendar Year	Graduate Employed in the Field 20-29 Hours Per Week	Graduates Employed in the Field at Least 30 Hours Per Week	Total Graduates Employed in the Field	
2021	NA	NA	NA	
2020	NA	NA	NA	

Revised: November 28, 2022

Page 1 of 9



\* This is an avocational program, so it doesn't lead to job placement. You may obtain from the institution a list of The employment positions where this training help with info@cshs.edu

#### Single Position vs. Concurrent Aggregated Position

Calendar Year	Graduates Employed in the Field in a Single Position	Graduates Employed in the Field in Concurrent Aggregated Positions	Total Graduates Employed in the Field
2021	NA	NA	NA
2020	NA	NA	NA

<sup>\*</sup> This is an avocational program, so it doesn't lead to job placement. You may obtain from the institution a list of The employment positions where this training help with info@cshs.edu

### Self-Employed / Freelance Positions

Calendar Year	Graduates Employed who are Self- Employed or Working Freelance	Total Graduates Employed in the Field
2021	NA	NA
2020	NA	NA

<sup>\*</sup> This is an avocational program, so it doesn't lead to job placement. You may obtain from the institution a list of The employment positions where this training help with info@cshs.edu

#### **Institutional Employment**

Calendar Year	Graduates Employed in the Field who are Employed by the Institution, an Employer Owned by the Institution, or an Employer who Shares Ownership with the Institution.	Total Graduates Employed in the Field
2021	NA	NA
2020	NA	NA

Student's Initials	::Date:	
Initial only after y	ou have had sufficient time	to read and understand the information.

IF the majority of graduates from this program obtain jobs in self-employment or freelance work add:

This program may result in freelance or self-employment.

• The work available to graduates of this program is usually for freelance or self-employment.

Revised: November 28, 2022

Page 2 of 9

## California School of Health Sciences 1240 S State College BLVD Suite 240, Anaheim, CA 92806

- This type of work may not be cons(374.4.) 539-7081 | www.CSHS.EDU
- The period of employment can range from one day to weeks to several months.
- Hours worked in a day or week may be more or less than the traditional 8 hour work day or 40 hour work week.
- You can expect to spend unpaid time expanding your networks, advertising, promoting your services, or honing your skills.
- Once graduates begin to work freelance or are self-employed, they will be asked to provide documentation that they
  are employed as such so that they may be counted as placed for our job placement records.
- Students initialing this disclosure understand that either a majority or all of this school's graduates are employed in this manner and understand what comprises this work style.

Student's Initials:	Date:
Only initial after you have ha	ad sufficient time to read and understand the information.

Revised: January 28, 2020

Page 3 of 9



### <u>License Examination Passage Rates (includes data for the two calendar years prior to reporting)</u>

Calendar Year	Number of Graduates in Calendar Year	Number of Graduates Taking Exam	Number Who Passed First Available Exam Exam	Number Who Failed First Available Exam	Passage Rate
2021	NA	NA	NA	NA	NA
2020	NA	NA	NA	NA	NA

Program does not lead to	o licensure	
Student's Initials:	Date:	
Initial only after you have	e had sufficient	time to read and understand the information.

Revised: January 28, 2020

Page 4 of 9



#### Salary and Wage Information (includes data for the two calendar years prior to reporting)

Annual salary and wages reported for graduates employed in the field.

Calendar	Graduates	Graduates	\$20,001	\$35,001	\$40,001	\$45,001	No Salary
Year	Available for	Employed in	-	-	-	-	Information
	<b>Employment</b>	Field	\$25,000	\$40,000	\$45,000	\$50,000	Reported
2021	NA	NA	NA	NA	NA	NA	NA
2020	NA	NA	NA	NA	NA	NA	NA

Student's Initials: Date:

Initial only after you have had sufficient time to read and understand the information.

#### **Cost of Educational Program**

Total charges for the program for students completing on time in 2020: \$4200.00 Total charges may be higher for students that do not complete on time.

Total charges for the program for students completing on time in 2021: \$4200.00 Total charges may be higher for students that do not complete on time.

Student's Initials:\_\_\_\_\_Date: \_\_\_\_

Program does not lead to job

Initial only after you have had sufficient time to read and understand the information.

### **Federal Student Loan Debt**

Students at California School of Health Sciences are not eligible for federal student loans. This institution does not meet the U.S. Department of Education criteria that would allow its students to participate in federal student aid programs.

Student's Initials:\_\_\_\_\_Date: \_\_\_\_\_
Initial only after you have had sufficient time to read and understand the information.

This fact sheet is filed with the Bureau for Private Postsecondary Education. Regardless of any information you may have relating to completion rates, placement rates, starting salaries, or license exam passage rates, this fact sheet contains the information as calculated pursuant to state law.

Any questions a student may have regarding this fact sheet that have not been satisfactorily answered by the institution may be directed to the Bureau for Private Postsecondary Education at 1747 N. Market Blvd, Suite 225, Sacramento, CA 95834, www.bppe.ca.gov, toll-free telephone number (888) 370-7589 or by fax (916) 263-1897.

Revised: January 28, 2020

Page 5 of 9



Student Name - Print		
Student Signature	Date	
School Official	 Date	

Revised: January 28, 2020

Page 6 of 9



#### DELETE "\*" STATEMENT IF NOT APPLICABLE \

\* = This program is new. Therefore, the number of students who graduate, the number of students who are placed, or the starting salary you can earn after finishing the educational program are unknown at this time. Information regarding general salary and placement statistics may be available from government sources or from the institution, but is not equivalent to actual performance data. This program began on MM/DD/YYYY. As of MM/DD/YYYY, two full years of data for this program will be available.

#### **Definitions**

- "Number of Students Who Began the Program" means the number of students who began a program who were
  scheduled to complete the program within 100% of the published program length within the reporting calendar year
  and excludes all students who cancelled during the cancellation period.
- "Students Available for Graduation" is the number of students who began the program minus the number of students who have died, been incarcerated, or been called to active military duty.
- "Number of On-time Graduates" is the number of students who completed the program within 100% of the published program length within the reporting calendar year.
- "On-time Completion Rate" is the number of on-time graduates divided by the number of students available for graduation.
- "150% Graduates" is the number of students who completed the program within 150% of the program length (includes on-time graduates).
- "150% Completion Rate" is the number of students who completed the program in the reported calendar year within 150% of the published program length, including on-time graduates, divided by the number of students available for graduation.
- "Graduates Available for Employment" means the number of graduates minus the number of graduates unavailable for employment.
- "Graduates Unavailable for Employment" means the graduates who, after graduation, die, become incarcerated, are called to active military duty, are international students that leave the United States or do not have a visa allowing employment in the United States, or are continuing their education in an accredited or bureau-approved postsecondary institution.
- "Graduates Employed in the Field" means graduates who beginning within six months after a student completes the applicable educational program are gainfully employed, whose employment has been reported, and for whom the institution has documented verification of employment. For occupations for which the state requires passing an examination, the six months period begins after the announcement of the examination results for the first examination available after a student completes an applicable educational program.
- "Placement Rate Employed in the Field" is calculated by dividing the number of graduates gainfully employed in the field by the number of graduates available for employment.
- "Number of Graduates Taking Exam" is the number of graduates who took the first available exam in the reported calendar year.

Revised: January 28, 2020



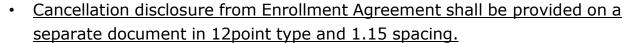
- "First Available Exam Date" is the date for the first available exam after a student completed a program.
- "Passage Rate" is calculated by dividing the number of graduates who passed the exam by the number of graduates who took the reported licensing exam.
- "Number Who Passed First Available Exam" is the number of graduates who took and passed the first available licensing exam after completing the program.
- "Salary" is as reported by graduate or graduate's employer.
- "No Salary Information Reported" is the number of graduates for whom, after making reasonable attempts, the school was not able to obtain salary information.

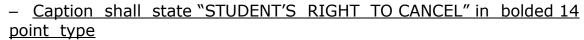
Revised: January 28, 2020

Page 8 of 9



#### STUDENT'S RIGHT TO CANCEL





[Copy and paste the institution's cancellation disclosure from the Enrollment Agreement and include it with your SPFS]

Revised: January 28, 2020

Page 9 of 9



SCHOOL PERFORMANCE FACT SHEET CALENDAR
YEARS 2021 & 2020

## Advanced Leadership and Management 240 Hours

#### **On-Time Completion Rates (Graduation Rates)**

Includes data for the two calendar years prior to reporting.

Calendar Year	Number of Students Who Began the Program	Students Available for Graduation	Number of On- Time Graduates	On-Time Completion Rate
2021	0	0	0	0%
2020	0	0	0	0%

Student's Initials	s:Date:	
Initial only after v	you have had sufficier	nt time to read and understand the information.

#### Job Placement Rates (includes data for the two calendar years prior to reporting)

Calendar	Number of	Number of	Graduates	Graduates	Placement Rate %
Year	Students	Graduates	Available for	Employed in the	Employed in the
	Who		Employment	Field	Field
	Began				
	Program				
2021	NA	NA	NA	NA	NA
2020	NA	NA	NA	NA	NA

<sup>\*</sup> This is an avocational program, so it doesn't lead to job placement. You may obtain from the institution a list of The employment positions where this training help with info@cshs.edu

# Gainfully Employed Categories (includes data for the two calendar years prior to reporting) Part-Time vs. Full-Time Employment

Calendar Year	Graduate Employed in the Field 20-29 Hours Per Week	Graduates Employed in the Field at Least 30 Hours Per Week	Total Graduates Employed in the Field
2021	NA	NA	NA
2020	NA	NA	NA

Revised: January 28, 2020

Page 1 of 9



\* This is an avocational program, so it doesn't lead to job placement. You may obtain from the institution a list of The employment positions where this training help with info@cshs.edu

#### **Single Position vs. Concurrent Aggregated Position**

Calendar Year	Graduates Employed in the Field in a Single Position	Graduates Employed in the Field in Concurrent Aggregated Positions	Total Graduates Employed in the Field
2021	NA	NA	NA
2020	NA	NA	NA

<sup>\*</sup> This is an avocational program, so it doesn't lead to job placement. You may obtain from the institution a list of The employment positions where this training help with info@cshs.edu

#### **Self-Employed / Freelance Positions**

Calendar Year	Graduates Employed who are Self- Employed or Working Freelance	Total Graduates Employed in the Field
2021	NA	NA
2020	NA	NA

<sup>\*</sup> This is an avocational program, so it doesn't lead to job placement. You may obtain from the institution a list of The employment positions where this training help with info@cshs.edu

#### **Institutional Employment**

Calendar Year	Graduates Employed in the Field who are Employed by the Institution, an Employer Owned by the Institution, or an Employer	Total Graduates Employed in the Field
	who Shares Ownership with the Institution.	
2021	NA	NA
2020	NA	NA

Student's Init	tials:D	ate:
Initial only aft	ter you have had	sufficient time to read and understand the information.

IF the majority of graduates from this program obtain jobs in self-employment or freelance work add:

This program may result in freelance or self-employment.

• The work available to graduates of this program is usually for freelance or self-employment.

Revised: January 28, 2020

Page 2 of 9

## California School of Health Sciences 1240 S State College BLVD Suite 240, Anaheim, CA 92806

- This type of work may not be cons(374.4.) 539-7081 | www.CSHS.EDU
- The period of employment can range from one day to weeks to several months.
- Hours worked in a day or week may be more or less than the traditional 8 hour work day or 40 hour work week.
- You can expect to spend unpaid time expanding your networks, advertising, promoting your services, or honing your skills.
- Once graduates begin to work freelance or are self-employed, they will be asked to provide documentation that they
  are employed as such so that they may be counted as placed for our job placement records.
- Students initialing this disclosure understand that either a majority or all of this school's graduates are employed in this manner and understand what comprises this work style.

Student's Initials:	Date:
Only initial after you have ha	ad sufficient time to read and understand the information.

Revised: January 28, 2020

Page 3 of 9



### <u>License Examination Passage Rates (includes data for the two calendar years prior to reporting)</u>

Calendar Year	Number of Graduates in Calendar Year	Number of Graduates Taking Exam	Number Who Passed First Available Exam Exam	Number Who Failed First Available Exam	Passage Rate
2021	NA	NA	NA	NA	NA
2020	NA	NA	NA	NA	NA

Program does not lead to licensure				
Student's Initials:	Date:			
Initial only after you have had sufficient time to read and understand the information.				

Revised: January 28, 2020

Page 4 of 9



#### Salary and Wage Information (includes data for the two calendar years prior to reporting)

Annual salary and wages reported for graduates employed in the field.

Calendar	Graduates	Graduates	\$20,001	\$35,001	\$40,001	\$45,001	No Salary
Year	Available for	Employed in	-	-	-	-	Information
	<b>Employment</b>	Field	\$25,000	\$40,000	\$45,000	\$50,000	Reported
2021	NA	NA	NA	NA	NA	NA	NA
2020	NA	NA	NA	NA	NA	NA	NA

Student's Initials: Date:

Initial only after you have had sufficient time to read and understand the information.

#### **Cost of Educational Program**

Total charges for the program for students completing on time in 2020: \$4200.00 Total charges may be higher for students that do not complete on time.

Total charges for the program for students completing on time in 2021: \$4200.00 Total charges may be higher for students that do not complete on time.

Student's Initials:\_\_\_\_\_Date: \_\_\_\_

Program does not lead to job

Initial only after you have had sufficient time to read and understand the information.

### **Federal Student Loan Debt**

Students at California School of Health Sciences are not eligible for federal student loans. This institution does not meet the U.S. Department of Education criteria that would allow its students to participate in federal student aid programs.

Student's Initials:\_\_\_\_\_Date: \_\_\_\_\_
Initial only after you have had sufficient time to read and understand the information.

This fact sheet is filed with the Bureau for Private Postsecondary Education. Regardless of any information you may have relating to completion rates, placement rates, starting salaries, or license exam passage rates, this fact sheet contains the information as calculated pursuant to state law.

Any questions a student may have regarding this fact sheet that have not been satisfactorily answered by the institution may be directed to the Bureau for Private Postsecondary Education at 1747 N. Market Blvd, Suite 225, Sacramento, CA 95834, www.bppe.ca.gov, toll-free telephone number (888) 370-7589 or by fax (916) 263-1897.

Revised: January 28, 2020

Page 5 of 9



Student Name - Print		
Student Signature	Date	
School Official	 Date	

Revised: January 28, 2020

Page 6 of 9



#### DELETE "\*" STATEMENT IF NOT APPLICABLE \

\* = This program is new. Therefore, the number of students who graduate, the number of students who are placed, or the starting salary you can earn after finishing the educational program are unknown at this time. Information regarding general salary and placement statistics may be available from government sources or from the institution, but is not equivalent to actual performance data. This program began on MM/DD/YYYY. As of MM/DD/YYYY, two full years of data for this program will be available.

#### **Definitions**

- "Number of Students Who Began the Program" means the number of students who began a program who were scheduled to complete the program within 100% of the published program length within the reporting calendar year and excludes all students who cancelled during the cancellation period.
- "Students Available for Graduation" is the number of students who began the program minus the number of students who have died, been incarcerated, or been called to active military duty.
- "Number of On-time Graduates" is the number of students who completed the program within 100% of the published program length within the reporting calendar year.
- "On-time Completion Rate" is the number of on-time graduates divided by the number of students available for graduation.
- "150% Graduates" is the number of students who completed the program within 150% of the program length (includes on-time graduates).
- "150% Completion Rate" is the number of students who completed the program in the reported calendar year within 150% of the published program length, including on-time graduates, divided by the number of students available for graduation.
- "Graduates Available for Employment" means the number of graduates minus the number of graduates unavailable for employment.
- "Graduates Unavailable for Employment" means the graduates who, after graduation, die, become incarcerated, are called to active military duty, are international students that leave the United States or do not have a visa allowing employment in the United States, or are continuing their education in an accredited or bureau-approved postsecondary institution.
- "Graduates Employed in the Field" means graduates who beginning within six months after a student completes the
  applicable educational program are gainfully employed, whose employment has been reported, and for whom the
  institution has documented verification of employment. For occupations for which the state requires passing an
  examination, the six months period begins after the announcement of the examination results for the first
  examination available after a student completes an applicable educational program.
- "Placement Rate Employed in the Field" is calculated by dividing the number of graduates gainfully employed in the field by the number of graduates available for employment.
- "Number of Graduates Taking Exam" is the number of graduates who took the first available exam in the reported calendar year.

Revised: January 28, 2020




- "First Available Exam Date" is the date for the first available exam after a student completed a program.
- "Passage Rate" is calculated by dividing the number of graduates who passed the exam by the number of graduates who took the reported licensing exam.
- "Number Who Passed First Available Exam" is the number of graduates who took and passed the first available licensing exam after completing the program.
- "Salary" is as reported by graduate or graduate's employer.
- "No Salary Information Reported" is the number of graduates for whom, after making reasonable attempts, the school was not able to obtain salary information.


Revised: January 28, 2020

Page 8 of 9



#### STUDENT'S RIGHT TO CANCEL





[Copy and paste the institution's cancellation disclosure from the Enrollment Agreement and include it with your SPFS]

Revised: January 28, 2020

Page 9 of 9



#### SCHOOL PERFORMANCE FACT SHEET CALENDAR YEARS 2021 & 2020

## Advanced Medical Surgical Refresher Course 240 Hours

#### On-Time Completion Rates (Graduation Rates)

Includes data for the two calendar years prior to reporting.

Calendar Year	Number of Students Who Began the Program	Students Available for Graduation	Number of On- Time Graduates	On-Time Completion Rate
2021	0	0	0	0
2020	1	1	1	100%

Student's Initials	s:Date:	
Initial only after y	you have had sufficient time	to read and understand the information.

#### Job Placement Rates (includes data for the two calendar years prior to reporting)

Calendar	Number of	Number of	Graduates	Graduates	Placement Rate %
Year	Students	Graduates	Available for	Employed in the	Employed in the
	Who		Employment	Field	Field
	Began				
	Program				
2021	NA	NA	NA	NA	NA
2020	NA	NA	NA	NA	NA

<sup>\*</sup> This is an avocational program, so it doesn't lead to job placement. You may obtain from the institution a list of The employment positions where this training help with info@cshs.edu

# Gainfully Employed Categories (includes data for the two calendar years prior to reporting) Part-Time vs. Full-Time Employment

Calendar Year	Graduate Employed in the Field 20-29 Hours Per Week	Graduates Employed in the Field at Least 30 Hours Per Week	Total Graduates Employed in the Field
2021	NA	NA	NA
2020	NA	NA	NA

Revised: January 28, 2020

Page 1 of 9



\* This is an avocational program, so it doesn't lead to job placement. You may obtain from the institution a list of The employment positions where this training help with info@cshs.edu

#### **Single Position vs. Concurrent Aggregated Position**

Calendar Year	Graduates Employed in the Field in a Single Position	Graduates Employed in the Field in Concurrent Aggregated Positions	Total Graduates Employed in the Field
2021	NA	NA	NA
2020	NA	NA	NA

<sup>\*</sup> This is an avocational program, so it doesn't lead to job placement. You may obtain from the institution a list of The employment positions where this training help with info@cshs.edu

#### **Self-Employed / Freelance Positions**

Calendar Year	Graduates Employed who are Self- Employed or Working Freelance	Total Graduates Employed in the Field
2021	NA	NA
2020	NA	NA

<sup>\*</sup> This is an avocational program, so it doesn't lead to job placement. You may obtain from the institution a list of The employment positions where this training help with info@cshs.edu

#### **Institutional Employment**

Calendar Year	Employed by the Institution, an Employer Owned by the Institution, or an Employer	
	who Shares Ownership with the Institution.	
2021	NA	NA
2020	NA	NA

Student's Initials	::Date:	
Initial only after y	ou have had sufficient time	to read and understand the information.

IF the majority of graduates from this program obtain jobs in self-employment or freelance work add:

This program may result in freelance or self-employment.

• The work available to graduates of this program is usually for freelance or self-employment.

Revised: January 28, 2020

Page 2 of 9

## California School of Health Sciences 1240 S State College BLVD Suite 240, Anaheim, CA 92806

- This type of work may not be cons(374.4.) 539-7081 | www.CSHS.EDU
- The period of employment can range from one day to weeks to several months.
- Hours worked in a day or week may be more or less than the traditional 8 hour work day or 40 hour work week.
- You can expect to spend unpaid time expanding your networks, advertising, promoting your services, or honing your skills.
- Once graduates begin to work freelance or are self-employed, they will be asked to provide documentation that they
  are employed as such so that they may be counted as placed for our job placement records.
- Students initialing this disclosure understand that either a majority or all of this school's graduates are employed in this manner and understand what comprises this work style.

Student's Initials:	Date:
Only initial after you have ha	ad sufficient time to read and understand the information.

Revised: January 28, 2020

Page 3 of 9



### <u>License Examination Passage Rates (includes data for the two calendar years prior to reporting)</u>

Calendar Year	Number of Graduates in Calendar Year	Number of Graduates Taking Exam	Number Who Passed First Available Exam Exam	Number Who Failed First Available Exam	Passage Rate
2021	NA	NA	NA	NA	NA
2020	NA	NA	NA	NA	NA

Program does not lead to licensure			
Student's Initials:	Date:		
Initial only after you have had sufficient time to read and understand the information.			

Revised: January 28, 2020

Page 4 of 9



#### Salary and Wage Information (includes data for the two calendar years prior to reporting)

Annual salary and wages reported for graduates employed in the field.

Calendar	Graduates	Graduates	\$20,001	\$35,001	\$40,001	\$45,001	No Salary
Year	Available for	Employed in	-	-	-	-	Information
	<b>Employment</b>	Field	\$25,000	\$40,000	\$45,000	\$50,000	Reported
2021	NA	NA	NA	NA	NA	NA	NA
2020	NA	NA	NA	NA	NA	NA	NA

Student's Initials: Date:

Initial only after you have had sufficient time to read and understand the information.

#### **Cost of Educational Program**

Total charges for the program for students completing on time in 2020: \$4200.00 Total charges may be higher for students that do not complete on time.

Total charges for the program for students completing on time in 2021: \$4200.00 Total charges may be higher for students that do not complete on time.

Student's Initials:\_\_\_\_\_Date: \_\_\_\_

Program does not lead to job

Initial only after you have had sufficient time to read and understand the information.

### **Federal Student Loan Debt**

Students at California School of Health Sciences are not eligible for federal student loans. This institution does not meet the U.S. Department of Education criteria that would allow its students to participate in federal student aid programs.

Student's Initials:\_\_\_\_\_Date: \_\_\_\_\_
Initial only after you have had sufficient time to read and understand the information.

This fact sheet is filed with the Bureau for Private Postsecondary Education. Regardless of any information you may have relating to completion rates, placement rates, starting salaries, or license exam passage rates, this fact sheet contains the information as calculated pursuant to state law.

Any questions a student may have regarding this fact sheet that have not been satisfactorily answered by the institution may be directed to the Bureau for Private Postsecondary Education at 1747 N. Market Blvd, Suite 225, Sacramento, CA 95834, www.bppe.ca.gov, toll-free telephone number (888) 370-7589 or by fax (916) 263-1897.

Revised: January 28, 2020

Page 5 of 9



Student Name - Print		
Student Signature	Date	
School Official	 Date	

Revised: January 28, 2020

Page 6 of 9



#### DELETE "\*" STATEMENT IF NOT APPLICABLE \

\* = This program is new. Therefore, the number of students who graduate, the number of students who are placed, or the starting salary you can earn after finishing the educational program are unknown at this time. Information regarding general salary and placement statistics may be available from government sources or from the institution, but is not equivalent to actual performance data. This program began on MM/DD/YYYY. As of MM/DD/YYYY, two full years of data for this program will be available.

#### **Definitions**

- "Number of Students Who Began the Program" means the number of students who began a program who were scheduled to complete the program within 100% of the published program length within the reporting calendar year and excludes all students who cancelled during the cancellation period.
- "Students Available for Graduation" is the number of students who began the program minus the number of students who have died, been incarcerated, or been called to active military duty.
- "Number of On-time Graduates" is the number of students who completed the program within 100% of the published program length within the reporting calendar year.
- "On-time Completion Rate" is the number of on-time graduates divided by the number of students available for graduation.
- "150% Graduates" is the number of students who completed the program within 150% of the program length (includes on-time graduates).
- "150% Completion Rate" is the number of students who completed the program in the reported calendar year within 150% of the published program length, including on-time graduates, divided by the number of students available for graduation.
- "Graduates Available for Employment" means the number of graduates minus the number of graduates unavailable for employment.
- "Graduates Unavailable for Employment" means the graduates who, after graduation, die, become incarcerated, are called to active military duty, are international students that leave the United States or do not have a visa allowing employment in the United States, or are continuing their education in an accredited or bureau-approved postsecondary institution.
- "Graduates Employed in the Field" means graduates who beginning within six months after a student completes the
  applicable educational program are gainfully employed, whose employment has been reported, and for whom the
  institution has documented verification of employment. For occupations for which the state requires passing an
  examination, the six months period begins after the announcement of the examination results for the first
  examination available after a student completes an applicable educational program.
- "Placement Rate Employed in the Field" is calculated by dividing the number of graduates gainfully employed in the field by the number of graduates available for employment.
- "Number of Graduates Taking Exam" is the number of graduates who took the first available exam in the reported calendar year.

Revised: January 28, 2020




- "First Available Exam Date" is the date for the first available exam after a student completed a program.
- "Passage Rate" is calculated by dividing the number of graduates who passed the exam by the number of graduates who took the reported licensing exam.
- "Number Who Passed First Available Exam" is the number of graduates who took and passed the first available licensing exam after completing the program.
- "Salary" is as reported by graduate or graduate's employer.
- "No Salary Information Reported" is the number of graduates for whom, after making reasonable attempts, the school was not able to obtain salary information.


Revised: January 28, 2020

Page 8 of 9



#### STUDENT'S RIGHT TO CANCEL





[Copy and paste the institution's cancellation disclosure from the Enrollment Agreement and include it with your SPFS]

Revised: January 28, 2020

Page 9 of 9



# SCHOOL PERFORMANCE FACT SHEET CALENDAR YEARS 2021 & 2020

## Critical Care 63 Hours

#### **On-Time Completion Rates (Graduation Rates)**

Includes data for the two calendar years prior to reporting.

Calendar Year	Number of Students Who Began the Program	Students Available for Graduation	Number of On- Time Graduates	On-Time Completion Rate
2021	108	108	108	100%
2020	169	155	155	100%

Student's Initials:	Date:	

Initial only after you have had sufficient time to read and understand the information.

#### Job Placement Rates (includes data for the two calendar years prior to reporting)

Calendar	Number of	Number of	Graduates	Graduates	Placement Rate %
Year	Students	Graduates	Available for	Employed in the	Employed in the
	Who		Employment	Field	Field
	Began				
	Program				
2021	NA	NA	NA	NA	NA
2020	NA	NA	NA	NA	NA

<sup>\*</sup> This is an avocational program, so it doesn't lead to job placement. You may obtain from the institution a list of The employment positions where this training help with info@cshs.edu

# Gainfully Employed Categories (includes data for the two calendar years prior to reporting) Part-Time vs. Full-Time Employment

Calendar Year	Graduate Employed in the Field 20-29 Hours Per Week	Graduates Employed in the Field at Least 30 Hours Per Week	Total Graduates Employed in the Field
2021	NA	NA	NA
2020	NA	NA	NA

Revised: January 28, 2020

Page 1 of 9



\* This is an avocational program, so it doesn't lead to job placement. You may obtain from the institution a list of The employment positions where this training help with info@cshs.edu

#### **Single Position vs. Concurrent Aggregated Position**

Calendar Year	Graduates Employed in the Field in a Single Position	Graduates Employed in the Field in Concurrent Aggregated Positions	Total Graduates Employed in the Field
2021	NA	NA	NA
2020	NA	NA	NA

<sup>\*</sup> This is an avocational program, so it doesn't lead to job placement. You may obtain from the institution a list of The employment positions where this training help with info@cshs.edu

#### **Self-Employed / Freelance Positions**

Calendar Year	Graduates Employed who are Self- Employed or Working Freelance	Total Graduates Employed in the Field
2021	NA	NA
2020	NA	NA

<sup>\*</sup> This is an avocational program, so it doesn't lead to job placement. You may obtain from the institution a list of The employment positions where this training help with info@cshs.edu

#### **Institutional Employment**

Calendar Year	Graduates Employed in the Field who are Employed by the Institution, an Employer Owned by the Institution, or an Employer	Total Graduates Employed in the Field
	who Shares Ownership with the Institution.	
2021	NA	NA
2020	NA	NA

Student's Initials	::Date:	
Initial only after y	ou have had sufficient time	to read and understand the information.

IF the majority of graduates from this program obtain jobs in self-employment or freelance work add:

This program may result in freelance or self-employment.

• The work available to graduates of this program is usually for freelance or self-employment.

Revised: January 28, 2020

Page 2 of 9

## California School of Health Sciences 1240 S State College BLVD Suite 240, Anaheim, CA 92806

- This type of work may not be cons(374.4.) 539-7081 | www.CSHS.EDU
- The period of employment can range from one day to weeks to several months.
- Hours worked in a day or week may be more or less than the traditional 8 hour work day or 40 hour work week.
- You can expect to spend unpaid time expanding your networks, advertising, promoting your services, or honing your skills.
- Once graduates begin to work freelance or are self-employed, they will be asked to provide documentation that they
  are employed as such so that they may be counted as placed for our job placement records.
- Students initialing this disclosure understand that either a majority or all of this school's graduates are employed in this manner and understand what comprises this work style.

Student's Initials:	Date:
Only initial after you have ha	ad sufficient time to read and understand the information.

Revised: January 28, 2020

Page 3 of 9



### <u>License Examination Passage Rates (includes data for the two calendar years prior to reporting)</u>

Calendar Year	Number of Graduates in Calendar Year	Number of Graduates Taking Exam	Number Who Passed First Available Exam Exam	Number Who Failed First Available Exam	Passage Rate
2021	NA	NA	NA	NA	NA
2020	NA	NA	NA	NA	NA

Program does not lead to	licensure	
Student's Initials:	Date:	
Initial only after you have	had sufficient ti	me to read and understand the information.

Revised: January 28, 2020

Page 4 of 9



Salary and Wage Information (includes data for the two calendar years prior to reporting)

Annual salary and wages reported for graduates employed in the field.

Calendar	Graduates	Graduates	\$20,001	\$35,001	\$40,001	\$45,001	No Salary
Year	Available for	Employed in	-	-	-	-	Information
	<b>Employment</b>	Field	\$25,000	\$40,000	\$45,000	\$50,000	Reported
2021	NA	NA	NA	NA	NA	NA	NA
2020	NA	NA	NA	NA	NA	NA	NA

Student's Initials: Date:

Initial only after you have had sufficient time to read and understand the information.

#### **Cost of Educational Program**

Total charges for the program for students completing on time in 2020: \$600.00 Total charges may be higher for students that do not complete on time.

Total charges for the program for students completing on time in 2021: \$600.00 Total charges may be higher for students that do not complete on time.

Student's Initials:\_\_\_\_\_Date:\_\_\_\_

Program does not lead to job

Initial only after you have had sufficient time to read and understand the information.

#### **Federal Student Loan Debt**

Students at California School of Health Sciences are not eligible for federal student loans. This institution does not meet the U.S. Department of Education criteria that would allow its students to participate in federal student aid programs.

Student's Initials:\_\_\_\_\_Date: \_\_\_\_\_
Initial only after you have had sufficient time to read and understand the information.

This fact sheet is filed with the Bureau for Private Postsecondary Education. Regardless of any information you may have relating to completion rates, placement rates, starting salaries, or license exam passage rates, this fact sheet contains the information as calculated pursuant to state law.

Any questions a student may have regarding this fact sheet that have not been satisfactorily answered by the institution may be directed to the Bureau for Private Postsecondary Education at 1747 N. Market Blvd, Suite 225, Sacramento, CA 95834, www.bppe.ca.gov, toll-free telephone number (888) 370-7589 or by fax (916) 263-1897.

Revised: January 28, 2020

Page 5 of 9



Student Name - Print		
Student Signature	Date	
School Official	 Date	

Revised: January 28, 2020

Page 6 of 9



#### DELETE "\*" STATEMENT IF NOT APPLICABLE \

\* = This program is new. Therefore, the number of students who graduate, the number of students who are placed, or the starting salary you can earn after finishing the educational program are unknown at this time. Information regarding general salary and placement statistics may be available from government sources or from the institution, but is not equivalent to actual performance data. This program began on MM/DD/YYYY. As of MM/DD/YYYY, two full years of data for this program will be available.

#### **Definitions**

- "Number of Students Who Began the Program" means the number of students who began a program who were scheduled to complete the program within 100% of the published program length within the reporting calendar year and excludes all students who cancelled during the cancellation period.
- "Students Available for Graduation" is the number of students who began the program minus the number of students who have died, been incarcerated, or been called to active military duty.
- "Number of On-time Graduates" is the number of students who completed the program within 100% of the published program length within the reporting calendar year.
- "On-time Completion Rate" is the number of on-time graduates divided by the number of students available for graduation.
- "150% Graduates" is the number of students who completed the program within 150% of the program length (includes on-time graduates).
- "150% Completion Rate" is the number of students who completed the program in the reported calendar year within 150% of the published program length, including on-time graduates, divided by the number of students available for graduation.
- "Graduates Available for Employment" means the number of graduates minus the number of graduates unavailable for employment.
- "Graduates Unavailable for Employment" means the graduates who, after graduation, die, become incarcerated, are called to active military duty, are international students that leave the United States or do not have a visa allowing employment in the United States, or are continuing their education in an accredited or bureau-approved postsecondary institution.
- "Graduates Employed in the Field" means graduates who beginning within six months after a student completes the
  applicable educational program are gainfully employed, whose employment has been reported, and for whom the
  institution has documented verification of employment. For occupations for which the state requires passing an
  examination, the six months period begins after the announcement of the examination results for the first
  examination available after a student completes an applicable educational program.
- "Placement Rate Employed in the Field" is calculated by dividing the number of graduates gainfully employed in the field by the number of graduates available for employment.
- "Number of Graduates Taking Exam" is the number of graduates who took the first available exam in the reported calendar year.

Revised: January 28, 2020




- "First Available Exam Date" is the date for the first available exam after a student completed a program.
- "Passage Rate" is calculated by dividing the number of graduates who passed the exam by the number of graduates who took the reported licensing exam.
- "Number Who Passed First Available Exam" is the number of graduates who took and passed the first available licensing exam after completing the program.
- "Salary" is as reported by graduate or graduate's employer.
- "No Salary Information Reported" is the number of graduates for whom, after making reasonable attempts, the school was not able to obtain salary information.


Revised: January 28, 2020

Page 8 of 9



#### STUDENT'S RIGHT TO CANCEL





[Copy and paste the institution's cancellation disclosure from the Enrollment Agreement and include it with your SPFS]

Revised: January 28, 2020

Page 9 of 9



# SCHOOL PERFORMANCE FACT SHEET CALENDAR YEARS 2021 & 2020

# Faculty Development Internship 80 Hours

### **On-Time Completion Rates (Graduation Rates)**

Includes data for the two calendar years prior to reporting.

Calendar Year	Number of Students Who Began the Program	Students Available for Graduation	Number of On- Time Graduates	On-Time Completion Rate
2021	0	0	0	0%
2020	0	0	0	0%

Student's initials	s:Date:			
Initial only after y	you have had sufficie	ent time to read and	understand th	e information.

## Job Placement Rates (includes data for the two calendar years prior to reporting)

Calendar	Number of	Number of	Graduates	Graduates	Placement Rate %
Year	Students	Graduates	Available for	Employed in the	Employed in the
	Who		Employment	Field	Field
	Began				
	Program				
2021	NA	NA	NA	NA	NA
2020	NA	NA	NA	NA	NA

<sup>\*</sup> This is an avocational program, so it doesn't lead to job placement. You may obtain from the institution a list of The employment positions where this training help with info@cshs.edu

# Gainfully Employed Categories (includes data for the two calendar years prior to reporting) Part-Time vs. Full-Time Employment

Calendar Year	Graduate Employed in the Field 20-29 Hours Per Week	Graduates Employed in the Field at Least 30 Hours Per Week	Total Graduates Employed in the Field
2021	NA	NA	NA
2020	NA	NA	NA

Revised: January 28, 2020

Page 1 of 9



\* This is an avocational program, so it doesn't lead to job placement. You may obtain from the institution a list of The employment positions where this training help with info@cshs.edu

## **Single Position vs. Concurrent Aggregated Position**

Calendar Year	Graduates Employed in the Field in a Single Position	Graduates Employed in the Field in Concurrent Aggregated Positions	Total Graduates Employed in the Field
2021	NA	NA	NA
2020	NA	NA	NA

<sup>\*</sup> This is an avocational program, so it doesn't lead to job placement. You may obtain from the institution a list of The employment positions where this training help with info@cshs.edu

#### **Self-Employed / Freelance Positions**

Calendar Year	Graduates Employed who are Self- Employed or Working Freelance	Total Graduates Employed in the Field
2021	NA	NA
2020	NA	NA

<sup>\*</sup> This is an avocational program, so it doesn't lead to job placement. You may obtain from the institution a list of The employment positions where this training help with info@cshs.edu

## **Institutional Employment**

Calendar Year	Graduates Employed in the Field who are Employed by the Institution, an Employer Owned by the Institution, or an Employer	Total Graduates Employed in the Field
	who Shares Ownership with the Institution.	
2021	NA	NA
2020	NA	NA

Student's Init	tials:D	ate:
Initial only aft	ter you have had	sufficient time to read and understand the information.

IF the majority of graduates from this program obtain jobs in self-employment or freelance work add:

This program may result in freelance or self-employment.

• The work available to graduates of this program is usually for freelance or self-employment.

Revised: January 28, 2020

Page 2 of 9

## California School of Health Sciences 1240 S State College BLVD Suite 240, Anaheim, CA 92806

- This type of work may not be cons(374.4.) 539-7081 | www.CSHS.EDU
- The period of employment can range from one day to weeks to several months.
- Hours worked in a day or week may be more or less than the traditional 8 hour work day or 40 hour work week.
- You can expect to spend unpaid time expanding your networks, advertising, promoting your services, or honing your skills.
- Once graduates begin to work freelance or are self-employed, they will be asked to provide documentation that they
  are employed as such so that they may be counted as placed for our job placement records.
- Students initialing this disclosure understand that either a majority or all of this school's graduates are employed in this manner and understand what comprises this work style.

Student's Initials:	Date:
Only initial after you have ha	ad sufficient time to read and understand the information.

Revised: January 28, 2020

Page 3 of 9



## <u>License Examination Passage Rates (includes data for the two calendar years prior to reporting)</u>

Calendar Year	Number of Graduates in Calendar Year	Number of Graduates Taking Exam	Number Who Passed First Available Exam Exam	Number Who Failed First Available Exam	Passage Rate
2021	NA	NA	NA	NA	NA
2020	NA	NA	NA	NA	NA

Program does not lead to	o licensure	
Student's Initials:	Date:	
Initial only after you have	e had sufficient	time to read and understand the information.

Revised: January 28, 2020

Page 4 of 9



#### Salary and Wage Information (includes data for the two calendar years prior to reporting)

Annual salary and wages reported for graduates employed in the field.

Calendar	Graduates	Graduates	\$20,001	\$35,001	\$40,001	\$45,001	No Salary
Year	Available for	Employed in	-	-	-	-	Information
	<b>Employment</b>	Field	\$25,000	\$40,000	\$45,000	\$50,000	Reported
2021	NA	NA	NA	NA	NA	NA	NA
2020	NA	NA	NA	NA	NA	NA	NA

Student's Initials: Date:

Initial only after you have had sufficient time to read and understand the information.

#### **Cost of Educational Program**

Total charges for the program for students completing on time in 2020: \$4200.00 Total charges may be higher for students that do not complete on time.

Total charges for the program for students completing on time in 2021: \$4200.00 Total charges may be higher for students that do not complete on time.

Student's Initials:\_\_\_\_\_Date: \_\_\_\_

Program does not lead to job

Initial only after you have had sufficient time to read and understand the information.

## **Federal Student Loan Debt**

Students at California School of Health Sciences are not eligible for federal student loans. This institution does not meet the U.S. Department of Education criteria that would allow its students to participate in federal student aid programs.

Student's Initials:\_\_\_\_\_Date: \_\_\_\_\_
Initial only after you have had sufficient time to read and understand the information.

This fact sheet is filed with the Bureau for Private Postsecondary Education. Regardless of any information you may have relating to completion rates, placement rates, starting salaries, or license exam passage rates, this fact sheet contains the information as calculated pursuant to state law.

Any questions a student may have regarding this fact sheet that have not been satisfactorily answered by the institution may be directed to the Bureau for Private Postsecondary Education at 1747 N. Market Blvd, Suite 225, Sacramento, CA 95834, www.bppe.ca.gov, toll-free telephone number (888) 370-7589 or by fax (916) 263-1897.

Revised: January 28, 2020

Page 5 of 9



Student Name - Print		
Student Signature	Date	
School Official	 Date	

Revised: January 28, 2020

Page 6 of 9



#### DELETE "\*" STATEMENT IF NOT APPLICABLE \

\* = This program is new. Therefore, the number of students who graduate, the number of students who are placed, or the starting salary you can earn after finishing the educational program are unknown at this time. Information regarding general salary and placement statistics may be available from government sources or from the institution, but is not equivalent to actual performance data. This program began on MM/DD/YYYY. As of MM/DD/YYYY, two full years of data for this program will be available.

#### **Definitions**

- "Number of Students Who Began the Program" means the number of students who began a program who were
  scheduled to complete the program within 100% of the published program length within the reporting calendar year
  and excludes all students who cancelled during the cancellation period.
- "Students Available for Graduation" is the number of students who began the program minus the number of students who have died, been incarcerated, or been called to active military duty.
- "Number of On-time Graduates" is the number of students who completed the program within 100% of the published program length within the reporting calendar year.
- "On-time Completion Rate" is the number of on-time graduates divided by the number of students available for graduation.
- "150% Graduates" is the number of students who completed the program within 150% of the program length (includes on-time graduates).
- "150% Completion Rate" is the number of students who completed the program in the reported calendar year within 150% of the published program length, including on-time graduates, divided by the number of students available for graduation.
- "Graduates Available for Employment" means the number of graduates minus the number of graduates unavailable for employment.
- "Graduates Unavailable for Employment" means the graduates who, after graduation, die, become incarcerated, are called to active military duty, are international students that leave the United States or do not have a visa allowing employment in the United States, or are continuing their education in an accredited or bureau-approved postsecondary institution.
- "Graduates Employed in the Field" means graduates who beginning within six months after a student completes the applicable educational program are gainfully employed, whose employment has been reported, and for whom the institution has documented verification of employment. For occupations for which the state requires passing an examination, the six months period begins after the announcement of the examination results for the first examination available after a student completes an applicable educational program.
- "Placement Rate Employed in the Field" is calculated by dividing the number of graduates gainfully employed in the field by the number of graduates available for employment.
- "Number of Graduates Taking Exam" is the number of graduates who took the first available exam in the reported calendar year.

Revised: January 28, 2020




- "First Available Exam Date" is the date for the first available exam after a student completed a program.
- "Passage Rate" is calculated by dividing the number of graduates who passed the exam by the number of graduates who took the reported licensing exam.
- "Number Who Passed First Available Exam" is the number of graduates who took and passed the first available licensing exam after completing the program.
- "Salary" is as reported by graduate or graduate's employer.
- "No Salary Information Reported" is the number of graduates for whom, after making reasonable attempts, the school was not able to obtain salary information.


Revised: January 28, 2020

Page 8 of 9



### STUDENT'S RIGHT TO CANCEL





[Copy and paste the institution's cancellation disclosure from the Enrollment Agreement and include it with your SPFS]

Revised: January 28, 2020

Page 9 of 9



SCHOOL PERFORMANCE FACT SHEET CALENDAR
YEARS 2021& 2020

# Intensive English Program (ESL 100-500) 5 Levels 216 Hours (Per Level)

### **On-Time Completion Rates (Graduation Rates)**

Includes data for the two calendar years prior to reporting.

Calendar Year	Number of Students Who Began the Program	Students Available for Graduation	Number of On- Time Graduates	On-Time Completion Rate
2021	6	6	6	100%
2020	5	5	5	100%

Student's Initials:	Date:	

Initial only after you have had sufficient time to read and understand the information.

#### Job Placement Rates (includes data for the two calendar years prior to reporting)

Calendar	Number of	Number of	Graduates	Graduates	Placement Rate %
Year	Students Who Began Program	Graduates	Available for Employment	Employed in the Field	Employed in the Field
2021	6	6	6	6	100
2020	5	5	5	5	100

<sup>\*</sup> This is an avocational program, so it doesn't lead to job placement. You may obtain from the institution a list of The employment positions where this training help with info@cshs.edu

# Gainfully Employed Categories (includes data for the two calendar years prior to reporting) Part-Time vs. Full-Time Employment

Calendar Year	Graduate Employed in the Field 20-29 Hours Per Week	Graduates Employed in the Field at Least 30 Hours Per Week	Total Graduates Employed in the Field
2021	NA	NA	NA
2020	NA	NA	NA

Revised: January 28, 2020

Page 1 of 9



\* This is an avocational program, so it doesn't lead to job placement. You may obtain from the institution a list of The employment positions where this training help with info@cshs.edu

## **Single Position vs. Concurrent Aggregated Position**

Calendar Year	Graduates Employed in the Field in a Single Position	Graduates Employed in the Field in Concurrent Aggregated Positions	Total Graduates Employed in the Field
2021	NA	NA	NA
2020	NA	NA	NA

<sup>\*</sup> This is an avocational program, so it doesn't lead to job placement. You may obtain from the institution a list of The employment positions where this training help with info@cshs.edu

#### **Self-Employed / Freelance Positions**

Calendar Year	Graduates Employed who are Self- Employed or Working Freelance	Total Graduates Employed in the Field
2021	NA	NA
2020	NA	NA

<sup>\*</sup> This is an avocational program, so it doesn't lead to job placement. You may obtain from the institution a list of The employment positions where this training help with info@cshs.edu

## **Institutional Employment**

Calendar Year	Graduates Employed in the Field who are Employed by the Institution, an Employer Owned by the Institution, or an Employer	Total Graduates Employed in the Field
	who Shares Ownership with the Institution.	
2021	NA	NA
2020	NA	NA

Student's Init	tials:D	ate:
Initial only aft	ter you have had	sufficient time to read and understand the information.

IF the majority of graduates from this program obtain jobs in self-employment or freelance work add:

This program may result in freelance or self-employment.

• The work available to graduates of this program is usually for freelance or self-employment.

Revised: January 28, 2020

Page 2 of 9

## California School of Health Sciences 1240 S State College BLVD Suite 240, Anaheim, CA 92806

- This type of work may not be cons(374.4.) 539-7081 | www.CSHS.EDU
- The period of employment can range from one day to weeks to several months.
- Hours worked in a day or week may be more or less than the traditional 8 hour work day or 40 hour work week.
- You can expect to spend unpaid time expanding your networks, advertising, promoting your services, or honing your skills.
- Once graduates begin to work freelance or are self-employed, they will be asked to provide documentation that they
  are employed as such so that they may be counted as placed for our job placement records.
- Students initialing this disclosure understand that either a majority or all of this school's graduates are employed in this manner and understand what comprises this work style.

Student's Initials:	Date:
Only initial after you have ha	ad sufficient time to read and understand the information.

Revised: January 28, 2020

Page 3 of 9



## <u>License Examination Passage Rates (includes data for the two calendar years prior to reporting)</u>

Calendar Year	Number of Graduates in Calendar Year	Number of Graduates Taking Exam	Number Who Passed First Available Exam Exam	Number Who Failed First Available Exam	Passage Rate
2021	NA	NA	NA	NA	NA
2020	NA	NA	NA	NA	NA

Program does not lead to licensure				
Student's Initials:	Date:			
Initial only after you have had sufficient time to read and understand the information.				

Revised: January 28, 2020

Page 4 of 9



### Salary and Wage Information (includes data for the two calendar years prior to reporting)

Annual salary and wages reported for graduates employed in the field.

Calendar	Graduates	Graduates	\$20,001	\$35,001	\$40,001	\$45,001	No Salary
Year	Available for	Employed in	-	-	-	-	Information
	<b>Employment</b>	Field	\$25,000	\$40,000	\$45,000	\$50,000	Reported
2021	NA	NA	NA	NA	NA	NA	NA
2020	NA	NA	NA	NA	NA	NA	NA

Student's Initials: Date:

Initial only after you have had sufficient time to read and understand the information.

#### **Cost of Educational Program**

Total charges for the program for students completing on time in 2020: \$1700.00 Total charges may be higher for students that do not complete on time.

Total charges for the program for students completing on time in 2021: \$1700.00 Total charges may be higher for students that do not complete on time.

Student's Initials:\_\_\_\_\_Date:\_\_\_\_

Program does not lead to job

Initial only after you have had sufficient time to read and understand the information.

## **Federal Student Loan Debt**

Students at California School of Health Sciences are not eligible for federal student loans. This institution does not meet the U.S. Department of Education criteria that would allow its students to participate in federal student aid programs.

Student's Initials:\_\_\_\_\_Date: \_\_\_\_

Initial only after you have had sufficient time to read and understand the information.

This fact sheet is filed with the Bureau for Private Postsecondary Education. Regardless of any information you may have relating to completion rates, placement rates, starting salaries, or license exam passage rates, this fact sheet contains the information as calculated pursuant to state law.

Any questions a student may have regarding this fact sheet that have not been satisfactorily answered by the institution may be directed to the Bureau for Private Postsecondary Education at 1747 N. Market Blvd, Suite 225, Sacramento, CA 95834, www.bppe.ca.gov, toll-free telephone number (888) 370-7589 or by fax (916) 263-1897.

Revised: January 28, 2020

Page 5 of 9



Student Name - Print		
Student Signature	Date	
School Official	 Date	

Revised: January 28, 2020

Page 6 of 9



#### DELETE "\*" STATEMENT IF NOT APPLICABLE \

\* = This program is new. Therefore, the number of students who graduate, the number of students who are placed, or the starting salary you can earn after finishing the educational program are unknown at this time. Information regarding general salary and placement statistics may be available from government sources or from the institution, but is not equivalent to actual performance data. This program began on MM/DD/YYYY. As of MM/DD/YYYY, two full years of data for this program will be available.

#### **Definitions**

- "Number of Students Who Began the Program" means the number of students who began a program who were scheduled to complete the program within 100% of the published program length within the reporting calendar year and excludes all students who cancelled during the cancellation period.
- "Students Available for Graduation" is the number of students who began the program minus the number of students who have died, been incarcerated, or been called to active military duty.
- "Number of On-time Graduates" is the number of students who completed the program within 100% of the published program length within the reporting calendar year.
- "On-time Completion Rate" is the number of on-time graduates divided by the number of students available for graduation.
- "150% Graduates" is the number of students who completed the program within 150% of the program length (includes on-time graduates).
- "150% Completion Rate" is the number of students who completed the program in the reported calendar year within 150% of the published program length, including on-time graduates, divided by the number of students available for graduation.
- "Graduates Available for Employment" means the number of graduates minus the number of graduates unavailable for employment.
- "Graduates Unavailable for Employment" means the graduates who, after graduation, die, become incarcerated, are called to active military duty, are international students that leave the United States or do not have a visa allowing employment in the United States, or are continuing their education in an accredited or bureau-approved postsecondary institution.
- "Graduates Employed in the Field" means graduates who beginning within six months after a student completes the
  applicable educational program are gainfully employed, whose employment has been reported, and for whom the
  institution has documented verification of employment. For occupations for which the state requires passing an
  examination, the six months period begins after the announcement of the examination results for the first
  examination available after a student completes an applicable educational program.
- "Placement Rate Employed in the Field" is calculated by dividing the number of graduates gainfully employed in the field by the number of graduates available for employment.
- "Number of Graduates Taking Exam" is the number of graduates who took the first available exam in the reported calendar year.

Revised: January 28, 2020




- "First Available Exam Date" is the date for the first available exam after a student completed a program.
- "Passage Rate" is calculated by dividing the number of graduates who passed the exam by the number of graduates who took the reported licensing exam.
- "Number Who Passed First Available Exam" is the number of graduates who took and passed the first available licensing exam after completing the program.
- "Salary" is as reported by graduate or graduate's employer.
- "No Salary Information Reported" is the number of graduates for whom, after making reasonable attempts, the school was not able to obtain salary information.


Revised: January 28, 2020

Page 8 of 9



### STUDENT'S RIGHT TO CANCEL





[Copy and paste the institution's cancellation disclosure from the Enrollment Agreement and include it with your SPFS]

Revised: January 28, 2020

Page 9 of 9



# SCHOOL PERFORMANCE FACT SHEET CALENDAR YEARS 2021 & 2020

# Monitor Tech Certification 32 Hours

#### **On-Time Completion Rates (Graduation Rates)**

Includes data for the two calendar years prior to reporting.

Calendar Year	Number of Students Who Began the Program	Students Available for Graduation	Number of On- Time Graduates	On-Time Completion Rate
2021	594	504	492	82.8%
2020	533	500	400	80%

Initial only after you have had sufficient time to read and understand the information.

### Job Placement Rates (includes data for the two calendar years prior to reporting)

Calendar	Number of	Number of	Graduates	Graduates	Placement Rate %
Year	Students	Graduates	Available for	Employed in the	Employed in the
	Who		Employment	Field	Field
	Began				
	Program				
2021	NA	NA	NA	NA	NA
2020	NA	NA	NA	NA	NA

<sup>\*</sup> This is an avocational program, so it doesn't lead to job placement. You may obtain from the institution a list of The employment positions where this training help with info@cshs.edu

# Gainfully Employed Categories (includes data for the two calendar years prior to reporting) Part-Time vs. Full-Time Employment

Calendar Year	Graduate Employed in the Field 20-29 Hours Per Week	Graduates Employed in the Field at Least 30 Hours Per Week	Total Graduates Employed in the Field
2021	NA	NA	NA
2020	NA	NA	NA

Revised: January 28, 2020

Page 1 of 9



\* This is an avocational program, so it doesn't lead to job placement. You may obtain from the institution a list of The employment positions where this training help with info@cshs.edu

## **Single Position vs. Concurrent Aggregated Position**

Calendar Year	Graduates Employed in the Field in a Single Position	Graduates Employed in the Field in Concurrent Aggregated Positions	Total Graduates Employed in the Field
2021	NA	NA	NA
2020	NA	NA	NA

<sup>\*</sup> This is an avocational program, so it doesn't lead to job placement. You may obtain from the institution a list of The employment positions where this training help with info@cshs.edu

#### **Self-Employed / Freelance Positions**

Calendar Year	Graduates Employed who are Self- Employed or Working Freelance	Total Graduates Employed in the Field
2021	NA	NA
2020	NA	NA

<sup>\*</sup> This is an avocational program, so it doesn't lead to job placement. You may obtain from the institution a list of The employment positions where this training help with info@cshs.edu

## **Institutional Employment**

Calendar Year	Graduates Employed in the Field who are Employed by the Institution, an Employer Owned by the Institution, or an Employer	Total Graduates Employed in the Field
	who Shares Ownership with the Institution.	
2021	NA	NA
2020	NA	NA

Student's Initials	::Date:	
Initial only after y	ou have had sufficient time	to read and understand the information.

IF the majority of graduates from this program obtain jobs in self-employment or freelance work add:

This program may result in freelance or self-employment.

• The work available to graduates of this program is usually for freelance or self-employment.

Revised: January 28, 2020

Page 2 of 9

## California School of Health Sciences 1240 S State College BLVD Suite 240, Anaheim, CA 92806

- This type of work may not be cons(374.4.) 539-7081 | www.CSHS.EDU
- The period of employment can range from one day to weeks to several months.
- Hours worked in a day or week may be more or less than the traditional 8 hour work day or 40 hour work week.
- You can expect to spend unpaid time expanding your networks, advertising, promoting your services, or honing your skills.
- Once graduates begin to work freelance or are self-employed, they will be asked to provide documentation that they
  are employed as such so that they may be counted as placed for our job placement records.
- Students initialing this disclosure understand that either a majority or all of this school's graduates are employed in this manner and understand what comprises this work style.

Student's Initials:	Date:
Only initial after you have ha	ad sufficient time to read and understand the information.

Revised: January 28, 2020

Page 3 of 9



## <u>License Examination Passage Rates (includes data for the two calendar years prior to reporting)</u>

Calendar Year	Number of Graduates in Calendar Year	Number of Graduates Taking Exam	Number Who Passed First Available Exam Exam	Number Who Failed First Available Exam	Passage Rate
2021	NA	NA	NA	NA	NA
2020	NA	NA	NA	NA	NA

Program does not lead to licensure			
Student's Initials:	Date:		
Initial only after you have had sufficient time to read and understand the information.			

Revised: January 28, 2020

Page 4 of 9



Salary and Wage Information (includes data for the two calendar years prior to reporting)

Annual salary and wages reported for graduates employed in the field.

Calendar	Graduates	Graduates	\$20,001	\$35,001	\$40,001	\$45,001	No Salary
Year	Available for	Employed in	-	-	-	-	Information
	<b>Employment</b>	Field	\$25,000	\$40,000	\$45,000	\$50,000	Reported
2021	NA	NA	NA	NA	NA	NA	NA
2020	NA	NA	NA	NA	NA	NA	NA

Student's Initials: Date:

Initial only after you have had sufficient time to read and understand the information.

#### **Cost of Educational Program**

Total charges for the program for students completing on time in 2020: \$290.00 Total charges may be higher for students that do not complete on time.

Total charges for the program for students completing on time in 2021: \$290.00 Total charges may be higher for students that do not complete on time.

Student's Initials:\_\_\_\_\_Date: \_\_\_\_

Program does not lead to job

Initial only after you have had sufficient time to read and understand the information.

## **Federal Student Loan Debt**

Students at California School of Health Sciences are not eligible for federal student loans. This institution does not meet the U.S. Department of Education criteria that would allow its students to participate in federal student aid programs.

Student's Initials:\_\_\_\_\_Date: \_\_\_\_\_
Initial only after you have had sufficient time to read and understand the information.

This fact sheet is filed with the Bureau for Private Postsecondary Education. Regardless of any information you may have relating to completion rates, placement rates, starting salaries, or license exam passage rates, this fact sheet contains the information as calculated pursuant to state law.

Any questions a student may have regarding this fact sheet that have not been satisfactorily answered by the institution may be directed to the Bureau for Private Postsecondary Education at 1747 N. Market Blvd, Suite 225, Sacramento, CA 95834, www.bppe.ca.gov, toll-free telephone number (888) 370-7589 or by fax (916) 263-1897.

Revised: January 28, 2020

Page 5 of 9



Student Name - Print		
Student Signature	Date	
School Official	 Date	

Revised: January 28, 2020

Page 6 of 9



#### DELETE "\*" STATEMENT IF NOT APPLICABLE \

\* = This program is new. Therefore, the number of students who graduate, the number of students who are placed, or the starting salary you can earn after finishing the educational program are unknown at this time. Information regarding general salary and placement statistics may be available from government sources or from the institution, but is not equivalent to actual performance data. This program began on MM/DD/YYYY. As of MM/DD/YYYY, two full years of data for this program will be available.

#### **Definitions**

- "Number of Students Who Began the Program" means the number of students who began a program who were scheduled to complete the program within 100% of the published program length within the reporting calendar year and excludes all students who cancelled during the cancellation period.
- "Students Available for Graduation" is the number of students who began the program minus the number of students who have died, been incarcerated, or been called to active military duty.
- "Number of On-time Graduates" is the number of students who completed the program within 100% of the published program length within the reporting calendar year.
- "On-time Completion Rate" is the number of on-time graduates divided by the number of students available for graduation.
- "150% Graduates" is the number of students who completed the program within 150% of the program length (includes on-time graduates).
- "150% Completion Rate" is the number of students who completed the program in the reported calendar year within 150% of the published program length, including on-time graduates, divided by the number of students available for graduation.
- "Graduates Available for Employment" means the number of graduates minus the number of graduates unavailable for employment.
- "Graduates Unavailable for Employment" means the graduates who, after graduation, die, become incarcerated, are called to active military duty, are international students that leave the United States or do not have a visa allowing employment in the United States, or are continuing their education in an accredited or bureau-approved postsecondary institution.
- "Graduates Employed in the Field" means graduates who beginning within six months after a student completes the
  applicable educational program are gainfully employed, whose employment has been reported, and for whom the
  institution has documented verification of employment. For occupations for which the state requires passing an
  examination, the six months period begins after the announcement of the examination results for the first
  examination available after a student completes an applicable educational program.
- "Placement Rate Employed in the Field" is calculated by dividing the number of graduates gainfully employed in the field by the number of graduates available for employment.
- "Number of Graduates Taking Exam" is the number of graduates who took the first available exam in the reported calendar year.

Revised: January 28, 2020




- "First Available Exam Date" is the date for the first available exam after a student completed a program.
- "Passage Rate" is calculated by dividing the number of graduates who passed the exam by the number of graduates who took the reported licensing exam.
- "Number Who Passed First Available Exam" is the number of graduates who took and passed the first available licensing exam after completing the program.
- "Salary" is as reported by graduate or graduate's employer.
- "No Salary Information Reported" is the number of graduates for whom, after making reasonable attempts, the school was not able to obtain salary information.


Revised: January 28, 2020

Page 8 of 9



### STUDENT'S RIGHT TO CANCEL





[Copy and paste the institution's cancellation disclosure from the Enrollment Agreement and include it with your SPFS]

Revised: January 28, 2020

Page 9 of 9



SCHOOL PERFORMANCE FACT
SHEET CALENDAR YEARS 2021 &
2020
Nurse Refresher
63 Hours

#### **On-Time Completion Rates (Graduation Rates)**

Includes data for the two calendar years prior to reporting.

Calendar Year	Number of Students Who Began the Program	Students Available for Graduation	Number of On- Time Graduates	On-Time Completion Rate
2021	104	101	101	98%
2020	81	80	80	100%

Student's Initials:	Date:	
'		

Initial only after you have had sufficient time to read and understand the information.

## Job Placement Rates (includes data for the two calendar years prior to reporting)

Calendar	Number of	Number of	Graduates	Graduates	Placement Rate %
Year	Students Who	Graduates	Available for Employment	Employed in the Field	Employed in the Field
	Began				
	Program				
2021	NA	NA	NA	NA	NA
2020	NA	NA	NA	NA	NA

<sup>\*</sup> This is an avocational program, so it doesn't lead to job placement. You may obtain from the institution a list of The employment positions where this training help with info@cshs.edu

# Gainfully Employed Categories (includes data for the two calendar years prior to reporting) Part-Time vs. Full-Time Employment

Calendar Year	Graduate Employed in the Field 20-29 Hours Per Week	Graduates Employed in the Field at Least 30 Hours Per Week	Total Graduates Employed in the Field
2021	NA	NA	NA
2020	NA	NA	NA

Revised: January 28, 2020

Page 1 of 9



\* This is an avocational program, so it doesn't lead to job placement. You may obtain from the institution a list of The employment positions where this training help with info@cshs.edu

## **Single Position vs. Concurrent Aggregated Position**

Calendar Year	Graduates Employed in the Field in a Single Position	Graduates Employed in the Field in Concurrent Aggregated Positions	Total Graduates Employed in the Field
2021	NA	NA	NA
2020	NA	NA	NA

<sup>\*</sup> This is an avocational program, so it doesn't lead to job placement. You may obtain from the institution a list of The employment positions where this training help with info@cshs.edu

#### **Self-Employed / Freelance Positions**

Calendar Year	Graduates Employed who are Self- Employed or Working Freelance	Total Graduates Employed in the Field
2021	NA	NA
2020	NA	NA

<sup>\*</sup> This is an avocational program, so it doesn't lead to job placement. You may obtain from the institution a list of The employment positions where this training help with info@cshs.edu

## **Institutional Employment**

Calendar Year	Graduates Employed in the Field who are Employed by the Institution, an Employer Owned by the Institution, or an Employer	Total Graduates Employed in the Field
	who Shares Ownership with the Institution.	
2021	NA	NA
2020	NA	NA

Student's Initials	::Date:	
Initial only after y	ou have had sufficient time	to read and understand the information.

IF the majority of graduates from this program obtain jobs in self-employment or freelance work add:

This program may result in freelance or self-employment.

• The work available to graduates of this program is usually for freelance or self-employment.

Revised: January 28, 2020

Page 2 of 9

## California School of Health Sciences 1240 S State College BLVD Suite 240, Anaheim, CA 92806

- This type of work may not be cons(374.4.) 539-7081 | www.CSHS.EDU
- The period of employment can range from one day to weeks to several months.
- Hours worked in a day or week may be more or less than the traditional 8 hour work day or 40 hour work week.
- You can expect to spend unpaid time expanding your networks, advertising, promoting your services, or honing your skills.
- Once graduates begin to work freelance or are self-employed, they will be asked to provide documentation that they
  are employed as such so that they may be counted as placed for our job placement records.
- Students initialing this disclosure understand that either a majority or all of this school's graduates are employed in this manner and understand what comprises this work style.

Student's Initials:	Date:
Only initial after you have ha	ad sufficient time to read and understand the information.

Revised: January 28, 2020

Page 3 of 9



## <u>License Examination Passage Rates (includes data for the two calendar years prior to reporting)</u>

Calendar Year	Number of Graduates in Calendar Year	Number of Graduates Taking Exam	Number Who Passed First Available Exam Exam	Number Who Failed First Available Exam	Passage Rate
2021	NA	NA	NA	NA	NA
2020	NA	NA	NA	NA	NA

Program does not lead to licensure				
Student's Initials:	Date:			
Initial only after you have had sufficient time to read and understand the information.				

Revised: January 28, 2020

Page 4 of 9



Salary and Wage Information (includes data for the two calendar years prior to reporting)

Annual salary and wages reported for graduates employed in the field.

Calendar	Graduates	Graduates	\$20,001	\$35,001	\$40,001	\$45,001	No Salary
Year	Available for	Employed in	-	-	-	-	Information
	<b>Employment</b>	Field	\$25,000	\$40,000	\$45,000	\$50,000	Reported
2021	NA	NA	NA	NA	NA	NA	NA
2020	NA	NA	NA	NA	NA	NA	NA

Student's Initials: Date:

Initial only after you have had sufficient time to read and understand the information.

#### **Cost of Educational Program**

Total charges for the program for students completing on time in 2020: \$600.00 Total charges may be higher for students that do not complete on time.

Total charges for the program for students completing on time in 2021: \$600.00 Total charges may be higher for students that do not complete on time.

Student's Initials:\_\_\_\_\_Date: \_\_\_\_

Program does not lead to job

Initial only after you have had sufficient time to read and understand the information.

## **Federal Student Loan Debt**

Students at California School of Health Sciences are not eligible for federal student loans. This institution does not meet the U.S. Department of Education criteria that would allow its students to participate in federal student aid programs.

Student's Initials:\_\_\_\_\_Date: \_\_\_\_\_
Initial only after you have had sufficient time to read and understand the information.

This fact sheet is filed with the Bureau for Private Postsecondary Education. Regardless of any information you may have relating to completion rates, placement rates, starting salaries, or license exam passage rates, this fact sheet contains the information as calculated pursuant to state law.

Any questions a student may have regarding this fact sheet that have not been satisfactorily answered by the institution may be directed to the Bureau for Private Postsecondary Education at 1747 N. Market Blvd, Suite 225, Sacramento, CA 95834, www.bppe.ca.gov, toll-free telephone number (888) 370-7589 or by fax (916) 263-1897.

Revised: January 28, 2020

Page 5 of 9



Student Name - Print		
Student Signature	Date	
School Official	 Date	

Revised: January 28, 2020

Page 6 of 9



#### DELETE "\*" STATEMENT IF NOT APPLICABLE \

\* = This program is new. Therefore, the number of students who graduate, the number of students who are placed, or the starting salary you can earn after finishing the educational program are unknown at this time. Information regarding general salary and placement statistics may be available from government sources or from the institution, but is not equivalent to actual performance data. This program began on MM/DD/YYYY. As of MM/DD/YYYY, two full years of data for this program will be available.

#### **Definitions**

- "Number of Students Who Began the Program" means the number of students who began a program who were scheduled to complete the program within 100% of the published program length within the reporting calendar year and excludes all students who cancelled during the cancellation period.
- "Students Available for Graduation" is the number of students who began the program minus the number of students who have died, been incarcerated, or been called to active military duty.
- "Number of On-time Graduates" is the number of students who completed the program within 100% of the published program length within the reporting calendar year.
- "On-time Completion Rate" is the number of on-time graduates divided by the number of students available for graduation.
- "150% Graduates" is the number of students who completed the program within 150% of the program length (includes on-time graduates).
- "150% Completion Rate" is the number of students who completed the program in the reported calendar year within 150% of the published program length, including on-time graduates, divided by the number of students available for graduation.
- "Graduates Available for Employment" means the number of graduates minus the number of graduates unavailable for employment.
- "Graduates Unavailable for Employment" means the graduates who, after graduation, die, become incarcerated, are called to active military duty, are international students that leave the United States or do not have a visa allowing employment in the United States, or are continuing their education in an accredited or bureau-approved postsecondary institution.
- "Graduates Employed in the Field" means graduates who beginning within six months after a student completes the
  applicable educational program are gainfully employed, whose employment has been reported, and for whom the
  institution has documented verification of employment. For occupations for which the state requires passing an
  examination, the six months period begins after the announcement of the examination results for the first
  examination available after a student completes an applicable educational program.
- "Placement Rate Employed in the Field" is calculated by dividing the number of graduates gainfully employed in the field by the number of graduates available for employment.
- "Number of Graduates Taking Exam" is the number of graduates who took the first available exam in the reported calendar year.

Revised: January 28, 2020




- "First Available Exam Date" is the date for the first available exam after a student completed a program.
- "Passage Rate" is calculated by dividing the number of graduates who passed the exam by the number of graduates who took the reported licensing exam.
- "Number Who Passed First Available Exam" is the number of graduates who took and passed the first available licensing exam after completing the program.
- "Salary" is as reported by graduate or graduate's employer.
- "No Salary Information Reported" is the number of graduates for whom, after making reasonable attempts, the school was not able to obtain salary information.


Revised: January 28, 2020

Page 8 of 9



### STUDENT'S RIGHT TO CANCEL





[Copy and paste the institution's cancellation disclosure from the Enrollment Agreement and include it with your SPFS]

Revised: January 28, 2020

Page 9 of 9



SCHOOL PERFORMANCE FACT SHEET CALENDAR YEARS 2021 & 2020

Research Residency Program 504 Hours

#### **On-Time Completion Rates (Graduation Rates)**

Includes data for the two calendar years prior to reporting.

Calendar Year	Number of Students Who Began the Program	Students Available for Graduation	Number of On- Time Graduates	On-Time Completion Rate
2021	0	0	0	0%
2020	0	0	0	0%

Student's Initials:	Date:	

Initial only after you have had sufficient time to read and understand the information.

### Job Placement Rates (includes data for the two calendar years prior to reporting)

Calendar	Number of	Number of	Graduates	Graduates	Placement Rate %
Year	Students	Graduates	Available for	Employed in the	Employed in the
	Who		Employment	Field	Field
	Began				
	Program				
2021	NA	NA	NA	NA	NA
2020	NA	NA	NA	NA	NA

<sup>\*</sup> This is an avocational program, so it doesn't lead to job placement. You may obtain from the institution a list of The employment positions where this training help with info@cshs.edu

# Gainfully Employed Categories (includes data for the two calendar years prior to reporting) Part-Time vs. Full-Time Employment

Calendar Year	Graduate Employed in the Field 20-29 Hours Per Week	Graduates Employed in the Field at Least 30 Hours Per Week	Total Graduates Employed in the Field
2021	NA	NA	NA
2020	NA	NA	NA

Revised: January 28, 2020

Page 1 of 9



\* This is an avocational program, so it doesn't lead to job placement. You may obtain from the institution a list of The employment positions where this training help with info@cshs.edu

## **Single Position vs. Concurrent Aggregated Position**

Calendar Year	Graduates Employed in the Field in a Single Position	Graduates Employed in the Field in Concurrent Aggregated Positions	Total Graduates Employed in the Field
2021	NA	NA	NA
2020	NA	NA	NA

<sup>\*</sup> This is an avocational program, so it doesn't lead to job placement. You may obtain from the institution a list of The employment positions where this training help with info@cshs.edu

#### **Self-Employed / Freelance Positions**

Calendar Year	Graduates Employed who are Self- Employed or Working Freelance	Total Graduates Employed in the Field
2021	NA	NA
2020	NA	NA

<sup>\*</sup> This is an avocational program, so it doesn't lead to job placement. You may obtain from the institution a list of The employment positions where this training help with info@cshs.edu

## **Institutional Employment**

Calendar Year	Graduates Employed in the Field who are Employed by the Institution, an Employer Owned by the Institution, or an Employer	Total Graduates Employed in the Field
	who Shares Ownership with the Institution.	
2021	NA	NA
2020	NA	NA

Student's Initials	::Date:	
Initial only after y	ou have had sufficient time	to read and understand the information.

IF the majority of graduates from this program obtain jobs in self-employment or freelance work add:

This program may result in freelance or self-employment.

• The work available to graduates of this program is usually for freelance or self-employment.

Revised: January 28, 2020

Page 2 of 9

## California School of Health Sciences 1240 S State College BLVD Suite 240, Anaheim, CA 92806

- This type of work may not be cons(374.4.) 539-7081 | www.CSHS.EDU
- The period of employment can range from one day to weeks to several months.
- Hours worked in a day or week may be more or less than the traditional 8 hour work day or 40 hour work week.
- You can expect to spend unpaid time expanding your networks, advertising, promoting your services, or honing your skills.
- Once graduates begin to work freelance or are self-employed, they will be asked to provide documentation that they
  are employed as such so that they may be counted as placed for our job placement records.
- Students initialing this disclosure understand that either a majority or all of this school's graduates are employed in this manner and understand what comprises this work style.

Student's Initials:	Date:			
Only initial after you have had sufficient time to read and understand the information.				

Revised: January 28, 2020

Page 3 of 9



## <u>License Examination Passage Rates (includes data for the two calendar years prior to reporting)</u>

Calendar Year	Number of Graduates in Calendar Year	Number of Graduates Taking Exam	Number Who Passed First Available Exam Exam	Number Who Failed First Available Exam	Passage Rate
2021	NA	NA	NA	NA	NA
2020	NA	NA	NA	NA	NA

Program does not lead to licensure				
Student's Initials:	Date:			
Initial only after you have had sufficient time to read and understand the information.				

Revised: January 28, 2020

Page 4 of 9



Program does not lead to job

# California School of Health Sciences 1240 S State College BLVD Suite 240, Anaheim, CA 92806 (714) 539-7081 | www.CSHS.EDU

#### Salary and Wage Information (includes data for the two calendar years prior to reporting)

Annual salary and wages reported for graduates employed in the field.

Calendar	Graduates	Graduates	\$20,001	\$35,001	\$40,001	\$45,001	No Salary
Year	Available for	Employed in	-	-	-	-	Information
	<b>Employment</b>	Field	\$25,000	\$40,000	\$45,000	\$50,000	Reported
2021	NA	NA	NA	NA	NA	NA	NA
2020	NA	NA	NA	NA	NA	NA	NA

Student's Initials:\_\_\_\_\_\_Date: \_\_\_\_\_\_
Initial only after you have had sufficient time to read and understand the information.

#### **Cost of Educational Program**

Total charges for the program for students completing on time in 2020: \$10,200.00 Total charges may be higher for students that do not complete on time.

Total charges for the program for students completing on time in 2021: \$10,200.00 Total charges may be higher for students that do not complete on time.

Student's Initials:\_\_\_\_\_Date: \_\_\_\_\_ Initial only after you have had sufficient time to read and understand the information.

## **Federal Student Loan Debt**

Students at California School of Health Sciences are not eligible for federal student loans. This institution does not meet the U.S. Department of Education criteria that would allow its students to participate in federal student aid programs.

This fact sheet is filed with the Bureau for Private Postsecondary Education. Regardless of any information you may have relating to completion rates, placement rates, starting salaries, or license exam passage rates, this fact sheet contains the information as calculated pursuant to state law.

Any questions a student may have regarding this fact sheet that have not been satisfactorily answered by the institution may be directed to the Bureau for Private Postsecondary Education at 1747 N. Market Blvd, Suite 225, Sacramento, CA 95834, www.bppe.ca.gov, toll-free telephone number (888) 370-7589 or by fax (916) 263-1897.

Revised: January 28, 2020

Page 5 of 9



Student Name - Print		
Student Signature	Date	
School Official	 Date	

Revised: January 28, 2020

Page 6 of 9



#### DELETE "\*" STATEMENT IF NOT APPLICABLE \

\* = This program is new. Therefore, the number of students who graduate, the number of students who are placed, or the starting salary you can earn after finishing the educational program are unknown at this time. Information regarding general salary and placement statistics may be available from government sources or from the institution, but is not equivalent to actual performance data. This program began on MM/DD/YYYY. As of MM/DD/YYYY, two full years of data for this program will be available.

#### **Definitions**

- "Number of Students Who Began the Program" means the number of students who began a program who were scheduled to complete the program within 100% of the published program length within the reporting calendar year and excludes all students who cancelled during the cancellation period.
- "Students Available for Graduation" is the number of students who began the program minus the number of students who have died, been incarcerated, or been called to active military duty.
- "Number of On-time Graduates" is the number of students who completed the program within 100% of the published program length within the reporting calendar year.
- "On-time Completion Rate" is the number of on-time graduates divided by the number of students available for graduation.
- "150% Graduates" is the number of students who completed the program within 150% of the program length (includes on-time graduates).
- "150% Completion Rate" is the number of students who completed the program in the reported calendar year within 150% of the published program length, including on-time graduates, divided by the number of students available for graduation.
- "Graduates Available for Employment" means the number of graduates minus the number of graduates unavailable for employment.
- "Graduates Unavailable for Employment" means the graduates who, after graduation, die, become incarcerated, are called to active military duty, are international students that leave the United States or do not have a visa allowing employment in the United States, or are continuing their education in an accredited or bureau-approved postsecondary institution.
- "Graduates Employed in the Field" means graduates who beginning within six months after a student completes the
  applicable educational program are gainfully employed, whose employment has been reported, and for whom the
  institution has documented verification of employment. For occupations for which the state requires passing an
  examination, the six months period begins after the announcement of the examination results for the first
  examination available after a student completes an applicable educational program.
- "Placement Rate Employed in the Field" is calculated by dividing the number of graduates gainfully employed in the field by the number of graduates available for employment.
- "Number of Graduates Taking Exam" is the number of graduates who took the first available exam in the reported calendar year.

Revised: January 28, 2020



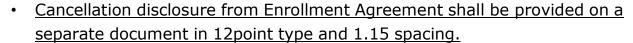
- "First Available Exam Date" is the date for the first available exam after a student completed a program.
- "Passage Rate" is calculated by dividing the number of graduates who passed the exam by the number of graduates who took the reported licensing exam.
- "Number Who Passed First Available Exam" is the number of graduates who took and passed the first available licensing exam after completing the program.
- "Salary" is as reported by graduate or graduate's employer.
- "No Salary Information Reported" is the number of graduates for whom, after making reasonable attempts, the school was not able to obtain salary information.

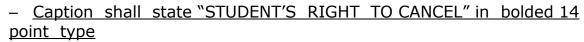
Revised: January 28, 2020

Page 8 of 9



## STUDENT'S RIGHT TO CANCEL





[Copy and paste the institution's cancellation disclosure from the Enrollment Agreement and include it with your SPFS]

Revised: January 28, 2020

Page 9 of 9