

SCHOOL PERFORMANCE FACT SHEET CALENDAR YEARS 2020 & 2021

Medical Billing and Coding Specialist Program – 37 weeks

On-Time Completion Rates (Graduation Rates)

Includes data for the two calendar years prior to reporting.

| Calendar Year | Number of Students Who Began the Program | Students Available for Graduation | Number of On- Time Graduates | On-Time Completion Rate |
|------------------|--|---|------------------------------------|----------------------------|
| 2020 | 36 | 36 | 30 | 83% |
| 2021 | 52 | 52 | 46 | 88% |

| Student's | Initials | :Date: | |
|--------------|----------|--------------------------------|--------------------------------------|
| Initial only | after y | ou have had sufficient time to | read and understand the information. |

Students Completing Within 150% of the Published Program Length

| Calendar | Number of Students | Students | 150% | 150% | |
|----------|--------------------------|-----------------------------|-----------|-----------------|--|
| Year | Who Began the Program | Available for Graduation | Graduates | Completion Rate | |
| 2020 | 36 | 36 | 0 | 0% | |
| 2021 | 52 | 52 | 0 | 0 | |

| Student's Initials: | Date: | <u>_</u> |
|------------------------|---------------------------------|-----------------------------------|
| Initial only after you | have had sufficient time to rea | d and understand the information. |



Job Placement Rates (includes data for the two calendar years prior to reporting)

| Calendar Year | Number of Students Who Began Program | Number of Graduates | Graduates Available for Employment | Graduates Employed in the Field | Placement Rate % Employed in the Field |
|------------------|--|---------------------|--|---------------------------------------|--|
| 2020 | 36 | 30 | 26 | 9 | 53% |
| 2021 | 52 | 46 | 36 | 26 | 72% |

You may obtain from the institution a list of the employment positions determined to be in the field for which a student received education and training. Please email mariama@sochi.edu for this information.

Gainfully Employed Categories (includes data for the two calendar years prior to reporting)

Part-Time vs. Full-Time Employment

| Calendar Year | Graduate Employed in the Field 20-29 Hours Per Week | Graduates Employed in the Field at Least 30 Hours Per Week | |
|---------------|--|--|----|
| 2020 | 0 | 9 | 9 |
| 2021 | 0 | 26 | 26 |

Licensure Examination Passage Rates (includes data for the two calendar years prior to reporting

| Calendar Year | Number of Graduates | Number Graduates Taking | Number Who Passed First Available Exam | Number Who Failed First | Passage Rate |
|----------------------------|-----------------------------|-------------------------------|--|----------------------------------|-----------------|
| 2020 | N/A | Exam | ľ | Available | |
| 2019 | N/A | N/A | N/A | Exam | } |
| - | | NI/A | N/A | N/A | N/A |
| <u> </u> | ally regulated by municipa | | | N I / A | N/A |
| there is no statewide lice | ensure, only a voluntary ce | ertification | | N/A | |



Single Position vs. Concurrent Aggregated Position

| Calendar Year | Graduates Employed in the Field in a Single Position | Graduates Employed in the Field in Concurrent Aggregated Positions | Total Graduates Employed in the Field |
|---------------|--|--|---------------------------------------|
| 2020 | 9 | 0 | 9 |
| 2021 | 26 | 0 | 26 |

Self-Employed / Freelance Positions

| Calendar Year | Graduates Employed who are Self- Employed or Working Freelance | Total Graduates Employed in the Field |
|---------------|---|---------------------------------------|
| 2020 | 0 | 9 |
| 2021 | 0 | 26 |

Institutional Employment

| Calendar Year | Graduates Employed in the Field who are Employed by the Institution, an Employer Owned by the Institution, or an Employer who Shares Ownership with the Institution. | Total Graduates Employed in the Field |
|---------------|--|---------------------------------------|
| 2020 | 0 | 9 |
| 2021 | 0 | 26 |

| Student's Initials | :Date: | |
|----------------------|---------------------------|--|
| Initial only after y | ou have had sufficient ti | me to read and understand the information. |

This program may result in freelance or self-employment.





- The work available to graduates of this program is usually for freelance or self-employment.
- This type of work may not be consistent.
- The period of employment can range from one day to weeks to several months.
- Hours worked in a day or week may be more or less than the traditional 8 hour work day or 40 hour work week.
- You can expect to spend unpaid time expanding your networks, advertising, promoting your services, or honing your skills.
- Once graduates begin to work freelance or are self-employed, they will be asked to provide documentation that they are employed as such so that they may be counted as placed for our job placement records.
- Students initialing this disclosure understand that either a majority or all of this school's graduates are employed in this manner and understand what comprises this work style.

| | Student's Initials:Date: Only initial after you have had sufficient time to read and understand the information. | | | | | | |
|---|--|----------------------|---------------|---------------|---------------|------------|-------------------------|
| - | and Wage Information | · | | | | ior to rep | orting) |
| Calendar | Graduates Graduates | Graduates | <u> </u> | \$35,001 | \$40,001 | \$45,001 | No Salary |
| Year | Available for Employment | Employed in Field | - \$25,000 | - \$40,000 | - \$45,000 | | Information Reported |
| 2020 | 26 | 9 | 0 | 0 | 0 | 0 | 9 |
| 2021 | 36 | 26 | 0 | 0 | 0 | 0 | 26 |
| A list of sources used to substantiate salary disclosures is available from the school. Please email mariama@sochi.edu for this information. Student's Initials: ——Date: —— Initial only after you have had sufficient time to read and understand the information. Cost of Educational Program | | | | | | | |
| students compon-time. Student's Initia | Total charges for the program for students completing on-time in 2020: \$16,795.00. Total charges for the program for students completing on-time in 2021: \$16,795.00. Additional charges may be incurred if the program is not completed | | | | | | |

The percentage of

graduates in 2020-

21 with federal



Most recent three

year cohort default

rate, as reported by

School Official

Federal Student Loan Debt

The average amount of

federal student loan debt

of 2020-21 graduates

The percentage of

enrolled students in

2020-21 receiving

| | the United State Department of Education. ¹ | federal student loans to pay for this program. | who took out federal student loans at this institution. | student loans as calculated by the institution. |
|----|---|--|--|---|
| | 1.6 | 89% | \$9800.00 | 84% |
| th | ne percentage of this school's | s students who were more than | dent loans s called the Cohort Den 270 days (9 months) behind on is the most recent CDR reported | n their federal student loans |
| | Student's Initials: | Date: | | |
| | Initial only after you have ha | nd sufficient time to read and u | understand the information. | |
| | relating to completion rates, properties information as calculated pursons. Any questions a student may may be directed to the E | placement rates, starting salaries suant to state law. Thave regarding this fact sheet sureau for Private Postsecon | dary Education. Regardless of and some states of an exam passage rates of that have not been satisfactorily dary Education at 1747 N. whone number (888) 370-7589 or | this fact sheet contains the answered by the institution Market Blvd., Ste 225, |
| | Student Name - Print | | | |
| | Student Signature | | Date | |
| | | | | |

Date



www.sochi.edu

Definitions

- "Number of Students Who Began the Program" means the number of students who began a program who were scheduled to complete the program within 100% of the published program length within the reporting calendar year and excludes all students who cancelled during the cancellation period.
- "Students Available for Graduation" is the number of students who began the program minus the number of students who have died, been incarcerated, or been called to active military duty.
- "Number of On-time Graduates" is the number of students who completed the program within 100% of the
 published program length within the reporting calendar year.
 "On-time Completion Rate" is the number of ontime graduates divided by the number of students available for graduation.
- "150% Graduates" is the number of students who completed the program within 150% of the program length (includes on-time graduates).
- "150% Completion Rate" is the number of students who completed the program in the reported calendar year within 150% of the published program length, including on-time graduates, divided by the number of students available for graduation.
- "Graduates Available for Employment" means the number of graduates minus the number of graduates
 unavailable for employment. "Graduates Unavailable for Employment" means the graduates who, after
 graduation, die, become incarcerated, are called to active military duty, are international students that leave the
 United States or do not have a visa allowing employment in the United States, or are continuing their education in
 an accredited or bureau-approved postsecondary institution.
- "Graduates Employed in the Field" means graduates who beginning within six months after a student completes the applicable educational program are gainfully employed, whose employment has been reported, and for whom the institution has documented verification of employment. For occupations for which the state requires passing an examination, the six months period begins after the announcement of the examination results for the first examination available after a student completes an applicable educational program. •"Placement Rate Employed in the Field" is calculated by dividing the number of graduates gainfully employed in the field by the number of graduates available for employment.
- "Number of Graduates Taking Exam" is the number of graduates who took the first available exam in the reported calendar year. Revised: January 28, 2020 "
- "First Available Exam Date" is the date for the first available exam after a student completed a program.
- "Passage Rate" is calculated by dividing the number of graduates who passed the exam by the number of graduates who took the reported licensing exam.
- "Number Who Passed First Available Exam" is the number of graduates who took and passed the first available licensing exam after completing the program.
- "Salary" is as reported by graduate or graduate's employer.
- "No Salary Information Reported" is the number of graduates for whom, after making reasonable attempts, the school was not able to obtain salary information.



STUDENTS RIGHT TO CANCEL & THE INSTITUTIONAL REFUND POLICY

| 818-980-8990 | www.sochi.edu

"STUDENT RIGHT TO CANCEL": a student has the right to cancel the enrollment agreement they signed for a program up through attendance at the first class session or the seventh day after enrollment, whichever is later, to receive a full refund of all charges. If the student has received federal student financial aid funds, the student is entitled to a refund of moneys not paid from federal student financial aid program funds. All refunds will be made within 45 days. If the student was issued non-refundable equipment and/or supplies, the cost of such items will be deducted from any refund that may be due them, however, not to exceed \$200.00 for the nonrefundable registration fee only. If a student is a "no show", meaning they enrolled and never attended a single day of class he/she will also be treated as a cancel as it relates to the refund policy.

"INSTITUTIONAL REFUND POLICY": If a student drops or withdraws from a program at Southern California Health Institute before completion, tuition refunds will apply as follows:

Students who withdraw from school or stop attending within the first five (5) days of scheduled classes will receive a full refund for tuition and fees.

For refund calculations, there are two periods in each program; the first is from the first day of the program until the midpoint of the program, and the second period is from the midpoint of the program until the anticipated graduation day. Students who withdraw from the program prior to completing sixty percent (60%) of either the first or second period will be refunded on a pro rata basis relating to the time enrolled until the last date of attendance. However, if a student withdraws from the institution after completing sixty percent (60%) of the first or the second period, no refund will be due them and the cost of either period will be the student's responsibility.

The students last date of attendance (LDA) will be used to perform the refund calculation and all refunds will be made within 45 days of the date of determination (DOD). The DOD is the date which the student either gave notice to the institution of his/her withdrawal or the date which the institution itself determined that the student will no longer be attending.

If a student attended 50% or more of the class(s) that he/she were scheduled to attend at the time of their withdrawal, the student will be charged for the full cost of the class(s).

If a student does not return from an approved leave of absence, then the last date of attendance will be used as the withdrawal date. Also, if a student does not attend class for fourteen (14) consecutive days, on the 15th day of non-attendance the student will be unofficially withdrawn as of the last date attended.

As required by ACCET, the state organization's (BPPE) refund policy and ACCET's refund policy must be compared side by side in the instance of cancellation or withdrawal and the one that is more lenient to the student must be applied.

This policy applies to students who withdraw from the school, either officially or unofficially, or are administratively dismissed. Tuition and fee refunds for these students are determined according to the following policy:

The term "Title IV Funds" refers to the Federal Financial Aid programs authorized under the higher education act of 1965 (as amended) and the following programs: Unsubsidized Stafford Loans, Subsidized Stafford Loans, Federal PLUS Loans, Federal PELL Grants, Academic Competitiveness Grants (ACG), National Smart Grants, and Federal Supplemental Educational Opportunity Grants (FSEOG).

A student's withdrawal date is the earlier of the date the student began the school's withdrawal process (as described in the Southern California Health Institute catalog) or officially notified the Campus President of intent to withdraw; or fourteen (14) consecutive days after a student ceases attending scheduled classes without notifying the school. See school catalog for detailed explanation. Refund calculation examples are available in the student finance office.



SCHOOL PERFORMANCE FACT SHEET CALENDAR YEARS 2020 & 2021

Physical Therapy Aide Program – 38 weeks

On-Time Completion Rates (Graduation Rates)

Includes data for the two calendar years prior to reporting.

| Calendar | Number of Students | Students | Number of On- | On-Time |
|----------|--------------------|---------------|---------------|-----------------|
| Year | Who Began the | Available for | Time | Completion Rate |
| | Program | Graduation | Graduates | |
| 2020 | 86 | 86 | 47 | 55% |
| 2021 | 36 | 36 | 29 | 80.56% |

| Student's Initials: | Date: | |
|-----------------------|--------------------------------|--------------------------------------|
| Initial only after ye | ou have had sufficient time to | read and understand the information. |

Students Completing Within 150% of the Published Program Length

| Calendar Year | Number of Students Who Began the Program | Students Available for Graduation | 150% Graduates | 150% Completion Rate |
|------------------|--|---|-------------------|-------------------------|
| 2020 | 86 | 86 | 47 | 0% |
| 2021 | 36 | 36 | 0 | 0 |

| Student's Initials: | Date: | |
|--------------------------|----------------|---|
| Initial only after you h | ave had suffic | ient time to read and understand the information. |



Job Placement Rates (includes data for the two calendar years prior to reporting)

| Calendar Year | Number of Students Who Began Program | Number of Graduates | Graduates Available for Employment | Graduates Employed in the Field | Placement Rate % Employed in the Field |
|------------------|--|------------------------|------------------------------------|---------------------------------------|--|
| 2020 | 86 | 47 | 40 | 17 | 43% |
| 2021 | 36 | 29 | 24 | 18 | 75% |

You may obtain from the institution a list of the employment positions determined to be in the field for which a student received education and training. Please contact mariama@sochi.edu in Career Services for this information.

Gainfully Employed Categories (includes data for the two calendar years prior to reporting)

Part-Time vs. Full-Time Employment

| Calendar Year | Graduate Employed in the Field 20-29 Hours Per Week | Graduates Employed in the Field at Least 30 Hours Per Week | Total Graduates Employed in the Field |
|---------------|--|--|---|
| 2020 | 12 | 5 | 17 |
| 2021 | 6 | 12 | 18 |



5644 Vineland Ave. North Hollywood, CA 91601 | 818-980-8990 | www.sochi.edu

Single Position vs. Concurrent Aggregated Position

| Calendar Year | Graduates Employed in the Field in a Single Position | Graduates Employed in the Field in Concurrent Aggregated Positions | Total Graduates Employed in the Field |
|---------------|--|--|---------------------------------------|
| 2020 | 17 | 0 | 17 |
| 2021 | 18 | 0 | 18 |

Self-Employed / Freelance Positions

| Calendar Year | Graduates Employed who are Self- Employed or Working Freelance | Total Graduates Employed in the Field |
|---------------|---|--|
| 2020 | 0 | 17 |
| 2021 | 4 | 18 |

Institutional Employment

| Calendar Year | Graduates Employed in the Field who are Employed by the Institution, an Employer Owned by the Institution, or an Employer who Shares Ownership with the Institution. | Total Graduates Employed in the Field |
|---------------|--|---------------------------------------|
| 2020 | 0 | 17 |
| 2021 | 0 | 18 |

| Student's Initials: | Date: | | | |
|-----------------------|-----------------------|----------------|----------------|------------------|
| Initial only after yo | ou have had sufficien | t time to read | and understand | the information. |





This program may result in freelance or self-employment.

- The work available to graduates of this program is usually for freelance or self-employment.
- This type of work may not be consistent.
- The period of employment can range from one day to weeks to several months.
- Hours worked in a day or week may be more or less than the traditional 8 hour work day or 40 hour work week.
- You can expect to spend unpaid time expanding your networks, advertising, promoting your services, or honing your skills.
- Once graduates begin to work freelance or are self-employed, they will be asked to provide documentation that they are employed as such so that they may be counted as placed for our job placement records.
- Students initialing this disclosure understand that either a majority or all of this school's graduates are employed in

| this manner and understand what comprises this work style. | | | | | | | |
|--|----------------------|------------------|-------------------|-------------|--|--|--|
| Student's Initials: | | | | | | | |
| Only initial after you have | ve had sufficient ti | me to read and ເ | ınderstand the ii | nformation. | | | |
| | | | | | | | |
| | | | | | | | |
| | | | | | | | |
| | | | | | | | |
| | | | | | | | |
| | | | | | | | |
| | | | | | | | |
| | | | | | | | |
| | | | | | | | |
| | | | | | | | |
| | | | | | | | |





Salary and Wage Information (includes data for the two calendar years prior to reporting)

Annual salary and wages reported for graduates employed in the field.

| Calendar | Graduates | Graduates | \$20,001 | \$35,001 | \$40,001 | \$45,001 | No Salary |
|----------|---------------|-------------|----------|----------|----------|----------|-------------|
| Year | Available for | Employed in | - | - | - | - | Information |
| | Employment | Field | \$25,000 | \$40,000 | \$45,000 | \$50,000 | Reported |
| 2020 | 40 | 17 | 0 | 0 | 0 | 0 | 17 |
| 2021 | 24 | 18 | 0 | 0 | 0 | 0 | 18 |

A list of sources used to substantiate salary disclosures is available from the school. Please contact mariama@sochi.edu in Career Services for this information.

| Student's Initials: _ | Date: | | | |
|------------------------|-----------------------|------------------|-----------------|-----------------|
| Initial only after you | ı have had sufficient | time to read and | d understand th | he information. |

Licensure Examination Passage Rates (includes data for the two calendar years prior to reporting

| Calendar Year | Number of Graduates | Number of Graduates Taking Exam | Number Who Passed First Available Exam | Number Who Failed First Available Exam | Passage Rate |
|---------------|------------------------|---|--|---|-----------------|
| 2020 | N/A | N/A | N/A | N/A | N/A |
| 2021 | N/A | N/A | N/A | N/A | N/A |

| This program is invididu only a voluntary certifica | , 0 | by municipality and there is no statewide licensure, |
|---|-----------------|--|
| Student's Initials: | Date: | |
| Initial only after you ha | ave had suffici | ient time to read and understand the information. |



Cost of Educational Program

Total charges for the program for students completing on-time in 2020: \$16,645.00. Total charges for the program for students completing on-time in 2021: \$16,645.00. Additional charges may be incurred if the program is not completed on-time.

| Student's Initials: | -Date: |
|-------------------------------|--|
| Initial only after you have h | ad sufficient time to read and understand the information. |

Federal Student Loan Debt

| Most recent three | The percentage of | The average amount of | The percentage of |
|-------------------------|-----------------------|---------------------------|-----------------------|
| year cohort default | enrolled students in | federal student loan debt | graduates in 2019- |
| rate, as reported by | 2020-21 receiving | of 2019-20 graduates | 20 who took out |
| the United State | federal student loans | who took out federal | federal student loans |
| Department of | to pay for this | student loans at this | to pay for this |
| Education. ¹ | program. | institution. | program |
| 1.6 | 89% | \$9800.00 | 84% |

| ¹ The percentage of students who defaulte | d on their federal student loan | ns is called the Cohort Default Rate (CD | R). It shows |
|--|---------------------------------|--|---------------|
| the percentage of this school's students | who were more than 270 day | ys (9 months) behind on their federal | student loans |
| within three years of when the first paym | nent was due. This is the mo | ost recent CDR reported by the U.S. [| Department of |
| Education. | | | |

| Student's Initials: | Data | |
|---------------------------|--------------------|--|
| Student's initials. | Date | |
| Initial only after you ha | ave had sufficient | time to read and understand the information. |

This fact sheet is filed with the Bureau for Private Postsecondary Education. Regardless of any information you may have relating to completion rates, placement rates, starting salaries, or license exam passage rates, this fact sheet contains the

Southern California Health Institute



School Official

5644 Vineland Ave. North Hollywood, CA 91601 | 818-980-8990 | www.sochi.edu

information as calculated pursuant to state law.

may be directed to the Bureau for Private Postsecondary Education at 1747 N. Market Blvd, Ste 225 Sacramento, 95834, www.bppe.ca.gov, toll-free telephone number (888) 370-7589 or by fax (916) 263-1897.

Student Name - Print

Student Signature

Date

Date

Any questions a student may have regarding this fact sheet that have not been satisfactorily answered by the institution



5644 Vineland Ave. North Hollywood, CA 91601 | 818-980-8990 | www.sochi.edu

Definitions

- "Number of Students Who Began the Program" means the number of students who began a program who were scheduled to complete the program within 100% of the published program length within the reporting calendar year and excludes all students who cancelled during the cancellation period.
- "Students Available for Graduation" is the number of students who began the program minus the number of students who have died, been incarcerated, or been called to active military duty.
- "Number of On-time Graduates" is the number of students who completed the program within 100% of the published program length within the reporting calendar year.
- "On-time Completion Rate" is the number of on-time graduates divided by the number of students available for graduation.
- "150% Graduates" is the number of students who completed the program within 150% of the program length (includes on-time graduates).
- "150% Completion Rate" is the number of students who completed the program in the reported calendar year within 150% of the published program length, including on-time graduates, divided by the number of students available for graduation.
- "Graduates Available for Employment" means the number of graduates minus the number of graduates unavailable for employment.
- "Graduates Unavailable for Employment" means the graduates who, after graduation, die, become
 incarcerated, are called to active military duty, are international students that leave the United States or do not
 have a visa allowing employment in the United States, or are continuing their education in an accredited or
 bureau-approved postsecondary institution.
- "Graduates Employed in the Field" means graduates who beginning within six months after a student completes the applicable educational program are gainfully employed, whose employment has been reported, and for whom the institution has documented verification of employment. For occupations for which the state requires passing an examination, the six months period begins after the announcement of the examination results for the first examination available after a student completes an applicable educational program.
- "Placement Rate Employed in the Field" is calculated by dividing the number of graduates gainfully employed in the field by the number of graduates available for employment.
- "Salary" is as reported by graduate or graduate's employer.
- "No Salary Information Reported" is the number of graduates for whom, after making reasonable attempts, the school was not able to obtain salary information.



5644-5646 Vineland Ave. North Hollywood, CA 91601 | 818-980-8990 | www.sochi.edu

STUDENTS RIGHT TO CANCEL & THE INSTITUTIONAL REFUND POLICY

"STUDENT RIGHT TO CANCEL": A student has the right to cancel the enrollment agreement they signed for a program through attendance at the first class day or the seventh day after enrollment, whichever is later to receive a full refund of charges. The notice of cancellation need not take any particular form, and, however expressed, it is effective if it shows that a student no longer wishes to be bound by the enrollment agreement. However, if a student attended at least one day, in the cancellation period, and did not return to class he/she will be treated as a cancel as it relates to the refund policy and all monies will be returned. If a student is a "no show", meaning they enrolled and never attended a single day of class he/she will also be treated as a no-show as it relates to the refund policy and all monies will be refunded. In both of these instances a formal notice is not required. The student can either no show, stop attending in the first 5 class days or notify admissions verbally that he or she wishes to cancel this enrollment agreement before the end of the cancellation period.

Institutional Refund Policy: If a student drops or withdraws from a program at Southern California Health Institute before completion, tuition refunds will apply as follows:

Students who withdraw from school or stop attending within the first five (5) days of scheduled classes will receive a full refund for tuition and fees.

For refund calculations of tuition and fees, students who withdraw from the program prior to completing sixty percent (60%) of the program will be refunded tuition on a pro rata basis relating to the time enrolled until the last date of attendance. However, if a student withdraws from the institution after completing sixty percent (60%) of the program, no refund will be due them and the tuition cost of the program period will be the student's responsibility.

The students last date of attendance (LDA) will be used to perform the refund calculation and all refunds will be made within 45 days of the date of determination (DOD). The DOD is the date which the student either gave notice to the institution of his/her withdrawal or the date which the institution itself determined that the student will no longer be attending.

If a student does not return from an approved leave of absence, then the last date of attendance will be used as the withdrawal date. Also, if a student does not attend class for fourteen (14) consecutive days, on the 15th day of non-attendance the student will be unofficially withdrawn as of the last date attended.

SOCHi is required to be licensed by BPPE and the state mandates a cancellation and refund policy, the institution must demonstrate compliance with that policy as well as with any unique requirements of ACCET's refund policy. The institution compared and analyzed its institutional refund policy with the state's refund policy and with ACCET's refund policy. The institution determined that because all of SOCHi's programs have a less than 12 month period of financial obligation and because the Institution's policy is always more favorable to the student when compared with ACCET or BPPE, that the institutional refund policy will always be implemented and followed as per the footnote of ACCET's policy on Document 31. Sample calculations of the three policies at different periods of enrollment are available in the Office of Student Finance.

This policy applies to students who withdraw from the school, either officially or unofficially, or are administratively dismissed. Tuition and fee refunds for these students are determined according to the following policy:

The term "Title IV Funds" refers to the Federal Financial Aid programs authorized under the higher education act of 1965 (as amended) and the following programs: Unsubsidized Stafford Loans, Subsidized Stafford Loans, Federal Plus Loans, Federal PELL Grants, Academic Competitiveness Grants (ACG), National Smart Grants, and Federal Supplemental Educational Opportunity Grants (FSEOG).

A student's withdrawal date is the earlier of the date the student began the school's withdrawal process (as described in the Southern California Health Institute catalog) or officially notified the Campus Director of intent to withdraw; or fourteen (14) consecutive days after a student ceases attending scheduled classes without notifying the school.

Note: medical withdrawals and the return of Title IV funds - students who are granted medical withdrawal are treated in the same manner as students who withdraw from the institute.

See school catalog for detailed explanation. Refund calculation examples are available in the student finance office.



SCHOOL PERFORMANCE FACT SHEET CALENDAR YEARS 2020 & 2021

Medical Assistant Program – 36 weeks

On-Time Completion Rates (Graduation Rates)

Includes data for the two calendar years prior to reporting.

| Calendar Year | Number of Students Who Began the Program | Students Available for Graduation | Number of On- Time Graduates | On-Time Completion Rate |
|------------------|--|---|------------------------------------|----------------------------|
| 2020 | 53 | 53 | 39 | 74% |
| 2021 | 64 | 64 | 55 | 85.94% |

| Student's Initials: | :Date: | |
|----------------------|-----------------------------|---|
| Initial only after y | ou have had sufficient time | to read and understand the information. |

Students Completing Within 150% of the Published Program Length

| Calendar Year | Number of Students Who Began the Program | Students Available for Graduation | 150% Graduates | 150% Completion Rate |
|------------------|--|---|-------------------|-------------------------|
| 2020 | 53 | 53 | 0 | 0% |
| 2021 | 64 | 64 | 0 | 0% |

| Student's Initials: | Date: | _ |
|-----------------------|------------------------------------|---------------------------------|
| Initial only after yo | u have had sufficient time to read | and understand the information. |



Job Placement Rates (includes data for the two calendar years prior to reporting)

| Calendar Year | Number of Students Who Began Program | Number of Graduates | Graduates Available for Employment | Graduates Employed in the Field | Placement Rate % Employed in the Field |
|------------------|--|---------------------|------------------------------------|---------------------------------------|--|
| 2021 | 64 | 55 | 47 | 34 | 72% |
| 2020 | 53 | 39 | 36 | 22 | 61% |

You may obtain from the institution a list of the employment positions determined to be in the field for which a student received education and training. Please contact mariama@sochi.edu in Career Services for this information.

Gainfully Employed Categories (includes data for the two calendar years prior to reporting)

Part-Time vs. Full-Time Employment

| Calendar Year | Graduate Employed in the Field 20-29 Hours Per Week | Graduates Employed in the Field at Least 30 Hours Per week | Total Graduates Employed in the Field |
|---------------|--|---|---------------------------------------|
| 2021 | 0 | 34 | 34 |
| 2020 | 0 | 22 | 22 |

Single Position vs. Concurrent Aggregated Position

| Calendar Year | Graduates Employed in the Field in a Single Position | Graduates Employed in the Field in Concurrent Aggregated Positions | Total Graduates Employed in the Field |
|---------------|--|--|---------------------------------------|
| 2021 | 34 | 0 | 34 |
| 2020 | 22 | 0 | 22 |



Self-Employed / Freelance Positions

| Calendar Year | Graduates Employed who are Employed or Working Freel | |
|---------------|---|----|
| 2021 | None | 34 |
| 2020 | N/A | 22 |

Institutional Employment

| Calendar Year | Graduates Employed in the Field who are Employed by the Institution, an Employer Owned by the Institution, or an Employer who Shares Ownership with the Institution. | | Total Graduates Employed in the Field |
|---------------|--|--|---------------------------------------|
| 2021 | 0 | | 34 |
| 2020 | 0 22 | | 22 |

| Student's Initials: | Date: | |
|-----------------------|-----------------|--|
| Initial only after yo | u have had suff | ficient time to read and understand the information. |



Salary and Wage Information (includes data for the two calendar years prior to reporting)

Annual salary and wages reported for graduates employed in the field.

| Calendar Year | Graduates Available for Employment | Graduates Employed in Field | \$20,001 - \$25,000 | \$35,001 - \$40,000 | - | | No Salary Information Reported |
|------------------|--|-----------------------------------|---------------------------|---------------------------|---|---|--------------------------------------|
| 2021 | 47 | 34 | 0 | 0 | | 0 | 34 |
| 2020 | 36 | 22 | 0 | 0 | | 0 | 22 |

A list of sources used to substantiate salary disclosures is available from the school. Please contact mariama@sochi.edu in Career Services for this information.

| Student's Initials: | Date: | |
|---------------------|-------|--|
| | | |

Initial only after you have had sufficient time to read and understand the information.

Cost of Educational Program

Total charges for the program for students completing on-time in 2020: \$16,495.00. Total charges for the program for students completing on-time in 2021: \$16,495.00. Additional charges may be incurred if the program is not completed on-time.

| Student's Initials: | Date: | |
|---------------------|-------|--|

Initial only after you have had sufficient time to read and understand the information.

Federal Student Loan Debt

| Most recent three | The percentage of | The average amount of | The percentage of |
|-------------------------|-----------------------|---------------------------|--------------------|
| year cohort default | enrolled students in | federal student loan debt | graduates in 2020- |
| rate, as reported by | 2020-21 receiving | of 2020-21 graduates | 21 who took out |
| the United State | federal student loans | who took out federal | federal student |
| Department of | to pay for this | student loans at this | loans to pay for |
| Education. ¹ | program. | institution. | this program |
| 1.6% | 89% | \$9800.00 | 84% |

¹The percentage of students who defaulted on their federal student loans is called the Cohort Default Rate (CDR). It shows the percentage of this school's students who were more than 270 days (9 months) behind on their federal student loans within three years of when the first payment was due. This is the most recent CDR reported by the U.S. Department of Education.





<u>Licensure Examination</u> <u>Passage Rates (includes data</u>

| 818-980-8990 | www.sochi.edu

for the two calendar years prior to reporting

| Calendar Year | Number of Graduates | Number of Graduates Taking Exam | Number Who Passed First Available Exam | Number Who Failed First Available Exam | Passage Rate | | |
|--|------------------------|---|--|---|-----------------|--|--|
| 2021 | N/A | N/A | N/A | N/A | N/A | | |
| 2020 | N/A | N/A | N/A | N/A | N/A | | |
| This program does not lead to licensure. Student's Initials: Date: Initial only after you have had sufficient time to read and understand the information. This fact sheet is filed with the Bureau for Private Postsecondary Education. Regardless of any information you may have relating to completion rates, placement rates, starting salaries, or license exam passage rates, this fact sheet contains the information as calculated pursuant to state law. Any questions a student may have regarding this fact sheet that have not been satisfactorily answered by the institution may be directed to the Bureau for Private Postsecondary Education at 2535 Capitol Oaks Drive, Suite 400, Sacramento, CA 95833, www.bppe.ca.gov, toll-free telephone number (888) 370-7589 or by fax (916) 263-1897. | | | | | | | |
| Student Name - Print | | | | | | | |
| Student Signature | | Da | te | | | | |
| School Official | | Da | te | | | | |



.....

Definitions

- "Number of Students Who Began the Program" means the number of students who began a program who were scheduled to complete the program within 100% of the published program length within the reporting calendar year and excludes all students who cancelled during the cancellation period.
- "Students Available for Graduation" is the number of students who began the program minus the number of students who have died, been incarcerated, or been called to active military duty.
- "Number of On-time Graduates" is the number of students who completed the program within 100% of the published program length within the reporting calendar year.
- "On-time Completion Rate" is the number of on-time graduates divided by the number of students available for graduation.
- "150% Graduates" is the number of students who completed the program within 150% of the program length (includes on-time graduates).
- "150% Completion Rate" is the number of students who completed the program in the reported calendar year within 150% of the published program length, including on-time graduates, divided by the number of students available for graduation.
- "Graduates Available for Employment" means the number of graduates minus the number of graduates unavailable for employment.
- "Graduates Unavailable for Employment" means the graduates who, after graduation, die, become incarcerated, are called to active military duty, are international students that leave the United States or do not have a visa allowing employment in the United States, or are continuing their education in an accredited or bureau-approved postsecondary institution.
- "Graduates Employed in the Field" means graduates who beginning within six months after a student completes the
 applicable educational program are gainfully employed, whose employment has been reported, and for whom the
 institution has documented verification of employment. For occupations for which the state requires passing an
 examination, the six months period begins after the announcement of the examination results for the first
 examination available after a student completes an applicable educational program.
- "Placement Rate Employed in the Field" is calculated by dividing the number of graduates gainfully employed in the field by the number of graduates available for employment.
- "Salary" is as reported by graduate or graduate's employer.
- "No Salary Information Reported" is the number of graduates for whom, after making reasonable attempts, the school was not able to obtain salary information.





STUDENTS RIGHT TO CANCEL & THE INSTITUTIONAL REFUND POLICY

"STUDENT RIGHT TO CANCEL": a student has the right to cancel the enrollment agreement they signed for a program, until midnight of the fifth business day after the first class, to receive a full refund of all charges. If the student has received federal student financial aid funds, the student is entitled to a refund of moneys not paid from federal student financial aid program funds. All refunds will be made within 45 days. If the student was issued non-refundable equipment and/or supplies, the cost of such items will be deducted from any refund that may be due them, however, not to exceed \$200.00 for the nonrefundable registration fee only. If a student is a "no show", meaning they enrolled and never attended a single day of class he/she will also be treated as a cancel as it relates to the refund policy.

"Institutional Refund Policy":

If a student drops or withdraws from a program at Southern California Health Institute before completion, tuition refunds will apply as follows:

Students who withdraw from school or stop attending within the first five (5) days of scheduled classes will receive a full refund for tuition and fees.

Refund calculations of tuition and fees, for students who withdraw from the program prior to completing sixty percent (60%) of the program, will be refunded tuition on a pro rata basis relating to the time enrolled until the last date of attendance. However, if a student withdraws from the institution after completing sixty percent (60%) of the program, no refund will be due them and the tuition cost of the program period will be the student's responsibility.

The students last date of attendance (LDA) will be used to perform the refund calculation and all refunds will be made within 45 days of the date of determination (DOD). The DOD is the date which the student either gave notice to the institution of his/her withdrawal or the date which the institution itself determined that the student will no longer be attending. If a student does not return from an approved leave of absence, then the last date of attendance will be used as the withdrawal date. Also, if a student does not attend class for fourteen (14) consecutive days, on the 15th day of non-attendance the student will be unofficially withdrawn as of the last date attended.

SOCHi is required to be licensed by BPPE and the state mandates a cancellation and refund policy, the institution must demonstrate compliance with that policy as well as with any unique requirements of ACCET's refund policy. The institution compared and analyzed its institutional refund policy with the state's refund policy and with ACCET's refund policy. The institution determined that because all of SOCHi's programs have a less than 12- month period of financial obligation, and because the Institution's policy is always more favorable to the student when compared with ACCET or BPPE, that the institutional refund policy will always be implemented and followed as per the footnote of ACCET's policy on Document 31. Sample calculations of the three policies at different periods of enrollment are available in the Office of Student Finance. This policy applies to students who withdraw from the school, either officially or unofficially, or are administratively dismissed. Tuition and fee refunds for these students are determined according to the following policy: The term "Title IV Funds" refers to the Federal Financial Aid programs authorized under the higher education act of 1965 (as amended) and the following programs: Unsubsidized Stafford Loans, Subsidized Stafford Loans, Federal Plus Loans, Federal PELL Grants, Academic Competitiveness Grants (ACG), National Smart Grants, and Federal Supplemental Educational Opportunity Grants (FSEOG).



SCHOOL PERFORMANCE FACT SHEET CALENDAR YEARS 2020 & 2021

> Advanced Professional Massage Therapy Program – 37 weeks

On-Time Completion Rates (Graduation Rates)

Includes data for the two calendar years prior to reporting.

| Calendar Year | Number of Students Who Began the Program | Students Available for Graduation | Number of On- Time Graduates | On-Time Completion Rate |
|------------------|--|---|------------------------------------|----------------------------|
| 2020 | 74 | 74 | 56 | 76% |
| 2021 | 56 | 56 | 39 | 69% |

| Student's Initials | :Date: | _ |
|----------------------|-------------------------------------|---------------------------------|
| Initial only after y | ou have had sufficient time to read | and understand the information. |

Students Completing Within 150% of the Published Program Length

| Calendar Year | Number of Students Who Began the Program | Students Available for Graduation | 150% Graduates | 150% Completion Rate |
|------------------|--|---|-------------------|-------------------------|
| 2020 | 74 | 74 | 0 | 0 |
| 2021 | 56 | 56 | 0 | 0 |

| Student's Initials | :Date: | |
|----------------------|-------------------------------------|---------------------------------|
| Initial only after y | ou have had sufficient time to read | and understand the information. |



Job Placement Rates (includes data for the two calendar years prior to reporting)

| Calendar Year | Number of Students Who Began Program | Number of Graduates | Graduates Available for Employment | Graduates Employed in the Field | Placement Rate % Employed in the Field |
|------------------|--|---------------------|------------------------------------|---------------------------------------|--|
| 2020 | 74 | 56 | 51 | 22 | 43% |
| 2021 | 56 | 39 | 35 | 26 | 74% |

You may obtain from the institution a list of the employment positions determined to be in the field for which a student received education and training. Please contact mariama@sochi.edu in Career Services for this information.

Gainfully Employed Categories (includes data for the two calendar years prior to reporting)

Part-Time vs. Full-Time Employment

| Calendar Year | Graduate Employed in the Field 20-29 Hours Per Week | Graduates Employed in the Field at Least 30 Hours Per Week | Total Graduates Employed in the Field |
|---------------|--|--|---------------------------------------|
| 2020 | 16 | 6 | 22 |
| 2021 | 6 | 20 | 26 |



Single Position vs. Concurrent Aggregated Position

| Calendar Year | Graduates Employed in the Field in a Single Position | Graduates Employed in the Field in Concurrent Aggregated Positions | Total Graduates Employed in the Field |
|---------------|--|--|---------------------------------------|
| 2020 | 22 | 0 | 22 |
| 2021 | 26 | 0 | 26 |

Self-Employed / Freelance Positions

| Calendar Year | Graduates Employed who are Self- Employed or Working Freelance | Total Graduates Employed in the Field |
|---------------|---|---------------------------------------|
| 2020 | 8 | 22 |
| 2021 | 15 | 26 |

Institutional Employment

| Calendar Year | Graduates Employed in the Field who are Employed by the Institution, an Employer Owned by the Institution, or an Employer who Shares Ownership with the Institution. | Total Graduates Employed in the Field |
|---------------|--|---------------------------------------|
| 2020 | 0 | 22 |
| 2021 | 0 | 26 |

| Student's Initials: | Date: | |
|-----------------------|-------------------------|--|
| Initial only after yo | u have had sufficient t | time to read and understand the information. |



This program may result in freelance or self-employment.

- The work available to graduates of this program is usually for freelance or self-employment.
- This type of work may not be consistent.
- The period of employment can range from one day to weeks to several months.
- Hours worked in a day or week may be more or less than the traditional 8 hour work day or 40 hour work week.
- You can expect to spend unpaid time expanding your networks, advertising, promoting your services, or honing your skills.
- Once graduates begin to work freelance or are self-employed, they will be asked to provide documentation that they are employed as such so that they may be counted as placed for our job placement records.
- Students initialing this disclosure understand that either a majority or all of this school's graduates are employed in this manner and understand what comprises this work style.

| Student's Initials | :Date: | |
|----------------------|---------------------------------|--------------------------------------|
| Only initial after y | you have had sufficient time to | read and understand the information. |

| Calendar Year | Number of Graduates | Number of Graduates Taking Exam | Number Who Passed First Available Exam | Number Who Failed First Available | Passage Rate |
|---------------|------------------------|---|--|---|-----------------|
| 2020 | N/A | N/A | N/A | N/A | N/A |
| 2021 | N/A | N/A | N/A | N/A | N/A |

This program is individually regulated by municipality and there is no statewide licensure, only a voluntary certification.

Student's Initials: Date:

Initial only after you have had sufficient time to read and understand the information.



Salary and Wage Information (includes data for the two calendar years prior to reporting)

Annual salary and wages reported for graduates employed in the field.

| | , , | • | . , | | | | |
|----------|---------------|-------------|----------|----------|----------|----------|-------------|
| Calendar | Graduates | Graduates | \$20,001 | \$35,001 | \$40,001 | \$45,001 | No Salary |
| Year | Available for | Employed in | - | - | - | - | Information |
| | Employment | Field | \$25,000 | \$40,000 | \$45,000 | \$50,000 | Reported |
| 2020 | 51 | 22 | 0 | 0 | 0 | 0 | 22 |
| 2021 | 35 | 26 | 0 | 0 | 0 | 0 | 26 |

A list of sources used to substantiate salary disclosures is available from the school. Please contact mariama@sochi.edu in Career Services for this information.

| Student's | Initials | ::Date: | | | |
|--------------|----------|------------------------|----------------|----------------|--------------------|
| Initial only | after y | ou have had sufficient | time to read a | and understand | d the information. |

Cost of Educational Program

| Total charges for the program for students completing on-time in 2020: \$16,165.00. Total charges for the |
|---|
| program for students completing on-time in 2021: \$16,165.00. Additional charges may be incurred if the |
| program is not completed on-time. |
| Student's Initials: Date: |
| Initial only after you have had sufficient time to read and understand the information. |

Federal Student Loan Debt

| Most recent three | The percentage of | The average amount of | The percentage of |
|-------------------------|-----------------------|---------------------------|--------------------|
| year cohort default | enrolled students in | federal student loan debt | graduates in 2019- |
| rate, as reported by | 2019 - 20 receiving | of 2019-20 graduates | 20 who took out |
| the United State | federal student loans | who took out federal | federal student |
| Department of | to pay for this | student loans at this | loans to pay for |
| Education. ¹ | program. | institution. | this program. |
| 1.6 | 89% | \$9800.00 | 84% |

¹The percentage of students who defaulted on their federal student loans is called the Cohort Default Rate (CDR). It shows the percentage of this school's students who were more than 270 days (9 months) behind on their federal student loans within three years of when the first payment was due. This is the most recent CDR reported by the U.S. Department of Education.





| Student's Initials: | Date: | |
|--------------------------------|------------------------|---|
| Initial only after you have ha | d sufficient time to ı | read and understand the information. |
| | lacement rates, starti | Postsecondary Education. Regardless of any information you may have ng salaries, or license exam passage rates, this fact sheet contains the |
| may be directed to the Bure | au for Private Posts | fact sheet that have not been satisfactorily answered by the institution econdary Education at 1747 N. Market Blvd., Sacramento, CA 95834, 370-7589 or by fax (916) 263-1897. |
| Student Name - Print | | _ |
| Student Signature | | Date |
| School Official | | Date |



Definitions

- "Number of Students Who Began the Program" means the number of students who began a program who were scheduled to complete the program within 100% of the published program length within the reporting calendar year and excludes all students who cancelled during the cancellation period.
- "Students Available for Graduation" is the number of students who began the program minus the number of students who have died, been incarcerated, or been called to active military duty.
- "Number of On-time Graduates" is the number of students who completed the program within 100% of the published program length within the reporting calendar year.
- "On-time Completion Rate" is the number of on-time graduates divided by the number of students available for graduation.
- "150% Graduates" is the number of students who completed the program within 150% of the program length (includes on-time graduates).
- "150% Completion Rate" is the number of students who completed the program in the reported calendar year within 150% of the published program length, including on-time graduates, divided by the number of students available for graduation.
- "Graduates Available for Employment" means the number of graduates minus the number of graduates unavailable for employment.
- "Graduates Unavailable for Employment" means the graduates who, after graduation, die, become
 incarcerated, are called to active military duty, are international students that leave the United States or do not
 have a visa allowing employment in the United States, or are continuing their education in an accredited or
 bureau-approved postsecondary institution.
- "Graduates Employed in the Field" means graduates who beginning within six months after a student completes the applicable educational program are gainfully employed, whose employment has been reported, and for whom the institution has documented verification of employment. For occupations for which the state requires passing an examination, the six months period begins after the announcement of the examination results for the first examination available after a student completes an applicable educational program.
- "Placement Rate Employed in the Field" is calculated by dividing the number of graduates gainfully employed in the field by the number of graduates available for employment.
- "Salary" is as reported by graduate or graduate's employer.
- "No Salary Information Reported" is the number of graduates for whom, after making reasonable attempts, the school was not able to obtain salary information.





STUDENTS RIGHT TO CANCEL & THE INSTITUTIONAL REFUND POLICY

"STUDENT RIGHT TO CANCEL": A student has the right to cancel the enrollment agreement they signed for a program through attendance at the first class day or the seventh day after enrollment, whichever is later to receive a full refund of charges. The notice of cancellation need not take any particular form, and, however expressed, it is effective if it shows that a student no longer wishes to be bound by the enrollment agreement. However, if a student attended at least one day, in the cancellation period, and did not return to class he/she will be treated as a cancel as it relates to the refund policy and all monies will be returned. If a student is a "no show", meaning they enrolled and never attended a single day of class he/she will also be treated as a no-show as it relates to the refund policy and all monies will be refunded. In both of these instances a formal notice is not required. The student can either no show, stop attending in the first 5 class days or notify admissions verbally that he or she wishes to cancel this enrollment agreement before the end of the cancellation period.

Institutional Refund Policy: If a student drops or withdraws from a program at Southern California Health Institute before completion, tuition refunds will apply as follows:

Students who withdraw from school or stop attending within the first five (5) days of scheduled classes will receive a full refund for tuition and fees.

For refund calculations of tuition and fees, students who withdraw from the program prior to completing sixty percent (60%) of the program will be refunded tuition on a pro rata basis relating to the time enrolled until the last date of attendance. However, if a student withdraws from the institution after completing sixty percent (60%) of the program, no refund will be due them and the tuition cost of the program period will be the student's responsibility.

The students last date of attendance (LDA) will be used to perform the refund calculation and all refunds will be made within 45 days of the date of determination (DOD). The DOD is the date which the student either gave notice to the institution of his/her withdrawal or the date which the institution itself determined that the student will no longer be attending.

If a student does not return from an approved leave of absence, then the last date of attendance will be used as the withdrawal date. Also, if a student does not attend class for fourteen (14) consecutive days, on the 15th day of non-attendance the student will be unofficially withdrawn as of the last date attended.

SOCHi is required to be licensed by BPPE and the state mandates a cancellation and refund policy, the institution must demonstrate compliance with that policy as well as with any unique requirements of ACCET's refund policy. The institution compared and analyzed its institutional refund policy with the state's refund policy and with ACCET's refund policy. The institution determined that because all of SOCHi's programs have a less than 12 month period of financial obligation and because the Institution's policy is always more favorable to the student when compared with ACCET or BPPE, that the institutional refund policy will always be implemented and followed as per the footnote of ACCET's policy on Document 31. Sample calculations of the three policies at different periods of enrollment are available in the Office of Student Finance.

This policy applies to students who withdraw from the school, either officially or unofficially, or are administratively dismissed. Tuition and fee refunds for these students are determined according to the following policy:

The term "Title IV Funds" refers to the Federal Financial Aid programs authorized under the higher education act of 1965 (as amended) and the following programs: Unsubsidized Stafford Loans, Subsidized Stafford Loans, Federal Plus Loans, Federal PELL Grants, Academic Competitiveness Grants (ACG), National Smart Grants, and Federal Supplemental Educational Opportunity Grants (FSEOG).

A student's withdrawal date is the earlier of the date the student began the school's withdrawal process (as described in the Southern California Health Institute catalog) or officially notified the Campus Director of intent to withdraw; or fourteen (14) consecutive days after a student ceases attending scheduled classes without notifying the school.

Note: medical withdrawals and the return of Title IV funds - students who are granted medical withdrawal are treated in the same manner as students who withdraw from the institute.

See school catalog for detailed explanation. Refund calculation examples are available in the student finance office.



SCHOOL PERFORMANCE FACT SHEET CALENDAR YEARS 2020 & 2021

Personal Fitness Trainer/Health & Wellness Professional – 36 weeks

On-Time Completion Rates (Graduation Rates)

Includes data for the two calendar years prior to reporting.

| Calendar Year | Number of Students Who Began the Program | Students Available for Graduation | Number of On- Time Graduates | On-Time Completion Rate |
|------------------|--|---|------------------------------------|----------------------------|
| 2020 | 62 | 62 | 39 | 63% |
| 2021 | 18 | 18 | 14 | 77% |

| Student's Initials: | _Date: |
|-------------------------------|---|
| Initial only after you have h | nad sufficient time to read and understand the information. |

Students Completing Within 150% of the Published Program Length

| Calendar Year | Number of Students Who Began the Program | Students Available for Graduation | 150% Graduates | 150% Completion Rate |
|------------------|--|---|-------------------|-------------------------|
| 2020 | 62 | 62 | 0 | 0 |
| 2021 | 18 | 18 | 0 | 0 |

| Student's Initials: | Date: |
|------------------------|---|
| Initial only after you | ave had sufficient time to read and understand the information. |



Job Placement Rates (includes data for the two calendar years prior to reporting)

| Calendar Year | Number of Students Who Began Program | Number of Graduates | Graduates Available for Employment | Graduates Employed in the Field | Placement Rate % Employed in the Field |
|------------------|--|---------------------|------------------------------------|---------------------------------------|--|
| 2020 | 62 | 39 | 35 | 17 | 49% |
| 2021 | 18 | 18 | 12 | 9 | 75% |

You may obtain from the institution a list of the employment positions determined to be in the field for which a student received education and training. Please contact mariama@sochi.edu in Career Services for this information.

Gainfully Employed Categories (includes data for the two calendar years prior to reporting)

Part-Time vs. Full-Time Employment

| Calendar Year | Graduate Employed in the Field 20-29 Hours Per Week | Graduates Employed in the Field at Least 30 Hours Per Week | |
|---------------|--|--|----|
| 2020 | 13 | 4 | 17 |
| 2021 | 6 | 3 | 9 |



Single Position vs. Concurrent Aggregated Position

| Calendar Year | Graduates Employed in the Field in a Single Position | Graduates Employed in the Field in Concurrent Aggregated Positions | Total Graduates Employed in the Field |
|---------------|--|--|---------------------------------------|
| 2020 | 17 | 0 | 17 |
| 2021 | 9 | 0 | 9 |

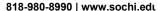
<u>Self-Employed / Freelance Positions</u>

| Calendar Year | Graduates Employed who are Self- Employed or Working Freelance | Total Graduates Employed in the Field |
|---------------|---|---------------------------------------|
| 2020 | 5 | 11 |
| 2021 | 6 | 9 |

Institutional Employment

| Calendar Year | Graduates Employed in the Field who are Employed by the Institution, an Employer Owned by the Institution, or an Employer who Shares Ownership with the Institution. | Total Graduates Employed in the Field |
|---------------|--|---------------------------------------|
| 2020 | 0 | 17 |
| 2021 | 0 | 9 |

| Student's Initials: | _Date: |
|-------------------------------|---|
| Initial only after you have h | and sufficient time to read and understand the information. |





This program may result in freelance or self-employment.

- The work available to graduates of this program is usually for freelance or self-employment.
- This type of work may not be consistent.
- The period of employment can range from one day to weeks to several months.
- Hours worked in a day or week may be more or less than the traditional 8 hour work day or 40 hour work week.
- You can expect to spend unpaid time expanding your networks, advertising, promoting your services, or honing your skills.
- Once graduates begin to work freelance or are self-employed, they will be asked to provide documentation that they
 are employed as such so that they may be counted as placed for our job placement records.
- Students initialing this disclosure understand that either a majority or all of this school's graduates are employed in this manner and understand what comprises this work style.

| Student's Initials: | Date: | |
|-----------------------|-------------------------------|--|
| Only initial after vo | ou have had sufficient time t | o read and understand the information. |

Licensure Examination Passage Rates (includes data for the two calendar years prior to reporting

| Calendar Year | Number of Graduates | Number of Graduates Taking Exam | Number Who Passed First Available Exam | Number Who Failed First Available | Passage Rate |
|---------------|---------------------|---|--|---|-----------------|
| 2020 | N/A | N/A | N/A | N/A | N/A |
| 2021 | N/A | N/A | N/A | N/A | N/A |

This program is individually regulated by municipality and there is no statewide licensure, only a voluntary certification.

Student's Initials: Date:

Initial only after you have had sufficient time to read and understand the information.



Salary and Wage Information (includes data for the two calendar years prior to reporting)

Annual salary and wages reported for graduates employed in the field.

| Calendar | Graduates | Graduates | \$20,001 | \$35,001 | \$40,001 | \$45,001 | No Salary |
|----------|---------------|-------------|----------|----------|----------|----------|-------------|
| Year | Available for | Employed in | - | - | - | - | Information |
| | Employment | Field | \$25,000 | \$40,000 | \$45,000 | \$50,000 | Reported |
| 2020 | 35 | 17 | | 0 | 0 | 00 | 17 |
| 2021 | 12 | 9 | | 0 | 0 | 0 | 9 |

A list of sources used to substantiate salary disclosures is available from the school. Please contact mariama@sochi.edu in Career Services for this information.

| Student's Initials: | Date: | <u></u> |
|-----------------------|-----------------------------------|-------------------------------------|
| Initial only after vo | ou have had sufficient time to re | ead and understand the information. |

Cost of Educational Program


Total charges for the program for students completing on-time in 2020 \$17,195.00. Total charges for the program for students completing on-time in 2021: \$17,195.00. Additional charges may be incurred if the program is not completed on-time.

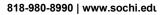
| Student's Initials | s: Date: | |
|----------------------|------------------------------|---|
| Initial only after y | you have had sufficient time | to read and understand the information. |

Federal Student Loan Debt

| Most recent three | The percentage of | The average amount of | The percentage of |
|-------------------------|-----------------------|---------------------------|--------------------|
| year cohort default | enrolled students in | federal student loan debt | graduates in 2020- |
| rate, as reported by | 2020-21 receiving | of 2020-21 graduates | 21 who took out |
| the United State | federal student loans | who took out federal | federal student |
| Department of | to pay for this | student loans at this | loans to pay for |
| Education. ¹ | program. | institution. | this program |
| 1.6 | 89% | \$9800.00 | 84% |

¹The percentage of students who defaulted on their federal student loans is called the Cohort Default Rate (CDR). It shows the percentage of this school's students who were more than 270 days (9 months) behind on their federal student loans within three years of when the first payment was due. This is the most recent CDR reported by the U.S. Department of Education.





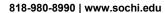


| Student's Initials: Date: Initial only after you have had sufficient time to read and understand the information. | | | | |
|--|--|--|--|--|
| | Postsecondary Education. Regardless of any information you may have ng salaries, or license exam passage rates, this fact sheet contains the | | | |
| | fact sheet that have not been satisfactorily answered by the institution ondary Education at 2535 Capitol Oaks Drive, Suite 400, Sacramento, mber (888) 370-7589 or by fax (916) 263-1897. | | | |
| Student Name - Print | _ | | | |
| Student Signature | Date | | | |
| School Official | Date | | | |



Definitions

- "Number of Students Who Began the Program" means the number of students who began a program who were scheduled to complete the program within 100% of the published program length within the reporting calendar year and excludes all students who cancelled during the cancellation period.
- "Students Available for Graduation" is the number of students who began the program minus the number of students who have died, been incarcerated, or been called to active military duty.
- "Number of On-time Graduates" is the number of students who completed the program within 100% of the published program length within the reporting calendar year.
- "On-time Completion Rate" is the number of on-time graduates divided by the number of students available for graduation.
- "150% Graduates" is the number of students who completed the program within 150% of the program length (includes on-time graduates).
- "150% Completion Rate" is the number of students who completed the program in the reported calendar year within 150% of the published program length, including on-time graduates, divided by the number of students available for graduation.
- "Graduates Available for Employment" means the number of graduates minus the number of graduates unavailable for employment.
- "Graduates Unavailable for Employment" means the graduates who, after graduation, die, become incarcerated, are called to active military duty, are international students that leave the United States or do not have a visa allowing employment in the United States, or are continuing their education in an accredited or bureau-approved postsecondary institution.
- "Graduates Employed in the Field" means graduates who beginning within six months after a student completes the applicable educational program are gainfully employed, whose employment has been reported, and for whom the institution has documented verification of employment. For occupations for which the state requires passing an examination, the six months period begins after the announcement of the examination results for the first examination available after a student completes an applicable educational program.
- "Placement Rate Employed in the Field" is calculated by dividing the number of graduates gainfully employed in the field by the number of graduates available for employment.
 - "Salary" is as reported by graduate or graduate's employer.
 - "No Salary Information Reported" is the number of graduates for whom, after making reasonable attempts, the school was not able to obtain salary information.





STUDENTS RIGHT TO CANCEL & THE INSTITUTIONAL REFUND POLICY

"STUDENT RIGHT TO CANCEL": A student has the right to cancel the enrollment agreement they signed for a program through attendance at the first class day or the seventh day after enrollment, whichever is later to receive a full refund of charges. The notice of cancellation need not take any particular form, and, however expressed, it is effective if it shows that a student no longer wishes to be bound by the enrollment agreement. However, if a student attended at least one day, in the cancellation period, and did not return to class he/she will be treated as a cancel as it relates to the refund policy and all monies will be returned. If a student is a "no show", meaning they enrolled and never attended a single day of class he/she will also be treated as a no-show as it relates to the refund policy and all monies will be refunded. In both of these instances a formal notice is not required. The student can either no show, stop attending in the first 5 class days or notify admissions verbally that he or she wishes to cancel this enrollment agreement before the end of the cancellation period.

Institutional Refund Policy: If a student drops or withdraws from a program at Southern California Health Institute before completion, tuition refunds will apply as follows:

Students who withdraw from school or stop attending within the first five (5) days of scheduled classes will receive a full refund for tuition and fees.

For refund calculations of tuition and fees, students who withdraw from the program prior to completing sixty percent (60%) of the program will be refunded tuition on a pro rata basis relating to the time enrolled until the last date of attendance. However, if a student withdraws from the institution after completing sixty percent (60%) of the program, no refund will be due them and the tuition cost of the program period will be the student's responsibility.

The students last date of attendance (LDA) will be used to perform the refund calculation and all refunds will be made within 45 days of the date of determination (DOD). The DOD is the date which the student either gave notice to the institution of his/her withdrawal or the date which the institution itself determined that the student will no longer be attending.

If a student does not return from an approved leave of absence, then the last date of attendance will be used as the withdrawal date. Also, if a student does not attend class for fourteen (14) consecutive days, on the 15th day of non-attendance the student will be unofficially withdrawn as of the last date attended.

SOCHi is required to be licensed by BPPE and the state mandates a cancellation and refund policy, the institution must demonstrate compliance with that policy as well as with any unique requirements of ACCET's refund policy. The institution compared and analyzed its institutional refund policy with the state's refund policy and with ACCET's refund policy. The institution determined that because all of SOCHi's programs have a less than 12 month period of financial obligation and because the Institution's policy is always more favorable to the student when compared with ACCET or BPPE, that the institutional refund policy will always be implemented and followed as per the footnote of ACCET's policy on Document 31. Sample calculations of the three policies at different periods of enrollment are available in the Office of Student Finance.

This policy applies to students who withdraw from the school, either officially or unofficially, or are administratively dismissed. Tuition and fee refunds for these students are determined according to the following policy:

The term "Title IV Funds" refers to the Federal Financial Aid programs authorized under the higher education act of 1965 (as amended) and the following programs: Unsubsidized Stafford Loans, Subsidized Stafford Loans, Federal Plus Loans, Federal PELL Grants, Academic Competitiveness Grants (ACG), National Smart Grants, and Federal Supplemental Educational Opportunity Grants (FSEOG).

A student's withdrawal date is the earlier of the date the student began the school's withdrawal process (as described in the Southern California Health Institute catalog) or officially notified the Campus Director of intent to withdraw; or fourteen (14) consecutive days after a student ceases attending scheduled classes without notifying the school.

Note: medical withdrawals and the return of Title IV funds - students who are granted medical withdrawal are treated in the same manner as students who withdraw from the institute.

See school catalog for detailed explanation. Refund calculation examples are available in the student finance office.