

5959 Topanga Cyn Blvd. 110 Woodland Hills, CA 91367 | 818-347-9400 | www.niu-college.com

SCHOOL PERFORMANCE FACT SHEET CALENDAR YEARS 2020 & 2021

Adminitrative Medical Assistant - 240 Hours

On-Time Completion Rates (Graduation Rates)

Includes data for the two calendar years prior to reporting.

Calendar Year	Number of Students Who Began the Program	Students Available for Graduation	Number of On- Time Graduates	On-Time Completion Rate
2020	2	2	2	100%
2021	2	2	2	100%

Student's Init	ials:	Date:
Initial only aft	ter you have ha	d sufficient time to read and understand the information.

150% TABLE OPTIONAL \

Students Completing Within 150% of the Published Program Length

Calendar Year	Number of Students Who Began the	Students Available for	150% Graduates	150% Completion Rate
	Program	Graduation		
2020	0	0	0	0
2021	0	0	0	0
**20XX				
**20XY				

^{**}Included if the program is more than one year in length.

Student's Initials	s: Date:		
Initial only after	you have had sufficient ti	ime to read and understand the informat	tion.

Published: January 1, 2021

Page 1 of 9



5959 Topanga Cyn Blvd. 110 Woodland Hills, CA 91367 | 818-347-9400 | www.niu-college.com

Job Placement Rates (includes data for the two calendar years prior to reporting)

Calenda Year	Number of Students Who Began Program	Number of Graduates	Graduates Available for Employment	Graduates Employed in the Field	Placement Rate % Employed in the Field
2020	2	2	1	1	100%
2021	1	1	1	1	100%

You may obtain from the institution a list of the employment positions determined to be in the field for which a student received education and training. For more information, please contact NIU College at 818-347-9400.

Gainfully Employed Categories (includes data for the two calendar years prior to reporting)

Part-Time vs. Full-Time Employment

Calendar Ye	ear Graduate Employed in the Field 20-29 Hours Per Week	Graduates Employed in the Field at Least 30 Hours Per Week	Total Graduates Employed in the Field
2020	0	1	1
2021	0	1	1

Single Position vs. Concurrent Aggregated Position

Calendar Year	Graduates Employed in the Field in a Single Position	Graduates Employed in the Field in Concurrent Aggregated Positions	Total Graduates Employed in the Field
2020	1	0	1
2021	1	0	1

Published: January 1, 2021

Page 2 of 9



5959 Topanga Cyn Blvd. 110 Woodland Hills, CA 91367 | 818-347-9400 | www.niu-college.com

Self-Employed / Freelance Positions

Calendar Year	Graduates Employed who are Self- Employed or Working Freelance	Total Graduates Employed in the Field
2020	0	0
2021	0	0

Institutional Employment

Calendar Year	Graduates Employed in the Field who are Employed by the Institution, an Employer Owned by the Institution, or an Employer who Shares Ownership with the Institution.	Total Graduates Employed in the Field
2020	0	0
2021	0	0

Student's Initials:	Date:
Initial only after you have ha	ad sufficient time to read and understand the information.

IF the majority of graduates from this program obtain jobs in self-employment or freelance work add:

This program may result in freelance or self-employment.

- The work available to graduates of this program is usually for freelance or self-employment.
- This type of work may not be consistent.
- The period of employment can range from one day to weeks to several months.
- Hours worked in a day or week may be more or less than the traditional 8 hour work day or 40 hour work week.
- You can expect to spend unpaid time expanding your networks, advertising, promoting your services, or honing your skills.
- Once graduates begin to work freelance or are self-employed, they will be asked to provide documentation that they
 are employed as such so that they may be counted as placed for our job placement records.
- Students initialing this disclosure understand that either a majority or all of this school's graduates are employed in this manner and understand what comprises this work style.

Student's Initials:	Date:		
Only initial after ye	ou have had sufficient ti	me to read and understan	d the information.

Published: January 1, 2021

Page 3 of 9



5959 Topanga Cyn Blvd. 110 Woodland Hills, CA 91367 | 818-347-9400 | www.niu-college.com

<u>License Examination Passage Rates (includes data for the two calendar years prior to reporting)</u>

First Available Exam Date	Date Exam Results Announced	Number of Graduates in Calendar Year	Number of Graduates Taking Exam	Number Who Passed Exam		Passage Rate
		N/A	N/A	N/A	N/A	N/A
		N/A	N/A	N/A	N/A	N/A

Licensure examination passage data is not available from the state agency administering the examination. We are unable to collect date from graduates.

Student's Initials:	Date:
Initial only after you have h	ad sufficient time to read and understand the information.

OR

Calendar Year	Number of Graduates in Calendar Year	Number of Graduates Taking Exam	Number Who Passed First Available Exam Exam	Number Who Failed First Available Exam	Passage Rate
2020	0	0	0	0	0
2021	0	0	0	0	0

Licensure examination passage data is not available from the state agency administering the examination. We are unable to collect date from graduates.

Student's Initials:	: Date:	
Initial only after y	ou have had sufficient time	to read and understand the information.

Published: January 1, 2021

Page 4 of 9



5959 Topanga Cyn Blvd. 110 Woodland Hills, CA 91367 | 818-347-9400 | www.niu-college.com

Salary and Wage Information (includes data for the two calendar years prior to reporting)

Annual salary and wages reported for graduates employed in the field.

Calendar Year	Graduates Available for Employment	Graduates Employed in Field	•	•	\$40,001 - \$45,000	•	No Salary Information Reported
2020	1	1	0	0	0	0	1
2021	1	1	0	1	0	0	0

A list of sources used to substantiate salary disclosures is available from the school.

Student's Initials:	Date:		
Initial only after you have	e had sufficien	nt time to read and understand the information.	
		Cost of Educational Program	
Total charges for the progra charges may be incurred if		completing on-time in 2021: \$4,925.00 Additional not completed on-time.	
Student's Initials:		nt time to read and understand the information	

Federal Student Loan Debt

Most recent three	The percentage of	The average amount of	The percentage of
year cohort default	enrolled students in	federal student loan debt	graduates in 2021
rate, as reported by	2021 receiving federal	of 2021 graduates who	who took out
the United State	student loans to pay	took out federal student	federal student
Department of	for this program.	loans at this institution.	loans to pay for this
Education. ¹			program.
1.7	0	0	0

¹The percentage of students who defaulted on their federal student loans is called the Cohort Default Rate (CDR). It shows the percentage of this school's students who were more than 270 days (9 months) behind on their federal student loans within three years of when the first payment was due. This is the most recent CDR reported by the U.S. Department of Education.

Published: January 1, 2021

Page 5 of 9



5959 Topanga Cyn Blvd. 110 Woodland Hills, CA 91367 | 818-347-9400 | www.niu-college.com

Student's Initials:		
Initial only after you have h	ad sufficient time to read and understan	d the information.
	are not eligible for federal student loans. eria that would allow its students to participa	
·	···	, ,
Student's Initials:		
Initial only after you have h	ad sufficient time to read and understan	d the information.
	placement rates, starting salaries, or licens	ation. Regardless of any information you may have se exam passage rates, this fact sheet contains the
may be directed to the Burea	au for Private Postsecondary Education a	e not been satisfactorily answered by the institution t 2535 Capitol Oaks Drive, Suite 400, Sacramento,
CA 95633, www.pppe.ca.gov	, toll-free telephone number (888) 370-758	9 of by lax (916) 263-1697.
Student Name - Print		
Student Signature		Date
School Official		 Date

Published: January 1, 2021

Page 6 of 9

NIU

NIU COLLEGE

5959 Topanga Cyn Blvd. 110 Woodland Hills, CA 91367 | 818-347-9400 | www.niu-college.com

Definitions

- "Number of Students Who Began the Program" means the number of students who began a program who were scheduled to complete the program within 100% of the published program length within the reporting calendar year and excludes all students who cancelled during the cancellation period.
- "Students Available for Graduation" is the number of students who began the program minus the number of students who have died, been incarcerated, or been called to active military duty.
- "Number of On-time Graduates" is the number of students who completed the program within 100% of the published program length within the reporting calendar year.
- "On-time Completion Rate" is the number of on-time graduates divided by the number of students available for graduation.
- "150% Graduates" is the number of students who completed the program within 150% of the program length (includes on-time graduates).
- "150% Completion Rate" is the number of students who completed the program in the reported calendar year within 150% of the published program length, including on-time graduates, divided by the number of students available for graduation.
- "Graduates Available for Employment" means the number of graduates minus the number of graduates unavailable for employment.
- "Graduates Unavailable for Employment" means the graduates who, after graduation, die, become incarcerated, are called to active military duty, are international students that leave the United States or do not have a visa allowing employment in the United States, or are continuing their education in an accredited or bureau-approved postsecondary institution.
- "Graduates Employed in the Field" means graduates who beginning within six months after a student completes the applicable educational program are gainfully employed, whose employment has been reported, and for whom the institution has documented verification of employment. For occupations for which the state requires passing an examination, the six months period begins after the announcement of the examination results for the first examination available after a student completes an applicable educational program.
- "Placement Rate Employed in the Field" is calculated by dividing the number of graduates gainfully employed in the field by the number of graduates available for employment.
- "Number of Graduates Taking Exam" is the number of graduates who took the first available exam in the reported calendar year.

Published: January 1, 2021

Page 7 of 9



5959 Topanga Cyn Blvd. 110 Woodland Hills, CA 91367 | 818-347-9400 | www.niu-college.com

- "First Available Exam Date" is the date for the first available exam after a student completed a program.
- "Passage Rate" is calculated by dividing the number of graduates who passed the exam by the number of graduates who took the reported licensing exam.
- "Number Who Passed First Available Exam" is the number of graduates who took and passed the first available licensing exam after completing the program.
- "Salary" is as reported by graduate or graduate's employer.
- "No Salary Information Reported" is the number of graduates for whom, after making reasonable attempts, the school was not able to obtain salary information.

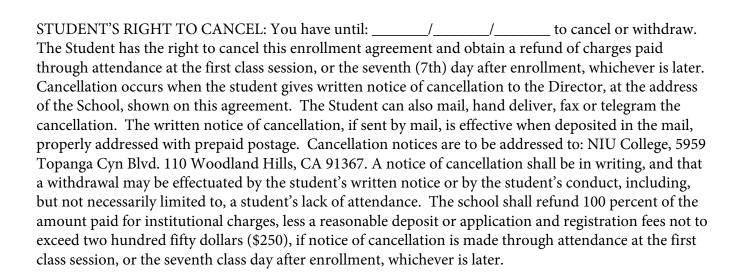
Published: January 1, 2021

Page 8 of 9



5959 Topanga Cyn Blvd. 110 Woodland Hills, CA 91367 | 818-347-9400 | www.niu-college.com

STUDENT'S RIGHT TO CANCEL



Published: January 1, 2021

Page 9 of 9



5959 Topanga Cyn Blvd. 110 Woodland Hills, CA 91367 | 818-347-9400 | www.niu-college.com

SCHOOL PERFORMANCE FACT SHEET CALENDAR YEARS 2020 & 2021

Advanced HVAC Technology - 220 Hours

On-Time Completion Rates (Graduation Rates)

Includes data for the two calendar years prior to reporting.

Calendar Year	Number of Students Who Began the Program	Students Available for Graduation	Number of On- Time Graduates	On-Time Completion Rate
2020	0	0	0	0
2021	17	17	17	100%

Student's Initials	: Date:	
Initial only after y	ou have had sufficient tin	ne to read and understand the information.

150% TABLE OPTIONAL \

Students Completing Within 150% of the Published Program Length

Calendar Year	Number of Students Who Began the	Students Available for	150% Graduates	150% Completion Rate
	Program	Graduation		
2020	0	0	0	0
2021	0	0	0	0
**20XX				
**20XY				

^{**}Included if the program is more than one year in length.

Student's Initials: _	Date:		
Initial only after you	ı have had sufficient ti	ime to read and unde	rstand the information.

Published: January 1, 2021

Page 1 of 9



5959 Topanga Cyn Blvd. 110 Woodland Hills, CA 91367 | 818-347-9400 | www.niu-college.com

Job Placement Rates (includes data for the two calendar years prior to reporting)

Calendar	Number of	Number of	Graduates	Graduates	Placement Rate %
Year	Students	Graduates	Available for	Employed in the	. ,
	Who		Employment	Field	Field
	Began				
	Program				
2020	0	0	0	0	0
2021	17	17	14	14	100%

You may obtain from the institution a list of the employment positions determined to be in the field for which a student received education and training. For more information, please contact NIU College at 818-347-9400.

Gainfully Employed Categories (includes data for the two calendar years prior to reporting)

Part-Time vs. Full-Time Employment

Calendar Year	Graduate Employed in the Field 20-29 Hours Per Week	Graduates Employed in the Field at Least 30 Hours Per Week	Total Graduates Employed in the Field
2020	0	0	0
2021	0	14	14

Single Position vs. Concurrent Aggregated Position

Calendar Year	Graduates Employed in the Field in a Single Position	Graduates Employed in the Field in Concurrent Aggregated Positions	Total Graduates Employed in the Field
2020	0	0	0
2021	14	0	14

Published: January 1, 2021

Page 2 of 9



5959 Topanga Cyn Blvd. 110 Woodland Hills, CA 91367 | 818-347-9400 | www.niu-college.com

Self-Employed / Freelance Positions

Calendar Year	Graduates Employed who are Self- Employed or Working Freelance	Total Graduates Employed in the Field
2020	0	0
2021	0	0

Institutional Employment

Calendar Year	Graduates Employed in the Field who are Employed by the Institution, an Employer Owned by the Institution, or an Employer who Shares Ownership with the Institution.	Total Graduates Employed in the Field
2020	0	0
2021	0	0

Student's Initials:	Date:
Initial only after you have ha	ad sufficient time to read and understand the information.

IF the majority of graduates from this program obtain jobs in self-employment or freelance work add:

This program may result in freelance or self-employment.

- The work available to graduates of this program is usually for freelance or self-employment.
- This type of work may not be consistent.
- The period of employment can range from one day to weeks to several months.
- Hours worked in a day or week may be more or less than the traditional 8 hour work day or 40 hour work week.
- You can expect to spend unpaid time expanding your networks, advertising, promoting your services, or honing your skills.
- Once graduates begin to work freelance or are self-employed, they will be asked to provide documentation that they
 are employed as such so that they may be counted as placed for our job placement records.
- Students initialing this disclosure understand that either a majority or all of this school's graduates are employed in this manner and understand what comprises this work style.

Student's Initials:	Date:		
Only initial after ye	ou have had sufficient ti	me to read and understan	d the information.

Published: January 1, 2021

Page 3 of 9



5959 Topanga Cyn Blvd. 110 Woodland Hills, CA 91367 | 818-347-9400 | www.niu-college.com

<u>License Examination Passage Rates (includes data for the two calendar years prior to reporting)</u>

First Available Exam Date	Date Exam Results Announced	Number of Graduates in Calendar Year	Number of Graduates Taking Exam	Number Who Passed Exam		Passage Rate
		N/A	N/A	N/A	N/A	N/A
		N/A	N/A	N/A	N/A	N/A

Licensure examination passage data is not available from the state agency administering the examination. We are unable to collect date from graduates.

Student's Initials:	Date:
Initial only after you have h	ad sufficient time to read and understand the information.

OR

Calendar Year	Number of Graduates in Calendar Year	Number of Graduates Taking Exam	Number Who Passed First Available Exam Exam	Number Who Failed First Available Exam	Passage Rate
2020	0	0	0	0	0
2021	0	0	0	0	0

Licensure examination passage data is not available from the state agency administering the examination. We are unable to collect date from graduates.

Student's Initials:	: Date:	
Initial only after y	ou have had sufficient time	to read and understand the information.

Published: January 1, 2021

Page 4 of 9



5959 Topanga Cyn Blvd. 110 Woodland Hills, CA 91367 | 818-347-9400 | www.niu-college.com

Salary and Wage Information (includes data for the two calendar years prior to reporting)

Annual salary and wages reported for graduates employed in the field.

Calendar Year	Graduates Available for Employment	Graduates Employed in Field	\$20,001 - \$25,000	•	•	•	No Salary Information Reported
2020	0	0	0	0	0	0	0
2021	14	14	0	4	9	0	1

A list of sources used to substantiate salary disclosures is available from the school.

Initial only after you h	ve had sufficient time to read and understand the information.
	Cost of Educational Program
	m for students completing on-time in 2021: \$12,993.00 Additional the program is not completed on-time.

Initial only after you have had sufficient time to read and understand the information.

Student's Initials: _____ Date: __

Federal Student Loan Debt

Most recent three	The percentage of	The average amount of	The percentage of
year cohort default	enrolled students in	federal student loan debt	graduates in 2021
rate, as reported by	2021 receiving federal	of 2021 graduates who	who took out
the United State	student loans to pay	took out federal student	federal student
Department of	for this program.	loans at this institution.	loans to pay for this
Education. ¹			program.
1.7	0	0	0

¹The percentage of students who defaulted on their federal student loans is called the Cohort Default Rate (CDR). It shows the percentage of this school's students who were more than 270 days (9 months) behind on their federal student loans within three years of when the first payment was due. This is the most recent CDR reported by the U.S. Department of Education.

Published: January 1, 2021

Page 5 of 9



5959 Topanga Cyn Blvd. 110 Woodland Hills, CA 91367 | 818-347-9400 | www.niu-college.com

Student's Initials:	Date:		
Initial only after you have h	ad sufficient time to read and un	derstand the information.	
	•	nt loans. This institution does not meet the participate in federal student aid programs.	U.S.
Student's Initials	Data		
Initial only after you have h	_Date: ad sufficient time to read and un	nderstand the information.	
	placement rates, starting salaries,	ary Education. Regardless of any information or license exam passage rates, this fact she	-
may be directed to the Bure	au for Private Postsecondary Edu	hat have not been satisfactorily answered by cation at 2535 Capitol Oaks Drive, Suite 400 370-7589 or by fax (916) 263-1897.	
Student Name - Print			
Student Signature		Date	
School Official		 Date	

Published: January 1, 2021

Page 6 of 9

NIU

NIU COLLEGE

5959 Topanga Cyn Blvd. 110 Woodland Hills, CA 91367 | 818-347-9400 | www.niu-college.com

Definitions

- "Number of Students Who Began the Program" means the number of students who began a program who were scheduled to complete the program within 100% of the published program length within the reporting calendar year and excludes all students who cancelled during the cancellation period.
- "Students Available for Graduation" is the number of students who began the program minus the number of students who have died, been incarcerated, or been called to active military duty.
- "Number of On-time Graduates" is the number of students who completed the program within 100% of the published program length within the reporting calendar year.
- "On-time Completion Rate" is the number of on-time graduates divided by the number of students available for graduation.
- "150% Graduates" is the number of students who completed the program within 150% of the program length (includes on-time graduates).
- "150% Completion Rate" is the number of students who completed the program in the reported calendar year within 150% of the published program length, including on-time graduates, divided by the number of students available for graduation.
- "Graduates Available for Employment" means the number of graduates minus the number of graduates unavailable for employment.
- "Graduates Unavailable for Employment" means the graduates who, after graduation, die, become incarcerated, are called to active military duty, are international students that leave the United States or do not have a visa allowing employment in the United States, or are continuing their education in an accredited or bureau-approved postsecondary institution.
- "Graduates Employed in the Field" means graduates who beginning within six months after a student completes the
 applicable educational program are gainfully employed, whose employment has been reported, and for whom the
 institution has documented verification of employment. For occupations for which the state requires passing an
 examination, the six months period begins after the announcement of the examination results for the first
 examination available after a student completes an applicable educational program.
- "Placement Rate Employed in the Field" is calculated by dividing the number of graduates gainfully employed in the field by the number of graduates available for employment.
- "Number of Graduates Taking Exam" is the number of graduates who took the first available exam in the reported calendar year.

Published: January 1, 2021

Page 7 of 9



5959 Topanga Cyn Blvd. 110 Woodland Hills, CA 91367 | 818-347-9400 | www.niu-college.com

- "First Available Exam Date" is the date for the first available exam after a student completed a program.
- "Passage Rate" is calculated by dividing the number of graduates who passed the exam by the number of graduates who took the reported licensing exam.
- "Number Who Passed First Available Exam" is the number of graduates who took and passed the first available licensing exam after completing the program.
- "Salary" is as reported by graduate or graduate's employer.
- "No Salary Information Reported" is the number of graduates for whom, after making reasonable attempts, the school was not able to obtain salary information.


Published: January 1, 2021

Page 8 of 9



5959 Topanga Cyn Blvd. 110 Woodland Hills, CA 91367 | 818-347-9400 | www.niu-college.com

STUDENT'S RIGHT TO CANCEL



Published: January 1, 2021

Page 9 of 9



5959 Topanga Cyn Blvd. 110 Woodland Hills, CA 91367 | 818-347-9400 | www.niu-college.com

SCHOOL PERFORMANCE FACT SHEET CALENDAR YEARS 2020 & 2021

Automotive Technology - 640 Hours

On-Time Completion Rates (Graduation Rates)

Includes data for the two calendar years prior to reporting.

Calendar Year	Number of Students Who Began the Program	Students Available for Graduation	Number of On- Time Graduates	On-Time Completion Rate
2020	0	0	0	0
2021	0	0	0	0

Student's Initials	: Date:	
Initial only after y	ou have had sufficient tin	ne to read and understand the information.

150% TABLE OPTIONAL \

Students Completing Within 150% of the Published Program Length

Calendar Year	Number of Students Who Began the	Students Available for	150% Graduates	150% Completion Rate
	Program	Graduation		
2020	0	0	0	0
2021	0	0	0	0
**20XX				
**20XY				

^{**}Included if the program is more than one year in length.

Student's Initials	: Date:	
Initial only after y	ou have had sufficient time to	read and understand the information.

Published: January 1, 2021

Page 1 of 9



5959 Topanga Cyn Blvd. 110 Woodland Hills, CA 91367 | 818-347-9400 | www.niu-college.com

Job Placement Rates (includes data for the two calendar years prior to reporting)

Calendar	Number of	Number of	Graduates	Graduates	Placement Rate %
Year	Students	Graduates	Available for	Employed in the	Employed in the
	Who		Employment	Field	Field
	Began				
	Program				
2020	0	0	0	0	0
2021	0	0	0	0	0

You may obtain from the institution a list of the employment positions determined to be in the field for which a student received education and training. For more information, please contact NIU College at 818-347-9400.

Gainfully Employed Categories (includes data for the two calendar years prior to reporting)

Part-Time vs. Full-Time Employment

Calendar Year	Graduate Employed in the Field 20-29 Hours Per Week	Graduates Employed in the Field at Least 30 Hours Per Week	Total Graduates Employed in the Field
2020	0	0	0
2021	0	0	0

Single Position vs. Concurrent Aggregated Position

Calendar Year	Graduates Employed in the Field in a Single Position	Graduates Employed in the Field in Concurrent Aggregated Positions	Total Graduates Employed in the Field
2020	0	0	0
2021	0	0	0

Published: January 1, 2021

Page 2 of 9



5959 Topanga Cyn Blvd. 110 Woodland Hills, CA 91367 | 818-347-9400 | www.niu-college.com

Self-Employed / Freelance Positions

Calendar Year	Graduates Employed who are Self- Employed or Working Freelance	Total Graduates Employed in the Field
2020	0	0
2021	0	0

Institutional Employment

Calendar Year	Graduates Employed in the Field who are Employed by the Institution, an Employer Owned by the Institution, or an Employer who Shares Ownership with the Institution.	Total Graduates Employed in the Field
2020	0	0
2021	0	0

Student's Initials:	Date:
Initial only after you have ha	ad sufficient time to read and understand the information.

IF the majority of graduates from this program obtain jobs in self-employment or freelance work add:

This program may result in freelance or self-employment.

- The work available to graduates of this program is usually for freelance or self-employment.
- This type of work may not be consistent.
- The period of employment can range from one day to weeks to several months.
- Hours worked in a day or week may be more or less than the traditional 8 hour work day or 40 hour work week.
- You can expect to spend unpaid time expanding your networks, advertising, promoting your services, or honing your skills.
- Once graduates begin to work freelance or are self-employed, they will be asked to provide documentation that they
 are employed as such so that they may be counted as placed for our job placement records.
- Students initialing this disclosure understand that either a majority or all of this school's graduates are employed in this manner and understand what comprises this work style.

Student's Initials:	Date:		
Only initial after ye	ou have had sufficient ti	me to read and understan	d the information.

Published: January 1, 2021

Page 3 of 9



5959 Topanga Cyn Blvd. 110 Woodland Hills, CA 91367 | 818-347-9400 | www.niu-college.com

<u>License Examination Passage Rates (includes data for the two calendar years prior to reporting)</u>

First Available Exam Date	Date Exam Results Announced	Number of Graduates in Calendar Year	Number of Graduates Taking Exam	Number Who Passed Exam		Passage Rate
		N/A	N/A	N/A	N/A	N/A
		N/A	N/A	N/A	N/A	N/A

Licensure examination passage data is not available from the state agency administering the examination. We are unable to collect date from graduates.

Student's Initials:	Date:
Initial only after you have h	ad sufficient time to read and understand the information.

OR

Calendar Year	Number of Graduates in Calendar Year	Number of Graduates Taking Exam	Number Who Passed First Available Exam Exam	Number Who Failed First Available Exam	Passage Rate
2020	0	0	0	0	0
2021	0	0	0	0	0

Licensure examination passage data is not available from the state agency administering the examination. We are unable to collect date from graduates.

Student's Initials:	: Date:	
Initial only after y	ou have had sufficient time	to read and understand the information.

Published: January 1, 2021

Page 4 of 9



5959 Topanga Cyn Blvd. 110 Woodland Hills, CA 91367 | 818-347-9400 | www.niu-college.com

Salary and Wage Information (includes data for the two calendar years prior to reporting)

Annual salary and wages reported for graduates employed in the field.

Calendar Year	Graduates Available for Employment	Graduates Employed in Field	\$20,001 - \$25,000	•	•	•	No Salary Information Reported
2020	0	0	0	0	0	0	0
2021	0	0	0	0	0	0	0

A list of sources used to substantiate salary disclosures is available from the school.

Student's Initials:	Date:	
Initial only after you ha	ve had suffici	ent time to read and understand the information.
		Cost of Educational Program
otal charges for the progra harges may be incurred if		s completing on-time in 2021: \$16,575.00 Additional not completed on-time.
Student's Initials:	Date:	
Initial only after you have	ve had suffici	ent time to read and understand the information.

Federal Student Loan Debt

Most recent three	The percentage of	The average amount of	The percentage of
year cohort default	enrolled students in	federal student loan debt	graduates in 2021
rate, as reported by	2021 receiving federal	of 2021 graduates who	who took out
the United State	student loans to pay	took out federal student	federal student
Department of	for this program.	loans at this institution.	loans to pay for this
Education. ¹			program.
1.7	0	0	0

¹The percentage of students who defaulted on their federal student loans is called the Cohort Default Rate (CDR). It shows the percentage of this school's students who were more than 270 days (9 months) behind on their federal student loans within three years of when the first payment was due. This is the most recent CDR reported by the U.S. Department of Education.

Published: January 1, 2021

Page 5 of 9



5959 Topanga Cyn Blvd. 110 Woodland Hills, CA 91367 | 818-347-9400 | www.niu-college.com

Student's Initials:	Date:		
Initial only after you have h	ad sufficient time to read and un	derstand the information.	
	•	nt loans. This institution does not meet the participate in federal student aid programs.	U.S.
Student's Initials	Data		
Initial only after you have h	_Date: ad sufficient time to read and un	nderstand the information.	
	placement rates, starting salaries,	ary Education. Regardless of any information or license exam passage rates, this fact she	-
may be directed to the Bure	au for Private Postsecondary Edu	hat have not been satisfactorily answered by cation at 2535 Capitol Oaks Drive, Suite 400 370-7589 or by fax (916) 263-1897.	
Student Name - Print			
Student Signature		Date	
School Official		 Date	

Published: January 1, 2021

Page 6 of 9

NIU

NIU COLLEGE

5959 Topanga Cyn Blvd. 110 Woodland Hills, CA 91367 | 818-347-9400 | www.niu-college.com

Definitions

- "Number of Students Who Began the Program" means the number of students who began a program who were scheduled to complete the program within 100% of the published program length within the reporting calendar year and excludes all students who cancelled during the cancellation period.
- "Students Available for Graduation" is the number of students who began the program minus the number of students who have died, been incarcerated, or been called to active military duty.
- "Number of On-time Graduates" is the number of students who completed the program within 100% of the published program length within the reporting calendar year.
- "On-time Completion Rate" is the number of on-time graduates divided by the number of students available for graduation.
- "150% Graduates" is the number of students who completed the program within 150% of the program length (includes on-time graduates).
- "150% Completion Rate" is the number of students who completed the program in the reported calendar year within 150% of the published program length, including on-time graduates, divided by the number of students available for graduation.
- "Graduates Available for Employment" means the number of graduates minus the number of graduates unavailable for employment.
- "Graduates Unavailable for Employment" means the graduates who, after graduation, die, become incarcerated, are called to active military duty, are international students that leave the United States or do not have a visa allowing employment in the United States, or are continuing their education in an accredited or bureau-approved postsecondary institution.
- "Graduates Employed in the Field" means graduates who beginning within six months after a student completes the
 applicable educational program are gainfully employed, whose employment has been reported, and for whom the
 institution has documented verification of employment. For occupations for which the state requires passing an
 examination, the six months period begins after the announcement of the examination results for the first
 examination available after a student completes an applicable educational program.
- "Placement Rate Employed in the Field" is calculated by dividing the number of graduates gainfully employed in the field by the number of graduates available for employment.
- "Number of Graduates Taking Exam" is the number of graduates who took the first available exam in the reported calendar year.

Published: January 1, 2021

Page 7 of 9



5959 Topanga Cyn Blvd. 110 Woodland Hills, CA 91367 | 818-347-9400 | www.niu-college.com

- "First Available Exam Date" is the date for the first available exam after a student completed a program.
- "Passage Rate" is calculated by dividing the number of graduates who passed the exam by the number of graduates who took the reported licensing exam.
- "Number Who Passed First Available Exam" is the number of graduates who took and passed the first available licensing exam after completing the program.
- "Salary" is as reported by graduate or graduate's employer.
- "No Salary Information Reported" is the number of graduates for whom, after making reasonable attempts, the school was not able to obtain salary information.


Published: January 1, 2021

Page 8 of 9



5959 Topanga Cyn Blvd. 110 Woodland Hills, CA 91367 | 818-347-9400 | www.niu-college.com

STUDENT'S RIGHT TO CANCEL



Published: January 1, 2021

Page 9 of 9



5959 Topanga Cyn Blvd. 110 Woodland Hills, CA 91367 | 818-347-9400 | www.niu-college.com

SCHOOL PERFORMANCE FACT SHEET CALENDAR YEARS 2020 & 2021

Certified Phlebotomy Technician - 80 Hours

On-Time Completion Rates (Graduation Rates)

Includes data for the two calendar years prior to reporting.

Calendar Year	Number of Students Who Began the Program	Students Available for Graduation	Number of On- Time Graduates	On-Time Completion Rate
2020	107	37	32	86%
2021	126	49	48	98%

Student's Init	ials:	Date:
Initial only aft	ter you have ha	d sufficient time to read and understand the information.

150% TABLE OPTIONAL \

Students Completing Within 150% of the Published Program Length

Calendar Year	Number of Students Who Began the	Students Available for	150% Graduates	150% Completion Rate
	Program	Graduation		
2020	0	0	0	0
2021	0	0	0	0
**20XX				
**20XY				

^{**}Included if the program is more than one year in length.

Student's Initials	: Date:	
Initial only after y	ou have had sufficient time to	read and understand the information.

Published: January 1, 2021

Page 1 of 9



5959 Topanga Cyn Blvd. 110 Woodland Hills, CA 91367 | 818-347-9400 | www.niu-college.com

Job Placement Rates (includes data for the two calendar years prior to reporting)

Calendar	Number of	Number of	Graduates	Graduates	Placement Rate %
Year	Students	Graduates	Available for	Employed in the	Employed in the
	Who		Employment	Field	Field
	Began				
	Program				
2020	107	32	26	23	88%
2021	126	48	32	28	88%

You may obtain from the institution a list of the employment positions determined to be in the field for which a student received education and training. For more information, please contact NIU College at 818-347-9400.

Gainfully Employed Categories (includes data for the two calendar years prior to reporting)

Part-Time vs. Full-Time Employment

Calendar Year	Graduate Employed in the Field 20-29 Hours Per Week	Graduates Employed in the Field at Least 30 Hours Per Week	Total Graduates Employed in the Field
2020	2	21	23
2021	1	27	28

Single Position vs. Concurrent Aggregated Position

Calendar Year	Graduates Employed in the Field in a Single Position	Graduates Employed in the Field in Concurrent Aggregated Positions	Total Graduates Employed in the Field
2020	28	0	28
2021	0	0	0

Published: January 1, 2021

Page 2 of 9



5959 Topanga Cyn Blvd. 110 Woodland Hills, CA 91367 | 818-347-9400 | www.niu-college.com

Self-Employed / Freelance Positions

Calendar Year	Graduates Employed who are Self- Employed or Working Freelance	Total Graduates Employed in the Field
2020	0	0
2021	0	0

Institutional Employment

Calendar Year	Graduates Employed in the Field who are Employed by the Institution, an Employer Owned by the Institution, or an Employer who Shares Ownership with the Institution.	Total Graduates Employed in the Field
2020	0	0
2021	0	0

Student's Initials:	Date:
Initial only after you have ha	ad sufficient time to read and understand the information.

IF the majority of graduates from this program obtain jobs in self-employment or freelance work add:

This program may result in freelance or self-employment.

- The work available to graduates of this program is usually for freelance or self-employment.
- This type of work may not be consistent.
- The period of employment can range from one day to weeks to several months.
- Hours worked in a day or week may be more or less than the traditional 8 hour work day or 40 hour work week.
- You can expect to spend unpaid time expanding your networks, advertising, promoting your services, or honing your skills.
- Once graduates begin to work freelance or are self-employed, they will be asked to provide documentation that they
 are employed as such so that they may be counted as placed for our job placement records.
- Students initialing this disclosure understand that either a majority or all of this school's graduates are employed in this manner and understand what comprises this work style.

Student's Initials:	Date:		
Only initial after ye	ou have had sufficient ti	me to read and understan	d the information.

Published: January 1, 2021

Page 3 of 9



5959 Topanga Cyn Blvd. 110 Woodland Hills, CA 91367 | 818-347-9400 | www.niu-college.com

License Examination Passage Rates (includes data for the two calendar years prior to reporting)

First Available Exam Date	Date Exam Results Announced	Number of Graduates in Calendar Year	Number of Graduates Taking Exam	Number Who Passed Exam		Passage Rate
		33	33	32	1	97%
		49	49	48	1	98%

Licensure examination passage data is not available from the state agency administering the examination. We are unable to collect date from graduates.

Student's Initials:	Date:
Initial only after you have h	ad sufficient time to read and understand the information.

OR

Calendar	Number of	Number of	Number Who	Number Who	Passage
Year	Graduates in Calendar Year	Graduates Taking Exam	Passed First Available Exam Exam	Failed First Available Exam	Rate
2020	33	33	32	1	97%
2021	49	49	48	1	98%

Licensure examination passage data is not available from the state agency administering the examination. We are unable to collect date from graduates.

Student's Initials:	: Date:		
Initial only after y	ou have had sufficient tir	me to read and understand th	he information.

Published: January 1, 2021

Page 4 of 9



5959 Topanga Cyn Blvd. 110 Woodland Hills, CA 91367 | 818-347-9400 | www.niu-college.com

Salary and Wage Information (includes data for the two calendar years prior to reporting)

Annual salary and wages reported for graduates employed in the field.

Calendar Year	Graduates Available for Employment	Graduates Employed in Field	•	•	\$40,001 - \$45,000	•	No Salary Information Reported
2020	26	23	2	19	1	0	1
2021	32	28	1	22	2	0	3

A list of sources used to substantiate salary disclosures is available from the school.

Student's Initials:	Date:		
Initial only after you have	ve had sufficient tim	ne to read and unders	tand the information.
	<u>Co</u>	est of Educational I	<u>Program</u>
Total charges for the progra charges may be incurred if	•	•	\$1,950.00 Additional
Student's Initials:	Date:		

Initial only after you have had sufficient time to read and understand the information.

Federal Student Loan Debt

Most recent three	The percentage of	The average amount of	The percentage of
year cohort default	enrolled students in	federal student loan debt	graduates in 2021
rate, as reported by	2021 receiving federal	of 2021 graduates who	who took out
the United State	student loans to pay	took out federal student	federal student
Department of	for this program.	loans at this institution.	loans to pay for this
Education. ¹			program.
1.7	0	0	0

¹The percentage of students who defaulted on their federal student loans is called the Cohort Default Rate (CDR). It shows the percentage of this school's students who were more than 270 days (9 months) behind on their federal student loans within three years of when the first payment was due. This is the most recent CDR reported by the U.S. Department of Education.

Published: January 1, 2021

Page 5 of 9



5959 Topanga Cyn Blvd. 110 Woodland Hills, CA 91367 | 818-347-9400 | www.niu-college.com

Student's Initials:	Date:		
Initial only after you have h	ad sufficient time to read and un	derstand the information.	
	•	nt loans. This institution does not meet the participate in federal student aid programs.	U.S.
Student's Initials	Data		
Initial only after you have h	_Date: ad sufficient time to read and un	nderstand the information.	
	placement rates, starting salaries,	ary Education. Regardless of any information or license exam passage rates, this fact she	-
may be directed to the Bure	au for Private Postsecondary Edu	hat have not been satisfactorily answered by cation at 2535 Capitol Oaks Drive, Suite 400 370-7589 or by fax (916) 263-1897.	
Student Name - Print			
Student Signature		Date	
School Official		 Date	

Published: January 1, 2021

Page 6 of 9

NIU

NIU COLLEGE

5959 Topanga Cyn Blvd. 110 Woodland Hills, CA 91367 | 818-347-9400 | www.niu-college.com

Definitions

- "Number of Students Who Began the Program" means the number of students who began a program who were scheduled to complete the program within 100% of the published program length within the reporting calendar year and excludes all students who cancelled during the cancellation period.
- "Students Available for Graduation" is the number of students who began the program minus the number of students who have died, been incarcerated, or been called to active military duty.
- "Number of On-time Graduates" is the number of students who completed the program within 100% of the published program length within the reporting calendar year.
- "On-time Completion Rate" is the number of on-time graduates divided by the number of students available for graduation.
- "150% Graduates" is the number of students who completed the program within 150% of the program length (includes on-time graduates).
- "150% Completion Rate" is the number of students who completed the program in the reported calendar year within 150% of the published program length, including on-time graduates, divided by the number of students available for graduation.
- "Graduates Available for Employment" means the number of graduates minus the number of graduates unavailable for employment.
- "Graduates Unavailable for Employment" means the graduates who, after graduation, die, become incarcerated, are called to active military duty, are international students that leave the United States or do not have a visa allowing employment in the United States, or are continuing their education in an accredited or bureau-approved postsecondary institution.
- "Graduates Employed in the Field" means graduates who beginning within six months after a student completes the
 applicable educational program are gainfully employed, whose employment has been reported, and for whom the
 institution has documented verification of employment. For occupations for which the state requires passing an
 examination, the six months period begins after the announcement of the examination results for the first
 examination available after a student completes an applicable educational program.
- "Placement Rate Employed in the Field" is calculated by dividing the number of graduates gainfully employed in the field by the number of graduates available for employment.
- "Number of Graduates Taking Exam" is the number of graduates who took the first available exam in the reported calendar year.

Published: January 1, 2021

Page 7 of 9



5959 Topanga Cyn Blvd. 110 Woodland Hills, CA 91367 | 818-347-9400 | www.niu-college.com

- "First Available Exam Date" is the date for the first available exam after a student completed a program.
- "Passage Rate" is calculated by dividing the number of graduates who passed the exam by the number of graduates who took the reported licensing exam.
- "Number Who Passed First Available Exam" is the number of graduates who took and passed the first available licensing exam after completing the program.
- "Salary" is as reported by graduate or graduate's employer.
- "No Salary Information Reported" is the number of graduates for whom, after making reasonable attempts, the school was not able to obtain salary information.


Published: January 1, 2021

Page 8 of 9



5959 Topanga Cyn Blvd. 110 Woodland Hills, CA 91367 | 818-347-9400 | www.niu-college.com

STUDENT'S RIGHT TO CANCEL



Published: January 1, 2021

Page 9 of 9



5959 Topanga Cyn Blvd. 110 Woodland Hills, CA 91367 | 818-347-9400 | www.niu-college.com

SCHOOL PERFORMANCE FACT SHEET CALENDAR YEARS 2020 & 2021

Clinical Medical Assisting - 240 Hours

On-Time Completion Rates (Graduation Rates)

Includes data for the two calendar years prior to reporting.

Calendar Year	Number of Students Who Began the Program	Students Available for Graduation	Number of On- Time Graduates	On-Time Completion Rate
2020	39	38	38	100%
2021	51	51	51	100%

Student's Initials	: Date:	
Initial only after y	ou have had sufficient time to read and understand the inform	mation.

150% TABLE OPTIONAL \

Students Completing Within 150% of the Published Program Length

Calendar Year	Number of Students Who Began the Program	Students Available for Graduation	150% Graduates	150% Completion Rate
2020	0	0	0	0
2021	0	0	0	0
**20XX				
**20XY				

^{**}Included if the program is more than one year in length.

Student's Init	ials:	Date:
Initial only aft	ter you have ha	d sufficient time to read and understand the information.

Published: January 1, 2021

Page 1 of 9



5959 Topanga Cyn Blvd. 110 Woodland Hills, CA 91367 | 818-347-9400 | www.niu-college.com

Job Placement Rates (includes data for the two calendar years prior to reporting)

Calendar Year	Number of Students Who Began Program	Number of Graduates	Graduates Available for Employment	Graduates Employed in the Field	Placement Rate % Employed in the Field
2020	31	31	9	9	100%
2021	51	51	31	31	100%

You may obtain from the institution a list of the employment positions determined to be in the field for which a student received education and training. For more information, please contact NIU College at 818-347-9400.

Gainfully Employed Categories (includes data for the two calendar years prior to reporting)

Part-Time vs. Full-Time Employment

Calendar Year	Graduate Employed in the Field 20-29 Hours Per Week	Graduates Employed in the Field at Least 30 Hours Per Week	Total Graduates Employed in the Field
2020	1	27	28
2021	0	31	31

Single Position vs. Concurrent Aggregated Position

Calendar Year	Graduates Employed in the Field in a Single Position	Graduates Employed in the Field in Concurrent Aggregated Positions	Total Graduates Employed in the Field
2020	28	0	28
2021	31	0	31

Published: January 1, 2021

Page 2 of 9



5959 Topanga Cyn Blvd. 110 Woodland Hills, CA 91367 | 818-347-9400 | www.niu-college.com

Self-Employed / Freelance Positions

Calendar Year	Graduates Employed who are Self- Employed or Working Freelance	Total Graduates Employed in the Field
2020	0	0
2021	0	0

Institutional Employment

Calendar Year	Graduates Employed in the Field who are Employed by the Institution, an Employer Owned by the Institution, or an Employer who Shares Ownership with the Institution.	Total Graduates Employed in the Field
2020	0	0
2021	0	0

Student's Initials:	Date:
Initial only after you have ha	ad sufficient time to read and understand the information.

IF the majority of graduates from this program obtain jobs in self-employment or freelance work add:

This program may result in freelance or self-employment.

- The work available to graduates of this program is usually for freelance or self-employment.
- This type of work may not be consistent.
- The period of employment can range from one day to weeks to several months.
- Hours worked in a day or week may be more or less than the traditional 8 hour work day or 40 hour work week.
- You can expect to spend unpaid time expanding your networks, advertising, promoting your services, or honing your skills.
- Once graduates begin to work freelance or are self-employed, they will be asked to provide documentation that they
 are employed as such so that they may be counted as placed for our job placement records.
- Students initialing this disclosure understand that either a majority or all of this school's graduates are employed in this manner and understand what comprises this work style.

Student's Initials:	Date:		
Only initial after ye	ou have had sufficient ti	me to read and understan	d the information.

Published: January 1, 2021

Page 3 of 9



OR

2021

5959 Topanga Cyn Blvd. 110 Woodland Hills, CA 91367 | 818-347-9400 | www.niu-college.com

License Examination Passage Rates (includes data for the two calendar years prior to reporting)

First Available Exam Date	Date Exam Results Announced	Number of Graduates in Calendar Year	Number of Graduates Taking Exam	Number Who Passed Exam		Passage Rate
		N/A	N/A	N/A	N/A	N/A
		N/A	N/A	N/A	N/A	N/A

Licensure examination passage data is not available from the state agency administering the examination. We are unable to collect date from graduates.

Student's Initials:	Date:			
Initial only after you	ı have had sufficient	time to read and	understand	the information.

Calendar Year	Number of Graduates in Calendar Year	Number of Graduates Taking Exam	Number Who Passed First Available Exam Exam	Number Who Failed First Available Exam	Passage Rate
	ı cai		LAUIII	LAGIII	
2020	0	0	0	0	0

Licensure examination passage data is not available from the state agency administering the examination. We are unable to collect date from graduates.

Student's Initials:	Date:	
Initial only after yo	ou have had sufficient tim	e to read and understand the information.

0

Published: January 1, 2021

Page 4 of 9



5959 Topanga Cyn Blvd. 110 Woodland Hills, CA 91367 | 818-347-9400 | www.niu-college.com

Salary and Wage Information (includes data for the two calendar years prior to reporting)

Annual salary and wages reported for graduates employed in the field.

Calendar Year			-	•	\$40,001 - \$45,000	•	No Salary Information Reported
2020	11	11	0	9	0	0	2
2021	31	31	10	18	3	0	0

A list of sources used to substantiate salary disclosures is available from the school.

Student's Initials:	Date:	
Initial only after you ha	ve had sufficie	ent time to read and understand the information.
		Cost of Educational Program
Total charges for the programay be incurred if the program		s completing on-time in 2021: \$4,925.00 Additional charges pleted on-time.
Student's Initials:		ent time to read and understand the information.

Federal Student Loan Debt

Most recent three	The percentage of	The average amount of	The percentage of
year cohort default	enrolled students in	federal student loan debt	graduates in 2021
rate, as reported by	2021 receiving federal	of 2021 graduates who	who took out
the United State	student loans to pay	took out federal student	federal student
Department of	for this program.	loans at this institution.	loans to pay for this
Education. ¹			program.
1.7	0	0	0

¹The percentage of students who defaulted on their federal student loans is called the Cohort Default Rate (CDR). It shows the percentage of this school's students who were more than 270 days (9 months) behind on their federal student loans within three years of when the first payment was due. This is the most recent CDR reported by the U.S. Department of Education.

Published: January 1, 2021

Page 5 of 9

NIU COLLEGE

5959 Topanga Cyn Blvd. 110 Woodland Hills, CA 91367 | 818-347-9400 | www.niu-college.com

Student÷s Initials: Date:
Initial only after you have had sufficient time to read and understand the information.
Students at NIU COLLEGE are not eligible for federal student loans. This institution does not meet the U.S. Department of Education criteria that would allow its students to participate in federal student aid programs.
Student-s Initials: Date: Initial only after you have had sufficient time to read and understand the information.
This fact sheet is filed with the Bureau for Private Postsecondary Education. Regardless of any information you may have relating to completion rates, placement rates, starting salaries, or license exam passage rates, this fact sheet contains the information as calculated pursuant to state law.
Any questions a student may have regarding this fact sheet that have not been satisfactorily answered by the institution may be directed to the Bureau for Private Postsecondary Education at 2535 Capitol Oaks Drive, Suite 400, Sacramento, CA 95833, www.bppe.ca.gov, toll-free telephone number (888) 370-7589 or by fax (916) 263-1897.
Student Name - Print
Student Signature Date
School Official Date

Published: January 1, 2021

Page 6 of 9

NIU COLLEGE

5959 Topanga Cyn Blvd. 110 Woodland Hills, CA 91367 | 818-347-9400 | www.niu-college.com

Definitions

- "Number of Students Who Began the Program" means the number of students who began a program who were scheduled to complete the program within 100% of the published program length within the reporting calendar year and excludes all students who cancelled during the cancellation period.
- "Students Available for Graduation" is the number of students who began the program minus the number of students who have died, been incarcerated, or been called to active military duty.
- "Number of On-time Graduates" is the number of students who completed the program within 100% of the published program length within the reporting calendar year.
- "On-time Completion Rate" is the number of on-time graduates divided by the number of students available for graduation.
- "150% Graduates" is the number of students who completed the program within 150% of the program length (includes on-time graduates).
- "150% Completion Rate" is the number of students who completed the program in the reported calendar year within 150% of the published program length, including on-time graduates, divided by the number of students available for graduation.
- "Graduates Available for Employment" means the number of graduates minus the number of graduates unavailable for employment.
- "Graduates Unavailable for Employment" means the graduates who, after graduation, die, become incarcerated, are called to active military duty, are international students that leave the United States or do not have a visa allowing employment in the United States, or are continuing their education in an accredited or bureau-approved postsecondary institution.
- "Graduates Employed in the Field" means graduates who beginning within six months after a student completes the applicable educational program are gainfully employed, whose employment has been reported, and for whom the institution has documented verification of employment. For occupations for which the state requires passing an examination, the six months period begins after the announcement of the examination results for the first examination available after a student completes an applicable educational program.
- "Placement Rate Employed in the Field" is calculated by dividing the number of graduates gainfully employed in the field by the number of graduates available for employment.
- "Number of Graduates Taking Exam" is the number of graduates who took the first available exam in the reported calendar year.

Published: January 1, 2021

Page 7 of 9



5959 Topanga Cyn Blvd. 110 Woodland Hills, CA 91367 | 818-347-9400 | www.niu-college.com

- "First Available Exam Date" is the date for the first available exam after a student completed a program.
- "Passage Rate" is calculated by dividing the number of graduates who passed the exam by the number of graduates who took the reported licensing exam.
- "Number Who Passed First Available Exam" is the number of graduates who took and passed the first available licensing exam after completing the program.
- "Salary" is as reported by graduate or graduate's employer.
- "No Salary Information Reported" is the number of graduates for whom, after making reasonable attempts, the school was not able to obtain salary information.


Published: January 1, 2021

Page 8 of 9



5959 Topanga Cyn Blvd. 110 Woodland Hills, CA 91367 | 818-347-9400 | www.niu-college.com

STUDENT'S RIGHT TO CANCEL



Published: January 1, 2021

Page 9 of 9



5959 Topanga Cyn Blvd. 110 Woodland Hills, CA 91367 | 818-347-9400 | www.niu-college.com

SCHOOL PERFORMANCE FACT SHEET CALENDAR YEARS 2020 & 2021

Home Health Aide - 40 Hours

On-Time Completion Rates (Graduation Rates)

Includes data for the two calendar years prior to reporting.

Calendar Year	Number of Students Who Began the Program	Students Available for Graduation	Number of On- Time Graduates	On-Time Completion Rate
2020	4	4	4	100%
2021	3	3	3	100%

Student's Initials	: Date:	
Initial only after y	ou have had sufficient tin	ne to read and understand the information.

150% TABLE OPTIONAL \

Students Completing Within 150% of the Published Program Length

Calendar Year	Number of Students Who Began the	Students Available for	150% Graduates	150% Completion Rate
	Program	Graduation		
2020	0	0	0	0
2021	0	0	0	0
**20XX				
**20XY				

^{**}Included if the program is more than one year in length.

Student's Initials	:: Date:	
Initial only after y	ou have had sufficient time	e to read and understand the information

Published: January 1, 2021

Page 1 of 9



5959 Topanga Cyn Blvd. 110 Woodland Hills, CA 91367 | 818-347-9400 | www.niu-college.com

Job Placement Rates (includes data for the two calendar years prior to reporting)

	lendar Year	Number of Students Who Began Program	Number of Graduates	Graduates Available for Employment	Graduates Employed in the Field	Placement Rate % Employed in the Field
2	2020	4	4	4	3	75%
2	2021	3	3	3	3	100%

You may obtain from the institution a list of the employment positions determined to be in the field for which a student received education and training. For more information, please contact NIU College at 818-347-9400.

Gainfully Employed Categories (includes data for the two calendar years prior to reporting)

Part-Time vs. Full-Time Employment

Calendar Year	Graduate Employed in the Field 20-29 Hours Per Week	Graduates Employed in the Field at Least 30 Hours Per Week	Total Graduates Employed in the Field
2020	0	3	3
2021	0	3	3

Single Position vs. Concurrent Aggregated Position

Calendar Year	Graduates Employed in the Field in a Single Position	Graduates Employed in the Field in Concurrent Aggregated Positions	Total Graduates Employed in the Field
2020	3	0	3
2021	3	0	3

Published: January 1, 2021

Page 2 of 9



5959 Topanga Cyn Blvd. 110 Woodland Hills, CA 91367 | 818-347-9400 | www.niu-college.com

Self-Employed / Freelance Positions

Calendar Year	Graduates Employed who are Self- Employed or Working Freelance	Total Graduates Employed in the Field
2020	0	0
2021	0	0

Institutional Employment

Calendar Year	Graduates Employed in the Field who are Employed by the Institution, an Employer Owned by the Institution, or an Employer who Shares Ownership with the Institution.	Total Graduates Employed in the Field
2020	0	0
2021	0	0

Student's Initials:	Date:
Initial only after you have ha	ad sufficient time to read and understand the information.

IF the majority of graduates from this program obtain jobs in self-employment or freelance work add:

This program may result in freelance or self-employment.

- The work available to graduates of this program is usually for freelance or self-employment.
- This type of work may not be consistent.
- The period of employment can range from one day to weeks to several months.
- Hours worked in a day or week may be more or less than the traditional 8 hour work day or 40 hour work week.
- You can expect to spend unpaid time expanding your networks, advertising, promoting your services, or honing your skills.
- Once graduates begin to work freelance or are self-employed, they will be asked to provide documentation that they
 are employed as such so that they may be counted as placed for our job placement records.
- Students initialing this disclosure understand that either a majority or all of this school's graduates are employed in this manner and understand what comprises this work style.

Student's Initials:	Date:		
Only initial after ye	ou have had sufficient ti	me to read and understan	d the information.

Published: January 1, 2021

Page 3 of 9



OR

2021

5959 Topanga Cyn Blvd. 110 Woodland Hills, CA 91367 | 818-347-9400 | www.niu-college.com

License Examination Passage Rates (includes data for the two calendar years prior to reporting)

First Available Exam Date	Date Exam Results Announced	Number of Graduates in Calendar Year	Number of Graduates Taking Exam	Number Who Passed Exam		Passage Rate
		N/A	N/A	N/A	N/A	N/A
		N/A	N/A	N/A	N/A	N/A

Licensure examination passage data is not available from the state agency administering the examination. We are unable to collect date from graduates.

Student's Initials:	Date:			
Initial only after you	ı have had sufficient	time to read and	understand	the information.

Calendar Year	Number of Graduates in Calendar Year	Number of Graduates Taking Exam	Number Who Passed First Available Exam Exam	Number Who Failed First Available Exam	Passage Rate
	ı cai		LAUIII	LAGIII	
2020	0	0	0	0	0

Licensure examination passage data is not available from the state agency administering the examination. We are unable to collect date from graduates.

Student's Initials:	Date:	
Initial only after yo	ou have had sufficient tim	e to read and understand the information.

0

Published: January 1, 2021

Page 4 of 9



5959 Topanga Cyn Blvd. 110 Woodland Hills, CA 91367 | 818-347-9400 | www.niu-college.com

Salary and Wage Information (includes data for the two calendar years prior to reporting)

Annual salary and wages reported for graduates employed in the field.

Calendar Year	Graduates Available for Employment	Graduates Employed in Field	\$20,001 - \$25,000	•	•	•	No Salary Information Reported
2020	3	3	0	2	1	0	0
2021	3	3	0	3	0	0	0

A list of sources used to substantiate salary disclosures is available from the school.

Student's Initials:	Date:	
Initial only after you ha	ve had sufficie	nt time to read and understand the information.
		Cost of Educational Program
Total charges for the progr		completing on-time in 2021: \$600.00 Additional charges pleted on-time.
Student's Initials:		ent time to read and understand the information.

Federal Student Loan Debt

Most recent three	The percentage of	The average amount of	The percentage of
year cohort default	enrolled students in	federal student loan debt	graduates in 2021
rate, as reported by	2021 receiving federal	of 2021 graduates who	who took out
the United State	student loans to pay	took out federal student	federal student
Department of	for this program.	loans at this institution.	loans to pay for this
Education. ¹			program.
1.7	0	0	0

¹The percentage of students who defaulted on their federal student loans is called the Cohort Default Rate (CDR). It shows the percentage of this school's students who were more than 270 days (9 months) behind on their federal student loans within three years of when the first payment was due. This is the most recent CDR reported by the U.S. Department of Education.

Published: January 1, 2021

Page 5 of 9

NIU COLLEGE

5959 Topanga Cyn Blvd. 110 Woodland Hills, CA 91367 | 818-347-9400 | www.niu-college.com

Student÷s Initials: Date:
Initial only after you have had sufficient time to read and understand the information.
Students at NIU COLLEGE are not eligible for federal student loans. This institution does not meet the U.S. Department of Education criteria that would allow its students to participate in federal student aid programs.
Student-s Initials: Date: Initial only after you have had sufficient time to read and understand the information.
This fact sheet is filed with the Bureau for Private Postsecondary Education. Regardless of any information you may have relating to completion rates, placement rates, starting salaries, or license exam passage rates, this fact sheet contains the information as calculated pursuant to state law.
Any questions a student may have regarding this fact sheet that have not been satisfactorily answered by the institution may be directed to the Bureau for Private Postsecondary Education at 2535 Capitol Oaks Drive, Suite 400, Sacramento, CA 95833, www.bppe.ca.gov, toll-free telephone number (888) 370-7589 or by fax (916) 263-1897.
Student Name - Print
Student Signature Date
School Official Date

Published: January 1, 2021

Page 6 of 9

NIU COLLEGE

5959 Topanga Cyn Blvd. 110 Woodland Hills, CA 91367 | 818-347-9400 | www.niu-college.com

Definitions

- "Number of Students Who Began the Program" means the number of students who began a program who were scheduled to complete the program within 100% of the published program length within the reporting calendar year and excludes all students who cancelled during the cancellation period.
- "Students Available for Graduation" is the number of students who began the program minus the number of students who have died, been incarcerated, or been called to active military duty.
- "Number of On-time Graduates" is the number of students who completed the program within 100% of the published program length within the reporting calendar year.
- "On-time Completion Rate" is the number of on-time graduates divided by the number of students available for graduation.
- "150% Graduates" is the number of students who completed the program within 150% of the program length (includes on-time graduates).
- "150% Completion Rate" is the number of students who completed the program in the reported calendar year within 150% of the published program length, including on-time graduates, divided by the number of students available for graduation.
- "Graduates Available for Employment" means the number of graduates minus the number of graduates unavailable for employment.
- "Graduates Unavailable for Employment" means the graduates who, after graduation, die, become incarcerated, are called to active military duty, are international students that leave the United States or do not have a visa allowing employment in the United States, or are continuing their education in an accredited or bureau-approved postsecondary institution.
- "Graduates Employed in the Field" means graduates who beginning within six months after a student completes the
 applicable educational program are gainfully employed, whose employment has been reported, and for whom the
 institution has documented verification of employment. For occupations for which the state requires passing an
 examination, the six months period begins after the announcement of the examination results for the first
 examination available after a student completes an applicable educational program.
- "Placement Rate Employed in the Field" is calculated by dividing the number of graduates gainfully employed in the field by the number of graduates available for employment.
- "Number of Graduates Taking Exam" is the number of graduates who took the first available exam in the reported calendar year.

Published: January 1, 2021

Page 7 of 9



5959 Topanga Cyn Blvd. 110 Woodland Hills, CA 91367 | 818-347-9400 | www.niu-college.com

- "First Available Exam Date" is the date for the first available exam after a student completed a program.
- "Passage Rate" is calculated by dividing the number of graduates who passed the exam by the number of graduates who took the reported licensing exam.
- "Number Who Passed First Available Exam" is the number of graduates who took and passed the first available licensing exam after completing the program.
- "Salary" is as reported by graduate or graduate's employer.
- "No Salary Information Reported" is the number of graduates for whom, after making reasonable attempts, the school was not able to obtain salary information.


Published: January 1, 2021

Page 8 of 9



5959 Topanga Cyn Blvd. 110 Woodland Hills, CA 91367 | 818-347-9400 | www.niu-college.com

STUDENT'S RIGHT TO CANCEL



Published: January 1, 2021

Page 9 of 9



5959 Topanga Cyn Blvd. 110 Woodland Hills, CA 91367 | 818-347-9400 | www.niu-college.com

SCHOOL PERFORMANCE FACT SHEET CALENDAR YEARS 2020 & 2021

HR Assistant - 99 Hours

On-Time Completion Rates (Graduation Rates)

Includes data for the two calendar years prior to reporting.

Calendar Year	Number of Students Who Began the Program	Students Available for Graduation	Number of On- Time Graduates	On-Time Completion Rate
2020	0	0	0	0
2021	0	0	0	0

Student's Initials	: Date:	
Initial only after y	ou have had sufficient tin	ne to read and understand the information.

150% TABLE OPTIONAL \

Students Completing Within 150% of the Published Program Length

Calendar Year	Number of Students Who Began the	Students Available for	150% Graduates	150% Completion Rate
	Program	Graduation		
2020	0	0	0	0
2021	0	0	0	0
**20XX				
**20XY				

^{**}Included if the program is more than one year in length.

Student's Initials	s: Date:		
Initial only after	you have had sufficient ti	ime to read and understand the informat	tion.

Published: January 1, 2021

Page 1 of 9



5959 Topanga Cyn Blvd. 110 Woodland Hills, CA 91367 | 818-347-9400 | www.niu-college.com

Job Placement Rates (includes data for the two calendar years prior to reporting)

Calendar	Number of	Number of	Graduates	Graduates	Placement Rate %
Year	Students	Graduates	Available for	Employed in the	Employed in the
	Who		Employment	Field	Field
	Began				
	Program				
2020	0	0	0	0	0
2021	0	0	0	0	0

You may obtain from the institution a list of the employment positions determined to be in the field for which a student received education and training. For more information, please contact NIU College at 818-347-9400.

Gainfully Employed Categories (includes data for the two calendar years prior to reporting)

Part-Time vs. Full-Time Employment

Calendar Year	Graduate Employed in the Field 20-29 Hours Per Week	Graduates Employed in the Field at Least 30 Hours Per Week	Total Graduates Employed in the Field
2020	0	0	0
2021	0	0	0

Single Position vs. Concurrent Aggregated Position

Calendar Year	Graduates Employed in the Field in a Single Position	Graduates Employed in the Field in Concurrent Aggregated Positions	Total Graduates Employed in the Field
2020	0	0	0
2021	0	0	0

Published: January 1, 2021

Page 2 of 9



5959 Topanga Cyn Blvd. 110 Woodland Hills, CA 91367 | 818-347-9400 | www.niu-college.com

Self-Employed / Freelance Positions

Calendar Year	Graduates Employed who are Self- Employed or Working Freelance	Total Graduates Employed in the Field
2020	0	0
2021	0	0

Institutional Employment

Calendar Year	Graduates Employed in the Field who are Employed by the Institution, an Employer Owned by the Institution, or an Employer who Shares Ownership with the Institution.	Total Graduates Employed in the Field
2020	0	0
2021	0	0

Student's Initials:	Date:
Initial only after you have ha	ad sufficient time to read and understand the information.

IF the majority of graduates from this program obtain jobs in self-employment or freelance work add:

This program may result in freelance or self-employment.

- The work available to graduates of this program is usually for freelance or self-employment.
- This type of work may not be consistent.
- The period of employment can range from one day to weeks to several months.
- Hours worked in a day or week may be more or less than the traditional 8 hour work day or 40 hour work week.
- You can expect to spend unpaid time expanding your networks, advertising, promoting your services, or honing your skills.
- Once graduates begin to work freelance or are self-employed, they will be asked to provide documentation that they
 are employed as such so that they may be counted as placed for our job placement records.
- Students initialing this disclosure understand that either a majority or all of this school's graduates are employed in this manner and understand what comprises this work style.

Student's Initials:	Date:		
Only initial after ye	ou have had sufficient ti	me to read and understan	d the information.

Published: January 1, 2021

Page 3 of 9



OR

2021

5959 Topanga Cyn Blvd. 110 Woodland Hills, CA 91367 | 818-347-9400 | www.niu-college.com

License Examination Passage Rates (includes data for the two calendar years prior to reporting)

First Available Exam Date	Date Exam Results Announced	Number of Graduates in Calendar Year	Number of Graduates Taking Exam	Number Who Passed Exam		Passage Rate
		N/A	N/A	N/A	N/A	N/A
		N/A	N/A	N/A	N/A	N/A

Licensure examination passage data is not available from the state agency administering the examination. We are unable to collect date from graduates.

Student's Initials:	Date:			
Initial only after you	ı have had sufficient	time to read and	understand	the information.

Calendar Year	Number of Graduates in Calendar Year	Number of Graduates Taking Exam	Number Who Passed First Available Exam Exam	Number Who Failed First Available Exam	Passage Rate
	ı cai		LAUIII	LAGIII	
2020	0	0	0	0	0

Licensure examination passage data is not available from the state agency administering the examination. We are unable to collect date from graduates.

Student's Initials:	Date:	
Initial only after yo	ou have had sufficient tim	e to read and understand the information.

0

Published: January 1, 2021

Page 4 of 9



5959 Topanga Cyn Blvd. 110 Woodland Hills, CA 91367 | 818-347-9400 | www.niu-college.com

Salary and Wage Information (includes data for the two calendar years prior to reporting)

Annual salary and wages reported for graduates employed in the field.

Calendar Year	Graduates Available for Employment	Graduates Employed in Field	\$20,001 - \$25,000	•	•	•	No Salary Information Reported
2020	0	0	0	0	0	0	0
2021	0	0	0	0	0	0	0

A list of sources used to substantiate salary disclosures is available from the school.

Student's Initials:	Date:		
Initial only after you have	ve had sufficient time	e to read and understand the info	rmation.
	Cos	st of Educational Program	
Total charges for the progra charges may be incurred if		leting on-time in 2021: \$1,750.00 Ampleted on-time.	dditional
Student's Initials:		e to read and understand the info	rmation.

Federal Student Loan Debt

Most recent three	The percentage of	The average amount of	The percentage of
year cohort default	enrolled students in	federal student loan debt	graduates in 2021
rate, as reported by	2021 receiving federal	of 2021 graduates who	who took out
the United State	student loans to pay	took out federal student	federal student
Department of	for this program.	loans at this institution.	loans to pay for this
Education. ¹			program.
1.7	0	0	0

¹The percentage of students who defaulted on their federal student loans is called the Cohort Default Rate (CDR). It shows the percentage of this school's students who were more than 270 days (9 months) behind on their federal student loans within three years of when the first payment was due. This is the most recent CDR reported by the U.S. Department of Education.

Published: January 1, 2021

Page 5 of 9

NIU COLLEGE

5959 Topanga Cyn Blvd. 110 Woodland Hills, CA 91367 | 818-347-9400 | www.niu-college.com

Student÷s Initials: Date:
Initial only after you have had sufficient time to read and understand the information.
Students at NIU COLLEGE are not eligible for federal student loans. This institution does not meet the U.S. Department of Education criteria that would allow its students to participate in federal student aid programs.
Student-s Initials: Date: Initial only after you have had sufficient time to read and understand the information.
This fact sheet is filed with the Bureau for Private Postsecondary Education. Regardless of any information you may have relating to completion rates, placement rates, starting salaries, or license exam passage rates, this fact sheet contains the information as calculated pursuant to state law.
Any questions a student may have regarding this fact sheet that have not been satisfactorily answered by the institution may be directed to the Bureau for Private Postsecondary Education at 2535 Capitol Oaks Drive, Suite 400, Sacramento, CA 95833, www.bppe.ca.gov, toll-free telephone number (888) 370-7589 or by fax (916) 263-1897.
Student Name - Print
Student Signature Date
School Official Date

Published: January 1, 2021

Page 6 of 9

NIU COLLEGE

5959 Topanga Cyn Blvd. 110 Woodland Hills, CA 91367 | 818-347-9400 | www.niu-college.com

Definitions

- "Number of Students Who Began the Program" means the number of students who began a program who were scheduled to complete the program within 100% of the published program length within the reporting calendar year and excludes all students who cancelled during the cancellation period.
- "Students Available for Graduation" is the number of students who began the program minus the number of students who have died, been incarcerated, or been called to active military duty.
- "Number of On-time Graduates" is the number of students who completed the program within 100% of the published program length within the reporting calendar year.
- "On-time Completion Rate" is the number of on-time graduates divided by the number of students available for graduation.
- "150% Graduates" is the number of students who completed the program within 150% of the program length (includes on-time graduates).
- "150% Completion Rate" is the number of students who completed the program in the reported calendar year within 150% of the published program length, including on-time graduates, divided by the number of students available for graduation.
- "Graduates Available for Employment" means the number of graduates minus the number of graduates unavailable for employment.
- "Graduates Unavailable for Employment" means the graduates who, after graduation, die, become incarcerated, are called to active military duty, are international students that leave the United States or do not have a visa allowing employment in the United States, or are continuing their education in an accredited or bureau-approved postsecondary institution.
- "Graduates Employed in the Field" means graduates who beginning within six months after a student completes the
 applicable educational program are gainfully employed, whose employment has been reported, and for whom the
 institution has documented verification of employment. For occupations for which the state requires passing an
 examination, the six months period begins after the announcement of the examination results for the first
 examination available after a student completes an applicable educational program.
- "Placement Rate Employed in the Field" is calculated by dividing the number of graduates gainfully employed in the field by the number of graduates available for employment.
- "Number of Graduates Taking Exam" is the number of graduates who took the first available exam in the reported calendar year.

Published: January 1, 2021

Page 7 of 9



5959 Topanga Cyn Blvd. 110 Woodland Hills, CA 91367 | 818-347-9400 | www.niu-college.com

- "First Available Exam Date" is the date for the first available exam after a student completed a program.
- "Passage Rate" is calculated by dividing the number of graduates who passed the exam by the number of graduates who took the reported licensing exam.
- "Number Who Passed First Available Exam" is the number of graduates who took and passed the first available licensing exam after completing the program.
- "Salary" is as reported by graduate or graduate's employer.
- "No Salary Information Reported" is the number of graduates for whom, after making reasonable attempts, the school was not able to obtain salary information.


Published: January 1, 2021

Page 8 of 9



5959 Topanga Cyn Blvd. 110 Woodland Hills, CA 91367 | 818-347-9400 | www.niu-college.com

STUDENT'S RIGHT TO CANCEL



Published: January 1, 2021

Page 9 of 9



5959 Topanga Cyn Blvd. 110 Woodland Hills, CA 91367 | 818-347-9400 | www.niu-college.com

SCHOOL PERFORMANCE FACT SHEET CALENDAR YEARS 2020 & 2021

HVAC and Refrigeration - 800 Hours

On-Time Completion Rates (Graduation Rates)

Includes data for the two calendar years prior to reporting.

Calendar Year	Number of Students Who Began the Program	Students Available for Graduation	Number of On- Time Graduates	On-Time Completion Rate
2020	0	0	0	0
2021	0	0	0	0

Student's Initials:	Date:
Initial only after you have ha	ad sufficient time to read and understand the information.

150% TABLE OPTIONAL \

Students Completing Within 150% of the Published Program Length

Calendar	Number of Students	Students	150%	150%
Year	Who Began the	Available for	Graduates	Completion Rate
	Program	Graduation		
2020	0	0	0	0
2021	0	0	0	0
**20XX				
**20XY				

^{**}Included if the program is more than one year in length.

Student's Initials	: Date:	
Initial only after y	ou have had sufficient time to	read and understand the information.

Published: January 1, 2021

Page 1 of 9



5959 Topanga Cyn Blvd. 110 Woodland Hills, CA 91367 | 818-347-9400 | www.niu-college.com

Job Placement Rates (includes data for the two calendar years prior to reporting)

Calendar	Number of	Number of	Graduates	Graduates	Placement Rate %
Year	Students	Graduates	Available for	Employed in the	Employed in the
	Who		Employment	Field	Field
	Began				
	Program				
2020	0	0	0	0	0
2021	0	0	0	0	0

You may obtain from the institution a list of the employment positions determined to be in the field for which a student received education and training. For more information, please contact NIU College at 818-347-9400.

Gainfully Employed Categories (includes data for the two calendar years prior to reporting)

Part-Time vs. Full-Time Employment

Calendar Year	Graduate Employed in the Field 20-29 Hours Per Week	Graduates Employed in the Field at Least 30 Hours Per Week	Total Graduates Employed in the Field
2020	0	0	0
2021	0	0	0

Single Position vs. Concurrent Aggregated Position

Calendar Year	Graduates Employed in the Field in a Single Position	Graduates Employed in the Field in Concurrent Aggregated Positions	Total Graduates Employed in the Field
2020	0	0	0
2021	0	0	0

Published: January 1, 2021

Page 2 of 9



5959 Topanga Cyn Blvd. 110 Woodland Hills, CA 91367 | 818-347-9400 | www.niu-college.com

Self-Employed / Freelance Positions

Calendar Year	Graduates Employed who are Self- Employed or Working Freelance	Total Graduates Employed in the Field
2020	0	0
2021	0	0

Institutional Employment

Calendar Year	Graduates Employed in the Field who are Employed by the Institution, an Employer Owned by the Institution, or an Employer who Shares Ownership with the Institution.	Total Graduates Employed in the Field
2020	0	0
2021	0	0

Student's Initials:	Date:
Initial only after you have ha	ad sufficient time to read and understand the information.

IF the majority of graduates from this program obtain jobs in self-employment or freelance work add:

This program may result in freelance or self-employment.

- The work available to graduates of this program is usually for freelance or self-employment.
- This type of work may not be consistent.
- The period of employment can range from one day to weeks to several months.
- Hours worked in a day or week may be more or less than the traditional 8 hour work day or 40 hour work week.
- You can expect to spend unpaid time expanding your networks, advertising, promoting your services, or honing your skills.
- Once graduates begin to work freelance or are self-employed, they will be asked to provide documentation that they
 are employed as such so that they may be counted as placed for our job placement records.
- Students initialing this disclosure understand that either a majority or all of this school's graduates are employed in this manner and understand what comprises this work style.

Student's Initials:	Date:		
Only initial after ye	ou have had sufficient ti	me to read and understan	d the information.

Published: January 1, 2021

Page 3 of 9



OR

2021

5959 Topanga Cyn Blvd. 110 Woodland Hills, CA 91367 | 818-347-9400 | www.niu-college.com

License Examination Passage Rates (includes data for the two calendar years prior to reporting)

First Available Exam Date	Date Exam Results Announced	Number of Graduates in Calendar Year	Number of Graduates Taking Exam	Number Who Passed Exam		Passage Rate
		N/A	N/A	N/A	N/A	N/A
		N/A	N/A	N/A	N/A	N/A

Licensure examination passage data is not available from the state agency administering the examination. We are unable to collect date from graduates.

Student's Initials:	Date:			
Initial only after you	ı have had sufficient	time to read and	understand	the information.

Calendar Year	Number of Graduates in Calendar Year	Number of Graduates Taking Exam	Number Who Passed First Available Exam Exam	Number Who Failed First Available Exam	Passage Rate
	ı cai		LAUIII	LAGIII	
2020	0	0	0	0	0

Licensure examination passage data is not available from the state agency administering the examination. We are unable to collect date from graduates.

Student's Initials:	Date:	
Initial only after yo	ou have had sufficient tim	e to read and understand the information.

0

Published: January 1, 2021

Page 4 of 9



5959 Topanga Cyn Blvd. 110 Woodland Hills, CA 91367 | 818-347-9400 | www.niu-college.com

Salary and Wage Information (includes data for the two calendar years prior to reporting)

Annual salary and wages reported for graduates employed in the field.

Calendar Year	Graduates Available for Employment	Graduates Employed in Field	•	•	\$40,001 - \$45,000	•	No Salary Information Reported
2020	0	0	0	0	0	0	0
2021	0	0	0	0	0	0	0

A list of sources used to substantiate salary disclosures is available from the school.

Student's Initials:	Date:	
Initial only after you ha	ve had sufficie	nt time to read and understand the information.
		Cost of Educational Program
Total charges for the progracharges may be incurred if		completing on-time in 2021: \$17,575.00 Additional not completed on-time.
Student's Initials:		 nt time to read and understand the information.

Federal Student Loan Debt

	Most recent three	The percentage of	The average amount of	The percentage of
У	ear cohort default	enrolled students in	federal student loan debt	graduates in 2021
r	ate, as reported by	2021 receiving federal	of 2021 graduates who	who took out
	the United State	student loans to pay	took out federal student	federal student
	Department of	for this program.	loans at this institution.	loans to pay for this
	Education. ¹			program.
	1.7	0	0	0

¹The percentage of students who defaulted on their federal student loans is called the Cohort Default Rate (CDR). It shows the percentage of this school's students who were more than 270 days (9 months) behind on their federal student loans within three years of when the first payment was due. This is the most recent CDR reported by the U.S. Department of Education.

Published: January 1, 2021

Page 5 of 9

NIU COLLEGE

5959 Topanga Cyn Blvd. 110 Woodland Hills, CA 91367 | 818-347-9400 | www.niu-college.com

Student+s Initials: Date:	
Initial only after you have had sufficient time to re	ead and understand the information.
•	deral student loans. This institution does not meet the U.S. students to participate in federal student aid programs.
Student+s Initials: Date: Date: Initial only after you have had sufficient time to re	ead and understand the information.
	ostsecondary Education. Regardless of any information you may have ng salaries, or license exam passage rates, this fact sheet contains the
	act sheet that have not been satisfactorily answered by the institution ondary Education at 2535 Capitol Oaks Drive, Suite 400, Sacramento, mber (888) 370-7589 or by fax (916) 263-1897.
Student Name - Print	
Student Signature	Date
School Official	 Date

Published: January 1, 2021

Page 6 of 9

NIU COLLEGE

5959 Topanga Cyn Blvd. 110 Woodland Hills, CA 91367 | 818-347-9400 | www.niu-college.com

Definitions

- "Number of Students Who Began the Program" means the number of students who began a program who were scheduled to complete the program within 100% of the published program length within the reporting calendar year and excludes all students who cancelled during the cancellation period.
- "Students Available for Graduation" is the number of students who began the program minus the number of students who have died, been incarcerated, or been called to active military duty.
- "Number of On-time Graduates" is the number of students who completed the program within 100% of the published program length within the reporting calendar year.
- "On-time Completion Rate" is the number of on-time graduates divided by the number of students available for graduation.
- "150% Graduates" is the number of students who completed the program within 150% of the program length (includes on-time graduates).
- "150% Completion Rate" is the number of students who completed the program in the reported calendar year within 150% of the published program length, including on-time graduates, divided by the number of students available for graduation.
- "Graduates Available for Employment" means the number of graduates minus the number of graduates unavailable for employment.
- "Graduates Unavailable for Employment" means the graduates who, after graduation, die, become incarcerated, are called to active military duty, are international students that leave the United States or do not have a visa allowing employment in the United States, or are continuing their education in an accredited or bureau-approved postsecondary institution.
- "Graduates Employed in the Field" means graduates who beginning within six months after a student completes the
 applicable educational program are gainfully employed, whose employment has been reported, and for whom the
 institution has documented verification of employment. For occupations for which the state requires passing an
 examination, the six months period begins after the announcement of the examination results for the first
 examination available after a student completes an applicable educational program.
- "Placement Rate Employed in the Field" is calculated by dividing the number of graduates gainfully employed in the field by the number of graduates available for employment.
- "Number of Graduates Taking Exam" is the number of graduates who took the first available exam in the reported calendar year.

Published: January 1, 2021

Page 7 of 9



5959 Topanga Cyn Blvd. 110 Woodland Hills, CA 91367 | 818-347-9400 | www.niu-college.com

- "First Available Exam Date" is the date for the first available exam after a student completed a program.
- "Passage Rate" is calculated by dividing the number of graduates who passed the exam by the number of graduates who took the reported licensing exam.
- "Number Who Passed First Available Exam" is the number of graduates who took and passed the first available licensing exam after completing the program.
- "Salary" is as reported by graduate or graduate's employer.
- "No Salary Information Reported" is the number of graduates for whom, after making reasonable attempts, the school was not able to obtain salary information.


Published: January 1, 2021

Page 8 of 9



5959 Topanga Cyn Blvd. 110 Woodland Hills, CA 91367 | 818-347-9400 | www.niu-college.com

STUDENT'S RIGHT TO CANCEL



Published: January 1, 2021

Page 9 of 9



5959 Topanga Cyn Blvd. 110 Woodland Hills, CA 91367 | 818-347-9400 | www.niu-college.com

SCHOOL PERFORMANCE FACT SHEET CALENDAR YEARS 2020 & 2021

HVAC Technician - 150 Hours

On-Time Completion Rates (Graduation Rates)

Includes data for the two calendar years prior to reporting.

Calendar Year	Number of Students Who Began the Program	Students Available for Graduation	Number of On- Time Graduates	On-Time Completion Rate
2020	0	0	0	0
2021	0	0	0	0

Student's Initials:	
Initial only after you have h	ad sufficient time to read and understand the information.

150% TABLE OPTIONAL \

Students Completing Within 150% of the Published Program Length

Calendar Year	Number of Students Who Began the Program	Students Available for Graduation	150% Graduates	150% Completion Rate
2020	0	0	0	0
2021	0	0	0	0
**20XX				
**20XY				

^{**}Included if the program is more than one year in length.

Student's Initials	s: Date:	
Initial only after v	you have had sufficient ti	ime to read and understand the information

Published: January 1, 2021

Page 1 of 9



5959 Topanga Cyn Blvd. 110 Woodland Hills, CA 91367 | 818-347-9400 | www.niu-college.com

Job Placement Rates (includes data for the two calendar years prior to reporting)

Calendar	Number of	Number of	Graduates	Graduates	Placement Rate %
Year	Students	Graduates	Available for	Employed in the	Employed in the
	Who		Employment	Field	Field
	Began				
	Program				
2020	0	0	0	0	0
2021	0	0	0	0	0

You may obtain from the institution a list of the employment positions determined to be in the field for which a student received education and training. For more information, please contact NIU College at 818-347-9400.

Gainfully Employed Categories (includes data for the two calendar years prior to reporting)

Part-Time vs. Full-Time Employment

Calendar Year	Graduate Employed in the Field 20-29 Hours Per Week	Graduates Employed in the Field at Least 30 Hours Per Week	Total Graduates Employed in the Field
2020	0	0	0
2021	0	0	0

Single Position vs. Concurrent Aggregated Position

Calendar Year	Graduates Employed in the Field in a Single Position	Graduates Employed in the Field in Concurrent Aggregated Positions	Total Graduates Employed in the Field
2020	0	0	0
2021	0	0	0

Published: January 1, 2021

Page 2 of 9



5959 Topanga Cyn Blvd. 110 Woodland Hills, CA 91367 | 818-347-9400 | www.niu-college.com

Self-Employed / Freelance Positions

Calendar Year	Graduates Employed who are Self- Employed or Working Freelance	Total Graduates Employed in the Field
2020	0	0
2021	0	0

Institutional Employment

Calendar Year	Graduates Employed in the Field who are Employed by the Institution, an Employer Owned by the Institution, or an Employer who Shares Ownership with the Institution.	Total Graduates Employed in the Field
2020	0	0
2021	0	0

Student's Initials:	Date:
Initial only after you have ha	ad sufficient time to read and understand the information.

IF the majority of graduates from this program obtain jobs in self-employment or freelance work add:

This program may result in freelance or self-employment.

- The work available to graduates of this program is usually for freelance or self-employment.
- This type of work may not be consistent.
- The period of employment can range from one day to weeks to several months.
- Hours worked in a day or week may be more or less than the traditional 8 hour work day or 40 hour work week.
- You can expect to spend unpaid time expanding your networks, advertising, promoting your services, or honing your skills.
- Once graduates begin to work freelance or are self-employed, they will be asked to provide documentation that they
 are employed as such so that they may be counted as placed for our job placement records.
- Students initialing this disclosure understand that either a majority or all of this school's graduates are employed in this manner and understand what comprises this work style.

Student's Initials:	Date:		
Only initial after ye	ou have had sufficient ti	me to read and understan	d the information.

Published: January 1, 2021

Page 3 of 9



OR

2021

5959 Topanga Cyn Blvd. 110 Woodland Hills, CA 91367 | 818-347-9400 | www.niu-college.com

License Examination Passage Rates (includes data for the two calendar years prior to reporting)

First Available Exam Date	Date Exam Results Announced	Number of Graduates in Calendar Year	Number of Graduates Taking Exam	Number Who Passed Exam		Passage Rate
		N/A	N/A	N/A	N/A	N/A
		N/A	N/A	N/A	N/A	N/A

Licensure examination passage data is not available from the state agency administering the examination. We are unable to collect date from graduates.

Student's Initials:	Date:			
Initial only after you	ı have had sufficient	time to read and	understand	the information.

Calendar Year	Number of Graduates in Calendar Year	Number of Graduates Taking Exam	Number Who Passed First Available Exam Exam	Number Who Failed First Available Exam	Passage Rate
	ı cai		LAUIII	LAGIII	
2020	0	0	0	0	0

Licensure examination passage data is not available from the state agency administering the examination. We are unable to collect date from graduates.

Student's Initials:	Date:	
Initial only after yo	ou have had sufficient tim	e to read and understand the information.

0

Published: January 1, 2021

Page 4 of 9



5959 Topanga Cyn Blvd. 110 Woodland Hills, CA 91367 | 818-347-9400 | www.niu-college.com

Salary and Wage Information (includes data for the two calendar years prior to reporting)

Annual salary and wages reported for graduates employed in the field.

Calendar	Graduates	Graduates	\$20,001	\$35,001	\$40,001	\$45,001	No Salary
Year	Available for	Employed in	-	-	-	-	Information
	Employment	Field	\$25,000	\$40,000	\$45,000	\$50,000	Reported
2020	0	0	0	0	0	0	0
2021	0	0	0	0	0	0	0

A list of sources used to substantiate salary disclosures is available from the school.

Student's Initials:	Date:		
Initial only after you ha	ave had sufficien	t time to read and unders	stand the information.
		Cost of Educational	<u>Program</u>
Total charges for the programmed in the charges may be incurred in the charges may be incurre		completing on-time in 2021: ot completed on-time.	\$9,994.00 Additional
Student's Initials:		t time to read and unders	tand the information

Federal Student Loan Debt

Most recent t	hree	The percentage of	The average amount of	The percentage of
year cohort de	efault	enrolled students in	federal student loan debt	graduates in 2021
rate, as report	ed by	2021 receiving federal	of 2021 graduates who	who took out
the United S	tate	student loans to pay	took out federal student	federal student
Department	t of	for this program.	loans at this institution.	loans to pay for this
Education	1.1			program.
1.7		0	0	0

¹The percentage of students who defaulted on their federal student loans is called the Cohort Default Rate (CDR). It shows the percentage of this school's students who were more than 270 days (9 months) behind on their federal student loans within three years of when the first payment was due. This is the most recent CDR reported by the U.S. Department of Education.

Published: January 1, 2021

Page 5 of 9

NIU COLLEGE

5959 Topanga Cyn Blvd. 110 Woodland Hills, CA 91367 | 818-347-9400 | www.niu-college.com

Student÷s Initials: Date:
Initial only after you have had sufficient time to read and understand the information.
Students at NIU COLLEGE are not eligible for federal student loans. This institution does not meet the U.S. Department of Education criteria that would allow its students to participate in federal student aid programs.
Student-s Initials: Date: Initial only after you have had sufficient time to read and understand the information.
This fact sheet is filed with the Bureau for Private Postsecondary Education. Regardless of any information you may have relating to completion rates, placement rates, starting salaries, or license exam passage rates, this fact sheet contains the information as calculated pursuant to state law.
Any questions a student may have regarding this fact sheet that have not been satisfactorily answered by the institution may be directed to the Bureau for Private Postsecondary Education at 2535 Capitol Oaks Drive, Suite 400, Sacramento, CA 95833, www.bppe.ca.gov, toll-free telephone number (888) 370-7589 or by fax (916) 263-1897.
Student Name - Print
Student Signature Date
School Official Date

Published: January 1, 2021

Page 6 of 9

NIU COLLEGE

5959 Topanga Cyn Blvd. 110 Woodland Hills, CA 91367 | 818-347-9400 | www.niu-college.com

Definitions

- "Number of Students Who Began the Program" means the number of students who began a program who were scheduled to complete the program within 100% of the published program length within the reporting calendar year and excludes all students who cancelled during the cancellation period.
- "Students Available for Graduation" is the number of students who began the program minus the number of students who have died, been incarcerated, or been called to active military duty.
- "Number of On-time Graduates" is the number of students who completed the program within 100% of the published program length within the reporting calendar year.
- "On-time Completion Rate" is the number of on-time graduates divided by the number of students available for graduation.
- "150% Graduates" is the number of students who completed the program within 150% of the program length (includes on-time graduates).
- "150% Completion Rate" is the number of students who completed the program in the reported calendar year within 150% of the published program length, including on-time graduates, divided by the number of students available for graduation.
- "Graduates Available for Employment" means the number of graduates minus the number of graduates unavailable for employment.
- "Graduates Unavailable for Employment" means the graduates who, after graduation, die, become incarcerated, are called to active military duty, are international students that leave the United States or do not have a visa allowing employment in the United States, or are continuing their education in an accredited or bureau-approved postsecondary institution.
- "Graduates Employed in the Field" means graduates who beginning within six months after a student completes the applicable educational program are gainfully employed, whose employment has been reported, and for whom the institution has documented verification of employment. For occupations for which the state requires passing an examination, the six months period begins after the announcement of the examination results for the first examination available after a student completes an applicable educational program.
- "Placement Rate Employed in the Field" is calculated by dividing the number of graduates gainfully employed in the field by the number of graduates available for employment.
- "Number of Graduates Taking Exam" is the number of graduates who took the first available exam in the reported calendar year.

Published: January 1, 2021

Page 7 of 9



5959 Topanga Cyn Blvd. 110 Woodland Hills, CA 91367 | 818-347-9400 | www.niu-college.com

- "First Available Exam Date" is the date for the first available exam after a student completed a program.
- "Passage Rate" is calculated by dividing the number of graduates who passed the exam by the number of graduates who took the reported licensing exam.
- "Number Who Passed First Available Exam" is the number of graduates who took and passed the first available licensing exam after completing the program.
- "Salary" is as reported by graduate or graduate's employer.
- "No Salary Information Reported" is the number of graduates for whom, after making reasonable attempts, the school was not able to obtain salary information.


Published: January 1, 2021

Page 8 of 9



5959 Topanga Cyn Blvd. 110 Woodland Hills, CA 91367 | 818-347-9400 | www.niu-college.com

STUDENT'S RIGHT TO CANCEL



Published: January 1, 2021

Page 9 of 9



5959 Topanga Cyn Blvd. 110 Woodland Hills, CA 91367 | 818-347-9400 | www.niu-college.com

SCHOOL PERFORMANCE FACT SHEET CALENDAR YEARS 2020 & 2021

Medical Assisting - 560 Hours

On-Time Completion Rates (Graduation Rates)

Includes data for the two calendar years prior to reporting.

Calendar Year	Number of Students Who Began the Program	Students Available for Graduation	Number of On- Time Graduates	On-Time Completion Rate
2020	11	9	9	100%
2021	11	10	10	91%

Student's Initials	: Date:	
Initial only after y	ou have had sufficient tin	ne to read and understand the information.

150% TABLE OPTIONAL \

Students Completing Within 150% of the Published Program Length

Calendar Year	Number of Students Who Began the	Students Available for	150% Graduates	150% Completion Rate
	Program	Graduation		
2020	0	0	0	0
2021	0	0	0	0
**20XX				
**20XY				

^{**}Included if the program is more than one year in length.

Student's Initials	s: Date:		
Initial only after	you have had sufficient ti	ime to read and understand the informat	tion.

Published: January 1, 2021

Page 1 of 9



5959 Topanga Cyn Blvd. 110 Woodland Hills, CA 91367 | 818-347-9400 | www.niu-college.com

Job Placement Rates (includes data for the two calendar years prior to reporting)

Calendar Year	Number of Students Who Began	Number of Graduates	Graduates Available for Employment	Graduates Employed in the Field	Placement Rate % Employed in the Field
	Program				
2020	11	9	3	3	100%
2021	11	10	10	10	100%

You may obtain from the institution a list of the employment positions determined to be in the field for which a student received education and training. For more information, please contact NIU College at 818-347-9400.

Gainfully Employed Categories (includes data for the two calendar years prior to reporting)

Part-Time vs. Full-Time Employment

Calendar Year	Graduate Employed in the Field 20-29 Hours Per Week	Graduates Employed in the Field at Least 30 Hours Per Week	Total Graduates Employed in the Field
2020	0	3	3
2021	0	10	10

Single Position vs. Concurrent Aggregated Position

Calendar Year	Graduates Employed in the Field in a Single Position	Graduates Employed in the Field in Concurrent Aggregated Positions	Total Graduates Employed in the Field
2020	3	0	3
2021	10	0	10

Published: January 1, 2021

Page 2 of 9



5959 Topanga Cyn Blvd. 110 Woodland Hills, CA 91367 | 818-347-9400 | www.niu-college.com

Self-Employed / Freelance Positions

Calendar Year	Graduates Employed who are Self- Employed or Working Freelance	Total Graduates Employed in the Field
2020	0	0
2021	0	0

Institutional Employment

Calendar Year	Graduates Employed in the Field who are Employed by the Institution, an Employer Owned by the Institution, or an Employer who Shares Ownership with the Institution.	Total Graduates Employed in the Field
2020	0	0
2021	0	0

Student's Initials:	Date:
Initial only after you have ha	ad sufficient time to read and understand the information.

IF the majority of graduates from this program obtain jobs in self-employment or freelance work add:

This program may result in freelance or self-employment.

- The work available to graduates of this program is usually for freelance or self-employment.
- This type of work may not be consistent.
- The period of employment can range from one day to weeks to several months.
- Hours worked in a day or week may be more or less than the traditional 8 hour work day or 40 hour work week.
- You can expect to spend unpaid time expanding your networks, advertising, promoting your services, or honing your skills.
- Once graduates begin to work freelance or are self-employed, they will be asked to provide documentation that they
 are employed as such so that they may be counted as placed for our job placement records.
- Students initialing this disclosure understand that either a majority or all of this school's graduates are employed in this manner and understand what comprises this work style.

Student's Initials:	Date:		
Only initial after ye	ou have had sufficient ti	me to read and understan	d the information.

Published: January 1, 2021

Page 3 of 9



OR

2021

5959 Topanga Cyn Blvd. 110 Woodland Hills, CA 91367 | 818-347-9400 | www.niu-college.com

License Examination Passage Rates (includes data for the two calendar years prior to reporting)

First Available Exam Date	Date Exam Results Announced	Number of Graduates in Calendar Year	Number of Graduates Taking Exam	Number Who Passed Exam		Passage Rate
		N/A	N/A	N/A	N/A	N/A
		N/A	N/A	N/A	N/A	N/A

Licensure examination passage data is not available from the state agency administering the examination. We are unable to collect date from graduates.

Student's Initials:	Date:			
Initial only after you	ı have had sufficient	time to read and	understand	the information.

Calendar Year	Number of Graduates in Calendar Year	Number of Graduates Taking Exam	Number Who Passed First Available Exam Exam	Number Who Failed First Available Exam	Passage Rate
	ı cai		LAUIII	LAGIII	
2020	0	0	0	0	0

Licensure examination passage data is not available from the state agency administering the examination. We are unable to collect date from graduates.

Student's Initials:	Date:	
Initial only after yo	ou have had sufficient tim	e to read and understand the information.

0

Published: January 1, 2021

Page 4 of 9



5959 Topanga Cyn Blvd. 110 Woodland Hills, CA 91367 | 818-347-9400 | www.niu-college.com

Salary and Wage Information (includes data for the two calendar years prior to reporting)

Annual salary and wages reported for graduates employed in the field.

Calendar Year	Graduates Available for Employment	Graduates Employed in Field	-	•	\$40,001 - \$45,000	-	No Salary Information Reported
2020	3	3	0	3	0	0	0
2021	10	10	0	9	1	0	0

A list of sources used to substantiate salary disclosures is available from the school.

Student's Initials:	Date:	
Initial only after you h	ve had sufficient time to read and understand the information	۱.
	Cost of Educational Program	
	am for students completing on-time in 2021: \$9,775.00 incurred if the program is not completed on-time.	
Student's Initials:	Date:	

Initial only after you have had sufficient time to read and understand the information.

Federal Student Loan Debt

Most recent three	The percentage of	The average amount of	The percentage of
year cohort default	enrolled students in	federal student loan debt	graduates in 2021
rate, as reported by	2021 receiving federal	of 2021 graduates who	who took out
the United State	student loans to pay	took out federal student	federal student
Department of	for this program.	loans at this institution.	loans to pay for this
Education. ¹			program.
1.7	0	0	0

¹The percentage of students who defaulted on their federal student loans is called the Cohort Default Rate (CDR). It shows the percentage of this school's students who were more than 270 days (9 months) behind on their federal student loans within three years of when the first payment was due. This is the most recent CDR reported by the U.S. Department of Education.

Published: January 1, 2021

Page 5 of 9

NIU COLLEGE

5959 Topanga Cyn Blvd. 110 Woodland Hills, CA 91367 | 818-347-9400 | www.niu-college.com

Student+s Initials: Initial only after you have h		- and understand	d the information.		
	-		This institution does not meet the U.S. ate in federal student aid programs.		
Student÷s Initials: Initial only after you have h		- and understand	d the information.		
relating to completion rates,	This fact sheet is filed with the Bureau for Private Postsecondary Education. Regardless of any information you may have relating to completion rates, placement rates, starting salaries, or license exam passage rates, this fact sheet contains the information as calculated pursuant to state law.				
• •	au for Private Postseconda	ary Education at	not been satisfactorily answered by the institution 2535 Capitol Oaks Drive, Suite 400, Sacramento, 9 or by fax (916) 263-1897.		
0.1.1.					
Student Name - Print					
Student Signature			Date		
School Official			Date		

Published: January 1, 2021

Page 6 of 9

NIU COLLEGE

5959 Topanga Cyn Blvd. 110 Woodland Hills, CA 91367 | 818-347-9400 | www.niu-college.com

Definitions

- "Number of Students Who Began the Program" means the number of students who began a program who were scheduled to complete the program within 100% of the published program length within the reporting calendar year and excludes all students who cancelled during the cancellation period.
- "Students Available for Graduation" is the number of students who began the program minus the number of students who have died, been incarcerated, or been called to active military duty.
- "Number of On-time Graduates" is the number of students who completed the program within 100% of the published program length within the reporting calendar year.
- "On-time Completion Rate" is the number of on-time graduates divided by the number of students available for graduation.
- "150% Graduates" is the number of students who completed the program within 150% of the program length (includes on-time graduates).
- "150% Completion Rate" is the number of students who completed the program in the reported calendar year within 150% of the published program length, including on-time graduates, divided by the number of students available for graduation.
- "Graduates Available for Employment" means the number of graduates minus the number of graduates unavailable for employment.
- "Graduates Unavailable for Employment" means the graduates who, after graduation, die, become incarcerated, are called to active military duty, are international students that leave the United States or do not have a visa allowing employment in the United States, or are continuing their education in an accredited or bureau-approved postsecondary institution.
- "Graduates Employed in the Field" means graduates who beginning within six months after a student completes the
 applicable educational program are gainfully employed, whose employment has been reported, and for whom the
 institution has documented verification of employment. For occupations for which the state requires passing an
 examination, the six months period begins after the announcement of the examination results for the first
 examination available after a student completes an applicable educational program.
- "Placement Rate Employed in the Field" is calculated by dividing the number of graduates gainfully employed in the field by the number of graduates available for employment.
- "Number of Graduates Taking Exam" is the number of graduates who took the first available exam in the reported calendar year.

Published: January 1, 2021

Page 7 of 9



5959 Topanga Cyn Blvd. 110 Woodland Hills, CA 91367 | 818-347-9400 | www.niu-college.com

- "First Available Exam Date" is the date for the first available exam after a student completed a program.
- "Passage Rate" is calculated by dividing the number of graduates who passed the exam by the number of graduates who took the reported licensing exam.
- "Number Who Passed First Available Exam" is the number of graduates who took and passed the first available licensing exam after completing the program.
- "Salary" is as reported by graduate or graduate's employer.
- "No Salary Information Reported" is the number of graduates for whom, after making reasonable attempts, the school was not able to obtain salary information.


Published: January 1, 2021

Page 8 of 9



5959 Topanga Cyn Blvd. 110 Woodland Hills, CA 91367 | 818-347-9400 | www.niu-college.com

STUDENT'S RIGHT TO CANCEL



Published: January 1, 2021

Page 9 of 9



5959 Topanga Cyn Blvd. 110 Woodland Hills, CA 91367 | 818-347-9400 | www.niu-college.com

SCHOOL PERFORMANCE FACT SHEET CALENDAR YEARS 2020 & 2021

Medical Billing and Coding - 560 Hours

On-Time Completion Rates (Graduation Rates)

Includes data for the two calendar years prior to reporting.

Calendar Year	Number of Students Who Began the Program	Students Available for Graduation	Number of On- Time Graduates	On-Time Completion Rate
2020	0	0	0	0
2021	5	5	4	80%

Student's Initials	: Date:	
Initial only after y	ou have had sufficient tin	ne to read and understand the information.

150% TABLE OPTIONAL \

Students Completing Within 150% of the Published Program Length

Calendar Year	Number of Students Who Began the Program	Students Available for Graduation	150% Graduates	150% Completion Rate
2020	0	0	0	0
2021	0	0	0	0
**20XX				
**20XY				

^{**}Included if the program is more than one year in length.

Student's Initials	s: Date:		
Initial only after	you have had sufficient ti	ime to read and understand the informat	tion.

Published: January 1, 2021

Page 1 of 9



5959 Topanga Cyn Blvd. 110 Woodland Hills, CA 91367 | 818-347-9400 | www.niu-college.com

Job Placement Rates (includes data for the two calendar years prior to reporting)

Calendar	Number of	Number of	Graduates	Graduates	Placement Rate %
Year	Students	Graduates	Available for	Employed in the	Employed in the
	Who		Employment	Field	Field
	Began				
	Program				
2020	0	0	0	0	0
2021	5	4	3	3	75%

You may obtain from the institution a list of the employment positions determined to be in the field for which a student received education and training. For more information, please contact NIU College at 818-347-9400.

Gainfully Employed Categories (includes data for the two calendar years prior to reporting)

Part-Time vs. Full-Time Employment

Calendar Year	Graduate Employed in the Field 20-29 Hours Per Week	Graduates Employed in the Field at Least 30 Hours Per Week	Total Graduates Employed in the Field
2020	0	0	0
2021	0	3	3

Single Position vs. Concurrent Aggregated Position

Calendar Year	Graduates Employed in the Field in a Single Position	Graduates Employed in the Field in Concurrent Aggregated Positions	Total Graduates Employed in the Field
2020	0	0	0
2021	3	0	3

Published: January 1, 2021

Page 2 of 9



5959 Topanga Cyn Blvd. 110 Woodland Hills, CA 91367 | 818-347-9400 | www.niu-college.com

Self-Employed / Freelance Positions

Calendar Year	Graduates Employed who are Self- Employed or Working Freelance	Total Graduates Employed in the Field
2020	0	0
2021	0	0

Institutional Employment

Calendar Year	Graduates Employed in the Field who are Employed by the Institution, an Employer Owned by the Institution, or an Employer who Shares Ownership with the Institution.	Total Graduates Employed in the Field
2020	0	0
2021	0	0

Student's Initials:	Date:
Initial only after you have ha	ad sufficient time to read and understand the information.

IF the majority of graduates from this program obtain jobs in self-employment or freelance work add:

This program may result in freelance or self-employment.

- The work available to graduates of this program is usually for freelance or self-employment.
- This type of work may not be consistent.
- The period of employment can range from one day to weeks to several months.
- Hours worked in a day or week may be more or less than the traditional 8 hour work day or 40 hour work week.
- You can expect to spend unpaid time expanding your networks, advertising, promoting your services, or honing your skills.
- Once graduates begin to work freelance or are self-employed, they will be asked to provide documentation that they
 are employed as such so that they may be counted as placed for our job placement records.
- Students initialing this disclosure understand that either a majority or all of this school's graduates are employed in this manner and understand what comprises this work style.

Student's Initials:	Date:		
Only initial after ye	ou have had sufficient ti	me to read and understan	d the information.

Published: January 1, 2021

Page 3 of 9



OR

2021

5959 Topanga Cyn Blvd. 110 Woodland Hills, CA 91367 | 818-347-9400 | www.niu-college.com

License Examination Passage Rates (includes data for the two calendar years prior to reporting)

First Available Exam Date	Date Exam Results Announced	Number of Graduates in Calendar Year	Number of Graduates Taking Exam	Number Who Passed Exam		Passage Rate
		N/A	N/A	N/A	N/A	N/A
		N/A	N/A	N/A	N/A	N/A

Licensure examination passage data is not available from the state agency administering the examination. We are unable to collect date from graduates.

Student's Initials:	Date:			
Initial only after you	ı have had sufficient	time to read and	understand	the information.

Calendar Year	Number of Graduates in Calendar Year	Number of Graduates Taking Exam	Number Who Passed First Available Exam Exam	Number Who Failed First Available Exam	Passage Rate
	ı cai		LAUIII	LAGIII	
2020	0	0	0	0	0

Licensure examination passage data is not available from the state agency administering the examination. We are unable to collect date from graduates.

Student's Initials:	Date:	
Initial only after yo	ou have had sufficient tim	e to read and understand the information.

0

Published: January 1, 2021

Page 4 of 9



5959 Topanga Cyn Blvd. 110 Woodland Hills, CA 91367 | 818-347-9400 | www.niu-college.com

Salary and Wage Information (includes data for the two calendar years prior to reporting)

Annual salary and wages reported for graduates employed in the field.

Calendar	Graduates	Graduates	\$20,001	\$35,001	\$40,001	\$45,001	No Salary
Year	Available for	Employed in	-	-	-	-	Information
	Employment	Field	\$25,000	\$40,000	\$45,000	\$50,000	Reported
2020	0	0	0	0	0	0	0
2021	3	3	0	3	0	0	0

A list of sources used to substantiate salary disclosures is available from the school.

Student's Initials:	Date:	
Initial only after you ha	ve had sufficier	nt time to read and understand the information.
		Cost of Educational Program
		completing on-time in 2021: \$9,775.00 rogram is not completed on-time.
Student's Initials:	Date:	

Initial only after you have had sufficient time to read and understand the information.

Federal Student Loan Debt

Most recent three	The percentage of	The average amount of	The percentage of
year cohort default	enrolled students in	federal student loan debt	graduates in 2021
rate, as reported by	2021 receiving federal	of 2021 graduates who	who took out
the United State	student loans to pay	took out federal student	federal student
Department of	for this program.	loans at this institution.	loans to pay for this
Education. ¹			program.
1.7	0	0	0

¹The percentage of students who defaulted on their federal student loans is called the Cohort Default Rate (CDR). It shows the percentage of this school's students who were more than 270 days (9 months) behind on their federal student loans within three years of when the first payment was due. This is the most recent CDR reported by the U.S. Department of Education.

Published: January 1, 2021

Page 5 of 9

NIU COLLEGE

5959 Topanga Cyn Blvd. 110 Woodland Hills, CA 91367 | 818-347-9400 | www.niu-college.com

Student+s Initials: Initial only after you have h		- and understand	d the information.
	-		This institution does not meet the U.S. ate in federal student aid programs.
Student÷s Initials: Initial only after you have h		- and understand	d the information.
	placement rates, starting sa	•	ation. Regardless of any information you may have se exam passage rates, this fact sheet contains the
• •	au for Private Postseconda	ary Education at	not been satisfactorily answered by the institution 2535 Capitol Oaks Drive, Suite 400, Sacramento, 9 or by fax (916) 263-1897.
0.1.1.			
Student Name - Print			
Student Signature			Date
School Official			Date

Published: January 1, 2021

Page 6 of 9

NIU COLLEGE

5959 Topanga Cyn Blvd. 110 Woodland Hills, CA 91367 | 818-347-9400 | www.niu-college.com

Definitions

- "Number of Students Who Began the Program" means the number of students who began a program who were scheduled to complete the program within 100% of the published program length within the reporting calendar year and excludes all students who cancelled during the cancellation period.
- "Students Available for Graduation" is the number of students who began the program minus the number of students who have died, been incarcerated, or been called to active military duty.
- "Number of On-time Graduates" is the number of students who completed the program within 100% of the published program length within the reporting calendar year.
- "On-time Completion Rate" is the number of on-time graduates divided by the number of students available for graduation.
- "150% Graduates" is the number of students who completed the program within 150% of the program length (includes on-time graduates).
- "150% Completion Rate" is the number of students who completed the program in the reported calendar year within 150% of the published program length, including on-time graduates, divided by the number of students available for graduation.
- "Graduates Available for Employment" means the number of graduates minus the number of graduates unavailable for employment.
- "Graduates Unavailable for Employment" means the graduates who, after graduation, die, become incarcerated, are called to active military duty, are international students that leave the United States or do not have a visa allowing employment in the United States, or are continuing their education in an accredited or bureau-approved postsecondary institution.
- "Graduates Employed in the Field" means graduates who beginning within six months after a student completes the
 applicable educational program are gainfully employed, whose employment has been reported, and for whom the
 institution has documented verification of employment. For occupations for which the state requires passing an
 examination, the six months period begins after the announcement of the examination results for the first
 examination available after a student completes an applicable educational program.
- "Placement Rate Employed in the Field" is calculated by dividing the number of graduates gainfully employed in the field by the number of graduates available for employment.
- "Number of Graduates Taking Exam" is the number of graduates who took the first available exam in the reported calendar year.

Published: January 1, 2021

Page 7 of 9



5959 Topanga Cyn Blvd. 110 Woodland Hills, CA 91367 | 818-347-9400 | www.niu-college.com

- "First Available Exam Date" is the date for the first available exam after a student completed a program.
- "Passage Rate" is calculated by dividing the number of graduates who passed the exam by the number of graduates who took the reported licensing exam.
- "Number Who Passed First Available Exam" is the number of graduates who took and passed the first available licensing exam after completing the program.
- "Salary" is as reported by graduate or graduate's employer.
- "No Salary Information Reported" is the number of graduates for whom, after making reasonable attempts, the school was not able to obtain salary information.


Published: January 1, 2021

Page 8 of 9



5959 Topanga Cyn Blvd. 110 Woodland Hills, CA 91367 | 818-347-9400 | www.niu-college.com

STUDENT'S RIGHT TO CANCEL



Published: January 1, 2021

Page 9 of 9



5959 Topanga Cyn Blvd. 110 Woodland Hills, CA 91367 | 818-347-9400 | www.niu-college.com

SCHOOL PERFORMANCE FACT SHEET CALENDAR YEARS 2020 & 2021

Medical Billing - 240 Hours

On-Time Completion Rates (Graduation

Includes data for the two calendar years prior to reporting.

Rates)

Calendar Year	Number of Students Who Began the Program	Students Available for Graduation	Number of On- Time Graduates	On-Time Completion Rate
2020	0	0	0	0
2021	0	0	0	0

Student's Initials:	Date:
Initial only after you have ha	ad sufficient time to read and understand the information.

150% TABLE OPTIONAL \

Students Completing Within 150% of the Published Program Length

Calendar Year	Number of Students Who Began the	Students Available for	150% Graduates	150% Completion Rate
	Program	Graduation		
2020	0	0	0	0
2021	0	0	0	0
**20XX				
**20XY				

^{**}Included if the program is more than one year in length.

Student's Init	ials:	Date:
Initial only aft	ter you have ha	d sufficient time to read and understand the information.

Published: January 1, 2021

Page 1 of 9



5959 Topanga Cyn Blvd. 110 Woodland Hills, CA 91367 | 818-347-9400 | www.niu-college.com

Job Placement Rates (includes data for the two calendar years prior to reporting)

Calendar	Number of	Number of	Graduates	Graduates	Placement Rate %
Year	Students	Graduates	Available for	Employed in the	Employed in the
	Who		Employment	Field	Field
	Began				
	Program				
2020	0	0	0	0	0
2021	0	0	0	0	0

You may obtain from the institution a list of the employment positions determined to be in the field for which a student received education and training. For more information, please contact NIU College at 818-347-9400.

Gainfully Employed Categories (includes data for the two calendar years prior to reporting)

Part-Time vs. Full-Time Employment

Calendar Year	Graduate Employed in the Field 20-29 Hours Per Week	Graduates Employed in the Field at Least 30 Hours Per Week	Total Graduates Employed in the Field
2020	0	0	0
2021	0	0	0

Single Position vs. Concurrent Aggregated Position

Calendar Year	Graduates Employed in the Field in a Single Position	Graduates Employed in the Field in Concurrent Aggregated Positions	Total Graduates Employed in the Field
2020	0	0	0
2021	0	0	0

Published: January 1, 2021

Page 2 of 9



5959 Topanga Cyn Blvd. 110 Woodland Hills, CA 91367 | 818-347-9400 | www.niu-college.com

Self-Employed / Freelance Positions

Calendar Year	Graduates Employed who are Self- Employed or Working Freelance	Total Graduates Employed in the Field
2020	0	0
2021	0	0

Institutional Employment

Calendar Year	Graduates Employed in the Field who are Employed by the Institution, an Employer Owned by the Institution, or an Employer who Shares Ownership with the Institution.	Total Graduates Employed in the Field
2020	0	0
2021	0	0

Student's Initials:	Date:
Initial only after you have ha	ad sufficient time to read and understand the information.

IF the majority of graduates from this program obtain jobs in self-employment or freelance work add:

This program may result in freelance or self-employment.

- The work available to graduates of this program is usually for freelance or self-employment.
- This type of work may not be consistent.
- The period of employment can range from one day to weeks to several months.
- Hours worked in a day or week may be more or less than the traditional 8 hour work day or 40 hour work week.
- You can expect to spend unpaid time expanding your networks, advertising, promoting your services, or honing your skills.
- Once graduates begin to work freelance or are self-employed, they will be asked to provide documentation that they
 are employed as such so that they may be counted as placed for our job placement records.
- Students initialing this disclosure understand that either a majority or all of this school's graduates are employed in this manner and understand what comprises this work style.

Student's Initials:	Date:		
Only initial after ye	ou have had sufficient ti	me to read and understan	d the information.

Published: January 1, 2021

Page 3 of 9



OR

2021

5959 Topanga Cyn Blvd. 110 Woodland Hills, CA 91367 | 818-347-9400 | www.niu-college.com

License Examination Passage Rates (includes data for the two calendar years prior to reporting)

First Available Exam Date	Date Exam Results Announced	Number of Graduates in Calendar Year	Number of Graduates Taking Exam	Number Who Passed Exam		Passage Rate
		N/A	N/A	N/A	N/A	N/A
		N/A	N/A	N/A	N/A	N/A

Licensure examination passage data is not available from the state agency administering the examination. We are unable to collect date from graduates.

Student's Initials:	Date:			
Initial only after you	ı have had sufficient	time to read and	understand	the information.

Calendar Year	Number of Graduates in Calendar Year	Number of Graduates Taking Exam	Number Who Passed First Available Exam Exam	Number Who Failed First Available Exam	Passage Rate
	ı cai		LAUIII	LAGIII	
2020	0	0	0	0	0

Licensure examination passage data is not available from the state agency administering the examination. We are unable to collect date from graduates.

Student's Initials:	Date:	
Initial only after yo	ou have had sufficient tim	e to read and understand the information.

0

Published: January 1, 2021

Page 4 of 9



5959 Topanga Cyn Blvd. 110 Woodland Hills, CA 91367 | 818-347-9400 | www.niu-college.com

Salary and Wage Information (includes data for the two calendar years prior to reporting)

Annual salary and wages reported for graduates employed in the field.

Calendar Year	Graduates Available for Employment	Graduates Employed in Field	•	•	\$40,001 - \$45,000	•	No Salary Information Reported
2020	0	0	0	0	0	0	0
2021	0	0	0	0	0	0	0

A list of sources used to substantiate salary disclosures is available from the school.

Student's Initials:	Date:	
Initial only after you ha	ve had sufficie	ent time to read and understand the information.
		Cost of Educational Program
otal charges for the progr		completing on-time in 2021: \$4,925.00 Additional charges pleted on-time.
Student's Initials:		ent time to read and understand the information

Federal Student Loan Debt

Most recent three	The percentage of	The average amount of	The percentage of
year cohort default	enrolled students in	federal student loan debt	graduates in 2021
rate, as reported by	2021 receiving federal	of 2021 graduates who	who took out
the United State	student loans to pay	took out federal student	federal student
Department of	for this program.	loans at this institution.	loans to pay for this
Education. ¹			program.
1.7	0	0	0

¹The percentage of students who defaulted on their federal student loans is called the Cohort Default Rate (CDR). It shows the percentage of this school's students who were more than 270 days (9 months) behind on their federal student loans within three years of when the first payment was due. This is the most recent CDR reported by the U.S. Department of Education.

Published: January 1, 2021

Page 5 of 9

NIU COLLEGE

5959 Topanga Cyn Blvd. 110 Woodland Hills, CA 91367 | 818-347-9400 | www.niu-college.com

Student+s Initials: Date:	
Initial only after you have had sufficient time to re	ead and understand the information.
•	deral student loans. This institution does not meet the U.S. students to participate in federal student aid programs.
Student+s Initials: Date: Date: Initial only after you have had sufficient time to re	ead and understand the information.
	ostsecondary Education. Regardless of any information you may have ng salaries, or license exam passage rates, this fact sheet contains the
	act sheet that have not been satisfactorily answered by the institution ondary Education at 2535 Capitol Oaks Drive, Suite 400, Sacramento, mber (888) 370-7589 or by fax (916) 263-1897.
Student Name - Print	
Student Signature	Date
School Official	 Date

Published: January 1, 2021

Page 6 of 9

NIU COLLEGE

5959 Topanga Cyn Blvd. 110 Woodland Hills, CA 91367 | 818-347-9400 | www.niu-college.com

Definitions

- "Number of Students Who Began the Program" means the number of students who began a program who were scheduled to complete the program within 100% of the published program length within the reporting calendar year and excludes all students who cancelled during the cancellation period.
- "Students Available for Graduation" is the number of students who began the program minus the number of students who have died, been incarcerated, or been called to active military duty.
- "Number of On-time Graduates" is the number of students who completed the program within 100% of the published program length within the reporting calendar year.
- "On-time Completion Rate" is the number of on-time graduates divided by the number of students available for graduation.
- "150% Graduates" is the number of students who completed the program within 150% of the program length (includes on-time graduates).
- "150% Completion Rate" is the number of students who completed the program in the reported calendar year within 150% of the published program length, including on-time graduates, divided by the number of students available for graduation.
- "Graduates Available for Employment" means the number of graduates minus the number of graduates unavailable for employment.
- "Graduates Unavailable for Employment" means the graduates who, after graduation, die, become incarcerated, are called to active military duty, are international students that leave the United States or do not have a visa allowing employment in the United States, or are continuing their education in an accredited or bureau-approved postsecondary institution.
- "Graduates Employed in the Field" means graduates who beginning within six months after a student completes the
 applicable educational program are gainfully employed, whose employment has been reported, and for whom the
 institution has documented verification of employment. For occupations for which the state requires passing an
 examination, the six months period begins after the announcement of the examination results for the first
 examination available after a student completes an applicable educational program.
- "Placement Rate Employed in the Field" is calculated by dividing the number of graduates gainfully employed in the field by the number of graduates available for employment.
- "Number of Graduates Taking Exam" is the number of graduates who took the first available exam in the reported calendar year.

Published: January 1, 2021

Page 7 of 9



5959 Topanga Cyn Blvd. 110 Woodland Hills, CA 91367 | 818-347-9400 | www.niu-college.com

- "First Available Exam Date" is the date for the first available exam after a student completed a program.
- "Passage Rate" is calculated by dividing the number of graduates who passed the exam by the number of graduates who took the reported licensing exam.
- "Number Who Passed First Available Exam" is the number of graduates who took and passed the first available licensing exam after completing the program.
- "Salary" is as reported by graduate or graduate's employer.
- "No Salary Information Reported" is the number of graduates for whom, after making reasonable attempts, the school was not able to obtain salary information.


Published: January 1, 2021

Page 8 of 9



5959 Topanga Cyn Blvd. 110 Woodland Hills, CA 91367 | 818-347-9400 | www.niu-college.com

STUDENT'S RIGHT TO CANCEL



Published: January 1, 2021

Page 9 of 9



5959 Topanga Cyn Blvd. 110 Woodland Hills, CA 91367 | 818-347-9400 | www.niu-college.com

SCHOOL PERFORMANCE FACT SHEET CALENDAR YEARS 2020 & 2021

Medical Coding - 240 Hours

On-Time Completion Rates (Graduation

Includes data for the two calendar years prior to reporting.

Rates)

Calendar Year	Number of Students Who Began the Program	Students Available for Graduation	Number of On- Time Graduates	On-Time Completion Rate
2020	0	0	0	0
2021	0	0	0	0

Student's Initials:	Date:
Initial only after you have ha	ad sufficient time to read and understand the information.

150% TABLE OPTIONAL \

Students Completing Within 150% of the Published Program Length

Calendar Year	Number of Students Who Began the	Students Available for	150% Graduates	150% Completion Rate
	Program	Graduation		
2020	0	0	0	0
2021	0	0	0	0
**20XX				
**20XY				

^{**}Included if the program is more than one year in length.

Student's Initials	:: Date:	
Initial only after y	ou have had sufficient time	e to read and understand the information

Published: January 1, 2021

Page 1 of 9



5959 Topanga Cyn Blvd. 110 Woodland Hills, CA 91367 | 818-347-9400 | www.niu-college.com

Job Placement Rates (includes data for the two calendar years prior to reporting)

Calendar	Number of	Number of	Graduates	Graduates	Placement Rate %
Year	Students	Graduates	Available for	Employed in the	Employed in the
	Who		Employment	Field	Field
	Began				
	Program				
2020	0	0	0	0	0
2021	0	0	0	0	0

You may obtain from the institution a list of the employment positions determined to be in the field for which a student received education and training. For more information, please contact NIU College at 818-347-9400.

Gainfully Employed Categories (includes data for the two calendar years prior to reporting)

Part-Time vs. Full-Time Employment

Calendar Year	Graduate Employed in the Field 20-29 Hours Per Week	Graduates Employed in the Field at Least 30 Hours Per Week	Total Graduates Employed in the Field
2020	0	0	0
2021	0	0	0

Single Position vs. Concurrent Aggregated Position

Calendar Year	Graduates Employed in the Field in a Single Position	Graduates Employed in the Field in Concurrent Aggregated Positions	Total Graduates Employed in the Field
2020	0	0	0
2021	0	0	0

Published: January 1, 2021

Page 2 of 9



5959 Topanga Cyn Blvd. 110 Woodland Hills, CA 91367 | 818-347-9400 | www.niu-college.com

Self-Employed / Freelance Positions

Calendar Year	Graduates Employed who are Self- Employed or Working Freelance	Total Graduates Employed in the Field
2020	0	0
2021	0	0

Institutional Employment

Calendar Year	Graduates Employed in the Field who are Employed by the Institution, an Employer Owned by the Institution, or an Employer who Shares Ownership with the Institution.	Total Graduates Employed in the Field
2020	0	0
2021	0	0

Student's Initials:	Date:
Initial only after you have ha	ad sufficient time to read and understand the information.

IF the majority of graduates from this program obtain jobs in self-employment or freelance work add:

This program may result in freelance or self-employment.

- The work available to graduates of this program is usually for freelance or self-employment.
- This type of work may not be consistent.
- The period of employment can range from one day to weeks to several months.
- Hours worked in a day or week may be more or less than the traditional 8 hour work day or 40 hour work week.
- You can expect to spend unpaid time expanding your networks, advertising, promoting your services, or honing your skills.
- Once graduates begin to work freelance or are self-employed, they will be asked to provide documentation that they
 are employed as such so that they may be counted as placed for our job placement records.
- Students initialing this disclosure understand that either a majority or all of this school's graduates are employed in this manner and understand what comprises this work style.

Student's Initials:	Date:		
Only initial after ye	ou have had sufficient ti	me to read and understan	d the information.

Published: January 1, 2021

Page 3 of 9



OR

2021

5959 Topanga Cyn Blvd. 110 Woodland Hills, CA 91367 | 818-347-9400 | www.niu-college.com

License Examination Passage Rates (includes data for the two calendar years prior to reporting)

First Available Exam Date	Date Exam Results Announced	Number of Graduates in Calendar Year	Number of Graduates Taking Exam	Number Who Passed Exam		Passage Rate
		N/A	N/A	N/A	N/A	N/A
		N/A	N/A	N/A	N/A	N/A

Licensure examination passage data is not available from the state agency administering the examination. We are unable to collect date from graduates.

Student's Initials:	Date:			
Initial only after you	ı have had sufficient	time to read and	understand	the information.

Calendar Year	Number of Graduates in Calendar Year	Number of Graduates Taking Exam	Number Who Passed First Available Exam Exam	Number Who Failed First Available Exam	Passage Rate
	ı cai		LAUIII	LAGIII	
2020	0	0	0	0	0

Licensure examination passage data is not available from the state agency administering the examination. We are unable to collect date from graduates.

Student's Initials:	Date:	
Initial only after yo	ou have had sufficient tim	e to read and understand the information.

0

Published: January 1, 2021

Page 4 of 9



5959 Topanga Cyn Blvd. 110 Woodland Hills, CA 91367 | 818-347-9400 | www.niu-college.com

Salary and Wage Information (includes data for the two calendar years prior to reporting)

Annual salary and wages reported for graduates employed in the field.

Calendar Year	Graduates Available for Employment	Graduates Employed in Field	\$20,001 - \$25,000	•	•	•	No Salary Information Reported
2020	0	0	0	0	0	0	0
2021	0	0	0	0	0	0	0

A list of sources used to substantiate salary disclosures is available from the school.

Student's Initials:	Date:	
Initial only after you ha	ve had sufficie	ent time to read and understand the information.
		Cost of Educational Program
otal charges for the progr nay be incurred if the prog		completing on-time in 2021: \$4,925.00 Additional charges pleted on-time.
Student's Initials:		ent time to read and understand the information.

Federal Student Loan Debt

Most recent three	The percentage of	The average amount of	The percentage of
year cohort default	enrolled students in	federal student loan debt	graduates in 2021
rate, as reported by	2021 receiving federal	of 2021 graduates who	who took out
the United State	student loans to pay	took out federal student	federal student
Department of	for this program.	loans at this institution.	loans to pay for this
Education. ¹			program.
1.7	0	0	0

¹The percentage of students who defaulted on their federal student loans is called the Cohort Default Rate (CDR). It shows the percentage of this school's students who were more than 270 days (9 months) behind on their federal student loans within three years of when the first payment was due. This is the most recent CDR reported by the U.S. Department of Education.

Published: January 1, 2021

Page 5 of 9

NIU COLLEGE

5959 Topanga Cyn Blvd. 110 Woodland Hills, CA 91367 | 818-347-9400 | www.niu-college.com

Student÷s Initials: Date:
Initial only after you have had sufficient time to read and understand the information.
Students at NIU COLLEGE are not eligible for federal student loans. This institution does not meet the U.S. Department of Education criteria that would allow its students to participate in federal student aid programs.
Student-s Initials: Date: Initial only after you have had sufficient time to read and understand the information.
This fact sheet is filed with the Bureau for Private Postsecondary Education. Regardless of any information you may have relating to completion rates, placement rates, starting salaries, or license exam passage rates, this fact sheet contains the information as calculated pursuant to state law.
Any questions a student may have regarding this fact sheet that have not been satisfactorily answered by the institution may be directed to the Bureau for Private Postsecondary Education at 2535 Capitol Oaks Drive, Suite 400, Sacramento, CA 95833, www.bppe.ca.gov, toll-free telephone number (888) 370-7589 or by fax (916) 263-1897.
Student Name - Print
Student Signature Date
School Official Date

Published: January 1, 2021

Page 6 of 9

NIU COLLEGE

5959 Topanga Cyn Blvd. 110 Woodland Hills, CA 91367 | 818-347-9400 | www.niu-college.com

Definitions

- "Number of Students Who Began the Program" means the number of students who began a program who were scheduled to complete the program within 100% of the published program length within the reporting calendar year and excludes all students who cancelled during the cancellation period.
- "Students Available for Graduation" is the number of students who began the program minus the number of students who have died, been incarcerated, or been called to active military duty.
- "Number of On-time Graduates" is the number of students who completed the program within 100% of the published program length within the reporting calendar year.
- "On-time Completion Rate" is the number of on-time graduates divided by the number of students available for graduation.
- "150% Graduates" is the number of students who completed the program within 150% of the program length (includes on-time graduates).
- "150% Completion Rate" is the number of students who completed the program in the reported calendar year within 150% of the published program length, including on-time graduates, divided by the number of students available for graduation.
- "Graduates Available for Employment" means the number of graduates minus the number of graduates unavailable for employment.
- "Graduates Unavailable for Employment" means the graduates who, after graduation, die, become incarcerated, are called to active military duty, are international students that leave the United States or do not have a visa allowing employment in the United States, or are continuing their education in an accredited or bureau-approved postsecondary institution.
- "Graduates Employed in the Field" means graduates who beginning within six months after a student completes the applicable educational program are gainfully employed, whose employment has been reported, and for whom the institution has documented verification of employment. For occupations for which the state requires passing an examination, the six months period begins after the announcement of the examination results for the first examination available after a student completes an applicable educational program.
- "Placement Rate Employed in the Field" is calculated by dividing the number of graduates gainfully employed in the field by the number of graduates available for employment.
- "Number of Graduates Taking Exam" is the number of graduates who took the first available exam in the reported calendar year.

Published: January 1, 2021

Page 7 of 9



5959 Topanga Cyn Blvd. 110 Woodland Hills, CA 91367 | 818-347-9400 | www.niu-college.com

- "First Available Exam Date" is the date for the first available exam after a student completed a program.
- "Passage Rate" is calculated by dividing the number of graduates who passed the exam by the number of graduates who took the reported licensing exam.
- "Number Who Passed First Available Exam" is the number of graduates who took and passed the first available licensing exam after completing the program.
- "Salary" is as reported by graduate or graduate's employer.
- "No Salary Information Reported" is the number of graduates for whom, after making reasonable attempts, the school was not able to obtain salary information.


Published: January 1, 2021

Page 8 of 9



5959 Topanga Cyn Blvd. 110 Woodland Hills, CA 91367 | 818-347-9400 | www.niu-college.com

STUDENT'S RIGHT TO CANCEL



Published: January 1, 2021

Page 9 of 9



5959 Topanga Cyn Blvd. 110 Woodland Hills, CA 91367 | 818-347-9400 | www.niu-college.com

SCHOOL PERFORMANCE FACT SHEET CALENDAR YEARS 2020 & 2021

Nurse Assistant - 160 Hours

On-Time Completion Rates (Graduation

Includes data for the two calendar years prior to reporting.

Rates)

Calendar Year	Number of Students Who Began the Program	Students Available for Graduation	Number of On- Time Graduates	On-Time Completion Rate
2020	133	120	120	91%
2021	41	35	35	85%

Student's Initials:	
Initial only after you have h	ad sufficient time to read and understand the information.

150% TABLE OPTIONAL \

Students Completing Within 150% of the Published Program Length

Calendar Year	Number of Students Who Began the	Students Available for	150% Graduates	150% Completion Rate
	Program	Graduation		
2020	0	0	0	0
2021	0	0	0	0
**20XX				
**20XY				

^{**}Included if the program is more than one year in length.

Student's Initials	:: Date:	
Initial only after y	ou have had sufficient time	e to read and understand the information

Published: January 1, 2021

Page 1 of 9



5959 Topanga Cyn Blvd. 110 Woodland Hills, CA 91367 | 818-347-9400 | www.niu-college.com

Job Placement Rates (includes data for the two calendar years prior to reporting)

Calendar Year	Number of Students Who Began Program	Number of Graduates	Graduates Available for Employment	Graduates Employed in the Field	Placement Rate % Employed in the Field
2020	133	120	102	102	85%
2021	41	35	34	34	97%

You may obtain from the institution a list of the employment positions determined to be in the field for which a student received education and training. For more information, please contact NIU College at 818-347-9400.

Gainfully Employed Categories (includes data for the two calendar years prior to reporting)

Part-Time vs. Full-Time Employment

Calendar Year	Graduate Employed in the Field 20-29 Hours Per Week	Graduates Employed in the Field at Least 30 Hours Per Week	Total Graduates Employed in the Field
2020	0	102	102
2021	1	33	34

Single Position vs. Concurrent Aggregated Position

Calendar Year	Graduates Employed in the Field in a Single Position	Graduates Employed in the Field in Concurrent Aggregated Positions	Total Graduates Employed in the Field
2020	102	0	102
2021	34	0	34

Published: January 1, 2021

Page 2 of 9



5959 Topanga Cyn Blvd. 110 Woodland Hills, CA 91367 | 818-347-9400 | www.niu-college.com

Self-Employed / Freelance Positions

Calendar Year	Graduates Employed who are Self- Employed or Working Freelance	Total Graduates Employed in the Field
2020	0	0
2021	0	0

Institutional Employment

Calendar Year	Graduates Employed in the Field who are Employed by the Institution, an Employer Owned by the Institution, or an Employer who Shares Ownership with the Institution.	Total Graduates Employed in the Field
2020	0	0
2021	0	0

Student's Initials:	Date:
Initial only after you have ha	ad sufficient time to read and understand the information.

IF the majority of graduates from this program obtain jobs in self-employment or freelance work add:

This program may result in freelance or self-employment.

- The work available to graduates of this program is usually for freelance or self-employment.
- This type of work may not be consistent.
- The period of employment can range from one day to weeks to several months.
- Hours worked in a day or week may be more or less than the traditional 8 hour work day or 40 hour work week.
- You can expect to spend unpaid time expanding your networks, advertising, promoting your services, or honing your skills.
- Once graduates begin to work freelance or are self-employed, they will be asked to provide documentation that they
 are employed as such so that they may be counted as placed for our job placement records.
- Students initialing this disclosure understand that either a majority or all of this school's graduates are employed in this manner and understand what comprises this work style.

Student's Initials:	Date:		
Only initial after ye	ou have had sufficient ti	me to read and understan	d the information.

Published: January 1, 2021

Page 3 of 9



5959 Topanga Cyn Blvd. 110 Woodland Hills, CA 91367 | 818-347-9400 | www.niu-college.com

<u>License Examination Passage Rates (includes data for the two calendar years prior to reporting)</u>

First Available Exam Date	Date Exam Results Announced	Number of Graduates in Calendar Year	Number of Graduates Taking Exam	Number Who Passed Exam		Passage Rate
		120	118	102	16	86%
		35	35	34	1	97%

Licensure examination passage data is not available from the state agency administering the examination. We are unable to collect date from graduates.

Student's Initials:	Date:
Initial only after you have h	ad sufficient time to read and understand the information.

OR

Calendar Year	Number of Graduates in Calendar Year	Number of Graduates Taking Exam	Number Who Passed First Available Exam Exam	Number Who Failed First Available Exam	Passage Rate
2020	120	118	102	16	86%
2021	35	35	34	1	97%

Licensure examination passage data is not available from the state agency administering the examination. We are unable to collect date from graduates.

Student's Initials	:: Date:			
Initial only after y	ou have had sufficien	it time to read and	understand	the information.

Published: January 1, 2021

Page 4 of 9



5959 Topanga Cyn Blvd. 110 Woodland Hills, CA 91367 | 818-347-9400 | www.niu-college.com

Salary and Wage Information (includes data for the two calendar years prior to reporting)

Annual salary and wages reported for graduates employed in the field.

Calendar	Graduates	Graduates	\$20,001	\$35,001	\$40,001	\$45,001	No Salary
Year	Available for	Employed in	-	-	-	-	Information
	Employment	Field	\$25,000	\$40,000	\$45,000	\$50,000	Reported
2020	102	102	0	1	88	0	13
2021	34	34	1	1	30	0	1

A list of sources used to substantiate salary disclosures is available from the school.

Student's Initials:	Date:	
Initial only after you ha	ve had suffici	ent time to read and understand the information.
		Cost of Educational Program
otal charges for the progr nay be incurred if the prog		s completing on-time in 2021: \$2,300.00 Additional charges pleted on-time.
Student's Initials:		ent time to read and understand the information

Federal Student Loan Debt

Most recent three	The percentage of	The average amount of	The percentage of
year cohort default	enrolled students in	federal student loan debt	graduates in 2021
rate, as reported by	2021 receiving federal	of 2021 graduates who	who took out
the United State	student loans to pay	took out federal student	federal student
Department of	for this program.	loans at this institution.	loans to pay for this
Education. ¹			program.
1.7	0	0	0

¹The percentage of students who defaulted on their federal student loans is called the Cohort Default Rate (CDR). It shows the percentage of this school's students who were more than 270 days (9 months) behind on their federal student loans within three years of when the first payment was due. This is the most recent CDR reported by the U.S. Department of Education.

Published: January 1, 2021

Page 5 of 9

NIU COLLEGE

5959 Topanga Cyn Blvd. 110 Woodland Hills, CA 91367 | 818-347-9400 | www.niu-college.com

Student÷s Initials: Date:
Initial only after you have had sufficient time to read and understand the information.
Students at NIU COLLEGE are not eligible for federal student loans. This institution does not meet the U.S. Department of Education criteria that would allow its students to participate in federal student aid programs.
Student-s Initials: Date: Initial only after you have had sufficient time to read and understand the information.
This fact sheet is filed with the Bureau for Private Postsecondary Education. Regardless of any information you may have relating to completion rates, placement rates, starting salaries, or license exam passage rates, this fact sheet contains the information as calculated pursuant to state law.
Any questions a student may have regarding this fact sheet that have not been satisfactorily answered by the institution may be directed to the Bureau for Private Postsecondary Education at 2535 Capitol Oaks Drive, Suite 400, Sacramento, CA 95833, www.bppe.ca.gov, toll-free telephone number (888) 370-7589 or by fax (916) 263-1897.
Student Name - Print
Student Signature Date
School Official Date

Published: January 1, 2021

Page 6 of 9

NIU COLLEGE

5959 Topanga Cyn Blvd. 110 Woodland Hills, CA 91367 | 818-347-9400 | www.niu-college.com

Definitions

- "Number of Students Who Began the Program" means the number of students who began a program who were scheduled to complete the program within 100% of the published program length within the reporting calendar year and excludes all students who cancelled during the cancellation period.
- "Students Available for Graduation" is the number of students who began the program minus the number of students who have died, been incarcerated, or been called to active military duty.
- "Number of On-time Graduates" is the number of students who completed the program within 100% of the published program length within the reporting calendar year.
- "On-time Completion Rate" is the number of on-time graduates divided by the number of students available for graduation.
- "150% Graduates" is the number of students who completed the program within 150% of the program length (includes on-time graduates).
- "150% Completion Rate" is the number of students who completed the program in the reported calendar year within 150% of the published program length, including on-time graduates, divided by the number of students available for graduation.
- "Graduates Available for Employment" means the number of graduates minus the number of graduates unavailable for employment.
- "Graduates Unavailable for Employment" means the graduates who, after graduation, die, become incarcerated, are called to active military duty, are international students that leave the United States or do not have a visa allowing employment in the United States, or are continuing their education in an accredited or bureau-approved postsecondary institution.
- "Graduates Employed in the Field" means graduates who beginning within six months after a student completes the
 applicable educational program are gainfully employed, whose employment has been reported, and for whom the
 institution has documented verification of employment. For occupations for which the state requires passing an
 examination, the six months period begins after the announcement of the examination results for the first
 examination available after a student completes an applicable educational program.
- "Placement Rate Employed in the Field" is calculated by dividing the number of graduates gainfully employed in the field by the number of graduates available for employment.
- "Number of Graduates Taking Exam" is the number of graduates who took the first available exam in the reported calendar year.

Published: January 1, 2021

Page 7 of 9



5959 Topanga Cyn Blvd. 110 Woodland Hills, CA 91367 | 818-347-9400 | www.niu-college.com

- "First Available Exam Date" is the date for the first available exam after a student completed a program.
- "Passage Rate" is calculated by dividing the number of graduates who passed the exam by the number of graduates who took the reported licensing exam.
- "Number Who Passed First Available Exam" is the number of graduates who took and passed the first available licensing exam after completing the program.
- "Salary" is as reported by graduate or graduate's employer.
- "No Salary Information Reported" is the number of graduates for whom, after making reasonable attempts, the school was not able to obtain salary information.


Published: January 1, 2021

Page 8 of 9



5959 Topanga Cyn Blvd. 110 Woodland Hills, CA 91367 | 818-347-9400 | www.niu-college.com

STUDENT'S RIGHT TO CANCEL



Published: January 1, 2021

Page 9 of 9



5959 Topanga Cyn Blvd. 110 Woodland Hills, CA 91367 | 818-347-9400 | www.niu-college.com

SCHOOL PERFORMANCE FACT SHEET CALENDAR YEARS 2020 & 2021

Paralegal - 449 Hours

On-Time Completion Rates (Graduation

Includes data for the two calendar years prior to reporting.

Rates)

Calendar Year	Number of Students Who Began the Program	Students Available for Graduation	Number of On- Time Graduates	On-Time Completion Rate
2020	6	6	6	100%
2021	11	10	10	90%

Student's Initials:	_ Date:
Initial only after you have h	ad sufficient time to read and understand the information.

150% TABLE OPTIONAL \

Students Completing Within 150% of the Published Program Length

Calendar Year	Number of Students Who Began the	Students Available for	150% Graduates	150% Completion Rate
	Program	Graduation		
2020	0	0	0	0
2021	0	0	0	0
**20XX				
**20XY				

^{**}Included if the program is more than one year in length.

Student's Initials	:: Date:	
Initial only after y	ou have had sufficient time	e to read and understand the information

Published: January 1, 2021

Page 1 of 9



5959 Topanga Cyn Blvd. 110 Woodland Hills, CA 91367 | 818-347-9400 | www.niu-college.com

Job Placement Rates (includes data for the two calendar years prior to reporting)

Calendar Year	Number of Students	Number of Graduates	Graduates Available for	Graduates Employed in the	Placement Rate % Employed in the
	Who Began		Employment	Field	Field
	Program				
2020	6	6	4	4	100%
2021	11	10	10	10	100%

You may obtain from the institution a list of the employment positions determined to be in the field for which a student received education and training. For more information, please contact NIU College at 818-347-9400.

Gainfully Employed Categories (includes data for the two calendar years prior to reporting)

Part-Time vs. Full-Time Employment

Calendar Year	Graduate Employed in the Field 20-29 Hours Per Week	Graduates Employed in the Field at Least 30 Hours Per Week	Total Graduates Employed in the Field
2020	0	4	4
2021	0	10	10

Single Position vs. Concurrent Aggregated Position

Calendar Year	Graduates Employed in the Field in a Single Position	Graduates Employed in the Field in Concurrent Aggregated Positions	Total Graduates Employed in the Field
2020	4	0	4
2021	10	0	10

Published: January 1, 2021

Page 2 of 9



5959 Topanga Cyn Blvd. 110 Woodland Hills, CA 91367 | 818-347-9400 | www.niu-college.com

Self-Employed / Freelance Positions

Calendar Year	Graduates Employed who are Self- Employed or Working Freelance	Total Graduates Employed in the Field
2020	0	0
2021	0	0

Institutional Employment

Calendar Year	Graduates Employed in the Field who are Employed by the Institution, an Employer Owned by the Institution, or an Employer who Shares Ownership with the Institution.	Total Graduates Employed in the Field
2020	0	0
2021	0	0

Student's Initials:	Date:
Initial only after you have ha	ad sufficient time to read and understand the information.

IF the majority of graduates from this program obtain jobs in self-employment or freelance work add:

This program may result in freelance or self-employment.

- The work available to graduates of this program is usually for freelance or self-employment.
- This type of work may not be consistent.
- The period of employment can range from one day to weeks to several months.
- Hours worked in a day or week may be more or less than the traditional 8 hour work day or 40 hour work week.
- You can expect to spend unpaid time expanding your networks, advertising, promoting your services, or honing your skills.
- Once graduates begin to work freelance or are self-employed, they will be asked to provide documentation that they
 are employed as such so that they may be counted as placed for our job placement records.
- Students initialing this disclosure understand that either a majority or all of this school's graduates are employed in this manner and understand what comprises this work style.

Student's Initials:	Date:		
Only initial after ye	ou have had sufficient ti	me to read and understan	d the information.

Published: January 1, 2021

Page 3 of 9



5959 Topanga Cyn Blvd. 110 Woodland Hills, CA 91367 | 818-347-9400 | www.niu-college.com

License Examination Passage Rates (includes data for the two calendar years prior to reporting)

First Available Exam Date	Date Exam Results Announced	Number of Graduates in Calendar Year	Number of Graduates Taking Exam	Number Who Passed Exam	Number Who Failed Exam	Passage Rate
		N/A	N/A	N/A	N/A	N/A
		N/A	N/A	N/A	N/A	N/A

Licensure examination passage data is not available from the state agency administering the examination. We are unable to collect date from graduates.

Student's Initials: _	Date:	
Initial only after yo	ou have had sufficient time t	to read and understand the information.

OR

Calendar Year	Number of Graduates in	Number of Graduates	Number Who Passed First	Number Who Failed First	Passage Rate
	Calendar Year	Taking Exam	Available Exam Exam	Available Exam	
2020	0	0	0	0	0
2021	0	0	0	0	0

Licensure examination passage data is not available from the state agency administering the examination. We are unable to collect date from graduates.

Student's Initials	:: Date:			
Initial only after y	ou have had sufficien	it time to read and	understand	the information.

Published: January 1, 2021

Page 4 of 9



5959 Topanga Cyn Blvd. 110 Woodland Hills, CA 91367 | 818-347-9400 | www.niu-college.com

Salary and Wage Information (includes data for the two calendar years prior to reporting)

Annual salary and wages reported for graduates employed in the field.

Calendar Year	Graduates Available for Employment	Graduates Employed in Field	\$20,001 - \$25,000	•	•	•	No Salary Information Reported
2020	4	4	0	3	1	0	0
2021	10	10	0	2	8	0	0

A list of sources used to substantiate salary disclosures is available from the school.

Student's Initials:		 t time to read and underst	tand the inf	ormation
illitial offig after you flav	re nau Sumcien	t time to read and undersi	and the mi	omation.
		Cost of Educational F	<u>Program</u>	
Total charges for the programay be incurred if the programay			\$5,683.00	Additional charges
Student's Initials:	Date:			

Initial only after you have had sufficient time to read and understand the information.

Federal Student Loan Debt

Most recent three	The percentage of	The average amount of	The percentage of
year cohort default	enrolled students in	federal student loan debt	graduates in 2021
rate, as reported by	2021 receiving federal	of 2021 graduates who	who took out
the United State	student loans to pay	took out federal student	federal student
Department of	for this program.	loans at this institution.	loans to pay for this
Education. ¹			program.
1.7	0	0	0

¹The percentage of students who defaulted on their federal student loans is called the Cohort Default Rate (CDR). It shows the percentage of this school's students who were more than 270 days (9 months) behind on their federal student loans within three years of when the first payment was due. This is the most recent CDR reported by the U.S. Department of Education.

Published: January 1, 2021

Page 5 of 9

NIU COLLEGE

5959 Topanga Cyn Blvd. 110 Woodland Hills, CA 91367 | 818-347-9400 | www.niu-college.com

Student+s Initials: Date:	
initial only after you have had sufficient t	me to read and understand the information.
•	e for federal student loans. This institution does not meet the U.S. allow its students to participate in federal student aid programs.
Student÷s Initials: Date: Initial only after you have had sufficient t	me to read and understand the information.
	rivate Postsecondary Education. Regardless of any information you may have s, starting salaries, or license exam passage rates, this fact sheet contains the lw.
may be directed to the Bureau for Private	ng this fact sheet that have not been satisfactorily answered by the institution Postsecondary Education at 2535 Capitol Oaks Drive, Suite 400, Sacramento, none number (888) 370-7589 or by fax (916) 263-1897.
Student Name - Print	
Student Signature	 Date
School Official	

Published: January 1, 2021

Page 6 of 9

NIU COLLEGE

5959 Topanga Cyn Blvd. 110 Woodland Hills, CA 91367 | 818-347-9400 | www.niu-college.com

Definitions

- "Number of Students Who Began the Program" means the number of students who began a program who were scheduled to complete the program within 100% of the published program length within the reporting calendar year and excludes all students who cancelled during the cancellation period.
- "Students Available for Graduation" is the number of students who began the program minus the number of students who have died, been incarcerated, or been called to active military duty.
- "Number of On-time Graduates" is the number of students who completed the program within 100% of the published program length within the reporting calendar year.
- "On-time Completion Rate" is the number of on-time graduates divided by the number of students available for graduation.
- "150% Graduates" is the number of students who completed the program within 150% of the program length (includes on-time graduates).
- "150% Completion Rate" is the number of students who completed the program in the reported calendar year within 150% of the published program length, including on-time graduates, divided by the number of students available for graduation.
- "Graduates Available for Employment" means the number of graduates minus the number of graduates unavailable for employment.
- "Graduates Unavailable for Employment" means the graduates who, after graduation, die, become incarcerated, are called to active military duty, are international students that leave the United States or do not have a visa allowing employment in the United States, or are continuing their education in an accredited or bureau-approved postsecondary institution.
- "Graduates Employed in the Field" means graduates who beginning within six months after a student completes the
 applicable educational program are gainfully employed, whose employment has been reported, and for whom the
 institution has documented verification of employment. For occupations for which the state requires passing an
 examination, the six months period begins after the announcement of the examination results for the first
 examination available after a student completes an applicable educational program.
- "Placement Rate Employed in the Field" is calculated by dividing the number of graduates gainfully employed in the field by the number of graduates available for employment.
- "Number of Graduates Taking Exam" is the number of graduates who took the first available exam in the reported calendar year.

Published: January 1, 2021

Page 7 of 9



5959 Topanga Cyn Blvd. 110 Woodland Hills, CA 91367 | 818-347-9400 | www.niu-college.com

- "First Available Exam Date" is the date for the first available exam after a student completed a program.
- "Passage Rate" is calculated by dividing the number of graduates who passed the exam by the number of graduates who took the reported licensing exam.
- "Number Who Passed First Available Exam" is the number of graduates who took and passed the first available licensing exam after completing the program.
- "Salary" is as reported by graduate or graduate's employer.
- "No Salary Information Reported" is the number of graduates for whom, after making reasonable attempts, the school was not able to obtain salary information.


Published: January 1, 2021

Page 8 of 9



5959 Topanga Cyn Blvd. 110 Woodland Hills, CA 91367 | 818-347-9400 | www.niu-college.com

STUDENT'S RIGHT TO CANCEL



Published: January 1, 2021

Page 9 of 9