

5959 Topanga Cyn Blvd. 110 Woodland Hills, CA 91367 | 818-347-9400 | www.niu-college.com

SCHOOL PERFORMANCE FACT SHEET CALENDAR YEARS 2021 & 2022

Administrative Medical Assistant - 240 Hours

On-Time Completion Rates (Graduation Rates)

Includes data for the two calendar years prior to reporting.

Calendar Year	Number of Students Who Began the Program	Students Available for Graduation	Number of On- Time Graduates	On-Time Completion Rate
2021	2	2	2	100%
2022	1	1	1	100%

Student's Initials:	Date:	
Initial only after vo	ou have had sufficient tin	ne to read and understand the information.

150% TABLE OPTIONAL \

Students Completing Within 150% of the Published Program Length

Calendar Year	Number of Students Who Began the	Students Available for	150% Graduates	150% Completion Rate
1001	Program	Graduation	O lududioo	Completion Rate
2021	0	0	0	0
2022	0	0	0	0
**20XX				
**20XY				

^{**}Included if the program is more than one year in length.

Student's Initials	:: Date:	
Initial only after y	ou have had sufficient time	e to read and understand the information

Published: January 1, 2021

Page 1 of 9



5959 Topanga Cyn Blvd. 110 Woodland Hills, CA 91367 | 818-347-9400 | www.niu-college.com

Job Placement Rates (includes data for the two calendar years prior to reporting)

Calendar Year	Number of Students Who Began Program	Number of Graduates	Graduates Available for Employment	Graduates Employed in the Field	Placement Rate % Employed in the Field
2021	2	2	1	1	100%
2022	1	1	1	1	100%

You may obtain from the institution a list of the employment positions determined to be in the field for which a student received education and training. For more information, please contact NIU College at 818-347-9400.

Gainfully Employed Categories (includes data for the two calendar years prior to reporting)

Part-Time vs. Full-Time Employment

Calendar Year	Graduate Employed in the Field 20-29 Hours Per Week	Graduates Employed in the Field at Least 30 Hours Per Week	Total Graduates Employed in the Field
2021	0	1	1
2022	0	1	1

Single Position vs. Concurrent Aggregated Position

Calendar Year	Graduates Employed in the Field in a Single Position	Graduates Employed in the Field in Concurrent Aggregated Positions	Total Graduates Employed in the Field
2021	1	0	1
2022	1	0	1

Published: January 1, 2021

Page 2 of 9



5959 Topanga Cyn Blvd. 110 Woodland Hills, CA 91367 | 818-347-9400 | www.niu-college.com

Self-Employed / Freelance Positions

Calendar Year	Graduates Employed who are Self- Employed or Working Freelance	Total Graduates Employed in the Field
2021	0	0
2022	0	0

Institutional Employment

Calendar Year	Graduates Employed in the Field who are Employed by the Institution, an Employer Owned by the Institution, or an Employer who Shares Ownership with the Institution.	Total Graduates Employed in the Field
2021	0	0
2022	0	0

Student's	Initials	:: Date	
Initial only	after y	ou have had su	ficient time to read and understand the information.

IF the majority of graduates from this program obtain jobs in self-employment or freelance work add:

This program may result in freelance or self-employment.

- The work available to graduates of this program is usually for freelance or self-employment.
- This type of work may not be consistent.
- The period of employment can range from one day to weeks to several months.
- Hours worked in a day or week may be more or less than the traditional 8 hour work day or 40 hour work week.
- You can expect to spend unpaid time expanding your networks, advertising, promoting your services, or honing your skills.
- Once graduates begin to work freelance or are self-employed, they will be asked to provide documentation that they are employed as such so that they may be counted as placed for our job placement records.
- Students initialing this disclosure understand that either a majority or all of this school's graduates are employed in this manner and understand what comprises this work style.

Student's Initials:	Date:			
Only initial after y	ou have had sufficient t	ime to read and	understand the	information.

Published: January 1, 2021

Page 3 of 9



5959 Topanga Cyn Blvd. 110 Woodland Hills, CA 91367 | 818-347-9400 | www.niu-college.com

License Examination Passage Rates (includes data for the two calendar years prior to reporting)

First Available Exam Date	Date Exam Results Announced	Number of Graduates in Calendar Year	Number of Graduates Taking Exam	Number Who Passed Exam	Number Who Failed Exam	Passage Rate
		N/A	N/A	N/A	N/A	N/A
		N/A	N/A	N/A	N/A	N/A

Licensure examination passage data is not available from the state agency administering the examination. We are unable to collect date from graduates.

Student's Initials:	Date:			
Initial only after you ha	ve had sufficie	nt time to read an	d understand t	the information.

OR

Calendar	Number of	Number of	Number Who	Number Who	Passage
Year	Graduates in Calendar Year	Graduates Taking Exam	Passed First Available Exam Exam	Failed First Available Exam	Rate
2021	0	0	0	0	0
2022	0	0	0	0	0

Licensure examination passage data is not available from the state agency administering the examination. We are unable to collect date from graduates.

Student's Initials:	Date:	
Initial only after ye	ou have had sufficient time	e to read and understand the information.

Published: January 1, 2021

Page 4 of 9



5959 Topanga Cyn Blvd. 110 Woodland Hills, CA 91367 | 818-347-9400 | www.niu-college.com

Salary and Wage Information (includes data for the two calendar years prior to reporting)

Annual salary and wages reported for graduates employed in the field.

Calendar Year	Graduates Available for Employment	Graduates Employed in Field	-	•	\$40,001 - \$45,000	•	No Salary Information Reported
2021	1	1	0	0	0	0	1
2022	1	1	0	1	0	0	0

A list of sources used to substantiate salary disclosures is available from the school.

Student's Initials:	Date:	
Initial only after you ha	ve had sufficie	ent time to read and understand the information.
		Cost of Educational Program
, ,		completing on-time in 2022: \$4,937.50.00 program is not completed on-time.

Student's Initials: Date: _____

Initial only after you have had sufficient time to read and understand the information.

Federal Student Loan Debt

Most recent three	The percentage of	The average amount of	The percentage of
year cohort default	enrolled students in	federal student loan debt	graduates in 2021
rate, as reported by	2021 receiving federal	of 2021 graduates who	who took out
the United State	student loans to pay	took out federal student	federal student
Department of	for this program.	loans at this institution.	loans to pay for this
Education. ¹			program.
0	0	0	0

¹The percentage of students who defaulted on their federal student loans is called the Cohort Default Rate (CDR). It shows the percentage of this school's students who were more than 270 days (9 months) behind on their federal student loans within three years of when the first payment was due. This is the most recent CDR reported by the U.S. Department of Education.

Published: January 1, 2021

Page 5 of 9



5959 Topanga Cyn Blvd. 110 Woodland Hills, CA 91367 | 818-347-9400 | www.niu-college.com

Student's Initials:		
Initial only after you have h	ad sufficient time to read and understan	d the information.
	are not eligible for federal student loans. eria that would allow its students to participa	
·	···	, ,
Student's Initials:		
Initial only after you have h	ad sufficient time to read and understan	d the information.
	placement rates, starting salaries, or licens	ation. Regardless of any information you may have se exam passage rates, this fact sheet contains the
may be directed to the Burea	au for Private Postsecondary Education a	e not been satisfactorily answered by the institution t 2535 Capitol Oaks Drive, Suite 400, Sacramento,
CA 95633, www.pppe.ca.gov	, toll-free telephone number (888) 370-758	9 of by lax (916) 263-1697.
Student Name - Print		
Student Signature		Date
School Official		 Date

Published: January 1, 2021

Page 6 of 9

NIU

NIU COLLEGE

5959 Topanga Cyn Blvd. 110 Woodland Hills, CA 91367 | 818-347-9400 | www.niu-college.com

Definitions

- "Number of Students Who Began the Program" means the number of students who began a program who were scheduled to complete the program within 100% of the published program length within the reporting calendar year and excludes all students who cancelled during the cancellation period.
- "Students Available for Graduation" is the number of students who began the program minus the number of students who have died, been incarcerated, or been called to active military duty.
- "Number of On-time Graduates" is the number of students who completed the program within 100% of the published program length within the reporting calendar year.
- "On-time Completion Rate" is the number of on-time graduates divided by the number of students available for graduation.
- "150% Graduates" is the number of students who completed the program within 150% of the program length (includes on-time graduates).
- "150% Completion Rate" is the number of students who completed the program in the reported calendar year within 150% of the published program length, including on-time graduates, divided by the number of students available for graduation.
- "Graduates Available for Employment" means the number of graduates minus the number of graduates unavailable for employment.
- "Graduates Unavailable for Employment" means the graduates who, after graduation, die, become incarcerated, are called to active military duty, are international students that leave the United States or do not have a visa allowing employment in the United States, or are continuing their education in an accredited or bureau-approved postsecondary institution.
- "Graduates Employed in the Field" means graduates who beginning within six months after a student completes the applicable educational program are gainfully employed, whose employment has been reported, and for whom the institution has documented verification of employment. For occupations for which the state requires passing an examination, the six months period begins after the announcement of the examination results for the first examination available after a student completes an applicable educational program.
- "Placement Rate Employed in the Field" is calculated by dividing the number of graduates gainfully employed in the field by the number of graduates available for employment.
- "Number of Graduates Taking Exam" is the number of graduates who took the first available exam in the reported calendar year.

Published: January 1, 2021

Page 7 of 9



5959 Topanga Cyn Blvd. 110 Woodland Hills, CA 91367 | 818-347-9400 | www.niu-college.com

- "First Available Exam Date" is the date for the first available exam after a student completed a program.
- "Passage Rate" is calculated by dividing the number of graduates who passed the exam by the number of graduates who took the reported licensing exam.
- "Number Who Passed First Available Exam" is the number of graduates who took and passed the first available licensing exam after completing the program.
- "Salary" is as reported by graduate or graduate's employer.
- "No Salary Information Reported" is the number of graduates for whom, after making reasonable attempts, the school was not able to obtain salary information.

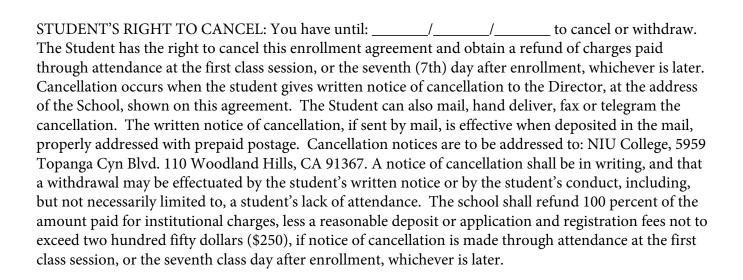
Published: January 1, 2021

Page 8 of 9



5959 Topanga Cyn Blvd. 110 Woodland Hills, CA 91367 | 818-347-9400 | www.niu-college.com

STUDENT'S RIGHT TO CANCEL



Published: January 1, 2021

Page 9 of 9



5959 Topanga Cyn Blvd. 110 Woodland Hills, CA 91367 | 818-347-9400 | www.niu-college.com

SCHOOL PERFORMANCE FACT SHEET CALENDAR YEARS 2021 & 2022

Advanced HVAC Technology - 220 Hours

On-Time Completion Rates (Graduation Rates)

Includes data for the two calendar years prior to reporting.

Calendar Year	Number of Students Who Began the Program	Students Available for Graduation	Number of On- Time Graduates	On-Time Completion Rate
2021	17	17	17	100%
2022	21	18	14	78%

Student's Initials	: Date:	
Initial only after y	ou have had sufficient tin	ne to read and understand the information.

150% TABLE OPTIONAL \

Students Completing Within 150% of the Published Program Length

Calendar Year	Number of Students Who Began the	Students Available for	150% Graduates	150% Completion Rate
1001	Program	Graduation	O lududioo	Completion Rate
2021	0	0	0	0
2022	0	0	0	0
**20XX				
**20XY				

^{**}Included if the program is more than one year in length.

Student's Initials	: Date:		
Initial only after v	ou have had sufficient tir	ne to read and understan	d the information.

Published: January 1, 2021

Page 1 of 9



5959 Topanga Cyn Blvd. 110 Woodland Hills, CA 91367 | 818-347-9400 | www.niu-college.com

Job Placement Rates (includes data for the two calendar years prior to reporting)

Calendar	Number of	Number of	Graduates	Graduates	Placement Rate %
Year	Students	Graduates	Available for	Employed in the	•
	Who		Employment	Field	Field
	Began				
	Program				
2021	17	17	17	17	100%
2022	21	14	6	5	83%

You may obtain from the institution a list of the employment positions determined to be in the field for which a student received education and training. For more information, please contact NIU College at 818-347-9400.

Gainfully Employed Categories (includes data for the two calendar years prior to reporting)

Part-Time vs. Full-Time Employment

Calendar Year	Graduate Employed in the Field 20-29 Hours Per Week	Graduates Employed in the Field at Least 30 Hours Per Week	Total Graduates Employed in the Field
2021	0	14	14
2022	0	5	5

Single Position vs. Concurrent Aggregated Position

Calendar Year	Graduates Employed in the Field in a Single Position	Graduates Employed in the Field in Concurrent Aggregated Positions	Total Graduates Employed in the Field
2021	14	0	14
2022	5	0	5

Published: January 1, 2021

Page 2 of 9



5959 Topanga Cyn Blvd. 110 Woodland Hills, CA 91367 | 818-347-9400 | www.niu-college.com

Self-Employed / Freelance Positions

Calendar Year	Graduates Employed who are Self- Employed or Working Freelance	Total Graduates Employed in the Field
2021	0	0
2022	0	0

Institutional Employment

Calendar Year	Graduates Employed in the Field who are Employed by the Institution, an Employer Owned by the Institution, or an Employer who Shares Ownership with the Institution.	Total Graduates Employed in the Field
2021	0	0
2022	0	0

Student's	Initials	:: Date	
Initial only	after y	ou have had su	ficient time to read and understand the information.

IF the majority of graduates from this program obtain jobs in self-employment or freelance work add:

This program may result in freelance or self-employment.

- The work available to graduates of this program is usually for freelance or self-employment.
- This type of work may not be consistent.
- The period of employment can range from one day to weeks to several months.
- Hours worked in a day or week may be more or less than the traditional 8 hour work day or 40 hour work week.
- You can expect to spend unpaid time expanding your networks, advertising, promoting your services, or honing your skills.
- Once graduates begin to work freelance or are self-employed, they will be asked to provide documentation that they are employed as such so that they may be counted as placed for our job placement records.
- Students initialing this disclosure understand that either a majority or all of this school's graduates are employed in this manner and understand what comprises this work style.

Student's Initials:	Date:			
Only initial after y	ou have had sufficient t	ime to read and	understand the	information.

Published: January 1, 2021

Page 3 of 9



5959 Topanga Cyn Blvd. 110 Woodland Hills, CA 91367 | 818-347-9400 | www.niu-college.com

License Examination Passage Rates (includes data for the two calendar years prior to reporting)

First Available Exam Date	Date Exam Results Announced	Number of Graduates in Calendar Year	Number of Graduates Taking Exam	Number Who Passed Exam		Passage Rate
		N/A	N/A	N/A	N/A	N/A
		N/A	N/A	N/A	N/A	N/A

Licensure examination passage data is not available from the state agency administering the examination. We are unable to collect date from graduates.

Student's Initials:	Date:
Initial only after you have h	ad sufficient time to read and understand the information.

OR

Calendar	Number of	Number of	Number Who	Number Who	Passage
Year	Graduates in Calendar Year	Graduates Taking Exam	Passed First Available Exam Exam	Failed First Available Exam	Rate
2021	0	0	0	0	0
2022	14	11	11	0	100%

Licensure examination passage data is not available from the state agency administering the examination. We are unable to collect date from graduates.

Student's Initials:	: Date:		
Initial only after y	ou have had sufficient tir	me to read and understand th	he information.

Published: January 1, 2021

Page 4 of 9



5959 Topanga Cyn Blvd. 110 Woodland Hills, CA 91367 | 818-347-9400 | www.niu-college.com

Salary and Wage Information (includes data for the two calendar years prior to reporting)

Annual salary and wages reported for graduates employed in the field.

Calendar Year	Graduates Available for Employment	Graduates Employed in Field	\$20,001 - \$25,000	•	•	•	No Salary Information Reported
2021	14	14	0	4	9	0	1
2022	6	5	0	3	2	0	0

A list of sources used to substantiate salary disclosures is available from the school.

Student's initials:	Date:
Initial only after you have	e had sufficient time to read and understand the information.
	Cost of Educational Program
	m for students completing on-time in 2022: \$13,025.50 ncurred if the program is not completed on-time.

Initial only after you have had sufficient time to read and understand the information.

Student's Initials: _____ Date: __

Federal Student Loan Debt

Most recent three	The percentage of	The average amount of	The percentage of
year cohort default	enrolled students in	federal student loan debt	graduates in 2021
rate, as reported by	2021 receiving federal	of 2021 graduates who	who took out
the United State	student loans to pay	took out federal student	federal student
Department of	for this program.	loans at this institution.	loans to pay for this
Education. ¹			program.
0	0	0	0

¹The percentage of students who defaulted on their federal student loans is called the Cohort Default Rate (CDR). It shows the percentage of this school's students who were more than 270 days (9 months) behind on their federal student loans within three years of when the first payment was due. This is the most recent CDR reported by the U.S. Department of Education.

Published: January 1, 2021

Page 5 of 9



5959 Topanga Cyn Blvd. 110 Woodland Hills, CA 91367 | 818-347-9400 | www.niu-college.com

Student's Initials:	Date:		
Initial only after you have h	ad sufficient time to read and un	derstand the information.	
	•	nt loans. This institution does not meet the participate in federal student aid programs.	U.S.
Student's Initials	Data		
Initial only after you have h	_Date: ad sufficient time to read and un	nderstand the information.	
	placement rates, starting salaries,	ary Education. Regardless of any information or license exam passage rates, this fact she	-
may be directed to the Bure	au for Private Postsecondary Edu	hat have not been satisfactorily answered by cation at 2535 Capitol Oaks Drive, Suite 400 370-7589 or by fax (916) 263-1897.	
Student Name - Print			
Student Signature		Date	
School Official		 Date	

Published: January 1, 2021

Page 6 of 9

NIU

NIU COLLEGE

5959 Topanga Cyn Blvd. 110 Woodland Hills, CA 91367 | 818-347-9400 | www.niu-college.com

Definitions

- "Number of Students Who Began the Program" means the number of students who began a program who were scheduled to complete the program within 100% of the published program length within the reporting calendar year and excludes all students who cancelled during the cancellation period.
- "Students Available for Graduation" is the number of students who began the program minus the number of students who have died, been incarcerated, or been called to active military duty.
- "Number of On-time Graduates" is the number of students who completed the program within 100% of the published program length within the reporting calendar year.
- "On-time Completion Rate" is the number of on-time graduates divided by the number of students available for graduation.
- "150% Graduates" is the number of students who completed the program within 150% of the program length (includes on-time graduates).
- "150% Completion Rate" is the number of students who completed the program in the reported calendar year within 150% of the published program length, including on-time graduates, divided by the number of students available for graduation.
- "Graduates Available for Employment" means the number of graduates minus the number of graduates unavailable for employment.
- "Graduates Unavailable for Employment" means the graduates who, after graduation, die, become incarcerated, are called to active military duty, are international students that leave the United States or do not have a visa allowing employment in the United States, or are continuing their education in an accredited or bureau-approved postsecondary institution.
- "Graduates Employed in the Field" means graduates who beginning within six months after a student completes the
 applicable educational program are gainfully employed, whose employment has been reported, and for whom the
 institution has documented verification of employment. For occupations for which the state requires passing an
 examination, the six months period begins after the announcement of the examination results for the first
 examination available after a student completes an applicable educational program.
- "Placement Rate Employed in the Field" is calculated by dividing the number of graduates gainfully employed in the field by the number of graduates available for employment.
- "Number of Graduates Taking Exam" is the number of graduates who took the first available exam in the reported calendar year.

Published: January 1, 2021

Page 7 of 9



5959 Topanga Cyn Blvd. 110 Woodland Hills, CA 91367 | 818-347-9400 | www.niu-college.com

- "First Available Exam Date" is the date for the first available exam after a student completed a program.
- "Passage Rate" is calculated by dividing the number of graduates who passed the exam by the number of graduates who took the reported licensing exam.
- "Number Who Passed First Available Exam" is the number of graduates who took and passed the first available licensing exam after completing the program.
- "Salary" is as reported by graduate or graduate's employer.
- "No Salary Information Reported" is the number of graduates for whom, after making reasonable attempts, the school was not able to obtain salary information.


Published: January 1, 2021

Page 8 of 9



5959 Topanga Cyn Blvd. 110 Woodland Hills, CA 91367 | 818-347-9400 | www.niu-college.com

STUDENT'S RIGHT TO CANCEL



Published: January 1, 2021

Page 9 of 9



5959 Topanga Cyn Blvd. 110 Woodland Hills, CA 91367 | 818-347-9400 | www.niu-college.com

SCHOOL PERFORMANCE FACT SHEET CALENDAR YEARS 2021 & 2022

Automotive Technology - 640 Hours

On-Time Completion Rates (Graduation Rates)

Includes data for the two calendar years prior to reporting.

Calendar Year	Number of Students Who Began the Program	Students Available for Graduation	Number of On- Time Graduates	On-Time Completion Rate
2021	0	0	0	0
2022	0	0	0	0

Student's Initials:	
Initial only after you have h	ad sufficient time to read and understand the information.

150% TABLE OPTIONAL \

Students Completing Within 150% of the Published Program Length

Calendar Year	Number of Students Who Began the	Students Available for	150% Graduates	150% Completion Rate
1001	Program	Graduation	O lududioo	Completion Rate
2021	0	0	0	0
2022	0	0	0	0
**20XX				
**20XY				

^{**}Included if the program is more than one year in length.

Student's Initials	: Date:	
Initial only after y	ou have had sufficient time to	read and understand the information.

Published: January 1, 2021

Page 1 of 9



5959 Topanga Cyn Blvd. 110 Woodland Hills, CA 91367 | 818-347-9400 | www.niu-college.com

Job Placement Rates (includes data for the two calendar years prior to reporting)

Calendar	Number of	Number of	Graduates	Graduates	Placement Rate %
Year	Students	Graduates	Available for	Employed in the	• •
	Who		Employment	Field	Field
	Began				
	Program				
2021	0	0	0	0	0
2022	0	0	0	0	0

You may obtain from the institution a list of the employment positions determined to be in the field for which a student received education and training. For more information, please contact NIU College at 818-347-9400.

Gainfully Employed Categories (includes data for the two calendar years prior to reporting)

Part-Time vs. Full-Time Employment

Calendar Year	Graduate Employed in the Field 20-29 Hours Per Week	Graduates Employed in the Field at Least 30 Hours Per Week	Total Graduates Employed in the Field
2021	0	0	0
2022	0	0	0

Single Position vs. Concurrent Aggregated Position

Calendar Year	Graduates Employed in the Field in a Single Position	Graduates Employed in the Field in Concurrent Aggregated Positions	Total Graduates Employed in the Field
2021	0	0	0
2022	0	0	0

Published: January 1, 2021

Page 2 of 9



5959 Topanga Cyn Blvd. 110 Woodland Hills, CA 91367 | 818-347-9400 | www.niu-college.com

Self-Employed / Freelance Positions

Calendar Year	Graduates Employed who are Self- Employed or Working Freelance	Total Graduates Employed in the Field
2021	0	0
2022	0	0

Institutional Employment

Calendar Year	Graduates Employed in the Field who are Employed by the Institution, an Employer Owned by the Institution, or an Employer who Shares Ownership with the Institution.	Total Graduates Employed in the Field
2021	0	0
2022	0	0

Student's	Initials	:: Date	
Initial only	after y	ou have had su	ficient time to read and understand the information.

IF the majority of graduates from this program obtain jobs in self-employment or freelance work add:

This program may result in freelance or self-employment.

- The work available to graduates of this program is usually for freelance or self-employment.
- This type of work may not be consistent.
- The period of employment can range from one day to weeks to several months.
- Hours worked in a day or week may be more or less than the traditional 8 hour work day or 40 hour work week.
- You can expect to spend unpaid time expanding your networks, advertising, promoting your services, or honing your skills.
- Once graduates begin to work freelance or are self-employed, they will be asked to provide documentation that they are employed as such so that they may be counted as placed for our job placement records.
- Students initialing this disclosure understand that either a majority or all of this school's graduates are employed in this manner and understand what comprises this work style.

Student's Initials:	Date:			
Only initial after y	ou have had sufficient t	ime to read and	understand the	information.

Published: January 1, 2021

Page 3 of 9



5959 Topanga Cyn Blvd. 110 Woodland Hills, CA 91367 | 818-347-9400 | www.niu-college.com

License Examination Passage Rates (includes data for the two calendar years prior to reporting)

First Available Exam Date	Date Exam Results Announced	Number of Graduates in Calendar Year	Number of Graduates Taking Exam	Number Who Passed Exam	Number Who Failed Exam	Passage Rate
		N/A	N/A	N/A	N/A	N/A
		N/A	N/A	N/A	N/A	N/A

Licensure examination passage data is not available from the state agency administering the examination. We are unable to collect date from graduates.

Student's Initials:	Date:			
Initial only after you ha	ve had sufficie	nt time to read an	d understand t	the information.

OR

Calendar	Number of	Number of	Number Who	Number Who	Passage
Year	Graduates in Calendar Year	Graduates Taking Exam	Passed First Available Exam Exam	Failed First Available Exam	Rate
2021	0	0	0	0	0
2022	0	0	0	0	0

Licensure examination passage data is not available from the state agency administering the examination. We are unable to collect date from graduates.

Student's Initials:	Date:	
Initial only after ye	ou have had sufficient time	e to read and understand the information.

Published: January 1, 2021

Page 4 of 9



5959 Topanga Cyn Blvd. 110 Woodland Hills, CA 91367 | 818-347-9400 | www.niu-college.com

Salary and Wage Information (includes data for the two calendar years prior to reporting)

Annual salary and wages reported for graduates employed in the field.

Calendar Year	Graduates Available for Employment	Graduates Employed in Field	-	•	\$40,001 - \$45,000	•	No Salary Information Reported
2021	0	0	0	0	0	0	0
2022	0	0	0	0	0	0	0

A list of sources used to substantiate salary disclosures is available from the school.

Student's Initials:	
Initial only after you have	had sufficient time to read and understand the information.
	Cost of Educational Program
	for students completing on-time in 2022: \$16,575.00 curred if the program is not completed on-time.
Student's Initials:	Date:

Initial only after you have had sufficient time to read and understand the information.

Federal Student Loan Debt

Most recent three	The percentage of	The average amount of	The percentage of
year cohort default	enrolled students in	federal student loan debt	graduates in 2021
rate, as reported by	2021 receiving federal	of 2021 graduates who	who took out
the United State	student loans to pay	took out federal student	federal student
Department of	for this program.	loans at this institution.	loans to pay for this
Education. ¹			program.
0	0	0	0

¹The percentage of students who defaulted on their federal student loans is called the Cohort Default Rate (CDR). It shows the percentage of this school's students who were more than 270 days (9 months) behind on their federal student loans within three years of when the first payment was due. This is the most recent CDR reported by the U.S. Department of Education.

Published: January 1, 2021

Page 5 of 9



5959 Topanga Cyn Blvd. 110 Woodland Hills, CA 91367 | 818-347-9400 | www.niu-college.com

Student's Initials: Date:	
Initial only after you have had suf	cient time to read and understand the information.
	eligible for federal student loans. This institution does not meet the U.S. would allow its students to participate in federal student aid programs.
Student's Initials: Date: Initial only after you have had suf	cient time to read and understand the information.
	tu for Private Postsecondary Education. Regardless of any information you may have ent rates, starting salaries, or license exam passage rates, this fact sheet contains the state law.
may be directed to the Bureau for	regarding this fact sheet that have not been satisfactorily answered by the institution rivate Postsecondary Education at 2535 Capitol Oaks Drive, Suite 400, Sacramento, e telephone number (888) 370-7589 or by fax (916) 263-1897.
Student Name - Print	
Student Signature	Date
School Official	Date

Published: January 1, 2021

Page 6 of 9

NIU

NIU COLLEGE

5959 Topanga Cyn Blvd. 110 Woodland Hills, CA 91367 | 818-347-9400 | www.niu-college.com

Definitions

- "Number of Students Who Began the Program" means the number of students who began a program who were scheduled to complete the program within 100% of the published program length within the reporting calendar year and excludes all students who cancelled during the cancellation period.
- "Students Available for Graduation" is the number of students who began the program minus the number of students who have died, been incarcerated, or been called to active military duty.
- "Number of On-time Graduates" is the number of students who completed the program within 100% of the published program length within the reporting calendar year.
- "On-time Completion Rate" is the number of on-time graduates divided by the number of students available for graduation.
- "150% Graduates" is the number of students who completed the program within 150% of the program length (includes on-time graduates).
- "150% Completion Rate" is the number of students who completed the program in the reported calendar year within 150% of the published program length, including on-time graduates, divided by the number of students available for graduation.
- "Graduates Available for Employment" means the number of graduates minus the number of graduates unavailable for employment.
- "Graduates Unavailable for Employment" means the graduates who, after graduation, die, become incarcerated, are called to active military duty, are international students that leave the United States or do not have a visa allowing employment in the United States, or are continuing their education in an accredited or bureau-approved postsecondary institution.
- "Graduates Employed in the Field" means graduates who beginning within six months after a student completes the
 applicable educational program are gainfully employed, whose employment has been reported, and for whom the
 institution has documented verification of employment. For occupations for which the state requires passing an
 examination, the six months period begins after the announcement of the examination results for the first
 examination available after a student completes an applicable educational program.
- "Placement Rate Employed in the Field" is calculated by dividing the number of graduates gainfully employed in the field by the number of graduates available for employment.
- "Number of Graduates Taking Exam" is the number of graduates who took the first available exam in the reported calendar year.

Published: January 1, 2021

Page 7 of 9



5959 Topanga Cyn Blvd. 110 Woodland Hills, CA 91367 | 818-347-9400 | www.niu-college.com

- "First Available Exam Date" is the date for the first available exam after a student completed a program.
- "Passage Rate" is calculated by dividing the number of graduates who passed the exam by the number of graduates who took the reported licensing exam.
- "Number Who Passed First Available Exam" is the number of graduates who took and passed the first available licensing exam after completing the program.
- "Salary" is as reported by graduate or graduate's employer.
- "No Salary Information Reported" is the number of graduates for whom, after making reasonable attempts, the school was not able to obtain salary information.


Published: January 1, 2021

Page 8 of 9



5959 Topanga Cyn Blvd. 110 Woodland Hills, CA 91367 | 818-347-9400 | www.niu-college.com

STUDENT'S RIGHT TO CANCEL



Published: January 1, 2021

Page 9 of 9



5959 Topanga Cyn Blvd. 110 Woodland Hills, CA 91367 | 818-347-9400 | www.niu-college.com

SCHOOL PERFORMANCE FACT SHEET CALENDAR YEARS 2021 & 2022

Certified Phlebotomy Technician - 80 Hours

On-Time Completion Rates (Graduation Rates)

Includes data for the two calendar years prior to reporting.

Calendar Year	Number of Students Who Began the Program	Students Available for Graduation	Number of On- Time Graduates	On-Time Completion Rate
2021	126	49	48	98%
2022	54	52	47	90%

Student's Initials:	Date:
Initial only after you have ha	ad sufficient time to read and understand the information.

150% TABLE OPTIONAL \

Students Completing Within 150% of the Published Program Length

Calendar Year	Number of Students Who Began the	Students Available for	150% Graduates	150% Completion Rate
1001	Program	Graduation	O lududioo	Completion Rate
2021	0	0	0	0
2022	0	0	0	0
**20XX				
**20XY				

^{**}Included if the program is more than one year in length.

Student's Init	ials:	Date:
Initial only aft	ter you have ha	d sufficient time to read and understand the information.

Published: January 1, 2021

Page 1 of 9



5959 Topanga Cyn Blvd. 110 Woodland Hills, CA 91367 | 818-347-9400 | www.niu-college.com

Job Placement Rates (includes data for the two calendar years prior to reporting)

Calendar	Number of	Number of	Graduates	Graduates	Placement Rate %
Year	Students	Graduates	Available for	Employed in the	Employed in the
	Who		Employment	Field	Field
	Began				
	Program				
2021	126	48	32	28	88%
2022	54	47	7	7	100%

You may obtain from the institution a list of the employment positions determined to be in the field for which a student received education and training. For more information, please contact NIU College at 818-347-9400.

Gainfully Employed Categories (includes data for the two calendar years prior to reporting)

Part-Time vs. Full-Time Employment

Calendar Year	Graduate Employed in the Field 20-29 Hours Per Week	Graduates Employed in the Field at Least 30 Hours Per Week	Total Graduates Employed in the Field
2021	1	27	28
2022	0	7	7

Single Position vs. Concurrent Aggregated Position

Calendar Year	Graduates Employed in the Field in a Single Position	Graduates Employed in the Field in Concurrent Aggregated Positions	Total Graduates Employed in the Field
2021	28	0	28
2022	7	0	7

Published: January 1, 2021

Page 2 of 9



5959 Topanga Cyn Blvd. 110 Woodland Hills, CA 91367 | 818-347-9400 | www.niu-college.com

Self-Employed / Freelance Positions

Calendar Year	Graduates Employed who are Self- Employed or Working Freelance	Total Graduates Employed in the Field
2021	0	0
2022	0	0

Institutional Employment

Calendar Year	Graduates Employed in the Field who are Employed by the Institution, an Employer Owned by the Institution, or an Employer who Shares Ownership with the Institution.	Total Graduates Employed in the Field
2021	0	0
2022	0	0

Student's	Initials	:: Date	
Initial only	after y	ou have had su	ficient time to read and understand the information.

IF the majority of graduates from this program obtain jobs in self-employment or freelance work add:

This program may result in freelance or self-employment.

- The work available to graduates of this program is usually for freelance or self-employment.
- This type of work may not be consistent.
- The period of employment can range from one day to weeks to several months.
- Hours worked in a day or week may be more or less than the traditional 8 hour work day or 40 hour work week.
- You can expect to spend unpaid time expanding your networks, advertising, promoting your services, or honing your skills.
- Once graduates begin to work freelance or are self-employed, they will be asked to provide documentation that they are employed as such so that they may be counted as placed for our job placement records.
- Students initialing this disclosure understand that either a majority or all of this school's graduates are employed in this manner and understand what comprises this work style.

Student's Initials:	Date:			
Only initial after y	ou have had sufficient t	ime to read and	understand the	information.

Published: January 1, 2021

Page 3 of 9



5959 Topanga Cyn Blvd. 110 Woodland Hills, CA 91367 | 818-347-9400 | www.niu-college.com

License Examination Passage Rates (includes data for the two calendar years prior to reporting)

First Available Exam Date	Date Exam Results Announced	Number of Graduates in Calendar Year	Number of Graduates Taking Exam	Number Who Passed Exam		Passage Rate
		49	49	48	1	98%
		47	24	21	3	88%

Licensure examination passage data is not available from the state agency administering the examination. We are unable to collect date from graduates.

Student's Initials:	Date:
Initial only after you have h	ad sufficient time to read and understand the information.

OR

Calendar Year	Number of Graduates in Calendar	Number of Graduates Taking Exam	Number Who Passed First Available Exam	Number Who Failed First Available	Passage Rate
	Year		Exam	Exam	
2021	49	49	48	1	98%
2022	47	24	21	3	98%

Licensure examination passage data is not available from the state agency administering the examination. We are unable to collect date from graduates.

Student's Initials	:: Date:			
Initial only after y	ou have had sufficien	it time to read and	understand	the information.

Published: January 1, 2021

Page 4 of 9



5959 Topanga Cyn Blvd. 110 Woodland Hills, CA 91367 | 818-347-9400 | www.niu-college.com

Salary and Wage Information (includes data for the two calendar years prior to reporting)

Annual salary and wages reported for graduates employed in the field.

Calendar Year	Graduates Available for Employment	Graduates Employed in Field	\$20,001 - \$25,000	•	\$40,001 - \$45,000	•	No Salary Information Reported
2021	32	28	1	22	2	0	3
2022	7	7	0	2	5	0	0

A list of sources used to substantiate salary disclosures is available from the school.

Student's initials:	Date:	
Initial only after you ha	ave had sufficient	t time to read and understand the information.
		Cost of Educational Program
		ompleting on-time in 2022: \$1,955.00 ogram is not completed on-time.
Student's Initials:	Date:	

Initial only after you have had sufficient time to read and understand the information.

Federal Student Loan Debt

Most recent three	The percentage of	The average amount of	The percentage of
year cohort default	enrolled students in	federal student loan debt	graduates in 2021
rate, as reported by	2021 receiving federal	of 2021 graduates who	who took out
the United State	student loans to pay	took out federal student	federal student
Department of	for this program.	loans at this institution.	loans to pay for this
Education. ¹			program.
0	0	0	0

¹The percentage of students who defaulted on their federal student loans is called the Cohort Default Rate (CDR). It shows the percentage of this school's students who were more than 270 days (9 months) behind on their federal student loans within three years of when the first payment was due. This is the most recent CDR reported by the U.S. Department of Education.

Published: January 1, 2021

Page 5 of 9



5959 Topanga Cyn Blvd. 110 Woodland Hills, CA 91367 | 818-347-9400 | www.niu-college.com

Student's Initials:	Date:		
Initial only after you have h	ad sufficient time to read and un	derstand the information.	
	•	nt loans. This institution does not meet the participate in federal student aid programs.	U.S.
Student's Initials	Data		
Initial only after you have h	_Date: ad sufficient time to read and un	nderstand the information.	
	placement rates, starting salaries,	ary Education. Regardless of any information or license exam passage rates, this fact she	-
may be directed to the Bure	au for Private Postsecondary Edu	hat have not been satisfactorily answered by cation at 2535 Capitol Oaks Drive, Suite 400 370-7589 or by fax (916) 263-1897.	
Student Name - Print			
Student Signature		Date	
School Official		 Date	

Published: January 1, 2021

Page 6 of 9

NIU

NIU COLLEGE

5959 Topanga Cyn Blvd. 110 Woodland Hills, CA 91367 | 818-347-9400 | www.niu-college.com

Definitions

- "Number of Students Who Began the Program" means the number of students who began a program who were scheduled to complete the program within 100% of the published program length within the reporting calendar year and excludes all students who cancelled during the cancellation period.
- "Students Available for Graduation" is the number of students who began the program minus the number of students who have died, been incarcerated, or been called to active military duty.
- "Number of On-time Graduates" is the number of students who completed the program within 100% of the published program length within the reporting calendar year.
- "On-time Completion Rate" is the number of on-time graduates divided by the number of students available for graduation.
- "150% Graduates" is the number of students who completed the program within 150% of the program length (includes on-time graduates).
- "150% Completion Rate" is the number of students who completed the program in the reported calendar year within 150% of the published program length, including on-time graduates, divided by the number of students available for graduation.
- "Graduates Available for Employment" means the number of graduates minus the number of graduates unavailable for employment.
- "Graduates Unavailable for Employment" means the graduates who, after graduation, die, become incarcerated, are called to active military duty, are international students that leave the United States or do not have a visa allowing employment in the United States, or are continuing their education in an accredited or bureau-approved postsecondary institution.
- "Graduates Employed in the Field" means graduates who beginning within six months after a student completes the
 applicable educational program are gainfully employed, whose employment has been reported, and for whom the
 institution has documented verification of employment. For occupations for which the state requires passing an
 examination, the six months period begins after the announcement of the examination results for the first
 examination available after a student completes an applicable educational program.
- "Placement Rate Employed in the Field" is calculated by dividing the number of graduates gainfully employed in the field by the number of graduates available for employment.
- "Number of Graduates Taking Exam" is the number of graduates who took the first available exam in the reported calendar year.

Published: January 1, 2021

Page 7 of 9



5959 Topanga Cyn Blvd. 110 Woodland Hills, CA 91367 | 818-347-9400 | www.niu-college.com

- "First Available Exam Date" is the date for the first available exam after a student completed a program.
- "Passage Rate" is calculated by dividing the number of graduates who passed the exam by the number of graduates who took the reported licensing exam.
- "Number Who Passed First Available Exam" is the number of graduates who took and passed the first available licensing exam after completing the program.
- "Salary" is as reported by graduate or graduate's employer.
- "No Salary Information Reported" is the number of graduates for whom, after making reasonable attempts, the school was not able to obtain salary information.


Published: January 1, 2021

Page 8 of 9



5959 Topanga Cyn Blvd. 110 Woodland Hills, CA 91367 | 818-347-9400 | www.niu-college.com

STUDENT'S RIGHT TO CANCEL



Published: January 1, 2021

Page 9 of 9



5959 Topanga Cyn Blvd. 110 Woodland Hills, CA 91367 | 818-347-9400 | www.niu-college.com

SCHOOL PERFORMANCE FACT SHEET CALENDAR YEARS 2021 & 2022

Clinical Medical Assisting - 244 Hours

On-Time Completion Rates (Graduation Rates)

Includes data for the two calendar years prior to reporting.

Calendar Year	Number of Students Who Began the Program	Students Available for Graduation	Number of On- Time Graduates	On-Time Completion Rate
2021	51	51	51	100%
2022	34	31	31	100%

Student's Initials	: Date:	
Initial only after y	ou have had sufficient tin	ne to read and understand the information.

150% TABLE OPTIONAL \

Students Completing Within 150% of the Published Program Length

Calendar Year	Number of Students Who Began the	Students Available for	150% Graduates	150% Completion Rate
1001	Program	Graduation	O lududioo	Completion Rate
2021	0	0	0	0
2022	0	0	0	0
**20XX				
**20XY				

^{**}Included if the program is more than one year in length.

Student's Initials	: Date:		
Initial only after v	ou have had sufficient tir	ne to read and understan	d the information.

Published: January 1, 2021

Page 1 of 9



5959 Topanga Cyn Blvd. 110 Woodland Hills, CA 91367 | 818-347-9400 | www.niu-college.com

Job Placement Rates (includes data for the two calendar years prior to reporting)

Calendar Year	Number of Students Who Began Program	Number of Graduates	Graduates Available for Employment	Graduates Employed in the Field	Placement Rate % Employed in the Field
2021	51	51	31	31	100%
2022	34	31	14	13	93%

You may obtain from the institution a list of the employment positions determined to be in the field for which a student received education and training. For more information, please contact NIU College at 818-347-9400.

Gainfully Employed Categories (includes data for the two calendar years prior to reporting)

Part-Time vs. Full-Time Employment

Calendar Year	Graduate Employed in the Field 20-29 Hours Per Week	Graduates Employed in the Field at Least 30 Hours Per Week	Total Graduates Employed in the Field
2021	0	31	31
2022	0	13	13

Single Position vs. Concurrent Aggregated Position

Calendar Year	Graduates Employed in the Field in a Single Position	Graduates Employed in the Field in Concurrent Aggregated Positions	Total Graduates Employed in the Field
2021	31	0	31
2022	13	0	13

Published: January 1, 2021

Page 2 of 9



5959 Topanga Cyn Blvd. 110 Woodland Hills, CA 91367 | 818-347-9400 | www.niu-college.com

Self-Employed / Freelance Positions

Calendar Year	Graduates Employed who are Self- Employed or Working Freelance	Total Graduates Employed in the Field
2021	0	0
2022	0	0

Institutional Employment

Calendar Year	Graduates Employed in the Field who are Employed by the Institution, an Employer Owned by the Institution, or an Employer who Shares Ownership with the Institution.	Total Graduates Employed in the Field
2021	0	0
2022	0	0

Student's	Initials	:: Date	
Initial only	after y	ou have had su	ficient time to read and understand the information.

IF the majority of graduates from this program obtain jobs in self-employment or freelance work add:

This program may result in freelance or self-employment.

- The work available to graduates of this program is usually for freelance or self-employment.
- This type of work may not be consistent.
- The period of employment can range from one day to weeks to several months.
- Hours worked in a day or week may be more or less than the traditional 8 hour work day or 40 hour work week.
- You can expect to spend unpaid time expanding your networks, advertising, promoting your services, or honing your skills.
- Once graduates begin to work freelance or are self-employed, they will be asked to provide documentation that they are employed as such so that they may be counted as placed for our job placement records.
- Students initialing this disclosure understand that either a majority or all of this school's graduates are employed in this manner and understand what comprises this work style.

Student's Initials:	Date:			
Only initial after y	ou have had sufficient t	ime to read and	understand the	information.

Published: January 1, 2021

Page 3 of 9



5959 Topanga Cyn Blvd. 110 Woodland Hills, CA 91367 | 818-347-9400 | www.niu-college.com

License Examination Passage Rates (includes data for the two calendar years prior to reporting)

First Available Exam Date	Date Exam Results Announced	Number of Graduates in Calendar Year	Number of Graduates Taking Exam	Number Who Passed Exam		Passage Rate
		N/A	N/A	N/A	N/A	N/A
		N/A	N/A	N/A	N/A	N/A

Licensure examination passage data is not available from the state agency administering the examination. We are unable to collect date from graduates.

Student's Initials:	Date:	
Initial only after you	have had sufficient tii	time to read and understand the information.

OR

Calendar Year	Number of Graduates in Calendar Year	Number of Graduates Taking Exam	Number Who Passed First Available Exam Exam	Number Who Failed First Available Exam	Passage Rate
2021	0	0	0	0	0
2022	0	0	0	0	0

Licensure examination passage data is not available from the state agency administering the examination. We are unable to collect date from graduates.

Student's Initials	:: Date:			
Initial only after y	ou have had sufficien	it time to read and	understand	the information.

Published: January 1, 2021

Page 4 of 9



5959 Topanga Cyn Blvd. 110 Woodland Hills, CA 91367 | 818-347-9400 | www.niu-college.com

Salary and Wage Information (includes data for the two calendar years prior to reporting)

Annual salary and wages reported for graduates employed in the field.

Calendar Year	Graduates Available for Employment	Graduates Employed in Field	\$20,001 - \$25,000	•	\$40,001 - \$45,000	•	No Salary Information Reported
2021	31	31	10	18	3	0	0
2022	14	13	2	10	1	0	0

A list of sources used to substantiate salary disclosures is available from the school.

Student's Initials:	Date:		
Initial only after you ha	ave had sufficient	time to read and understand the information	1.
	9	Cost of Educational Program	
		ompleting on-time in 2022: \$4,937.50 ogram is not completed on-time.	
Student's Initials:	Date:		

Initial only after you have had sufficient time to read and understand the information.

Federal Student Loan Debt

Most recent three	The percentage of	The average amount of	The percentage of
year cohort default	enrolled students in	federal student loan debt	graduates in 2021
rate, as reported by	2021 receiving federal	of 2021 graduates who	who took out
the United State	student loans to pay	took out federal student	federal student
Department of	for this program.	loans at this institution.	loans to pay for this
Education. ¹			program.
0	0	0	0

¹The percentage of students who defaulted on their federal student loans is called the Cohort Default Rate (CDR). It shows the percentage of this school's students who were more than 270 days (9 months) behind on their federal student loans within three years of when the first payment was due. This is the most recent CDR reported by the U.S. Department of Education.

Published: January 1, 2021

Page 5 of 9

NIU COLLEGE

5959 Topanga Cyn Blvd. 110 Woodland Hills, CA 91367 | 818-347-9400 | www.niu-college.com

Student÷s Initials: Date:
Initial only after you have had sufficient time to read and understand the information.
Students at NIU COLLEGE are not eligible for federal student loans. This institution does not meet the U.S. Department of Education criteria that would allow its students to participate in federal student aid programs.
Student-s Initials: Date: Initial only after you have had sufficient time to read and understand the information.
This fact sheet is filed with the Bureau for Private Postsecondary Education. Regardless of any information you may have relating to completion rates, placement rates, starting salaries, or license exam passage rates, this fact sheet contains the information as calculated pursuant to state law.
Any questions a student may have regarding this fact sheet that have not been satisfactorily answered by the institution may be directed to the Bureau for Private Postsecondary Education at 2535 Capitol Oaks Drive, Suite 400, Sacramento, CA 95833, www.bppe.ca.gov, toll-free telephone number (888) 370-7589 or by fax (916) 263-1897.
Student Name - Print
Student Signature Date
School Official Date

Published: January 1, 2021

Page 6 of 9

NIU COLLEGE

5959 Topanga Cyn Blvd. 110 Woodland Hills, CA 91367 | 818-347-9400 | www.niu-college.com

Definitions

- "Number of Students Who Began the Program" means the number of students who began a program who were scheduled to complete the program within 100% of the published program length within the reporting calendar year and excludes all students who cancelled during the cancellation period.
- "Students Available for Graduation" is the number of students who began the program minus the number of students who have died, been incarcerated, or been called to active military duty.
- "Number of On-time Graduates" is the number of students who completed the program within 100% of the published program length within the reporting calendar year.
- "On-time Completion Rate" is the number of on-time graduates divided by the number of students available for graduation.
- "150% Graduates" is the number of students who completed the program within 150% of the program length (includes on-time graduates).
- "150% Completion Rate" is the number of students who completed the program in the reported calendar year within 150% of the published program length, including on-time graduates, divided by the number of students available for graduation.
- "Graduates Available for Employment" means the number of graduates minus the number of graduates unavailable for employment.
- "Graduates Unavailable for Employment" means the graduates who, after graduation, die, become incarcerated, are called to active military duty, are international students that leave the United States or do not have a visa allowing employment in the United States, or are continuing their education in an accredited or bureau-approved postsecondary institution.
- "Graduates Employed in the Field" means graduates who beginning within six months after a student completes the applicable educational program are gainfully employed, whose employment has been reported, and for whom the institution has documented verification of employment. For occupations for which the state requires passing an examination, the six months period begins after the announcement of the examination results for the first examination available after a student completes an applicable educational program.
- "Placement Rate Employed in the Field" is calculated by dividing the number of graduates gainfully employed in the field by the number of graduates available for employment.
- "Number of Graduates Taking Exam" is the number of graduates who took the first available exam in the reported calendar year.

Published: January 1, 2021

Page 7 of 9



5959 Topanga Cyn Blvd. 110 Woodland Hills, CA 91367 | 818-347-9400 | www.niu-college.com

- "First Available Exam Date" is the date for the first available exam after a student completed a program.
- "Passage Rate" is calculated by dividing the number of graduates who passed the exam by the number of graduates who took the reported licensing exam.
- "Number Who Passed First Available Exam" is the number of graduates who took and passed the first available licensing exam after completing the program.
- "Salary" is as reported by graduate or graduate's employer.
- "No Salary Information Reported" is the number of graduates for whom, after making reasonable attempts, the school was not able to obtain salary information.


Published: January 1, 2021

Page 8 of 9



5959 Topanga Cyn Blvd. 110 Woodland Hills, CA 91367 | 818-347-9400 | www.niu-college.com

STUDENT'S RIGHT TO CANCEL



Published: January 1, 2021

Page 9 of 9



5959 Topanga Cyn Blvd. 110 Woodland Hills, CA 91367 | 818-347-9400 | www.niu-college.com

SCHOOL PERFORMANCE FACT SHEET CALENDAR YEARS 2021 & 2022

Home Health Aide - 40 Hours

On-Time Completion Rates (Graduation Rates)

Includes data for the two calendar years prior to reporting.

Calendar Year	Number of Students Who Began the Program	Students Available for Graduation	Number of On- Time Graduates	On-Time Completion Rate
2021	3	3	3	100%
2022	5	4	4	100%

Student's Initials:	
Initial only after you have h	ad sufficient time to read and understand the information.

150% TABLE OPTIONAL \

Students Completing Within 150% of the Published Program Length

Calendar Year	Number of Students Who Began the Program	Students Available for Graduation	150% Graduates	150% Completion Rate
2021	0	0	0	0
2022	0	0	0	0
**20XX				
**20XY				

^{**}Included if the program is more than one year in length.

Student's Initials	: Date:	
Initial only after y	ou have had sufficient time	to read and understand the information.

Published: January 1, 2021

Page 1 of 9



5959 Topanga Cyn Blvd. 110 Woodland Hills, CA 91367 | 818-347-9400 | www.niu-college.com

Job Placement Rates (includes data for the two calendar years prior to reporting)

Calendar Year	Number of Students Who Began Program	Number of Graduates	Graduates Available for Employment	Graduates Employed in the Field	Placement Rate % Employed in the Field
2021	3	3	3	3	100%
2022	5	4	1	1	100%

You may obtain from the institution a list of the employment positions determined to be in the field for which a student received education and training. For more information, please contact NIU College at 818-347-9400.

Gainfully Employed Categories (includes data for the two calendar years prior to reporting)

Part-Time vs. Full-Time Employment

Calendar Year	Graduate Employed in the Field 20-29 Hours Per Week	Graduates Employed in the Field at Least 30 Hours Per Week	Total Graduates Employed in the Field
2021	0	3	3
2022	0	1	1

Single Position vs. Concurrent Aggregated Position

Calendar Year	Graduates Employed in the Field in a Single Position	Graduates Employed in the Field in Concurrent Aggregated Positions	Total Graduates Employed in the Field
2021	3	0	3
2022	1	0	1

Published: January 1, 2021

Page 2 of 9



5959 Topanga Cyn Blvd. 110 Woodland Hills, CA 91367 | 818-347-9400 | www.niu-college.com

Self-Employed / Freelance Positions

Calendar Year	Graduates Employed who are Self- Employed or Working Freelance	Total Graduates Employed in the Field
2021	0	0
2022	0	0

Institutional Employment

Calendar Year	Graduates Employed in the Field who are Employed by the Institution, an Employer Owned by the Institution, or an Employer who Shares Ownership with the Institution.	Total Graduates Employed in the Field
2021	0	0
2022	0	0

Student's	Initials	:: Date	
Initial only	after y	ou have had su	ficient time to read and understand the information.

IF the majority of graduates from this program obtain jobs in self-employment or freelance work add:

This program may result in freelance or self-employment.

- The work available to graduates of this program is usually for freelance or self-employment.
- This type of work may not be consistent.
- The period of employment can range from one day to weeks to several months.
- Hours worked in a day or week may be more or less than the traditional 8 hour work day or 40 hour work week.
- You can expect to spend unpaid time expanding your networks, advertising, promoting your services, or honing your skills.
- Once graduates begin to work freelance or are self-employed, they will be asked to provide documentation that they are employed as such so that they may be counted as placed for our job placement records.
- Students initialing this disclosure understand that either a majority or all of this school's graduates are employed in this manner and understand what comprises this work style.

Student's Initials:	Date:			
Only initial after y	ou have had sufficient t	ime to read and	understand the	information.

Published: January 1, 2021

Page 3 of 9



5959 Topanga Cyn Blvd. 110 Woodland Hills, CA 91367 | 818-347-9400 | www.niu-college.com

License Examination Passage Rates (includes data for the two calendar years prior to reporting)

First Available Exam Date	Date Exam Results Announced	Number of Graduates in Calendar Year	Number of Graduates Taking Exam	Number Who Passed Exam		Passage Rate
		N/A	N/A	N/A	N/A	N/A
		N/A	N/A	N/A	N/A	N/A

Licensure examination passage data is not available from the state agency administering the examination. We are unable to collect date from graduates.

Student's Initials:	Date:	
Initial only after you	have had sufficient tii	time to read and understand the information.

OR

Calendar Year	Number of Graduates in Calendar Year	Number of Graduates Taking Exam	Number Who Passed First Available Exam Exam	Number Who Failed First Available Exam	Passage Rate
2021	0	0	0	0	0
2022	0	0	0	0	0

Licensure examination passage data is not available from the state agency administering the examination. We are unable to collect date from graduates.

Student's Initials	:: Date:			
Initial only after y	ou have had sufficien	it time to read and	understand	the information.

Published: January 1, 2021

Page 4 of 9



5959 Topanga Cyn Blvd. 110 Woodland Hills, CA 91367 | 818-347-9400 | www.niu-college.com

Salary and Wage Information (includes data for the two calendar years prior to reporting)

Annual salary and wages reported for graduates employed in the field.

Calendar Year	Graduates Available for Employment	Graduates Employed in Field	\$20,001 - \$25,000	•	•	•	No Salary Information Reported
2021	3	3	0	3	0	0	0
2022	1	1	0	1	0	0	0

A list of sources used to substantiate salary disclosures is available from the school.

Student's Initia	
Initial only afte	ou have had sufficient time to read and understand the information.
	Cost of Educational Program
	Oost of Eddodtional Frogram

Total charges for the program for students completing on-time in 2022: \$600.00 Additional charges may be incurred if the program is not completed on-time.

Student's Initials:	Date:			
Initial only after you	have had sufficient	t time to read and	l understand the	e informati

Federal Student Loan Debt

Most recent three	The percentage of	The average amount of	The percentage of
year cohort default	enrolled students in	federal student loan debt	graduates in 2021
rate, as reported by	2021 receiving federal	of 2021 graduates who	who took out
the United State	student loans to pay	took out federal student	federal student
Department of	for this program.	loans at this institution.	loans to pay for this
Education. ¹			program.
0	0	0	0

¹The percentage of students who defaulted on their federal student loans is called the Cohort Default Rate (CDR). It shows the percentage of this school's students who were more than 270 days (9 months) behind on their federal student loans within three years of when the first payment was due. This is the most recent CDR reported by the U.S. Department of Education.

Published: January 1, 2021

Page 5 of 9

NIU COLLEGE

5959 Topanga Cyn Blvd. 110 Woodland Hills, CA 91367 | 818-347-9400 | www.niu-college.com

Student+s Initials: Initial only after you have h		- and understand	d the information.
	-		This institution does not meet the U.S. ate in federal student aid programs.
Student÷s Initials: Initial only after you have h		- and understand	d the information.
	placement rates, starting sa	•	ation. Regardless of any information you may have se exam passage rates, this fact sheet contains the
• •	au for Private Postseconda	ary Education at	not been satisfactorily answered by the institution 2535 Capitol Oaks Drive, Suite 400, Sacramento, 9 or by fax (916) 263-1897.
0.1.1.			
Student Name - Print			
Student Signature			Date
School Official			Date

Published: January 1, 2021

Page 6 of 9

NIU COLLEGE

5959 Topanga Cyn Blvd. 110 Woodland Hills, CA 91367 | 818-347-9400 | www.niu-college.com

Definitions

- "Number of Students Who Began the Program" means the number of students who began a program who were scheduled to complete the program within 100% of the published program length within the reporting calendar year and excludes all students who cancelled during the cancellation period.
- "Students Available for Graduation" is the number of students who began the program minus the number of students who have died, been incarcerated, or been called to active military duty.
- "Number of On-time Graduates" is the number of students who completed the program within 100% of the published program length within the reporting calendar year.
- "On-time Completion Rate" is the number of on-time graduates divided by the number of students available for graduation.
- "150% Graduates" is the number of students who completed the program within 150% of the program length (includes on-time graduates).
- "150% Completion Rate" is the number of students who completed the program in the reported calendar year within 150% of the published program length, including on-time graduates, divided by the number of students available for graduation.
- "Graduates Available for Employment" means the number of graduates minus the number of graduates unavailable for employment.
- "Graduates Unavailable for Employment" means the graduates who, after graduation, die, become incarcerated, are called to active military duty, are international students that leave the United States or do not have a visa allowing employment in the United States, or are continuing their education in an accredited or bureau-approved postsecondary institution.
- "Graduates Employed in the Field" means graduates who beginning within six months after a student completes the
 applicable educational program are gainfully employed, whose employment has been reported, and for whom the
 institution has documented verification of employment. For occupations for which the state requires passing an
 examination, the six months period begins after the announcement of the examination results for the first
 examination available after a student completes an applicable educational program.
- "Placement Rate Employed in the Field" is calculated by dividing the number of graduates gainfully employed in the field by the number of graduates available for employment.
- "Number of Graduates Taking Exam" is the number of graduates who took the first available exam in the reported calendar year.

Published: January 1, 2021

Page 7 of 9



5959 Topanga Cyn Blvd. 110 Woodland Hills, CA 91367 | 818-347-9400 | www.niu-college.com

- "First Available Exam Date" is the date for the first available exam after a student completed a program.
- "Passage Rate" is calculated by dividing the number of graduates who passed the exam by the number of graduates who took the reported licensing exam.
- "Number Who Passed First Available Exam" is the number of graduates who took and passed the first available licensing exam after completing the program.
- "Salary" is as reported by graduate or graduate's employer.
- "No Salary Information Reported" is the number of graduates for whom, after making reasonable attempts, the school was not able to obtain salary information.


Published: January 1, 2021

Page 8 of 9



5959 Topanga Cyn Blvd. 110 Woodland Hills, CA 91367 | 818-347-9400 | www.niu-college.com

STUDENT'S RIGHT TO CANCEL



Published: January 1, 2021

Page 9 of 9



5959 Topanga Cyn Blvd. 110 Woodland Hills, CA 91367 | 818-347-9400 | www.niu-college.com

SCHOOL PERFORMANCE FACT SHEET CALENDAR YEARS 2021 & 2022

HR Assistant - 99 Hours

On-Time Completion Rates (Graduation Rates)

Includes data for the two calendar years prior to reporting.

Calendar Year	Number of Students Who Began the Program	Students Available for Graduation	Number of On- Time Graduates	On-Time Completion Rate
2021	0	0	0	0
2022	0	0	0	0

Student's Init	ials:	Date:
Initial only aft	ter you have ha	d sufficient time to read and understand the information.

150% TABLE OPTIONAL \

Students Completing Within 150% of the Published Program Length

Calendar	Number of Students	Students	150%	150%
Year	Who Began the	Available for	Graduates	Completion Rate
	Program	Graduation		
2021	0	0	0	0
2022	0	0	0	0
**20XX				
**20XY				

^{**}Included if the program is more than one year in length.

Student's Initials	:: Date:	
Initial only after y	ou have had sufficient time	e to read and understand the information

Published: January 1, 2021

Page 1 of 9



5959 Topanga Cyn Blvd. 110 Woodland Hills, CA 91367 | 818-347-9400 | www.niu-college.com

Job Placement Rates (includes data for the two calendar years prior to reporting)

Calendar	Number of	Number of	Graduates	Graduates	Placement Rate %
Year	Students	Graduates	Available for	Employed in the	Employed in the
	Who		Employment	Field	Field
	Began				
	Program				
2021	0	0	0	0	0
2022	0	0	0	0	0

You may obtain from the institution a list of the employment positions determined to be in the field for which a student received education and training. For more information, please contact NIU College at 818-347-9400.

Gainfully Employed Categories (includes data for the two calendar years prior to reporting)

Part-Time vs. Full-Time Employment

Calendar Year	Graduate Employed in the Field 20-29 Hours Per Week	Graduates Employed in the Field at Least 30 Hours Per Week	Total Graduates Employed in the Field
2021	0	0	0
2022	0	0	0

Single Position vs. Concurrent Aggregated Position

Calendar Year	Graduates Employed in the Field in a Single Position	Graduates Employed in the Field in Concurrent Aggregated Positions	Total Graduates Employed in the Field
2021	0	0	0
2022	0	0	0

Published: January 1, 2021

Page 2 of 9



5959 Topanga Cyn Blvd. 110 Woodland Hills, CA 91367 | 818-347-9400 | www.niu-college.com

Self-Employed / Freelance Positions

Calendar Year	Graduates Employed who are Self- Employed or Working Freelance	Total Graduates Employed in the Field
2021	0	0
2022	0	0

Institutional Employment

Calendar Year	Graduates Employed in the Field who are Employed by the Institution, an Employer Owned by the Institution, or an Employer who Shares Ownership with the Institution.	Total Graduates Employed in the Field
2021	0	0
2022	0	0

Student's	Initials	:: Date	
Initial only	after y	ou have had su	ficient time to read and understand the information.

IF the majority of graduates from this program obtain jobs in self-employment or freelance work add:

This program may result in freelance or self-employment.

- The work available to graduates of this program is usually for freelance or self-employment.
- This type of work may not be consistent.
- The period of employment can range from one day to weeks to several months.
- Hours worked in a day or week may be more or less than the traditional 8 hour work day or 40 hour work week.
- You can expect to spend unpaid time expanding your networks, advertising, promoting your services, or honing your skills.
- Once graduates begin to work freelance or are self-employed, they will be asked to provide documentation that they are employed as such so that they may be counted as placed for our job placement records.
- Students initialing this disclosure understand that either a majority or all of this school's graduates are employed in this manner and understand what comprises this work style.

Student's Initials:	Date:			
Only initial after y	ou have had sufficient t	ime to read and	understand the	information.

Published: January 1, 2021

Page 3 of 9



5959 Topanga Cyn Blvd. 110 Woodland Hills, CA 91367 | 818-347-9400 | www.niu-college.com

License Examination Passage Rates (includes data for the two calendar years prior to reporting)

First Available Exam Date	Date Exam Results Announced	Number of Graduates in Calendar Year	Number of Graduates Taking Exam	Number Who Passed Exam		Passage Rate
		N/A	N/A	N/A	N/A	N/A
		N/A	N/A	N/A	N/A	N/A

Licensure examination passage data is not available from the state agency administering the examination. We are unable to collect date from graduates.

Student's Initials:	Date:	
Initial only after you	have had sufficient tii	time to read and understand the information.

OR

Calendar Year	Number of Graduates in Calendar Year	Number of Graduates Taking Exam	Number Who Passed First Available Exam Exam	Number Who Failed First Available Exam	Passage Rate
2021	0	0	0	0	0
2022	0	0	0	0	0

Licensure examination passage data is not available from the state agency administering the examination. We are unable to collect date from graduates.

Student's Initials	:: Date:			
Initial only after y	ou have had sufficien	it time to read and	understand	the information.

Published: January 1, 2021

Page 4 of 9



5959 Topanga Cyn Blvd. 110 Woodland Hills, CA 91367 | 818-347-9400 | www.niu-college.com

Salary and Wage Information (includes data for the two calendar years prior to reporting)

Annual salary and wages reported for graduates employed in the field.

Calendar Year	Graduates Available for Employment	Graduates Employed in Field	\$20,001 - \$25,000	•	•	•	No Salary Information Reported
2021	0	0	0	0	0	0	0
2022	0	0	0	0	0	0	0

A list of sources used to substantiate salary disclosures is available from the school.

Student's Initials:	Date:	
Initial only after you have	had sufficien	t time to read and understand the information.
		Cost of Educational Program

Total charges for the program for students completing on-time in 2022: \$1,750.00 Additional charges may be incurred if the program is not completed on-time.

Student's Initials:	Date:	

Initial only after you have had sufficient time to read and understand the information.

Federal Student Loan Debt

Most recent three	The percentage of	The average amount of	The percentage of
year cohort default	enrolled students in	federal student loan debt	graduates in 2021
rate, as reported by	2021 receiving federal	of 2021 graduates who	who took out
the United State	student loans to pay	took out federal student	federal student
Department of	for this program.	loans at this institution.	loans to pay for this
Education. ¹			program.
0	0	0	0

¹The percentage of students who defaulted on their federal student loans is called the Cohort Default Rate (CDR). It shows the percentage of this school's students who were more than 270 days (9 months) behind on their federal student loans within three years of when the first payment was due. This is the most recent CDR reported by the U.S. Department of Education.

Published: January 1, 2021

Page 5 of 9

NIU COLLEGE

5959 Topanga Cyn Blvd. 110 Woodland Hills, CA 91367 | 818-347-9400 | www.niu-college.com

Student÷s Initials: Date:
Initial only after you have had sufficient time to read and understand the information.
Students at NIU COLLEGE are not eligible for federal student loans. This institution does not meet the U.S. Department of Education criteria that would allow its students to participate in federal student aid programs.
Student-s Initials: Date: Initial only after you have had sufficient time to read and understand the information.
This fact sheet is filed with the Bureau for Private Postsecondary Education. Regardless of any information you may have relating to completion rates, placement rates, starting salaries, or license exam passage rates, this fact sheet contains the information as calculated pursuant to state law.
Any questions a student may have regarding this fact sheet that have not been satisfactorily answered by the institution may be directed to the Bureau for Private Postsecondary Education at 2535 Capitol Oaks Drive, Suite 400, Sacramento, CA 95833, www.bppe.ca.gov, toll-free telephone number (888) 370-7589 or by fax (916) 263-1897.
Student Name - Print
Student Signature Date
School Official Date

Published: January 1, 2021

Page 6 of 9

NIU COLLEGE

5959 Topanga Cyn Blvd. 110 Woodland Hills, CA 91367 | 818-347-9400 | www.niu-college.com

Definitions

- "Number of Students Who Began the Program" means the number of students who began a program who were scheduled to complete the program within 100% of the published program length within the reporting calendar year and excludes all students who cancelled during the cancellation period.
- "Students Available for Graduation" is the number of students who began the program minus the number of students who have died, been incarcerated, or been called to active military duty.
- "Number of On-time Graduates" is the number of students who completed the program within 100% of the published program length within the reporting calendar year.
- "On-time Completion Rate" is the number of on-time graduates divided by the number of students available for graduation.
- "150% Graduates" is the number of students who completed the program within 150% of the program length (includes on-time graduates).
- "150% Completion Rate" is the number of students who completed the program in the reported calendar year within 150% of the published program length, including on-time graduates, divided by the number of students available for graduation.
- "Graduates Available for Employment" means the number of graduates minus the number of graduates unavailable for employment.
- "Graduates Unavailable for Employment" means the graduates who, after graduation, die, become incarcerated, are called to active military duty, are international students that leave the United States or do not have a visa allowing employment in the United States, or are continuing their education in an accredited or bureau-approved postsecondary institution.
- "Graduates Employed in the Field" means graduates who beginning within six months after a student completes the
 applicable educational program are gainfully employed, whose employment has been reported, and for whom the
 institution has documented verification of employment. For occupations for which the state requires passing an
 examination, the six months period begins after the announcement of the examination results for the first
 examination available after a student completes an applicable educational program.
- "Placement Rate Employed in the Field" is calculated by dividing the number of graduates gainfully employed in the field by the number of graduates available for employment.
- "Number of Graduates Taking Exam" is the number of graduates who took the first available exam in the reported calendar year.

Published: January 1, 2021

Page 7 of 9



5959 Topanga Cyn Blvd. 110 Woodland Hills, CA 91367 | 818-347-9400 | www.niu-college.com

- "First Available Exam Date" is the date for the first available exam after a student completed a program.
- "Passage Rate" is calculated by dividing the number of graduates who passed the exam by the number of graduates who took the reported licensing exam.
- "Number Who Passed First Available Exam" is the number of graduates who took and passed the first available licensing exam after completing the program.
- "Salary" is as reported by graduate or graduate's employer.
- "No Salary Information Reported" is the number of graduates for whom, after making reasonable attempts, the school was not able to obtain salary information.


Published: January 1, 2021

Page 8 of 9



5959 Topanga Cyn Blvd. 110 Woodland Hills, CA 91367 | 818-347-9400 | www.niu-college.com

STUDENT'S RIGHT TO CANCEL



Published: January 1, 2021

Page 9 of 9



5959 Topanga Cyn Blvd. 110 Woodland Hills, CA 91367 | 818-347-9400 | www.niu-college.com

SCHOOL PERFORMANCE FACT SHEET CALENDAR YEARS 2021 & 2022

HVAC and Refrigeration - 800 Hours

On-Time Completion Rates (Graduation Rates)

Includes data for the two calendar years prior to reporting.

Calendar Year	Number of Students Who Began the Program	Students Available for Graduation	Number of On- Time Graduates	On-Time Completion Rate
2021	0	0	0	0
2022	0	0	0	0

Student's Initials:	
Initial only after you have h	ad sufficient time to read and understand the information.

150% TABLE OPTIONAL \

Students Completing Within 150% of the Published Program Length

Calendar Year	Number of Students Who Began the	Students Available for	150% Graduates	150% Completion Rate
1001	Program	Graduation	O lududioo	Completion Rate
2021	0	0	0	0
2022	0	0	0	0
**20XX				
**20XY				

^{**}Included if the program is more than one year in length.

Student's Initials	s: Date:	
Initial only after v	you have had sufficient ti	ime to read and understand the information

Published: January 1, 2021

Page 1 of 9



5959 Topanga Cyn Blvd. 110 Woodland Hills, CA 91367 | 818-347-9400 | www.niu-college.com

Job Placement Rates (includes data for the two calendar years prior to reporting)

Calendar	Number of	Number of	Graduates	Graduates	Placement Rate %
Year	Students	Graduates	Available for	Employed in the	Employed in the
	Who		Employment	Field	Field
	Began				
	Program				
2021	0	0	0	0	0
2022	0	0	0	0	0

You may obtain from the institution a list of the employment positions determined to be in the field for which a student received education and training. For more information, please contact NIU College at 818-347-9400.

Gainfully Employed Categories (includes data for the two calendar years prior to reporting)

Part-Time vs. Full-Time Employment

Calendar Year	Graduate Employed in the Field 20-29 Hours Per Week	Graduates Employed in the Field at Least 30 Hours Per Week	Total Graduates Employed in the Field
2021	0	0	0
2022	0	0	0

Single Position vs. Concurrent Aggregated Position

Calendar Year	Graduates Employed in the Field in a Single Position	Graduates Employed in the Field in Concurrent Aggregated Positions	Total Graduates Employed in the Field
2021	0	0	0
2022	0	0	0

Published: January 1, 2021

Page 2 of 9



5959 Topanga Cyn Blvd. 110 Woodland Hills, CA 91367 | 818-347-9400 | www.niu-college.com

Self-Employed / Freelance Positions

Calendar Year	Graduates Employed who are Self- Employed or Working Freelance	Total Graduates Employed in the Field
2021	0	0
2022	0	0

Institutional Employment

Calendar Year	Graduates Employed in the Field who are Employed by the Institution, an Employer Owned by the Institution, or an Employer who Shares Ownership with the Institution.	Total Graduates Employed in the Field
2021	0	0
2022	0	0

Student's	Initials	:: Date	
Initial only	after y	ou have had su	ficient time to read and understand the information.

IF the majority of graduates from this program obtain jobs in self-employment or freelance work add:

This program may result in freelance or self-employment.

- The work available to graduates of this program is usually for freelance or self-employment.
- This type of work may not be consistent.
- The period of employment can range from one day to weeks to several months.
- Hours worked in a day or week may be more or less than the traditional 8 hour work day or 40 hour work week.
- You can expect to spend unpaid time expanding your networks, advertising, promoting your services, or honing your skills.
- Once graduates begin to work freelance or are self-employed, they will be asked to provide documentation that they are employed as such so that they may be counted as placed for our job placement records.
- Students initialing this disclosure understand that either a majority or all of this school's graduates are employed in this manner and understand what comprises this work style.

Student's Initials:	Date:			
Only initial after y	ou have had sufficient t	ime to read and	understand the	information.

Published: January 1, 2021

Page 3 of 9



5959 Topanga Cyn Blvd. 110 Woodland Hills, CA 91367 | 818-347-9400 | www.niu-college.com

License Examination Passage Rates (includes data for the two calendar years prior to reporting)

First Available Exam Date	Date Exam Results Announced	Number of Graduates in Calendar Year	Number of Graduates Taking Exam	Number Who Passed Exam		Passage Rate
		N/A	N/A	N/A	N/A	N/A
		N/A	N/A	N/A	N/A	N/A

Licensure examination passage data is not available from the state agency administering the examination. We are unable to collect date from graduates.

Student's Initials:	Date:	
Initial only after you	have had sufficient tii	time to read and understand the information.

OR

Calendar Year	Number of Graduates in Calendar Year	Number of Graduates Taking Exam	Number Who Passed First Available Exam Exam	Number Who Failed First Available Exam	Passage Rate
2021	0	0	0	0	0
2022	0	0	0	0	0

Licensure examination passage data is not available from the state agency administering the examination. We are unable to collect date from graduates.

Student's Initials	:: Date:			
Initial only after y	ou have had sufficien	t time to read and	understand	the information.

Published: January 1, 2021

Page 4 of 9



5959 Topanga Cyn Blvd. 110 Woodland Hills, CA 91367 | 818-347-9400 | www.niu-college.com

Salary and Wage Information (includes data for the two calendar years prior to reporting)

Annual salary and wages reported for graduates employed in the field.

Calendar Year	Graduates Available for Employment	Graduates Employed in Field	•	•	\$40,001 - \$45,000	•	No Salary Information Reported
2021	0	0	0	0	0	0	0
2022	0	0	0	0	0	0	0

A list of sources used to substantiate salary disclosures is available from the school.

Student's Initials:	Date:	
Initial only after you ha	ve had sufficie	nt time to read and understand the information.
		Cost of Educational Program
		completing on-time in 2022: \$17,575.00 rogram is not completed on-time.
Student's Initials:		nt time to read and understand the information

Federal Student Loan Debt

Most recent three	The percentage of	The average amount of	The percentage of
year cohort default	enrolled students in	federal student loan debt	graduates in 2021
rate, as reported by	2021 receiving federal	of 2021 graduates who	who took out
the United State	student loans to pay	took out federal student	federal student
Department of	for this program.	loans at this institution.	loans to pay for this
Education. ¹			program.
0	0	0	0

¹The percentage of students who defaulted on their federal student loans is called the Cohort Default Rate (CDR). It shows the percentage of this school's students who were more than 270 days (9 months) behind on their federal student loans within three years of when the first payment was due. This is the most recent CDR reported by the U.S. Department of Education.

Published: January 1, 2021

Page 5 of 9

NIU COLLEGE

5959 Topanga Cyn Blvd. 110 Woodland Hills, CA 91367 | 818-347-9400 | www.niu-college.com

Student+s Initials: Initial only after you have h		- and understand	d the information.
	-		This institution does not meet the U.S. ate in federal student aid programs.
Student÷s Initials: Initial only after you have h		- and understand	d the information.
	placement rates, starting sa	•	ation. Regardless of any information you may have e exam passage rates, this fact sheet contains the
• •	au for Private Postseconda	ary Education at	not been satisfactorily answered by the institution 2535 Capitol Oaks Drive, Suite 400, Sacramento, or by fax (916) 263-1897.
0.1.1.			
Student Name - Print			
Student Signature			Date
School Official			Date

Published: January 1, 2021

Page 6 of 9

NIU COLLEGE

5959 Topanga Cyn Blvd. 110 Woodland Hills, CA 91367 | 818-347-9400 | www.niu-college.com

Definitions

- "Number of Students Who Began the Program" means the number of students who began a program who were scheduled to complete the program within 100% of the published program length within the reporting calendar year and excludes all students who cancelled during the cancellation period.
- "Students Available for Graduation" is the number of students who began the program minus the number of students who have died, been incarcerated, or been called to active military duty.
- "Number of On-time Graduates" is the number of students who completed the program within 100% of the published program length within the reporting calendar year.
- "On-time Completion Rate" is the number of on-time graduates divided by the number of students available for graduation.
- "150% Graduates" is the number of students who completed the program within 150% of the program length (includes on-time graduates).
- "150% Completion Rate" is the number of students who completed the program in the reported calendar year within 150% of the published program length, including on-time graduates, divided by the number of students available for graduation.
- "Graduates Available for Employment" means the number of graduates minus the number of graduates unavailable for employment.
- "Graduates Unavailable for Employment" means the graduates who, after graduation, die, become incarcerated, are called to active military duty, are international students that leave the United States or do not have a visa allowing employment in the United States, or are continuing their education in an accredited or bureau-approved postsecondary institution.
- "Graduates Employed in the Field" means graduates who beginning within six months after a student completes the
 applicable educational program are gainfully employed, whose employment has been reported, and for whom the
 institution has documented verification of employment. For occupations for which the state requires passing an
 examination, the six months period begins after the announcement of the examination results for the first
 examination available after a student completes an applicable educational program.
- "Placement Rate Employed in the Field" is calculated by dividing the number of graduates gainfully employed in the field by the number of graduates available for employment.
- "Number of Graduates Taking Exam" is the number of graduates who took the first available exam in the reported calendar year.

Published: January 1, 2021

Page 7 of 9



5959 Topanga Cyn Blvd. 110 Woodland Hills, CA 91367 | 818-347-9400 | www.niu-college.com

- "First Available Exam Date" is the date for the first available exam after a student completed a program.
- "Passage Rate" is calculated by dividing the number of graduates who passed the exam by the number of graduates who took the reported licensing exam.
- "Number Who Passed First Available Exam" is the number of graduates who took and passed the first available licensing exam after completing the program.
- "Salary" is as reported by graduate or graduate's employer.
- "No Salary Information Reported" is the number of graduates for whom, after making reasonable attempts, the school was not able to obtain salary information.


Published: January 1, 2021

Page 8 of 9



5959 Topanga Cyn Blvd. 110 Woodland Hills, CA 91367 | 818-347-9400 | www.niu-college.com

STUDENT'S RIGHT TO CANCEL



Published: January 1, 2021

Page 9 of 9



5959 Topanga Cyn Blvd. 110 Woodland Hills, CA 91367 | 818-347-9400 | www.niu-college.com

SCHOOL PERFORMANCE FACT SHEET CALENDAR YEARS 2021 & 2022

HVAC Technician - 150 Hours

On-Time Completion Rates (Graduation Rates)

Includes data for the two calendar years prior to reporting.

Calendar Year	Number of Students Who Began the Program	Students Available for Graduation	Number of On- Time Graduates	On-Time Completion Rate
2021	0	0	0	0
2022	0	0	0	0

Student's Initials:	
Initial only after you have h	ad sufficient time to read and understand the information.

150% TABLE OPTIONAL \

Students Completing Within 150% of the Published Program Length

Calendar Year	Number of Students Who Began the	Students Available for	150% Graduates	150% Completion Rate
1001	Program	Graduation	O lududioo	Completion Rate
2021	0	0	0	0
2022	0	0	0	0
**20XX				
**20XY				

^{**}Included if the program is more than one year in length.

Student's Initials	s: Date:	
Initial only after v	you have had sufficient ti	ime to read and understand the information

Published: January 1, 2021

Page 1 of 9



5959 Topanga Cyn Blvd. 110 Woodland Hills, CA 91367 | 818-347-9400 | www.niu-college.com

Job Placement Rates (includes data for the two calendar years prior to reporting)

Calendar	Number of	Number of	Graduates	Graduates	Placement Rate %	
Year	Students	Graduates	Available for	Employed in the	Employed in the	
	Who		Employment	Field	Field	
	Began					
	Program					
2021	0	0	0	0	0	
2022	0	0	0	0	0	

You may obtain from the institution a list of the employment positions determined to be in the field for which a student received education and training. For more information, please contact NIU College at 818-347-9400.

Gainfully Employed Categories (includes data for the two calendar years prior to reporting)

Part-Time vs. Full-Time Employment

Calendar Year	Graduate Employed in the Field 20-29 Hours Per Week	Graduates Employed in the Field at Least 30 Hours Per Week	Total Graduates Employed in the Field
2021	0	0	0
2022	0	0	0

Single Position vs. Concurrent Aggregated Position

Calendar Year	Graduates Employed in the Field in a Single Position	Graduates Employed in the Field in Concurrent Aggregated Positions	Total Graduates Employed in the Field
2021	0	0	0
2022	0	0	0

Published: January 1, 2021

Page 2 of 9



5959 Topanga Cyn Blvd. 110 Woodland Hills, CA 91367 | 818-347-9400 | www.niu-college.com

Self-Employed / Freelance Positions

Calendar Year	Graduates Employed who are Self- Employed or Working Freelance	Total Graduates Employed in the Field
2021	0	0
2022	0	0

Institutional Employment

Calendar Year	Graduates Employed in the Field who are Employed by the Institution, an Employer Owned by the Institution, or an Employer who Shares Ownership with the Institution.	Total Graduates Employed in the Field
2021	0	0
2022	0	0

Student's	Initials	:: Date	
Initial only	after y	ou have had su	ficient time to read and understand the information.

IF the majority of graduates from this program obtain jobs in self-employment or freelance work add:

This program may result in freelance or self-employment.

- The work available to graduates of this program is usually for freelance or self-employment.
- This type of work may not be consistent.
- The period of employment can range from one day to weeks to several months.
- Hours worked in a day or week may be more or less than the traditional 8 hour work day or 40 hour work week.
- You can expect to spend unpaid time expanding your networks, advertising, promoting your services, or honing your skills.
- Once graduates begin to work freelance or are self-employed, they will be asked to provide documentation that they are employed as such so that they may be counted as placed for our job placement records.
- Students initialing this disclosure understand that either a majority or all of this school's graduates are employed in this manner and understand what comprises this work style.

Student's Initials:	Date:			
Only initial after y	ou have had sufficient t	ime to read and	understand the	information.

Published: January 1, 2021

Page 3 of 9



5959 Topanga Cyn Blvd. 110 Woodland Hills, CA 91367 | 818-347-9400 | www.niu-college.com

License Examination Passage Rates (includes data for the two calendar years prior to reporting)

First Available Exam Date	Date Exam Results Announced	Number of Graduates in Calendar Year	Number of Graduates Taking Exam	Number Who Passed Exam		Passage Rate
		N/A	N/A	N/A	N/A	N/A
		N/A	N/A	N/A	N/A	N/A

Licensure examination passage data is not available from the state agency administering the examination. We are unable to collect date from graduates.

Student's Initials:	Date:	
Initial only after you	have had sufficient tii	time to read and understand the information.

OR

Calendar Year	Number of Graduates in Calendar Year	Number of Graduates Taking Exam	Number Who Passed First Available Exam Exam	Number Who Failed First Available Exam	Passage Rate
2021	0	0	0	0	0
2022	0	0	0	0	0

Licensure examination passage data is not available from the state agency administering the examination. We are unable to collect date from graduates.

Student's Initials	:: Date:			
Initial only after y	ou have had sufficien	it time to read and	understand	the information.

Published: January 1, 2021

Page 4 of 9



5959 Topanga Cyn Blvd. 110 Woodland Hills, CA 91367 | 818-347-9400 | www.niu-college.com

Salary and Wage Information (includes data for the two calendar years prior to reporting)

Annual salary and wages reported for graduates employed in the field.

Calendar Year	Graduates Available for Employment	Graduates Employed in Field	\$20,001 - \$25,000	•	•	•	No Salary Information Reported
2021	0	0	0	0	0	0	0
2022	0	0	0	0	0	0	0

A list of sources used to substantiate salary disclosures is available from the school.

Student's Initials:	Date:		
Initial only after you ha	ive had sufficient t	time to read and understand the informa	tion.
	<u>C</u>	Cost of Educational Program	
		empleting on-time in 2022: \$9,994.00 gram is not completed on-time.	
Student's Initials:	Date:		

Initial only after you have had sufficient time to read and understand the information.

Federal Student Loan Debt

Most recent three	The percentage of	The average amount of	The percentage of
year cohort default	enrolled students in	federal student loan debt	graduates in 2021
rate, as reported by	2021 receiving federal	of 2021 graduates who	who took out
the United State	student loans to pay	took out federal student	federal student
Department of	for this program.	loans at this institution.	loans to pay for this
Education. ¹			program.
0	0	0	0

¹The percentage of students who defaulted on their federal student loans is called the Cohort Default Rate (CDR). It shows the percentage of this school's students who were more than 270 days (9 months) behind on their federal student loans within three years of when the first payment was due. This is the most recent CDR reported by the U.S. Department of Education.

Published: January 1, 2021

Page 5 of 9

NIU COLLEGE

5959 Topanga Cyn Blvd. 110 Woodland Hills, CA 91367 | 818-347-9400 | www.niu-college.com

Student+s Initials: Initial only after you have h		- and understand	d the information.
	-		This institution does not meet the U.S. ate in federal student aid programs.
Student÷s Initials: Initial only after you have h		- and understand	d the information.
	placement rates, starting sa	•	ation. Regardless of any information you may have se exam passage rates, this fact sheet contains the
• •	au for Private Postseconda	ary Education at	not been satisfactorily answered by the institution 2535 Capitol Oaks Drive, Suite 400, Sacramento, 9 or by fax (916) 263-1897.
0.1.1.			
Student Name - Print			
Student Signature			Date
School Official			Date

Published: January 1, 2021

Page 6 of 9

NIU COLLEGE

5959 Topanga Cyn Blvd. 110 Woodland Hills, CA 91367 | 818-347-9400 | www.niu-college.com

Definitions

- "Number of Students Who Began the Program" means the number of students who began a program who were scheduled to complete the program within 100% of the published program length within the reporting calendar year and excludes all students who cancelled during the cancellation period.
- "Students Available for Graduation" is the number of students who began the program minus the number of students who have died, been incarcerated, or been called to active military duty.
- "Number of On-time Graduates" is the number of students who completed the program within 100% of the published program length within the reporting calendar year.
- "On-time Completion Rate" is the number of on-time graduates divided by the number of students available for graduation.
- "150% Graduates" is the number of students who completed the program within 150% of the program length (includes on-time graduates).
- "150% Completion Rate" is the number of students who completed the program in the reported calendar year within 150% of the published program length, including on-time graduates, divided by the number of students available for graduation.
- "Graduates Available for Employment" means the number of graduates minus the number of graduates unavailable for employment.
- "Graduates Unavailable for Employment" means the graduates who, after graduation, die, become incarcerated, are called to active military duty, are international students that leave the United States or do not have a visa allowing employment in the United States, or are continuing their education in an accredited or bureau-approved postsecondary institution.
- "Graduates Employed in the Field" means graduates who beginning within six months after a student completes the applicable educational program are gainfully employed, whose employment has been reported, and for whom the institution has documented verification of employment. For occupations for which the state requires passing an examination, the six months period begins after the announcement of the examination results for the first examination available after a student completes an applicable educational program.
- "Placement Rate Employed in the Field" is calculated by dividing the number of graduates gainfully employed in the field by the number of graduates available for employment.
- "Number of Graduates Taking Exam" is the number of graduates who took the first available exam in the reported calendar year.

Published: January 1, 2021

Page 7 of 9



5959 Topanga Cyn Blvd. 110 Woodland Hills, CA 91367 | 818-347-9400 | www.niu-college.com

- "First Available Exam Date" is the date for the first available exam after a student completed a program.
- "Passage Rate" is calculated by dividing the number of graduates who passed the exam by the number of graduates who took the reported licensing exam.
- "Number Who Passed First Available Exam" is the number of graduates who took and passed the first available licensing exam after completing the program.
- "Salary" is as reported by graduate or graduate's employer.
- "No Salary Information Reported" is the number of graduates for whom, after making reasonable attempts, the school was not able to obtain salary information.


Published: January 1, 2021

Page 8 of 9



5959 Topanga Cyn Blvd. 110 Woodland Hills, CA 91367 | 818-347-9400 | www.niu-college.com

STUDENT'S RIGHT TO CANCEL



Published: January 1, 2021

Page 9 of 9



5959 Topanga Cyn Blvd. 110 Woodland Hills, CA 91367 | 818-347-9400 | www.niu-college.com

SCHOOL PERFORMANCE FACT SHEET CALENDAR YEARS 2021 & 2022

Medical Assisting - 560 Hours

On-Time Completion Rates (Graduation Rates)

Includes data for the two calendar years prior to reporting.

Calendar Year	Number of Students Who Began the Program	Students Available for Graduation	Number of On- Time Graduates	On-Time Completion Rate
2021	11	10	10	91%
2022	7	7	5	71%

Student's Initials:	
Initial only after you have h	ad sufficient time to read and understand the information.

150% TABLE OPTIONAL \

Students Completing Within 150% of the Published Program Length

Calendar Year	Number of Students Who Began the	Students Available for	150% Graduates	150% Completion Rate
1001	Program	Graduation	O lududioo	Completion Rate
2021	0	0	0	0
2022	0	0	0	0
**20XX				
**20XY				

^{**}Included if the program is more than one year in length.

Student's Init	ials:	Date:
Initial only aft	ter you have ha	d sufficient time to read and understand the information.

Published: January 1, 2021

Page 1 of 9



5959 Topanga Cyn Blvd. 110 Woodland Hills, CA 91367 | 818-347-9400 | www.niu-college.com

Job Placement Rates (includes data for the two calendar years prior to reporting)

Calendar Year	Number of Students Who Began	Number of Graduates	Graduates Available for Employment	Graduates Employed in the Field	Placement Rate % Employed in the Field
0004	Program		10		
2021	11	10	10	10	100%
2022	7	5	4	3	75%

You may obtain from the institution a list of the employment positions determined to be in the field for which a student received education and training. For more information, please contact NIU College at 818-347-9400.

Gainfully Employed Categories (includes data for the two calendar years prior to reporting)

Part-Time vs. Full-Time Employment

Calendar Year	Graduate Employed in the Field 20-29 Hours Per Week	Graduates Employed in the Field at Least 30 Hours Per Week	Total Graduates Employed in the Field
2021	0	10	10
2022	0	3	3

Single Position vs. Concurrent Aggregated Position

Calendar Year	Graduates Employed in the Field in a Single Position	Graduates Employed in the Field in Concurrent Aggregated Positions	Total Graduates Employed in the Field
2021	10	0	10
2022	3	0	3

Published: January 1, 2021

Page 2 of 9



5959 Topanga Cyn Blvd. 110 Woodland Hills, CA 91367 | 818-347-9400 | www.niu-college.com

Self-Employed / Freelance Positions

Calendar Year	Graduates Employed who are Self- Employed or Working Freelance	Total Graduates Employed in the Field
2021	0	0
2022	0	0

Institutional Employment

Calendar Year	Graduates Employed in the Field who are Employed by the Institution, an Employer Owned by the Institution, or an Employer who Shares Ownership with the Institution.	Total Graduates Employed in the Field
2021	0	0
2022	0	0

Student's	Initials	:: Date	
Initial only	after y	ou have had su	ficient time to read and understand the information.

IF the majority of graduates from this program obtain jobs in self-employment or freelance work add:

This program may result in freelance or self-employment.

- The work available to graduates of this program is usually for freelance or self-employment.
- This type of work may not be consistent.
- The period of employment can range from one day to weeks to several months.
- Hours worked in a day or week may be more or less than the traditional 8 hour work day or 40 hour work week.
- You can expect to spend unpaid time expanding your networks, advertising, promoting your services, or honing your skills.
- Once graduates begin to work freelance or are self-employed, they will be asked to provide documentation that they are employed as such so that they may be counted as placed for our job placement records.
- Students initialing this disclosure understand that either a majority or all of this school's graduates are employed in this manner and understand what comprises this work style.

Student's Initials:	Date:			
Only initial after y	ou have had sufficient t	ime to read and	understand the	information.

Published: January 1, 2021

Page 3 of 9



5959 Topanga Cyn Blvd. 110 Woodland Hills, CA 91367 | 818-347-9400 | www.niu-college.com

License Examination Passage Rates (includes data for the two calendar years prior to reporting)

First Available Exam Date	Date Exam Results Announced	Number of Graduates in Calendar Year	Number of Graduates Taking Exam	Number Who Passed Exam		Passage Rate
		N/A	N/A	N/A	N/A	N/A
		N/A	N/A	N/A	N/A	N/A

Licensure examination passage data is not available from the state agency administering the examination. We are unable to collect date from graduates.

Student's Initials:	Date:	
Initial only after you	have had sufficient tii	time to read and understand the information.

OR

Calendar Year	Number of Graduates in Calendar Year	Number of Graduates Taking Exam	Number Who Passed First Available Exam Exam	Number Who Failed First Available Exam	Passage Rate
2021	0	0	0	0	0
2022	0	0	0	0	0

Licensure examination passage data is not available from the state agency administering the examination. We are unable to collect date from graduates.

Student's Initials	:: Date:			
Initial only after y	ou have had sufficien	it time to read and	understand	the information.

Published: January 1, 2021

Page 4 of 9



5959 Topanga Cyn Blvd. 110 Woodland Hills, CA 91367 | 818-347-9400 | www.niu-college.com

Salary and Wage Information (includes data for the two calendar years prior to reporting)

Annual salary and wages reported for graduates employed in the field.

Calendar Year	Graduates Available for Employment	Graduates Employed in Field	\$20,001 - \$25,000	•	•	•	No Salary Information Reported
2021	10	10	0	9	1	0	0
2022	3	3	0	1	2	0	0

A list of sources used to substantiate salary disclosures is available from the school.

Student's Initials:	Date:	
Initial only after you ha	ve had sufficier	nt time to read and understand the information.
		Cost of Educational Program
		completing on-time in 2022: \$9,800.00 rogram is not completed on-time.
Student's Initials:	Date:	

Initial only after you have had sufficient time to read and understand the information.

Federal Student Loan Debt

Most recent three	The percentage of	The average amount of	The percentage of
year cohort default	enrolled students in	federal student loan debt	graduates in 2021
rate, as reported by	2021 receiving federal	of 2021 graduates who	who took out
the United State	student loans to pay	took out federal student	federal student
Department of	for this program.	loans at this institution.	loans to pay for this
Education. ¹			program.
0	0	0	0

¹The percentage of students who defaulted on their federal student loans is called the Cohort Default Rate (CDR). It shows the percentage of this school's students who were more than 270 days (9 months) behind on their federal student loans within three years of when the first payment was due. This is the most recent CDR reported by the U.S. Department of Education.

Published: January 1, 2021

Page 5 of 9

NIU COLLEGE

5959 Topanga Cyn Blvd. 110 Woodland Hills, CA 91367 | 818-347-9400 | www.niu-college.com

Student÷s Initials: Date:
Initial only after you have had sufficient time to read and understand the information.
Students at NIU COLLEGE are not eligible for federal student loans. This institution does not meet the U.S. Department of Education criteria that would allow its students to participate in federal student aid programs.
Student-s Initials: Date: Initial only after you have had sufficient time to read and understand the information.
This fact sheet is filed with the Bureau for Private Postsecondary Education. Regardless of any information you may have relating to completion rates, placement rates, starting salaries, or license exam passage rates, this fact sheet contains the information as calculated pursuant to state law.
Any questions a student may have regarding this fact sheet that have not been satisfactorily answered by the institution may be directed to the Bureau for Private Postsecondary Education at 2535 Capitol Oaks Drive, Suite 400, Sacramento, CA 95833, www.bppe.ca.gov, toll-free telephone number (888) 370-7589 or by fax (916) 263-1897.
Student Name - Print
Student Signature Date
School Official Date

Published: January 1, 2021

Page 6 of 9

NIU COLLEGE

5959 Topanga Cyn Blvd. 110 Woodland Hills, CA 91367 | 818-347-9400 | www.niu-college.com

Definitions

- "Number of Students Who Began the Program" means the number of students who began a program who were scheduled to complete the program within 100% of the published program length within the reporting calendar year and excludes all students who cancelled during the cancellation period.
- "Students Available for Graduation" is the number of students who began the program minus the number of students who have died, been incarcerated, or been called to active military duty.
- "Number of On-time Graduates" is the number of students who completed the program within 100% of the published program length within the reporting calendar year.
- "On-time Completion Rate" is the number of on-time graduates divided by the number of students available for graduation.
- "150% Graduates" is the number of students who completed the program within 150% of the program length (includes on-time graduates).
- "150% Completion Rate" is the number of students who completed the program in the reported calendar year within 150% of the published program length, including on-time graduates, divided by the number of students available for graduation.
- "Graduates Available for Employment" means the number of graduates minus the number of graduates unavailable for employment.
- "Graduates Unavailable for Employment" means the graduates who, after graduation, die, become incarcerated, are called to active military duty, are international students that leave the United States or do not have a visa allowing employment in the United States, or are continuing their education in an accredited or bureau-approved postsecondary institution.
- "Graduates Employed in the Field" means graduates who beginning within six months after a student completes the
 applicable educational program are gainfully employed, whose employment has been reported, and for whom the
 institution has documented verification of employment. For occupations for which the state requires passing an
 examination, the six months period begins after the announcement of the examination results for the first
 examination available after a student completes an applicable educational program.
- "Placement Rate Employed in the Field" is calculated by dividing the number of graduates gainfully employed in the field by the number of graduates available for employment.
- "Number of Graduates Taking Exam" is the number of graduates who took the first available exam in the reported calendar year.

Published: January 1, 2021

Page 7 of 9



5959 Topanga Cyn Blvd. 110 Woodland Hills, CA 91367 | 818-347-9400 | www.niu-college.com

- "First Available Exam Date" is the date for the first available exam after a student completed a program.
- "Passage Rate" is calculated by dividing the number of graduates who passed the exam by the number of graduates who took the reported licensing exam.
- "Number Who Passed First Available Exam" is the number of graduates who took and passed the first available licensing exam after completing the program.
- "Salary" is as reported by graduate or graduate's employer.
- "No Salary Information Reported" is the number of graduates for whom, after making reasonable attempts, the school was not able to obtain salary information.


Published: January 1, 2021

Page 8 of 9



5959 Topanga Cyn Blvd. 110 Woodland Hills, CA 91367 | 818-347-9400 | www.niu-college.com

STUDENT'S RIGHT TO CANCEL



Published: January 1, 2021

Page 9 of 9



5959 Topanga Cyn Blvd. 110 Woodland Hills, CA 91367 | 818-347-9400 | www.niu-college.com

SCHOOL PERFORMANCE FACT SHEET CALENDAR YEARS 2021 & 2022

Medical Billing and Coding - 720 Hours

On-Time Completion Rates (Graduation Rates)

Includes data for the two calendar years prior to reporting.

Calendar Year	Number of Students Who Began the Program	Students Available for Graduation	Number of On- Time Graduates	On-Time Completion Rate
2021	5	5	4	80%
2022	9	8	7	88%

Student's Initials:	Date:
Initial only after you have ha	ad sufficient time to read and understand the information.

150% TABLE OPTIONAL \

Students Completing Within 150% of the Published Program Length

Calendar Year	Number of Students Who Began the Program	Students Available for Graduation	150% Graduates	150% Completion Rate
2021	0	0	0	0
2022	0	0	0	0
**20XX				
**20XY				

^{**}Included if the program is more than one year in length.

Student's Initials	:: Date:	
Initial only after y	ou have had sufficient time t	o read and understand the information.

Published: January 1, 2021

Page 1 of 9



5959 Topanga Cyn Blvd. 110 Woodland Hills, CA 91367 | 818-347-9400 | www.niu-college.com

Job Placement Rates (includes data for the two calendar years prior to reporting)

Calendar Year	Number of Students Who Began Program	Number of Graduates	Graduates Available for Employment	Graduates Employed in the Field	Placement Rate % Employed in the Field
2021	5	4	3	3	75%
2022	9	7	2	2	100%

You may obtain from the institution a list of the employment positions determined to be in the field for which a student received education and training. For more information, please contact NIU College at 818-347-9400.

Gainfully Employed Categories (includes data for the two calendar years prior to reporting)

Part-Time vs. Full-Time Employment

Calendar Year	Graduate Employed in the Field 20-29 Hours Per Week	Graduates Employed in the Field at Least 30 Hours Per Week	Total Graduates Employed in the Field
2021	0	3	3
2022	0	2	2

Single Position vs. Concurrent Aggregated Position

	Calendar Year	Graduates Employed in the Field in a Single Position	Graduates Employed in the Field in Concurrent Aggregated Positions	Total Graduates Employed in the Field
	2021	3	0	3
Ī	2022	2	0	2

Published: January 1, 2021

Page 2 of 9



5959 Topanga Cyn Blvd. 110 Woodland Hills, CA 91367 | 818-347-9400 | www.niu-college.com

Self-Employed / Freelance Positions

Calendar Year	Graduates Employed who are Self- Employed or Working Freelance	Total Graduates Employed in the Field
2021	0	0
2022	0	0

Institutional Employment

Calendar Year	Graduates Employed in the Field who are Employed by the Institution, an Employer Owned by the Institution, or an Employer who Shares Ownership with the Institution.	Total Graduates Employed in the Field
2021	0	0
2022	0	0

Student's	Initials	:: Date	
Initial only	after y	ou have had su	ficient time to read and understand the information.

IF the majority of graduates from this program obtain jobs in self-employment or freelance work add:

This program may result in freelance or self-employment.

- The work available to graduates of this program is usually for freelance or self-employment.
- This type of work may not be consistent.
- The period of employment can range from one day to weeks to several months.
- Hours worked in a day or week may be more or less than the traditional 8 hour work day or 40 hour work week.
- You can expect to spend unpaid time expanding your networks, advertising, promoting your services, or honing your skills.
- Once graduates begin to work freelance or are self-employed, they will be asked to provide documentation that they are employed as such so that they may be counted as placed for our job placement records.
- Students initialing this disclosure understand that either a majority or all of this school's graduates are employed in this manner and understand what comprises this work style.

Student's Initials:	Date:			
Only initial after y	ou have had sufficient t	ime to read and	understand the	information.

Published: January 1, 2021

Page 3 of 9



5959 Topanga Cyn Blvd. 110 Woodland Hills, CA 91367 | 818-347-9400 | www.niu-college.com

License Examination Passage Rates (includes data for the two calendar years prior to reporting)

First Available Exam Date	Date Exam Results Announced	Number of Graduates in Calendar Year	Number of Graduates Taking Exam	Number Who Passed Exam		Passage Rate
		N/A	N/A	N/A	N/A	N/A
		N/A	N/A	N/A	N/A	N/A

Licensure examination passage data is not available from the state agency administering the examination. We are unable to collect date from graduates.

Student's Initials:	Date:	
Initial only after you	have had sufficient tii	time to read and understand the information.

OR

Calendar Year	Number of Graduates in Calendar Year	Number of Graduates Taking Exam	Number Who Passed First Available Exam Exam	Number Who Failed First Available Exam	Passage Rate
2021	0	0	0	0	0
2022	0	0	0	0	0

Licensure examination passage data is not available from the state agency administering the examination. We are unable to collect date from graduates.

Student's Initials	:: Date:			
Initial only after y	ou have had sufficien	it time to read and	understand	the information.

Published: January 1, 2021

Page 4 of 9



5959 Topanga Cyn Blvd. 110 Woodland Hills, CA 91367 | 818-347-9400 | www.niu-college.com

Salary and Wage Information (includes data for the two calendar years prior to reporting)

Annual salary and wages reported for graduates employed in the field.

Calendar Year	Graduates Available for Employment	Graduates Employed in Field	\$20,001 - \$25,000	•	•	•	No Salary Information Reported
2021	3	3	0	3	0	0	0
2022	2	2	0	2	0	0	0

A list of sources used to substantiate salary disclosures is available from the school.

Initial only after you have h	Date: nad sufficient time to read and understand the information.
	Cost of Educational Program
	for students completing on-time in 2022: \$9,800.00 urred if the program is not completed on-time.

Initial only after you have had sufficient time to read and understand the information.

Student's Initials: _____ Date: __

Federal Student Loan Debt

Most recent three	The percentage of	The average amount of	The percentage of
year cohort default	enrolled students in	federal student loan debt	graduates in 2021
rate, as reported by	2021 receiving federal	of 2021 graduates who	who took out
the United State	student loans to pay	took out federal student	federal student
Department of	for this program.	loans at this institution.	loans to pay for this
Education. ¹			program.
0	0	0	0

¹The percentage of students who defaulted on their federal student loans is called the Cohort Default Rate (CDR). It shows the percentage of this school's students who were more than 270 days (9 months) behind on their federal student loans within three years of when the first payment was due. This is the most recent CDR reported by the U.S. Department of Education.

Published: January 1, 2021

Page 5 of 9

NIU COLLEGE

5959 Topanga Cyn Blvd. 110 Woodland Hills, CA 91367 | 818-347-9400 | www.niu-college.com

Student÷s Initials: Date:
Initial only after you have had sufficient time to read and understand the information.
Students at NIU COLLEGE are not eligible for federal student loans. This institution does not meet the U.S. Department of Education criteria that would allow its students to participate in federal student aid programs.
Student-s Initials: Date: Initial only after you have had sufficient time to read and understand the information.
This fact sheet is filed with the Bureau for Private Postsecondary Education. Regardless of any information you may have relating to completion rates, placement rates, starting salaries, or license exam passage rates, this fact sheet contains the information as calculated pursuant to state law.
Any questions a student may have regarding this fact sheet that have not been satisfactorily answered by the institution may be directed to the Bureau for Private Postsecondary Education at 2535 Capitol Oaks Drive, Suite 400, Sacramento, CA 95833, www.bppe.ca.gov, toll-free telephone number (888) 370-7589 or by fax (916) 263-1897.
Student Name - Print
Student Signature Date
School Official Date

Published: January 1, 2021

Page 6 of 9

NIU COLLEGE

5959 Topanga Cyn Blvd. 110 Woodland Hills, CA 91367 | 818-347-9400 | www.niu-college.com

Definitions

- "Number of Students Who Began the Program" means the number of students who began a program who were scheduled to complete the program within 100% of the published program length within the reporting calendar year and excludes all students who cancelled during the cancellation period.
- "Students Available for Graduation" is the number of students who began the program minus the number of students who have died, been incarcerated, or been called to active military duty.
- "Number of On-time Graduates" is the number of students who completed the program within 100% of the published program length within the reporting calendar year.
- "On-time Completion Rate" is the number of on-time graduates divided by the number of students available for graduation.
- "150% Graduates" is the number of students who completed the program within 150% of the program length (includes on-time graduates).
- "150% Completion Rate" is the number of students who completed the program in the reported calendar year within 150% of the published program length, including on-time graduates, divided by the number of students available for graduation.
- "Graduates Available for Employment" means the number of graduates minus the number of graduates unavailable for employment.
- "Graduates Unavailable for Employment" means the graduates who, after graduation, die, become incarcerated, are called to active military duty, are international students that leave the United States or do not have a visa allowing employment in the United States, or are continuing their education in an accredited or bureau-approved postsecondary institution.
- "Graduates Employed in the Field" means graduates who beginning within six months after a student completes the
 applicable educational program are gainfully employed, whose employment has been reported, and for whom the
 institution has documented verification of employment. For occupations for which the state requires passing an
 examination, the six months period begins after the announcement of the examination results for the first
 examination available after a student completes an applicable educational program.
- "Placement Rate Employed in the Field" is calculated by dividing the number of graduates gainfully employed in the field by the number of graduates available for employment.
- "Number of Graduates Taking Exam" is the number of graduates who took the first available exam in the reported calendar year.

Published: January 1, 2021

Page 7 of 9



5959 Topanga Cyn Blvd. 110 Woodland Hills, CA 91367 | 818-347-9400 | www.niu-college.com

- "First Available Exam Date" is the date for the first available exam after a student completed a program.
- "Passage Rate" is calculated by dividing the number of graduates who passed the exam by the number of graduates who took the reported licensing exam.
- "Number Who Passed First Available Exam" is the number of graduates who took and passed the first available licensing exam after completing the program.
- "Salary" is as reported by graduate or graduate's employer.
- "No Salary Information Reported" is the number of graduates for whom, after making reasonable attempts, the school was not able to obtain salary information.


Published: January 1, 2021

Page 8 of 9



5959 Topanga Cyn Blvd. 110 Woodland Hills, CA 91367 | 818-347-9400 | www.niu-college.com

STUDENT'S RIGHT TO CANCEL



Published: January 1, 2021

Page 9 of 9



5959 Topanga Cyn Blvd. 110 Woodland Hills, CA 91367 | 818-347-9400 | www.niu-college.com

SCHOOL PERFORMANCE FACT SHEET CALENDAR YEARS 2021 & 2022

Medical Billing - 240 Hours

On-Time Completion Rates (Graduation

Includes data for the two calendar years prior to reporting.

Rates)

Calendar Year	Number of Students Who Began the Program	Students Available for Graduation	Number of On- Time Graduates	On-Time Completion Rate
2021	0	0	0	0
2022	0	0	0	0

Student's Initials	: Date:	
Initial only after y	ou have had sufficient tin	ne to read and understand the information.

150% TABLE OPTIONAL \

Students Completing Within 150% of the Published Program Length

Calendar Year	Number of Students Who Began the Program	Students Available for Graduation	150% Graduates	150% Completion Rate
2021	0	0	0	0
2022	0	0	0	0
**20XX				
**20XY				

^{**}Included if the program is more than one year in length.

Student's Initials	: Date:	
Initial only after y	ou have had sufficient time t	o read and understand the information.

Published: January 1, 2021

Page 1 of 9



5959 Topanga Cyn Blvd. 110 Woodland Hills, CA 91367 | 818-347-9400 | www.niu-college.com

Job Placement Rates (includes data for the two calendar years prior to reporting)

Calendar	Number of	Number of	Graduates	Graduates	Placement Rate %	
Year	Students	Students Graduates Available		Employed in the	Employed in the	
	Who		Employment	Field	Field	
	Began					
	Program					
2021	0	0	0	0	0	
2022	0	0	0	0	0	

You may obtain from the institution a list of the employment positions determined to be in the field for which a student received education and training. For more information, please contact NIU College at 818-347-9400.

Gainfully Employed Categories (includes data for the two calendar years prior to reporting)

Part-Time vs. Full-Time Employment

Calendar Year	Graduate Employed in the Field 20-29 Hours Per Week	Graduates Employed in the Field at Least 30 Hours Per Week	Total Graduates Employed in the Field
2021	0	0	0
2022	0	0	0

Single Position vs. Concurrent Aggregated Position

Calendar Year	Graduates Employed in the Field in a Single Position	Graduates Employed in the Field in Concurrent Aggregated Positions	Total Graduates Employed in the Field
2021	0	0	0
2022	0	0	0

Published: January 1, 2021

Page 2 of 9



5959 Topanga Cyn Blvd. 110 Woodland Hills, CA 91367 | 818-347-9400 | www.niu-college.com

Self-Employed / Freelance Positions

Calendar Year	Graduates Employed who are Self- Employed or Working Freelance	Total Graduates Employed in the Field
2021	0	0
2022	0	0

Institutional Employment

Calendar Year	Graduates Employed in the Field who are Employed by the Institution, an Employer Owned by the Institution, or an Employer who Shares Ownership with the Institution.	Total Graduates Employed in the Field
2021	0	0
2022	0	0

Student's	Initials	:: Date	
Initial only	after y	ou have had su	ficient time to read and understand the information.

IF the majority of graduates from this program obtain jobs in self-employment or freelance work add:

This program may result in freelance or self-employment.

- The work available to graduates of this program is usually for freelance or self-employment.
- This type of work may not be consistent.
- The period of employment can range from one day to weeks to several months.
- Hours worked in a day or week may be more or less than the traditional 8 hour work day or 40 hour work week.
- You can expect to spend unpaid time expanding your networks, advertising, promoting your services, or honing your skills.
- Once graduates begin to work freelance or are self-employed, they will be asked to provide documentation that they are employed as such so that they may be counted as placed for our job placement records.
- Students initialing this disclosure understand that either a majority or all of this school's graduates are employed in this manner and understand what comprises this work style.

Student's Initials:	Date:			
Only initial after y	ou have had sufficient t	ime to read and	understand the	information.

Published: January 1, 2021

Page 3 of 9



5959 Topanga Cyn Blvd. 110 Woodland Hills, CA 91367 | 818-347-9400 | www.niu-college.com

License Examination Passage Rates (includes data for the two calendar years prior to reporting)

First Available Exam Date	Date Exam Results Announced	Number of Graduates in Calendar Year	Number of Graduates Taking Exam	Number Who Passed Exam		Passage Rate
		N/A	N/A	N/A	N/A	N/A
		N/A	N/A	N/A	N/A	N/A

Licensure examination passage data is not available from the state agency administering the examination. We are unable to collect date from graduates.

Student's Initials:	Date:	
Initial only after you	have had sufficient tii	time to read and understand the information.

OR

Calendar Year	Number of Graduates in Calendar Year	Number of Graduates Taking Exam	Number Who Passed First Available Exam Exam	Number Who Failed First Available Exam	Passage Rate
2021	0	0	0	0	0
2022	0	0	0	0	0

Licensure examination passage data is not available from the state agency administering the examination. We are unable to collect date from graduates.

Student's Initials	:: Date:			
Initial only after y	ou have had sufficien	it time to read and	understand	the information.

Published: January 1, 2021

Page 4 of 9



5959 Topanga Cyn Blvd. 110 Woodland Hills, CA 91367 | 818-347-9400 | www.niu-college.com

Salary and Wage Information (includes data for the two calendar years prior to reporting)

Annual salary and wages reported for graduates employed in the field.

Calendar Year	Graduates Available for Employment	Graduates Employed in Field	\$20,001 - \$25,000	•	•	•	No Salary Information Reported
2021	0	0	0	0	0	0	0
2022	0	0	0	0	0	0	0

A list of sources used to substantiate salary disclosures is available from the school.

Student's Initials:	_ Date:
Initial only after you have h	nad sufficient time to read and understand the information.
	Cost of Educational Program
	for students completing on-time in 2022: \$4,925.00 Additional program is not completed on-time.
Student's Initials:	_ Date: nad sufficient time to read and understand the information.

Federal Student Loan Debt

Most recent three	The percentage of	The average amount of	The percentage of
year cohort default	enrolled students in	federal student loan debt	graduates in 2021
rate, as reported by	2021 receiving federal	of 2021 graduates who	who took out
the United State	student loans to pay	took out federal student	federal student
Department of	for this program.	loans at this institution.	loans to pay for this
Education. ¹			program.
0	0	0	0

¹The percentage of students who defaulted on their federal student loans is called the Cohort Default Rate (CDR). It shows the percentage of this school's students who were more than 270 days (9 months) behind on their federal student loans within three years of when the first payment was due. This is the most recent CDR reported by the U.S. Department of Education.

Published: January 1, 2021

Page 5 of 9

NIU COLLEGE

5959 Topanga Cyn Blvd. 110 Woodland Hills, CA 91367 | 818-347-9400 | www.niu-college.com

Student+s Initials: Initial only after you have h		- and understand	d the information.
	-		This institution does not meet the U.S. ate in federal student aid programs.
Student÷s Initials: Initial only after you have h		- and understand	d the information.
	placement rates, starting sa	•	ation. Regardless of any information you may have e exam passage rates, this fact sheet contains the
• •	au for Private Postseconda	ary Education at	not been satisfactorily answered by the institution 2535 Capitol Oaks Drive, Suite 400, Sacramento, or by fax (916) 263-1897.
0.1.1.			
Student Name - Print			
Student Signature			Date
School Official			Date

Published: January 1, 2021

Page 6 of 9

NIU COLLEGE

5959 Topanga Cyn Blvd. 110 Woodland Hills, CA 91367 | 818-347-9400 | www.niu-college.com

Definitions

- "Number of Students Who Began the Program" means the number of students who began a program who were scheduled to complete the program within 100% of the published program length within the reporting calendar year and excludes all students who cancelled during the cancellation period.
- "Students Available for Graduation" is the number of students who began the program minus the number of students who have died, been incarcerated, or been called to active military duty.
- "Number of On-time Graduates" is the number of students who completed the program within 100% of the published program length within the reporting calendar year.
- "On-time Completion Rate" is the number of on-time graduates divided by the number of students available for graduation.
- "150% Graduates" is the number of students who completed the program within 150% of the program length (includes on-time graduates).
- "150% Completion Rate" is the number of students who completed the program in the reported calendar year within 150% of the published program length, including on-time graduates, divided by the number of students available for graduation.
- "Graduates Available for Employment" means the number of graduates minus the number of graduates unavailable for employment.
- "Graduates Unavailable for Employment" means the graduates who, after graduation, die, become incarcerated, are called to active military duty, are international students that leave the United States or do not have a visa allowing employment in the United States, or are continuing their education in an accredited or bureau-approved postsecondary institution.
- "Graduates Employed in the Field" means graduates who beginning within six months after a student completes the
 applicable educational program are gainfully employed, whose employment has been reported, and for whom the
 institution has documented verification of employment. For occupations for which the state requires passing an
 examination, the six months period begins after the announcement of the examination results for the first
 examination available after a student completes an applicable educational program.
- "Placement Rate Employed in the Field" is calculated by dividing the number of graduates gainfully employed in the field by the number of graduates available for employment.
- "Number of Graduates Taking Exam" is the number of graduates who took the first available exam in the reported calendar year.

Published: January 1, 2021

Page 7 of 9



5959 Topanga Cyn Blvd. 110 Woodland Hills, CA 91367 | 818-347-9400 | www.niu-college.com

- "First Available Exam Date" is the date for the first available exam after a student completed a program.
- "Passage Rate" is calculated by dividing the number of graduates who passed the exam by the number of graduates who took the reported licensing exam.
- "Number Who Passed First Available Exam" is the number of graduates who took and passed the first available licensing exam after completing the program.
- "Salary" is as reported by graduate or graduate's employer.
- "No Salary Information Reported" is the number of graduates for whom, after making reasonable attempts, the school was not able to obtain salary information.


Published: January 1, 2021

Page 8 of 9



5959 Topanga Cyn Blvd. 110 Woodland Hills, CA 91367 | 818-347-9400 | www.niu-college.com

STUDENT'S RIGHT TO CANCEL



Published: January 1, 2021

Page 9 of 9



5959 Topanga Cyn Blvd. 110 Woodland Hills, CA 91367 | 818-347-9400 | www.niu-college.com

SCHOOL PERFORMANCE FACT SHEET CALENDAR YEARS 2021 & 2022

Medical Coding - 240 Hours

On-Time Completion Rates (Graduation

Includes data for the two calendar years prior to reporting.

Rates)

Calendar Year	Number of Students Who Began the Program	Students Available for Graduation	Number of On- Time Graduates	On-Time Completion Rate
2021	0	0	0	0
2022	0	0	0	0

Student's Initials	: Date:	
Initial only after y	ou have had sufficient tin	ne to read and understand the information.

150% TABLE OPTIONAL \

Students Completing Within 150% of the Published Program Length

Calendar Year	Number of Students Who Began the	Students Available for	150% Graduates	150% Completion Rate
1001	Program	Graduation	O lududioo	Completion Rate
2021	0	0	0	0
2022	0	0	0	0
**20XX				
**20XY				

^{**}Included if the program is more than one year in length.

Student's Initials	: Date:	
Initial only after y	ou have had sufficient time	to read and understand the information.

Published: January 1, 2021

Page 1 of 9



5959 Topanga Cyn Blvd. 110 Woodland Hills, CA 91367 | 818-347-9400 | www.niu-college.com

Job Placement Rates (includes data for the two calendar years prior to reporting)

Calendar	Number of	Number of	Graduates	Graduates	Placement Rate %	
Year	Students	Graduates	Available for	Employed in the	Employed in the	
	Who		Employment	Field	Field	
	Began					
	Program					
2021	0	0	0	0	0	
2022	0	0	0	0	0	

You may obtain from the institution a list of the employment positions determined to be in the field for which a student received education and training. For more information, please contact NIU College at 818-347-9400.

Gainfully Employed Categories (includes data for the two calendar years prior to reporting)

Part-Time vs. Full-Time Employment

Calendar Year	Graduate Employed in the Field 20-29 Hours Per Week	Graduates Employed in the Field at Least 30 Hours Per Week	Total Graduates Employed in the Field
2021	0	0	0
2022	0	0	0

Single Position vs. Concurrent Aggregated Position

Calendar Year	Graduates Employed in the Field in a Single Position	Graduates Employed in the Field in Concurrent Aggregated Positions	Total Graduates Employed in the Field
2021	0	0	0
2022	0	0	0

Published: January 1, 2021

Page 2 of 9



5959 Topanga Cyn Blvd. 110 Woodland Hills, CA 91367 | 818-347-9400 | www.niu-college.com

Self-Employed / Freelance Positions

Calendar Year	Graduates Employed who are Self- Employed or Working Freelance	Total Graduates Employed in the Field
2021	0	0
2022	0	0

Institutional Employment

Calendar Year	Graduates Employed in the Field who are Employed by the Institution, an Employer Owned by the Institution, or an Employer who Shares Ownership with the Institution.	Total Graduates Employed in the Field
2021	0	0
2022	0	0

Student's	Initials	:: Date	
Initial only	after y	ou have had su	ficient time to read and understand the information.

IF the majority of graduates from this program obtain jobs in self-employment or freelance work add:

This program may result in freelance or self-employment.

- The work available to graduates of this program is usually for freelance or self-employment.
- This type of work may not be consistent.
- The period of employment can range from one day to weeks to several months.
- Hours worked in a day or week may be more or less than the traditional 8 hour work day or 40 hour work week.
- You can expect to spend unpaid time expanding your networks, advertising, promoting your services, or honing your skills.
- Once graduates begin to work freelance or are self-employed, they will be asked to provide documentation that they are employed as such so that they may be counted as placed for our job placement records.
- Students initialing this disclosure understand that either a majority or all of this school's graduates are employed in this manner and understand what comprises this work style.

Student's Initials:	Date:			
Only initial after y	ou have had sufficient t	ime to read and	understand the	information.

Published: January 1, 2021

Page 3 of 9



5959 Topanga Cyn Blvd. 110 Woodland Hills, CA 91367 | 818-347-9400 | www.niu-college.com

License Examination Passage Rates (includes data for the two calendar years prior to reporting)

First Available Exam Date	Date Exam Results Announced	Number of Graduates in Calendar Year	Number of Graduates Taking Exam	Number Who Passed Exam		Passage Rate
		N/A	N/A	N/A	N/A	N/A
		N/A	N/A	N/A	N/A	N/A

Licensure examination passage data is not available from the state agency administering the examination. We are unable to collect date from graduates.

Student's Initials:	Date:	
Initial only after you	have had sufficient tii	time to read and understand the information.

OR

Calendar Year	Number of Graduates in Calendar Year	Number of Graduates Taking Exam	Number Who Passed First Available Exam Exam	Number Who Failed First Available Exam	Passage Rate
2021	0	0	0	0	0
2022	0	0	0	0	0

Licensure examination passage data is not available from the state agency administering the examination. We are unable to collect date from graduates.

Student's Initials	:: Date:			
Initial only after y	ou have had sufficien	it time to read and	understand	the information.

Published: January 1, 2021

Page 4 of 9



5959 Topanga Cyn Blvd. 110 Woodland Hills, CA 91367 | 818-347-9400 | www.niu-college.com

Salary and Wage Information (includes data for the two calendar years prior to reporting)

Annual salary and wages reported for graduates employed in the field.

Calendar Year	Graduates Available for Employment	Graduates Employed in Field	•	•	\$40,001 - \$45,000	•	No Salary Information Reported
2021	0	0	0	0	0	0	0
2022	0	0	0	0	0	0	0

A list of sources used to substantiate salary disclosures is available from the school.

Student's Initials:	Date:	
Initial only after you have	e had suffici	ent time to read and understand the information.
		Cost of Educational Program
otal charges for the progra harges may be incurred if		s completing on-time in 2022: \$4,925.00 Additional not completed on-time.
Student's Initials:		ent time to read and understand the information

Federal Student Loan Debt

Most recent three	The percentage of	The average amount of	The percentage of
year cohort default	enrolled students in	federal student loan debt	graduates in 2021
rate, as reported by	2021 receiving federal	of 2021 graduates who	who took out
the United State	student loans to pay	took out federal student	federal student
Department of	for this program.	loans at this institution.	loans to pay for this
Education. ¹			program.
0	0	0	0

¹The percentage of students who defaulted on their federal student loans is called the Cohort Default Rate (CDR). It shows the percentage of this school's students who were more than 270 days (9 months) behind on their federal student loans within three years of when the first payment was due. This is the most recent CDR reported by the U.S. Department of Education.

Published: January 1, 2021

Page 5 of 9

NIU COLLEGE

5959 Topanga Cyn Blvd. 110 Woodland Hills, CA 91367 | 818-347-9400 | www.niu-college.com

Student+s Initials: Initial only after you have h		- and understand	d the information.
	-		This institution does not meet the U.S. ate in federal student aid programs.
Student÷s Initials: Initial only after you have h		- and understand	d the information.
	placement rates, starting sa	•	ation. Regardless of any information you may have se exam passage rates, this fact sheet contains the
• •	au for Private Postseconda	ary Education at	not been satisfactorily answered by the institution 2535 Capitol Oaks Drive, Suite 400, Sacramento, 9 or by fax (916) 263-1897.
0.1.1.			
Student Name - Print			
Student Signature			Date
School Official			Date

Published: January 1, 2021

Page 6 of 9

NIU COLLEGE

5959 Topanga Cyn Blvd. 110 Woodland Hills, CA 91367 | 818-347-9400 | www.niu-college.com

Definitions

- "Number of Students Who Began the Program" means the number of students who began a program who were scheduled to complete the program within 100% of the published program length within the reporting calendar year and excludes all students who cancelled during the cancellation period.
- "Students Available for Graduation" is the number of students who began the program minus the number of students who have died, been incarcerated, or been called to active military duty.
- "Number of On-time Graduates" is the number of students who completed the program within 100% of the published program length within the reporting calendar year.
- "On-time Completion Rate" is the number of on-time graduates divided by the number of students available for graduation.
- "150% Graduates" is the number of students who completed the program within 150% of the program length (includes on-time graduates).
- "150% Completion Rate" is the number of students who completed the program in the reported calendar year within 150% of the published program length, including on-time graduates, divided by the number of students available for graduation.
- "Graduates Available for Employment" means the number of graduates minus the number of graduates unavailable for employment.
- "Graduates Unavailable for Employment" means the graduates who, after graduation, die, become incarcerated, are called to active military duty, are international students that leave the United States or do not have a visa allowing employment in the United States, or are continuing their education in an accredited or bureau-approved postsecondary institution.
- "Graduates Employed in the Field" means graduates who beginning within six months after a student completes the applicable educational program are gainfully employed, whose employment has been reported, and for whom the institution has documented verification of employment. For occupations for which the state requires passing an examination, the six months period begins after the announcement of the examination results for the first examination available after a student completes an applicable educational program.
- "Placement Rate Employed in the Field" is calculated by dividing the number of graduates gainfully employed in the field by the number of graduates available for employment.
- "Number of Graduates Taking Exam" is the number of graduates who took the first available exam in the reported calendar year.

Published: January 1, 2021

Page 7 of 9



5959 Topanga Cyn Blvd. 110 Woodland Hills, CA 91367 | 818-347-9400 | www.niu-college.com

- "First Available Exam Date" is the date for the first available exam after a student completed a program.
- "Passage Rate" is calculated by dividing the number of graduates who passed the exam by the number of graduates who took the reported licensing exam.
- "Number Who Passed First Available Exam" is the number of graduates who took and passed the first available licensing exam after completing the program.
- "Salary" is as reported by graduate or graduate's employer.
- "No Salary Information Reported" is the number of graduates for whom, after making reasonable attempts, the school was not able to obtain salary information.


Published: January 1, 2021

Page 8 of 9



5959 Topanga Cyn Blvd. 110 Woodland Hills, CA 91367 | 818-347-9400 | www.niu-college.com

STUDENT'S RIGHT TO CANCEL



Published: January 1, 2021

Page 9 of 9



5959 Topanga Cyn Blvd. 110 Woodland Hills, CA 91367 | 818-347-9400 | www.niu-college.com

SCHOOL PERFORMANCE FACT SHEET CALENDAR YEARS 2021 & 2022

Nurse Assistant - 160 Hours

On-Time Completion Rates (Graduation

Includes data for the two calendar years prior to reporting.

Rates)

	Calendar Year	Number of Students Who Began the Program	Students Available for Graduation	Number of On- Time Graduates	On-Time Completion Rate
	2021	41	35	35	85%
ĺ	2022	52	42	37	88%

Student's Initials:	Date:	
Initial only after you	have had sufficient time	e to read and understand the information.

150% TABLE OPTIONAL \

Students Completing Within 150% of the Published Program Length

Calendar Year	Number of Students Who Began the	Students Available for	150% Graduates	150% Completion Rate
1001	Program	Graduation	O lududioo	Completion Rate
2021	0	0	0	0
2022	0	0	0	0
**20XX				
**20XY				

^{**}Included if the program is more than one year in length.

Student's Initials	:: Date:	
Initial only after y	ou have had sufficient time	e to read and understand the information

Published: January 1, 2021

Page 1 of 9



5959 Topanga Cyn Blvd. 110 Woodland Hills, CA 91367 | 818-347-9400 | www.niu-college.com

Job Placement Rates (includes data for the two calendar years prior to reporting)

Calendar Year	Number of Students Who Began	Number of Graduates	Graduates Available for Employment	Graduates Employed in the Field	Placement Rate % Employed in the Field
	Program				
2021	41	35	34	34	97%
2022	52	37	15	11	73%

You may obtain from the institution a list of the employment positions determined to be in the field for which a student received education and training. For more information, please contact NIU College at 818-347-9400.

Gainfully Employed Categories (includes data for the two calendar years prior to reporting)

Part-Time vs. Full-Time Employment

Calendar Year	Graduate Employed in the Field 20-29 Hours Per Week	Graduates Employed in the Field at Least 30 Hours Per Week	Total Graduates Employed in the Field
2021	1	33	34
2022	0	11	11

Single Position vs. Concurrent Aggregated Position

Calendar Year	Graduates Employed in the Field in a Single Position	Graduates Employed in the Field in Concurrent Aggregated Positions	Total Graduates Employed in the Field
2021	34	0	34
2022	11	0	11

Published: January 1, 2021

Page 2 of 9



5959 Topanga Cyn Blvd. 110 Woodland Hills, CA 91367 | 818-347-9400 | www.niu-college.com

Self-Employed / Freelance Positions

Calendar Year	Graduates Employed who are Self- Employed or Working Freelance	Total Graduates Employed in the Field
2021	0	0
2022	0	0

Institutional Employment

Calendar Year	Graduates Employed in the Field who are Employed by the Institution, an Employer Owned by the Institution, or an Employer who Shares Ownership with the Institution.	Total Graduates Employed in the Field
2021	0	0
2022	0	0

Student's	Initials	:: Date	
Initial only	after y	ou have had su	ficient time to read and understand the information.

IF the majority of graduates from this program obtain jobs in self-employment or freelance work add:

This program may result in freelance or self-employment.

- The work available to graduates of this program is usually for freelance or self-employment.
- This type of work may not be consistent.
- The period of employment can range from one day to weeks to several months.
- Hours worked in a day or week may be more or less than the traditional 8 hour work day or 40 hour work week.
- You can expect to spend unpaid time expanding your networks, advertising, promoting your services, or honing your skills.
- Once graduates begin to work freelance or are self-employed, they will be asked to provide documentation that they are employed as such so that they may be counted as placed for our job placement records.
- Students initialing this disclosure understand that either a majority or all of this school's graduates are employed in this manner and understand what comprises this work style.

Student's Initials:	Date:			
Only initial after y	ou have had sufficient t	ime to read and	understand the	information.

Published: January 1, 2021

Page 3 of 9



5959 Topanga Cyn Blvd. 110 Woodland Hills, CA 91367 | 818-347-9400 | www.niu-college.com

License Examination Passage Rates (includes data for the two calendar years prior to reporting)

First Available Exam Date	Date Exam Results Announced	Number of Graduates in Calendar Year	Number of Graduates Taking Exam	Number Who Passed Exam		Passage Rate
		35	35	34	1	97%
		37	29	28	1	97%

Licensure examination passage data is not available from the state agency administering the examination. We are unable to collect date from graduates.

Student's Initials:	Date:
Initial only after you have h	ad sufficient time to read and understand the information.

OR

Calendar	Number of	Number of	Number Who	Number Who	Passage
Year	Graduates in Calendar Year	Graduates Taking Exam	Passed First Available Exam Exam	Failed First Available Exam	Rate
2021	35	35	34	1	97%
2022	37	29	28	1	97%

Licensure examination passage data is not available from the state agency administering the examination. We are unable to collect date from graduates.

Student's Initials:	: Date:		
Initial only after y	ou have had sufficient tir	me to read and understand th	he information.

Published: January 1, 2021

Page 4 of 9



5959 Topanga Cyn Blvd. 110 Woodland Hills, CA 91367 | 818-347-9400 | www.niu-college.com

Salary and Wage Information (includes data for the two calendar years prior to reporting)

Annual salary and wages reported for graduates employed in the field.

Calendar Year	Graduates Available for Employment	Graduates Employed in Field	\$20,001 - \$25,000	-	\$40,001 - \$45,000	-	No Salary Information Reported
2021	34	34	1	1	30	0	1
2022	15	11	3	3	5	0	0

A list of sources used to substantiate salary disclosures is available from the school.

Student's Initials:	Date:	
Initial only after you have	ve had sufficie	nt time to read and understand the information.
		Cost of Educational Program
Fotal charges for the progra charges may be incurred if		completing on-time in 2022: \$2,305.00 Additional not completed on-time.
Student's Initials:		nt time to read and understand the information.

Federal Student Loan Debt

Most recent three	The percentage of	The average amount of	The percentage of
year cohort default	enrolled students in	federal student loan debt	graduates in 2021
rate, as reported by	2021 receiving federal	of 2021 graduates who	who took out
the United State	student loans to pay	took out federal student	federal student
Department of	for this program.	loans at this institution.	loans to pay for this
Education. ¹			program.
0	0	0	0

¹The percentage of students who defaulted on their federal student loans is called the Cohort Default Rate (CDR). It shows the percentage of this school's students who were more than 270 days (9 months) behind on their federal student loans within three years of when the first payment was due. This is the most recent CDR reported by the U.S. Department of Education.

Published: January 1, 2021

Page 5 of 9

NIU COLLEGE

5959 Topanga Cyn Blvd. 110 Woodland Hills, CA 91367 | 818-347-9400 | www.niu-college.com

Student÷s Initials: Date:
Initial only after you have had sufficient time to read and understand the information.
Students at NIU COLLEGE are not eligible for federal student loans. This institution does not meet the U.S. Department of Education criteria that would allow its students to participate in federal student aid programs.
Student-s Initials: Date: Initial only after you have had sufficient time to read and understand the information.
This fact sheet is filed with the Bureau for Private Postsecondary Education. Regardless of any information you may have relating to completion rates, placement rates, starting salaries, or license exam passage rates, this fact sheet contains the information as calculated pursuant to state law.
Any questions a student may have regarding this fact sheet that have not been satisfactorily answered by the institution may be directed to the Bureau for Private Postsecondary Education at 2535 Capitol Oaks Drive, Suite 400, Sacramento, CA 95833, www.bppe.ca.gov, toll-free telephone number (888) 370-7589 or by fax (916) 263-1897.
Student Name - Print
Student Signature Date
School Official Date

Published: January 1, 2021

Page 6 of 9

NIU COLLEGE

5959 Topanga Cyn Blvd. 110 Woodland Hills, CA 91367 | 818-347-9400 | www.niu-college.com

Definitions

- "Number of Students Who Began the Program" means the number of students who began a program who were scheduled to complete the program within 100% of the published program length within the reporting calendar year and excludes all students who cancelled during the cancellation period.
- "Students Available for Graduation" is the number of students who began the program minus the number of students who have died, been incarcerated, or been called to active military duty.
- "Number of On-time Graduates" is the number of students who completed the program within 100% of the published program length within the reporting calendar year.
- "On-time Completion Rate" is the number of on-time graduates divided by the number of students available for graduation.
- "150% Graduates" is the number of students who completed the program within 150% of the program length (includes on-time graduates).
- "150% Completion Rate" is the number of students who completed the program in the reported calendar year within 150% of the published program length, including on-time graduates, divided by the number of students available for graduation.
- "Graduates Available for Employment" means the number of graduates minus the number of graduates unavailable for employment.
- "Graduates Unavailable for Employment" means the graduates who, after graduation, die, become incarcerated, are called to active military duty, are international students that leave the United States or do not have a visa allowing employment in the United States, or are continuing their education in an accredited or bureau-approved postsecondary institution.
- "Graduates Employed in the Field" means graduates who beginning within six months after a student completes the
 applicable educational program are gainfully employed, whose employment has been reported, and for whom the
 institution has documented verification of employment. For occupations for which the state requires passing an
 examination, the six months period begins after the announcement of the examination results for the first
 examination available after a student completes an applicable educational program.
- "Placement Rate Employed in the Field" is calculated by dividing the number of graduates gainfully employed in the field by the number of graduates available for employment.
- "Number of Graduates Taking Exam" is the number of graduates who took the first available exam in the reported calendar year.

Published: January 1, 2021

Page 7 of 9



5959 Topanga Cyn Blvd. 110 Woodland Hills, CA 91367 | 818-347-9400 | www.niu-college.com

- "First Available Exam Date" is the date for the first available exam after a student completed a program.
- "Passage Rate" is calculated by dividing the number of graduates who passed the exam by the number of graduates who took the reported licensing exam.
- "Number Who Passed First Available Exam" is the number of graduates who took and passed the first available licensing exam after completing the program.
- "Salary" is as reported by graduate or graduate's employer.
- "No Salary Information Reported" is the number of graduates for whom, after making reasonable attempts, the school was not able to obtain salary information.


Published: January 1, 2021

Page 8 of 9



5959 Topanga Cyn Blvd. 110 Woodland Hills, CA 91367 | 818-347-9400 | www.niu-college.com

STUDENT'S RIGHT TO CANCEL



Published: January 1, 2021

Page 9 of 9



5959 Topanga Cyn Blvd. 110 Woodland Hills, CA 91367 | 818-347-9400 | www.niu-college.com

SCHOOL PERFORMANCE FACT SHEET CALENDAR YEARS 2021 & 2022

Paralegal - 449 Hours

On-Time Completion Rates (Graduation

Includes data for the two calendar years prior to reporting.

Rates)

Calendar Year	Number of Students Who Began the Program	Students Available for Graduation	Number of On- Time Graduates	On-Time Completion Rate
2021	11	10	10	90%
2022	8	7	5	71%

Student's Initials:	
Initial only after you have h	ad sufficient time to read and understand the information.

150% TABLE OPTIONAL \

Students Completing Within 150% of the Published Program Length

Calendar Year	Number of Students Who Began the	Students Available for	150% Graduates	150% Completion Rate
1001	Program	Graduation	O lududioo	Completion Rate
2021	0	0	0	0
2022	0	0	0	0
**20XX				
**20XY				

^{**}Included if the program is more than one year in length.

Student's Initials	s: Date:	
Initial only after	you have had sufficient time t	o read and understand the information.

Published: January 1, 2021

Page 1 of 9



5959 Topanga Cyn Blvd. 110 Woodland Hills, CA 91367 | 818-347-9400 | www.niu-college.com

Job Placement Rates (includes data for the two calendar years prior to reporting)

Calendar Year	Number of Students Who Began Program	Number of Graduates	Graduates Available for Employment	Graduates Employed in the Field	Placement Rate % Employed in the Field
2021	11	10	10	10	100%
2022	8	5	2	2	100%

You may obtain from the institution a list of the employment positions determined to be in the field for which a student received education and training. For more information, please contact NIU College at 818-347-9400.

Gainfully Employed Categories (includes data for the two calendar years prior to reporting)

Part-Time vs. Full-Time Employment

Calendar Year	Graduate Employed in the Field 20-29 Hours Per Week	Graduates Employed in the Field at Least 30 Hours Per Week	Total Graduates Employed in the Field
2021	0	10	10
2022	0	2	2

Single Position vs. Concurrent Aggregated Position

Calendar Year	Graduates Employed in the Field in a Single Position	Graduates Employed in the Field in Concurrent Aggregated Positions	Total Graduates Employed in the Field
2021	10	0	10
2022	2	0	2

Published: January 1, 2021

Page 2 of 9



5959 Topanga Cyn Blvd. 110 Woodland Hills, CA 91367 | 818-347-9400 | www.niu-college.com

Self-Employed / Freelance Positions

Calendar Year	Graduates Employed who are Self- Employed or Working Freelance	Total Graduates Employed in the Field
2021	0	0
2022	0	0

Institutional Employment

Calendar Year	Graduates Employed in the Field who are Employed by the Institution, an Employer Owned by the Institution, or an Employer who Shares Ownership with the Institution.	Total Graduates Employed in the Field
2021	0	0
2022	0	0

Student's	Initials	:: Date	
Initial only	after y	ou have had su	ficient time to read and understand the information.

IF the majority of graduates from this program obtain jobs in self-employment or freelance work add:

This program may result in freelance or self-employment.

- The work available to graduates of this program is usually for freelance or self-employment.
- This type of work may not be consistent.
- The period of employment can range from one day to weeks to several months.
- Hours worked in a day or week may be more or less than the traditional 8 hour work day or 40 hour work week.
- You can expect to spend unpaid time expanding your networks, advertising, promoting your services, or honing your skills.
- Once graduates begin to work freelance or are self-employed, they will be asked to provide documentation that they are employed as such so that they may be counted as placed for our job placement records.
- Students initialing this disclosure understand that either a majority or all of this school's graduates are employed in this manner and understand what comprises this work style.

Student's Initials:	Date:			
Only initial after y	ou have had sufficient t	ime to read and	understand the	information.

Published: January 1, 2021

Page 3 of 9



5959 Topanga Cyn Blvd. 110 Woodland Hills, CA 91367 | 818-347-9400 | www.niu-college.com

License Examination Passage Rates (includes data for the two calendar years prior to reporting)

First Available Exam Date	Date Exam Results Announced	Number of Graduates in Calendar Year	Number of Graduates Taking Exam	Number Who Passed Exam		Passage Rate
		N/A	N/A	N/A	N/A	N/A
		N/A	N/A	N/A	N/A	N/A

Licensure examination passage data is not available from the state agency administering the examination. We are unable to collect date from graduates.

Student's Initials:	Date:
Initial only after you have h	ad sufficient time to read and understand the information.

OR

Calendar	Number of	Number of	Number Who	Number Who	Passage
Year	Graduates in Calendar Year	Graduates Taking Exam	Passed First Available Exam Exam	Failed First Available Exam	Rate
2021	0	0	0	0	0
2022	0	0	0	0	0

Licensure examination passage data is not available from the state agency administering the examination. We are unable to collect date from graduates.

Student's Initials	s: Date:			
Initial only after v	you have had sufficient	time to read and ι	understand the info	ormation.

Published: January 1, 2021

Page 4 of 9



5959 Topanga Cyn Blvd. 110 Woodland Hills, CA 91367 | 818-347-9400 | www.niu-college.com

Salary and Wage Information (includes data for the two calendar years prior to reporting)

Annual salary and wages reported for graduates employed in the field.

Calendar Year	Graduates Available for Employment	Graduates Employed in Field	-	•	\$40,001 - \$45,000	•	No Salary Information Reported
2021	10	10	0	2	8	0	0
2022	2	2	0	0	2	0	0

A list of sources used to substantiate salary disclosures is available from the school.

Student's Initials:	Date:
Initial only after you hav	e had sufficient time to read and understand the information
	Cost of Educational Program
otal charges for the progra	m for students completing on-time in 2022: \$5,698.00

Student's Initials: _____ Date: _____

Additional charges may be incurred if the program is not completed on-time.

Initial only after you have had sufficient time to read and understand the information.

Federal Student Loan Debt

Most recent three	The percentage of	The average amount of	The percentage of
year cohort default	enrolled students in	federal student loan debt	graduates in 2021
rate, as reported by	2021 receiving federal	of 2021 graduates who	who took out
the United State	student loans to pay	took out federal student	federal student
Department of	for this program.	loans at this institution.	loans to pay for this
Education. ¹			program.
0	0	0	0

¹The percentage of students who defaulted on their federal student loans is called the Cohort Default Rate (CDR). It shows the percentage of this school's students who were more than 270 days (9 months) behind on their federal student loans within three years of when the first payment was due. This is the most recent CDR reported by the U.S. Department of Education.

Published: January 1, 2021

Page 5 of 9

NIU COLLEGE

5959 Topanga Cyn Blvd. 110 Woodland Hills, CA 91367 | 818-347-9400 | www.niu-college.com

Student+s Initials: Initial only after you have h		- and understand	d the information.
	-		This institution does not meet the U.S. ate in federal student aid programs.
Student÷s Initials: Initial only after you have h		- and understand	d the information.
	placement rates, starting sa	•	ation. Regardless of any information you may have e exam passage rates, this fact sheet contains the
• •	au for Private Postseconda	ary Education at	not been satisfactorily answered by the institution 2535 Capitol Oaks Drive, Suite 400, Sacramento, or by fax (916) 263-1897.
0.1.1.			
Student Name - Print			
Student Signature			Date
School Official			Date

Published: January 1, 2021

Page 6 of 9

NIU COLLEGE

5959 Topanga Cyn Blvd. 110 Woodland Hills, CA 91367 | 818-347-9400 | www.niu-college.com

Definitions

- "Number of Students Who Began the Program" means the number of students who began a program who were scheduled to complete the program within 100% of the published program length within the reporting calendar year and excludes all students who cancelled during the cancellation period.
- "Students Available for Graduation" is the number of students who began the program minus the number of students who have died, been incarcerated, or been called to active military duty.
- "Number of On-time Graduates" is the number of students who completed the program within 100% of the published program length within the reporting calendar year.
- "On-time Completion Rate" is the number of on-time graduates divided by the number of students available for graduation.
- "150% Graduates" is the number of students who completed the program within 150% of the program length (includes on-time graduates).
- "150% Completion Rate" is the number of students who completed the program in the reported calendar year within 150% of the published program length, including on-time graduates, divided by the number of students available for graduation.
- "Graduates Available for Employment" means the number of graduates minus the number of graduates unavailable for employment.
- "Graduates Unavailable for Employment" means the graduates who, after graduation, die, become incarcerated, are called to active military duty, are international students that leave the United States or do not have a visa allowing employment in the United States, or are continuing their education in an accredited or bureau-approved postsecondary institution.
- "Graduates Employed in the Field" means graduates who beginning within six months after a student completes the
 applicable educational program are gainfully employed, whose employment has been reported, and for whom the
 institution has documented verification of employment. For occupations for which the state requires passing an
 examination, the six months period begins after the announcement of the examination results for the first
 examination available after a student completes an applicable educational program.
- "Placement Rate Employed in the Field" is calculated by dividing the number of graduates gainfully employed in the field by the number of graduates available for employment.
- "Number of Graduates Taking Exam" is the number of graduates who took the first available exam in the reported calendar year.

Published: January 1, 2021

Page 7 of 9



5959 Topanga Cyn Blvd. 110 Woodland Hills, CA 91367 | 818-347-9400 | www.niu-college.com

- "First Available Exam Date" is the date for the first available exam after a student completed a program.
- "Passage Rate" is calculated by dividing the number of graduates who passed the exam by the number of graduates who took the reported licensing exam.
- "Number Who Passed First Available Exam" is the number of graduates who took and passed the first available licensing exam after completing the program.
- "Salary" is as reported by graduate or graduate's employer.
- "No Salary Information Reported" is the number of graduates for whom, after making reasonable attempts, the school was not able to obtain salary information.


Published: January 1, 2021

Page 8 of 9



5959 Topanga Cyn Blvd. 110 Woodland Hills, CA 91367 | 818-347-9400 | www.niu-college.com

STUDENT'S RIGHT TO CANCEL



Published: January 1, 2021

Page 9 of 9