

2090 Warm Springs Ct. Suite 100, Fremont CA 94539 (510) 259-9696, www.shintraining.com

SCHOOL PERFORMANCE FACT SHEET CALENDAR YEARS 2016 & 2017

Business Intelligence - 120 Hours

On-Time Completion Rates (Graduation Rates)

Includes data for the two calendar years prior to reporting

Calendar Year	Number of Students Who Began the Program	Students Available for	Number of On- Time Graduates	On-Time Completion Rate
		Graduation		
2016	0	0	0	0
2017	0	0	0	0

Student's Initials:	
Initial only after you have ha	ad sufficient time to read and understand the information.

Job Placement Rates (includes data for the two calendar years prior to reporting)

Calendar	Number of	Number of	Graduates	Graduates Employed	Placement Rate %
Year	Students Who	Graduates	Available for	in the Field	Employed in the Field
	Began		Employment		
	Program				
2016	0	0	0	0	0
2017	0	0	0	0	0

You may obtain from the institution a list of the employment positions determined to be in the field for which a student received education and training.

Students who complete Business Intelligence Class at Shin Shin Training Center should be qualified for the following job positions:

- Systems Analyst Oracle Business Intelligence
- Business Intelligence Developer
- SQL Server Business Intelligence
- Business Intelligence Administrator

- Business Intelligence Manager
- Business Intelligence Analyst
- Business Intelligence Consultant

Information can be found at Bureau of Labor Statistics (https://www.bls.gov/home.htm)

Published: December 1, 2016

Page 1 of 9



2090 Warm Springs Ct. Suite 100, Fremont CA 94539 (510) 259-9696, www.shintraining.com

Gainfully Employed Categories (includes data for the two calendar years prior to reporting)

Part-Time vs. Full-Time Employment

	Calendar Year	Graduate Employed in the Field 20-29 Hours Per Week	Graduates Employed in the Field at Least 30 Hours Per Week	Total Graduates Employed in the Field
Ī	2016	0	0	0
	2017	0	0	0

Single Position vs. Concurrent Aggregated Position

Calendar Year	Graduates Employed in the Field in a Single Position	Graduates Employed in the Field in Concurrent Aggregated Positions	Total Graduates Employed in the Field
2016	0	0	0
2017	0	0	0

^{*}Because of the change in the Bureau's reporting regulations, which became effective on July 14, 2017, this institution was not required to collect the data for its 2017 and prior graduates.

Self-Employed / Freelance Position

Calendar Year	Graduates Employed who are Self- Employed or Working Freelance	Total Graduates Employed in the Field
2016	0	0
2017	0	0

Student's Initials:	Date:	

Initial only after you have had sufficient time to read and understand the information.

Published: December 1, 2016

Page 2 of 9



Shin Shin Training Center 2090 Warm Springs Ct. Suite 100, Fremont CA 94539

(510) 259-9696, www. shintraining.com

Institutional Employment

Calendar Year	Graduates Employed in the Field who are Employed by the Institution, an Employer Owned by the Institution, or an Employer who Shares Ownership with the Institution.	Total Graduates Employed in the Field
2016	0	0
2017	0	0

Student's Initials	:Date:	
Initial only after y	ou have had sufficient time to read a	nd understand the information.

Salary and Wage Information (includes data for the two calendar years prior to reporting)

Annual salary and wages reported for graduates employed in the field.

Calendar Year	2016	2017
Graduates Available for Employment	0	0
Graduates Employed in Field	0	0
\$40,001 - \$45,000	0	0
\$45,001 - \$50,000	0	0
\$50,001 - \$55,000	0	0
\$55,001 - \$60,000	0	0
\$60,001 - \$65,000	0	0
\$65,001 - \$70,000	0	0
\$70,001 - \$75,000	0	0
\$75,001 - \$80,000	0	0
\$80,001 - \$85,000	0	0
\$85,001 - \$90,000	0	0
\$90,001 - \$95,000	0	0
\$95,001 - \$100,000	0	0
Over \$100,000	0	0
No Salary Information Reported	0	0

A list of sources used to s	ubstantiate salar	y disclosures is available from the school.
Student's Initials:	Date:	
Initial only after you ha	ve had sufficier	t time to read and understand the information.

Published: December 1, 2016

Page 3 of 9



Shin Shin Training Center 2090 Warm Springs Ct. Suite 100, Fremont CA 94539

(510) 259-9696, www. shintraining.com

Cost of Educational Program

Total charges for the program for students completing program is not completed on-time.	on-time in 2017: \$4,950. Additional charges may be incurred if the
Student's Initials:Date: Initial only after you have had sufficient time to rea	
Students at Shin Shin Training Center are not eligib Department of Education criteria that would allow its s	le for federal student loans. This institution does not meet the U.S. tudents to participate in federal student aid programs.
Student's Initials:Date: Initial only after you have had sufficient time to rea	
	stsecondary Education. Regardless of any information you may have salaries, or license exam passage rates, this fact sheet contains the
	ct sheet that have not been satisfactorily answered by the institution dary Education at 2535 Capitol Oaks Drive, Suite 400, Sacramento, ber (888) 370-7589 or by fax (916) 263-1897.
Student Name - Print	
Student Signature	Date
School Official	Date

Published: December 1, 2016

Page 4 of 9



2090 Warm Springs Ct. Suite 100, Fremont CA 94539 (510) 259-9696, www.shintraining.com

Definitions

- "Number of Students Who Began the Program" means the number of students who began a program who were scheduled to complete the program within 100% of the published program length within the reporting calendar year and excludes all students who cancelled during the cancellation period.
- "Students Available for Graduation" is the number of students who began the program minus the number of students who have died, been incarcerated, or been called to active military duty.
- "Number of On-time Graduates" is the number of students who completed the program within 100% of the published program length within the reporting calendar year.
- "On-time Completion Rate" is the number of on-time graduates divided by the number of students available for graduation.
- "150% Graduates" is the number of students who completed the program within 150% of the program length (includes on-time graduates).
- "150% Completion Rate" is the number of students who completed the program in the reported calendar year within 150% of the published program length, including on-time graduates, divided by the number of students available for graduation.
- "Graduates Available for Employment" means the number of graduates minus the number of graduates unavailable for employment.
- "Graduates Unavailable for Employment" means the graduates who, after graduation, die, become incarcerated, are called to active military duty, are international students that leave the United States or do not have a visa allowing employment in the United States, or are continuing their education in an accredited or bureau-approved postsecondary institution.
- "Graduates Employed in the Field" means graduates who beginning within six months after a student completes the applicable educational program are gainfully employed, whose employment has been reported, and for whom the institution has documented verification of employment. For occupations for which the state requires passing an examination, the six months period begins after the announcement of the examination results for the first examination available after a student completes an applicable educational program.
- "Placement Rate Employed in the Field" is calculated by dividing the number of graduates gainfully employed in the field by the number of graduates available for employment.
- "Number of Graduates Taking Exam" is the number of graduates who took the first available exam in the reported calendar

Published: December 1, 2016

Page 5 of 9



2090 Warm Springs Ct. Suite 100, Fremont CA 94539 (510) 259-9696, www. shintraining.com

- "First Available Exam Date" is the date for the first available exam after a student completed a program.
- "Passage Rate" is calculated by dividing the number of graduates who passed the exam by the number of graduates who took the reported licensing exam.
- "Number Who Passed First Available Exam" is the number of graduates who took and passed the first available licensing exam after completing the program.
- "Salary" is as reported by graduate or graduate's employer.
- "No Salary Information Reported" is the number of graduates for whom, after making reasonable attempts, the school was not able to obtain salary information.

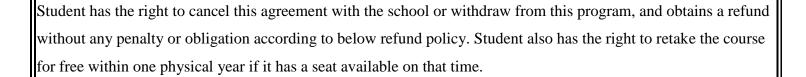
Published: December 1, 2016

Page 6 of 9



2090 Warm Springs Ct. Suite 100, Fremont CA 94539 (510) 259-9696, www.shintraining.com

STUDENT'S RIGHT TO CANCEL



The Student has the right to cancel the enrollment agreement and obtain a refund of charges paid through attendance at the first class session, or the seventh day after enrollment, whichever is later.

Published: December 1, 2016

Page 7 of 9



2090 Warm Springs Ct. Suite 100, Fremont CA 94539 (510) 259-9696, www. shintraining.com

SCHOOL PERFORMANCE FACT SHEET
CALENDAR YEARS 2016 & 2017
CCIE Routing & Switching 250 Hours

On-Time Completion Rates (Graduation Rates)

Includes data for the two calendar years prior to reporting

Calendar Year	Number of Students Who Began the Program	Students Available for Graduation	Number of On- Time Graduates	On-Time Completion Rate
2016	0	0	0	0
2017	0	0	0	0

Student's Ir	nitials	Date:			
Initial only	after y	ou have had sufficient	ime to read a	nd understand	the information.

Job Placement Rates (includes data for the two calendar years prior to reporting)

Calendar Year	Number of Students Who Began Program	Number of Graduates	Graduates Available for Employment	Graduates Employed in the Field	Placement Rate % Employed in the Field
2016	0	0	0	0	0
2017	0	0	0	0	0

You may obtain from the institution a list of the employment positions determined to be in the field for which a student received education and training.

Students who complete Business Intelligence Class at Shin Shin Training Center should be qualified for the following job positions:

- Network Engineer
- Network Security Engineer
- Network Solutions Architect
- Network Architect

- Presales Architect
- Route/Switch Engineer
- Network Support Engineer
- Routing & Switching Consultant

Information can be found at Bureau of Labor Statistics (https://www.bls.gov/home.htm)

Published: December 1, 2016

Page 1 of 9



2090 Warm Springs Ct. Suite 100, Fremont CA 94539 (510) 259-9696, www.shintraining.com

Gainfully Employed Categories (includes data for the two calendar years prior to reporting)

Part-Time vs. Full-Time Employment

	-	• •	
Calendar Year	Graduate Employed	Graduates Employed in	Total Graduates
	in the Field	the Field at Least 30 Hours	Employed in the
	20-29 Hours Per	Per Week	Field
	Week		
2016	0	0	0
2017	0	0	0

Single Position vs. Concurrent Aggregated Position

Calendar Year	Graduates Employed in the Field in a Single Position	Graduates Employed in the Field in Concurrent Aggregated Positions	Total Graduates Employed in the Field
2016	0	0	0
2017	0	0	0

^{*}Because of the change in the Bureau's reporting regulations, which became effective on July 14, 2017, this institution was not required to collect the data for its 2017 and prior graduates.

Self-Employed / Freelance Position

Calendar Year	Graduates Employed who are Self- Employed or Working Freelance	Total Graduates Employed in the Field
2016	0	0
2017	0	0

٩	Student's	s Initials:	Date:	
٠	Jiuuciii	o minuaio.	Date.	

Initial only after you have had sufficient time to read and understand the information.

Published: December 1, 2016

Page 2 of 9



Shin Shin Training Center 2090 Warm Springs Ct. Suite 100, Fremont CA 94539

(510) 259-9696, www. shintraining.com

Institutional Employment

Calendar Year	Graduates Employed in the Field who are Employed by the Institution, an Employer Owned by the Institution, or an Employer who Shares Ownership with the Institution.	Total Graduates Employed in the Field
2016	0	0
2017	0	0

Student's Initia	ls:Date:	
Initial only after	you have had sufficient time	to read and understand the information.

Salary and Wage Information (includes data for the two calendar years prior to reporting)

Annual salary and wages reported for graduates employed in the field.

2016	2017
0	0
0	0
0	0
0	0
0	0
0	0
0	0
0	0
0	0
0	0
0	0
0	0
0	0
0	0
0	0
0	0
	0 0 0 0 0 0 0 0

A list of sources used t	to substantiate salary discl	osures is available from the school	/l.
Student's Initials:	Date:		
Initial only after you I	have had sufficient time t	to read and understand the info	rmatior

Published: December 1, 2016

Page 3 of 9



Shin Shin Training Center 2090 Warm Springs Ct. Suite 100, Fremont CA 94539 (510) 259-9696, www. shintraining.com

Cost of Educational Program	<u>n</u>		
Total charges for the program for students completing on-time in 2017: \$6,000 program is not completed on-time.	0. Additional charges may be incurred if the		
Student's Initials:Date: Initial only after you have had sufficient time to read and understand the	information.		
Students at Shin Shin Training Center are not eligible for federal student load Department of Education criteria that would allow its students to participate in fed			
Student's Initials:Date: Initial only after you have had sufficient time to read and understand the	information.		
This fact sheet is filed with the Bureau for Private Postsecondary Education. relating to completion rates, placement rates, starting salaries, or license examinformation as calculated pursuant to state law.			
Any questions a student may have regarding this fact sheet that have not be may be directed to the Bureau for Private Postsecondary Education at 2535 CA 95833, www.bppe.ca.gov, toll-free telephone number (888) 370-7589 or be	Capitol Oaks Drive, Suite 400, Sacramento,		
Student Name - Print			
Student Signature Date	e		
School Official Date	e		

Published: December 1, 2016

Page 5 of 9



2090 Warm Springs Ct. Suite 100, Fremont CA 94539 (510) 259-9696, www. shintraining.com

Definitions

- "Number of Students Who Began the Program" means the number of students who began a program who were scheduled to complete the program within 100% of the published program length within the reporting calendar year and excludes all students who cancelled during the cancellation period.
- "Students Available for Graduation" is the number of students who began the program minus the number of students who have died, been incarcerated, or been called to active military duty.
- "Number of On-time Graduates" is the number of students who completed the program within 100% of the published program length within the reporting calendar year.
- "On-time Completion Rate" is the number of on-time graduates divided by the number of students available for graduation.
- "150% Graduates" is the number of students who completed the program within 150% of the program length (includes on-time graduates).
- "150% Completion Rate" is the number of students who completed the program in the reported calendar year within 150% of the published program length, including on-time graduates, divided by the number of students available for graduation.
- "Graduates Available for Employment" means the number of graduates minus the number of graduates unavailable for employment.
- "Graduates Unavailable for Employment" means the graduates who, after graduation, die, become incarcerated, are called to active military duty, are international students that leave the United States or do not have a visa allowing employment in the United States, or are continuing their education in an accredited or bureau-approved postsecondary institution.
- "Graduates Employed in the Field" means graduates who beginning within six months after a student completes the
 applicable educational program are gainfully employed, whose employment has been reported, and for whom the
 institution has documented verification of employment. For occupations for which the state requires passing an
 examination, the six months period begins after the announcement of the examination results for the first
 examination available after a student completes an applicable educational program.
- "Placement Rate Employed in the Field" is calculated by dividing the number of graduates gainfully employed in the field by the number of graduates available for employment.
- "Number of Graduates Taking Exam" is the number of graduates who took the first available exam in the reported calendar

Published: December 1, 2016

Page 6 of 9



2090 Warm Springs Ct. Suite 100, Fremont CA 94539 (510) 259-9696, www. shintraining.com

- "First Available Exam Date" is the date for the first available exam after a student completed a program.
- "Passage Rate" is calculated by dividing the number of graduates who passed the exam by the number of graduates who took the reported licensing exam.
- "Number Who Passed First Available Exam" is the number of graduates who took and passed the first available licensing exam after completing the program.
- "Salary" is as reported by graduate or graduate's employer.
- "No Salary Information Reported" is the number of graduates for whom, after making reasonable attempts, the school was not able to obtain salary information.


Published: December 1, 2016

Page 7 of 9



2090 Warm Springs Ct. Suite 100, Fremont CA 94539 (510) 259-9696, www.shintraining.com

STUDENT'S RIGHT TO CANCEL



The Student has the right to cancel the enrollment agreement and obtain a refund of charges paid through attendance at the first class session, or the seventh day after enrollment, whichever is later.

Published: December 1, 2016

Page 7 of 9



2090 Warm Springs Ct. Suite 100, Fremont CA 94539 (510) 259-9696, www.shintraining.com

SCHOOL PERFORMANCE FACT SHEET CALENDAR YEARS 2016 & 2017 Certified Oracle Database SQL Expert -

Certified Oracle Database SQL Expert - 100 Hours

On-Time Completion Rates (Graduation Rates)

Includes data for the two calendar years prior to reporting

Calendar Year	Number of Students Who Began the Program	Students Available for Graduation	Number of On- Time Graduates	On-Time Completion Rate
2016	4	4	4	100%
2017	0	0	0	0

Student's Initials:Date:	
--------------------------	--

Initial only after you have had sufficient time to read and understand the information.

Job Placement Rates (includes data for the two calendar years prior to reporting)

Calendar '	Year Number of	Number of	Graduates	Graduates Employed in	Placement Rate %
	Students Who	Graduates	Available for	the Field	Employed in the Field
	Began Program		Employment		
2016	6 4	4	4	3	75%
2017	7 0	0	0	0	0

You may obtain from the institution a list of the employment positions determined to be in the field for which a student received education and training.

Students who complete Business Intelligence Class at Shin Shin Training Center should be qualified for the following job positions:

- SQL/Oracle systems Analyst
- Database Specialist
- Oracle SQL Developer
- Oracle Apps Database Consultant
- SQL Expert
- SQL Programmer

- Enterprise Data Architect
- Database Administrator
- Information Systems/Business Analyst
- SQL Database Administrator & Reporting Analyst
- Oracle Subject Matter Expert

Information can be found at Bureau of Labor Statistics (https://www.bls.gov/home.htm)

Published: December 1, 2016

Page 1 of 9



2090 Warm Springs Ct. Suite 100, Fremont CA 94539 (510) 259-9696, www.shintraining.com

Gainfully Employed Categories (includes data for the two calendar years prior to reporting)

Part-Time vs. Full-Time Employment

Calendar Year	Graduate Employed in the Field 20-29 Hours Per Week	Graduates Employed in the Field at Least 30 Hours Per Week	Total Graduates Employed in the Field
2016	0	3	3
2017	0	3	3

Single Position vs. Concurrent Aggregated Position

Calendar Year	Graduates Employed in the Field in a Single Position	Graduates Employed in the Field in Concurrent Aggregated Positions	Total Graduates Employed in the Field
2016	3	0	3
2017	0	0	0

^{*}Because of the change in the Bureau's reporting regulations, which became effective on July 14, 2017, this institution was not required to collect the data for its 2017 and prior graduates.

Self-Employed / Freelance Position

Calendar Year	Graduates Employed who are Self- Employed or Working Freelance	Total Graduates Employed in the Field
2016	0	0
2017	0	0

Student's Initials:	Date:	

Initial only after you have had sufficient time to read and understand the information.

Published: December 1, 2016

Page 2 of 9



Shin Shin Training Center 2090 Warm Springs Ct. Suite 100, Fremont CA 94539

(510) 259-9696, www. shintraining.com

Institutional Employment

Calendar Year	Graduates Employed in the Field who are Employed by the Institution, an Employer Owned by the Institution, or an Employer who Shares Ownership with the Institution.	Total Graduates Employed in the Field
2016	0	0
2017	0	0

Student's Initials:	Date:	
Initial only after v	ou have had suffi	cient time to read and understand the information.

Salary and Wage Information (includes data for the two calendar years prior to reporting)

Annual salary and wages reported for graduates employed in the field.

Calendar Year	2016	2017
Graduates Available for Employment	4	0
Graduates Employed in Field	3	0
\$40,001 - \$45,000	0	0
\$45,001 - \$50,000	0	0
\$50,001 - \$55,000	0	0
\$55,001 - \$60,000	0	0
\$60,001 - \$65,000	0	0
\$65,001 - \$70,000	0	0
\$70,001 - \$75,000	0	0
\$75,001 - \$80,000	0	0
\$80,001 - \$85,000	0	0
\$85,001 - \$90,000	0	0
\$90,001 - \$95,000	2	0
\$95,001 - \$100,000	0	0
\$110,000-\$115,000	1	0
No Salary Information Reported	0	0

A list of sources used to substantiate salary disclosures is available from the school.
Student's Initials:Date:
Initial only after you have had sufficient time to read and understand the information.

Published: December 1, 2016

Page 3 of 9



2090 Warm Springs Ct. Suite 100, Fremont CA 94539 (510) 259-9696, www. shintraining.com

Cost of Educational Program

Total charges for the program for students completing program is not completed on-time.	g on-time in 2017: \$1,480. Additional charges may be incurred if the
Student's Initials:Date: Initial only after you have had sufficient time to re-	ad and understand the information.
	ole for federal student loans. This institution does not meet the U.S. students to participate in federal student aid programs.
Student's Initials:Date: Initial only after you have had sufficient time to re	ad and understand the information.
	stsecondary Education. Regardless of any information you may have salaries, or license exam passage rates, this fact sheet contains the
	ct sheet that have not been satisfactorily answered by the institution dary Education at 2535 Capitol Oaks Drive, Suite 400, Sacramento, ober (888) 370-7589 or by fax (916) 263-1897.
Student Name - Print	
Student Signature	Date
School Official	Date

Published: December 1, 2016

Page 4 of 9



2090 Warm Springs Ct. Suite 100, Fremont CA 94539 (510) 259-9696, www.shintraining.com

Definitions

- "Number of Students Who Began the Program" means the number of students who began a program who were scheduled to complete the program within 100% of the published program length within the reporting calendar year and excludes all students who cancelled during the cancellation period.
- "Students Available for Graduation" is the number of students who began the program minus the number of students who have died, been incarcerated, or been called to active military duty.
- "Number of On-time Graduates" is the number of students who completed the program within 100% of the published program length within the reporting calendar year.
- "On-time Completion Rate" is the number of on-time graduates divided by the number of students available for graduation.
- "150% Graduates" is the number of students who completed the program within 150% of the program length (includes on-time graduates).
- "150% Completion Rate" is the number of students who completed the program in the reported calendar year within 150% of the published program length, including on-time graduates, divided by the number of students available for graduation.
- "Graduates Available for Employment" means the number of graduates minus the number of graduates unavailable for employment.
- "Graduates Unavailable for Employment" means the graduates who, after graduation, die, become incarcerated, are called to active military duty, are international students that leave the United States or do not have a visa allowing employment in the United States, or are continuing their education in an accredited or bureau-approved postsecondary institution.
- "Graduates Employed in the Field" means graduates who beginning within six months after a student completes the
 applicable educational program are gainfully employed, whose employment has been reported, and for whom the
 institution has documented verification of employment. For occupations for which the state requires passing an
 examination, the six months period begins after the announcement of the examination results for the first
 examination available after a student completes an applicable educational program.
- "Placement Rate Employed in the Field" is calculated by dividing the number of graduates gainfully employed in the field by the number of graduates available for employment.
- "Number of Graduates Taking Exam" is the number of graduates who took the first available exam in the reported calendar

Published: December 1, 2016

Page 5 of 9



2090 Warm Springs Ct. Suite 100, Fremont CA 94539 (510) 259-9696, www.shintraining.com

- "First Available Exam Date" is the date for the first available exam after a student completed a program.
- "Passage Rate" is calculated by dividing the number of graduates who passed the exam by the number of graduates who took the reported licensing exam.
- "Number Who Passed First Available Exam" is the number of graduates who took and passed the first available licensing exam after completing the program.
- "Salary" is as reported by graduate or graduate's employer.
- "No Salary Information Reported" is the number of graduates for whom, after making reasonable attempts, the school was not able to obtain salary information.


Published: December 1, 2016

Page 6 of 9



2090 Warm Springs Ct. Suite 100, Fremont CA 94539 (510) 259-9696, www.shintraining.com

STUDENT'S RIGHT TO CANCEL



The Student has the right to cancel the enrollment agreement and obtain a refund of charges paid through attendance at the first class session, or the seventh day after enrollment, whichever is later.

Published: December 1, 2016

Page 7 of 9



2090 Warm Springs Ct. Suite 100, Fremont CA 94539 (510) 259-9696, www. shintraining.com

SCHOOL PERFORMANCE FACT SHEET
CALENDAR YEARS 2016 & 2017
Computer Drafting with AutoCAD 160 Hours

On-Time Completion Rates (Graduation Rates)

Includes data for the two calendar years prior to reporting

Calendar Year	Number of Students Who Began the Program	Students Available for Graduation	Number of On- Time Graduates	On-Time Completion Rate
2016	0	0	0	0
2017	0	0	0	0

Student's Initials:	Date:	
Initial only after vo	ou have had sufficient tim	e to read and understand the information.

Job Placement Rates (includes data for the two calendar years prior to reporting)

Calendar Year	Number of Students Who Began Program	Number of Graduates	Graduates Available for Employment	Graduates Employed in the Field	Placement Rate % Employed in the Field
2016	0	0	0	0	0
2017	0	0	0	0	0

You may obtain from the institution a list of the employment positions determined to be in the field for which a student received education and training.

Students who complete Business Intelligence Class at Shin Shin Training Center should be qualified for the following job positions:

- AutoCAD Drafter/Designer
- Architect Drafter
- CAD Drafter & Documentation

- Total Station Drafter
- Project Manager
- Residential Architect Designer Drafter

Information can be found at Bureau of Labor Statistics (https://www.bls.gov/home.htm)

Published: December 1, 2016

Page 1 of 9



2090 Warm Springs Ct. Suite 100, Fremont CA 94539 (510) 259-9696, www.shintraining.com

Gainfully Employed Categories (includes data for the two calendar years prior to reporting)

Part-Time vs. Full-Time Employment

Calendar Year	Graduate Employed in the Field 20-29 Hours Per Week	Graduates Employed in the Field at Least 30 Hours Per Week	Total Graduates Employed in the Field
2016	0	0	0
2017	Λ	n	n

Single Position vs. Concurrent Aggregated Position

Calendar Year	Graduates Employed in the Field in a Single Position	Graduates Employed in the Field in Concurrent Aggregated Positions	Total Graduates Employed in the Field
2016	0	0	0
2017	0	0	0

^{*}Because of the change in the Bureau's reporting regulations, which became effective on July 14, 2017, this institution was not required to collect the data for its 2017 and prior graduates.

Self-Employed / Freelance Position

Calendar Year	Graduates Employed who are Self- Employed or Working Freelance	Total Graduates Employed in the Field
2016	0	0
2017	0	0

Student's Initials:	Date:	
Initial only after ye	ou have had sufficient tin	ne to read and understand the information.

Published: December 1, 2016

Page 2 of 9



Shin Shin Training Center 2090 Warm Springs Ct. Suite 100, Fremont CA 94539

(510) 259-9696, www. shintraining.com

Institutional Employment

Calendar Year	Graduates Employed in the Field who are Employed by the Institution, an Employer Owned by the Institution, or an Employer who Shares Ownership with the Institution.	Total Graduates Employed in the Field
2016	0	0
2017	0	0

Student's Initials	s:Date:	
Initial only after	you have had sufficient	time to read and understand the information.

Salary and Wage Information (includes data for the two calendar years prior to reporting)

Annual salary and wages reported for graduates employed in the field.

Calendar Year	2016	2017
Graduates Available for Employment	0	0
Graduates Employed in Field	0	0
\$40,001 - \$45,000	0	0
\$45,001 - \$50,000	0	0
\$50,001 - \$55,000	0	0
\$55,001 - \$60,000	0	0
\$60,001 - \$65,000	0	0
\$65,001 - \$70,000	0	0
\$70,001 - \$75,000	0	0
\$75,001 - \$80,000	0	0
\$80,001 - \$85,000	0	0
\$85,001 - \$90,000	0	0
\$90,001 - \$95,000	0	0
\$95,001 - \$100,000	0	0

A list of sources used to s	ubstantiate sala	ry disclosures is available from the school.
Student's Initials:	Date:	
Initial only after you ha	ve had sufficie	nt time to read and understand the information.

Published: December 1, 2016 Page 3 of 9



Shin Shin Training Center 2090 Warm Springs Ct. Suite 100, Fremont CA 94539 (510) 259-9696, www. shintraining.com

Cost of Educational Program				
Total charges for the program for students completing on-time in 2017: \$4 program is not completed on-time.	4,950. Additional charges may be incurred if the			
Student's Initials:Date: Initial only after you have had sufficient time to read and understand	I the information.			
Students at Shin Shin Training Center are not eligible for federal student loans. This institution does not meet the U.S. Department of Education criteria that would allow its students to participate in federal student aid programs.				
Student's Initials:Date: Initial only after you have had sufficient time to read and understand	the information.			
This fact sheet is filed with the Bureau for Private Postsecondary Education. Regardless of any information you may have relating to completion rates, placement rates, starting salaries, or license exam passage rates, this fact sheet contains the information as calculated pursuant to state law.				
Any questions a student may have regarding this fact sheet that have not been satisfactorily answered by the institution may be directed to the Bureau for Private Postsecondary Education at 2535 Capitol Oaks Drive, Suite 400, Sacramento, CA 95833, www.bppe.ca.gov, toll-free telephone number (888) 370-7589 or by fax (916) 263-1897.				
Student Name - Print				
Student Signature	Date			
School Official	Date			

Published: December 1, 2016

Page 4 of 9



2090 Warm Springs Ct. Suite 100, Fremont CA 94539 (510) 259-9696, www.shintraining.com

Definitions

- "Number of Students Who Began the Program" means the number of students who began a program who were scheduled to complete the program within 100% of the published program length within the reporting calendar year and excludes all students who cancelled during the cancellation period.
- "Students Available for Graduation" is the number of students who began the program minus the number of students who have died, been incarcerated, or been called to active military duty.
- "Number of On-time Graduates" is the number of students who completed the program within 100% of the published program length within the reporting calendar year.
- "On-time Completion Rate" is the number of on-time graduates divided by the number of students available for graduation.
- "150% Graduates" is the number of students who completed the program within 150% of the program length (includes on-time graduates).
- "150% Completion Rate" is the number of students who completed the program in the reported calendar year within 150% of the published program length, including on-time graduates, divided by the number of students available for graduation.
- "Graduates Available for Employment" means the number of graduates minus the number of graduates unavailable for employment.
- "Graduates Unavailable for Employment" means the graduates who, after graduation, die, become incarcerated, are called to active military duty, are international students that leave the United States or do not have a visa allowing employment in the United States, or are continuing their education in an accredited or bureau-approved postsecondary institution.
- "Graduates Employed in the Field" means graduates who beginning within six months after a student completes the applicable educational program are gainfully employed, whose employment has been reported, and for whom the institution has documented verification of employment. For occupations for which the state requires passing an examination, the six months period begins after the announcement of the examination results for the first examination available after a student completes an applicable educational program.
- "Placement Rate Employed in the Field" is calculated by dividing the number of graduates gainfully employed in the field by the number of graduates available for employment.
- "Number of Graduates Taking Exam" is the number of graduates who took the first available exam in the reported calendar

Published: December 1, 2016

Page 5 of 9



2090 Warm Springs Ct. Suite 100, Fremont CA 94539 (510) 259-9696, www. shintraining.com

- "First Available Exam Date" is the date for the first available exam after a student completed a program.
- "Passage Rate" is calculated by dividing the number of graduates who passed the exam by the number of graduates who took the reported licensing exam.
- "Number Who Passed First Available Exam" is the number of graduates who took and passed the first available licensing exam after completing the program.
- "Salary" is as reported by graduate or graduate's employer.
- "No Salary Information Reported" is the number of graduates for whom, after making reasonable attempts, the school was not able to obtain salary information.


Published: December 1, 2016

Page 6 of 9



2090 Warm Springs Ct. Suite 100, Fremont CA 94539 (510) 259-9696, www.shintraining.com

STUDENT'S RIGHT TO CANCEL



The Student has the right to cancel the enrollment agreement and obtain a refund of charges paid through attendance at the first class session, or the seventh day after enrollment, whichever is later.

Published: December 1, 2016

Page 7 of 9



2090 Warm Springs Ct. Suite 100, Fremont CA 94539 (510) 259-9696, www. shintraining.com

SCHOOL PERFORMANCE FACT SHEET
CALENDAR YEARS 2016 & 2017
General Building Construction 160 Hours

On-Time Completion Rates (Graduation Rates)

Includes data for the two calendar years prior to reporting.

Calendar Year	Number of Students Who Began the Program	Students Available for Graduation	Number of On- Time Graduates	On-Time Completion Rate
2016	17	17	12	71%
2017	7	7	7	100%

Student's initials	Date		
Initial only after vo	u have had sufficient tir	ne to read and unders	stand the information.

Job Placement Rates (includes data for the two calendar years prior to reporting)

Calendar Year	Number of Students Who Began Program	Number of Graduates	Graduates Available for Employment	Graduates Employed in the Field	Placement Rate % Employed in the Field
2016	17	12	12	9	75%
2017	7	7	7	6	86%

You may obtain from the institution a list of the employment positions determined to be in the field for which a student received education and training.

Students who complete Business Intelligence Class at Shin Shin Training Center should be qualified for the following job positions:

- Apprentice

Assistant Project Manager

Building Inspector

- Carpenter

Civil Engineer

Concrete Laborers

Construction Assistant

Construction Coordinator

Information can be found at Bureau of Labor Statistics (https://www.bls.gov/home.htm)

Published: December 1, 2016

Page 1 of 9



2090 Warm Springs Ct. Suite 100, Fremont CA 94539 (510) 259-9696, www. shintraining.com

Gainfully Employed Categories (includes data for the two calendar years prior to reporting)

Part-Time vs. Full-Time Employment

Calendar Year	Graduate Employed in the Field 20-29 Hours Per Week	Graduates Employed in the Field at Least 30 Hours Per Week	Total Graduates Employed in the Field
2016	1	8	9
2017	Λ	6	6

Single Position vs. Concurrent Aggregated Position

Calendar Year	Graduates Employed in the Field in a Single Position	Graduates Employed in the Field in Concurrent Aggregated Positions	Total Graduates Employed in the Field
2016	3	6	9
2017	4	2	6

^{*}Because of the change in the Bureau's reporting regulations, which became effective on July 14, 2017, this institution was not required to collect the data for its 2017 and prior graduates.

Self-Employed / Freelance Position

Calendar Year	Graduates Employed who are Self- Employed or Working Freelance	Total Graduates Employed in the Field
2016	0	0
2017	2	6

Student's Initials: Da	ate:
------------------------	------

Initial only after you have had sufficient time to read and understand the information.

Published: December 1, 2016

Page 2 of 9



Shin Shin Training Center 2090 Warm Springs Ct. Suite 100, Fremont CA 94539

(510) 259-9696, www. shintraining.com

Institutional Employment

Calendar Year	Graduates Employed in the Field who are Employed by the Institution, an Employer Owned by the Institution, or an Employer who Shares Ownership with the Institution.	Total Graduates Employed in the Field
2016	0	0
2017	0	0

Student's Initials:	_Date:
Initial only after you have h	ad sufficient time to read and understand the information.

Salary and Wage Information (includes data for the two calendar years prior to reporting)

Annual salary and wages reported for graduates employed in the field.

Calendar Year	2016	2017
Graduates Available for Employment	12	7
Graduates Employed in Field	9	6
\$40,001 - \$45,000	1	1
\$45,001 - \$50,000	0	0
\$50,001 - \$55,000	1	1
\$55,001 - \$60,000	0	0
\$60,001 - \$65,000	3	0
\$65,001 - \$70,000	0	0
\$70,001 - \$75,000	2	2
\$75,001 - \$80,000	0	0
\$80,001 - \$85,000	0	0
\$85,001 - \$90,000	0	0
\$90,001 - \$95,000	1	1
\$95,001 - \$100,000	0	0
Over \$100,000	0	0
No Salary Information Reported	1	1

A list of sources used to s	ubstantiate salar	y disclosures is available from the school.
Student's Initials:	Date:	
Initial only after you ha	ve had sufficier	t time to read and understand the information.

Published: December 1, 2016

Page 3 of 9



Shin Shin Training Center 2090 Warm Springs Ct. Suite 100, Fremont CA 94539 (510) 259-9696, www. shintraining.com

Cost of Educational Program
Total charges for the program for students completing on-time in 2017: \$6,000. Additional charges may be incurred if the program is not completed on-time.
Student's Initials:Date: Initial only after you have had sufficient time to read and understand the information.
Students at Shin Shin Training Center are not eligible for federal student loans. This institution does not meet the U.S. Department of Education criteria that would allow its students to participate in federal student aid programs.
Student's Initials:Date: Initial only after you have had sufficient time to read and understand the information.
This fact sheet is filed with the Bureau for Private Postsecondary Education. Regardless of any information you may have relating to completion rates, placement rates, starting salaries, or license exam passage rates, this fact sheet contains the information as calculated pursuant to state law.
Any questions a student may have regarding this fact sheet that have not been satisfactorily answered by the institution may be directed to the Bureau for Private Postsecondary Education at 2535 Capitol Oaks Drive, Suite 400, Sacramento, CA 95833, www.bppe.ca.gov, toll-free telephone number (888) 370-7589 or by fax (916) 263-1897.
Student Name - Print
Student Signature Date
School Official Date

Published: December 1, 2016

Page 4 of 9



2090 Warm Springs Ct. Suite 100, Fremont CA 94539 (510) 259-9696, www.shintraining.com

Definitions

- "Number of Students Who Began the Program" means the number of students who began a program who were scheduled to complete the program within 100% of the published program length within the reporting calendar year and excludes all students who cancelled during the cancellation period.
- "Students Available for Graduation" is the number of students who began the program minus the number of students who have died, been incarcerated, or been called to active military duty.
- "Number of On-time Graduates" is the number of students who completed the program within 100% of the published program length within the reporting calendar year.
- "On-time Completion Rate" is the number of on-time graduates divided by the number of students available for graduation.
- "150% Graduates" is the number of students who completed the program within 150% of the program length (includes on-time graduates).
- "150% Completion Rate" is the number of students who completed the program in the reported calendar year within 150% of the published program length, including on-time graduates, divided by the number of students available for graduation.
- "Graduates Available for Employment" means the number of graduates minus the number of graduates unavailable for employment.
- "Graduates Unavailable for Employment" means the graduates who, after graduation, die, become incarcerated, are called to active military duty, are international students that leave the United States or do not have a visa allowing employment in the United States, or are continuing their education in an accredited or bureau-approved postsecondary institution.
- "Graduates Employed in the Field" means graduates who beginning within six months after a student completes the applicable educational program are gainfully employed, whose employment has been reported, and for whom the institution has documented verification of employment. For occupations for which the state requires passing an examination, the six months period begins after the announcement of the examination results for the first examination available after a student completes an applicable educational program.
- "Placement Rate Employed in the Field" is calculated by dividing the number of graduates gainfully employed in the field by the number of graduates available for employment.
- "Number of Graduates Taking Exam" is the number of graduates who took the first available exam in the reported calendar

Published: December 1, 2016

Page 5 of 9



2090 Warm Springs Ct. Suite 100, Fremont CA 94539 (510) 259-9696, www. shintraining.com

- "First Available Exam Date" is the date for the first available exam after a student completed a program.
- "Passage Rate" is calculated by dividing the number of graduates who passed the exam by the number of graduates who took the reported licensing exam.
- "Number Who Passed First Available Exam" is the number of graduates who took and passed the first available licensing exam after completing the program.
- "Salary" is as reported by graduate or graduate's employer.
- "No Salary Information Reported" is the number of graduates for whom, after making reasonable attempts, the school was not able to obtain salary information.


Published: December 1, 2016

Page 6 of 9



2090 Warm Springs Ct. Suite 100, Fremont CA 94539 (510) 259-9696, www.shintraining.com

STUDENT'S RIGHT TO CANCEL



The Student has the right to cancel the enrollment agreement and obtain a refund of charges paid through attendance at the first class session, or the seventh day after enrollment, whichever is later.

Published: December 1, 2016

Page 7 of 9



2090 Warm Springs Ct. Suite 100, Fremont CA 94539 (510) 259-9696, www. shintraining.com

SCHOOL PERFORMANCE FACT SHEET CALENDAR YEARS 2016 & 2017 Networking Professional Course - 200 Hours

On-Time Completion Rates (Graduation Rates)

Includes data for the two calendar years prior to reporting.

Calendar Year	Number of Students Who Began the Program	Students Available for Graduation	Number of On- Time Graduates	On-Time Completion Rate
2016	0	0	0	0
2017	0	0	0	0

Student's Initials:	Date:	
Initial only after you have	had sufficient time to read and unders	tand the information.

Job Placement Rates (includes data for the two calendar years prior to reporting)

Calendar	Number of	Number of	Graduates	Graduates Employed	Placement Rate %
Year	Students Who	Graduates	Available for	in the Field	Employed in the Field
	Began		Employment		
	Program				
2016	0	0	0	0	0
2017	0	0	0	0	0

You may obtain from the institution a list of the employment positions determined to be in the field for which a student received education and training.

Students who complete Business Intelligence Class at Shin Shin Training Center should be qualified for the following job positions:

- Service desk analyst.
- Network administrator
- Network engineer
- Network architect

- Network manager
- Wireless network engineer
- Telecommunications manager or specialist
- Pre-sales engineer

Information can be found at Bureau of Labor Statistics (https://www.bls.gov/home.htm)

Published: December 1, 2016

Page 1 of 9



2090 Warm Springs Ct. Suite 100, Fremont CA 94539 (510) 259-9696, www. shintraining.com

Gainfully Employed Categories (includes data for the two calendar years prior to reporting)

Part-Time vs. Full-Time Employment

Calendar Year	Graduate Employed in the Field 20-29 Hours Per Week	Graduates Employed in the Field at Least 30 Hours Per Week	Total Graduates Employed in the Field
2016	0	0	0
2017	0	0	0

Single Position vs. Concurrent Aggregated Position

Calendar Year	Graduates Employed in the Field in a Single Position	Graduates Employed in the Field in Concurrent Aggregated Positions	Total Graduates Employed in the Field
2016	0	0	0
2017	0	0	0

^{*}Because of the change in the Bureau's reporting regulations, which became effective on July 14, 2017, this institution was not required to collect the data for its 2017 and prior graduates.

Self-Employed / Freelance Position

Calendar Year	Graduates Employed who are Self- Employed or Working Freelance	Total Graduates Employed in the Field
2016	0	0
2017	0	0

Student's Initials:	Date:	
---------------------	-------	--

Initial only after you have had sufficient time to read and understand the information.

Published: December 1, 2016

Page 2 of 9



Shin Shin Training Center 2090 Warm Springs Ct. Suite 100, Fremont CA 94539

(510) 259-9696, www. shintraining.com

Institutional Employment

Calendar Year	Graduates Employed in the Field who are Employed by the Institution, an Employer Owned by the Institution, or an Employer who Shares Ownership with the Institution.	Total Graduates Employed in the Field
2016	0	0
2017	0	0

Student's Initials	:Date:	
Initial only after y	ou have had sufficient time to read a	and understand the information.

Salary and Wage Information (includes data for the two calendar years prior to reporting)

Annual salary and wages reported for graduates employed in the field.

Calendar Year	2016	2017
Graduates Available for Employment	0	0
Graduates Employed in Field	0	0
\$40,001 - \$45,000	0	0
\$45,001 - \$50,000	0	0
\$50,001 - \$55,000	0	0
\$55,001 - \$60,000	0	0
\$60,001 - \$65,000	0	0
\$65,001 - \$70,000	0	0
\$70,001 - \$75,000	0	0
\$75,001 - \$80,000	0	0
\$80,001 - \$85,000	0	0
\$85,001 - \$90,000	0	0
\$90,001 - \$95,000	0	0
\$95,001 - \$100,000	0	0
Over \$100,000	0	0
No Salary Information Reported	0	0

A list of sources used to	substantiate sala	ry disclosures is available from the school.
Student's Initials:	Date:	
Initial only after you h	ave had sufficie	nt time to read and understand the information.

Published: December 1, 2016

Page 3 of 9



Shin Shin Training Center 2090 Warm Springs Ct. Suite 100, Fremont CA 94539 (510) 259-9696, www. shintraining.com

Cost of Educational Program				
Total charges for the program for students completing on-time in 2017: \$4,950. Additional charges may be incurred if the program is not completed on-time.				
Student's Initials:Date: Initial only after you have had sufficient time to read and understand the information.				
Students at Shin Shin Training Center are not eligible for federal student loans. This institution does not meet the U.S Department of Education criteria that would allow its students to participate in federal student aid programs.				
Student's Initials:Date:				
This fact sheet is filed with the Bureau for Private Postsecondary Education. Regardless of any information you may have relating to completion rates, placement rates, starting salaries, or license exam passage rates, this fact sheet contains the information as calculated pursuant to state law.				
Any questions a student may have regarding this fact sheet that have not been satisfactorily answered by the institution may be directed to the Bureau for Private Postsecondary Education at 2535 Capitol Oaks Drive, Suite 400, Sacramento, CA 95833, www.bppe.ca.gov, toll-free telephone number (888) 370-7589 or by fax (916) 263-1897.				
Student Name - Print				
Student Signature Date				
School Official Date				

Published: December 1, 2016

Page 4 of 9



2090 Warm Springs Ct. Suite 100, Fremont CA 94539 (510) 259-9696, www.shintraining.com

Definitions

- "Number of Students Who Began the Program" means the number of students who began a program who were scheduled to complete the program within 100% of the published program length within the reporting calendar year and excludes all students who cancelled during the cancellation period.
- "Students Available for Graduation" is the number of students who began the program minus the number of students who have died, been incarcerated, or been called to active military duty.
- "Number of On-time Graduates" is the number of students who completed the program within 100% of the published program length within the reporting calendar year.
- "On-time Completion Rate" is the number of on-time graduates divided by the number of students available for graduation.
- "150% Graduates" is the number of students who completed the program within 150% of the program length (includes on-time graduates).
- "150% Completion Rate" is the number of students who completed the program in the reported calendar year within 150% of the published program length, including on-time graduates, divided by the number of students available for graduation.
- "Graduates Available for Employment" means the number of graduates minus the number of graduates unavailable for employment.
- "Graduates Unavailable for Employment" means the graduates who, after graduation, die, become incarcerated, are called to active military duty, are international students that leave the United States or do not have a visa allowing employment in the United States, or are continuing their education in an accredited or bureau-approved postsecondary institution.
- "Graduates Employed in the Field" means graduates who beginning within six months after a student completes the applicable educational program are gainfully employed, whose employment has been reported, and for whom the institution has documented verification of employment. For occupations for which the state requires passing an examination, the six months period begins after the announcement of the examination results for the first examination available after a student completes an applicable educational program.
- "Placement Rate Employed in the Field" is calculated by dividing the number of graduates gainfully employed in the field by the number of graduates available for employment.
- "Number of Graduates Taking Exam" is the number of graduates who took the first available exam in the reported calendar

Published: December 1, 2016

Page 5 of 9



2090 Warm Springs Ct. Suite 100, Fremont CA 94539 (510) 259-9696, www. shintraining.com

- "First Available Exam Date" is the date for the first available exam after a student completed a program.
- "Passage Rate" is calculated by dividing the number of graduates who passed the exam by the number of graduates who took the reported licensing exam.
- "Number Who Passed First Available Exam" is the number of graduates who took and passed the first available licensing exam after completing the program.
- "Salary" is as reported by graduate or graduate's employer.
- "No Salary Information Reported" is the number of graduates for whom, after making reasonable attempts, the school was not able to obtain salary information.


Published: December 1, 2016

Page 6 of 9



2090 Warm Springs Ct. Suite 100, Fremont CA 94539 (510) 259-9696, www. shintraining.com

STUDENT'S RIGHT TO CANCEL



The Student has the right to cancel the enrollment agreement and obtain a refund of charges paid through attendance at the first class session, or the seventh day after enrollment, whichever is later.

Published: December 1, 2016

Page 7 of 9



2090 Warm Springs Ct. Suite 100, Fremont CA 94539 (510) 259-9696, www. shintraining.com

SCHOOL PERFORMANCE FACT SHEET
CALENDAR YEARS 2016 & 2017
Oracle Database Administration 150 Hours

On-Time Completion Rates (Graduation Rates)

Includes data for the two calendar years prior to reporting.

Calendar Year	Number of Students Who Began the Program	Students Available for Graduation	Number of On- Time Graduates	On-Time Completion Rate
2016	7	7	7	100%
2017	0	0	0	0

Student's Initials:	Date:	
Initial only after you	have had sufficient t	ime to read and understand the information.

Job Placement Rates (includes data for the two calendar years prior to reporting)

Calendar	Number of	Number of	Graduates	Graduates	Placement Rate %
Year	Students Who Began Program	Graduates	Available for Employment	Employed in the Field	Employed in the Field
2016	7	7	7	5	71%
2017	0	0	0	0	0

You may obtain from the institution a list of the employment positions determined to be in the field for which a student received education and training.

Students who complete Business Intelligence Class at Shin Shin Training Center should be qualified for the following job positions:

- Oracle Database Administrator
- Development Database Administrator

Information can be found at Bureau of Labor Statistics (https://www.bls.gov/home.htm)

Published: December 1, 2016

Page 1 of 9



2090 Warm Springs Ct. Suite 100, Fremont CA 94539 (510) 259-9696, www.shintraining.com

Gainfully Employed Categories (includes data for the two calendar years prior to reporting)

Part-Time vs. Full-Time Employment

Calendar Year	Graduate Employed in the Field 20-29 Hours Per Week	Graduates Employed in the Field at Least 30 Hours Per Week	Total Graduates Employed in the Field
2016	0	5	5
2017	0	0	0

Single Position vs. Concurrent Aggregated Position

Calendar Year	Graduates Employed in the Field in a Single Position	Graduates Employed in the Field in Concurrent Aggregated Positions	Total Graduates Employed in the Field
2016	0	0	0
2017	0	0	0

^{*}Because of the change in the Bureau's reporting regulations, which became effective on July 14, 2017, this institution was not required to collect the data for its 2017 and prior graduates.

Self-Employed / Freelance Position

Calendar Year	Graduates Employed who are Self- Employed or Working Freelance	Total Graduates Employed in the Field
2016	0	0
2017	0	0

Student's Initials:	Date:	
Student's initials:	Date:	

Initial only after you have had sufficient time to read and understand the information.

Published: December 1, 2016

Page 2 of 9



Shin Shin Training Center 2090 Warm Springs Ct. Suite 100, Fremont CA 94539

(510) 259-9696, www. shintraining.com

Institutional Employment

Calendar Year	Graduates Employed in the Field who are Employed by the Institution, an Employer Owned by the Institution, or an Employer who Shares Ownership with the Institution.	Total Graduates Employed in the Field
2016	0	0
2017	0	0

Student's Initials:	Date:	_
Initial only after yo	u have had sufficient time to reac	and understand the information.

Salary and Wage Information (includes data for the two calendar years prior to reporting)

Annual salary and wages reported for graduates employed in the field.

2016	2017
7	0
5	0
0	0
0	0
0	0
0	0
0	0
0	0
0	0
0	0
1	0
0	0
3	0
0	0
1	0
0	0
	7 5 0 0 0 0 0 0 0 0 0

A list of sources used to substantiate salary disclosures is available from the school.				
Student's Initials:Date:				
Initial only after you have had sufficient time to read and unders	tand the information.			

Published: December 1, 2016

Page 3 of 9



Shin Shin Training Center 2090 Warm Springs Ct. Suite 100, Fremont CA 94539 (510) 259-9696, www. shintraining.com

Cost of Educational Program					
Total charges for the program for students completing on-time in 2017: \$3,950. Additional charges may be incurred if the program is not completed on-time.					
Student's Initials:Date: Initial only after you have had sufficient time to read and understand	d the information.				
Students at Shin Shin Training Center are not eligible for federal stude Department of Education criteria that would allow its students to participate					
Student's Initials:Date: Initial only after you have had sufficient time to read and understand	d the information.				
This fact sheet is filed with the Bureau for Private Postsecondary Education. Regardless of any information you may have relating to completion rates, placement rates, starting salaries, or license exam passage rates, this fact sheet contains the information as calculated pursuant to state law.					
Any questions a student may have regarding this fact sheet that have not been satisfactorily answered by the institution may be directed to the Bureau for Private Postsecondary Education at 2535 Capitol Oaks Drive, Suite 400, Sacramento, CA 95833, www.bppe.ca.gov, toll-free telephone number (888) 370-7589 or by fax (916) 263-1897.					
Student Name - Print					
Student Signature	Date				
School Official	Date				

Published: December 1, 2016

Page 4 of 9



2090 Warm Springs Ct. Suite 100, Fremont CA 94539 (510) 259-9696, www. shintraining.com

Definitions

- "Number of Students Who Began the Program" means the number of students who began a program who were scheduled to complete the program within 100% of the published program length within the reporting calendar year and excludes all students who cancelled during the cancellation period.
- "Students Available for Graduation" is the number of students who began the program minus the number of students who have died, been incarcerated, or been called to active military duty.
- "Number of On-time Graduates" is the number of students who completed the program within 100% of the published program length within the reporting calendar year.
- "On-time Completion Rate" is the number of on-time graduates divided by the number of students available for graduation.
- "150% Graduates" is the number of students who completed the program within 150% of the program length (includes on-time graduates).
- "150% Completion Rate" is the number of students who completed the program in the reported calendar year within 150% of the published program length, including on-time graduates, divided by the number of students available for graduation.
- "Graduates Available for Employment" means the number of graduates minus the number of graduates unavailable for employment.
- "Graduates Unavailable for Employment" means the graduates who, after graduation, die, become incarcerated, are called to active military duty, are international students that leave the United States or do not have a visa allowing employment in the United States, or are continuing their education in an accredited or bureau-approved postsecondary institution.
- "Graduates Employed in the Field" means graduates who beginning within six months after a student completes the applicable educational program are gainfully employed, whose employment has been reported, and for whom the institution has documented verification of employment. For occupations for which the state requires passing an examination, the six months period begins after the announcement of the examination results for the first examination available after a student completes an applicable educational program.
- "Placement Rate Employed in the Field" is calculated by dividing the number of graduates gainfully employed in the field by the number of graduates available for employment.
- "Number of Graduates Taking Exam" is the number of graduates who took the first available exam in the reported calendar

Published: December 1, 2016

Page 5 of 9



2090 Warm Springs Ct. Suite 100, Fremont CA 94539 (510) 259-9696, www. shintraining.com

- "First Available Exam Date" is the date for the first available exam after a student completed a program.
- "Passage Rate" is calculated by dividing the number of graduates who passed the exam by the number of graduates who took the reported licensing exam.
- "Number Who Passed First Available Exam" is the number of graduates who took and passed the first available licensing exam after completing the program.
- "Salary" is as reported by graduate or graduate's employer.
- "No Salary Information Reported" is the number of graduates for whom, after making reasonable attempts, the school was not able to obtain salary information.


Published: December 1, 2016

Page 6 of 9



2090 Warm Springs Ct. Suite 100, Fremont CA 94539 (510) 259-9696, www. shintraining.com

STUDENT'S RIGHT TO CANCEL



The Student has the right to cancel the enrollment agreement and obtain a refund of charges paid through attendance at the first class session, or the seventh day after enrollment, whichever is later.

Published: December 1, 2016

Page 7 of 9



2090 Warm Springs Ct. Suite 100, Fremont CA 94539 (510) 259-9696, www. shintraining.com

SCHOOL PERFORMANCE FACT SHEET CALENDAR YEARS 2016 & 2017 Oracle EPM/Hyperion Application - 150 Hours

On-Time Completion Rates (Graduation Rates)

Includes data for the two calendar years prior to reporting.

Calendar Year	Number of Students Who Began the Program	Students Available for Graduation	Number of On- Time Graduates	On-Time Completion Rate
2016	0	0	0	0
2017	0	0	0	0

Student's Initials:	Date:	
Initial only after vo	ou have had sufficient time to	read and understand the information.

Job Placement Rates (includes data for the two calendar years prior to reporting)

ĺ	Calendar	Number of	Number of	Graduates	Graduates Employed	Placement Rate %
	Year	Students Who	Graduates	Available for	in the Field	Employed in the Field
		Began		Employment		
		Program				
	2016	0	0	0	0	0
	2017	0	0	0	0	0

You may obtain from the institution a list of the employment positions determined to be in the field for which a student received education and training.

Students who complete Business Intelligence Class at Shin Shin Training Center should be qualified for the following job positions:

- Hyperion Planning Developer
- Data Integrator and EPM Developer
- Developer Analyst
- Hyperion Architect & Developer

- Hyperion Administrator
- Data Warehousing, Dashboard Development
- Associate Consultant EPM

Information can be found at Bureau of Labor Statistics (https://www.bls.gov/home.htm)

Published: December 1, 2016

Page 1 of 9



2090 Warm Springs Ct. Suite 100, Fremont CA 94539 (510) 259-9696, www.shintraining.com

Gainfully Employed Categories (includes data for the two calendar years prior to reporting)

Part-Time vs. Full-Time Employment

Calendar Year	Graduate Employed in the Field 20-29 Hours Per Week	Graduates Employed in the Field at Least 30 Hours Per Week	Total Graduates Employed in the Field
2016	0	0	0
2017	0	0	0

Single Position vs. Concurrent Aggregated Position

Calendar Year	Graduates Employed in the Field in a Single Position	Graduates Employed in the Field in Concurrent Aggregated Positions	Total Graduates Employed in the Field
2016	0	0	0
2017	0	0	0

^{*}Because of the change in the Bureau's reporting regulations, which became effective on July 14, 2017, this institution was not required to collect the data for its 2017 and prior graduates.

Self-Employed / Freelance Position

Calendar Year	Graduates Employed who are Self- Employed or Working Freelance	Total Graduates Employed in the Field
2016	0	0
2017	0	0

Student's Initials:	Date:	
Diuutiii 5 iiiiliais.	Date.	

Initial only after you have had sufficient time to read and understand the information.

Published: December 1, 2016

Page 2 of 9



2090 Warm Springs Ct. Suite 100, Fremont CA 94539 (510) 259-9696, www. shintraining.com

Institutional Employment

Calendar Year	Graduates Employed in the Field who are Employed by the Institution, an Employer Owned by the Institution, or an Employer who Shares Ownership with the Institution.	Total Graduates Employed in the Field
2016	0	0
2017	0	0

Student's Initials:	_Date:
Only initial after you have h	had sufficient time to read and understand the information

Salary and Wage Information (includes data for the two calendar years prior to reporting)

Annual salary and wages reported for graduates employed in the field.

Calendar Year	2016	2017
Graduates Available for Employment	0	0
Graduates Employed in Field	0	0
\$40,001 - \$45,000	0	0
\$45,001 - \$50,000	0	0
\$50,001 - \$55,000	0	0
\$55,001 - \$60,000	0	0
\$60,001 - \$65,000	0	0
\$65,001 - \$70,000	0	0
\$70,001 - \$75,000	0	0
\$75,001 - \$80,000	0	0
\$80,001 - \$85,000	0	0
\$85,001 - \$90,000	0	0
\$90,001 - \$95,000	0	0
\$95,001 - \$100,000	0	0
Over \$100,000	0	0
No Salary Information Reported	0	0

A list of sources used to substantiate salary disclosures is available from the school.

Student's Initials:	_Date:
Initial only after you have h	ad sufficient time to read and understand the information

Published: December 1, 2016

Page 3 of 9



Shin Shin Training Center 2090 Warm Springs Ct. Suite 100, Fremont CA 94539

(510) 259-9696, www. shintraining.com

Cost of Educational Program

Total charges for the program for students completing on-time in 2 program is not completed on-time.	2017: \$4,950. Additional charges may be incurred if the
Student's Initials:Date: Initial only after you have had sufficient time to read and unde	erstand the information.
Students at Shin Shin Training Center are not eligible for federal Department of Education criteria that would allow its students to partic	student loans. This institution does not meet the U.S.
Student's Initials:Date: Initial only after you have had sufficient time to read and unde	erstand the information.
This fact sheet is filed with the Bureau for Private Postsecondary relating to completion rates, placement rates, starting salaries, or information as calculated pursuant to state law.	, , ,
Any questions a student may have regarding this fact sheet that may be directed to the Bureau for Private Postsecondary Educati CA 95833, www.bppe.ca.gov, toll-free telephone number (888) 370	ion at 2535 Capitol Oaks Drive, Suite 400, Sacramento,
Student Name - Print	
Student Signature	Date
School Official	Date

Published: December 1, 2016

Page 4 of 9



2090 Warm Springs Ct. Suite 100, Fremont CA 94539 (510) 259-9696, www.shintraining.com

Definitions

- "Number of Students Who Began the Program" means the number of students who began a program who were scheduled to complete the program within 100% of the published program length within the reporting calendar year and excludes all students who cancelled during the cancellation period.
- "Students Available for Graduation" is the number of students who began the program minus the number of students who have died, been incarcerated, or been called to active military duty.
- "Number of On-time Graduates" is the number of students who completed the program within 100% of the published program length within the reporting calendar year.
- "On-time Completion Rate" is the number of on-time graduates divided by the number of students available for graduation.
- "150% Graduates" is the number of students who completed the program within 150% of the program length (includes on-time graduates).
- "150% Completion Rate" is the number of students who completed the program in the reported calendar year within 150% of the published program length, including on-time graduates, divided by the number of students available for graduation.
- "Graduates Available for Employment" means the number of graduates minus the number of graduates unavailable for employment.
- "Graduates Unavailable for Employment" means the graduates who, after graduation, die, become incarcerated, are called to active military duty, are international students that leave the United States or do not have a visa allowing employment in the United States, or are continuing their education in an accredited or bureau-approved postsecondary institution.
- "Graduates Employed in the Field" means graduates who beginning within six months after a student completes the applicable educational program are gainfully employed, whose employment has been reported, and for whom the institution has documented verification of employment. For occupations for which the state requires passing an examination, the six months period begins after the announcement of the examination results for the first examination available after a student completes an applicable educational program.
- "Placement Rate Employed in the Field" is calculated by dividing the number of graduates gainfully employed in the field by the number of graduates available for employment.
- "Number of Graduates Taking Exam" is the number of graduates who took the first available exam in the reported calendar

Published: December 1, 2016

Page 5 of 9



2090 Warm Springs Ct. Suite 100, Fremont CA 94539 (510) 259-9696, www. shintraining.com

- "First Available Exam Date" is the date for the first available exam after a student completed a program.
- "Passage Rate" is calculated by dividing the number of graduates who passed the exam by the number of graduates who took the reported licensing exam.
- "Number Who Passed First Available Exam" is the number of graduates who took and passed the first available licensing exam after completing the program.
- "Salary" is as reported by graduate or graduate's employer.
- "No Salary Information Reported" is the number of graduates for whom, after making reasonable attempts, the school was not able to obtain salary information.


Published: December 1, 2016

Page 6 of 9



2090 Warm Springs Ct. Suite 100, Fremont CA 94539 (510) 259-9696, www. shintraining.com

STUDENT'S RIGHT TO CANCEL



The Student has the right to cancel the enrollment agreement and obtain a refund of charges paid through attendance at the first class session, or the seventh day after enrollment, whichever is later.

Published: December 1, 2016

Page 7 of 9



2090 Warm Springs Ct. Suite 100, Fremont CA 94539 (510) 259-9696, www. shintraining.com

SCHOOL PERFORMANCE FACT SHEET **CALENDAR YEARS 2016 & 2017 Oracle Financial Applications -**170 Hours

On-Time Completion Rates (Graduation Rates)

Includes data for the two calendar years prior to reporting.

Calendar Year	Number of Students Who Began the Program	Students Available for Graduation	Number of On- Time Graduates	On-Time Completion Rate
2016	11	11	11	100%
2017	3	3	3	100%

Student's Initials	:Date:	_
Initial only after y	ou have had sufficient time to read	and understand the information.

Job Placement Rates (includes data for the two calendar years prior to reporting)

Calendar Year	Number of Students Who Began Program	Number of Graduates	Graduates Available for Employment	Graduates Employed in the Field	Placement Rate % Employed in the Field
2016	11	11	11	8	73%
2017	3	3	3	3	100%

You may obtain from the institution a list of the employment positions determined to be in the field for which a student received education and training.

Students who complete Business Intelligence Class at Shin Shin Training Center should be qualified for the following job positions:

- Oracle Database Developer
- Oracle Reports Developer
- Enterprise Data Architect
- Oracle Cloud Financials Functional Consultant
- Oracle Financials Programmer

Information can be found at Bureau of Labor Statistics (https://www.bls.gov/home.htm)

Oracle Financial Techno Functional

Oracle Financials Business Analyst

Data Architect

Published: December 1, 2016

Page 1 of 9



2090 Warm Springs Ct. Suite 100, Fremont CA 94539 (510) 259-9696, www.shintraining.com

Gainfully Employed Categories (includes data for the two calendar years prior to reporting)

Part-Time vs. Full-Time Employment

Calendar Year	Graduate Employed in the Field 20-29 Hours Per Week	Graduates Employed in the Field at Least 30 Hours Per Week	Total Graduates Employed in the Field
2016	2	6	8
2017	0	3	3

Single Position vs. Concurrent Aggregated Position

Calendar Year	Graduates Employed in the Field in a Single Position	Graduates Employed in the Field in Concurrent Aggregated Positions	Total Graduates Employed in the Field
2016	0	0	0
2017	0	0	0

^{*}Because of the change in the Bureau's reporting regulations, which became effective on July 14, 2017, this institution was not required to collect the data for its 2017 and prior graduates.

Self-Employed / Freelance Position

Calendar Year	Graduates Employed who are Self- Employed or Working Freelance	Total Graduates Employed in the Field
2016	0	0
2017	0	0

Student's Initials:	Date:	
---------------------	-------	--

Initial only after you have had sufficient time to read and understand the information.

Published: December 1, 2016

Page 2 of 9



Shin Shin Training Center 2090 Warm Springs Ct. Suite 100, Fremont CA 94539

(510) 259-9696, www. shintraining.com

Institutional Employment

Calendar Year	Graduates Employed in the Field who are Employed by the Institution, an Employer Owned by the Institution, or an Employer who Shares Ownership with the Institution.	Total Graduates Employed in the Field
2016	0	0
2017	0	0

Student's Initials:	Date:	
Initial only after you have	e had sufficient time to read and understand the information	n.

Salary and Wage Information (includes data for the two calendar years prior to reporting)

Annual salary and wages reported for graduates employed in the field.

Calendar Year	2016	2017
Graduates Available for Employment	11	3
Graduates Employed in Field	8	3
\$40,001 - \$45,000	0	0
\$45,001 - \$50,000	0	0
\$50,001 - \$55,000	1	0
\$55,001 - \$60,000	0	0
\$60,001 - \$65,000	2	0
\$65,001 - \$70,000	0	0
\$70,001 - \$75,000	0	0
\$75,001 - \$80,000	2	0
\$80,001 - \$85,000	1	1
\$85,001 - \$90,000	0	0
\$90,001 - \$95,000	2	1
\$95,001 - \$100,000	0	0
Over \$100,000	0	1
No Salary Information Reported	0	0

A list of sources used to s	ubstantiate salar	y disclosures is available from the school.	
Student's Initials:	Date:		
Initial only after you ha	ve had sufficier	t time to read and understand the information.	

Published: December 1, 2016

Page 3 of 9



Shin Shin Training Center 2090 Warm Springs Ct. Suite 100, Fremont CA 94539 (510) 259-9696, www. shintraining.com

Cost of Educational Program
Total charges for the program for students completing on-time in 2017: \$4,950. Additional charges may be incurred if the program is not completed on-time.
Student's Initials:Date: Initial only after you have had sufficient time to read and understand the information.
Students at Shin Shin Training Center are not eligible for federal student loans. This institution does not meet the U.S. Department of Education criteria that would allow its students to participate in federal student aid programs.
Student's Initials:Date: Initial only after you have had sufficient time to read and understand the information.
This fact sheet is filed with the Bureau for Private Postsecondary Education. Regardless of any information you may have relating to completion rates, placement rates, starting salaries, or license exam passage rates, this fact sheet contains the information as calculated pursuant to state law.
Any questions a student may have regarding this fact sheet that have not been satisfactorily answered by the institution may be directed to the Bureau for Private Postsecondary Education at 2535 Capitol Oaks Drive, Suite 400, Sacramento, CA 95833, www.bppe.ca.gov, toll-free telephone number (888) 370-7589 or by fax (916) 263-1897.
Student Name - Print
Student Signature Date
School Official Date

Published: December 1, 2016

Page 4 of 9



2090 Warm Springs Ct. Suite 100, Fremont CA 94539 (510) 259-9696, www.shintraining.com

Definitions

- "Number of Students Who Began the Program" means the number of students who began a program who were scheduled to complete the program within 100% of the published program length within the reporting calendar year and excludes all students who cancelled during the cancellation period.
- "Students Available for Graduation" is the number of students who began the program minus the number of students who have died, been incarcerated, or been called to active military duty.
- "Number of On-time Graduates" is the number of students who completed the program within 100% of the published program length within the reporting calendar year.
- "On-time Completion Rate" is the number of on-time graduates divided by the number of students available for graduation.
- "150% Graduates" is the number of students who completed the program within 150% of the program length (includes on-time graduates).
- "150% Completion Rate" is the number of students who completed the program in the reported calendar year within 150% of the published program length, including on-time graduates, divided by the number of students available for graduation.
- "Graduates Available for Employment" means the number of graduates minus the number of graduates unavailable for employment.
- "Graduates Unavailable for Employment" means the graduates who, after graduation, die, become incarcerated, are called to active military duty, are international students that leave the United States or do not have a visa allowing employment in the United States, or are continuing their education in an accredited or bureau-approved postsecondary institution.
- "Graduates Employed in the Field" means graduates who beginning within six months after a student completes the applicable educational program are gainfully employed, whose employment has been reported, and for whom the institution has documented verification of employment. For occupations for which the state requires passing an examination, the six months period begins after the announcement of the examination results for the first examination available after a student completes an applicable educational program.
- "Placement Rate Employed in the Field" is calculated by dividing the number of graduates gainfully employed in the field by the number of graduates available for employment.
- "Number of Graduates Taking Exam" is the number of graduates who took the first available exam in the reported calendar

Published: December 1, 2016

Page 5 of 9



2090 Warm Springs Ct. Suite 100, Fremont CA 94539 (510) 259-9696, www. shintraining.com

- "First Available Exam Date" is the date for the first available exam after a student completed a program.
- "Passage Rate" is calculated by dividing the number of graduates who passed the exam by the number of graduates who took the reported licensing exam.
- "Number Who Passed First Available Exam" is the number of graduates who took and passed the first available licensing exam after completing the program.
- "Salary" is as reported by graduate or graduate's employer.
- "No Salary Information Reported" is the number of graduates for whom, after making reasonable attempts, the school was not able to obtain salary information.


Published: December 1, 2016

Page 6 of 9



2090 Warm Springs Ct. Suite 100, Fremont CA 94539 (510) 259-9696, www. shintraining.com

STUDENT'S RIGHT TO CANCEL



The Student has the right to cancel the enrollment agreement and obtain a refund of charges paid through attendance at the first class session, or the seventh day after enrollment, whichever is later.

Published: December 1, 2016

Page 7 of 9



2090 Warm Springs Ct. Suite 100, Fremont CA 94539 (510) 259-9696, www. shintraining.com

SCHOOL PERFORMANCE FACT SHEET
CALENDAR YEARS 2016 & 2017
Oracle Supply Chain 150 Hours

On-Time Completion Rates (Graduation Rates)

Includes data for the two calendar years prior to reporting.

Calendar Year	Number of Students Who Began the Program	Students Available for Graduation	Number of On- Time Graduates	On-Time Completion Rate
2016	5	5	5	100%
2017	0	0	0	0

Student's Initials:	Date:	

Initial only after you have had sufficient time to read and understand the information.

Job Placement Rates (includes data for the two calendar years prior to reporting)

Calendar Year	Number of Students Who Began Program	Number of Graduates	Graduates Available for Employment	Graduates Employed in the Field	Placement Rate % Employed in the Field
2016	5	5	5	3	60%
2017	0	0	0	0	0

You may obtain from the institution a list of the employment positions determined to be in the field for which a student received education and training.

Students who complete Business Intelligence Class at Shin Shin Training Center should be qualified for the following job positions:

- Oracle Functional Supply Chain Consultant
- Oracle Supply Chain Management
- Oracle App Consultant
- Business Analyst
- Supply Chain Cloud Solutions Consultant

- Oracle Cloud Supply Chain Techno Functional Consultant
- Supply Chain Planning
- Implementation Consultant
- Programmer Analysts

Information can be found at Bureau of Labor Statistics (https://www.bls.gov/home.htm)

Published: December 1, 2016

Page 1 of 9



2090 Warm Springs Ct. Suite 100, Fremont CA 94539 (510) 259-9696, www.shintraining.com

Gainfully Employed Categories (includes data for the two calendar years prior to reporting)

Part-Time vs. Full-Time Employment

Calendar Year	Graduate Employed in the Field 20-29 Hours Per Week	Graduates Employed in the Field at Least 30 Hours Per Week	Total Graduates Employed in the Field
2016	0	3	3
2017	0	0	0

Single Position vs. Concurrent Aggregated Position

Calendar Year	Graduates Employed in the Field in a Single Position	Graduates Employed in the Field in Concurrent Aggregated Positions	Total Graduates Employed in the Field
2016	3	0	3
2017	0	0	0

^{*}Because of the change in the Bureau's reporting regulations, which became effective on July 14, 2017, this institution was not required to collect the data for its 2017 and prior graduates.

Self-Employed / Freelance Position

Calendar Year	Graduates Employed who are Self- Employed or Working Freelance	Total Graduates Employed in the Field
2016	0	0
2017	0	0

Student's I	nitials:	Date:

Initial only after you have had sufficient time to read and understand the information.

Published: December 1, 2016

Page 2 of 9



Shin Shin Training Center 2090 Warm Springs Ct. Suite 100, Fremont CA 94539

(510) 259-9696, www. shintraining.com

Institutional Employment

Calendar Year	Graduates Employed in the Field who are Employed by the Institution, an Employer Owned by the Institution, or an Employer who Shares Ownership with the Institution.	Total Graduates Employed in the Field
2016	0	0
2017	0	0

Student's Initials:	_Date:
Initial only after you have I	nad sufficient time to read and understand the information.

Salary and Wage Information (includes data for the two calendar years prior to reporting)

Annual salary and wages reported for graduates employed in the field.

Calendar Year	2016	2017
Graduates Available for Employment	5	0
Graduates Employed in Field	3	0
\$40,001 - \$45,000	0	0
\$45,001 - \$50,000	0	0
\$50,001 - \$55,000	0	0
\$55,001 - \$60,000	0	0
\$60,001 - \$65,000	0	0
\$65,001 - \$70,000	0	0
\$70,001 - \$75,000	0	0
\$75,001 - \$80,000	0	0
\$80,001 - \$85,000	2	0
\$85,001 - \$90,000	0	0
\$90,001 - \$95,000	0	0
\$95,001 - \$100,000	0	0
Over \$100,000	0	0
No Salary Information Reported	1	0

A list of sources used to substantiate salary disclosures is available from the school.

Student's Initials:	Date:	
Initial only after yo	u have had sufficient time to r	ead and understand the information.

Published: December 1, 2016

Page 3 of 9



Shin Shin Training Center 2090 Warm Springs Ct. Suite 100, Fremont CA 94539 (510) 259-9696, www. shintraining.com

Cost of Educational Program				
Total charges for the program for students completing on-time in 2017: \$4,950. Additional charges may be incurred if the program is not completed on-time.				
Student's Initials:Date: Initial only after you have had sufficient time to read and understand the information.				
Students at Shin Shin Training Center are not eligible for federal student loans. This institution does not meet the U.S. Department of Education criteria that would allow its students to participate in federal student aid programs.				
Student's Initials:Date: Initial only after you have had sufficient time to read and understand the information.				
This fact sheet is filed with the Bureau for Private Postsecondary Education. Regardless of any information you may have relating to completion rates, placement rates, starting salaries, or license exam passage rates, this fact sheet contains the information as calculated pursuant to state law.				
Any questions a student may have regarding this fact sheet that have not been satisfactorily answered by the institution may be directed to the Bureau for Private Postsecondary Education at 2535 Capitol Oaks Drive, Suite 400, Sacramento, CA 95833, www.bppe.ca.gov, toll-free telephone number (888) 370-7589 or by fax (916) 263-1897.				
Student Name - Print				
Student Signature Date				
School Official Date				

Published: December 1, 2016

Page 4 of 9



2090 Warm Springs Ct. Suite 100, Fremont CA 94539 (510) 259-9696, www.shintraining.com

Definitions

- "Number of Students Who Began the Program" means the number of students who began a program who were scheduled to complete the program within 100% of the published program length within the reporting calendar year and excludes all students who cancelled during the cancellation period.
- "Students Available for Graduation" is the number of students who began the program minus the number of students who have died, been incarcerated, or been called to active military duty.
- "Number of On-time Graduates" is the number of students who completed the program within 100% of the published program length within the reporting calendar year.
- "On-time Completion Rate" is the number of on-time graduates divided by the number of students available for graduation.
- "150% Graduates" is the number of students who completed the program within 150% of the program length (includes on-time graduates).
- "150% Completion Rate" is the number of students who completed the program in the reported calendar year within 150% of the published program length, including on-time graduates, divided by the number of students available for graduation.
- "Graduates Available for Employment" means the number of graduates minus the number of graduates unavailable for employment.
- "Graduates Unavailable for Employment" means the graduates who, after graduation, die, become incarcerated, are called to active military duty, are international students that leave the United States or do not have a visa allowing employment in the United States, or are continuing their education in an accredited or bureau-approved postsecondary institution.
- "Graduates Employed in the Field" means graduates who beginning within six months after a student completes the applicable educational program are gainfully employed, whose employment has been reported, and for whom the institution has documented verification of employment. For occupations for which the state requires passing an examination, the six months period begins after the announcement of the examination results for the first examination available after a student completes an applicable educational program.
- "Placement Rate Employed in the Field" is calculated by dividing the number of graduates gainfully employed in the field by the number of graduates available for employment.
- "Number of Graduates Taking Exam" is the number of graduates who took the first available exam in the reported calendar

Published: December 1, 2016

Page 5 of 9



2090 Warm Springs Ct. Suite 100, Fremont CA 94539 (510) 259-9696, www. shintraining.com

- "First Available Exam Date" is the date for the first available exam after a student completed a program.
- "Passage Rate" is calculated by dividing the number of graduates who passed the exam by the number of graduates who took the reported licensing exam.
- "Number Who Passed First Available Exam" is the number of graduates who took and passed the first available licensing exam after completing the program.
- "Salary" is as reported by graduate or graduate's employer.
- "No Salary Information Reported" is the number of graduates for whom, after making reasonable attempts, the school was not able to obtain salary information.


Published: December 1, 2016

Page 6 of 9



2090 Warm Springs Ct. Suite 100, Fremont CA 94539 (510) 259-9696, www. shintraining.com

STUDENT'S RIGHT TO CANCEL



The Student has the right to cancel the enrollment agreement and obtain a refund of charges paid through attendance at the first class session, or the seventh day after enrollment, whichever is later.

Published: December 1, 2016

Page 7 of 9



2090 Warm Springs Ct. Suite 100, Fremont CA 94539 (510) 259-9696, www. shintraining.com

SCHOOL PERFORMANCE FACT SHEET CALENDAR YEARS 2016 & 2017 Residential Design 220 Hours

On-Time Completion Rates (Graduation Rates)

Includes data for the two calendar years prior to reporting.

Calendar Year	Number of Students Who Began the Program	Students Available for Graduation	Number of On- Time Graduates	On-Time Completion Rate
2016	20	20	20	100%
2017	18	18	18	100%

Student's Initials	:Date:		
Initial only after y	ou have had sufficient	time to read and understand	the information.

Job Placement Rates (includes data for the two calendar years prior to reporting)

Calendar Year	Number of Students Who Began Program	Number of Graduates	Graduates Available for Employment	Graduates Employed in the Field	Placement Rate % Employed in the Field
2016	20	20	20	16	80%
2017	18	18	18	14	77%

You may obtain from the institution a list of the employment positions determined to be in the field for which a student received education and training.

Students who complete Business Intelligence Class at Shin Shin Training Center should be qualified for the following job positions:

- Residential Overnight Professionals
- Architect Residential Remodel
- Case Assistant
- Product Coordinator

- Graphic Design
- Residential CAD Drafter/Designer
- Residential Interior Designer
- Design Coordinator

Information can be found at Bureau of Labor Statistics (https://www.bls.gov/home.htm)

Published: December 1, 2016

Page 1 of 9



2090 Warm Springs Ct. Suite 100, Fremont CA 94539 (510) 259-9696, www.shintraining.com

Gainfully Employed Categories (includes data for the two calendar years prior to reporting)

Part-Time vs. Full-Time Employment

Calendar Year	Graduate Employed in the Field 20-29 Hours Per Week	Graduates Employed in the Field at Least 30 Hours Per Week	Total Graduates Employed in the Field
2016	7	9	16
2017	6	8	14

Single Position vs. Concurrent Aggregated Position

Calendar Year	Graduates Employed in the Field in a Single Position	Graduates Employed in the Field in Concurrent Aggregated Positions	Total Graduates Employed in the Field
2016	8	8	16
2017	10	4	14

^{*}Because of the change in the Bureau's reporting regulations, which became effective on July 14, 2017, this institution was not required to collect the data for its 2017 and prior graduates.

Self-Employed / Freelance Position

Calendar Year	Graduates Employed who are Self- Employed or Working Freelance	Total Graduates Employed in the Field
2016	0	0
2017	7	14

Student's Initials:	Date:	
Silioeni s iniliais	Dale.	

Initial only after you have had sufficient time to read and understand the information.

Published: December 1, 2016

Page 2 of 9



Shin Shin Training Center 2090 Warm Springs Ct. Suite 100, Fremont CA 94539

(510) 259-9696, www. shintraining.com

Institutional Employment

Calendar Year	Graduates Employed in the Field who are Employed by the Institution, an Employer Owned by the Institution, or an Employer who Shares Ownership with the Institution.	Total Graduates Employed in the Field
2016	0	0
2017	0	0

Student's	Initials	:Date:	
Initial only	after y	ou have had sufficient time to read a	and understand the information.

Salary and Wage Information (includes data for the two calendar years prior to reporting)

Annual salary and wages reported for graduates employed in the field.

Calendar Year	2016	2017			
Graduates Available for Employment	20	18			
Graduates Employed in Field	16	14			
\$40,001 - \$45,000	4	2			
\$45,001 - \$50,000	0	1			
\$50,001 - \$55,000	2	3			
\$55,001 - \$60,000	0	0			
\$60,001 - \$65,000	2	1			
\$65,001 - \$70,000	0	0			
\$70,001 - \$75,000	0	0			
\$75,001 - \$80,000	1	1			
\$70,001 - \$75,000	1	1			
\$85,001 - \$90,000	0	1			
\$90,001 - \$95,000	0	0			
\$95,001 - \$100,000	0	0			
Over \$100,000	0	0			
No Salary Information Reported	5	4			
APAC III I PACITICAL PROPERTY OF THE PACITIC					

A list of sources used to substantiate salary disclosures is available from the school.

Student's Initials:	Date:		
Initial only after you ha	ve had sufficient tim	e to read and understa	nd the information.

Published: December 1, 2016

Page 3 of 9



Shin Shin Training Center 2090 Warm Springs Ct. Suite 100, Fremont CA 94539 (510) 259-9696, www. shintraining.com

Cost of Educational Program					
Total charges for the program for students completing on-time in 2017: \$6,000. Additional charges may be incurred if the program is not completed on-time.					
Student's Initials:Date:Date:Date:	Student's Initials:Date: Initial only after you have had sufficient time to read and understand the information.				
Students at Shin Shin Training Center are not eligib Department of Education criteria that would allow its s	ole for federal student loans. This institution does not meet the U.S. students to participate in federal student aid programs.				
Student's Initials:Date: Initial only after you have had sufficient time to read and understand the information.					
This fact sheet is filed with the Bureau for Private Postsecondary Education. Regardless of any information you may have relating to completion rates, placement rates, starting salaries, or license exam passage rates, this fact sheet contains the information as calculated pursuant to state law.					
Any questions a student may have regarding this fact sheet that have not been satisfactorily answered by the institution may be directed to the Bureau for Private Postsecondary Education at 2535 Capitol Oaks Drive, Suite 400, Sacramento, CA 95833, www.bppe.ca.gov, toll-free telephone number (888) 370-7589 or by fax (916) 263-1897.					
Student Name - Print					
Student Signature	Date				
School Official	Date				

Published: December 1, 2016

Page 4 of 9



2090 Warm Springs Ct. Suite 100, Fremont CA 94539 (510) 259-9696, www.shintraining.com

Definitions

- "Number of Students Who Began the Program" means the number of students who began a program who were scheduled to complete the program within 100% of the published program length within the reporting calendar year and excludes all students who cancelled during the cancellation period.
- "Students Available for Graduation" is the number of students who began the program minus the number of students who have died, been incarcerated, or been called to active military duty.
- "Number of On-time Graduates" is the number of students who completed the program within 100% of the published program length within the reporting calendar year.
- "On-time Completion Rate" is the number of on-time graduates divided by the number of students available for graduation.
- "150% Graduates" is the number of students who completed the program within 150% of the program length (includes on-time graduates).
- "150% Completion Rate" is the number of students who completed the program in the reported calendar year within 150% of the published program length, including on-time graduates, divided by the number of students available for graduation.
- "Graduates Available for Employment" means the number of graduates minus the number of graduates unavailable for employment.
- "Graduates Unavailable for Employment" means the graduates who, after graduation, die, become incarcerated, are called to active military duty, are international students that leave the United States or do not have a visa allowing employment in the United States, or are continuing their education in an accredited or bureau-approved postsecondary institution.
- "Graduates Employed in the Field" means graduates who beginning within six months after a student completes the applicable educational program are gainfully employed, whose employment has been reported, and for whom the institution has documented verification of employment. For occupations for which the state requires passing an examination, the six months period begins after the announcement of the examination results for the first examination available after a student completes an applicable educational program.
- "Placement Rate Employed in the Field" is calculated by dividing the number of graduates gainfully employed in the field by the number of graduates available for employment.
- "Number of Graduates Taking Exam" is the number of graduates who took the first available exam in the reported calendar

Published: December 1, 2016

Page 5 of 9



2090 Warm Springs Ct. Suite 100, Fremont CA 94539 (510) 259-9696, www. shintraining.com

- "First Available Exam Date" is the date for the first available exam after a student completed a program.
- "Passage Rate" is calculated by dividing the number of graduates who passed the exam by the number of graduates who took the reported licensing exam.
- "Number Who Passed First Available Exam" is the number of graduates who took and passed the first available licensing exam after completing the program.
- "Salary" is as reported by graduate or graduate's employer.
- "No Salary Information Reported" is the number of graduates for whom, after making reasonable attempts, the school was not able to obtain salary information.


Published: December 1, 2016

Page 6 of 9



2090 Warm Springs Ct. Suite 100, Fremont CA 94539 (510) 259-9696, www. shintraining.com

STUDENT'S RIGHT TO CANCEL



The Student has the right to cancel the enrollment agreement and obtain a refund of charges paid through attendance at the first class session, or the seventh day after enrollment, whichever is later.

Published: December 1, 2016

Page 7 of 9



2090 Warm Springs Ct. Suite 100, Fremont CA 94539 (510) 259-9696, www. shintraining.com

SCHOOL PERFORMANCE FACT SHEET CALENDAR YEARS 2016 & 2017 SAS Certified Clinical Trial Programmer and Real Case Analyze Projects 120 Hours

On-Time Completion Rates (Graduation Rates)

Includes data for the two calendar years prior to reporting.

Calendar Year	Number of Students Who Began the Program	Students Available for Graduation	Number of On- Time Graduates	On-Time Completion Rate
2016	0	0	0	0
2017	0	0	0	0

Student's Initials:	_Date:
Initial only after you have ha	ad sufficient time to read and understand the information.

Job Placement Rates (includes data for the two calendar years prior to reporting)

	Calendar Year	Number of Students Who Began Program	Number of Graduates	Graduates Available for Employment	Graduates Employed in the Field	Placement Rate % Employed in the Field
	2016	0	0	0	0	0
Ī	2017	0	0	0	0	0

You may obtain from the institution a list of the employment positions determined to be in the field for which a student received education and training.

Students who complete Business Intelligence Class at Shin Shin Training Center should be qualified for the following job positions:

- Clinical Programmer
- Clinical Developer
- Statistical Programmer
- Biostatistical Programmer

- Mathematical Statistician
- Clinical Data Scientist
- Clinical Data Manager
- Clinical Database Programmer

Information can be found at Bureau of Labor Statistics (https://www.bls.gov/home.htm)

Published: December 1, 2016

Page 1 of 9



2090 Warm Springs Ct. Suite 100, Fremont CA 94539 (510) 259-9696, www.shintraining.com

Gainfully Employed Categories (includes data for the two calendar years prior to reporting)

Part-Time vs. Full-Time Employment

Calendar Year	Graduate Employed in the Field 20-29 Hours Per Week	Graduates Employed in the Field at Least 30 Hours Per Week	Total Graduates Employed in the Field
2016	0	0	0
2017	n	0	n

Single Position vs. Concurrent Aggregated Position

	_		_
Calendar Year	Graduates	Graduates Employed in	Total Graduates
	Employed in the	the Field in Concurrent	Employed in the
	Field in a Single	Aggregated Positions	Field
	Position		
2016	0	0	0
2017	0	0	0

^{*}Because of the change in the Bureau's reporting regulations, which became effective on July 14, 2017, this institution was not required to collect the data for its 2017 and prior graduates.

Self-Employed / Freelance Position

Calendar Year	Graduates Employed who are Self- Employed or Working Freelance	Total Graduates Employed in the Field
2016	0	0
2017	0	0

Initial only after you have had sufficient time to read and understand the information.

Published: December 1, 2016

Page 2 of 9



Shin Shin Training Center 2090 Warm Springs Ct. Suite 100, Fremont CA 94539

(510) 259-9696, www. shintraining.com

Institutional Employment

Calendar Year	Graduates Employed in the Field who are Employed by the Institution, an Employer Owned by the Institution, or an Employer who Shares Ownership with the Institution.	Total Graduates Employed in the Field
2016	0	0
2017	0	0

Student's Initials:	_Date:
Initial only after you have ha	ad sufficient time to read and understand the information.

Salary and Wage Information (includes data for the two calendar years prior to reporting)

Annual salary and wages reported for graduates employed in the field.

Calendar Year	2016	2017
Graduates Available for Employment	0	0
Graduates Employed in Field	0	0
\$40,001 - \$45,000	0	0
\$45,001 - \$50,000	0	0
\$50,001 - \$55,000	0	0
\$55,001 - \$60,000	0	0
\$60,001 - \$65,000	0	0
\$65,001 - \$70,000	0	0
\$70,001 - \$75,000	0	0
\$75,001 - \$80,000	0	0
\$80,001 - \$85,000	0	0
\$85,001 - \$90,000	0	0
\$90,001 - \$95,000	0	0
\$95,001 - \$100,000	0	0
Over \$100,000	0	0
No Salary Information Reported	0	0

A list of sources used to substantiate salary disclosures is available from the school.		
Student's Initials:	Date:	
Initial only after you have had sufficient time to read and understand the information.		

Published: December 1, 2016

Page 3 of 9



Shin Shin Training Center 2090 Warm Springs Ct. Suite 100, Fremont CA 94539 (510) 259-9696, www. shintraining.com

Cost of Educational Program				
Total charges for the program for students completing on-time in 2017: \$2,950. Additional charges may be incurred if the program is not completed on-time.				
Student's Initials:Date:Date:Date:Date:	and understand the information.			
Students at Shin Shin Training Center are not eligible to Department of Education criteria that would allow its students.	for federal student loans. This institution does not meet the U.S. ents to participate in federal student aid programs.			
Student's Initials:Date:	and understand the information.			
This fact sheet is filed with the Bureau for Private Postsecondary Education. Regardless of any information you may have relating to completion rates, placement rates, starting salaries, or license exam passage rates, this fact sheet contains the information as calculated pursuant to state law.				
Any questions a student may have regarding this fact sheet that have not been satisfactorily answered by the institution may be directed to the Bureau for Private Postsecondary Education at 2535 Capitol Oaks Drive, Suite 400, Sacramento, CA 95833, www.bppe.ca.gov, toll-free telephone number (888) 370-7589 or by fax (916) 263-1897.				
Student Name - Print				
Student Signature	Date			
School Official	Date			

Published: December 1, 2016

Page 4 of 9



2090 Warm Springs Ct. Suite 100, Fremont CA 94539 (510) 259-9696, www.shintraining.com

Definitions

- "Number of Students Who Began the Program" means the number of students who began a program who were scheduled to complete the program within 100% of the published program length within the reporting calendar year and excludes all students who cancelled during the cancellation period.
- "Students Available for Graduation" is the number of students who began the program minus the number of students who have died, been incarcerated, or been called to active military duty.
- "Number of On-time Graduates" is the number of students who completed the program within 100% of the published program length within the reporting calendar year.
- "On-time Completion Rate" is the number of on-time graduates divided by the number of students available for graduation.
- "150% Graduates" is the number of students who completed the program within 150% of the program length (includes on-time graduates).
- "150% Completion Rate" is the number of students who completed the program in the reported calendar year within 150% of the published program length, including on-time graduates, divided by the number of students available for graduation.
- "Graduates Available for Employment" means the number of graduates minus the number of graduates unavailable for employment.
- "Graduates Unavailable for Employment" means the graduates who, after graduation, die, become incarcerated, are called to active military duty, are international students that leave the United States or do not have a visa allowing employment in the United States, or are continuing their education in an accredited or bureau-approved postsecondary institution.
- "Graduates Employed in the Field" means graduates who beginning within six months after a student completes the applicable educational program are gainfully employed, whose employment has been reported, and for whom the institution has documented verification of employment. For occupations for which the state requires passing an examination, the six months period begins after the announcement of the examination results for the first examination available after a student completes an applicable educational program.
- "Placement Rate Employed in the Field" is calculated by dividing the number of graduates gainfully employed in the field by the number of graduates available for employment.
- "Number of Graduates Taking Exam" is the number of graduates who took the first available exam in the reported calendar

Published: December 1, 2016

Page 5 of 9



2090 Warm Springs Ct. Suite 100, Fremont CA 94539 (510) 259-9696, www. shintraining.com

- "First Available Exam Date" is the date for the first available exam after a student completed a program.
- "Passage Rate" is calculated by dividing the number of graduates who passed the exam by the number of graduates who took the reported licensing exam.
- "Number Who Passed First Available Exam" is the number of graduates who took and passed the first available licensing exam after completing the program.
- "Salary" is as reported by graduate or graduate's employer.
- "No Salary Information Reported" is the number of graduates for whom, after making reasonable attempts, the school was not able to obtain salary information.


Published: December 1, 2016

Page 6 of 9



2090 Warm Springs Ct. Suite 100, Fremont CA 94539 (510) 259-9696, www. shintraining.com

STUDENT'S RIGHT TO CANCEL



The Student has the right to cancel the enrollment agreement and obtain a refund of charges paid through attendance at the first class session, or the seventh day after enrollment, whichever is later.

Published: December 1, 2016

Page 7 of 9



2090 Warm Springs Ct. Suite 100, Fremont CA 94539 (510) 259-9696, www.shintraining.com

SCHOOL PERFORMANCE FACT SHEET CALENDAR YEARS 2016 & 2017 SAS Programming and Real Case Analyze 150 Hours

On-Time Completion Rates (Graduation Rates)

Includes data for the two calendar years prior to reporting.

Calendar Year	Number of Students Who Began the Program	Students Available for Graduation	Number of On- Time Graduates	On-Time Completion Rate
2016	19	19	19	100%
2017	15	15	15	100%

Initial only after you have had sufficient time to read and understand the information.

Job Placement Rates (includes data for the two calendar years prior to reporting)

Calendar	Number of	Number of	Graduates	Graduates Employed	Placement Rate %
Year	Students Who	Graduates	Available for	in the Field	Employed in the Field
	Began		Employment		
	Program				
2016	19	19	19	14	74%
2017	15	15	15	11	73%

You may obtain from the institution a list of the employment positions determined to be in the field for which a student received education and training.

Students who complete Business Intelligence Class at Shin Shin Training Center should be qualified for the following job positions:

- SAS Programmer
- Statistical Programmer
- Bio statistical Programmer
- SAS Programmer Analyst
- SAS Advanced Programmer

- SAS Administrator
- SAS Clinical Programmer
- Data Warehouse Associate Programmer Analyst
- Mathematical Statistician
- Research Support Programmer

Information can be found at Bureau of Labor Statistics (https://www.bls.gov/home.htm)

Published: December 1, 2016

Page 1 of 9



2090 Warm Springs Ct. Suite 100, Fremont CA 94539 (510) 259-9696, www. shintraining.com

Gainfully Employed Categories (includes data for the two calendar years prior to reporting)

Part-Time vs. Full-Time Employment

	Calendar Year	Graduate Employed in the Field 20-29 Hours Per Week	Graduates Employed in the Field at Least 30 Hours Per Week	Total Graduates Employed in the Field
Ī	2016	0	14	14
	2017	0	11	11

Single Position vs. Concurrent Aggregated Position

Calendar Year	Graduates Employed in the Field in a Single Position	Graduates Employed in the Field in Concurrent Aggregated Positions	Total Graduates Employed in the Field
2016	14	0	0
2017	11	0	0

^{*}Because of the change in the Bureau's reporting regulations, which became effective on July 14, 2017, this institution was not required to collect the data for its 2017 and prior graduates.

Self-Employed / Freelance Position

Calendar Year	Graduates Employed who are Self- Employed or Working Freelance	Total Graduates Employed in the Field
2016	0	0
2017	0	0

Student's Initials:	Date:
otuuciit 3 iiiitiai3.	Date.

Initial only after you have had sufficient time to read and understand the information.

Published: December 1, 2016

Page 2 of 9



2090 Warm Springs Ct. Suite 100, Fremont CA 94539 (510) 259-9696, www.shintraining.com

Institutional Employment

Calendar Year	Graduates Employed in the Field who are Employed by the Institution, an Employer Owned by the Institution, or an Employer who Shares Ownership with the Institution.	Total Graduates Employed in the Field
2016	0	0
2017	0	0

Student's Init	ials:l	Oate:
Initial only aff	er you have ha	sufficient time to read and understand the information.

Salary and Wage Information (includes data for the two calendar years prior to reporting)

Annual salary and wages reported for graduates employed in the field.

Calendar Year	2016	2017
Graduates Available for Employment	19	15
Graduates Employed in Field	14	11
\$70,001 - \$75,000	0	0
\$75,001 - \$80,000	3	1
\$80,001 - \$85,000	1	3
\$85,001 - \$90,000	1	0
\$90,001 - \$95,000	2	0
\$95,001 - \$100,000	1	0
\$105,001 - \$110,000	1	1
\$115,001 - \$120,000	1	1
\$120,001 - \$125,000	1	1
\$135,001 - \$140,000	1	1
No Salary Information Reported	2	3

A list of sources used to subst	antiate salary disclosures is available from the school.			
Student's Initials:				
Initial only after you have had sufficient time to read and understand the information.				

Published: December 1, 2016

Page 3 of 9



Shin Shin Training Center 2090 Warm Springs Ct. Suite 100, Fremont CA 94539 (510) 259-9696, www. shintraining.com

Cost of Educational Program				
otal charges for the program for students completing on-time in rogram is not completed on-time.	n 2017: \$4,950. Additional charges may be incurred if the			
Student's Initials:Date: Initial only after you have had sufficient time to read and	understand the information.			
Students at Shin Shin Training Center are not eligible for fe Department of Education criteria that would allow its students	ederal student loans. This institution does not meet the U.S. to participate in federal student aid programs.			
Student's Initials:Date: Initial only after you have had sufficient time to read and	understand the information.			
	dary Education. Regardless of any information you may have s, or license exam passage rates, this fact sheet contains the			
	that have not been satisfactorily answered by the institution ducation at 2535 Capitol Oaks Drive, Suite 400, Sacramento, 8) 370-7589 or by fax (916) 263-1897.			
Student Name - Print				
Student Signature	Date			
School Official	Date			

Published: December 1, 2016

Page 4 of 9



2090 Warm Springs Ct. Suite 100, Fremont CA 94539 (510) 259-9696, www.shintraining.com

Definitions

- "Number of Students Who Began the Program" means the number of students who began a program who were scheduled to complete the program within 100% of the published program length within the reporting calendar year and excludes all students who cancelled during the cancellation period.
- "Students Available for Graduation" is the number of students who began the program minus the number of students who have died, been incarcerated, or been called to active military duty.
- "Number of On-time Graduates" is the number of students who completed the program within 100% of the published program length within the reporting calendar year.
- "On-time Completion Rate" is the number of on-time graduates divided by the number of students available for graduation.
- "150% Graduates" is the number of students who completed the program within 150% of the program length (includes on-time graduates).
- "150% Completion Rate" is the number of students who completed the program in the reported calendar year within 150% of the published program length, including on-time graduates, divided by the number of students available for graduation.
- "Graduates Available for Employment" means the number of graduates minus the number of graduates unavailable for employment.
- "Graduates Unavailable for Employment" means the graduates who, after graduation, die, become incarcerated, are called to active military duty, are international students that leave the United States or do not have a visa allowing employment in the United States, or are continuing their education in an accredited or bureau-approved postsecondary institution.
- "Graduates Employed in the Field" means graduates who beginning within six months after a student completes the applicable educational program are gainfully employed, whose employment has been reported, and for whom the institution has documented verification of employment. For occupations for which the state requires passing an examination, the six months period begins after the announcement of the examination results for the first examination available after a student completes an applicable educational program.
- "Placement Rate Employed in the Field" is calculated by dividing the number of graduates gainfully employed in the field by the number of graduates available for employment.
- "Number of Graduates Taking Exam" is the number of graduates who took the first available exam in the reported calendar

Published: December 1, 2016

Page 5 of 9



2090 Warm Springs Ct. Suite 100, Fremont CA 94539 (510) 259-9696, www. shintraining.com

- "First Available Exam Date" is the date for the first available exam after a student completed a program.
- "Passage Rate" is calculated by dividing the number of graduates who passed the exam by the number of graduates who took the reported licensing exam.
- "Number Who Passed First Available Exam" is the number of graduates who took and passed the first available licensing exam after completing the program.
- "Salary" is as reported by graduate or graduate's employer.
- "No Salary Information Reported" is the number of graduates for whom, after making reasonable attempts, the school was not able to obtain salary information.


Published: December 1, 2016

Page 6 of 9



2090 Warm Springs Ct. Suite 100, Fremont CA 94539 (510) 259-9696, www. shintraining.com

STUDENT'S RIGHT TO CANCEL



The Student has the right to cancel the enrollment agreement and obtain a refund of charges paid through attendance at the first class session, or the seventh day after enrollment, whichever is later.

Published: December 1, 2016

Page 7 of 9