

90 East Tasman Drive San Jose, CA 95134 | (408) 944-6021 | www.palmer.edu

\_\_\_\_\_

# SCHOOL PERFORMANCE FACT SHEET CALENDAR YEARS 2016 & 2017

Doctor of Chiropractic- 3 years, 3 months

**On-Time Completion Rates (Graduation Rates)** 

Includes data for the two calendar years prior to reporting.

Calendar	Number of Students	Students	Number of On-	On-Time
Year	Who Began the	Available for	Time	Completion Rate
	Program	Graduation	Graduates	
2016	109	109	72	66%
2017	144	144	99	69%

Student's Initials:\_\_\_\_\_Date: \_\_\_\_\_

Initial only after you have had sufficient time to read and understand the information.

### Students Completing Within 150% of the Published Program Length

Calendar	Number of Students	Students	150%	150%
Year	Who Began the	Available for	Graduates	Completion Rate
	Program	Graduation		
2014	99	99	82	83%
2015	126	125	112	90%
2016	109	109	94	86%
2017	144	144	121 **	84%**

\*\* Complete data not available until 7/1/2019

Student's Initials:\_\_\_\_\_Date: \_\_\_\_\_

Initial only after you have had sufficient time to read and understand the information.



90 East Tasman Drive San Jose, CA 95134 | (408) 944-6021 | www.palmer.edu

#### Job Placement Rates (includes data for the two calendar years prior to reporting)


Calendar Year	Number of Students Who Began Program	Number of Graduates	Graduates Available for Employment	Graduates Employed in the Field	Placement Rate % Employed in the Field
2016	109	94	83	57	<b>69</b> %
2017	144	121	99	17	17%

You may obtain from the institution a list of the employment positions determined to be in the field for which a student received education and training. Contact Student Services for more information.

### Gainfully Employed Categories (includes data for the two calendar years prior to reporting)

#### Part-Time vs. Full-Time Employment

Calendar Year	Graduate Employed	Graduates Employed in the	Total Graduates
	in the Field	Field at Least 30 Hours Per	Employed in the
	20-29 Hours Per	Week	Field
	Week		
2016	5	15	57
2017	6	11	17



90 East Tasman Drive San Jose, CA 95134 | (408) 944-6021 | www.palmer.edu

### Single Position vs. Concurrent Aggregated Position

Calendar Year	Graduates Employed in the Field in a Single Position	Graduates Employed in the Field in Concurrent Aggregated Positions	Total Graduates Employed in the Field
2016	20	3	57
2017	9	6	17


### Self-Employed / Freelance Positions

Calendar Year	Graduates Employed who are Self- Employed or Working Freelance	Total Graduates Employed in the Field
2016		57
2010	5	17
2017	J J	17

### Institutional Employment

Calendar Year	Graduates Employed in the Field who are Employed by the Institution, an Employer Owned by the Institution, or an Employer who Shares Ownership with the Institution.	Total Graduates Employed in the Field
2016	0	57
2017	0	17

Student's Initials:\_\_\_\_\_Date: \_\_\_\_\_ Initial only after you have had sufficient time to read and understand the information.




90 East Tasman Drive San Jose, CA 95134 | (408) 944-6021 | www.palmer.edu

# License Examination Passage Rates (includes data for the two calendar years prior to reporting)

Calendar	Number of	Number of	Number Who	Number	Passage Rate
Year	Graduates	Graduates	Passed First	Who Failed	
	in Calendar	Taking	Available Exam	First	
	Year	Exam		Available	
2016	87	101	79	22	78.2%
2017	121	126	106	20	84.1%

Licensure examination passage data is not available from the state agency administering the examination. We are unable to collect data from 0 graduates.

Student's Initials:\_\_\_\_\_\_Date: \_\_\_\_\_\_ Initial only after you have had sufficient time to read and understand the information.



90 East Tasman Drive San Jose, CA 95134 | (408) 944-6021 | www.palmer.edu

#### Salary and Wage Information (includes data for the two calendar years prior to reporting)


Annual salary and wages reported for graduates employed in the field.

			Salary and Wage Information							
Calendar Year	Graduates Available for Employment	Graduates Employed in the Field	\$0 - \$5,000	\$5,001 - \$10,000	\$10,001 - \$15,000	\$15,001 - \$20,000	\$20,001 - \$25,000	\$25,001 - \$30,000	\$35,000	No Salary Information Reported
			0	0	0	0	7	1	3	
2016	94		\$35,001 - \$40,000	\$40,001 - \$45,000	\$45,001 - \$50,000	\$50,001 - \$55,000	\$55,001 - \$60,000	\$60,001 - \$65,000	\$65,001- \$70,000	34
2010	94	57	2	2	2	1	2	1	1	34
			\$70,001 - \$75,000	\$75,001 - \$80,000	\$80,001 - \$85,000	\$85,001 - \$90,000	\$90,001 - \$95,000	\$95,001 - \$100,000	\$100,001+	
			0	0	0	1	0	0	0	
				_	Sala	ary and Wa	ge Informa	tion		
Calendar Year	Graduates Available for Employment	Graduates Employed in the Field	\$0 - \$5,000	\$5,001 - \$10,000	\$10,001 - \$15,000	\$15,001 - \$20,000	\$20,001 - \$25,000		\$30,001 · \$35.000	No Salary Information Reported
			0	0	0	3	0	0	1	
0017	00	47	\$35,001 - \$40,000	\$40,001 - \$45,000	\$45,001 - \$50,000	\$50,001 - \$55,000	\$55,001 - \$60,000	\$60,001 - \$65,000	\$65,001- \$70,000	4
2017	99	17	3	4	1	0	0	1	0	
			\$70,001 - \$75,000	\$75,001 - \$80,000	\$80,001 - \$85,000	\$85,001 - \$90,000	\$90,001 - \$95,000	\$95,001 - \$100,000	\$100,001 <b>+</b>	
			2	0	0	0	0	0	0	

A list of sources used to substantiate salary disclosures is available from the school. Contact Student Services for more information.

Student's Initials:\_\_\_\_\_Date: \_\_\_\_\_

Initial only after you have had sufficient time to read and understand the information.



90 East Tasman Drive San Jose, CA 95134 | (408) 944-6021 | www.palmer.edu

# Cost of Educational Program

Total charges for the program for students completing on-time in 2017: \$112,305. Additional charges may be incurred if the program is not completed on-time.


Total charges for the program for students completing on-time in 2016: \$110,108. Additional charges may be incurred if the program is not completed on-time.

# Federal Student Loan Debt

Most recent three year cohort default rate, as reported by the United States Department of Education. <sup>1</sup>	The percentage of enrolled students in 2017 receiving federal student loans to pay for this program.	The average amount of federal student loan debt of 2017 graduates who took out federal student loans at this institution.	The percentage of graduates in 2017 with federal student loans as calculated by the institution.
1.9%	65%	\$183,045	72%

<sup>1</sup>The percentage of students who defaulted on their federal student loans is called the Cohort Default Rate (CDR). It shows the percentage of this school's students who were more than 270 days (9 months) behind on their federal student loans within three years of when the first payment was due. This is the most recent CDR reported by the U.S. Department of Education.

Student's Initials:\_\_\_\_\_Date: \_\_\_\_\_ Initial only after you have had sufficient time to read and understand the information.



90 East Tasman Drive San Jose, CA 95134 | (408) 944-6021 | www.palmer.edu

This fact sheet is filed with the Bureau for Private Postsecondary Education. Regardless of any information you may have relating to completion rates, placement rates, starting salaries, or license exam passage rates, this fact sheet contains the information as calculated pursuant to state law.

Any questions a student may have regarding this fact sheet that have not been satisfactorily answered by the institution may be directed to the Bureau for Private Postsecondary Education at 2535 Capitol Oaks Drive, Suite 400, Sacramento, CA 95833, www.bppe.ca.gov, toll-free telephone number (888) 370-7589 or by fax (916) 263-1897.


Student Name - Print

Student Signature

Date

School Official

Date



90 East Tasman Drive San Jose, CA 95134 | (408) 944-6021 | www.palmer.edu

### **Definitions**

- "Number of Students Who Began the Program" means the number of students who began a program who were scheduled to complete the program within 100% of the published program length within the reporting calendar year and excludes all students who cancelled during the cancellation period.
- "Students Available for Graduation" is the number of students who began the program minus the number of students who have died, been incarcerated, or been called to active military duty.
- "Number of On-time Graduates" is the number of students who completed the program within 100% of the published program length within the reporting calendar year.
- "On-time Completion Rate" is the number of on-time graduates divided by the number of students available for graduation.
- "150% Graduates" is the number of students who completed the program within 150% of the program length (includes on-time graduates).
- "150% Completion Rate" is the number of students who completed the program in the reported calendar year within 150% of the published program length, including on-time graduates, divided by the number of students available for graduation.
- "Graduates Available for Employment" means the number of graduates minus the number of graduates unavailable for employment.
- "Graduates Unavailable for Employment" means the graduates who, after graduation, die, become incarcerated, are called to active military duty, are international students that leave the United States or do not have a visa allowing employment in the United States, or are continuing their education in an accredited or bureau-approved postsecondary institution.
- "Graduates Employed in the Field" means graduates who beginning within six months after a student completes the
  applicable educational program are gainfully employed, whose employment has been reported, and for whom the
  institution has documented verification of employment. For occupations for which the state requires passing an
  examination, the six-month period begins after the announcement of the examination results for the first examination
  available after a student completes an applicable educational program.
- "Placement Rate Employed in the Field" is calculated by dividing the number of graduates gainfully employed in the field by the number of graduates available for employment.
- "Number of Graduates Taking Exam" is the number of graduates who took the first available exam in the reported calendar year.



90 East Tasman Drive San Jose, CA 95134 | (408) 944-6021 | www.palmer.edu

- First Available Exam Date" is the date for the first available exam after a student completed a program.
- "Passage Rate" is calculated by dividing the number of graduates who passed the exam by the number of graduates who took the reported licensing exam.
- "Number Who Passed First Available Exam" is the number of graduates who took and passed the first available licensing exam after completing the program.
- "Salary" is as reported by graduate or graduate's employer.
- "No Salary Information Reported" is the number of graduates for whom, after making reasonable attempts, the school was not able to obtain salary information.



90 East Tasman Drive San Jose, CA 95134 | (408) 944-6021 | www.palmer.edu

The Trusted Leader in Chiropractic Education"

# STUDENT'S RIGHT TO CANCEL

Prior to or on the first day of instruction you may cancel this enrollment agreement and receive a refund by providing a written notice to the Registrar PALMER COLLEGE OF CHIROPRACTIC SAN JOSE CAMPUS, 90 E. TASMAN DRIVE, SAN JOSE, CA 95134.

Refund Information: The student has a right to a full refund of all charges less the current amount paid for the current quarter's registration if he or she cancels this agreement prior to or on the first day of instruction. The charges not refunded as a result of being paid for the current quarter's registration may not exceed one hundred dollars (\$100.00). In addition, if a student withdraws from a class during the current guarter after instruction has started he or she may receive a pro rata refund for the unused portion of the tuition and other refundable charges if the student has completed 60% or less of the hours in the current guarter. Withdrawal from the College requires written notification to the College Registrar. That refund shall be the amount the student paid for the instruction multiplied by a fraction, the numerator of which is the number of hours of quarterly instruction for which the student has paid. (For example, if the student completes only 32 hours within a single quarter out of a total of 384 hours and paid \$5,130 in tuition, the student would receive a refund of \$4,702.50). The school will also refund money collected for sending to a third party on the student's behalf such fees such as license or application fees applicable to the current quarter. No first time application fees shall be refunded. If the school cancels or discontinues an educational program during the current quarter, the school will make a full refund of all charges. Refunds will be paid within 45 days of cancellation or withdrawal. If the student has completed more than 60% of the number of class hours within the current guarter, no refund will be made. The pro-rata refund will be available if the student fails to complete the period of enrollment for any reason, including dismissal or other forms of termination.