## School Performance Fact Sheet Calendar Years 2016 & 2017

**Educational Program:** Medical Assisting **Program Length:** 9 months

#### **On-Time Completion Rates (Graduation Rates)**

*Includes data for the two calendar years prior to reporting.* 

Calendar Year	Number of Students Who Began the Program	Students Available for Graduation	Number of On- Time Graduates	On-Time Completion Rate
2016	38	38	26	68%
2017	71	71	55	77%

Student's Initials:	Date:	

Initial only after you have had sufficient time to read and understand the information.

#### Job Placement Rates (includes data for the two calendar years prior to reporting)

Calendar Year	Number of Students Who Began the	Number of Graduates	Graduates Available for	Graduates Employed in	Placement Rate % Employed in
	Program		Employment	the Field	the Field
2016	38	26	24	11	46%
2017	71	56	54	22	41%

The following information is available upon request from the Career Services Department or Campus Director: a list of the employment positions determined to be within this program's field of study, and used to calculate job placement rates.

## Gainfully Employed Categories (includes data for the two calendar years prior to reporting)

#### Part-Time vs. Full-Time Employment

Calendar Year	Graduate Employed in the Field 20-29 Hours Per Week	Graduates Employed in the Field at Least 30 Hours Per Week	Total Graduates Employed in the Field	
2016	0	11	11	
2017	2	20	22	

Calendar Year	Graduates Employed in the Field in a Single Position	Graduates Employed in the Field in Concurrent Aggregated Positions	Total Graduates Employed in the Field
2016	11	0	11
2017	22	0	22





Calendar	Graduates Employed who are Self Employed	Total Graduates Employed in the
Year	or Working Freelance	Field
2016	0	11
2017	0	22

### **Institution Employment**

Calendar Year	Graduates Employed in the Field who are Employed by the Institution, an Employer Owned by the Institution, or an Employer who Shares Ownership with the Institution	Total Graduates Employed in the Field
2016	0	11
2017	0	22

Student's Initials:	Date:	
Initial only after y	ou have had sufficient time to read and understar	nd the information

#### <u>License Examination Pass Rates (includes data for the two calendar year prior to reporting)</u>

Calendar Year	Number of Graduates in Calendar Year	Number of Graduates Taking Exam	Number Who Passed First Available Exam	Number Who Failed First Available Exam	Pass Rate
2016	**	**	**	**	**
2017	**	**	**	**	**

<sup>\*\*</sup>This program does not lead to employment requiring licensure.

Student's Initials:	Date:
Initial only after you have had suffic	cient time to read and understand the information.

## Salary and Wage Information (includes data for the two calendar years prior to reporting)

Calendar	Graduates Available for	Graduates Employed in	\$20,001	\$35,001 -	\$40,001	\$45,001 -	No Salary Information
Year	Employment	Field	\$35,000	\$40,000	\$45,000	\$50,000	Reported
2016	24	11	9	2	0	0	0
2017	54	22	10	8	1	0	3

A list of sources used to substantiate salary disclosures is available from the school. This information can be obtained upon request from the Career Services Department or Campus Director.

Student's Initials:	Date:
---------------------	-------

Initial only after you have had sufficient time to read and understand the information.



**School Official** 

## **Cost of Education Program**

Total charges for the program for students completing on-time in 2017	: \$15,915.00.	Additional ch	narges may
be incurred if the program is not completed on-time.			

S	tudent's Initials:	Date:		
lı	nitial only after you have	e had sufficient time to re	ead and understand the info	rmation.
		<u>Federal Stu</u>	udent Loan Debt	
	Most recent three year cohort default rate, as reported by the United State Department of Education <sup>1</sup>	The percentage of enrolled students in 2017 receiving federal student loans to pay for this program	The average amount of federal student loan debt of 2017 graduates who took out federal student loans at this institution	The percentage of graduates in 2017 with federal student loans as calculated by the institution
Ī	7.3%	89%	\$15,468	89%
T y	his fact sheet is filed with ou may have relating to o	n the Bureau for Private P	the OPEID of this institution.  Postsecondary Education. Regent rates, starting salaries, or ed pursuant to state law.	
۹ny nst	questions a student may tution may be directed t	have regarding this fact of the Bureau for Private I	sheet that have not been sat Postsecondary Education at 2 ree phone number (888) 370-	2535 Capitol Oaks Drive, S
 Stu	dent Name – Print			
	lent Signature		Date	

Date



- "Number of Students Who Began the Program" means the number of students who began a program who were scheduled to complete the program within 100% of the published program length within the reporting calendar year and excludes all students who cancelled during the cancellation period.
- "Students Available for Graduation" is the number of students who began the program minus the number of students who have died, been incarcerated, or been called to active military duty.
- "Number of On-time Graduates" is the number of students who completed the program within 100% of the published program length within the reporting calendar year.
- "On-time Completion Rate" is the number of on-time graduates divided by the number of students available for graduation.
- "150% Graduates" is the number of students who completed the program within 150% of the program length (includes on-time graduates).
- "150% Completion Rate" is the number of students who completed the program in the reported calendar year within 150% of the published program length, including on-time graduates, divided by the number of students available for graduation.
- "Graduates Available for Employment" means the number of graduates minus the number of graduates unavailable for employment.
- "Graduates Unavailable for Employment" means the graduates who, after graduation, die, become incarcerated, are called to active military duty, are international students that leave the United States or do not have a visa allowing employment in the United States, or are continuing their education in an accredited or bureau-approved postsecondary institution.
- "Graduates Employed in the Field" means graduates who beginning within six months after a student completes the applicable educational program are gainfully employed, whose employment has been reported, and for whom the institution has documented verification of employment. For occupations for which the state requires passing an examination, the six months period begins after the announcement of the examination results for the first examination available after a student completes an applicable educational program.
- "Placement Rate Employed in the Field" is calculated by dividing the number of graduates gainfully employed in the field by the number of graduates available for employment.
- "Number of Graduates Taking Exam" is the number of graduates who took the first available exam in the reported calendar year.
- "First Available Exam Date" is the date for the first available exam after a student completed a program.
- "Passage Rate" is calculated by dividing the number of graduates who passed the exam by the number of graduates who took the reported licensing exam.
- "Number Who Passed First Available Exam" is the number of graduates who took and passed the first available licensing exam after completing the program.
- "Salary" is as reported by graduate or graduate's employer.
- "No Salary Information Reported" is the number of graduates for whom, after making reasonable attempts, the school was not able to obtain salary information.



- 1. The student has the right to cancel and obtain a refund of charges paid through attendance at the first class session, or the seventh (7th) day after enrollment, whichever is later.
- 2. Student must exercise the right to cancel by the seventh (7th) calendar day after the scheduled program start date.
- 3. Students may withdraw from the School at any time after the cancellation period and receive a pro rata refund if they have completed 60 percent or less of the scheduled days in their program's current payment period through the last day of attendance. The refund will be less a registration or administration fee not to exceed \$150.00. If a Student has completed more than 60 percent of the period of attendance for which the Student was charged, the tuition is considered earned and the Student will not receive a refund.
- 4. Cancellation shall occur when the student provides notice of cancellation at the address of their respective campus. This can be communicated by mail, email or hand delivery.
- 5. The notice of cancellation, if sent by mail, is effective when deposited in the mail properly addressed with proper postage.
- 6. A cancellation notice need not take any particular form and, however expressed, it is effective if it shows that the student no longer wishes to be bound by the Enrollment Agreement.
- 7. If an enrollment is cancelled, the school will refund the student any moneys/he paid, less a registration / administration fee not to exceed \$150.00, and less deductions for equipment not returned in good condition, within 45 days after the notice of cancellation is received.
- 8. Registration Fee is Non Refundable if cancellation request is received more than 3 calendar days after signing the enrollment agreement.

## School Performance Fact Sheet Calendar Years 2016 & 2017

**Educational Program:** Vocational Nursing **Program Length:** 11 & 16 months

#### **On-Time Completion Rates (Graduation Rates)**

Includes data for the two calendar years prior to reporting.

Calendar Year	Number of Students Who Began the Program	Students Available for Graduation	Number of On- Time Graduates	On-Time Completion Rate
2016	87	87	60	69%
2017	106	106	53	50%

Student's Initials:	Date:

Initial only after you have had sufficient time to read and understand the information.

#### Job Placement Rates (includes data for the two calendar years prior to reporting)

Calendar Year	Number of Students Who Began the Program	Number of Graduates	Graduates Available for Employment	Graduates Employed in the Field	Placement Rate % Employed in the Field
2016	87	72	64	48	75%
2017	106	80	69	51	74%

The following information is available upon request from the Career Services Department or Campus Director: a list of the employment positions determined to be within this program's field of study, and used to calculate job placement rates.

## Gainfully Employed Categories (includes data for the two calendar years prior to reporting)

#### Part-Time vs. Full-Time Employment

Calendar Year	Graduate Employed in the Field 20-29 Hours Per Week	Graduates Employed in the Field at Least 30 Hours Per Week	Total Graduates Employed in the Field
2016	1	0	48
2017	4	15	51

Calendar Year	Graduates Employed in the Field in a Single Position	Graduates Employed in the Field in Concurrent Aggregated Positions	Total Graduates Employed in the Field
2016	48	0	48
2017	51	0	51



Calendar	Graduates Employed who are Self Employed	Total Graduates Employed in the
Year	or Working Freelance	Field
2016	0	48
2017	0	51

#### **Institution Employment**

Calendar Year	Graduates Employed in the Field who are Employed by the Institution, an Employer Owned by the Institution, or an Employer who Shares Ownership with the Institution	Total Graduates Employed in the Field
2016	0	48
2017	0	51

Student's Initials:	Date:	
Initial only after you have	had sufficient time to rea	ad and understand the information

#### <u>License Examination Pass Rates (includes data for the two calendar year prior to reporting)</u>

Calendar Year	Number of Graduates in Calendar Year	Number of Graduates Taking Exam	Number Who Passed First Available Exam	Number Who Failed First Available Exam	Pass Rate
2016	72	50	44	6	88%
2017	79	79	48	31	61%

Student's Initials:	Date:	

Initial only after you have had sufficient time to read and understand the information.

## Salary and Wage Information (includes data for the two calendar years prior to reporting)

Calendar Year	Graduates Available for Employment	Graduates Employed in Field	\$20,001 - \$25,000	\$35,001 - \$40,000	\$40,001 - \$45,000	\$45,001 - \$50,000	No Salary Information Reported
2016	64	48	0	3	0	38	7
2017	69	51	0	1	1	41	8

A list of sources used to substantiate salary disclosures is available from the school. This information can be obtained upon request from the Career Services Department or Campus Director.

Student's Initials:	Date:	

Initial only after you have had sufficient time to read and understand the information.



**School Official** 

## **Cost of Education Program**

Total charges for the program for students completing on-time in 2017:	\$35,965.00.	Additional	charges i	may
be incurred if the program is not completed on-time.				

St	udent's Initials:	Date:	<del></del>	
In	itial only after you have	e had sufficient time to re	ead and understand the info	rmation.
		<u>Federal Stu</u>	udent Loan Debt	
(	Most recent three year cohort default rate, as eported by the United State Department of Education <sup>1</sup>	The percentage of enrolled students in 2017 receiving federal student loans to pay for this program	The average amount of federal student loan debt of 2017 graduates who took out federal student loans at this institution	The percentage of graduates in 2017 with federal student loans as calculated by the institution
	7.3%	80%	\$15,468	89%
(C th	DR). It shows the perce eir federal student loan	ntage of this school's studes within three years of wh	r federal student loans is call dents who were more than 2 nen the first payment was du the OPEID of this institution.	70 days (9 months) behind
(C th re Th	DR). It shows the perce eir federal student loan ported by the U.S. Depants fact sheet is filed withour may have relating to the percentage of the percentage to the percentag	ntage of this school's stud s within three years of wh artment of Education for t In the Bureau for Private P	dents who were more than 2 nen the first payment was du the OPEID of this institution. Postsecondary Education. Re ent rates, starting salaries, o	70 days (9 months) behind e. This is the most recent (
(C th re Th yo th Any (instit	DR). It shows the perce eir federal student loan ported by the U.S. Departies fact sheet is filed with may have relating to distant sheet contains the questions a student may tution may be directed to	ntage of this school's studes within three years of what the Bureau for Private Pacompletion rates, placeme information as calculated have regarding this fact to the Bureau for Private I	dents who were more than 2 nen the first payment was du the OPEID of this institution. Postsecondary Education. Re ent rates, starting salaries, o	70 days (9 months) behind recent (9 months) behind recent (9 most
(C th re Th yo th Any d instit 400,	DR). It shows the perce eir federal student loan ported by the U.S. Departies fact sheet is filed with may have relating to distant sheet contains the questions a student may tution may be directed to	ntage of this school's studes within three years of what the Bureau for Private Pacompletion rates, placeme information as calculated have regarding this fact to the Bureau for Private I	dents who were more than 2 nen the first payment was duthe OPEID of this institution. Postsecondary Education. Reent rates, starting salaries, or ed pursuant to state law.  Sheet that have not been sate Postsecondary Education at 2	70 days (9 months) behind recent (9 months) behind recent (9 most

Date

Main Campus: 21615 Hesperian Blvd. Suite A Hayward, CA 94541

- "Number of Students Who Began the Program" means the number of students who began a program
  who were scheduled to complete the program within 100% of the published program length within the
  reporting calendar year and excludes all students who cancelled during the cancellation period.
- "Students Available for Graduation" is the number of students who began the program minus the number of students who have died, been incarcerated, or been called to active military duty.
- "Number of On-time Graduates" is the number of students who completed the program within 100% of the published program length within the reporting calendar year.
- "On-time Completion Rate" is the number of on-time graduates divided by the number of students available for graduation.
- "150% Graduates" is the number of students who completed the program within 150% of the program length (includes on-time graduates).
- "150% Completion Rate" is the number of students who completed the program in the reported calendar year within 150% of the published program length, including on-time graduates, divided by the number of students available for graduation.
- "Graduates Available for Employment" means the number of graduates minus the number of graduates unavailable for employment.
- "Graduates Unavailable for Employment" means the graduates who, after graduation, die, become
  incarcerated, are called to active military duty, are international students that leave the United States or
  do not have a visa allowing employment in the United States, or are continuing their education in an
  accredited or bureau-approved postsecondary institution.
- "Graduates Employed in the Field" means graduates who beginning within six months after a student
  completes the applicable educational program are gainfully employed, whose employment has been
  reported, and for whom the institution has documented verification of employment. For occupations for
  which the state requires passing an examination, the six months period begins after the announcement of
  the examination results for the first examination available after a student completes an applicable
  educational program.
- "Placement Rate Employed in the Field" is calculated by dividing the number of graduates gainfully employed in the field by the number of graduates available for employment.
- "Number of Graduates Taking Exam" is the number of graduates who took the first available exam in the reported calendar year.
- "First Available Exam Date" is the date for the first available exam after a student completed a program.
- "Passage Rate" is calculated by dividing the number of graduates who passed the exam by the number of graduates who took the reported licensing exam.
- "Number Who Passed First Available Exam" is the number of graduates who took and passed the first available licensing exam after completing the program.
- "Salary" is as reported by graduate or graduate's employer.
- "No Salary Information Reported" is the number of graduates for whom, after making reasonable attempts, the school was not able to obtain salary information.



- 1. The student has the right to cancel and obtain a refund of charges paid through attendance at the first class session, or the seventh (7th) day after enrollment, whichever is later.
- 2. Student must exercise the right to cancel by the seventh (7th) calendar day after the scheduled program start date.
- 3. Students may withdraw from the School at any time after the cancellation period and receive a pro rata refund if they have completed 60 percent or less of the scheduled days in their program's current payment period through the last day of attendance. The refund will be less a registration or administration fee not to exceed \$150.00. If a Student has completed more than 60 percent of the period of attendance for which the Student was charged, the tuition is considered earned and the Student will not receive a refund.
- 4. Cancellation shall occur when the student provides notice of cancellation at the address of their respective campus. This can be communicated by mail, email or hand delivery.
- 5. The notice of cancellation, if sent by mail, is effective when deposited in the mail properly addressed with proper postage.
- 6. A cancellation notice need not take any particular form and, however expressed, it is effective if it shows that the student no longer wishes to be bound by the Enrollment Agreement.
- 7. If an enrollment is cancelled, the school will refund the student any moneys/he paid, less a registration / administration fee not to exceed \$150.00, and less deductions for equipment not returned in good condition, within 45 days after the notice of cancellation is received.
- 8. Registration Fee is Non Refundable if cancellation request is received more than 3 calendar days after signing the enrollment agreement.



#### **School Performance Fact Sheet** Calendar Years 2016 & 2017

**Educational Program:** Vocational Nursing Prerequisite Course **Program Length:** 1 month

#### **On-Time Completion Rates (Graduation Rates)**

*Includes data for the two calendar years prior to reporting.* 

Calendar Year	Number of Students Who Began the Program	Students Available for Graduation	Number of On- Time Graduates	On-Time Completion Rate
2016	111	111	91	82%
2017	115	115	95	83%

Student's Initials:	Date:	

Initial only after you have had sufficient time to read and understand the information.

#### Job Placement Rates (includes data for the two calendar years prior to reporting)

Calendar Year	Number of Students Who Began the Program	Number of Graduates	Graduates Available for Employment	Graduates Employed in the Field	Placement Rate % Employed in the Field
2016	111	91	91	0	0
2017	115	95	95	0	0

The following information is available upon request from the Career Services Department or Campus Director: a list of the employment positions determined to be within this program's field of study, and used to calculate job placement rates. Note that as an avocational course required for admission to the Vocational Nursing program, this course does not lead to employment.

## Gainfully Employed Categories (includes data for the two calendar years prior to reporting)

#### Part-Time vs. Full-Time Employment

Calendar Year	Graduate Employed in the Field 20-29 Hours Per Week	Graduates Employed in the Field at Least 30 Hours Per Week	Total Graduates Employed in the Field
2016	0	0	0
2017	0	0	0

Calendar Year	Graduates Employed in the Field in a Single Position	Graduates Employed in the Field in Concurrent Aggregated Positions	Total Graduates Employed in the Field
2016	0	0	0
2017	0	0	0



Calendar	Graduates Employed who are Self Employed	Total Graduates Employed in the
Year	or Working Freelance	Field
2016	0	0
2017	0	0

## **Institution Employment**

Calendar Year	Graduates Employed in the Field who are Employed by the Institution, an Employer Owned by the Institution, or an Employer who Shares Ownership with the Institution	Total Graduates Employed in the Field
2016	0	0
2017	0	0

Student's Initials:	Date:
Initial only after you have had suffic	cient time to read and understand the information

#### License Examination Pass Rates (includes data for the two calendar year prior to reporting)

Calendar Year	Number of Graduates in Calendar Year	Number of Graduates Taking Exam	Number Who Passed First Available Exam	Number Who Failed First Available Exam	Pass Rate
2016	**	**	**	**	**
2017	**	**	**	**	**

<sup>\*\*</sup>This program does not lead to employment requiring licensure.

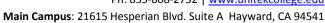
Student's Initials:	Date:
Initial only after you have had suff	icient time to read and understand the information.

## Salary and Wage Information (includes data for the two calendar years prior to reporting)

Calendar Year	Graduates Available for Employment	Graduates Employed in Field	\$20,001 - \$35,000	\$35,001 - \$40,000	\$40,001 - \$45,000	\$45,001 - \$50,000	No Salary Information Reported
2016	91	0	0	0	0	0	0
2017	95	0	0	0	0	0	0

A list of sources used to substantiate salary disclosures is available from the school. This information can be obtained upon request from the Career Services Department or Campus Director.

Student's Initials:	Date:
Initial only after you have had suffic	rient time to read and understand the informati





#### **Cost of Education Program**

Total charges for the progincurred if the program is		ting on-time in 2017: \$3,150	0.00. Additional charges ।	may be		
Student's Initials:	Date:					
Initial only after you have	e had sufficient time to re	ead and understand the info	rmation.			
	Federal Student Loan Debt					
Most recent three year cohort default rate, as reported by the United State Department of Education <sup>1</sup>	The percentage of enrolled students in 2017 receiving federal student loans to pay for this program	The average amount of federal student loan debt of 2017 graduates who took out federal student loans at this institution	The percentage of graduates in 2017 with federal student loans as calculated by the institution			
7.3%	0%	\$15,468	89%			
<sup>1</sup> The percentage of students who defaulted on their federal student loans is called the Cohort Default Rate (CDR). It shows the percentage of this school's students who were more than 270 days (9 months) behind on their federal student loans within three years of when the first payment was due. This is the most recent CDR reported by the U.S. Department of Education for the OPEID of this institution.  This fact sheet is filed with the Bureau for Private Postsecondary Education. Regardless of any information						
		Postsecondary Education. Re ent rates, starting salaries, o	= -			

Any questions a student may have regarding this fact sheet that have not been satisfactorily answered by the institution may be directed to the Bureau for Private Postsecondary Education at 2535 Capitol Oaks Drive, Suite 400, Sacramento, CA 95833, www.bppe.ca.gov, toll-free phone number (888) 370-7589 or fax (916) 263-1897.

Student Name – Print	_	
 Student Signature	Date	
School Official	 Date	

this fact sheet contains the information as calculated pursuant to state law.



- "Number of Students Who Began the Program" means the number of students who began a program
  who were scheduled to complete the program within 100% of the published program length within the
  reporting calendar year and excludes all students who cancelled during the cancellation period.
- "Students Available for Graduation" is the number of students who began the program minus the number of students who have died, been incarcerated, or been called to active military duty.
- "Number of On-time Graduates" is the number of students who completed the program within 100% of the published program length within the reporting calendar year.
- "On-time Completion Rate" is the number of on-time graduates divided by the number of students available for graduation.
- "150% Graduates" is the number of students who completed the program within 150% of the program length (includes on-time graduates).
- "150% Completion Rate" is the number of students who completed the program in the reported calendar year within 150% of the published program length, including on-time graduates, divided by the number of students available for graduation.
- "Graduates Available for Employment" means the number of graduates minus the number of graduates unavailable for employment.
- "Graduates Unavailable for Employment" means the graduates who, after graduation, die, become
  incarcerated, are called to active military duty, are international students that leave the United States or
  do not have a visa allowing employment in the United States, or are continuing their education in an
  accredited or bureau-approved postsecondary institution.
- "Graduates Employed in the Field" means graduates who beginning within six months after a student
  completes the applicable educational program are gainfully employed, whose employment has been
  reported, and for whom the institution has documented verification of employment. For occupations for
  which the state requires passing an examination, the six months period begins after the announcement of
  the examination results for the first examination available after a student completes an applicable
  educational program.
- "Placement Rate Employed in the Field" is calculated by dividing the number of graduates gainfully employed in the field by the number of graduates available for employment.
- "Number of Graduates Taking Exam" is the number of graduates who took the first available exam in the reported calendar year.
- "First Available Exam Date" is the date for the first available exam after a student completed a program.
- "Passage Rate" is calculated by dividing the number of graduates who passed the exam by the number of graduates who took the reported licensing exam.
- "Number Who Passed First Available Exam" is the number of graduates who took and passed the first available licensing exam after completing the program.
- "Salary" is as reported by graduate or graduate's employer.
- "No Salary Information Reported" is the number of graduates for whom, after making reasonable attempts, the school was not able to obtain salary information.



- 1. The student has the right to cancel and obtain a refund of charges paid through attendance at the first class session, or the seventh (7th) day after enrollment, whichever is later.
- 2. Student must exercise the right to cancel by the seventh (7th) calendar day after the scheduled program start date.
- 3. Students may withdraw from the School at any time after the cancellation period and receive a pro rata refund if they have completed 60 percent or less of the scheduled days in their program's current payment period through the last day of attendance. The refund will be less a registration or administration fee not to exceed \$150.00. If a Student has completed more than 60 percent of the period of attendance for which the Student was charged, the tuition is considered earned and the Student will not receive a refund.
- 4. Cancellation shall occur when the student provides notice of cancellation at the address of their respective campus. This can be communicated by mail, email or hand delivery.
- 5. The notice of cancellation, if sent by mail, is effective when deposited in the mail properly addressed with proper postage.
- 6. A cancellation notice need not take any particular form and, however expressed, it is effective if it shows that the student no longer wishes to be bound by the Enrollment Agreement.
- 7. If an enrollment is cancelled, the school will refund the student any moneys/he paid, less a registration / administration fee not to exceed \$150.00, and less deductions for equipment not returned in good condition, within 45 days after the notice of cancellation is received.
- 8. Registration Fee is Non Refundable if cancellation request is received more than 3 calendar days after signing the enrollment agreement.



## School Performance Fact Sheet Calendar Years 2016 & 2017

**Educational Program:** Medical Assisting **Program Length:** 9 months

#### **On-Time Completion Rates (Graduation Rates)**

Includes data for the two calendar years prior to reporting.

Calendar Year	Number of Students Who Began the Program	Students Available for Graduation	Number of On- Time Graduates	On-Time Completion Rate
2016	36	36	25	69%
2017	35	35	27	77%

Student's Initials:	Date:	

Initial only after you have had sufficient time to read and understand the information.

#### Job Placement Rates (includes data for the two calendar years prior to reporting)

Calendar Year	Number of Students Who Began the Program	Number of Graduates	Graduates Available for Employment	Graduates Employed in the Field	Placement Rate % Employed in the Field
2016	36	29	22	13	59%
2017	35	27	26	14	54%

The following information is available upon request from the Career Services Department or Campus Director: a list of the employment positions determined to be within this program's field of study, and used to calculate job placement rates.

## Gainfully Employed Categories (includes data for the two calendar years prior to reporting)

#### Part-Time vs. Full-Time Employment

Calendar Year	Graduate Employed in the Field 20-29 Hours Per Week	Graduates Employed in the Field at Least 30 Hours Per Week	Total Graduates Employed in the Field
2016	0	13	13
2017	1	14	15

Calendar Year	Graduates Employed in the Field in a Single Position	Graduates Employed in the Field in Concurrent Aggregated Positions	Total Graduates Employed in the Field
2016	13	0	13
2017	15	0	15



Calendar	Graduates Employed who are Self Employed	Total Graduates Employed in the
Year	or Working Freelance	Field
2016	0	13
2017	0	15

## **Institution Employment**

Calendar	Graduates Employed in the Field who are Employed by the	Total Graduates
Year	Institution, an Employer Owned by the Institution, or an	Employed in the
	Employer who Shares Ownership with the Institution	Field
2016	0	13
2017	0	15

<u>.ense Ex</u>	amination Pass R	ates (includes d	<u>iata jor tne two</u>	<u>calendar year p</u>	rior to repo
Calendar Year	Number of Graduates in Calendar Year	Number of Graduates Taking Exam	Number Who Passed First Available Exam	Number Who Failed First Available Exam	Pass Rate
2016	**	**	**	**	**
2017	**	**	**	**	**
*This prog	ram does not lead to	employment requ	uiring licensure.		

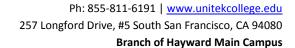
## Salary and Wage Information (includes data for the two calendar years prior to reporting)

Calendar Year	Graduates Available for Employment	Graduates Employed in Field	\$20,001 - \$35,000	\$35,001 - \$40,000	\$40,001 - \$45,000	\$45,001 - \$50,000	No Salary Information Reported
2016	22	13	8	4	0	0	1
2017	26	14	8	6	0	0	0

A list of sources used to substantiate salary disclosures is available from the school. This information can be obtained upon request from the Career Services Department or Campus Director.

Student's Initials:	Date:	
---------------------	-------	--

Initial only after you have had sufficient time to read and understand the information.





## **Cost of Education Program**

Total charges for the program for students completing on-tim	e in 2017:	\$15,915.00.	Additional	charges may
be incurred if the program is not completed on-time.				

	Date:		
Initial only after you hav	e had sufficient time to re	ead and understand the info	rmation.
	Federal St	udent Loan Debt	
Most recent three year cohort default rate, as reported by the United State Department of Education <sup>1</sup>	enrolled students in	The average amount of federal student loan debt of 2017 graduates who took out federal student loans at this institution	The percentage of graduates in 2017 with federal student loans as calculated by the institution
7.3%	86%	\$14,855	85%
This fact sheet is filed wit	th the Bureau for Private F	the OPEID of this institution.  Postsecondary Education. Re	gardless of any informatio
you may have relating to this fact sheet contains th Any questions a student ma nstitution may be directed	completion rates, placem he information as calculate by have regarding this fact to the Bureau for Private	Postsecondary Education. Re ent rates, starting salaries, o	r license exam passage rat isfactorily answered by th 2535 Capitol Oaks Drive, Su
you may have relating to this fact sheet contains th Any questions a student ma nstitution may be directed	completion rates, placem he information as calculate by have regarding this fact to the Bureau for Private	Postsecondary Education. Re ent rates, starting salaries, or ed pursuant to state law.  sheet that have not been sat Postsecondary Education at 2	r license exam passage rat isfactorily answered by th 2535 Capitol Oaks Drive, Su
you may have relating to this fact sheet contains the Any questions a student ma nstitution may be directed 100, Sacramento, CA 95833	completion rates, placem he information as calculate by have regarding this fact to the Bureau for Private	Postsecondary Education. Re ent rates, starting salaries, or ed pursuant to state law.  sheet that have not been sat Postsecondary Education at 2	r license exam passage rat isfactorily answered by th 2535 Capitol Oaks Drive, Su



- "Number of Students Who Began the Program" means the number of students who began a program who were scheduled to complete the program within 100% of the published program length within the reporting calendar year and excludes all students who cancelled during the cancellation period.
- "Students Available for Graduation" is the number of students who began the program minus the number of students who have died, been incarcerated, or been called to active military duty.
- "Number of On-time Graduates" is the number of students who completed the program within 100% of the published program length within the reporting calendar year.
- "On-time Completion Rate" is the number of on-time graduates divided by the number of students available for graduation.
- "150% Graduates" is the number of students who completed the program within 150% of the program length (includes on-time graduates).
- "150% Completion Rate" is the number of students who completed the program in the reported calendar
  year within 150% of the published program length, including on-time graduates, divided by the number of
  students available for graduation.
- "Graduates Available for Employment" means the number of graduates minus the number of graduates unavailable for employment.
- "Graduates Unavailable for Employment" means the graduates who, after graduation, die, become
  incarcerated, are called to active military duty, are international students that leave the United States or
  do not have a visa allowing employment in the United States, or are continuing their education in an
  accredited or bureau-approved postsecondary institution.
- "Graduates Employed in the Field" means graduates who beginning within six months after a student
  completes the applicable educational program are gainfully employed, whose employment has been
  reported, and for whom the institution has documented verification of employment. For occupations for
  which the state requires passing an examination, the six months period begins after the announcement of
  the examination results for the first examination available after a student completes an applicable
  educational program.
- "Placement Rate Employed in the Field" is calculated by dividing the number of graduates gainfully employed in the field by the number of graduates available for employment.
- "Number of Graduates Taking Exam" is the number of graduates who took the first available exam in the reported calendar year.
- "First Available Exam Date" is the date for the first available exam after a student completed a program.
- "Passage Rate" is calculated by dividing the number of graduates who passed the exam by the number of graduates who took the reported licensing exam.
- "Number Who Passed First Available Exam" is the number of graduates who took and passed the first available licensing exam after completing the program.
- "Salary" is as reported by graduate or graduate's employer.
- "No Salary Information Reported" is the number of graduates for whom, after making reasonable attempts, the school was not able to obtain salary information.



- 1. The student has the right to cancel and obtain a refund of charges paid through attendance at the first class session, or the seventh (7th) day after enrollment, whichever is later.
- 2. Student must exercise the right to cancel by the seventh (7th) calendar day after the scheduled program start date.
- 3. Students may withdraw from the School at any time after the cancellation period and receive a pro rata refund if they have completed 60 percent or less of the scheduled days in their program's current payment period through the last day of attendance. The refund will be less a registration or administration fee not to exceed \$150.00. If a Student has completed more than 60 percent of the period of attendance for which the Student was charged, the tuition is considered earned and the Student will not receive a refund.
- 4. Cancellation shall occur when the student provides notice of cancellation at the address of their respective campus. This can be communicated by mail, email or hand delivery.
- 5. The notice of cancellation, if sent by mail, is effective when deposited in the mail properly addressed with proper postage.
- 6. A cancellation notice need not take any particular form and, however expressed, it is effective if it shows that the student no longer wishes to be bound by the Enrollment Agreement.
- 7. If an enrollment is cancelled, the school will refund the student any moneys/he paid, less a registration / administration fee not to exceed \$150.00, and less deductions for equipment not returned in good condition, within 45 days after the notice of cancellation is received.
- 8. Registration Fee is Non Refundable if cancellation request is received more than 3 calendar days after signing the enrollment agreement.



## School Performance Fact Sheet Calendar Years 2016 & 2017

**Educational Program:** Vocational Nursing **Program Length:** 11 & 16 months

#### **On-Time Completion Rates (Graduation Rates)**

Includes data for the two calendar years prior to reporting.

Calendar Year	Number of Students Who Began the Program	Students Available for Graduation	Number of On- Time Graduates	On-Time Completion Rate
rear	who began the Program	ior Graduation	Time Graduates	Completion Rate
2016	94	94	75	80%
2017	64	64	45	70%

Student's initials	s: Da	te:	<del></del>	
Initial only after	you have had sufficient	time to read and	understand th	e information.

#### Job Placement Rates (includes data for the two calendar years prior to reporting)

Calendar Year	Number of Students Who Began the Program	Number of Graduates	Graduates Available for Employment	Graduates Employed in the Field	Placement Rate % Employed in the Field
2016	94	76	67	37	55%
2017	64	46	44	35	80%

The following information is available upon request from the Career Services Department or Campus Director: a list of the employment positions determined to be within this program's field of study, and used to calculate job placement rates.

## Gainfully Employed Categories (includes data for the two calendar years prior to reporting)

#### Part-Time vs. Full-Time Employment

Calendar Year	Graduate Employed in the Field 20-29 Hours Per Week	Graduates Employed in the Field at Least 30 Hours Per Week	Total Graduates Employed in the Field
2016	0	37	37
2017	0	11	35

Calendar Year	Graduates Employed in the Field in a Single Position	Graduates Employed in the Field in Concurrent Aggregated Positions	Total Graduates Employed in the Field
2016	37	0	37
2017	35	0	35



Calendar	Graduates Employed who are Self Employed	Total Graduates Employed in the
Year	or Working Freelance	Field
2016	0	37
2017	0	35

#### **Institution Employment**

Calendar Year	Graduates Employed in the Field who are Employed by the Institution, an Employer Owned by the Institution, or an Employer who Shares Ownership with the Institution	Total Graduates Employed in the Field
2016	0	37
2017	0	37

Student's Initials:	Date:	<del></del>
Initial only after you have	had sufficient time to r	ead and understand the information

#### License Examination Pass Rates (includes data for the two calendar year prior to reporting)

Calendar Year	Number of Graduates in Calendar Year	Number of Graduates Taking Exam	Number Who Passed First Available Exam	Number Who Failed First Available Exam	Pass Rate
2016	76	55	36	19	65%
2017	46	46	34	12	74%

Student's Initials:	Date:	

Initial only after you have had sufficient time to read and understand the information.

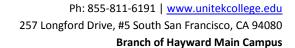
## Salary and Wage Information (includes data for the two calendar years prior to reporting)

Calendar Year	Graduates Available for Employment	Graduates Employed in Field	\$20,001 - \$25,000	\$35,001 - \$40,000	\$40,001 - \$45,000	\$45,001 - \$50,000	No Salary Information Reported
2016	67	37	0	1	2	23	9
2017	44	35	0	0	0	28	7

A list of sources used to substantiate salary disclosures is available from the school. This information can be obtained upon request from the Career Services Department or Campus Director.

Student's Initials: Date:	
---------------------------	--

Initial only after you have had sufficient time to read and understand the information.





## **Cost of Education Program**

Total charges for the program for students completing on-time	n <b>2017</b> : \$35,9	65.00. Addition	al charges may
be incurred if the program is not completed on-time.			

	Student's Initials:	Date:		
	Initial only after you have	e had sufficient time to re	ead and understand the info	rmation.
		<u>Federal Stu</u>	udent Loan Debt	
	Most recent three year cohort default rate, as reported by the United State Department of Education <sup>1</sup>	The percentage of enrolled students in 2017 receiving federal student loans to pay for this program	The average amount of federal student loan debt of 2017 graduates who took out federal student loans at this institution	The percentage of graduates in 2017 with federal student loans as calculated by the institution
	7.3%	89%	\$14,855	85%
			the OPEID of this institution.	e. This is the most recent (
An ins	This fact sheet is filed with you may have relating to this fact sheet contains the y questions a student may the directed the structure of th	h the Bureau for Private F completion rates, placem e information as calculate y have regarding this fact to the Bureau for Private I	che OPEID of this institution.  Postsecondary Education. Re ent rates, starting salaries, o	gardless of any information r license exam passage rate isfactorily answered by the 2535 Capitol Oaks Drive, Sui
An ins 400	This fact sheet is filed with you may have relating to this fact sheet contains the y questions a student may the directed the structure of th	h the Bureau for Private F completion rates, placem e information as calculate y have regarding this fact to the Bureau for Private I	che OPEID of this institution.  Postsecondary Education. Re ent rates, starting salaries, o ed pursuant to state law.  Sheet that have not been sat Postsecondary Education at 2	gardless of any information r license exam passage rate isfactorily answered by the 2535 Capitol Oaks Drive, Sui
An ins 400	This fact sheet is filed with you may have relating to this fact sheet contains the y questions a student may titution may be directed to, Sacramento, CA 95833,	h the Bureau for Private F completion rates, placem e information as calculate y have regarding this fact to the Bureau for Private I	che OPEID of this institution.  Postsecondary Education. Re ent rates, starting salaries, o ed pursuant to state law.  Sheet that have not been sat Postsecondary Education at 2	gardless of any information r license exam passage rate isfactorily answered by the 2535 Capitol Oaks Drive, Sui



- "Number of Students Who Began the Program" means the number of students who began a program
  who were scheduled to complete the program within 100% of the published program length within the
  reporting calendar year and excludes all students who cancelled during the cancellation period.
- "Students Available for Graduation" is the number of students who began the program minus the number of students who have died, been incarcerated, or been called to active military duty.
- "Number of On-time Graduates" is the number of students who completed the program within 100% of the published program length within the reporting calendar year.
- "On-time Completion Rate" is the number of on-time graduates divided by the number of students available for graduation.
- "150% Graduates" is the number of students who completed the program within 150% of the program length (includes on-time graduates).
- "150% Completion Rate" is the number of students who completed the program in the reported calendar year within 150% of the published program length, including on-time graduates, divided by the number of students available for graduation.
- "Graduates Available for Employment" means the number of graduates minus the number of graduates unavailable for employment.
- "Graduates Unavailable for Employment" means the graduates who, after graduation, die, become
  incarcerated, are called to active military duty, are international students that leave the United States or
  do not have a visa allowing employment in the United States, or are continuing their education in an
  accredited or bureau-approved postsecondary institution.
- "Graduates Employed in the Field" means graduates who beginning within six months after a student
  completes the applicable educational program are gainfully employed, whose employment has been
  reported, and for whom the institution has documented verification of employment. For occupations for
  which the state requires passing an examination, the six months period begins after the announcement of
  the examination results for the first examination available after a student completes an applicable
  educational program.
- "Placement Rate Employed in the Field" is calculated by dividing the number of graduates gainfully employed in the field by the number of graduates available for employment.
- "Number of Graduates Taking Exam" is the number of graduates who took the first available exam in the reported calendar year.
- "First Available Exam Date" is the date for the first available exam after a student completed a program.
- "Passage Rate" is calculated by dividing the number of graduates who passed the exam by the number of graduates who took the reported licensing exam.
- "Number Who Passed First Available Exam" is the number of graduates who took and passed the first available licensing exam after completing the program.
- "Salary" is as reported by graduate or graduate's employer.
- "No Salary Information Reported" is the number of graduates for whom, after making reasonable attempts, the school was not able to obtain salary information.



- 1. The student has the right to cancel and obtain a refund of charges paid through attendance at the first class session, or the seventh (7th) day after enrollment, whichever is later.
- 2. Student must exercise the right to cancel by the seventh (7th) calendar day after the scheduled program start date.
- 3. Students may withdraw from the School at any time after the cancellation period and receive a pro rata refund if they have completed 60 percent or less of the scheduled days in their program's current payment period through the last day of attendance. The refund will be less a registration or administration fee not to exceed \$150.00. If a Student has completed more than 60 percent of the period of attendance for which the Student was charged, the tuition is considered earned and the Student will not receive a refund.
- 4. Cancellation shall occur when the student provides notice of cancellation at the address of their respective campus. This can be communicated by mail, email or hand delivery.
- 5. The notice of cancellation, if sent by mail, is effective when deposited in the mail properly addressed with proper postage.
- 6. A cancellation notice need not take any particular form and, however expressed, it is effective if it shows that the student no longer wishes to be bound by the Enrollment Agreement.
- 7. If an enrollment is cancelled, the school will refund the student any moneys/he paid, less a registration / administration fee not to exceed \$150.00, and less deductions for equipment not returned in good condition, within 45 days after the notice of cancellation is received.
- 8. Registration Fee is Non Refundable if cancellation request is received more than 3 calendar days after signing the enrollment agreement.



## School Performance Fact Sheet Calendar Years 2016 & 2017

Educational Program: Vocational Nursing Prerequisite Course Program Length: 1 month

#### **On-Time Completion Rates (Graduation Rates)**

Includes data for the two calendar years prior to reporting.

Calendar Year	Number of Students Who Began the Program	Students Available for Graduation	Number of On- Time Graduates	On-Time Completion Rate
2016	93	93	81	87%
2017	94	94	86	91%

Student's Initials:	Date	:

Initial only after you have had sufficient time to read and understand the information.

#### Job Placement Rates (includes data for the two calendar years prior to reporting)

Calendar Year	Number of Students Who Began the Program	Number of Graduates	Graduates Available for Employment	Graduates Employed in the Field	Placement Rate % Employed in the Field
2016	93	81	81	0	0
2017	94	86	86	0	0

The following information is available upon request from the Career Services Department or Campus Director: a list of the employment positions determined to be within this program's field of study, and used to calculate job placement rates. Note that as an avocational course required for admission to the Vocational Nursing program, this course does not lead to employment.

# Gainfully Employed Categories (includes data for the two calendar years prior to reporting) Part-Time vs. Full-Time Employment

Calendar Year	Graduate Employed in the Field 20-29 Hours Per Week	Graduates Employed in the Field at Least 30 Hours Per Week	Total Graduates Employed in the Field
Teal	rielu 20-23 nouis Pei Week	at Least 30 Hours Per Week	Employed in the Field
2016	0	0	0
2017	0	0	0

Calendar Year	Graduates Employed in the Field in a Single Position	Graduates Employed in the Field in Concurrent Aggregated Positions	Total Graduates Employed in the Field
2016	0	0	0
2017	0	0	0



Calendar	Graduates Employed who are Self Employed	Total Graduates Employed in the
Year	or Working Freelance	Field
2016	0	0
2017	0	0

#### **Institution Employment**

Calendar	Graduates Employed in the Field who are Employed by the	<b>Total Graduates</b>
Year	Institution, an Employer Owned by the Institution, or an	Employed in the
	Employer who Shares Ownership with the Institution	Field
2016	0	0
2017	0	0

Student's Initials:	Date:	
Initial only after you have had	sufficient time to	read and understand the information

#### License Examination Pass Rates (includes data for the two calendar year prior to reporting)

Calendar Year	Number of Graduates in Calendar Year	Number of Graduates Taking Exam	Number Who Passed First Available Exam	Number Who Failed First Available Exam	Pass Rate
2016	**	**	**	**	**
2017	**	**	**	**	**

<sup>\*\*</sup>This program does not lead to employment requiring licensure.

Student's Initials:	Date:		
Initial only after you have	had sufficient time to rea	d and understand the information.	

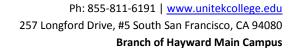
#### Salary and Wage Information (includes data for the two calendar years prior to reporting)

Calendar Year	Graduates Available for Employment	Graduates Employed in Field	\$20,001 - \$35,000	\$35,001 - \$40,000	\$40,001 - \$45,000	\$45,001 - \$50,000	No Salary Information Reported
2016	81	0	0	0	0	0	0
2017	86	0	0	0	0	0	0

A list of sources used to substantiate salary disclosures is available from the school. This information can be obtained upon request from the Career Services Department or Campus Director.

Student's Initials:	Date:	

Initial only after you have had sufficient time to read and understand the information.





## **Cost of Education Program**

Total charges for the program for students completing on-time in 2017: \$3,150.0	0. Additional charges may be
incurred if the program is not completed on-time.	

Student's Initials:	Date:	<del></del>	
Initial only after you have	had sufficient time to re	ead and understand the info	rmation.
	Federal Stu	ıdent Loan Debt	
Most recent three year cohort default rate, as reported by the United State Department of Education <sup>1</sup>	The percentage of enrolled students in 2017 receiving federal student loans to pay for this program	The average amount of federal student loan debt of 2017 graduates who took out federal student loans at this institution	The percentage of graduates in 2017 with federal student loans as calculated by the institution
7.3%	0%	\$14,855	85%
This fact sheet is filed with you may have relating to this fact sheet contains the Any questions a student mainstitution may be directed to	rtment of Education for to the Bureau for Private P completion rates, placeme e information as calculate y have regarding this fact to the Bureau for Private	he OPEID of this institution.  ostsecondary Education. Re ent rates, starting salaries, or ed pursuant to state law.  sheet that have not been sa Postsecondary Education at	r license exam passage rates,
Student Name – Print			
Student Signature		Date	
School Official		Date	



- "Number of Students Who Began the Program" means the number of students who began a program
  who were scheduled to complete the program within 100% of the published program length within the
  reporting calendar year and excludes all students who cancelled during the cancellation period.
- "Students Available for Graduation" is the number of students who began the program minus the number of students who have died, been incarcerated, or been called to active military duty.
- "Number of On-time Graduates" is the number of students who completed the program within 100% of the published program length within the reporting calendar year.
- "On-time Completion Rate" is the number of on-time graduates divided by the number of students available for graduation.
- "150% Graduates" is the number of students who completed the program within 150% of the program length (includes on-time graduates).
- "150% Completion Rate" is the number of students who completed the program in the reported calendar year within 150% of the published program length, including on-time graduates, divided by the number of students available for graduation.
- "Graduates Available for Employment" means the number of graduates minus the number of graduates unavailable for employment.
- "Graduates Unavailable for Employment" means the graduates who, after graduation, die, become
  incarcerated, are called to active military duty, are international students that leave the United States or
  do not have a visa allowing employment in the United States, or are continuing their education in an
  accredited or bureau-approved postsecondary institution.
- "Graduates Employed in the Field" means graduates who beginning within six months after a student
  completes the applicable educational program are gainfully employed, whose employment has been
  reported, and for whom the institution has documented verification of employment. For occupations for
  which the state requires passing an examination, the six months period begins after the announcement of
  the examination results for the first examination available after a student completes an applicable
  educational program.
- "Placement Rate Employed in the Field" is calculated by dividing the number of graduates gainfully employed in the field by the number of graduates available for employment.
- "Number of Graduates Taking Exam" is the number of graduates who took the first available exam in the reported calendar year.
- "First Available Exam Date" is the date for the first available exam after a student completed a program.
- "Passage Rate" is calculated by dividing the number of graduates who passed the exam by the number of graduates who took the reported licensing exam.
- "Number Who Passed First Available Exam" is the number of graduates who took and passed the first available licensing exam after completing the program.
- "Salary" is as reported by graduate or graduate's employer.
- "No Salary Information Reported" is the number of graduates for whom, after making reasonable attempts, the school was not able to obtain salary information.



- 1. The student has the right to cancel and obtain a refund of charges paid through attendance at the first class session, or the seventh (7th) day after enrollment, whichever is later.
- 2. Student must exercise the right to cancel by the seventh (7th) calendar day after the scheduled program start date.
- 3. Students may withdraw from the School at any time after the cancellation period and receive a pro rata refund if they have completed 60 percent or less of the scheduled days in their program's current payment period through the last day of attendance. The refund will be less a registration or administration fee not to exceed \$150.00. If a Student has completed more than 60 percent of the period of attendance for which the Student was charged, the tuition is considered earned and the Student will not receive a refund.
- 4. Cancellation shall occur when the student provides notice of cancellation at the address of their respective campus. This can be communicated by mail, email or hand delivery.
- 5. The notice of cancellation, if sent by mail, is effective when deposited in the mail properly addressed with proper postage.
- 6. A cancellation notice need not take any particular form and, however expressed, it is effective if it shows that the student no longer wishes to be bound by the Enrollment Agreement.
- 7. If an enrollment is cancelled, the school will refund the student any moneys/he paid, less a registration / administration fee not to exceed \$150.00, and less deductions for equipment not returned in good condition, within 45 days after the notice of cancellation is received.
- 8. Registration Fee is Non Refundable if cancellation request is received more than 3 calendar days after signing the enrollment agreement.