

www.cnicollege.edu

SCHOOL PERFORMANCE FACT SHEET CALENDAR YEARS 2017 & 2018

Associate of Science in Nursing - Degree 1790 Clock Hours, 80 Weeks

On-Time Completion Rates (Graduation Rates)

Includes data for the two calendar years prior to reporting.

Calendar Year	Number of Students Who Began the Program	Students Available for Graduation	Number of On-Time Graduates	On-Time Completion Rate
2017	140	140	58	41%
2018	130	130	98	75%

Student's Initials:	Date:		
Initial only after you	have had sufficient tir	me to read and understand t	the information.

Students Completing Within 150% of the Published Program Length

Calendar Year	Number of Students Who Began the	Students Available for Graduation	150% Graduates	150% Completion Rate
	Program			
2015	83	83	74	89%
2016	97	97	88	91%
2017	140	140	117	84%
2018	130	130	118	91%

Student's Initials:	_ Date:
Initial only after you have h	ad sufficient time to read and understand the information.

Job Placement Rates (includes data for the two calendar years prior to reporting)

Calendar Year	Number of Students Who Began the Program	Number of Graduates	Graduates Available for Employment	Graduates Employed in the Field	Placement Rate Employed in the Field
2017	140	117	116	85	73%
2018	130	118	117	84	72%

You may obtain from the institution a list of the employment positions determined to be in the field for which a student received education and training from the Career Service department or refer to the college website https://cnicollege.edu/



www.cnicollege.edu

Gainfully Employed Categories (includes data for the two calendar years prior to reporting)

Part-Time vs. Full-Time Employment

Calendar Year	Graduates Employed in the Field 20-29 Hours Per Week	Graduates Employed in the Field at Least 30 Hours Per Week	Total Graduates Employed in the Field
2017	1	84	85
2018	0	84	84

Single Position vs. Concurrent Aggregated Position

Calendar Year	Graduates Employed in the Field in a Single Position	Graduates Employed in the Field in Concurrent or Aggregated Positions	Total Graduates Employed in the Field
2017	85	0	85
2018	84	0	84

Self-Employed / Freelance Positions

Calendar Year	Graduates Employed who Are Self-Employed or Working Freelance	Total Graduates Employed in the Field
2017	0	85
2018	0	84

Institutional Employment

Calendar Year	Graduates Employed in the Field who are Employed by the Institution, an Employer Owned by the Institution, or an Employer who Shares Ownership with the Institution.	Total Graduates Employed in the Field
2017	0	85
2018	0	84

Student's Initials: _	Date:			
Initial only after yo	u have had sufficient ti	me to read and und	derstand the information	n.

License Examination Passage Rates (includes data for the two calendar years prior to reporting)

	Calendar Year	Number of Graduates in Calendar Year	Number of Graduates Taking Exam	Number Who Passed First Available Exam	Number Who Failed First Available Exam	Passage Rate
	2017	122	120	103	17	86%
Ī	2018	123	117	101	16	86%

Licensure examination passage data is not available from the state agency administering the examination. We are unable to collect data from 0 graduates

Student's	Initials:	Date:	

Initial only after you have had sufficient time to read and understand the information.



www.cnicollege.edu

Salary and Wage Information (includes data for the two calendar years prior to reporting)

Annual salary and wages reported for graduates employed in the field.

Calendar Year	Graduates Available for Employment	Graduates Employed In Field	\$1- \$5,000	\$5,001- \$10,000	\$10,001- \$15,000	\$15,001- \$20,000	\$20,001- \$25,000	\$25,001- \$30,000
2017	116	85	0	0	0	0	0	0
2018	117	84	0	0	0	0	0	1
Calendar Year	\$30,001- \$35,000	\$35,001- \$40,000	\$40,001- \$45,000	\$45,001- \$50,000	\$50,001- \$55,000	\$55,001- \$60,000	\$60,001- \$65,000	\$65,001- \$70,000
2017	4	3	2	1	1	4	13	11
2018	1	0	1	7	3	6	4	18
Calendar Year	\$70,001- \$75,000	\$75,001- \$80,000	\$80,001- \$85,000	\$85,001- \$90,000	\$90,001- \$95,000	\$95,001- \$100,000	Over \$100,000	No Salary Information Reported
2017	39	3	2	1	0	0	1	0
2018	22	11	4	1	1	0	4	0

A list of sources used to substantiate salary disclosures is available from the school. You may request this list from the Career Service department.

Student's Initials:	Date:
Initial only after you have h	and sufficient time to read and understand the information.
	Cost of Educational Program
	- Cottor Educational Frogram
Total charges for the program incurred if the program is not	n for students completing on-time in 2017: \$72,275.00. Additional charges may be completed on-time.
Total charges for the program incurred if the program is not	n for students completing on-time in 2018: \$74,275.00. Additional charges may be completed on-time.
Student's Initials:	Date:
Initial only after you have h	and sufficient time to read and understand the information.





www.cnicollege.edu

Federal Student Loan Debt

Calendar Year	Most recent three year cohort default rate, as reported by the United State Department of Education. 1	The percentage of enrolled students in 2017/2018 receiving federal student loans to pay for this program.	The percentage of graduates in 2017/2018 who took out federal student loans to pay for this program	The average amount of federal student loan debt of 2017/2018 graduates who took out federal student loans at this institution.
2017	5.00	94%	93%	\$21,209.64
2018	3.00	94%	96%	\$20,996.87

1The percentage of students who defaulted on their federal student loans is called the Cohort Default Rate (CDR). It shows the percentage of this school's students who were more than 270 days (9 months) behind on their federal student loans within three years of when the first payment was due. This is the most recent CDR reported by the U.S. Department of Education.

Student's Initials: Date: Initial only after you have had sufficient time to read and understand the information.						
information you may have relating to com	Private Postsecondary Education. Regardless of any apletion rates, placement rates, starting salaries, or license ains the information as calculated pursuant to state law.					
by the institution may be directed to the E	ding this fact sheet that have not been satisfactorily answered Bureau for Private Postsecondary Education at 2535 Capitol 95833, www.bppe.ca.gov, toll-free telephone number (888)					
Student Name – Print						
Student Signature	Date					
School Official	Date					

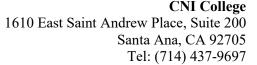
CNI College

CNI COLLEGE™

1610 East Saint Andrew Place, Suite 200 Santa Ana, CA 92705 Tel: (714) 437-9697 www.cnicollege.edu

Definitions

- "Number of Students Who Began the Program" means the number of students who began a program who were scheduled to complete the program within 100% of the published program length within the reporting calendar year and excludes all students who cancelled during the cancellation period.
- "Students Available for Graduation" is the number of students who began the program minus the number of students who have died, been incarcerated, or been called to active military duty.
- "Number of On-time Graduates" is the number of students who completed the program within 100% of the published program length within the reporting calendar year.
- "On-time Completion Rate" is the number of on-time graduates divided by the number of students available for graduation.
- "150% Graduates" is the number of students who completed the program within 150% of the program length (includes on-time graduates).
- "150% Completion Rate" is the number of students who completed the program in the reported calendar year within 150% of the published program length, including on-time graduates, divided by the number of students available for graduation.
- "Graduates Available for Employment" means the number of graduates minus the number of graduates unavailable for employment.
- "Graduates Unavailable for Employment" means the graduates who, after graduation, die, become incarcerated, are called to active military duty, are international students that leave the United States or do not have a visa allowing employment in the United States, or are continuing their education in an accredited or bureau-approved postsecondary institution.
- "Graduates Employed in the Field" means graduates who beginning within six months after a student completes the applicable educational program are gainfully employed, whose employment has been reported, and for whom the institution has documented verification of employment. For occupations for which the state requires passing an examination, the six months period begins after the announcement of the examination results for the first examination available after a student completes an applicable educational program.
- "Placement Rate Employed in the Field" is calculated by dividing the number of graduates gainfully employed in the field by the number of graduates available for employment.
- "Number of Graduates Taking Exam" is the number of graduates who took the first available exam in the reported calendar year.
- "First Available Exam Date" is the date for the first available exam after a student completed a program.
- "Passage Rate" is calculated by dividing the number of graduates who passed the exam by the number of graduates who took the reported licensing exam.
- "Number Who Passed First Available Exam" is the number of graduates who took and passed the first available licensing exam after completing the program.
- "Salary" is as reported by graduate or graduate's employer.
- "No Salary Information Reported" is the number of graduates for whom, after making reasonable attempts, the school was not able to obtain salary information.



www.cnicollege.edu



STUDENT'S RIGHT TO CANCEL

STUDENT'S RIGHT TO CANCEL: The student has the right to cancel the enrollment agreement and obtain a refund of charges paid through attendance at the first class session (first day of classes), or the seventh day after enrollment (seven days from the date when enrollment agreement was signed), whichever is later. The notice of cancellation shall be in writing and submitted directly to the Financial Aid Office, a withdrawal may be initiated by the student's written notice or by the institution due to student's academics or conduct, including, but not necessarily limited to, a student's lack of attendance. Refund Policy: After the cancellation period, the institution provides a pro rata refund of **ALL** funds paid for tuition charges to students who have completed 60 percent or less of the period of attendance. Once more than 60 percent of the enrollment period in the entire course has elapsed (including absences), there will be no refund to the student. If the student has received federal student financial aid funds, the student is entitled to a refund of monies not paid from federal student financial aid program funds. A registration fee of \$ 75 is a non-refundable item. Equipment, books, supplies, tools, uniforms, kits and any other items issued and received by the student would not be returnable. **Once received** by the student it will belong to the student and will represent a liability to the student. If you cancel the agreement, the school will refund any money that you paid, less any deduction for registration fee and equipment received. If you withdraw from school after the cancellation period, the refund policy described above will apply. If the amount that you have paid is more than the amount that you owe for the time you attended, then a refund will be made within 45 days of the official withdrawal date. If the amount that you owe is more than the amount that you have already paid, then you will have to arrange with the institution to pay that balance. Official withdrawal date is on the student's notification or school's determination.



1610 East Saint Andrew Place, Suite 200 Santa Ana, CA 92705 Tel: (714) 437-9697 www.cnicollege.edu

SCHOOL PERFORMANCE FACT SHEET CALENDAR YEARS 2017 & 2018

Medical Assisting - Diploma 900 Clock Hours, 43 Weeks

On-Time Completion Rates (Graduation Rates)

Includes data for the two calendar years prior to reporting.

Calendar Year	Number of Students Who Began the Program	Students Available for Graduation	Number of On-Time Graduates	On-Time Completion Rate
2017	23	23	14	61%
2018	17	17	15	88%

Student's Initials: _	Date:			
Initial only after yo	u have had sufficient time	e to read and u	ınderstand the informa	ation.

Students Completing Within 150% of the Published Program Length

Calendar Year	Number of Students Who Began the Program	Students Available for Graduation	150% Graduates	150% Completion Rate
2017	23	23	16	70%
2018	17	17	17	100%

Student's Initials:	Date:
Initial only after you have h	ad sufficient time to read and understand the information.

Job Placement Rates (includes data for the two calendar years prior to reporting)

	Calendar Year	Number of Students Who Began the Program	Number of Graduates	Graduates Available for Employment	Graduates Employed in the Field	Placement Rate Employed in the Field
		Trogram			rieiu	
ŀ	2017	23	16	15	11	73%

You may obtain from the institution a list of the employment positions determined to be in the field for which a student received education and training from the Career Service department or refer to the college website https://cnicollege.edu/



1610 East Saint Andrew Place, Suite 200 Santa Ana, CA 92705

Tel: (714) 437-9697 www.cnicollege.edu

Gainfully Employed Categories (includes data for the two calendar years prior to reporting)

Part-Time vs. Full-Time Employment

Calendar Year	Graduates Employed in the Field 20-29 Hours Per Week	Graduates Employed in the Field at Least 30 Hours Per Week	Total Graduates Employed in the Field
2017	0	11	11
2018	0	12	12

Single Position vs. Concurrent Aggregated Position

Calendar Year	Graduates Employed in the Field in a Single Position	Graduates Employed in the Field in Concurrent or Aggregated Positions	Total Graduates Employed in the Field
2017	11	0	11
2018	12	0	12

Self-Employed / Freelance Positions

Calendar Year	Graduates Employed who Are Self-Employed or Working Freelance	Total Graduates Employed in the Field
2017	0	11
2018	0	12

Institutional Employment

Calendar Year	Graduates Employed in the Field who are Employed by the Institution, an Employer Owned by the Institution, or an Employer who Shares Ownership with the Institution.	Total Graduates Employed in the Field
2017	0	11
2018	0	12

Student's Initials:	Date:		
Initial only after you	ı have had sufficient tim	e to read and under	stand the information.

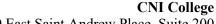
License Examination Passage Rates (includes data for the two calendar years prior to reporting)

Calendar Year	Number of Graduates in Calendar Year	Number of Graduates Taking Exam	Number Who Passed First Available Exam	Number Who Failed First Available Exam	Passage Rate
2017			N/A		
2018			N/A		

Licensure examination passage data is not available from the state agency administering the examination. We are unable to collect data from 0 graduates.

Student's Initials: Date:

Initial only after you have had sufficient time to read and understand the information.





www.cnicollege.edu

Salary and Wage Information (includes data for the two calendar years prior to reporting)

Annual salary and wages reported for graduates employed in the field.

Calendar Year	Graduates Available for Employment	Graduates Employed In Field	\$1- \$5,000	\$5,001- \$10,000	\$10,001- \$15,000	\$15,001- \$20,000	\$20,001- \$25,000	\$25,001- \$30,000
2017	15	11	0	0	1	0	5	4
2018	17	12	0	0	1	1	3	3
Calendar Year	\$30,001- \$35,000	\$35,001- \$40,000	\$40,001- \$45,000	\$45,001- \$50,000	\$50,001- \$55,000	\$55,001- \$60,000	\$60,001- \$65,000	\$65,001- \$70,000
2017	0	1	0	0	0	0	0	0
2018	4	0	0	0	0	0	0	0
Calendar Year	\$70,001- \$75,000	\$75,001- \$80,000	\$80,001- \$85,000	\$85,001- \$90,000	\$90,001- \$95,000	\$95,001- \$100,000	Over \$100,000	No Salary Information Reported
2017	0	0	0	0	0	0	0	0
2018	0	0	0	0	0	0	0	0

A list of sources used to substantiate salary disclosures is available from the school. You may request this list from the Career Service department.

Student's Initials: Date: Initial only after you have had sufficient time to read and understand the information.
Cost of Educational Program
Total charges for the program for students completing on-time in 2017: \$16,975.00. Additional charges may be incurred if the program is not completed on-time.
Total charges for the program for students completing on-time in 2018: \$16,975.00. Additional charges may be incurred if the program is not completed on-time.
Student's Initials: Date: Initial only after you have had sufficient time to read and understand the information.



CNI COLLEGE™

1610 East Saint Andrew Place, Suite 200 Santa Ana, CA 92705 Tel: (714) 437-9697

www.cnicollege.edu

Federal Student Loan Debt

Calendar	Most recent three year	The percentage of	The percentage of	The average amount of
Year	cohort default rate, as	enrolled students in	graduates in 2017/2018	federal student loan debt of
	reported by the United	2017/2018 receiving	who took out federal	2017/2018 graduates who
	State Department of	federal student loans to	student loans to pay for	took out federal student
	Education. 1	pay for this program.	this program	loans at this institution.
2017	5.00	82%	92%	\$21,209.64
2018	3.00	87%	83%	\$20,996.87

1The percentage of students who defaulted on their federal student loans is called the Cohort Default Rate (CDR). It shows the percentage of this school's students who were more than 270 days (9 months) behind on their federal student loans within three years of when the first payment was due. This is the most recent CDR reported by the U.S. Department of Education.

Student's Initials:		
Initial only after you hav	e had sufficient tim	e to read and understand the information.
information you may have	ve relating to comp	Private Postsecondary Education. Regardless of any letion rates, placement rates, starting salaries, or license as the information as calculated pursuant to state law.
by the institution may be	e directed to the Bu Sacramento, CA 9	ng this fact sheet that have not been satisfactorily answered reau for Private Postsecondary Education at 2535 Capitol 8833, www.bppe.ca.gov, toll-free telephone number (888)
Student Name – Print		
Student Signature		Date
School Official		Date


CNI College

CNI COLLEGE™

1610 East Saint Andrew Place, Suite 200 Santa Ana, CA 92705 Tel: (714) 437-9697 www.cnicollege.edu

Definitions

- "Number of Students Who Began the Program" means the number of students who began a program who were scheduled to complete the program within 100% of the published program length within the reporting calendar year and excludes all students who cancelled during the cancellation period.
- "Students Available for Graduation" is the number of students who began the program minus the number of students who have died, been incarcerated, or been called to active military duty.
- "Number of On-time Graduates" is the number of students who completed the program within 100% of the published program length within the reporting calendar year.
- "On-time Completion Rate" is the number of on-time graduates divided by the number of students available for graduation.
- "150% Graduates" is the number of students who completed the program within 150% of the program length (includes on-time graduates).
- "150% Completion Rate" is the number of students who completed the program in the reported calendar year within 150% of the published program length, including on-time graduates, divided by the number of students available for graduation.
- "Graduates Available for Employment" means the number of graduates minus the number of graduates unavailable for employment.
- "Graduates Unavailable for Employment" means the graduates who, after graduation, die, become incarcerated, are called to active military duty, are international students that leave the United States or do not have a visa allowing employment in the United States, or are continuing their education in an accredited or bureau-approved postsecondary institution.
- "Graduates Employed in the Field" means graduates who beginning within six months after a student completes the applicable educational program are gainfully employed, whose employment has been reported, and for whom the institution has documented verification of employment. For occupations for which the state requires passing an examination, the six months period begins after the announcement of the examination results for the first examination available after a student completes an applicable educational program.
- "Placement Rate Employed in the Field" is calculated by dividing the number of graduates gainfully employed in the field by the number of graduates available for employment.
- "Number of Graduates Taking Exam" is the number of graduates who took the first available exam in the reported calendar year.
- "First Available Exam Date" is the date for the first available exam after a student completed a program.
- "Passage Rate" is calculated by dividing the number of graduates who passed the exam by the number of graduates who took the reported licensing exam.
- "Number Who Passed First Available Exam" is the number of graduates who took and passed the first available licensing exam after completing the program.
- "Salary" is as reported by graduate or graduate's employer.
- "No Salary Information Reported" is the number of graduates for whom, after making reasonable attempts, the school was not able to obtain salary information.



www.cnicollege.edu



STUDENT'S RIGHT TO CANCEL

STUDENT'S RIGHT TO CANCEL: The student has the right to cancel the enrollment agreement and obtain a refund of charges paid through attendance at the first class session (first day of classes), or the seventh day after enrollment (seven days from the date when enrollment agreement was signed), whichever is later. The notice of cancellation shall be in writing and submitted directly to the Financial Aid Office, a withdrawal may be initiated by the student's written notice or by the institution due to student's academics or conduct, including, but not necessarily limited to, a student's lack of attendance. Refund Policy: After the cancellation period, the institution provides a pro rata refund of **ALL** funds paid for tuition charges to students who have completed 60 percent or less of the period of attendance. Once more than 60 percent of the enrollment period in the entire course has elapsed (including absences), there will be no refund to the student. If the student has received federal student financial aid funds, the student is entitled to a refund of monies not paid from federal student financial aid program funds. A registration fee of \$ 75 is a non-refundable item. Equipment, books, supplies, tools, uniforms, kits and any other items issued and received by the student would not be returnable. **Once received** by the student it will belong to the student and will represent a liability to the student. If you cancel the agreement, the school will refund any money that you paid, less any deduction for registration fee and equipment received. If you withdraw from school after the cancellation period, the refund policy described above will apply. If the amount that you have paid is more than the amount that you owe for the time you attended, then a refund will be made within 45 days of the official withdrawal date. If the amount that you owe is more than the amount that you have already paid, then you will have to arrange with the institution to pay that balance. Official withdrawal date is on the student's notification or school's determination.



1610 East Saint Andrew Place, Suite 200 Santa Ana, CA 92705 Tel: (714) 437-9697 www.cnicollege.edu

SCHOOL PERFORMANCE FACT SHEET CALENDAR YEARS 2017 & 2018

Magnetic Resonance Imaging (MRI) Technologist - Diploma 1720 Clock Hours, 61 Weeks

On-Time Completion Rates (Graduation Rates)

Includes data for the two calendar years prior to reporting.

Calendar Year	Number of Students Who Began the Program	Students Available for Graduation	Number of On-Time Graduates	On-Time Completion Rate
2017	35	35	16	46%
2018	37	37	22	59%

Student's Initials:	Date:			
Initial only after vo	u have had sufficient	time to read a	nd understand	the information.

Students Completing Within 150% of the Published Program Length

Calendar	Number of Students	Students Available	150%	150%
Year	Who Began the	for Graduation	Graduates	Completion Rate
	Program			_
2015	51	51	42	82%
2016	37	37	26	70%
2017	35	35	29	83%
2018	37	37	28	76%

Student's Initials:	_ Date:
Initial only after you have h	ad sufficient time to read and understand the information.

Job Placement Rates (includes data for the two calendar years prior to reporting)

Calendar Year	Number of Students Who Began the Program	Number of Graduates	Graduates Available for Employment	Graduates Employed in the Field	Placement Rate Employed in the Field
2017	35	29	29	12	41%

You may obtain from the institution a list of the employment positions determined to be in the field for which a student received education and training from the Career Service department or refer to the college website https://cnicollege.edu/



1610 East Saint Andrew Place, Suite 200 Santa Ana, CA 92705

Tel: (714) 437-9697 www.cnicollege.edu

Gainfully Employed Categories (includes data for the two calendar years prior to reporting)

Part-Time vs. Full-Time Employment

Calendar Year	Graduates Employed in the Field 20-29 Hours Per Week	Graduates Employed in the Field at Least 30 Hours Per Week	Total Graduates Employed in the Field
2017	0	12	12
2018	0	21	21

Single Position vs. Concurrent Aggregated Position

Calendar Year	Graduates Employed in the Field in a Single Position	Graduates Employed in the Field in Concurrent or Aggregated Positions	Total Graduates Employed in the Field
2017	12	0	12
2018	21	0	21

Self-Employed / Freelance Positions

Calendar Year	Graduates Employed who Are Self-Employed or Working Freelance	Total Graduates Employed in the Field
2017	0	12
2018	0	21

Institutional Employment

Calendar Year	Graduates Employed in the Field who are Employed by the Institution, an Employer Owned by the Institution, or an Employer who Shares Ownership with the Institution.	Total Graduates Employed in the Field
2017	0	12
2018	0	21

Student's Initials:	: Date:	
Initial only after y	ou have had sufficient time to r	read and understand the information.

License Examination Passage Rates (includes data for the two calendar years prior to reporting)

Calendar Year	Number of Graduates in Calendar Year	Number of Graduates Taking Exam	Number Who Passed First Available Exam	Number Who Failed First Available Exam	Passage Rate
2017	N/A				
2018	N/A				

Licensure examination passage data is not available from the state agency administering the examination. We are unable to collect data from 0 graduates.

Student's Initials: Date:

Initial only after you have had sufficient time to read and understand the information.



www.cnicollege.edu

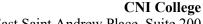
Salary and Wage Information (includes data for the two calendar years prior to reporting)

Annual salary and wages reported for graduates employed in the field.

Calendar Year	Graduates Available for Employment	Graduates Employed In Field	\$1- \$5,000	\$5,001- \$10,000	\$10,001- \$15,000	\$15,001- \$20,000	\$20,001- \$25,000	\$25,001- \$30,000
2017	29	12	0	0	0	0	1	1
2018	27	21	0	0	0	2	3	1
Calendar Year	\$30,001- \$35,000	\$35,001- \$40,000	\$40,001- \$45,000	\$45,001- \$50,000	\$50,001- \$55,000	\$55,001- \$60,000	\$60,001- \$65,000	\$65,001- \$70,000
2017	0	1	4	0	2	1	1	1
2018	4	2	6	1	1	0	1	0
Calendar Year	\$70,001- \$75,000	\$75,001- \$80,000	\$80,001- \$85,000	\$85,001- \$90,000	\$90,001- \$95,000	\$95,001- \$100,000	Over \$100,000	No Salary Information Reported
2017	0	0	0	0	0	0	0	0
2018	0	0	0	0	0	0	0	0

A list of sources used to substantiate salary disclosures is available from the school. You may request this list from the Career Service department.

Student's Initials: Date: Initial only after you have had sufficient time to read and understand the information.
Cost of Educational Program
Total charges for the program for students completing on-time in 2017: \$33,440.00. Additional charges may be incurred if the program is not completed on-time.
Total charges for the program for students completing on-time in 2018: \$34,940.00. Additional charges may be incurred if the program is not completed on-time.
Student's Initials: Date: Initial only after you have had sufficient time to read and understand the information.





www.cnicollege.edu

Federal Student Loan Debt

Calendar Year	Most recent three year cohort default rate, as reported by the United State Department of Education. 1	The percentage of enrolled students in 2017/2018 receiving federal student loans to pay for this program.	The percentage of graduates in 2017/2018 who took out federal student loans to pay for this program	The average amount of federal student loan debt of 2017/2018 graduates who took out federal student loans at this institution.
2017	5.00	84%	84%	\$21,209.64
2018	3.00	86%	81%	\$20,996.87

1The percentage of students who defaulted on their federal student loans is called the Cohort Default Rate (CDR). It shows the percentage of this school's students who were more than 270 days (9 months) behind on their federal student loans within three years of when the first payment was due. This is the most recent CDR reported by the U.S. Department of Education.

Student's Initials: Date: Initial only after you have had sufficient tin	ne to read and understand the information.
information you may have relating to com	Private Postsecondary Education. Regardless of any pletion rates, placement rates, starting salaries, or license ains the information as calculated pursuant to state law.
by the institution may be directed to the B	ling this fact sheet that have not been satisfactorily answered cureau for Private Postsecondary Education at 2535 Capitol 95833, www.bppe.ca.gov, toll-free telephone number (888)
Student Name – Print	
Student Signature	Date
School Official	Date


CNI College

CNI COLLEGE™

1610 East Saint Andrew Place, Suite 200 Santa Ana, CA 92705 Tel: (714) 437-9697 www.cnicollege.edu

Definitions

- "Number of Students Who Began the Program" means the number of students who began a program who were scheduled to complete the program within 100% of the published program length within the reporting calendar year and excludes all students who cancelled during the cancellation period.
- "Students Available for Graduation" is the number of students who began the program minus the number of students who have died, been incarcerated, or been called to active military duty.
- "Number of On-time Graduates" is the number of students who completed the program within 100% of the published program length within the reporting calendar year.
- "On-time Completion Rate" is the number of on-time graduates divided by the number of students available for graduation.
- "150% Graduates" is the number of students who completed the program within 150% of the program length (includes on-time graduates).
- "150% Completion Rate" is the number of students who completed the program in the reported calendar year within 150% of the published program length, including on-time graduates, divided by the number of students available for graduation.
- "Graduates Available for Employment" means the number of graduates minus the number of graduates unavailable for employment.
- "Graduates Unavailable for Employment" means the graduates who, after graduation, die, become incarcerated, are called to active military duty, are international students that leave the United States or do not have a visa allowing employment in the United States, or are continuing their education in an accredited or bureau-approved postsecondary institution.
- "Graduates Employed in the Field" means graduates who beginning within six months after a student completes the applicable educational program are gainfully employed, whose employment has been reported, and for whom the institution has documented verification of employment. For occupations for which the state requires passing an examination, the six months period begins after the announcement of the examination results for the first examination available after a student completes an applicable educational program.
- "Placement Rate Employed in the Field" is calculated by dividing the number of graduates gainfully employed in the field by the number of graduates available for employment.
- "Number of Graduates Taking Exam" is the number of graduates who took the first available exam in the reported calendar year.
- "First Available Exam Date" is the date for the first available exam after a student completed a program.
- "Passage Rate" is calculated by dividing the number of graduates who passed the exam by the number of graduates who took the reported licensing exam.
- "Number Who Passed First Available Exam" is the number of graduates who took and passed the first available licensing exam after completing the program.
- "Salary" is as reported by graduate or graduate's employer.
- "No Salary Information Reported" is the number of graduates for whom, after making reasonable attempts, the school was not able to obtain salary information.



www.cnicollege.edu



STUDENT'S RIGHT TO CANCEL

STUDENT'S RIGHT TO CANCEL: The student has the right to cancel the enrollment agreement and obtain a refund of charges paid through attendance at the first class session (first day of classes), or the seventh day after enrollment (seven days from the date when enrollment agreement was signed), whichever is later. The notice of cancellation shall be in writing and submitted directly to the Financial Aid Office, a withdrawal may be initiated by the student's written notice or by the institution due to student's academics or conduct, including, but not necessarily limited to, a student's lack of attendance. Refund Policy: After the cancellation period, the institution provides a pro rata refund of **ALL** funds paid for tuition charges to students who have completed 60 percent or less of the period of attendance. Once more than 60 percent of the enrollment period in the entire course has elapsed (including absences), there will be no refund to the student. If the student has received federal student financial aid funds, the student is entitled to a refund of monies not paid from federal student financial aid program funds. A registration fee of \$ 75 is a non-refundable item. Equipment, books, supplies, tools, uniforms, kits and any other items issued and received by the student would not be returnable. **Once received** by the student it will belong to the student and will represent a liability to the student. If you cancel the agreement, the school will refund any money that you paid, less any deduction for registration fee and equipment received. If you withdraw from school after the cancellation period, the refund policy described above will apply. If the amount that you have paid is more than the amount that you owe for the time you attended, then a refund will be made within 45 days of the official withdrawal date. If the amount that you owe is more than the amount that you have already paid, then you will have to arrange with the institution to pay that balance. Official withdrawal date is on the student's notification or school's determination.

CNI COLLEGE™

1610 East Saint Andrew Place, Suite 200 Santa Ana, CA 92705 Tel: (714) 437-9697 www.cnicollege.edu

SCHOOL PERFORMANCE FACT SHEET CALENDAR YEARS 2017 & 2018

RN to BSN (Bachelor of Science in Nursing) - Degree 790 Clock Hours, 52 Weeks

On-Time Completion Rates (Graduation Rates)

Includes data for the two calendar years prior to reporting.

Calendar Year	Number of Students Who Began the Program	Students Available for Graduation	Number of On-Time Graduates	On-Time Completion Rate
2017	8	8	3	38%
2018	12	12	2	17%

Student's Initials:	Date:		
Initial only after you l	nave had sufficient tir	me to read and un	derstand the information.

Students Completing Within 150% of the Published Program Length

Calendar Year	Number of Students Who Began the	Students Available for Graduation	150% Graduates	150% Completion Rate
1 cai	Program	101 Graduation	Graduates	Completion Rate
2015	0	0	0	0%
2016	1	1	1	100%
2017	8	8	7	88%
2018	12	12	6	50%

Student's Initials:	Date:
Initial only after you have h	ad sufficient time to read and understand the information.

Job Placement Rates (includes data for the two calendar years prior to reporting)

	Calendar Year	Number of Students Who Began the Program	Number of Graduates	Graduates Available for Employment	Graduates Employed in the Field	Placement Rate Employed in the Field
	2017	0	7	7	4	570/
Ī	2017	8	/	/	4	57%

You may obtain from the institution a list of the employment positions determined to be in the field for which a student received education and training from the Career Service department or refer to the college website https://cnicollege.edu/



www.cnicollege.edu

Gainfully Employed Categories (includes data for the two calendar years prior to reporting)

Part-Time vs. Full-Time Employment

Calendar Year	Graduates Employed in the Field 20-29 Hours Per Week	Graduates Employed in the Field at Least 30 Hours Per Week	Total Graduates Employed in the Field
2017	0	4	4
2018	0	5	5

Single Position vs. Concurrent Aggregated Position

Calendar Year	Graduates Employed in the Field in a Single Position	Graduates Employed in the Field in Concurrent or Aggregated Positions	Total Graduates Employed in the Field
2017	4	0	4
2018	5	0	5

Self-Employed / Freelance Positions

Calendar Year	Graduates Employed who Are Self-Employed or Working Freelance	Total Graduates Employed in the Field
2017	0	4
2018	0	5

Institutional Employment

Calendar Year	Graduates Employed in the Field who are Employed by the Institution, an Employer Owned by the Institution, or an Employer who Shares Ownership with the Institution.	Total Graduates Employed in the Field
2017	0	4
2018	0	5

Student's Initials: _	Date:			
Initial only after yo	u have had sufficient ti	me to read and und	derstand the information	n.

License Examination Passage Rates (includes data for the two calendar years prior to reporting)

Calendar Year	Number of Graduates in Calendar Year	Number of Graduates Taking Exam	Number Who Passed First Available Exam	Number Who Failed First Available Exam	Passage Rate
2017			N/A		
2018			N/A		

Licensure examination passage data is not available from the state agency administering the examination. We are unable to collect data from 0 graduates.

Student's	Initials:	Date:
Diuuchi 5.	1 111 ti a 15 .	Date.

Initial only after you have had sufficient time to read and understand the information.



www.cnicollege.edu

Salary and Wage Information (includes data for the two calendar years prior to reporting)

Annual salary and wages reported for graduates employed in the field.

Calendar Year	Graduates Available for Employment	Graduates Employed In Field	\$1- \$5,000	\$5,001- \$10,000	\$10,001- \$15,000	\$15,001- \$20,000	\$20,001- \$25,000	\$25,001- \$30,000
2017	7	4	0	0	0	0	0	0
2018	6	5	0	0	0	0	0	0
Calendar Year	\$30,001- \$35,000	\$35,001- \$40,000	\$40,001- \$45,000	\$45,001- \$50,000	\$50,001- \$55,000	\$55,001- \$60,000	\$60,001- \$65,000	\$65,001- \$70,000
2017	0	0	0	0	0	0	0	0
2018	1	0	0	0	0	0	1	0
Calendar Year	\$70,001- \$75,000	\$75,001- \$80,000	\$80,001- \$85,000	\$85,001- \$90,000	\$90,001- \$95,000	\$95,001- \$100,000	Over \$100,000	No Salary Information Reported
2017	2	0	0	2	0	0	0	0
2018	0	1	1	1	0	0	0	0

A list of sources used to substantiate salary disclosures is available from the school. You may request this list from the Career Service department.

Student's Initials: Date: Initial only after you have had sufficient time to read and understand the information.
Cost of Educational Program
Total charges for the program for students completing on-time in 2017: \$15,070.00. Additional charges may be incurred if the program is not completed on-time.
Total charges for the program for students completing on-time in 2018: \$15,070.00. Additional charges may be incurred if the program is not completed on-time.
Student's Initials: Date: Initial only after you have had sufficient time to read and understand the information.





www.cnicollege.edu

Federal Student Loan Debt

Calendar Year	Most recent three year cohort default rate, as reported by the United State Department of Education. 1	The percentage of enrolled students in 2017/2018 receiving federal student loans to pay for this program.	The percentage of graduates in 2017/2018 who took out federal student loans to pay for this program	The average amount of federal student loan debt of 2017/2018 graduates who took out federal student loans at this institution.
2017	5.00	63%	17%	\$21,209.64
2018	3.00	75%	78%	\$20,996.87

1The percentage of students who defaulted on their federal student loans is called the Cohort Default Rate (CDR). It shows the percentage of this school's students who were more than 270 days (9 months) behind on their federal student loans within three years of when the first payment was due. This is the most recent CDR reported by the U.S. Department of Education.

Student's Initials: Date: Initial only after you have had sufficien	t time to read and understand the information.
information you may have relating to o	for Private Postsecondary Education. Regardless of any completion rates, placement rates, starting salaries, or license ontains the information as calculated pursuant to state law.
by the institution may be directed to the	garding this fact sheet that have not been satisfactorily answered e Bureau for Private Postsecondary Education at 2535 Capitol A 95833, www.bppe.ca.gov, toll-free telephone number (888)
Student Name – Print	_
Student Signature	Date
School Official	

CNI College

CNI COLLEGE™

1610 East Saint Andrew Place, Suite 200 Santa Ana, CA 92705 Tel: (714) 437-9697 www.cnicollege.edu

Definitions

- "Number of Students Who Began the Program" means the number of students who began a program
 who were scheduled to complete the program within 100% of the published program length within the
 reporting calendar year and excludes all students who cancelled during the cancellation period.
- "Students Available for Graduation" is the number of students who began the program minus the number of students who have died, been incarcerated, or been called to active military duty.
- "Number of On-time Graduates" is the number of students who completed the program within 100% of the published program length within the reporting calendar year.
- "On-time Completion Rate" is the number of on-time graduates divided by the number of students available for graduation.
- "150% Graduates" is the number of students who completed the program within 150% of the program length (includes on-time graduates).
- "150% Completion Rate" is the number of students who completed the program in the reported calendar
 year within 150% of the published program length, including on-time graduates, divided by the number
 of students available for graduation.
- "Graduates Available for Employment" means the number of graduates minus the number of graduates unavailable for employment.
- "Graduates Unavailable for Employment" means the graduates who, after graduation, die, become
 incarcerated, are called to active military duty, are international students that leave the United States or
 do not have a visa allowing employment in the United States, or are continuing their education in an
 accredited or bureau-approved postsecondary institution.
- "Graduates Employed in the Field" means graduates who beginning within six months after a student completes the applicable educational program are gainfully employed, whose employment has been reported, and for whom the institution has documented verification of employment. For occupations for which the state requires passing an examination, the six months period begins after the announcement of the examination results for the first examination available after a student completes an applicable educational program.
- "Placement Rate Employed in the Field" is calculated by dividing the number of graduates gainfully employed in the field by the number of graduates available for employment.
- "Number of Graduates Taking Exam" is the number of graduates who took the first available exam in the reported calendar year.
- "First Available Exam Date" is the date for the first available exam after a student completed a program.
- "Passage Rate" is calculated by dividing the number of graduates who passed the exam by the number of graduates who took the reported licensing exam.
- "Number Who Passed First Available Exam" is the number of graduates who took and passed the first available licensing exam after completing the program.
- "Salary" is as reported by graduate or graduate's employer.
- "No Salary Information Reported" is the number of graduates for whom, after making reasonable attempts, the school was not able to obtain salary information.

Tel: (714) 437-9697 www.cnicollege.edu



STUDENT'S RIGHT TO CANCEL

STUDENT'S RIGHT TO CANCEL: The student has the right to cancel the enrollment agreement and obtain a refund of charges paid through attendance at the first class session (first day of classes), or the seventh day after enrollment (seven days from the date when enrollment agreement was signed), whichever is later. The notice of cancellation shall be in writing and submitted directly to the Financial Aid Office, a withdrawal may be initiated by the student's written notice or by the institution due to student's academics or conduct, including, but not necessarily limited to, a student's lack of attendance. Refund Policy: After the cancellation period, the institution provides a pro rata refund of **ALL** funds paid for tuition charges to students who have completed 60 percent or less of the period of attendance. Once more than 60 percent of the enrollment period in the entire course has elapsed (including absences), there will be no refund to the student. If the student has received federal student financial aid funds, the student is entitled to a refund of monies not paid from federal student financial aid program funds. A registration fee of \$ 75 is a non-refundable item. Equipment, books, supplies, tools, uniforms, kits and any other items issued and received by the student would not be returnable. Once received by the student it will belong to the student and will represent a liability to the student. If you cancel the agreement, the school will refund any money that you paid, less any deduction for registration fee and equipment received. If you withdraw from school after the cancellation period, the refund policy described above will apply. If the amount that you have paid is more than the amount that you owe for the time you attended, then a refund will be made within 45 days of the official withdrawal date. If the amount that you owe is more than the amount that you have already paid, then you will have to arrange with the institution to pay that balance. Official withdrawal date is on the student's notification or school's determination.



www.cnicollege.edu

SCHOOL PERFORMANCE FACT SHEET CALENDAR YEARS 2017 & 2018

Surgical Technology - Diploma 1100 Clock Hours, 56 Weeks

On-Time Completion Rates (Graduation Rates)

Includes data for the two calendar years prior to reporting.

	Calendar Year	Number of Students Who Began the Program	Students Available for Graduation	Number of On-Time Graduates	On-Time Completion Rate
ĺ	2017	54	54	10	19%
	2018	29	29	6	21%

Student's Initials: _	Date:	
Initial only after vo	u have had sufficient time to	o read and understand the information.

Students Completing Within 150% of the Published Program Length

Calendar Year	Number of Students Who Began the	Students Available for Graduation	150% Graduates	150% Completion Rate
	Program			
2015	50	50	33	66%
2016	40	40	22	55%
2017	54	54	29	54%
2018	29	29	17	59%

Student's Initials:	_ Date:
Initial only after you have h	ad sufficient time to read and understand the information.

Job Placement Rates (includes data for the two calendar years prior to reporting)

	Calendar Year	Number of Students Who Began the Program	Number of Graduates	Graduates Available for Employment	Graduates Employed in the Field	Placement Rate Employed in the Field
Г	2017	5.1	29	26	1.5	58%
	201/	54	29	20	13	30/0

You may obtain from the institution a list of the employment positions determined to be in the field for which a student received education and training from the Career Service department or refer to the college website https://cnicollege.edu/



1610 East Saint Andrew Place, Suite 200 Santa Ana, CA 92705

Tel: (714) 437-9697 www.cnicollege.edu

Gainfully Employed Categories (includes data for the two calendar years prior to reporting)

Part-Time vs. Full-Time Employment

Calendar Year	Graduates Employed in the Field 20-29 Hours Per Week	Graduates Employed in the Field at Least 30 Hours Per Week	Total Graduates Employed in the Field
2017	0	15	15
2018	0	10	10

Single Position vs. Concurrent Aggregated Position

Calendar Year	Graduates Employed in the Field in a Single Position	Graduates Employed in the Field in Concurrent or Aggregated Positions	Total Graduates Employed in the Field
2017	15	0	15
2018	10	0	10

Self-Employed / Freelance Positions

Calendar Year	Graduates Employed who Are Self-Employed or Working Freelance	Total Graduates Employed in the Field
2017	0	15
2018	0	10

Institutional Employment

Calendar Year	Graduates Employed in the Field who are Employed by the Institution, an Employer Owned by the Institution, or an Employer who Shares Ownership with the Institution.	Total Graduates Employed in the Field
2017	0	15
2018	0	10

Student's Initials:	: Date:	
Initial only after y	ou have had sufficient time to r	read and understand the information.

License Examination Passage Rates (includes data for the two calendar years prior to reporting)

Calendar Year	Number of Graduates in Calendar Year	Number of Graduates Taking Exam	Number Who Passed First Available Exam	Number Who Failed First Available Exam	Passage Rate
2017			N/A		
2018	N/A				

Licensure examination passage data is not available from the state agency administering the examination. We are unable to collect data from 0 graduates.

Student's	Initials:	Date:

Initial only after you have had sufficient time to read and understand the information.



www.cnicollege.edu

Salary and Wage Information (includes data for the two calendar years prior to reporting)

Annual salary and wages reported for graduates employed in the field.

Calendar Year	Graduates Available for Employment	Graduates Employed In Field	\$1- \$5,000	\$5,001- \$10,000	\$10,001- \$15,000	\$15,001- \$20,000	\$20,001- \$25,000	\$25,001- \$30,000
2017	26	15	0	0	0	0	1	1
2018	16	10	0	0	0	1	1	1
Calendar Year	\$30,001- \$35,000	\$35,001- \$40,000	\$40,001- \$45,000	\$45,001- \$50,000	\$50,001- \$55,000	\$55,001- \$60,000	\$60,001- \$65,000	\$65,001- \$70,000
2017	3	3	4	0	3	0	0	0
2018	1	2	2	1	0	1	0	0
Calendar Year	\$70,001- \$75,000	\$75,001- \$80,000	\$80,001- \$85,000	\$85,001- \$90,000	\$90,001- \$95,000	\$95,001- \$100,000	Over \$100,000	No Salary Information Reported
2017	0	0	0	0	0	0	0	0
2018	0	0	0	0	0	0	0	0

A list of sources used to substantiate salary disclosures is available from the school. You may request this list from the Career Service department.

Student's Initials: Date: Initial only after you have had sufficient time to read and understand the information.
Cost of Educational Program
Total charges for the program for students completing on-time in 2017: \$32,475.00. Additional charges may be incurred if the program is not completed on-time.
Total charges for the program for students completing on-time in 2018: \$33,975.00. Additional charges may be incurred if the program is not completed on-time.
Student's Initials: Date: Initial only after you have had sufficient time to read and understand the information.





www.cnicollege.edu

Federal Student Loan Debt

Calendar Year	Most recent three year cohort default rate, as reported by the United State Department of Education. 1	The percentage of enrolled students in 2017/2018 receiving federal student loans to pay for this program.	The percentage of graduates in 2017/2018 who took out federal student loans to pay for this program	The average amount of federal student loan debt of 2017/2018 graduates who took out federal student loans at this institution.
2017	5.00	84%	90%	\$21,209.64
2018	3.00	80%	81%	\$20,996.87

1The percentage of students who defaulted on their federal student loans is called the Cohort Default Rate (CDR). It shows the percentage of this school's students who were more than 270 days (9 months) behind on their federal student loans within three years of when the first payment was due. This is the most recent CDR reported by the U.S. Department of Education.

Student's Initials: Date: Initial only after you have had sufficient	time to read and understand the information.
information you may have relating to co	for Private Postsecondary Education. Regardless of any ompletion rates, placement rates, starting salaries, or license ntains the information as calculated pursuant to state law.
by the institution may be directed to the	arding this fact sheet that have not been satisfactorily answered e Bureau for Private Postsecondary Education at 2535 Capitol A 95833, www.bppe.ca.gov, toll-free telephone number (888)
Student Name – Print	
Student Signature	Date
School Official	 Date


CNI College

CNI COLLEGE™

1610 East Saint Andrew Place, Suite 200 Santa Ana, CA 92705 Tel: (714) 437-9697 www.cnicollege.edu

Definitions

- "Number of Students Who Began the Program" means the number of students who began a program who were scheduled to complete the program within 100% of the published program length within the reporting calendar year and excludes all students who cancelled during the cancellation period.
- "Students Available for Graduation" is the number of students who began the program minus the number of students who have died, been incarcerated, or been called to active military duty.
- "Number of On-time Graduates" is the number of students who completed the program within 100% of the published program length within the reporting calendar year.
- "On-time Completion Rate" is the number of on-time graduates divided by the number of students available for graduation.
- "150% Graduates" is the number of students who completed the program within 150% of the program length (includes on-time graduates).
- "150% Completion Rate" is the number of students who completed the program in the reported calendar year within 150% of the published program length, including on-time graduates, divided by the number of students available for graduation.
- "Graduates Available for Employment" means the number of graduates minus the number of graduates unavailable for employment.
- "Graduates Unavailable for Employment" means the graduates who, after graduation, die, become incarcerated, are called to active military duty, are international students that leave the United States or do not have a visa allowing employment in the United States, or are continuing their education in an accredited or bureau-approved postsecondary institution.
- "Graduates Employed in the Field" means graduates who beginning within six months after a student completes the applicable educational program are gainfully employed, whose employment has been reported, and for whom the institution has documented verification of employment. For occupations for which the state requires passing an examination, the six months period begins after the announcement of the examination results for the first examination available after a student completes an applicable educational program.
- "Placement Rate Employed in the Field" is calculated by dividing the number of graduates gainfully employed in the field by the number of graduates available for employment.
- "Number of Graduates Taking Exam" is the number of graduates who took the first available exam in the reported calendar year.
- "First Available Exam Date" is the date for the first available exam after a student completed a program.
- "Passage Rate" is calculated by dividing the number of graduates who passed the exam by the number of graduates who took the reported licensing exam.
- "Number Who Passed First Available Exam" is the number of graduates who took and passed the first available licensing exam after completing the program.
- "Salary" is as reported by graduate or graduate's employer.
- "No Salary Information Reported" is the number of graduates for whom, after making reasonable attempts, the school was not able to obtain salary information.



www.cnicollege.edu



STUDENT'S RIGHT TO CANCEL

STUDENT'S RIGHT TO CANCEL: The student has the right to cancel the enrollment agreement and obtain a refund of charges paid through attendance at the first class session (first day of classes), or the seventh day after enrollment (seven days from the date when enrollment agreement was signed), whichever is later. The notice of cancellation shall be in writing and submitted directly to the Financial Aid Office, a withdrawal may be initiated by the student's written notice or by the institution due to student's academics or conduct, including, but not necessarily limited to, a student's lack of attendance. Refund Policy: After the cancellation period, the institution provides a pro rata refund of **ALL** funds paid for tuition charges to students who have completed 60 percent or less of the period of attendance. Once more than 60 percent of the enrollment period in the entire course has elapsed (including absences), there will be no refund to the student. If the student has received federal student financial aid funds, the student is entitled to a refund of monies not paid from federal student financial aid program funds. A registration fee of \$ 75 is a non-refundable item. Equipment, books, supplies, tools, uniforms, kits and any other items issued and received by the student would not be returnable. **Once received** by the student it will belong to the student and will represent a liability to the student. If you cancel the agreement, the school will refund any money that you paid, less any deduction for registration fee and equipment received. If you withdraw from school after the cancellation period, the refund policy described above will apply. If the amount that you have paid is more than the amount that you owe for the time you attended, then a refund will be made within 45 days of the official withdrawal date. If the amount that you owe is more than the amount that you have already paid, then you will have to arrange with the institution to pay that balance. Official withdrawal date is on the student's notification or school's determination.