

<u>SCHOOL PERFORMANCE FACT SHEET</u> <u>Calendar Years 2017 & 2018</u>

PROGRAM NAME: ADVANCED MANICURING PROGRAM LENGTH: 600 hours 10-20 Weeks

On-Time Completion Rates: (Graduation Rates)

Calendar Year	Number of Students Who Began Program	Students Available for	Number of on-time Graduates	On-time Completion Rate
		Graduation		
**2017	20	20	14	70%
**2018	19	19	18	94.73%

Student's Initials: _____ Date: _____ Initial only after you have had sufficient time to read and understand the information.

150% TABLE OPTIONAL (Program less than one year)

Students Completing After Published Program Length - 150% completion Rate (101-150%)

Calendar Year	Number of Students Who Began Program	Students Available for Graduation	150% Graduates	150% Completion Rate
**2017	20	20	0	0%
**2018	19	19	0	0%

** Included if the program is more than one year in length.



Job Placement Rates (includes data for the two calendar years prior to reporting)

Calendar Year	Number of Student Who Began Program	Number of Graduate	Graduates Available for Employment	Graduates Employed in the Field	Placement Rate Employed in the Field
**2017	20	14	14	13	92.86
**2018	19	18	18	16	88.88%

You may obtain from the institution a list of the employment positions determined to be in the field for which a student received education and training. Student can obtain this information from Director of Admissions by requesting the information in writing.

Gainful Employment Categories (includes data for the two calendar years prior to reporting)

Part Time vs. Full Time Employment

Calendar Year	"Part-Time" Graduates Employed in the field 20 to 29 hours per week	"Full-Time" Graduates Employed in at least 30 hours per week	Total Graduates Employed in the Field
**2017	9	4	13
**2018	10	6	16



Single Position vs. Concurrent Aggregated Positions

Calendar Year	Graduates Employed in the field in the single position	Graduates Employed in the field in concurrent aggregated positions	Total Graduates Employed in the Field
**2017	13	0	13
**2018	16	0	16

Self-Employed/Freelance Positions

Calendar Year	Graduates Employed who are self-employed or working freelance	Total Graduates Employed in the Field
**2017	0	13
**2018	0	16

Institutional Employment

Calendar Year	Graduates Employed in the field who are employed by the institution, an employer owned by the institution, or an employer who shares ownership with the institution	Total Graduates Employed in the Field
**2017	0	13
**2018	0	16

Student's Initials: _____ Date: _____ Initial only after you have had sufficient time to read and understand the information.

IF the majority of graduates from this program obtain jobs in self-employment or freelance work add: This program may result in freelance or self-employment.

- The work available to graduates of this program is usually for freelance or self-employment.
- This type of work may not be consistent.
- The period of employment can range from one day to weeks to several months.
- Hours worked in a day or week may be more or less than the traditional 8 hour work day or 40 hour work week.
- You can expect to spend unpaid time expanding your networks, advertising, promoting your services, or honing your skills.
- Once graduates begin to work freelance or are self-employed, they will be asked to provide documentation that they are employed as such so that they may be counted as placed for our job placement records.
- Students initialing this disclosure understand that either a majority or all of this school's graduates are employed in this manner and understand what comprises this work style.



License Examination Passage Rates (includes data for the two calendar years prior to reporting)

Calendar Year	Number of Graduates in Calendar Year	Number of Graduates Taking Exam	Number Who Passed First Available Exam	Number Who Failed First Available Exam	Passage Rate
**2017	14	14	14	0	100%
**2018	18	18	15	3	83.33%

Licensure examination passage data is not available from the state agency administering the examination. We are unable to collect data from graduates.

Student's Initials: _____ Date: _____ Initial only after you have had sufficient time to read and understand the information

Salary and Wage Information(includes data for the two calendar years prior to reporting)

Annual Salary and Wages Reported for Graduates Employed in the Field


Calendar Year	Graduates Available for Employment	Graduates Employed in Field	\$10,000- \$15,000	\$15,001- \$20,000	\$20,001- \$25,000	\$25,001- \$30,001	No Salary Information Reported
**2017	14	13	9	0	0	0	4
**2018	19	16	10	0	0	0	6

A list of sources used to substantiate salary disclosures is available from the school. Student can obtain this information from Director of Admissions by requesting the information in writing.

Student's Initials: _____ Date: _____ Initial only after you have had sufficient time to read and understand the information. Cost of Educational Program

Total charges for the program for students completing on-time in 2017: <u>\$3,850.00</u> Additional charges may be incurred if the program is not completed on-time.

Total charges for the program for students completing on-time in 2018: <u>\$4,200.00</u> Additional charges may be incurred if the program is not completed on-time.



Federal Student Loan Debt

Calendar	Most recent three year	The percentage of	The percentage of	The average amount
Year	cohort default rate, as	enrolled students in	graduates in 2017	of federal student
	reported by the United	2017 and 2018 receiving	and 2018 who took	loan debt of 2017
	State Department of	federal student loans to	out federal student	and 2018 graduates
	Education. 1	pay for this program.	loans to pay for this	who took out
			program	federal student loans
				at this institution.
2017	0	0	0	0
2018	0	0	0	0

The percentage of students who defaulted on their federal student loans is called the Cohort Default Rate (CDR). It shows the percentage of this school's students who were more than 270 days (9 months) behind on their federal student loans within three years of when the first payment was due. This is the most recent CDR reported by the U.S. Department of Education.

Student's Initials: _____ Date: _____ Initial only after you have had sufficient time to read and understand the information.

This fact sheet is filed with the Bureau for Private Postsecondary Education. Regardless of any information you may have relating to completion rates, placement rates, starting salaries, or license exam passage rates, this fact sheet contains the information as calculated pursuant to state law.

Any questions a student may have regarding this fact sheet that have not been satisfactorily answered by the institution may be directed to the Bureau for Private Postsecondary Education at 2535 Capitol Oaks Drive, Suite 400, Sacramento, CA 95833, www.bppe.ca.gov, toll-free telephone number (888) 370-7589 or by fax (916) 263-1897.

Student Name-Print

Student Signature

School Official

Date

Date



Definitions

- Number of Students Who Began the Program" means the number of students who began a program who were scheduled to complete the program within 100% of the published program length within the reporting calendar year and excludes all students who cancelled during the cancellation period.
- "Students Available for Graduation" is the number of students who began the program minus the number of students who have died, been incarcerated, or been called to active military duty.
- "Number of On-time Graduates" is the number of students who completed the program within 100% of the published program length within the reporting calendar year.
- "On-time Completion Rate" is the number of on-time graduates divided by the number of students available for graduation.
- "150% Graduates" is the number of students who completed the program within 150% of the program length (includes on-time graduates).
- "150% Completion Rate" is the number of students who completed the program in the reported calendar year within 150% of the published program length, including on-time graduates, divided by the number of students available for graduation.
- "Graduates Available for Employment" means the number of graduates minus the number of graduates unavailable for employment.
- "Graduates Unavailable for Employment" means the graduate who, after graduation, dies, become incarcerated, are called to active military duty, are international students that leave the United States or do not have a visa allowing employment in the United States, or are continuing their education in an accredited or bureau-approved postsecondary institution.
- "Graduates employed in the Field" means a graduate who beginning within six months after a student completes the applicable educational program are gainfully employed, whose employment has been reported, and for whom the institution has documented verification of employment. For occupations for which the state requires passing an examination, the six months period begins after the announcement of the examination results for the first examination available after a student completes an applicable educational program.
- "Placement Rate Employed in the Field" is calculated by dividing the number of graduates gainfully employed in the field by the number of graduates available for employment.
- "Number of Graduates Taking Exam" is the number of graduates who took the first available exam in the reported calendar year.
- "First Available Exam Date" is the date for the first available exam after a student completed a program.
- "Passage Rate" is calculated by dividing the number of graduates who passed the exam by the number of graduates who took the reported licensing exam.
- "Number Who Passed First Available Exam" is the number of graduates who took and passed the first available licensing exam after completing the program.
- "Salary" is as reported by graduate or graduate's employer.
- "No Salary Information Reported" is the number of graduates for whom, after making reasonable attempts, the school was not able to obtain salary information.





STUDENT'S RIGHT TO CANCEL

The student has the right to cancel the enrollment agreement and obtain a full refund of charges paid, less a reasonable deposit or registration fee not to exceed one hundred fifty dollars (\$150), if notice of cancellation is made through attendance at the first class session (first day of class to "first class day", or the seven days after enrollment was signed), whichever is later.

To obtain a refund, the student must provide a written notice to:

Redondo Beach Beauty College 2205 W. Artesia Blvd Redondo Beach, CA 90278 Phone (310)370-7464 Fax (310)370-8227 Email: rbbeautycollege@yahoo.com

If the institution gave the student any equipment, the student shall return the equipments within 30 days following the date of the Notice of Cancellation. If the student fails to return the equipment within this 30 day-period, the institution may retain that portion of the consideration paid by the student equal to the documented cost to the institution of the equipment and shall refund the portion of the consideration exceeding the documented cost to the institution of the equipment within 10 days after the period within which the student is required to return the equipment. The student may retain the equipment without further obligation to pay for it.



SCHOOL PERFORMANCE FACT SHEET Calendar Years 2017 & 2018

PROGRAM NAME: BARBERING PROGRAM LENGTH 1500 hours 47-75 Weeks

On-Time Completion Rates: (Graduation Rates)

Includes data for the two calendar years prior to reporting

Calendar Year	Number of Students Who Began Program	Students Available for Graduation	Number of on-time Graduates	On-time Completion Rate
**2017	0	0	0	0
**2018	0	0	0	0

Student's Initials: _____ Date: _____ Initial only after you have had sufficient time to read and understand the information.

150% TABLE OPTIONAL (Program less than one year)

Students Completing After within 150% of Published Program Length

Calendar Year	Number of Students Who Began Program	Students Available for Graduation	150% Graduates	150% Completion Rate
**2017	0	0	0	0
**2018	0	0	0	0

** Included if the program is more than one year in length.



Job Placement Rates (includes data for the two calendar years prior to reporting)

Calendar Year	Number of Student Who Began Program	Number of Graduate	Graduates Available for Employment	Graduates Employed in the Field	Placement Rate Employed in the Field
**2017	0	0	0	0	0
**2018	0	0	0	0	0

You may obtain from the institution a list of the employment positions determined to be in the field for which a student received education and training. Student can obtain this information from Director of Admissions by requesting the information in writing.

<u>Gainful Employment Categories (includes data for the two calendar years prior to reporting)</u> Part Time vs. Full Time Employment

Calendar Year	"Part-Time" Graduates Employed in the field 20 to 29 hours per week	"Full-Time" Graduates Employed in at least 30 hours per week	Total Graduates Employed in the Field
**2017	0	0	0
**2018	0	0	0



Single Position vs. Concurrent Aggregated Positions

Calendar Year	Graduates Employed in the field in the single position	Graduates Employed in the field in concurrent aggregated positions	Total Graduates Employed in the Field
**2017	0	0	0
**2018	0	0	0

Self-Employed/Freelance Positions

Calendar Year	Graduates Employed who are self-employed or working freelance	Total Graduates Employed in the Field
**2017	0	0
**2018	0	0

Institutional Employment

Calendar Year	Graduates Employed in the field who are employed by the institution, an employer owned by the institution, or an employer who shares ownership with the institution	Total Graduates Employed in the Field
**2017	0	0
**2018	0	0

Student's Initials: _____ Date: _____ Initial only after you have had sufficient time to read and understand the information.

IF the majority of graduates from this program obtain jobs in self-employment or freelance work add: This program may result in freelance or self-employment.

• The work available to graduates of this program is usually for freelance or self-employment.

- This type of work may not be consistent.
- The period of employment can range from one day to weeks to several months.
- Hours worked in a day or week may be more or less than the traditional 8 hour work day or 40 hour work week.
- You can expect to spend unpaid time expanding your networks, advertising, promoting your services, or honing your skills.
- Once graduates begin to work freelance or are self-employed, they will be asked to provide documentation that they are employed as such so that they may be counted as placed for our job placement records.
- Students initialing this disclosure understand that either a majority or all of this school's graduates are employed in this manner and understand what comprises this work style.



License Examination Passage Rates (includes data for the two calendar years prior to reporting)

Calendar Year	Number of Graduates in Calendar Year	Number of Graduates Taking Exam	Number Who Passed First Available Exam	Number Who Failed First Available Exam	Passage Rate
**2017	0	0	0	0	0
**2018	0	0	0	0	0

Licensure examination passage data is not available from the state agency administering the examination. We are unable to collect data from graduates.

Student's Initials: _____ Date: _____ Initial only after you have had sufficient time to read and understand the information.

Salary and Wage Information(includes data for the two calendar years prior to reporting)

Annual Salary and Wages Reported for Graduates Employed in the Field

Calendar Year	Graduates Available for Employment	Graduates Employed in Field	\$15,000- \$20,000	\$20,001- \$25,000	\$25,001- 30,000	\$30,001- \$35,001	No Salary Information Reported
**2017	0	0	0	0	0	0	0
**2018	0	0	0	0	0	0	0

A list of sources used to substantiate salary disclosures is available from the school. Student can obtain this information from Director of Admissions by requesting the information in writing.

Student's Initials: _____ Date: _____ Initial only after you have had sufficient time to read and understand the information. Cost of Educational Program

Total charges for the program for students completing on-time in 2017: <u>\$11,850.00</u> Additional charges may be incurred if the program is not completed on-time.

Total charges for the program for students completing on-time in 2018: <u>\$11,850.00</u> Additional charges may be incurred if the program is not completed on-time.

Federal Student Loan Debt

Calendar Year	Most recent three year cohort default rate, as reported by the United State Department of Education. 1	The percentage of enrolled students in 2017 and 2018 receiving federal student loans to pay for this program.	The percentage of graduates in 2017 and 2018 who took out federal student loans to pay for this program	The average amount of federal student loan debt of 2017 and 2018 graduates who took out federal student loans at this institution.
2017	0	0	0	0
2018	0	0	0	0

The percentage of students who defaulted on their federal student loans is called the Cohort Default Rate (CDR). It shows the percentage of this school's students who were more than 270 days (9 months) behind on their federal student loans within three years of when the first payment was due. This is the most recent CDR reported by the U.S. Department of Education.

Student's Initials: _____ Date: _____ Date: _____ Initial only after you have had sufficient time to read and understand the information.

This fact sheet is filed with the Bureau for Private Postsecondary Education. Regardless of any information you may have relating to completion rates, placement rates, starting salaries, or license exam passage rates, this fact sheet contains the information as calculated pursuant to state law.

Any questions a student may have regarding this fact sheet that have not been satisfactorily answered by the institution may be directed to the Bureau for Private Postsecondary Education at 2535 Capitol Oaks Drive, Suite 400, Sacramento, CA 95833, www.bppe.ca.gov, toll-free telephone number (888) 370-7589 or by fax (916) 263-1897.

Student Name-Print

Student Signature

School Official

Page 5-7



Date

Date



Definitions

- Number of Students Who Began the Program" means the number of students who began a program who were scheduled to complete the program within 100% of the published program length within the reporting calendar year and excludes all students who cancelled during the cancellation period.
- "Students Available for Graduation" is the number of students who began the program minus the number of students who have died, been incarcerated, or been called to active military duty.
- "Number of On-time Graduates" is the number of students who completed the program within 100% of the published program length within the reporting calendar year.
- "On-time Completion Rate" is the number of on-time graduates divided by the number of students available for graduation.
- "150% Graduates" is the number of students who completed the program within 150% of the program length (includes on-time graduates).
- "150% Completion Rate" is the number of students who completed the program in the reported calendar year within 150% of the published program length, including on-time graduates, divided by the number of students available for graduation.
- "Graduates Available for Employment" means the number of graduates minus the number of graduates unavailable for employment.
- "Graduates Unavailable for Employment" means the graduate who, after graduation, dies, become incarcerated, are called to active military duty, are international students that leave the United States or do not have a visa allowing employment in the United States, or are continuing their education in an accredited or bureau-approved postsecondary institution.
- "Graduates employed in the Field" means a graduate who beginning within six months after a student completes the applicable educational program are gainfully employed, whose employment has been reported, and for whom the institution has documented verification of employment. For occupations for which the state requires passing an examination, the six months period begins after the announcement of the examination results for the first examination available after a student completes an applicable educational program.
- "Placement Rate Employed in the Field" is calculated by dividing the number of graduates gainfully employed in the field by the number of graduates available for employment.
- "Number of Graduates Taking Exam" is the number of graduates who took the first available exam in the reported calendar year.
- "First Available Exam Date" is the date for the first available exam after a student completed a program.
- "Passage Rate" is calculated by dividing the number of graduates who passed the exam by the number of graduates who took the reported licensing exam.
- "Number Who Passed First Available Exam" is the number of graduates who took and passed the first available licensing exam after completing the program.
- "Salary" is as reported by graduate or graduate's employer.
- "No Salary Information Reported" is the number of graduates for whom, after making reasonable attempts, the school was not able to obtain salary information.






STUDENT'S RIGHT TO CANCEL

The student has the right to cancel the enrollment agreement and obtain a full refund of charges paid, less a reasonable deposit or registration fee not to exceed one hundred fifty dollars (\$150), if notice of cancellation is made through attendance at the first class session (first day of class to "first class day", or the seven days after enrollment was signed), whichever is later.

To obtain a refund, the student must provide a written notice to:

Redondo Beach Beauty College 2205 W. Artesia Blvd Redondo Beach, CA 90278 Phone (310)370-7464 Fax (310)370-8227 Email: rbbeautycollege@yahoo.com

If the institution gave the student any equipment, the student shall return the equipment within 30 days following the date of the Notice of Cancellation. If the student fails to return the equipment within this 30 day-period, the institution may retain that portion of the consideration paid by the student equal to the documented cost to the institution of the equipment and shall refund the portion of the consideration exceeding the documented cost to the institution of the equipment within 10 days after the period within which the student is required to return the equipment. The student may retain the equipment without further obligation to pay for it.



SCHOOL PERFORMANCE FACT SHEET Calendar Years 2017 & 2018

Includes data for the two calendar years prior to reporting

1600 hours 50-80 Weeks PROGRAM LENGTH: PROGRAM NAME: COSMETOLOGY

On-Time Completion Rates: (Graduation Rates)

Calendar Year	Number of Students Who Began Program	Students Available for Graduation	Number of on-time Graduates	On-time Completion Rate
**2017	9	9	5	55.56%
**2018	7	7	3	42.85%

Date: Student's Initials: Initial only after you have had sufficient time to read and understand the information.

150% TABLE OPTIONAL

Students Completing After within 150% of Published Program Length

		Graduates	Completion Rate
9)	0	0%
7	7	0	0%
-	108.000	ProgramAvailable for Graduation97	i ogi ulli i i i i i i i i i i i i i i i i i

** Included if the program is more than one year in length.



Job Placement Rates (includes data for the two calendar years prior to reporting)

Calendar Year	Number of Student Who Began Program	Number of Graduate	Graduates Available for Employment	Graduates Employed in the Field	Placement Rate Employed in the Field
**2017	9	5	5	3	60%
**2018	7	3	3	0	0%

You may obtain from the institution a list of the employment positions determined to be in the field for which a student received education and training. Student can obtain this information from Director of Admissions by requesting the information in writing.

Gainful Employment Categories (includes data for the two calendar years prior to reporting)

Part Time vs. Full Time Employment

Calendar Year	"Part-Time" Graduates Employed in the field 20 to 29 hours per week	"Full-Time" Graduates Employed in at least 30 hours per week	Total Graduates Employed in the Field
**2017	3	0	3
**2018	0	0	0



Single Position vs. Concurrent Aggregated Positions

Calendar Year	Graduates Employed in the field in the single position	Graduates Employed in the field in concurrent aggregated positions	Total Graduates Employed in the Field
**2017	3	0	3
**2018	0	0	0

Self-Employed/Freelance Positions

Calendar Year	Graduates Employed who are self-employed or working freelance	Total Graduates Employed in the Field
**2017	0	3
**2018	0	0

Institutional Employment

Calendar Year	Graduates Employed in the field who are employed by the institution, an employer owned by the institution, or an employer who shares ownership with the institution	Total Graduates Employed in the Field
**2017	0	3
**2018	0	0

Student's Initials: _____ Date: _____

Initial only after you have had sufficient time to read and understand the information.

IF the majority of graduates from this program obtain jobs in self-employment or freelance work add: This program may result in freelance or self-employment.

- The work available to graduates of this program is usually for freelance or self-employment.
- This type of work may not be consistent.
- The period of employment can range from one day to weeks to several months.
- Hours worked in a day or week may be more or less than the traditional 8 hour work day or 40 hour work week.
- You can expect to spend unpaid time expanding your networks, advertising, promoting your services, or honing your skills.
- Once graduates begin to work freelance or are self-employed, they will be asked to provide documentation that they are employed as such so that they may be counted as placed for our job placement records.
- Students initialing this disclosure understand that either a majority or all of this school's graduates are employed in this manner and understand what comprises this work style.



License Examination Passage Rates (includes data for the two calendar years prior to reporting)

Calendar Year	Number of Graduates in Calendar Year	Number of Graduates Taking Exam	Number Who Passed First Available Exam	Number Who Failed First Available Exam	Passage Rate
**2017	0	4	4	0	100%
**2017	7		1	2	33.33%
**2018	3	3	1	2	55.5570

Licensure examination passage data is not available from the state agency administering the examination. We are unable to collect data from graduates.

Student's Initials: _____ Date: _____ Date: _____ Initial only after you have had sufficient time to read and understand the information.

Salary and Wage Information(includes data for the two calendar years prior to reporting)

Annual Salary and Wages Reported for Graduates Employed in the Field

Calendar Year	Graduates Available for Employment	Graduates Employed in Field	\$5,000- \$10,000	\$10,001- \$15,000	\$25,001- 30,000	\$30,001- \$35,001	No Salary Information Reported
**2017	5	3	2	1	0	0	0
	5	0	0	0	0	0	0
**2018	0	0	0	U			

A list of sources used to substantiate salary disclosures is available from the school. **Student can obtain this information from Director of Admissions by requesting the information in writing.**


Student's Initials: _____ Date: _____ Initial only after you have had sufficient time to read and understand the information. Cost of Educational Program

Total charges for the program for students completing on-time in 2017: <u>\$12,950.00</u> Additional charges may be incurred if the program is not completed on-time

Total charges for the program for students completing on-time in 2018: <u>\$12,950.00</u> Additional charges may be incurred if the program is not completed on-time.

2205 W. ARTESIA BOULEVARD REDONDO BEACH, CA 90278 Phone: (310) 370-7464 Fax: (310) 370-8227 www.rbbeautycollege.com

REDONDO BEACH BEAUTY COLLEGE



Federal Student Loan Debt

Calendar Year	Most recent three year cohort default rate, as reported by the United State Department of Education. 1	The percentage of enrolled students in 2017 and 2018 receiving federal student loans to pay for this program.	The percentage of graduates in 2017 and 2018 who took out federal student loans to pay for this program	The average amount of federal student loan debt of 2017 and 2018 graduates who took out federal student loans at this institution.
2017	0	0	0	0
2018	0	14	0	0

The percentage of students who defaulted on their federal student loans is called the Cohort Default Rate (CDR). It shows the percentage of this school's students who were more than 270 days (9 months) behind on their federal student loans within three years of when the first payment was due. This is the most recent CDR reported by the U.S. Department of Education.

Student's Initials: _____ Date: _____ Date: _____ Initial only after you have had sufficient time to read and understand the information.

This fact sheet is filed with the Bureau for Private Postsecondary Education. Regardless of any information you may have relating to completion rates, placement rates, starting salaries, or license exam passage rates, this fact sheet contains the information as calculated pursuant to state law.

Any questions a student may have regarding this fact sheet that have not been satisfactorily answered by the institution may be directed to the Bureau for Private Postsecondary Education at 2535 Capitol Oaks Drive, Suite 400, Sacramento, CA 95833, www.bppe.ca.gov, toll-free telephone number (888) 370-7589 or by fax (916) 263-1897.

Student Name-Print

Student Signature

School Official

Date

Date


REDONDO BEACH BEAUTY COLLEGE 2205 W. ARTESIA BOULEVARD REDONDO BEACH, CA 90278 Phone: (310) 370-7464 Fax: (310) 370-8227



www.rbbeautycollege.com

Definitions

- Number of Students Who Began the Program" means the number of students who began a program who were scheduled to complete the program within 100% of the published program length within the reporting calendar year and excludes all students who cancelled during the cancellation period.
- "Students Available for Graduation" is the number of students who began the program minus the number of students who have died, been incarcerated, or been called to active military duty.
- "Number of On-time Graduates" is the number of students who completed the program within 100% of the published program length within the reporting calendar year.
- "On-time Completion Rate" is the number of on-time graduates divided by the number of students available for graduation.
- "150% Graduates" is the number of students who completed the program within 150% of the program length (includes on-time graduates).
- "150% Completion Rate" is the number of students who completed the program in the reported calendar year within 150% of the published program length, including on-time graduates, divided by the number of students available for graduation.
- "Graduates Available for Employment" means the number of graduates minus the number of graduates unavailable for employment.
- "Graduates Unavailable for Employment" means the graduate who, after graduation, dies, become incarcerated, are called to active military duty, are international students that leave the United States or do not have a visa allowing employment in the United States, or are continuing their education in an accredited or bureau-approved postsecondary institution.
- "Graduates employed in the Field" means a graduate who beginning within six months after a student completes the applicable educational program are gainfully employed, whose employment has been reported, and for whom the institution has documented verification of employment. For occupations for which the state requires passing an examination, the six months period begins after the announcement of the examination results for the first examination available after a student completes an applicable educational program.
- "Placement Rate Employed in the Field" is calculated by dividing the number of graduates gainfully employed in the field by the number of graduates available for employment.
- "Number of Graduates Taking Exam" is the number of graduates who took the first available exam in the reported calendar year.
- "First Available Exam Date" is the date for the first available exam after a student completed a program.
- "Passage Rate" is calculated by dividing the number of graduates who passed the exam by the number of graduates who took the reported licensing exam.
- "Number Who Passed First Available Exam" is the number of graduates who took and passed the first available licensing exam after completing the program.
- "Salary" is as reported by graduate or graduate's employer.
- "No Salary Information Reported" is the number of graduates for whom, after making reasonable attempts, the school was not able to obtain salary information.



STUDENT'S RIGHT TO CANCEL

The student has the right to cancel the enrollment agreement and obtain a full refund of charges paid, less a reasonable deposit or registration fee not to exceed one hundred fifty dollars (\$150), if notice of cancellation is made through attendance at the first class session (first day of class to "first class day", or the seven days after enrollment was signed), whichever is later.

To obtain a refund, the student must provide a written notice to:

Redondo Beach Beauty College 2205 W. Artesia Blvd., Redondo Beach, CA 90278 Phone (310)370-7464 Fax (310)370-8227 Email: rbbeautycollege@yahoo.com

If the institution gave the student any equipment, the student shall return the equipment within 30 days following the date of the Notice of Cancellation. If the student fails to return the equipment within this 30 day-period, the institution may retain that portion of the consideration paid by the student equal to the documented cost to the institution of the equipment and shall refund the portion of the consideration exceeding the documented cost to the institution of the equipment within 10 days after the period within which the student is required to return the equipment. The student may retain the equipment without further obligation to pay for it.

SCHOOL PERFORMANCE FACT SHEET Calendar Years 2017 & 2018

PROGRAM NAME: ESTHETICIAN

PROGRAM LENGTH: 600 ho

600 hours 15-30 Weeks

On-Time Completion Rates: (Graduation Rates)

Includes data for the two calendar years prior to reporting

Calendar Year	Number of Students Who Began Program	Students Available for Graduation	Number of on-time Graduates	On-time Completion Rate
**2017	7	7	7	100%
**2018	15	15	14	93.33%

Student's Initials: _____ Date: _____ Initial only after you have had sufficient time to read and understand the information.

150% TABLE OPTIONAL (Program less than one year)

Students Completing After Published Program Length - 150% completion Rate (101-150%)

Calendar Year	Number of Students Who Began Program	Students Available for Graduation	150% Graduates	150% Completion Rate
**2017	7	7	0	0%
**2018	15	15	0	0%

** Included if the program is more than one year in length.



Job Placement Rates (includes data for the two calendar years prior to reporting)

	Calendar Year	Number of Student Who Began Program	Number of Graduate	Graduates Available for Employment	Graduates Employed in the Field	Placement Rate Employed in the Field
	**2017	7	7	7	4	57.14%
-	**2018	15	14	14	7	50%

You may obtain from the institution a list of the employment positions determined to be in the field for which a student received education and training. Student can obtain this information from Director of Admissions by requesting the information in writing.

Gainful Employment Categories (includes data for the two calendar years prior to reporting)

Part Time vs. Full Time Employment

Calendar Year	"Part-Time" Graduates Employed in the field 20 to 29 hours per week	"Full-Time" Graduates Employed in at least 30 hours per week	Total Graduates Employed in the Field
**2017	3	1	4
**2018	4	3	7



Single Position vs. Concurrent Aggregated Positions

Calendar Year	Graduates Employed in the field in the single position	Graduates Employed in the field in concurrent aggregated positions	Total Graduates Employed in the Field
**2017	3	0	3
**2018	7	0	7

Self-Employed/Freelance Positions

Calendar Year	Graduates Employed who are self-employed or working freelance	Total Graduates Employed in the Field
**2017	1	3
**2018	0	7

Institutional Employment

Calendar Year	Graduates Employed in the field who are employed by the institution, an employer owned by the institution, or an employer who shares ownership with the institution	Total Graduates Employed in the Field
**2017	0	3
**2018	0	7

Student's Initials: _____ Date: _____ Initial only after you have had sufficient time to read and understand the information.

IF the majority of graduates from this program obtain jobs in self-employment or freelance work add: This program may result in freelance or self-employment.

- the work available to graduates of this program is usually for freelance or self-employment.
- This type of work may not be consistent.
- The period of employment can range from one day to weeks to several months.
- Hours worked in a day or week may be more or less than the traditional 8 hour work day or 40 hour work week.
- You can expect to spend unpaid time expanding your networks, advertising, promoting your services, or honing your skills.
- Once graduates begin to work freelance or are self-employed, they will be asked to provide documentation that they are employed as such so that they may be counted as placed for our job placement records.
- Students initialing this disclosure understand that either a majority or all of this school's graduates are employed in this manner and understand what comprises this work style.



License Examination Passage Rates (includes data for the two calendar years prior to reporting)

Calendar Year	Number of Graduates in Calendar Year	Number of Graduates Taking Exam	Number Who Passed First Available Exam	Number Who Failed First Available Exam	Passage Rate
**2017	7	5	5	0	100%
**2018	14	13	10	3	76.92%

Licensure examination passage data is not available from the state agency administering the examination. We are unable to collect data from graduates.

Student's Initials: _____ Date: _____ Initial only after you have had sufficient time to read and understand the information.

Salary and Wage Information(includes data for the two calendar years prior to reporting) Annual Salary and Wages Reported for Graduates Employed in the Field

Calendar Year	Graduates Available for Employment	Graduates Employed in Field	\$10,000- \$15,000	\$15,001- \$20,000	\$20,001- 30,000	\$30,001- \$35,001	No Salary Information Reported
**2017	7	4	1	3	0	0	0
**2018	14	7	4	3	0	0	0

A list of sources used to substantiate salary disclosures is available from the school. Student can obtain this information from Director of Admissions by requesting the information in writing.

Student's Initials: _____ Date: _____ Initial only after you have had sufficient time to read and understand the information.

Cost of Educational Program

Total charges for the program for students completing on-time <u>in 2017: \$6,500.00</u> Additional charges may be incurred if the program is not completed on-time.

Total charges for the program for students completing on-time <u>in 2018: \$6,500.00</u> Additional charges may be incurred if the program is not completed on-time.

Federal Student Loan Debt

Calendar	Most recent three year	The percentage of	The percentage of	The average amount
Year	cohort default rate, as reported by the United State Department of Education. 1	enrolled students in 2017 and 2018 receiving federal student loans to pay for this program.	graduates in 2017 and 2018 who took out federal student loans to pay for this program	of federal student loan debt of 2017 and 2018 graduates who took out federal student loans at this institution.
			100	
2017	0	43	100	\$5,445
2018	0	60	100	\$32,692

The percentage of students who defaulted on their federal student loans is called the Cohort Default Rate (CDR). It shows the percentage of this school's students who were more than 270 days (9 months) behind on their federal student loans within three years of when the first payment was due. This is the most recent CDR reported by the U.S. Department of Education.

Student's Initials: _____ Date: _____ Initial only after you have had sufficient time to read and understand the information.

This fact sheet is filed with the Bureau for Private Postsecondary Education. Regardless of any information you may have relating to completion rates, placement rates, starting salaries, or license exam passage rates, this fact sheet contains the information as calculated pursuant to state law.

Any questions a student may have regarding this fact sheet that have not been satisfactorily answered by the institution may be directed to the Bureau for Private Postsecondary Education at 2535 Capitol Oaks Drive, Suite 400, Sacramento, CA 95833, www.bppe.ca.gov, toll-free telephone number (888) 370-7589 or by fax (916) 263-1897.

Student Name-Print

Student Signature

School Official



Date

Date



Definitions

- Number of Students Who Began the Program" means the number of students who began a program who were scheduled to complete the program within 100% of the published program length within the reporting calendar year and excludes all students who cancelled during the cancellation period.
- "Students Available for Graduation" is the number of students who began the program minus the number of students who have died, been incarcerated, or been called to active military duty.
- "Number of On-time Graduates" is the number of students who completed the program within 100% of the published program length within the reporting calendar year.
- "On-time Completion Rate" is the number of on-time graduates divided by the number of students available for graduation.
- "150% Graduates" is the number of students who completed the program within 150% of the program length (includes on-time graduates).
- "150% Completion Rate" is the number of students who completed the program in the reported calendar year within 150% of the published program length, including on-time graduates, divided by the number of students available for graduation.
- "Graduates Available for Employment" means the number of graduates minus the number of graduates unavailable for employment.
- "Graduates Unavailable for Employment" means the graduate who, after graduation, dies, become incarcerated, are called to active military duty, are international students that leave the United States or do not have a visa allowing employment in the United States, or are continuing their education in an accredited or bureau-approved postsecondary institution.
- "Graduates employed in the Field" means a graduate who beginning within six months after a student completes the applicable educational program are gainfully employed, whose employment has been reported, and for whom the institution has documented verification of employment. For occupations for which the state requires passing an examination, the six months period begins after the announcement of the examination results for the first examination available after a student completes an applicable educational program.
- "Placement Rate Employed in the Field" is calculated by dividing the number of graduates gainfully employed in the field by the number of graduates available for employment.
- "Number of Graduates Taking Exam" is the number of graduates who took the first available exam in the reported calendar year.
- "First Available Exam Date" is the date for the first available exam after a student completed a program.
- "Passage Rate" is calculated by dividing the number of graduates who passed the exam by the number of graduates who took the reported licensing exam.
- "Number Who Passed First Available Exam" is the number of graduates who took and passed the first available licensing exam after completing the program.
- "Salary" is as reported by graduate or graduate's employer.
- "No Salary Information Reported" is the number of graduates for whom, after making reasonable attempts, the school was not able to obtain salary information.




STUDENT'S RIGHT TO CANCEL

The student has the right to cancel the enrollment agreement and obtain a full refund of charges paid, less a reasonable deposit or registration fee not to exceed one hundred fifty dollars (\$150), if notice of cancellation is made through attendance at the first class session (first day of class to "first class day", or the seven days after enrollment was signed), whichever is later.

To obtain a refund, the student must provide a written notice to:

Redondo Beach Beauty College, 2205 W. Artesia Blvd., Redondo Beach, CA 90278. Phone (310)370-7464 Fax (310)370-8227 Email: rbbeautycollege@yahoo.com

If the institution gave the student any equipment, the student shall return the equipment within 30 days following the date of the Notice of Cancellation. If the student fails to return the equipment within this 30 day-period, the institution may retain that portion of the consideration paid by the student equal to the documented cost to the institution of the equipment and shall refund the portion of the consideration exceeding the documented cost to the institution of the equipment within 10 days after the period within which the student is required to return the equipment. The student may retain the equipment without further obligation to pay for it.



SCHOOL PERFORMANCE FACT SHEET Calendar Years 2017 & 2018

Includes data for the two calendar years prior to reporting

PROGRAM NAME: MANICURING

PROGRAM LENGTH: 400 hou

400 hours 10-20 Weeks

On-Time Completion Rates: (Graduation Rates0

Calendar Year	Number of Students Who Began Program	Students Available for Graduation	Number of on-time Graduates	On-time Completion Rate
**2017	24	24	24	100%
**2018	52	52	51	98.07%

Student's Initials: _____ Date: _____ Initial only after you have had sufficient time to read and understand the information.

150% TABLE OPTIONAL (Program less than one year)

Students Completing After within 150% of Published Program Length

Calendar Year	Number of Students Who Began Program after within 150%	Students Available for Graduation	150% Graduates	150% Completion Rate
**2017	24	24	0	0%
**2018	52	52	0	0%

** Included if the program is more than one year in length.



Job Placement Rates (includes data for the two calendar years prior to reporting)

Calendar Year	Number of Student Who Began Program	Number of Graduate	Graduates Available for Employment	Graduates Employed in the Field	Placement Rate Employed in the Field
**2017	24	24	24	16	66.67%
**2018	52	51	51	31	60.79%

You may obtain from the institution a list of the employment positions determined to be in the field for which a student received education and training. Student can obtain this information from Director of Admissions by requesting the information in writing.

Gainful Employment Categories (includes data for the two calendar years prior to reporting)

Part Time vs. Full Time Employment

Calendar Year	"Part-Time" Graduates Employed in the field 20 to 29 hours per week	"Full-Time" Graduates Employed in at least 30 hours per week	Total Graduates Employed in the Field
**2017	9	5	14
**2018	27	4	31



Single Position vs. Concurrent Aggregated Positions

Calendar Year	Graduates Employed in the field in the single position	Graduates Employed in the field in concurrent aggregated positions	Total Graduates Employed in the Field
**2017	16	0	16
**2018	31	0	31

Self-Employed/Freelance Positions

Calendar Year	Graduates Employed who are self-employed or working freelance	Total Graduates Employed in the Field
**2017	0	16
**2018	0	31

Institutional Employment

Calendar Year	Graduates Employed in the field who are employed by the institution, an employer owned by the institution, or an employer who shares ownership with the institution	Total Graduates Employed in the Field
**2017	0	16
**2018	0	31

Student's Initials: _____ Date: _____ Initial only after you have had sufficient time to read and understand the information.

IF the majority of graduates from this program obtain jobs in self-employment or freelance work add: This program may result in freelance or self-employment.

• the work available to graduates of this program is usually for freelance or self-employment.

- This type of work may not be consistent.
- The period of employment can range from one day to weeks to several months.
- Hours worked in a day or week may be more or less than the traditional 8 hour work day or 40 hour work week.
- You can expect to spend unpaid time expanding your networks, advertising, promoting your services, or honing your skills.
- Once graduates begin to work freelance or are self-employed, they will be asked to provide documentation that they are employed as such so that they may be counted as placed for our job placement records.
- Students initialing this disclosure understand that either a majority or all of this school's graduates are employed in this manner and understand what comprises this work style.



License Examination Passage Rates (includes data for the two calendar years prior to reporting)

Calendar Year	Number of Graduates in Calendar Year	Number of Graduates Taking Exam	Number Who Passed First Available Exam	Number Who Failed First Available Exam	Passage Rate
**2017	24	19	19	0	100%
**2018	51	47	35	12	74%

Licensure examination passage data is not available from the state agency administering the examination. We are unable to collect data from graduates.

Student's Initials: _____ Date: _____ Initial only after you have had sufficient time to read and understand the information.

Salary and Wage Information(includes data for the two calendar years prior to reporting) Annual Salary and Wages Reported for Graduates Employed in the Field

Calendar Year	Graduates Available for Employment	Graduates Employed in Field	\$5,000- \$10,000	\$10,001- \$15,000	\$25,001- 30,000	\$30,001- \$35,001	No Salary Info Reported
**2017	24	16	0	0	0	0	0
**2018	51	31	12	10	0	0	9

A list of sources used to substantiate salary disclosures is available from the school. Student can obtain this information from Director of Admissions by requesting the information in writing.

Student's Initials: _____ Date: _____ Initial only after you have had sufficient time to read and understand the information. Cost of Educational Program

Total charges for the program for students completing on-time <u>in 2017: \$1,350.00</u> Additional charges may be incurred if the program is not completed on-time.

Total charges for the program for students completing on-time <u>in 2018: \$1,500.00</u> Additional charges may be incurred if the program is not completed on-time.



Federal Student Loan Debt

Calendar	Most recent three year	The percentage of	The percentage of	The average amount
Year	cohort default rate, as	enrolled students in	graduates in 2017	of federal student
	reported by the United	2017 and 2018 receiving	and 2018 who took	loan debt of 2017
	State Department of	federal student loans to	out federal student	and 2018 graduates
	Education. 1	pay for this program.	loans to pay for this	who took out
			program	federal student loans
				at this institution.
2017	0	0	0	0
2018	0	0	0	0

The percentage of students who defaulted on their federal student loans is called the Cohort Default Rate (CDR). It shows the percentage of this school's students who were more than 270 days (9 months) behind on their federal student loans within three years of when the first payment was due. This is the most recent CDR reported by the U.S. Department of Education.

Student's Initials: _____ Date: _____ Date: _____ Initial only after you have had sufficient time to read and understand the information.

This fact sheet is filed with the Bureau for Private Postsecondary Education. Regardless of any information you may have relating to completion rates, placement rates, starting salaries, or license exam passage rates, this fact sheet contains the information as calculated pursuant to state law.

Any questions a student may have regarding this fact sheet that have not been satisfactorily answered by the institution may be directed to the Bureau for Private Postsecondary Education at 2535 Capitol Oaks Drive, Suite 400, Sacramento, CA 95833, www.bppe.ca.gov, toll-free telephone number (888) 370-7589 or by fax (916) 263-1897.

Student Name-Print

Student Signature

School Official

Date

Date



COLLEGE

Definitions

- Number of Students Who Began the Program" means the number of students who began a program who • were scheduled to complete the program within 100% of the published program length within the reporting calendar year and excludes all students who cancelled during the cancellation period.
- "Students Available for Graduation" is the number of students who began the program minus the • number of students who have died, been incarcerated, or been called to active military duty.
- "Number of On-time Graduates" is the number of students who completed the program within 100% of • the published program length within the reporting calendar year.
- "On-time Completion Rate" is the number of on-time graduates divided by the number of students available for graduation.
- "150% Graduates" is the number of students who completed the program within 150% of the program • length (includes on-time graduates).
- "150% Completion Rate" is the number of students who completed the program in the reported • calendar year within 150% of the published program length, including on-time graduates, divided by the number of students available for graduation.
- "Graduates Available for Employment" means the number of graduates minus the number of graduates • unavailable for employment.
- "Graduates Unavailable for Employment" means the graduate who, after graduation, dies, become • incarcerated, are called to active military duty, are international students that leave the United States or do not have a visa allowing employment in the United States, or are continuing their education in an accredited or bureau-approved postsecondary institution.
- "Graduates employed in the Field" means a graduate who beginning within six months after a student . completes the applicable educational program are gainfully employed, whose employment has been reported, and for whom the institution has documented verification of employment. For occupations for which the state requires passing an examination, the six months period begins after the announcement of the examination results for the first examination available after a student completes an applicable educational program.
- "Placement Rate Employed in the Field" is calculated by dividing the number of graduates gainfully • employed in the field by the number of graduates available for employment.
- "Number of Graduates Taking Exam" is the number of graduates who took the first available exam in . the reported calendar year.
- "First Available Exam Date" is the date for the first available exam after a student completed a program. .
- "Passage Rate" is calculated by dividing the number of graduates who passed the exam by the number . of graduates who took the reported licensing exam.
- "Number Who Passed First Available Exam" is the number of graduates who took and passed the first ۲ available licensing exam after completing the program.
- "Salary" is as reported by graduate or graduate's employer. .
- "No Salary Information Reported" is the number of graduates for whom, after making reasonable . attempts, the school was not able to obtain salary information.



STUDENT'S RIGHT TO CANCEL

The student has the right to cancel the enrollment agreement and obtain a full refund of charges paid, less a reasonable deposit or registration fee not to exceed one hundred fifty dollars (\$150), if notice of cancellation is made through attendance at the first class session (first day of class to "first class day", or the seven days after enrollment was signed), whichever is later.

To obtain a refund, the student must provide a written notice to:

Redondo Beach Beauty College 2205 W. Artesia Blvd Redondo Beach, CA 90278 Phone (310)370-7464 Fax (310)370-8227 Email: rbbeautycollege@yahoo.com

If the institution gave the student any equipment, the student shall return the equipment within 30 days following the date of the Notice of Cancellation. If the student fails to return the equipment within this 30 dayperiod, the institution may retain that portion of the consideration paid by the student equal to the documented cost to the institution of the equipment and shall refund the portion of the consideration exceeding the documented cost to the institution of the equipment within 10 days after the period within which the student is required to return the equipment. The student may retain the equipment without further obligation to pay for it.



SCHOOL PERFORMANCE FACT SHEET Calendar Years 2017 & 2018

600 hours 15-30 Weeks PROGRAM NAME: TEACHER TRAINING PROGRAM LENGTH:

On-Time Completion Rates: (Graduation Rates)

Includes data for the two calendar years prior to reporting

Calendar Year	Number of Students Who Began Program	Students Available for Graduation	Number of on-time Graduates	On-time Completion Rate
**2017	0	0	0	0
**2018	0	0	0	0

Date:

Student's Initials: Initial only after you have had sufficient time to read and understand the information.

150% TABLE OPTIONAL (Program less than one year)

Students Completing After within 150% of Published Program Length

Calendar Year	Number of Students Who Began Program	Students Available for Graduation	150% Graduates	150% Completion Rate
**2017	0	0	0	0
**2018	0	0	0	0

** Included if the program is more than one year in length.



Job Placement Rates (includes data for the two calendar years prior to reporting)

Calendar Year	Number of Student Who Began Program	Number of Graduate	Graduates Available for Employment	Graduates Employed in the Field	Placement Rate Employed in the Field
**2017	0	0	0	0	0
**2017 **2018	0	0	0	0	0

You may obtain from the institution a list of the employment positions determined to be in the field for which a student received education and training. Student can obtain this information from Director of Admissions by requesting the information in writing.

<u>Gainful Employment Categories (includes data for the two calendar years prior to reporting)</u> Part Time vs. Full Time Employment

Calendar Year	"Part-Time" Graduates Employed in the field 20 to 29 hours per week	"Full-Time" Graduates Employed in at least 30 hours per week	Total Graduates Employed in the Field
**2017	0	0	0
**2018	0	0	0



Single Position vs. Concurrent Aggregated Positions

Calendar Year	Graduates Employed in the field in the single position	Graduates Employed in the field in concurrent aggregated positions	Total Graduates Employed in the Field
**2017	0	0	0
**2018	0	0	0

Self-Employed/Freelance Positions

Calendar Year	Graduates Employed who are self-employed or working freelance	Total Graduates Employed in the Field
**2017	0	0
**2018	0	0

Institutional Employment

institution, or an employer who shares ownership	Total Graduates Employed in the Field
0	0
0	0
	by the institution, an employer owned by the

Student's Initials: _____ Date: _____ Initial only after you have had sufficient time to read and understand the information.

IF the majority of graduates from this program obtain jobs in self-employment or freelance work add: This program may result in freelance or self-employment.

- the work available to graduates of this program is usually for freelance or self-employment.
- This type of work may not be consistent.
- The period of employment can range from one day to weeks to several months.
- Hours worked in a day or week may be more or less than the traditional 8 hour work day or 40 hour work week.
- You can expect to spend unpaid time expanding your networks, advertising, promoting your services, or honing your skills.
- Once graduates begin to work freelance or are self-employed, they will be asked to provide documentation that they are employed as such so that they may be counted as placed for our job placement records.
- Students initialing this disclosure understand that either a majority or all of this school's graduates are employed in this manner and understand what comprises this work style.



License Examination Passage Rates (includes data for the two calendar years prior to reporting)

Calendar Year	Number of Graduates in Calendar Year	Number of Graduates Taking Exam	Number Who Passed First Available Exam	Number Who Failed First Available Exam	Passage Rate
**2017	0	0	0	0	0
	0	0	0	0	0
**2018	0	0	0	0	

Licensure examination passage data is not available from the state agency administering the examination. We are unable to collect data from graduates for this program

Student's Initials: _____ Date: _____ Date: _____ Initial only after you have had sufficient time to read and understand the information.

Salary and Wage Information(includes data for the two calendar years prior to reporting)

Annual Salary and Wages Reported for Graduates Employed in the Field

Calendar Year	Graduates Available for Employment	Graduates Employed in Field	\$15,000- \$20,000	\$20,001- \$25,000	\$25,001- 30,000	\$30,001- \$35,001	No Salary Information Reported
**2017	0	0	0	0	0	0	0
**2017	0	0	0	0	0	0	0

A list of sources used to substantiate salary disclosures is available from the school. Student can obtain this information from Director of Admissions by requesting the information in writing.

Student's Initials: _____ Date: _____ Initial only after you have had sufficient time to read and understand the information. Cost of Educational Program

Total charges for the program for students completing on-time in 2017<u>: \$5,450.00</u> Additional charges may be incurred if the program is not completed on-time.

Total charges for the program is not completed on time. Total charges for the program for students completing on-time in 2018: \$5,450.00 Additional charges may be incurred if the program is not completed on-time.



Federal Student Loan Debt

Calendar Year	Most recent three year cohort default rate, as reported by the United State Department of Education. 1	The percentage of enrolled students in 2017 and 2018 receiving federal student loans to pay for this program.	The percentage of graduates in 2017 and 2018 who took out federal student loans to pay for this program	The average amount of federal student loan debt of 2017 and 2018 graduates who took out federal student loans at this institution.
2017	0	0	0	0
2018	0	0	0	0

The percentage of students who defaulted on their federal student loans is called the Cohort Default Rate (CDR). It shows the percentage of this school's students who were more than 270 days (9 months) behind on their federal student loans within three years of when the first payment was due. This is the most recent CDR reported by the U.S. Department of Education.

Student's Initials: _____ Date: _____ Initial only after you have had sufficient time to read and understand the information.

This fact sheet is filed with the Bureau for Private Postsecondary Education. Regardless of any information you may have relating to completion rates, placement rates, starting salaries, or license exam passage rates, this fact sheet contains the information as calculated pursuant to state law.

Any questions a student may have regarding this fact sheet that have not been satisfactorily answered by the institution may be directed to the Bureau for Private Postsecondary Education at 2535 Capitol Oaks Drive, Suite 400, Sacramento, CA 95833, www.bppe.ca.gov, toll-free telephone number (888) 370-7589 or by fax (916) 263-1897.

Student Name-Print

Student Signature

Date

School Official


Date





Definitions

- Number of Students Who Began the Program" means the number of students who began a program who were scheduled to complete the program within 100% of the published program length within the reporting calendar year and excludes all students who cancelled during the cancellation period.
- "Students Available for Graduation" is the number of students who began the program minus the number of students who have died, been incarcerated, or been called to active military duty.
- "Number of On-time Graduates" is the number of students who completed the program within 100% of the published program length within the reporting calendar year.
- "On-time Completion Rate" is the number of on-time graduates divided by the number of students available for graduation.
- "150% Graduates" is the number of students who completed the program within 150% of the program length (includes on-time graduates).
- "150% Completion Rate" is the number of students who completed the program in the reported calendar year within 150% of the published program length, including on-time graduates, divided by the number of students available for graduation.
- "Graduates Available for Employment" means the number of graduates minus the number of graduates unavailable for employment.
- "Graduates Unavailable for Employment" means the graduate who, after graduation, dies, become incarcerated, are called to active military duty, are international students that leave the United States or do not have a visa allowing employment in the United States, or are continuing their education in an accredited or bureau-approved postsecondary institution.
- "Graduates employed in the Field" means a graduate who beginning within six months after a student completes the applicable educational program are gainfully employed, whose employment has been reported, and for whom the institution has documented verification of employment. For occupations for which the state requires passing an examination, the six months period begins after the announcement of the examination results for the first examination available after a student completes an applicable educational program.
- "Placement Rate Employed in the Field" is calculated by dividing the number of graduates gainfully employed in the field by the number of graduates available for employment.
- "Number of Graduates Taking Exam" is the number of graduates who took the first available exam in the reported calendar year.
- "First Available Exam Date" is the date for the first available exam after a student completed a program.
- "Passage Rate" is calculated by dividing the number of graduates who passed the exam by the number of graduates who took the reported licensing exam.
- "Number Who Passed First Available Exam" is the number of graduates who took and passed the first available licensing exam after completing the program.
- "Salary" is as reported by graduate or graduate's employer.
- "No Salary Information Reported" is the number of graduates for whom, after making reasonable attempts, the school was not able to obtain salary information.



STUDENT'S RIGHT TO CANCEL

The student has the right to cancel the enrollment agreement and obtain a full refund of charges paid, less a reasonable deposit or registration fee not to exceed one hundred fifty dollars (\$150), if notice of cancellation is made through attendance at the first class session (first day of class to "first class day", or the seven days after enrollment was signed), whichever is later.

To obtain a refund, the student must provide a written notice to:

Redondo Beach Beauty College 2205 W. Artesia Blvd Redondo Beach, CA 90278 Phone (310)370-7464 Fax (310)370-8227 Email: rbbeautycollege@yahoo.com

If the institution gave the student any equipment, the student shall return the equipment within 30 days following the date of the Notice of Cancellation. If the student fails to return the equipment within this 30 dayperiod, the institution may retain that portion of the consideration paid by the student equal to the documented cost to the institution of the equipment and shall refund the portion of the consideration exceeding the documented cost to the institution of the equipment within 10 days after the period within which the student is required to return the equipment. The student may retain the equipment without further obligation to pay for it.