



SCHOOL PERFORMANCE FACT SHEET CALENDAR YEARS 2018 & 2019

Dental Assistant - 900 hours, 40 weeks

<u>On-Time Completion Rates (Graduation Rates)</u> <u>Includes data for the two calendar years prior to reporting</u>

Calendar	Number of Students	Students	Number of	On-time
Year	Who Began the	Available for	On-Time	Completion
Iear	Program	Graduation	Graduates	Rate
2019	17	17	2	12%
2018	8	8	0	0%

Student's Initials: _____ Date: ____

Initial only after you have had sufficient time to read and understand the information.

Students Completing Within 150% of the Published Program Length

Calendar Year	Number of Students Who Began the Program	Students Available for Graduation	150% Graduates	150% Completion Rate
2019	17	17	13	77%
2018	8	8	7	88%

Student's Initials: _____ Date: _____ Initial only after you have had sufficient time to read and understand the information.

Published: December 1, 2020

www.cbd.edu



Job Placement Rates

Includes data for the two calendar years prior to reporting

Calendar Year	Number of Students Who Began Program	Number of Graduates	Graduates Available for Employment	Graduates Employed in the Field	Placement Rate % Employed in the Field
2019	17	13	13	10	77%
2018	8	7	7	6	86%

You may obtain from the institution a list of the employment positions determined to be in the field for which a student received education and training. You can obtain this information from Career Services Department.

Gainfully Employed Categories

Includes data for the two calendar years prior to reporting

Calendar Year	Graduate Employed in the Field 20-29 Hours Per Week	Graduates Employed in the Field at Least 30 Hours Per Week	Total Graduates Employed in the Field
2019	0	10	10
2018	0	6	6

Part-Time vs. Full-Time Employment

Single Position vs. Concurrent Aggregated Position

Calendar Year		Graduates Employed in the Field in Concurrent Aggregated Positions	
2019	10	10	10
2018	6	0	6

Published: December 1, 2020

www.cbd.edu



Self-Employed / Freelance Positions

Calendar Year	Graduates Employed who are Self- Employed or Working Freelance	Total Graduates Employed in the Field
2019	0	10
2018	0	6

Institutional Employment

Calendar Year	Graduates Employed in the Field who are Employed by the Institution, an Employer Owned by the Institution, or an Employer who Shares Ownership with the Institution.	Total Graduates Employed in the Field
2019	0	10
2018	0	6

Student's Initials: _____ Date: _____ Initial only after you have had sufficient time to read and understand the information.

Published: December 1, 2020



<u>License Examination Passage Rates – Not Applicable</u> (*includes data for the two calendar years prior to reporting*)

It is not currently mandatory in state of California that graduates take any licensing or credentialing examination upon successful program completion.

С	alendar Year	Number of Graduates in Calendar Year	Number of Graduates Taking Exam	Number Who Passed First Available Exam	Number Who Failed First Available Exam	Passage Rate
	2019	N/A	N/A	N/A	N/A	N/A
	2018	N/A	N/A	N/A	N/A	N/A

Student's Initials: _____ Date: _____

Initial only after you have had sufficient time to read and understand the information.

Salary and Wage Information (includes data for the two calendar years prior to reporting)

Annual salary and wages reported for graduates employed in the field.

Calendar	Graduates	Graduates	\$15,001	\$20,001	\$25,001	\$30,001	\$35,001	No Salary
Year	Available for	Employed	-	-	-	-	-	Information
Year	Employment	in Field	\$20,000	\$25 <i>,</i> 000	\$30,000	\$35 <i>,</i> 000	\$40,000	Reported
2019	13	10	0	1	5	0	2	2
2018	7	6	0	4	2	0	0	0

A list of sources used to substantiate salary disclosures is available from the school. You can obtain this information from the Career Services Department.

Student's Initials: _____ Date: _____ Initial only after you have had sufficient time to read and understand the information.

Published: December 1, 2020			www.cbd.edu					
	~							

Page 4 of 9



Cost of Educational Program

Total charges for the program for students completing on-time in 2019: \$15,497.00 Total charges may be higher for students that do not completed on-time.

Total charges for the program for students completing on-time in 2018: \$15,497.00. Total charges may be higher for students that do not completed on-time

Student's Initials: _____ Date: _____ Initial only after you have had sufficient time to read and understand the information.

Federal Student Loan Debt

Calendar	Most recent	The percentage	The percentage	The average
Year	three year	of enrolled	of graduates in	amount of
	cohort default	students in	2018/19 who took	federal student
	rate, as reported	2018/19	out federal	loan debt of
	by the United	receiving	student loans to	2018/19
	State	federal student	pay for this	graduates who
	Department of	loans, in the	program.	took out federal
	Education. ¹	program.		student loans at
				this institution.
2019	1.3	92%	89%	\$9,512.00
2018	4.5	90%	86%	\$9,516.00

¹The percentage of students who defaulted on their federal student loans is called the Cohort Default Rate (CDR). It shows the percentage of this school's students who were more than 270 days (9 months) behind on their federal student loans within three years of when the first payment was due. This is the most recent CDR reported by the U.S. Department of Education.

Student's Initials: _____ Date: _____ Initial only after you have had sufficient time to read and understand the information.

Published: December 1, 2020www.cbd.eduPage 5 of 9Surgical Technology | Pharmacy Technician | AAS in Diagnostic Medical Sonography
Medical Assistant | AAS in Physical Therapist Assistant | AAS in Occupational Therapy AssistantPage 5 of 9

Dental Assistant | AAS in Magnetic Resonance Imaging | AAS in Surgical Technology BS in Health Science | AS in Health Information Technology



This fact sheet is filed with the Bureau for Private Postsecondary Education. Regardless of any information you may have relating to completion rates, placement rates, starting salaries, or license exam passage rates, this fact sheet contains the information as calculated pursuant to state law.

Any questions a student may have regarding this fact sheet that have not been satisfactorily answered by the institution may be directed to the Bureau for Private Postsecondary Education at 1747 N. Market Blvd., Suite 225, Sacramento, CA 95834, www.bppe.ca.gov, toll-free telephone number (888) 370-7589 or by fax (916) 263-1897.

Student Name - Print

Student Signature

School Official

Date

Date

Published: December 1, 2020

www.cbd.edu

Page 6 of 9



Definitions

- "Number of Students Who Began the Program" means the number of students who began a program who were scheduled to complete the program within 100% of the published program length within the reporting calendar year and excludes all students who cancelled during the cancellation period.
- "Students Available for Graduation" is the number of students who began the program minus the number of students who have died, been incarcerated, or been called to active military duty.
- "Number of On-time Graduates" is the number of students who completed the program within 100% of the published program length within the reporting calendar year.
- "On-time Completion Rate" is the number of on-time graduates divided by the number of students available for graduation.
- "150% Graduates" is the number of students who completed the program within 150% of the program length (includes on-time graduates).
- "150% Completion Rate" is the number of students who completed the program in the reported calendar year within 150% of the published program length, including on-time graduates, divided by the number of students available for graduation.
- "Graduates Available for Employment" means the number of graduates minus the number of graduates unavailable for employment.
- "Graduates Unavailable for Employment" means the graduates who, after graduation, die, become incarcerated, are called to active military duty, are international students that leave the United States or do not have a visa allowing employment in the United States, or are continuing their education in an accredited or bureau-approved postsecondary institution.
- "Graduates Employed in the Field" means graduates who beginning within six months after a student completes the applicable educational program are gainfully employed, whose employment has been reported, and for whom the institution has documented verification of employment. For occupations for which the state requires passing an examination, the six months period begins after the announcement of the examination results for the first examination available after a student completes an applicable educational program.
- "Placement Rate Employed in the Field" is calculated by dividing the number of graduates gainfully employed in the field by the number of graduates available for employment.
- "Number of Graduates Taking Exam" is the number of graduates who took the first available exam in the reported calendar year.
- "First Available Exam Date" is the date for the first available exam after a student completed a program.

Published: December 1, 2020



- "Passage Rate" is calculated by dividing the number of graduates who passed the exam by the number of graduates who took the reported licensing exam.
- "Number Who Passed First Available Exam" is the number of graduates who took and passed the first available licensing exam after completing the program.
- "Salary" is as reported by graduate or graduate's employer.
- "No Salary Information Reported" is the number of graduates for whom, after making reasonable attempts, the school was not able to obtain salary information.

Published: December 1, 2020

CBDCollege

STUDENT'S RIGHT TO CANCEL

You have the right to cancel your program of instruction, without any penalty or obligations, through attendance at the first session or the seventh (7) calendar day after enrollment, whichever is later. After the end of the cancellation period, you also have the right to stop school at any time; and you have the right to receive a pro rata refund if you have completed 60 percent or less of the hours scheduled in the current payment period in your program through the last day of attendance.

Cancellation of this agreement can occur up to: ____

Date

- 1) Cancellation may occur when the student provides a written notice of cancellation at the following address: CBD College, 3699 Wilshire Blvd., Fourth Floor, Los Angeles, CA 90010. This can be done by mail or by hand delivery.
- 2) The written notice of cancellation, if sent by mail, is effective when deposited in the mail properly addressed with proper postage.
- 3) The written notice of cancellation need not take any particular form and, however expressed, it is effective if it shows that the student no longer wishes to be bound by the Enrollment Agreement.
- 4) If the Enrollment Agreement is cancelled the school will refund the student any money he/she paid, less a registration or administration fee not to exceed \$75.00, and less any deduction for equipment not returned in good condition, within 45 days after the notice of cancellation is received.
- 5) Cancellations due to denial of an applicant: If an applicant is denied enrollment by the institution, or if a prospective international student has his/her visa application denied, a full refund of all tuition and fees paid will be made to the applicant.
- 6) Cancellations due to program cancellation: If the institution cancels a program subsequent to a student's enrollment, the institution will refund all monies paid by the student.
- 7) Cancellation Prior to the Start of Class or No Show: If an applicant accepted by the institution cancels prior to the start of scheduled classes or never attends class (no-show), the institution will refund all monies paid, less a registration or administration fee not to exceed \$75.00.
- 8) Cancellation after the start of class: The policy for students who cancel after the start of the class are stated in the foregoing No. 1 of this section.

Published: December 1, 2020



SCHOOL PERFORMANCE FACT SHEET **CALENDAR YEARS 2018 & 2019**

AAS in Diagnostic Medical Sonography - 2250 hours, 86 weeks

On-Time Completion Rates (Graduation Rates) Includes data for the two calendar years prior to reporting

Calendar	Number of Students	Students	Number of	On-time	
Year	Who Began the	Available for	On-Time	Completion	
Iear	Program	Graduation	Graduates	Rate	
2019	93	93	73	79%	
2018	125	125	97	78%	

Student's Initials: _____ Date: ____

Initial only after you have had sufficient time to read and understand the information.

Students Completing Within 150% of the Published Program Length

Calendar Year	Number of Students Who Began the Program	Students Available for Graduation	150% Graduates	150% Completion Rate
2019	93	93	92	99%
2018	125	125	122	98%
2017	77	77	61	79%
2016	98	98	64	62%

Student's Initials: Date:

Initial only after you have had sufficient time to read and understand the information.

Published: December 1, 2020	www.cbd.edu	Page 1 of 9
	armacy Technician AAS in Diagnostic	
	ical Therapist Assistant AAS in Occu Magnetic Resonance Imaging AAS in	1 10

BS in Health Science | AS in Health Information Technology



Job Placement Rates

Includes data for the two calendar years prior to reporting

Calendar Year	Number of Students Who Began Program	Number of Graduates	Graduates Available for Employment	Graduates Employed in the Field	Placement Rate % Employed in the Field
2019	93	92	92	61	66%
2018	125	122	122	93	76%

You may obtain from the institution a list of the employment positions determined to be in the field for which a student received education and training. You can obtain this information from Career Services Department.

Gainfully Employed Categories

Includes data for the two calendar years prior to reporting

Calendaı Year	Graduate Employed in the Field 20-29 Hours Per Week	Graduates Employed in the Field at Least 30 Hours Per Week	Total Graduates Employed in the Field
2019	22	39	61
2018	39	54	93

Part-Time vs. Full-Time Employment

Single Position vs. Concurrent Aggregated Position

Calendar Year		Graduates Employed in the Field in Concurrent Aggregated Positions	
2019	61	0	61
2018	93	0	93

Published: December 1, 2020

www.cbd.edu



Self-Employed / Freelance Positions

Calendar Year	Graduates Employed who are Self- Employed or Working Freelance	Total Graduates Employed in the Field
2019	0	61
2018	0	93

Institutional Employment

Calendar Year	Graduates Employed in the Field who are Employed by the Institution, an Employer Owned by the Institution, or an Employer who Shares Ownership with the Institution.	Total Graduates Employed in the Field
2019	0	61
2018	0	93

Student's Initials: _____ Date: _____ Initial only after you have had sufficient time to read and understand the information.

Published: December 1, 2020



License Examination Passage Rates - Not Applicable (includes data for the two calendar years prior to reporting)

It is not currently mandatory in state of California that graduates take any licensing or credentialing examination upon successful program completion.

Calendar Year	Number of Graduates in Calendar Year	Number of Graduates Taking Exam	Number Who Passed First Available Exam	Number Who Failed First Available Exam	Passage Rate
2019	N/A	N/A	N/A	N/A	N/A
2018	N/A	N/A	N/A	N/A	N/A

Student's Initials: Date:

Initial only after you have had sufficient time to read and understand the information.

Salary and Wage Information

(includes data for the two calendar years prior to reporting)

Annual salary and wages reported for graduates employed in the field.

Calendar	Graduates			\$15,001	\$20,001	\$25,001	\$30,001	\$35,001	\$40,001
Year	Available for			-	-	-	-	-	-
ICal	Employment	in Field	\$15,000	\$20,000	\$25,000	\$30,000	\$35,000	\$40,000	\$45,000
2019	92	61	0	3	10	2	3	3	5
2018	122	93	0	16	3	5	7	6	12

Calendar	\$45,001	\$50,001	\$55,001	\$60,001	\$65,001	\$70,001	\$75,001	\$80,001	No Salary
	-	-	-	-	-	-	-	-	Information
Year	\$50,000	\$55,000	\$60,000	\$65,000	\$70,000	\$75,000	\$80,000	\$85,000	Reported
2019	2	18	5	2	3	3	1	1	0
2018	7	16	3	6	7	3	1	1	0

A list of sources used to substantiate salary disclosures is available from the school. You can obtain this information from the Career Services Department.

Student's Initials: _____ Date: ____

Initial only after you have had sufficient time to read and understand the information.

Published: December 1, 2020	www.cbd.edu	Page 4 of 9
Surgical Techr	ology Pharmacy Technician AAS in Diagnostic Medical Sonograph	hy

Medical Assistant | AAS in Physical Therapist Assistant | AAS in Occupational Therapy Assistant Dental Assistant | AAS in Magnetic Resonance Imaging | AAS in Surgical Technology

BS in Health Science | AS in Health Information Technology



Cost of Educational Program

Total charges for the program for students completing on-time in 2019: \$39,993.00. Total charges may be higher for students that do not completed on-time.

Total charges for the program for students completing on-time in 2018: \$39,993.00. Total charges may be higher for students that do not completed on-time

> Student's Initials: _____ Date: _____ Initial only after you have had sufficient time to read and understand the information.

Federal Student Loan Debt

Calendar	Most recent	The percentage	The percentage	The average
Year	three year	of enrolled	of graduates in	amount of
	cohort default	students in	2018/19 who took	federal student
	rate, as reported	2018/19	out federal	loan debt of
	by the United	receiving	student loans to	2018/19
	State	federal student	pay for this	graduates who
	Department of	loans, in the	program.	took out federal
	Education. ¹	program.		student loans at
				this institution.
2019	1.3	93%	91%	\$19,482.00
2018	4.5	96%	95%	\$19,196.00

¹The percentage of students who defaulted on their federal student loans is called the Cohort Default Rate (CDR). It shows the percentage of this school's students who were more than 270 days (9 months) behind on their federal student loans within three years of when the first payment was due. This is the most recent CDR reported by the U.S. Department of Education.

Student's Initials: _____ Date: _____ Initial only after you have had sufficient time to read and understand the information.

 Published: December 1, 2020
 www.cbd.edu
 Page 5 of 9

 Surgical Technology | Pharmacy Technician | AAS in Diagnostic Medical Sonography
 Nulli | AAS in Line (AAS) | Diagnostic Medical Sonography

Medical Assistant | AAS in Physical Therapist Assistant | AAS in Occupational Therapy Assistant Dental Assistant | AAS in Magnetic Resonance Imaging | AAS in Surgical Technology BS in Health Science | AS in Health Information Technology



This fact sheet is filed with the Bureau for Private Postsecondary Education. Regardless of any information you may have relating to completion rates, placement rates, starting salaries, or license exam passage rates, this fact sheet contains the information as calculated pursuant to state law.

Any questions a student may have regarding this fact sheet that have not been satisfactorily answered by the institution may be directed to the Bureau for Private Postsecondary Education at 1747 N. Market Blvd., Suite 225, Sacramento, CA 95834, www.bppe.ca.gov, toll-free telephone number (888) 370-7589 or by fax (916) 263-1897.

Student Name - Print

Student Signature

School Official

Date

Date

Published: December 1, 2020

www.cbd.edu

Page 6 of 9



Definitions

- "Number of Students Who Began the Program" means the number of students who began a program who were scheduled to complete the program within 100% of the published program length within the reporting calendar year and excludes all students who cancelled during the cancellation period.
- "Students Available for Graduation" is the number of students who began the program minus the number of students who have died, been incarcerated, or been called to active military duty.
- "Number of On-time Graduates" is the number of students who completed the program within 100% of the published program length within the reporting calendar year.
- "On-time Completion Rate" is the number of on-time graduates divided by the number of students available for graduation.
- "150% Graduates" is the number of students who completed the program within 150% of the program length (includes on-time graduates).
- "150% Completion Rate" is the number of students who completed the program in the reported calendar year within 150% of the published program length, including on-time graduates, divided by the number of students available for graduation.
- "Graduates Available for Employment" means the number of graduates minus the number of graduates unavailable for employment.
- "Graduates Unavailable for Employment" means the graduates who, after graduation, die, become incarcerated, are called to active military duty, are international students that leave the United States or do not have a visa allowing employment in the United States, or are continuing their education in an accredited or bureau-approved postsecondary institution.
- "Graduates Employed in the Field" means graduates who beginning within six months after a student completes the applicable educational program are gainfully employed, whose employment has been reported, and for whom the institution has documented verification of employment. For occupations for which the state requires passing an examination, the six months period begins after the announcement of the examination results for the first examination available after a student completes an applicable educational program.
- "Placement Rate Employed in the Field" is calculated by dividing the number of graduates gainfully employed in the field by the number of graduates available for employment.
- "Number of Graduates Taking Exam" is the number of graduates who took the first available exam in the reported calendar year.
- "First Available Exam Date" is the date for the first available exam after a student completed a program.

Published: December 1, 2020



- "Passage Rate" is calculated by dividing the number of graduates who passed the exam by the number of graduates who took the reported licensing exam.
- "Number Who Passed First Available Exam" is the number of graduates who took and passed the first available licensing exam after completing the program.
- "Salary" is as reported by graduate or graduate's employer.
- "No Salary Information Reported" is the number of graduates for whom, after making reasonable attempts, the school was not able to obtain salary information.

Published: December 1, 2020

CBDCollege

STUDENT'S RIGHT TO CANCEL

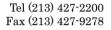
You have the right to cancel your program of instruction, without any penalty or obligations, through attendance at the first session or the seventh (7) calendar day after enrollment, whichever is later. After the end of the cancellation period, you also have the right to stop school at any time; and you have the right to receive a pro rata refund if you have completed 60 percent or less of the hours scheduled in the current payment period in your program through the last day of attendance.

Cancellation of this agreement can occur up to: ____

Date

- 1) Cancellation may occur when the student provides a written notice of cancellation at the following address: CBD College, 3699 Wilshire Blvd., Fourth Floor, Los Angeles, CA 90010. This can be done by mail or by hand delivery.
- 2) The written notice of cancellation, if sent by mail, is effective when deposited in the mail properly addressed with proper postage.
- 3) The written notice of cancellation need not take any particular form and, however expressed, it is effective if it shows that the student no longer wishes to be bound by the Enrollment Agreement.
- 4) If the Enrollment Agreement is cancelled the school will refund the student any money he/she paid, less a registration or administration fee not to exceed \$75.00, and less any deduction for equipment not returned in good condition, within 45 days after the notice of cancellation is received.
- 5) Cancellations due to denial of an applicant: If an applicant is denied enrollment by the institution, or if a prospective international student has his/her visa application denied, a full refund of all tuition and fees paid will be made to the applicant.
- 6) Cancellations due to program cancellation: If the institution cancels a program subsequent to a student's enrollment, the institution will refund all monies paid by the student.
- 7) Cancellation Prior to the Start of Class or No Show: If an applicant accepted by the institution cancels prior to the start of scheduled classes or never attends class (no-show), the institution will refund all monies paid, less a registration or administration fee not to exceed \$75.00.
- 8) Cancellation after the start of class: The policy for students who cancel after the start of the class are stated in the foregoing No. 1 of this section.

Published: December 1, 2020





SCHOOL PERFORMANCE FACT SHEET CALENDAR YEARS 2018 & 2019

Medical Assistant - 920 hours, 41 weeks

<u>On-Time Completion Rates (Graduation Rates)</u> <u>Includes data for the two calendar years prior to reporting</u>

Calendar	Number of Students	Students	Number of	On-time	
	Year Who Began the		On-Time	Completion	
Iear	Program	Graduation	Graduates	Rate	
2019	44	44	0	0%	
2018	28	28	0	0%	

Student's Initials: _____ Date: ____

Initial only after you have had sufficient time to read and understand the information.

Students Completing Within 150% of the Published Program Length

Calendar Year	Number of Students Who Began the Program	Students Available for Graduation	150% Graduates	150% Completion Rate
2019	44	44	37	84%
2018	28	28	28	100%

Student's Initials: _____ Date: _____ Initial only after you have had sufficient time to read and understand the information.

Published: December 1, 2020

www.cbd.edu



Job Placement Rates

Includes data for the two calendar years prior to reporting

Calendar Year	Number of Students Who Began Program	Number of Graduates	Graduates Available for Employment	Graduates Employed in the Field	Placement Rate % Employed in the Field
2019	44	37	37	27	73%
2018	28	28	28	17	61%

You may obtain from the institution a list of the employment positions determined to be in the field for which a student received education and training. You can obtain this information from Career Services Department.

Gainfully Employed Categories

Includes data for the two calendar years prior to reporting

Calendar Year	Graduate Employed in the Field 20-29 Hours Per Week	Graduates Employed in the Field at Least 30 Hours Per Week	Total Graduates Employed in the Field
2019	3	24	27
2018	2	15	17

Part-Time vs. Full-Time Employment

Single Position vs. Concurrent Aggregated Position

Calendar Year		Graduates Employed in the Field in Concurrent Aggregated Positions	
2019	27	0	27
2018	17	0	17

Published: December 1, 2020

www.cbd.edu



Self-Employed / Freelance Positions

Calendar Year	Graduates Employed who are Self- Employed or Working Freelance	Total Graduates Employed in the Field
2019	0	27
2018	0	17

Institutional Employment

Calendar Year	Graduates Employed in the Field who are Employed by the Institution, an Employer Owned by the Institution, or an Employer who Shares Ownership with the Institution.	Total Graduates Employed in the Field
2019	0	27
2018	0	17

Student's Initials: _____ Date: _____ Initial only after you have had sufficient time to read and understand the information.

Published: December 1, 2020



<u>License Examination Passage Rates – Not Applicable</u> (*includes data for the two calendar years prior to reporting*)

It is not currently mandatory in state of California that graduates take any licensing or credentialing examination upon successful program completion.

Calendar Year	Number of Graduates in Calendar Year	Number of Graduates Taking Exam	Number Who Passed First Available Exam	Number Who Failed First Available Exam	Passage Rate
2019	N/A	N/A	N/A	N/A	N/A
2018	N/A	N/A	N/A	N/A	N/A

Student's Initials: _____ Date: _____ Initial only after you have had sufficient time to read and understand the information.

Salary and Wage Information (includes data for the two calendar years prior to reporting)

Annual salary and wages reported for graduates employed in the field.

	Graduates	Graduates	\$10,001	\$15,001	\$20,001	\$25,001	\$30,001	\$35,001	No Salary
	Available for			-	-	-	-		Information
	Employment	in Field	\$15,000	\$20,000	\$25,000	\$30,000	\$35 <i>,</i> 000	\$40,000	Reported
2019	37	27	0	0	5	10	7	1	4
2018	28	17	0	7	1	3	5	1	0

A list of sources used to substantiate salary disclosures is available from the school. You can obtain this information from the Career Services Department.

Student's Initials: _____ Date: _____ Initial only after you have had sufficient time to read and understand the information.

www.cbd.edu



Cost of Educational Program

Total charges for the program for students completing on-time in 2019: \$15,497.00. Total charges may be higher for students that do not completed on-time.

Total charges for the program for students completing on-time in 2018: \$15,497.00. Total charges may be higher for students that do not completed on-time

Student's Initials: _____ Date: _____ Initial only after you have had sufficient time to read and understand the information.

Federal Student Loan Debt

Calendar	Most recent	The percentage	The percentage	The average
Year	three year	of enrolled	of graduates in	amount of
	cohort default	students in	2017/18 who took	federal student
	rate, as reported	2017/18	out federal	loan debt of
	by the United	receiving	student loans to	2017/18
	State	federal student	pay for this	graduates who
	Department of	loans, in the	program.	took out federal
	Education. ¹	program.		student loans at
				this institution.
2019	1.3	96%	88%	\$9,546.00
2018	4.5	98%	86%	\$9,502.00

¹The percentage of students who defaulted on their federal student loans is called the Cohort Default Rate (CDR). It shows the percentage of this school's students who were more than 270 days (9 months) behind on their federal student loans within three years of when the first payment was due. This is the most recent CDR reported by the U.S. Department of Education.

Student's Initials: _____ Date: _____ Initial only after you have had sufficient time to read and understand the information.

 Published: December 1, 2020
 www.cbd.edu
 Page 5 of 9

 Surgical Technology | Pharmacy Technician | AAS in Diagnostic Medical Sonography
 Medical Assistant | AAS in Physical Therapist Assistant | AAS in Occupational Therapy Assistant

Dental Assistant | AAS in Magnetic Resonance Imaging | AAS in Surgical Technology

BS in Health Science | AS in Health Information Technology



This fact sheet is filed with the Bureau for Private Postsecondary Education. Regardless of any information you may have relating to completion rates, placement rates, starting salaries, or license exam passage rates, this fact sheet contains the information as calculated pursuant to state law.

Any questions a student may have regarding this fact sheet that have not been satisfactorily answered by the institution may be directed to the Bureau for Private Postsecondary Education at 1747 N. Market Blvd., Suite 225, Sacramento, CA 95834, www.bppe.ca.gov, toll-free telephone number (888) 370-7589 or by fax (916) 263-1897.

Student Name - Print

Student Signature

School Official

Date

Date

Published: December 1, 2020

www.cbd.edu

Page 6 of 9



Definitions

- "Number of Students Who Began the Program" means the number of students who began a program who were scheduled to complete the program within 100% of the published program length within the reporting calendar year and excludes all students who cancelled during the cancellation period.
- "Students Available for Graduation" is the number of students who began the program minus the number of students who have died, been incarcerated, or been called to active military duty.
- "Number of On-time Graduates" is the number of students who completed the program within 100% of the published program length within the reporting calendar year.
- "On-time Completion Rate" is the number of on-time graduates divided by the number of students available for graduation.
- "150% Graduates" is the number of students who completed the program within 150% of the program length (includes on-time graduates).
- "150% Completion Rate" is the number of students who completed the program in the reported calendar year within 150% of the published program length, including on-time graduates, divided by the number of students available for graduation.
- "Graduates Available for Employment" means the number of graduates minus the number of graduates unavailable for employment.
- "Graduates Unavailable for Employment" means the graduates who, after graduation, die, become incarcerated, are called to active military duty, are international students that leave the United States or do not have a visa allowing employment in the United States, or are continuing their education in an accredited or bureau-approved postsecondary institution.
- "Graduates Employed in the Field" means graduates who beginning within six months after a student completes the applicable educational program are gainfully employed, whose employment has been reported, and for whom the institution has documented verification of employment. For occupations for which the state requires passing an examination, the six months period begins after the announcement of the examination results for the first examination available after a student completes an applicable educational program.
- "Placement Rate Employed in the Field" is calculated by dividing the number of graduates gainfully employed in the field by the number of graduates available for employment.
- "Number of Graduates Taking Exam" is the number of graduates who took the first available exam in the reported calendar year.
- "First Available Exam Date" is the date for the first available exam after a student completed a program.

Published: December 1, 2020



- "Passage Rate" is calculated by dividing the number of graduates who passed the exam by the number of graduates who took the reported licensing exam.
- "Number Who Passed First Available Exam" is the number of graduates who took and passed the first available licensing exam after completing the program.
- "Salary" is as reported by graduate or graduate's employer.
- "No Salary Information Reported" is the number of graduates for whom, after making reasonable attempts, the school was not able to obtain salary information.

Published: December 1, 2020

CBDCollege

STUDENT'S RIGHT TO CANCEL

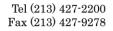
You have the right to cancel your program of instruction, without any penalty or obligations, through attendance at the first session or the seventh (7) calendar day after enrollment, whichever is later. After the end of the cancellation period, you also have the right to stop school at any time; and you have the right to receive a pro rata refund if you have completed 60 percent or less of the hours scheduled in the current payment period in your program through the last day of attendance.

Cancellation of this agreement can occur up to: ____

Date

- 1) Cancellation may occur when the student provides a written notice of cancellation at the following address: CBD College, 3699 Wilshire Blvd., Fourth Floor, Los Angeles, CA 90010. This can be done by mail or by hand delivery.
- 2) The written notice of cancellation, if sent by mail, is effective when deposited in the mail properly addressed with proper postage.
- 3) The written notice of cancellation need not take any particular form and, however expressed, it is effective if it shows that the student no longer wishes to be bound by the Enrollment Agreement.
- 4) If the Enrollment Agreement is cancelled the school will refund the student any money he/she paid, less a registration or administration fee not to exceed \$75.00, and less any deduction for equipment not returned in good condition, within 45 days after the notice of cancellation is received.
- 5) Cancellations due to denial of an applicant: If an applicant is denied enrollment by the institution, or if a prospective international student has his/her visa application denied, a full refund of all tuition and fees paid will be made to the applicant.
- 6) Cancellations due to program cancellation: If the institution cancels a program subsequent to a student's enrollment, the institution will refund all monies paid by the student.
- 7) Cancellation Prior to the Start of Class or No Show: If an applicant accepted by the institution cancels prior to the start of scheduled classes or never attends class (no-show), the institution will refund all monies paid, less a registration or administration fee not to exceed \$75.00.
- 8) Cancellation after the start of class: The policy for students who cancel after the start of the class are stated in the foregoing No. 1 of this section.

Published: December 1, 2020





SCHOOL PERFORMANCE FACT SHEET **CALENDAR YEARS 2018 & 2019**

AAS in Magnetic Resonance Imaging - 1816 hours, 64 weeks

On-Time Completion Rates (Graduation Rates) Includes data for the two calendar years prior to reporting

Calendar	Number of Students	Students	Number of	On-time	
Year	Who Began the	Available for	On-Time	Completion	
Iear	Program	Graduation	Graduates	Rate	
2019	18	18	17	94%	
2018	*	*	*	*	

Student's Initials: _____ Date: ____

Initial only after you have had sufficient time to read and understand the information.

Students Completing Within 150% of the Published Program Length

Calendar Year	Number of Students Who Began the Program	Students Available for Graduation	150% Graduates	150% Completion Rate
2019	18	18	17	94%
2018	*	*	*	*
2017	*	*	*	*
2016	*	*	*	*

Student's Initials: Date:

Initial only after you have had sufficient time to read and understand the information.

Published: December 1, 2020	www.cbd.edu	Page 1 of 9
Surgical Technology	Pharmacy Technician AAS in Diagnostic Medic	cal Sonography
Medical Assistant AAS in	Physical Therapist Assistant AAS in Occupation	al Therapy Assistant
Dental Assistant AA	AS in Magnetic Resonance Imaging AAS in Surgi	ical Technology

BS in Health Science | AS in Health Information Technology



Job Placement Rates

Includes data for the two calendar years prior to reporting

Calendar Year	Number of Students Who Began Program	Number of Graduates	Graduates Available for Employment	Graduates Employed in the Field	Placement Rate % Employed in the Field
2019	18	17	17	9	53%
2018	*	*	*	*	*

You may obtain from the institution a list of the employment positions determined to be in the field for which a student received education and training. You can obtain this information from Career Services Department.

Gainfully Employed Categories

Includes data for the two calendar years prior to reporting

Calendar Year	Graduate Employed in the Field 20-29 Hours Per Week	Graduates Employed in the Field at Least 30 Hours Per Week	Total Graduates Employed in the Field
2019	3	6	9
2018	*	*	*

Part-Time vs. Full-Time Employment

Single Position vs. Concurrent Aggregated Position

Calendar Year		Graduates Employed in the Field in Concurrent Aggregated Positions	Total Graduates Employed in the Field
2019	9	0	9
2018	*	*	*

Published: December 1, 2020

www.cbd.edu



Self-Employed / Freelance Positions

Calendar Year	Graduates Employed who are Self- Employed or Working Freelance	Total Graduates Employed in the Field
2019	0	9
2018	*	*

Institutional Employment

Calendar Year	Graduates Employed in the Field who are Employed by the Institution, an Employer Owned by the Institution, or an Employer who Shares Ownership with the Institution.	Total Graduates Employed in the Field
2019	0	9
2018	*	*

Student's Initials: _____ Date: _____ Initial only after you have had sufficient time to read and understand the information.

Published: December 1, 2020



<u>License Examination Passage Rates – Not Applicable</u> (*includes data for the two calendar years prior to reporting*)

It is not currently mandatory in state of California that graduates take any licensing or credentialing examination upon successful program completion.

Calendar Year	Number of Graduates in Calendar Year	Number of Graduates Taking Exam	Number Who Passed First Available Exam	Number Who Failed First Available Exam	Passage Rate
2019	N/A	N/A	N/A	N/A	N/A
2018	*	*	*	*	*

Student's Initials: _____ Date: _____

Initial only after you have had sufficient time to read and understand the information.

Salary and Wage Information (includes data for the two calendar years prior to reporting)

Annual salary and wages reported for graduates employed in the field.

Calendar	Graduates	Graduates	\$15,001	\$20,001	\$25,001	\$30,001	\$35,001	No Salary
Year	Available for	Employed	-	-	-	-	-	Information
rear	Employment	in Field	\$20,000	\$25,000	\$30,000	\$35 <i>,</i> 000	\$40,000	Reported
2019	17	9	0	1	0	0	0	8
2018	*	*	*	*	*	*	*	*

A list of sources used to substantiate salary disclosures is available from the school. You can obtain this information from the Career Services Department.

Student's Initials: _____ Date: _____ Initial only after you have had sufficient time to read and understand the information.

Published: December 1, 2020	www.cbd.edu	Page 4 of 9
Surgical Techr	nology Pharmacy Technician AAS in Diagnostic Medical S	onography

Medical Assistant | AAS in Physical Therapist Assistant | AAS in Occupational Therapy Assistant Dental Assistant | AAS in Magnetic Resonance Imaging | AAS in Surgical Technology

BS in Health Science | AS in Health Information Technology



Cost of Educational Program

Total charges for the program for students completing on-time in 2019: \$31,329.00. Total charges may be higher for students that do not completed on-time.

Total charges for the program for students completing on-time in 2018: \$31,329.00. Total charges may be higher for students that do not completed on-time

> Student's Initials: _____ Date: _____ Initial only after you have had sufficient time to read and understand the information.

Federal Student Loan Debt

Calendar	Most recent	The percentage	The percentage	The average
Year	three year	of enrolled	of graduates in	amount of
	cohort default	students in	2018/19 who took	federal student
	rate, as reported	2018/19	out federal	loan debt of
	by the United	receiving	student loans to	2018/19
	State	federal student	pay for this	graduates who
	Department of	loans, in the	program.	took out federal
	Education. ¹	program.		student loans at
				this institution.
2019	1.3	94%	88%	\$18,926.00
2018	4.5	90%	*	*

¹The percentage of students who defaulted on their federal student loans is called the Cohort Default Rate (CDR). It shows the percentage of this school's students who were more than 270 days (9 months) behind on their federal student loans within three years of when the first payment was due. This is the most recent CDR reported by the U.S. Department of Education.

Student's Initials: _____ Date: _____ Initial only after you have had sufficient time to read and understand the information.

 Published: December 1, 2020
 www.cbd.edu
 Page 5 of 9

 Surgical Technology | Pharmacy Technician | AAS in Diagnostic Medical Sonography
 Modical Assistant | AAS in Physical Therapity Assistant | AAS in Occupational Therapy Assistant | AAS in Physical Therapy Assistant | AAS | Physical Therapy Assistant | AAS | Physical Therapy Assistant | AAS | Physical Therapy Assistant | Physical Therapy Assista

Medical Assistant | AAS in Physical Therapist Assistant | AAS in Occupational Therapy Assistant Dental Assistant | AAS in Magnetic Resonance Imaging | AAS in Surgical Technology

BS in Health Science | AS in Health Information Technology



This fact sheet is filed with the Bureau for Private Postsecondary Education. Regardless of any information you may have relating to completion rates, placement rates, starting salaries, or license exam passage rates, this fact sheet contains the information as calculated pursuant to state law.

Any questions a student may have regarding this fact sheet that have not been satisfactorily answered by the institution may be directed to the Bureau for Private Postsecondary Education at 1747 N. Market Blvd., Suite 225, Sacramento, CA 95834, www.bppe.ca.gov, toll-free telephone number (888) 370-7589 or by fax (916) 263-1897.

Student Name - Print

Student Signature

School Official

Date

Date

Published: December 1, 2020

www.cbd.edu

Page 6 of 9



* = This program is new. Therefore, the number of students who graduate, the number of students who are placed, or the starting salary you can earn after finishing the educational program are unknown at this time. Information regarding general salary and placement statistics may be available from government sources or from the institution, but is not equivalent to actual performance data. This program was approved by the Bureau on 03/12/2018. As of 12/01/2021, two full years of data for this program will be available.

Definitions

- "Number of Students Who Began the Program" means the number of students who began a program who were scheduled to complete the program within 100% of the published program length within the reporting calendar year and excludes all students who cancelled during the cancellation period.
- "Students Available for Graduation" is the number of students who began the program minus the number of students who have died, been incarcerated, or been called to active military duty.
- "Number of On-time Graduates" is the number of students who completed the program within 100% of the published program length within the reporting calendar year.
- "On-time Completion Rate" is the number of on-time graduates divided by the number of students available for graduation.
- "150% Graduates" is the number of students who completed the program within 150% of the program length (includes on-time graduates).
- "150% Completion Rate" is the number of students who completed the program in the reported calendar year within 150% of the published program length, including on-time graduates, divided by the number of students available for graduation.
- "Graduates Available for Employment" means the number of graduates minus the number of graduates unavailable for employment.
- "Graduates Unavailable for Employment" means the graduates who, after graduation, die, become incarcerated, are called to active military duty, are international students that leave the United States or do not have a visa allowing employment in the United States, or are continuing their education in an accredited or bureau-approved postsecondary institution.
- "Graduates Employed in the Field" means graduates who beginning within six months after a student completes the applicable educational program are gainfully employed, whose employment has been reported, and for whom the institution has documented verification of employment. For occupations for which the state requires passing an examination, the six months period begins after the announcement of the examination results for the first examination available after a student completes an applicable educational program.

Published: December 1, 2020



- "Placement Rate Employed in the Field" is calculated by dividing the number of graduates gainfully employed in the field by the number of graduates available for employment.
- "Number of Graduates Taking Exam" is the number of graduates who took the first available exam in the reported calendar year.
- "First Available Exam Date" is the date for the first available exam after a student completed a program.
- "Passage Rate" is calculated by dividing the number of graduates who passed the exam by the number of graduates who took the reported licensing exam.
- "Number Who Passed First Available Exam" is the number of graduates who took and passed the first available licensing exam after completing the program.
- "Salary" is as reported by graduate or graduate's employer.
- "No Salary Information Reported" is the number of graduates for whom, after making reasonable attempts, the school was not able to obtain salary information.

CBDCollege

STUDENT'S RIGHT TO CANCEL

You have the right to cancel your program of instruction, without any penalty or obligations, through attendance at the first session or the seventh (7) calendar day after enrollment, whichever is later. After the end of the cancellation period, you also have the right to stop school at any time; and you have the right to receive a pro rata refund if you have completed 60 percent or less of the hours scheduled in the current payment period in your program through the last day of attendance.

Cancellation of this agreement can occur up to: ____

Date

- 1) Cancellation may occur when the student provides a written notice of cancellation at the following address: CBD College, 3699 Wilshire Blvd., Fourth Floor, Los Angeles, CA 90010. This can be done by mail or by hand delivery.
- 2) The written notice of cancellation, if sent by mail, is effective when deposited in the mail properly addressed with proper postage.
- 3) The written notice of cancellation need not take any particular form and, however expressed, it is effective if it shows that the student no longer wishes to be bound by the Enrollment Agreement.
- 4) If the Enrollment Agreement is cancelled the school will refund the student any money he/she paid, less a registration or administration fee not to exceed \$75.00, and less any deduction for equipment not returned in good condition, within 45 days after the notice of cancellation is received.
- 5) Cancellations due to denial of an applicant: If an applicant is denied enrollment by the institution, or if a prospective international student has his/her visa application denied, a full refund of all tuition and fees paid will be made to the applicant.
- 6) Cancellations due to program cancellation: If the institution cancels a program subsequent to a student's enrollment, the institution will refund all monies paid by the student.
- 7) Cancellation Prior to the Start of Class or No Show: If an applicant accepted by the institution cancels prior to the start of scheduled classes or never attends class (no-show), the institution will refund all monies paid, less a registration or administration fee not to exceed \$75.00.
- 8) Cancellation after the start of class: The policy for students who cancel after the start of the class are stated in the foregoing No. 1 of this section.

Published: December 1, 2020



SCHOOL PERFORMANCE FACT SHEET **CALENDAR YEARS 2018 & 2019**

AAS in Occupational Therapy Assistant - 1874 hours, 82 weeks

On-Time Completion Rates (Graduation Rates) Includes data for the two calendar years prior to reporting

Calendar	Number of Students	Students	Number of	On-time
Year	Who Began the	Available for	On-Time	Completion
Iear	Program	Graduation	Graduates	Rate
2019	45	45	26	58%
2018	53	53	46	87%

Student's Initials: _____ Date: ____

Initial only after you have had sufficient time to read and understand the information.

Students Completing Within 150% of the Published Program Length

Calendar Year	Number of Students Who Began the Program	Students Available for Graduation	150% Graduates	150% Completion Rate
2019	45	45	45	100%
2018	53	53	51	96%
2017	58	58	51	88%
2016	57	57	53	93%

Student's Initials: Date:

Initial only after you have had sufficient time to read and understand the information.

Published: December 1, 2020	www.cbd.edu	Page 1 of 9
	Pharmacy Technician AAS in Diagnostic M	0 1 0
Medical Assistant AAS in l	Physical Therapist Assistant AAS in Occupat	tional Therapy Assistant
Dental Assistant AA	AS in Magnetic Resonance Imaging AAS in St	urgical Technology



Job Placement Rates

Includes data for the two calendar years prior to reporting

Calendar Year	Number of Students Who Began Program	Number of Graduates	Graduates Available for Employment	Graduates Employed in the Field	Placement Rate % Employed in the Field
2019	45	45	45	21	47%
2018	53	51	51	33	65%

You may obtain from the institution a list of the employment positions determined to be in the field for which a student received education and training. You can obtain this information from Career Services Department.

Gainfully Employed Categories

Includes data for the two calendar years prior to reporting

Calendar Year	Graduate Employed in the Field 20-29 Hours Per Week	Graduates Employed in the Field at Least 30 Hours Per Week	Total Graduates Employed in the Field
2019	9	12	21
2018	12	21	33

Part-Time vs. Full-Time Employment

Single Position vs. Concurrent Aggregated Position

Calendar Year		Graduates Employed in the Field in Concurrent Aggregated Positions	
2019	21	0	21
2018	33	0	33

Published: December 1, 2020

www.cbd.edu



Self-Employed / Freelance Positions

Calendar Year	Graduates Employed who are Self- Employed or Working Freelance	Total Graduates Employed in the Field
2019	0	21
2018	0	33

Institutional Employment

Calendar Year	Graduates Employed in the Field who are Employed by the Institution, an Employer Owned by the Institution, or an Employer who Shares Ownership with the Institution.	Total Graduates Employed in the Field
2019	0	21
2018	0	33

Student's Initials: _____ Date: _____ Initial only after you have had sufficient time to read and understand the information.

Published: December 1, 2020



<u>License Examination Passage Rates – Not Applicable</u> (*includes data for the two calendar years prior to reporting*)

It is not currently mandatory in state of California that graduates take any licensing or credentialing examination upon successful program completion.

Calendar Year	Number of Graduates in Calendar Year	Number of Graduates Taking Exam	Number Who Passed First Available Exam	Number Who Failed First Available Exam	Passage Rate
2019	45	44	43	1	98%
2018	51	51	49	2	96%

Student's Initials: _____ Date: _____

Initial only after you have had sufficient time to read and understand the information.

Salary and Wage Information

(includes data for the two calendar years prior to reporting)

Annual salary and wages reported for graduates employed in the field.

Voar	Graduates Available for Employment	Employed	-	-	-	-	-	-
2019	45	21	1	0	0	2	1	0
2018	51	33	3	2	1	2	1	1

Calendar Vear	\$50,001 - \$55,000	-	-	-	-	-	-	Over \$100.000	No Salary Information Reported
2019	0	1	4	2	1	0	0	0	9
2018	2	0	10	2	2	1	2	0	4

A list of sources used to substantiate salary disclosures is available from the school. You can obtain this information from the Career Services Department.

Student's Initials: _____ Date: ____

Initial only after you have had sufficient time to read and understand the information.

Published: December 1, 2020	www.cbd.edu	Page 4 of 9			
Surgical Technology Pharmacy Technician AAS in Diagnostic Medical Sonography					
Medical Assistant AAS in	Physical Therapist Assistant AAS in Occupation	al Therapy Assistant			

Dental Assistant | AAS in Magnetic Resonance Imaging | AAS in Surgical Technology



Cost of Educational Program

Total charges for the program for students completing on-time in 2019: \$49,994.00. Total charges may be higher for students that do not completed on-time.

Total charges for the program for students completing on-time in 2018: \$49,994.00. Total charges may be higher for students that do not completed on-time

> Student's Initials: _____ Date: _____ Initial only after you have had sufficient time to read and understand the information.

Federal Student Loan Debt

Calendar	Most recent	The percentage	The percentage	The average
Year	three year	of enrolled	of graduates in	amount of
	cohort default	students in	2018/19 who took	federal student
	rate, as reported	2018/19	out federal	loan debt of
	by the United	receiving	student loans to	2018/19
	State	federal student	pay for this	graduates who
	Department of	loans, in the	program.	took out federal
	Education. ¹	program.		student loans at
				this institution.
2019	1.3	94%	92%	\$19,528.00
2018	4.5	97%	94%	\$19,396.00

¹The percentage of students who defaulted on their federal student loans is called the Cohort Default Rate (CDR). It shows the percentage of this school's students who were more than 270 days (9 months) behind on their federal student loans within three years of when the first payment was due. This is the most recent CDR reported by the U.S. Department of Education.

Student's Initials: _____ Date: _____ Initial only after you have had sufficient time to read and understand the information.

 Published: December 1, 2020
 www.cbd.edu
 Page 5 of 9

 Surgical Technology | Pharmacy Technician | AAS in Diagnostic Medical Sonography
 Nulli | AAS in Line | AAS in Diagnostic Medical Sonography

Medical Assistant | AAS in Physical Therapist Assistant | AAS in Occupational Therapy Assistant Dental Assistant | AAS in Magnetic Resonance Imaging | AAS in Surgical Technology BS in Health Science | AS in Health Information Technology



This fact sheet is filed with the Bureau for Private Postsecondary Education. Regardless of any information you may have relating to completion rates, placement rates, starting salaries, or license exam passage rates, this fact sheet contains the information as calculated pursuant to state law.

Any questions a student may have regarding this fact sheet that have not been satisfactorily answered by the institution may be directed to the Bureau for Private Postsecondary Education at 1747 N. Market Blvd., Suite 225, Sacramento, CA 95834, www.bppe.ca.gov, toll-free telephone number (888) 370-7589 or by fax (916) 263-1897.

Student Name - Print

Student Signature

School Official

Date

Date

Published: December 1, 2020

www.cbd.edu

Page 6 of 9



* = This program is new. Therefore, the number of students who graduate, the number of students who are placed, or the starting salary you can earn after finishing the educational program are unknown at this time. Information regarding general salary and placement statistics may be available from government sources or from the institution, but is not equivalent to actual performance data.

Definitions

- "Number of Students Who Began the Program" means the number of students who began a program who were scheduled to complete the program within 100% of the published program length within the reporting calendar year and excludes all students who cancelled during the cancellation period.
- "Students Available for Graduation" is the number of students who began the program minus the number of students who have died, been incarcerated, or been called to active military duty.
- "Number of On-time Graduates" is the number of students who completed the program within 100% of the published program length within the reporting calendar year.
- "On-time Completion Rate" is the number of on-time graduates divided by the number of students available for graduation.
- "150% Graduates" is the number of students who completed the program within 150% of the program length (includes on-time graduates).
- "150% Completion Rate" is the number of students who completed the program in the reported calendar year within 150% of the published program length, including on-time graduates, divided by the number of students available for graduation.
- "Graduates Available for Employment" means the number of graduates minus the number of graduates unavailable for employment.
- "Graduates Unavailable for Employment" means the graduates who, after graduation, die, become incarcerated, are called to active military duty, are international students that leave the United States or do not have a visa allowing employment in the United States, or are continuing their education in an accredited or bureau-approved postsecondary institution.
- "Graduates Employed in the Field" means graduates who beginning within six months after a student completes the applicable educational program are gainfully employed, whose employment has been reported, and for whom the institution has documented verification of employment. For occupations for which the state requires passing an examination, the six months period begins after the announcement of the examination results for the first examination available after a student completes an applicable educational program.

Published: December 1, 2020	www.cbd.edu	Page 7 of 9
0 00	Pharmacy Technician AAS in Diagnostic Me Physical Therapist Assistant AAS in Occupati	
	AS in Magnetic Resonance Imaging AAS in Su	10



- "Placement Rate Employed in the Field" is calculated by dividing the number of graduates gainfully employed in the field by the number of graduates available for employment.
- "Number of Graduates Taking Exam" is the number of graduates who took the first available exam in the reported calendar year.
- "First Available Exam Date" is the date for the first available exam after a student completed a program.
- "Passage Rate" is calculated by dividing the number of graduates who passed the exam by the number of graduates who took the reported licensing exam.
- "Number Who Passed First Available Exam" is the number of graduates who took and passed the first available licensing exam after completing the program.
- "Salary" is as reported by graduate or graduate's employer.
- "No Salary Information Reported" is the number of graduates for whom, after making reasonable attempts, the school was not able to obtain salary information.

CBDCollege

STUDENT'S RIGHT TO CANCEL


You have the right to cancel your program of instruction, without any penalty or obligations, through attendance at the first session or the seventh (7) calendar day after enrollment, whichever is later. After the end of the cancellation period, you also have the right to stop school at any time; and you have the right to receive a pro rata refund if you have completed 60 percent or less of the hours scheduled in the current payment period in your program through the last day of attendance.

Cancellation of this agreement can occur up to: ____

Date

- 1) Cancellation may occur when the student provides a written notice of cancellation at the following address: CBD College, 3699 Wilshire Blvd., Fourth Floor, Los Angeles, CA 90010. This can be done by mail or by hand delivery.
- 2) The written notice of cancellation, if sent by mail, is effective when deposited in the mail properly addressed with proper postage.
- 3) The written notice of cancellation need not take any particular form and, however expressed, it is effective if it shows that the student no longer wishes to be bound by the Enrollment Agreement.
- 4) If the Enrollment Agreement is cancelled the school will refund the student any money he/she paid, less a registration or administration fee not to exceed \$75.00, and less any deduction for equipment not returned in good condition, within 45 days after the notice of cancellation is received.
- 5) Cancellations due to denial of an applicant: If an applicant is denied enrollment by the institution, or if a prospective international student has his/her visa application denied, a full refund of all tuition and fees paid will be made to the applicant.
- 6) Cancellations due to program cancellation: If the institution cancels a program subsequent to a student's enrollment, the institution will refund all monies paid by the student.
- 7) Cancellation Prior to the Start of Class or No Show: If an applicant accepted by the institution cancels prior to the start of scheduled classes or never attends class (no-show), the institution will refund all monies paid, less a registration or administration fee not to exceed \$75.00.
- 8) Cancellation after the start of class: The policy for students who cancel after the start of the class are stated in the foregoing No. 1 of this section.

Published: December 1, 2020





SCHOOL PERFORMANCE FACT SHEET CALENDAR YEARS 2018 & 2019

Pharmacy Technician - 720 hours, 36 weeks

<u>On-Time Completion Rates (Graduation Rates)</u> <u>Includes data for the two calendar years prior to reporting</u>

Calendar	Number of Students	Students	Number of	On-time
Year	Who Began the	Available for	On-Time	Completion
Iear	Program	Graduation	Graduates	Rate
2019	25	25	5	20%
2018	31	31	11	35%

Student's Initials: _____ Date: ____

Initial only after you have had sufficient time to read and understand the information.

Students Completing Within 150% of the Published Program Length

Calendar Year	Number of Students Who Began the Program	Students Available for Graduation	150% Graduates	150% Completion Rate
2019	25	25	20	80%
2018	31	31	28	90%

Student's Initials: _____ Date: _____ Initial only after you have had sufficient time to read and understand the information.

Published: December 1, 2020

www.cbd.edu



Job Placement Rates

Includes data for the two calendar years prior to reporting

Calendar Year	Number of Students Who Began Program	Number of Graduates	Graduates Available for Employment	Graduates Employed in the Field	Placement Rate % Employed in the Field
2019	25	20	20	12	60%
2018	31	28	28	20	71%

You may obtain from the institution a list of the employment positions determined to be in the field for which a student received education and training. You can obtain this information from Career Services Department.

Gainfully Employed Categories

Includes data for the two calendar years prior to reporting

Calendar Year	Graduate Employed in the Field 20-29 Hours Per Week	Graduates Employed in the Field at Least 30 Hours Per Week	Total Graduates Employed in the Field
2019	5	7	12
2018	2	18	20

Part-Time vs. Full-Time Employment

Single Position vs. Concurrent Aggregated Position

Calendar Year		Graduates Employed in the Field in Concurrent Aggregated Positions	
2019	12	0	12
2018	20	0	20

Published: December 1, 2020

www.cbd.edu



Self-Employed / Freelance Positions

Calendar Year	Graduates Employed who are Self- Employed or Working Freelance	Total Graduates Employed in the Field
2019	0	12
2018	0	20

Institutional Employment

Calendar Year	Graduates Employed in the Field who are Employed by the Institution, an Employer Owned by the Institution, or an Employer who Shares Ownership with the Institution.	Total Graduates Employed in the Field
2019	0	12
2018	0	20

Student's Initials: _____ Date: _____ Initial only after you have had sufficient time to read and understand the information.

Published: December 1, 2020



<u>License Examination Passage Rates – Not Applicable</u> (*includes data for the two calendar years prior to reporting*)

It is not currently mandatory in state of California that graduates take any licensing or credentialing examination upon successful program completion.

(Calendar Year	Number of Graduates in Calendar Year	Number of Graduates Taking Exam	Number Who Passed First Available Exam	Number Who Failed First Available Exam	Passage Rate
	2019	N/A	N/A	N/A	N/A	N/A
	2018	N/A	N/A	N/A	N/A	N/A

Student's Initials: _____ Date: _____

Initial only after you have had sufficient time to read and understand the information.

Salary and Wage Information (includes data for the two calendar years prior to reporting)

Annual salary and wages reported for graduates employed in the field.

Calendar	Graduates			\$20,001	\$25,001	\$30,001	\$35,001	No Salary
Year	Available for	Employed	-	-	-	-	-	Information
rear	Employment	in Field	\$20,000	\$25,000	\$30,000	\$35 <i>,</i> 000	\$40,000	Reported
2019	20	12	1	1	2	3	1	4
2018	28	20	2	4	12	2	0	0

A list of sources used to substantiate salary disclosures is available from the school. You can obtain this information from the Career Services Department.

Student's Initials: _____ Date: _____ Initial only after you have had sufficient time to read and understand the information.

Published: December	1, 2020	www.cbd.edu		Page 4 of 9
Su	rgical Technology Pharmacy	Technician AAS in Diagnostic	Medical Sonography	

Medical Assistant | AAS in Physical Therapist Assistant | AAS in Occupational Therapy Assistant Dental Assistant | AAS in Magnetic Resonance Imaging | AAS in Surgical Technology



Cost of Educational Program

Total charges for the program for students completing on-time in 2019: \$12,398.00. Total charges may be higher for students that do not completed on-time.

Total charges for the program for students completing on-time in 2018: \$12,398.00. Total charges may be higher for students that do not completed on-time

> Student's Initials: _____ Date: _____ Initial only after you have had sufficient time to read and understand the information.

Federal Student Loan Debt

Calendar	Most recent	The percentage	The percentage	The average
Year	three year	of enrolled	of graduates in	amount of
	cohort default	students in	2018/19 who took	federal student
	rate, as reported	2018/19	out federal	loan debt of
	by the United	receiving	student loans to	2018/19
	State	federal student	pay for this	graduates who
	Department of	loans, in the	program.	took out federal
	Education. ¹	program.		student loans at
				this institution.
2019	1.3	98%	95%	\$7,992.00
2018	4.5	99%	93%	\$7,984.00

¹The percentage of students who defaulted on their federal student loans is called the Cohort Default Rate (CDR). It shows the percentage of this school's students who were more than 270 days (9 months) behind on their federal student loans within three years of when the first payment was due. This is the most recent CDR reported by the U.S. Department of Education.

Student's Initials: _____ Date: _____ Initial only after you have had sufficient time to read and understand the information.

 Published: December 1, 2020
 www.cbd.edu
 Page 5 of 9

 Surgical Technology | Pharmacy Technician | AAS in Diagnostic Medical Sonography
 Medical Accistant | AAS in Physical Theoremist Accistant | AAS in Occupational Theoremy Accistant

Medical Assistant | AAS in Physical Therapist Assistant | AAS in Occupational Therapy Assistant Dental Assistant | AAS in Magnetic Resonance Imaging | AAS in Surgical Technology BS in Health Science | AS in Health Information Technology



This fact sheet is filed with the Bureau for Private Postsecondary Education. Regardless of any information you may have relating to completion rates, placement rates, starting salaries, or license exam passage rates, this fact sheet contains the information as calculated pursuant to state law.

Any questions a student may have regarding this fact sheet that have not been satisfactorily answered by the institution may be directed to the Bureau for Private Postsecondary Education at 1747 N. Market Blvd., Suite 225, Sacramento, CA 95834, www.bppe.ca.gov, toll-free telephone number (888) 370-7589 or by fax (916) 263-1897.

Student Name - Print

Student Signature

School Official

Date

Date

Published: December 1, 2020

www.cbd.edu

Page 6 of 9



Definitions

- "Number of Students Who Began the Program" means the number of students who began a program who were scheduled to complete the program within 100% of the published program length within the reporting calendar year and excludes all students who cancelled during the cancellation period.
- "Students Available for Graduation" is the number of students who began the program minus the number of students who have died, been incarcerated, or been called to active military duty.
- "Number of On-time Graduates" is the number of students who completed the program within 100% of the published program length within the reporting calendar year.
- "On-time Completion Rate" is the number of on-time graduates divided by the number of students available for graduation.
- "150% Graduates" is the number of students who completed the program within 150% of the program length (includes on-time graduates).
- "150% Completion Rate" is the number of students who completed the program in the reported calendar year within 150% of the published program length, including on-time graduates, divided by the number of students available for graduation.
- "Graduates Available for Employment" means the number of graduates minus the number of graduates unavailable for employment.
- "Graduates Unavailable for Employment" means the graduates who, after graduation, die, become incarcerated, are called to active military duty, are international students that leave the United States or do not have a visa allowing employment in the United States, or are continuing their education in an accredited or bureau-approved postsecondary institution.
- "Graduates Employed in the Field" means graduates who beginning within six months after a student completes the applicable educational program are gainfully employed, whose employment has been reported, and for whom the institution has documented verification of employment. For occupations for which the state requires passing an examination, the six months period begins after the announcement of the examination results for the first examination available after a student completes an applicable educational program.
- "Placement Rate Employed in the Field" is calculated by dividing the number of graduates gainfully employed in the field by the number of graduates available for employment.
- "Number of Graduates Taking Exam" is the number of graduates who took the first available exam in the reported calendar year.
- "First Available Exam Date" is the date for the first available exam after a student completed a program.

Published: December 1, 2020



- "Passage Rate" is calculated by dividing the number of graduates who passed the exam by the number of graduates who took the reported licensing exam.
- "Number Who Passed First Available Exam" is the number of graduates who took and passed the first available licensing exam after completing the program.
- "Salary" is as reported by graduate or graduate's employer.
- "No Salary Information Reported" is the number of graduates for whom, after making reasonable attempts, the school was not able to obtain salary information.

Published: December 1, 2020

CBDCollege

STUDENT'S RIGHT TO CANCEL

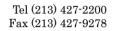
You have the right to cancel your program of instruction, without any penalty or obligations, through attendance at the first session or the seventh (7) calendar day after enrollment, whichever is later. After the end of the cancellation period, you also have the right to stop school at any time; and you have the right to receive a pro rata refund if you have completed 60 percent or less of the hours scheduled in the current payment period in your program through the last day of attendance.

Cancellation of this agreement can occur up to: ____

Date

- 1) Cancellation may occur when the student provides a written notice of cancellation at the following address: CBD College, 3699 Wilshire Blvd., Fourth Floor, Los Angeles, CA 90010. This can be done by mail or by hand delivery.
- 2) The written notice of cancellation, if sent by mail, is effective when deposited in the mail properly addressed with proper postage.
- 3) The written notice of cancellation need not take any particular form and, however expressed, it is effective if it shows that the student no longer wishes to be bound by the Enrollment Agreement.
- 4) If the Enrollment Agreement is cancelled the school will refund the student any money he/she paid, less a registration or administration fee not to exceed \$75.00, and less any deduction for equipment not returned in good condition, within 45 days after the notice of cancellation is received.
- 5) Cancellations due to denial of an applicant: If an applicant is denied enrollment by the institution, or if a prospective international student has his/her visa application denied, a full refund of all tuition and fees paid will be made to the applicant.
- 6) Cancellations due to program cancellation: If the institution cancels a program subsequent to a student's enrollment, the institution will refund all monies paid by the student.
- 7) Cancellation Prior to the Start of Class or No Show: If an applicant accepted by the institution cancels prior to the start of scheduled classes or never attends class (no-show), the institution will refund all monies paid, less a registration or administration fee not to exceed \$75.00.
- 8) Cancellation after the start of class: The policy for students who cancel after the start of the class are stated in the foregoing No. 1 of this section.

Published: December 1, 2020





SCHOOL PERFORMANCE FACT SHEET **CALENDAR YEARS 2018 & 2019**

AAS in Physical Therapist Assistant - 1820 hours, 81 weeks

On-Time Completion Rates (Graduation Rates) Includes data for the two calendar years prior to reporting

Calendar	Number of Students	Students	Number of	On-time	
Year	Who Began the	Available for	On-Time	Completion	
Iear	Program	Graduation	Graduates	Rate	
2019	23	23	17	74%	
2018	47	47	42	89%	

Student's Initials: _____ Date: ____

Initial only after you have had sufficient time to read and understand the information.

Students Completing Within 150% of the Published Program Length

Calendar Year	Number of Students Who Began the Program	Students Available for Graduation	150% Graduates	150% Completion Rate
2019	23	23	19	83%
2018	47	47	45	96%
2017	58	58	39	67%
2016	52	52	40	77%

Student's Initials: Date:

Initial only after you have had sufficient time to read and understand the information.

Published: December 1, 2020	www.cbd.edu	Page 1 of 9
8	Pharmacy Technician AAS in Diagnostic Med	
Medical Assistant AAS in	n Physical Therapist Assistant AAS in Occupatio	nal Therapy Assistant
Dental Assistant A	AS in Magnetic Resonance Imaging AAS in Sur	gical Technology



Job Placement Rates

Includes data for the two calendar years prior to reporting

Calendar Year	Number of Students Who Began Program	Number of Graduates	Graduates Available for Employment	Graduates Employed in the Field	Placement Rate % Employed in the Field
2019	23	19	19	9	47%
2018	47	45	45	29	64%

You may obtain from the institution a list of the employment positions determined to be in the field for which a student received education and training. You can obtain this information from Career Services Department.

Gainfully Employed Categories

Includes data for the two calendar years prior to reporting

Calendar Year	Graduate Employed in the Field 20-29 Hours Per Week	Graduates Employed in the Field at Least 30 Hours Per Week	Total Graduates Employed in the Field
2019	3	6	9
2018	7	22	29

Part-Time vs. Full-Time Employment

Single Position vs. Concurrent Aggregated Position

Calendar Year		Graduates Employed in the Field in Concurrent Aggregated Positions	Total Graduates Employed in the Field
2019	9	0	9
2018	29	0	29

Published: December 1, 2020

www.cbd.edu



Self-Employed / Freelance Positions

Calendar Year	Graduates Employed who are Self- Employed or Working Freelance	Total Graduates Employed in the Field
2019	0	9
2018	0	29

Institutional Employment

Calendar Year	Graduates Employed in the Field who are Employed by the Institution, an Employer Owned by the Institution, or an Employer who Shares Ownership with the Institution.	Total Graduates Employed in the Field
2019	0	9
2018	0	29

Student's Initials: _____ Date: _____ Initial only after you have had sufficient time to read and understand the information.

Published: December 1, 2020



<u>License Examination Passage Rates – Not Applicable</u> (*includes data for the two calendar years prior to reporting*)

It is not currently mandatory in state of California that graduates take any licensing or credentialing examination upon successful program completion.

Calendar Year	Number of Graduates in Calendar Year	Number of Graduates Taking Exam	Number Who Passed First Available Exam	Number Who Failed First Available Exam	Passage Rate
2019	19	19	17	2	89%
2018	45	39	32	7	82%

Student's Initials: _____ Date: _____

Initial only after you have had sufficient time to read and understand the information.

Salary and Wage Information

(includes data for the two calendar years prior to reporting)

Annual salary and wages reported for graduates employed in the field.

Calendar Year	Graduates Available for Employment	Employed		\$25,001 - \$30,000	\$30,001 - \$35,000	\$35,001 - \$40,000	\$40,001 - \$45,000
2019	19	9	0	0	0	1	0
2018	45	29	0	0	1	1	1

Calendar	\$50,001	\$55,001	\$60,001	\$65,001	\$70,001	\$75,001	No Salary
	-	-	-	-	-	-	Information
Year	\$55,000	\$60,000	\$65,000	\$70,000	\$75,000	\$80,000	Reported
2019	0	0	2	0	1	0	5
2018	1	2	12	1	1	0	9

A list of sources used to substantiate salary disclosures is available from the school. You can obtain this information from the Career Services Department.

Student's Initials: _____ Date: ____

Initial only after you have had sufficient time to read and understand the information.

 Published: December 1, 2020	www.cbd.edu	Page 4 of 9
Surgical Technology Pharmacy Technician AAS in Diagnostic Medical Sonography		
Medical Assistant AAS in Physical Therapist Assistant AAS in Occupational Therapy Assistant		

Dental Assistant | AAS in Magnetic Resonance Imaging | AAS in Surgical Technology



Cost of Educational Program

Total charges for the program for students completing on-time in 2019: \$49,995.00. Total charges may be higher for students that do not completed on-time.

Total charges for the program for students completing on-time in 2018: \$49,995.00. Total charges may be higher for students that do not completed on-time

> Student's Initials: _____ Date: _____ Initial only after you have had sufficient time to read and understand the information.

Federal Student Loan Debt

Calendar	Most recent	The percentage	The percentage	The average
Year	three year	of enrolled	of graduates in	amount of
	cohort default	students in	2018/19 who took	federal student
	rate, as reported	2018/19	out federal	loan debt of
	by the United	receiving	student loans to	2018/19
	State	federal student	pay for this	graduates who
	Department of	loans, in the	program.	took out federal
	Education. ¹	program.		student loans at
				this institution.
2019	1.3	85%	82%	\$19,336.00
2018	4.5	87%	84%	\$19,302.00

¹The percentage of students who defaulted on their federal student loans is called the Cohort Default Rate (CDR). It shows the percentage of this school's students who were more than 270 days (9 months) behind on their federal student loans within three years of when the first payment was due. This is the most recent CDR reported by the U.S. Department of Education.

Student's Initials: _____ Date: _____ Initial only after you have had sufficient time to read and understand the information.

Published: December 1, 2020www.cbd.eduPage 5 of 9Surgical Technology | Pharmacy Technician | AAS in Diagnostic Medical Sonography
Medical Assistant | AAS in Physical Therapist Assistant | AAS in Occupational Therapy Assistant

Dental Assistant | AAS in Magnetic Resonance Imaging | AAS in Surgical Technology BS in Health Science | AS in Health Information Technology



This fact sheet is filed with the Bureau for Private Postsecondary Education. Regardless of any information you may have relating to completion rates, placement rates, starting salaries, or license exam passage rates, this fact sheet contains the information as calculated pursuant to state law.

Any questions a student may have regarding this fact sheet that have not been satisfactorily answered by the institution may be directed to the Bureau for Private Postsecondary Education at 1747 N. Market Blvd., Suite 225, Sacramento, CA 95834, www.bppe.ca.gov, toll-free telephone number (888) 370-7589 or by fax (916) 263-1897.

Student Name - Print

Student Signature

School Official

Date

Date

Published: December 1, 2020

www.cbd.edu

Page 6 of 9



Definitions

- "Number of Students Who Began the Program" means the number of students who began a program who were scheduled to complete the program within 100% of the published program length within the reporting calendar year and excludes all students who cancelled during the cancellation period.
- "Students Available for Graduation" is the number of students who began the program minus the number of students who have died, been incarcerated, or been called to active military duty.
- "Number of On-time Graduates" is the number of students who completed the program within 100% of the published program length within the reporting calendar year.
- "On-time Completion Rate" is the number of on-time graduates divided by the number of students available for graduation.
- "150% Graduates" is the number of students who completed the program within 150% of the program length (includes on-time graduates).
- "150% Completion Rate" is the number of students who completed the program in the reported calendar year within 150% of the published program length, including on-time graduates, divided by the number of students available for graduation.
- "Graduates Available for Employment" means the number of graduates minus the number of graduates unavailable for employment.
- "Graduates Unavailable for Employment" means the graduates who, after graduation, die, become incarcerated, are called to active military duty, are international students that leave the United States or do not have a visa allowing employment in the United States, or are continuing their education in an accredited or bureau-approved postsecondary institution.
- "Graduates Employed in the Field" means graduates who beginning within six months after a student completes the applicable educational program are gainfully employed, whose employment has been reported, and for whom the institution has documented verification of employment. For occupations for which the state requires passing an examination, the six months period begins after the announcement of the examination results for the first examination available after a student completes an applicable educational program.
- "Placement Rate Employed in the Field" is calculated by dividing the number of graduates gainfully employed in the field by the number of graduates available for employment.
- "Number of Graduates Taking Exam" is the number of graduates who took the first available exam in the reported calendar year.
- "First Available Exam Date" is the date for the first available exam after a student completed a program.

Published: December 1, 2020



- "Passage Rate" is calculated by dividing the number of graduates who passed the exam by the number of graduates who took the reported licensing exam.
- "Number Who Passed First Available Exam" is the number of graduates who took and passed the first available licensing exam after completing the program.
- "Salary" is as reported by graduate or graduate's employer.
- "No Salary Information Reported" is the number of graduates for whom, after making reasonable attempts, the school was not able to obtain salary information.

Published: December 1, 2020

CBDCollege

STUDENT'S RIGHT TO CANCEL

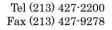
You have the right to cancel your program of instruction, without any penalty or obligations, through attendance at the first session or the seventh (7) calendar day after enrollment, whichever is later. After the end of the cancellation period, you also have the right to stop school at any time; and you have the right to receive a pro rata refund if you have completed 60 percent or less of the hours scheduled in the current payment period in your program through the last day of attendance.

Cancellation of this agreement can occur up to: ____

Date

- 1) Cancellation may occur when the student provides a written notice of cancellation at the following address: CBD College, 3699 Wilshire Blvd., Fourth Floor, Los Angeles, CA 90010. This can be done by mail or by hand delivery.
- 2) The written notice of cancellation, if sent by mail, is effective when deposited in the mail properly addressed with proper postage.
- 3) The written notice of cancellation need not take any particular form and, however expressed, it is effective if it shows that the student no longer wishes to be bound by the Enrollment Agreement.
- 4) If the Enrollment Agreement is cancelled the school will refund the student any money he/she paid, less a registration or administration fee not to exceed \$75.00, and less any deduction for equipment not returned in good condition, within 45 days after the notice of cancellation is received.
- 5) Cancellations due to denial of an applicant: If an applicant is denied enrollment by the institution, or if a prospective international student has his/her visa application denied, a full refund of all tuition and fees paid will be made to the applicant.
- 6) Cancellations due to program cancellation: If the institution cancels a program subsequent to a student's enrollment, the institution will refund all monies paid by the student.
- 7) Cancellation Prior to the Start of Class or No Show: If an applicant accepted by the institution cancels prior to the start of scheduled classes or never attends class (no-show), the institution will refund all monies paid, less a registration or administration fee not to exceed \$75.00.
- 8) Cancellation after the start of class: The policy for students who cancel after the start of the class are stated in the foregoing No. 1 of this section.

Published: December 1, 2020





SCHOOL PERFORMANCE FACT SHEET **CALENDAR YEARS 2018 & 2019**

Surgical Technology - 1520 hours, 61 weeks

On-Time Completion Rates (Graduation Rates) Includes data for the two calendar years prior to reporting

Calendar	Number of Students	Students	Number of	On-time
Year	Who Began the	Available for	On-Time	Completion
Iear	Program	Graduation	Graduates	Rate
2019	48	48	0	0%
2018	78	78	0	0%

Student's Initials: _____ Date: ____

Initial only after you have had sufficient time to read and understand the information.

Students Completing Within 150% of the Published Program Length

Calendar Year	Number of Students Who Began the Program	Students Available for Graduation	150% Graduates	150% Completion Rate
2019	48	48	26	54%
2018	78	78	46	59%
2017	70	70	46	69%
2016	84	84	60	71%

Student's Initials: Date:

Initial only after you have had sufficient time to read and understand the information.

Published: December 1, 2020	www.cbd.edu	Page 1 of 9
	harmacy Technician AAS in Diagnostic	
Medical Assistant AAS in Ph	ysical Therapist Assistant AAS in Occup	pational Therapy Assistant
Dental Assistant AAS	in Magnetic Resonance Imaging AAS in	Surgical Technology



Job Placement Rates

Includes data for the two calendar years prior to reporting

Calendar Year	Number of Students Who Began Program	Number of Graduates	Graduates Available for Employment	Graduates Employed in the Field	Placement Rate % Employed in the Field
2019	48	26	26	18	69%
2018	78	46	46	39	85%

You may obtain from the institution a list of the employment positions determined to be in the field for which a student received education and training. You can obtain this information from Career Services Department.

Gainfully Employed Categories

Includes data for the two calendar years prior to reporting

Calendar Year	Graduate Employed in the Field 20-29 Hours Per Week	Graduates Employed in the Field at Least 30 Hours Per Week	Total Graduates Employed in the Field
2019	3	15	18
2018	15	24	39

Part-Time vs. Full-Time Employment

Single Position vs. Concurrent Aggregated Position

Calendar Year		Graduates Employed in the Field in Concurrent Aggregated Positions		
2019	18	0	18	
2018	39	0	39	

Published: December 1, 2020

www.cbd.edu



Self-Employed / Freelance Positions

Calendar Year	Graduates Employed who are Self- Employed or Working Freelance	Total Graduates Employed in the Field
2019	0	18
2018	0	39

Institutional Employment

Calendar Year	Graduates Employed in the Field who are Employed by the Institution, an Employer Owned by the Institution, or an Employer who Shares Ownership with the Institution.	Total Graduates Employed in the Field
2019	0	18
2018	0	39

Student's Initials: _____ Date: _____ Initial only after you have had sufficient time to read and understand the information.

Published: December 1, 2020



<u>License Examination Passage Rates – Not Applicable</u> (*includes data for the two calendar years prior to reporting*)

It is not currently mandatory in state of California that graduates take any licensing or credentialing examination upon successful program completion.

Calendar Year	Number of Graduates in Calendar Year	Number of Graduates Taking Exam	Number Who Passed First Available Exam	Number Who Failed First Available Exam	Passage Rate
2019	N/A	N/A	N/A	N/A	N/A
2018	N/A	N/A	N/A	N/A	N/A

Student's Initials: _____ Date: _____

Initial only after you have had sufficient time to read and understand the information.

Salary and Wage Information

(includes data for the two calendar years prior to reporting)

Annual salary and wages reported for graduates employed in the field.

	Graduates Available for Employment	Employed		\$20,001 - \$25,000	\$25,001 - \$30,000	\$30,001 - \$35,000
2019	26	18	0	1	1	2
2018	46	39	0	4	7	16

Calendar Year	\$35,001	\$40,001	\$45,001	\$50,001	\$60,001	No Salary
	-	-	-	-	-	Information
	\$40,000	\$45,000	\$50,000	\$55,000	\$65,000	Reported
2019	4	3	4	0	0	3
2018	4	1	0	5	1	1

A list of sources used to substantiate salary disclosures is available from the school. You can obtain this information from the Career Services Department.

Student's Initials: _____ Date: _____

Initial only after you have had sufficient time to read and understand the information.

Published: December 1, 2020	www.cbd.edu	Page 4 of 9					
Surgical Technology Pharmacy Technician AAS in Diagnostic Medical Sonography Medical Assistant AAS in Physical Thorapist Assistant AAS in Occupational Thorapy Assistant							

Medical Assistant | AAS in Physical Therapist Assistant | AAS in Occupational Therapy Assistant Dental Assistant | AAS in Magnetic Resonance Imaging | AAS in Surgical Technology



Cost of Educational Program

Total charges for the program for students completing on-time in 2019: \$25,789.00. Total charges may be higher for students that do not completed on-time.

Total charges for the program for students completing on-time in 2018: \$25,789.00. Total charges may be higher for students that do not complete on-time.

Student's Initials: _____ Date: _____ Initial only after you have had sufficient time to read and understand the information.

Federal Student Loan Debt

Calendar	Most recent	The percentage	The percentage	The average
Year	three year	of enrolled	of graduates in	amount of
	cohort default	students in	2018/19 who took	federal student
	rate, as reported	2018/19	out federal	loan debt of
	by the United	receiving	student loans to	2018/19
	State	federal student	pay for this	graduates who
	Department of	loans, in the	program.	took out federal
	Education. ¹	program.		student loans at
				this institution.
2019	1.3	95%	81%	\$15,261.00
2018	4.5	96%	83%	\$14,486.00

¹The percentage of students who defaulted on their federal student loans is called the Cohort Default Rate (CDR). It shows the percentage of this school's students who were more than 270 days (9 months) behind on their federal student loans within three years of when the first payment was due. This is the most recent CDR reported by the U.S. Department of Education.

Student's Initials: _____ Date: _____ Initial only after you have had sufficient time to read and understand the information.

Published: December 1, 2020www.cbd.eduPage 5 of 9Surgical Technology | Pharmacy Technician | AAS in Diagnostic Medical Sonography
Medical Assistant | AAS in Physical Therapist Assistant | AAS in Occupational Therapy AssistantPage 5 of 9

Dental Assistant | AAS in Magnetic Resonance Imaging | AAS in Surgical Technology BS in Health Science | AS in Health Information Technology



This fact sheet is filed with the Bureau for Private Postsecondary Education. Regardless of any information you may have relating to completion rates, placement rates, starting salaries, or license exam passage rates, this fact sheet contains the information as calculated pursuant to state law.

Any questions a student may have regarding this fact sheet that have not been satisfactorily answered by the institution may be directed to the Bureau for Private Postsecondary Education at 1747 N. Market Blvd., Suite 225, Sacramento, CA 95834, www.bppe.ca.gov, toll-free telephone number (888) 370-7589 or by fax (916) 263-1897.

Student Name - Print

Student Signature

School Official

Date

Date

Published: December 1, 2020

www.cbd.edu

Page 6 of 9



Definitions

- "Number of Students Who Began the Program" means the number of students who began a program who were scheduled to complete the program within 100% of the published program length within the reporting calendar year and excludes all students who cancelled during the cancellation period.
- "Students Available for Graduation" is the number of students who began the program minus the number of students who have died, been incarcerated, or been called to active military duty.
- "Number of On-time Graduates" is the number of students who completed the program within 100% of the published program length within the reporting calendar year.
- "On-time Completion Rate" is the number of on-time graduates divided by the number of students available for graduation.
- "150% Graduates" is the number of students who completed the program within 150% of the program length (includes on-time graduates).
- "150% Completion Rate" is the number of students who completed the program in the reported calendar year within 150% of the published program length, including on-time graduates, divided by the number of students available for graduation.
- "Graduates Available for Employment" means the number of graduates minus the number of graduates unavailable for employment.
- "Graduates Unavailable for Employment" means the graduates who, after graduation, die, become incarcerated, are called to active military duty, are international students that leave the United States or do not have a visa allowing employment in the United States, or are continuing their education in an accredited or bureau-approved postsecondary institution.
- "Graduates Employed in the Field" means graduates who beginning within six months after a student completes the applicable educational program are gainfully employed, whose employment has been reported, and for whom the institution has documented verification of employment. For occupations for which the state requires passing an examination, the six months period begins after the announcement of the examination results for the first examination available after a student completes an applicable educational program.
- "Placement Rate Employed in the Field" is calculated by dividing the number of graduates gainfully employed in the field by the number of graduates available for employment.
- "Number of Graduates Taking Exam" is the number of graduates who took the first available exam in the reported calendar year.
- "First Available Exam Date" is the date for the first available exam after a student completed a program.

Published: December 1, 2020



- "Passage Rate" is calculated by dividing the number of graduates who passed the exam by the number of graduates who took the reported licensing exam.
- "Number Who Passed First Available Exam" is the number of graduates who took and passed the first available licensing exam after completing the program.
- "Salary" is as reported by graduate or graduate's employer.
- "No Salary Information Reported" is the number of graduates for whom, after making reasonable attempts, the school was not able to obtain salary information.

Published: December 1, 2020

CBDCollege

STUDENT'S RIGHT TO CANCEL

You have the right to cancel your program of instruction, without any penalty or obligations, through attendance at the first session or the seventh (7) calendar day after enrollment, whichever is later. After the end of the cancellation period, you also have the right to stop school at any time; and you have the right to receive a pro rata refund if you have completed 60 percent or less of the hours scheduled in the current payment period in your program through the last day of attendance.

Cancellation of this agreement can occur up to: ____

Date

- 1) Cancellation may occur when the student provides a written notice of cancellation at the following address: CBD College, 3699 Wilshire Blvd., Fourth Floor, Los Angeles, CA 90010. This can be done by mail or by hand delivery.
- 2) The written notice of cancellation, if sent by mail, is effective when deposited in the mail properly addressed with proper postage.
- 3) The written notice of cancellation need not take any particular form and, however expressed, it is effective if it shows that the student no longer wishes to be bound by the Enrollment Agreement.
- 4) If the Enrollment Agreement is cancelled the school will refund the student any money he/she paid, less a registration or administration fee not to exceed \$75.00, and less any deduction for equipment not returned in good condition, within 45 days after the notice of cancellation is received.
- 5) Cancellations due to denial of an applicant: If an applicant is denied enrollment by the institution, or if a prospective international student has his/her visa application denied, a full refund of all tuition and fees paid will be made to the applicant.
- 6) Cancellations due to program cancellation: If the institution cancels a program subsequent to a student's enrollment, the institution will refund all monies paid by the student.
- 7) Cancellation Prior to the Start of Class or No Show: If an applicant accepted by the institution cancels prior to the start of scheduled classes or never attends class (no-show), the institution will refund all monies paid, less a registration or administration fee not to exceed \$75.00.
- 8) Cancellation after the start of class: The policy for students who cancel after the start of the class are stated in the foregoing No. 1 of this section.

Published: December 1, 2020