

SCHOOL PERFORMANCE FACT SHEET CALENDAR YEARS 2018 & 2019

Program Name - Complete Producer 912 Hours

On-Time Complete Rates (Graduation Rates)

Calendar Year	Number of Students Who Began the Program	Students Available for Graduation	Number of On-Time Graduates	On-Time Completion Rates
2018	5	5	5	100.00%
2019	5	5	2	40.00%

Student's Initials _____ Date ____ Initial only after you have had sufficient time to read and understand the information.

Students Completing Within 150% of the Published Program Length

	Number of Students Who Began the Program	Students Available for Graduation	150% Complete Number	150% Complete Rate
2018	5	5	0	0.00%
2019	5	5	0	0.00%

Student's Ini	itials	Date			
Initial only at	fter you	u have had sufficient tir	ne to read and	understand tl	he information.

Job Placement Rates

Calendar Year	Number of Students Who Began the Program	Number of	Graduates Available for Employment		Placement Rate % employed in the Field
2018	5	5	4	3	75.00%
2019	5	2	2	0	0.00%

You may obtain from the institution a list of the employment positions determined to be in the field for which a student received education and training. Below is a list of employment positions and you may reach out to our staff at info@pyramind.com for further information about job placement opportunities.



General SOC codes that apply to Pyramind include:

27-1014 Multimedia Artist, 27-1019 Artist (general), 27-2012 Producer - Sound, 27-2099 Entertainer and Performer (general), 27-3099 Media Worker (other), 27-4011 AV technician, 27-4014 Sound Engineering Technician

Gainfully Employed Categories

Part-time vs. Full-Time Employment

Calendar Year	Graduates Employed in the Field 20-29 Hours Per Week	Graduates Employed in the Field at Least 30 Hours Per Week	Total Graduates Employed in the Field
2018	4	0	3
2019	0	0	0

Single Position vs. Concurrent Aggregated Position

Calendar Year	' '	Graduates Employed in the Field in Concurrent Aggregated Position	Total Graduates Employed in the Field
2018	1	3	3
2019	0		0

Self-Employed / Freelance Positions

Calendar Year	Graduates Employed who are Self-Employed or Working Freelance	Total Graduates Employed in the Field
2018	3	3
2019	0	0

Institutional Employment

Calendar Year	Graduates Employed in the Field who are Employed by the Institution, an Employer Owned by the Institution, or an Employer who Shares Ownership with the Institution	Total Graduates Employed in the Field
2018	0	3
2019	0	0

Student's Initials	Date		
Initial only after you have h	had sufficient time	to read and understan	d the information.



This program may result in freelance or self-employment.

- The work available to graduates of this program is usually for freelance or self-employment.
- This type of work may not be consistent.
- The period of employment can range from one day to weeks to several months
- Hours worked in a day or week may be more or less than the traditional 8 hour work day or 40 hour work week.
- You can expect to spend unpaid time expanding your networks, advertising, promoting your services, or honing your skills.
- Once graduates begin to work freelance or are self-employed, they will be asked to
 provide documentation that they are employed as such so that they may be counted as
 placed for our job placement records.
- Students initialing this disclosure understand that either a majority or all of this school's graduates are employed in this manner and understand what comprises this work style.


Student's Initials	Date	_
Initial only after you have ha	d sufficient time to read	d and understand the information.

<u>License Examination Passage Rates (Includes data for the two</u> calendar years prior to reporting)

				Number of Graduates		
First	Date Exam		Number of	who	Number	
Available	Results	Number of Graduates	Graduates	Passed	who Failed	Passage
Exam Date	Announced	in Calendar Year	Taking Exam	Exam	Exam	Rate
N/A	N/A	N/A	N/A	N/A	N/A	N/A

Pyramind nor the Sound, Music, or Audio Industry requires any State or Other Certification Exam for Graduation or Licensing.

Student's Initials	Date
Initial only after you have had su	fficient time to read and understand the information.



Student's Initials

Salary and Wage Info (Includes Data for the Two Calendar Years Prior to Reporting)

Annual Salary and Wages Reported for Graduates Employed in the Field

			Annual Sain the Fie	•	Wages Re	ported by	Graduates	s Employed
Calendar Year	Graduates Available for Employment	Total Graduates Employed in the Field	\$25,000 - \$30,000	\$30,000 - \$35,000	\$35,000 - \$40,000	\$40,000 - \$45,000	\$45,000 - \$50,000	No Salary Info Reported
2018	4	3	0	3	1	0	0	0
2019	5	0	0	0	0	0	0	0

A list of sources used to substantiate salary disclosures is available from the school. For further information about salaries and wages of our graduates you may reach out to our staff at info@pyramind.com.

Date

nitial only after you have had sufficient time to read and understand the information.				
	Cost of Educational Program			
Total charges may be higher Total charges for the programmer.	m for students completing on time in 2018/2019: \$30,995 for students that do not complete on time. m for students completing on time in 2018/2019: \$30,995 for students that do not complete on time.			
	Date had sufficient time to read and understand the informat	ion.		
	not eligible for federal student loans. This institution does not ucation criteria that would allow its students to participate in f			
	Date had sufficient time to read and understand the informat	ion.		



This fact sheet is filed with the Bureau for Private Postsecondary Education. Regardless of any information you may have relating to completion rates, placement rates, starting salaries, or license exam passage rates, this fact sheet contains the information as calculated pursuant to state law.

Any questions a student may have regarding this fact sheet that have not been satisfactorily answered by the institution

may be directed to the Bureau for Private Postsecondary Education at 1747 N. Market Blvd, Suite 225, Sacramento, CA

95834, www.bppe.ca.gov, toll-free telephone number (888) 370-7589 or by fax (916) 263-1897.

Student Name		
Student Signature	 Date	
School Official Name		
School Official Signature	 Date	



Student Right to Cancel

Each student has the right to cancel the enrollment agreement and obtain a refund of charges paid through attendance at the first class session, or the seventh day after enrollment, whichever is later; herein known as the "cancellation period". Refer to Enrollment Agreement section I.H.1. 'Cancellations and Withdrawals' for specifics.

Student Name		
 Student Signature	 Date	
otadent dignature	Date	
School Official Name		
School Official Signature	 Date	
-		



Definitions

- "Number of Students Who Began the Program" means the number of students who began a
 program who were scheduled to complete the program within 100% of the published program
 length within the reporting calendar year and excludes all students who canceled during the
 cancellation period.
- "Students Available for Graduation" is the number of students who began the program minus the number of students who have died, been incarcerated, or been called to active military duty.
- "Number of On-time Graduates" is the number of students who completed the program within 100% of the published program length within the reporting calendar year.
- "On-time Completion Rate" is the number of on-time graduates divided by the number of students available for graduation.
- "150% Graduates" is the number of students who completed the program within 150% of the program length (includes on-time graduates).
- "150% Completion Rate" is the number of students who completed the program in the reported calendar year within 150% of the published program length, including on-time graduates, divided by the number of students available for graduation.
- "Graduates Available for Employment" means the number of graduates minus the number of graduates unavailable for employment.
- "Graduates Unavailable for Employment" means the graduates who, after graduation, die, become incarcerated, are called to active military duty, are international students that leave the United States or do not have a visa allowing employment in the United States, or are continuing their education in an accredited or bureau-approved postsecondary institution.
- "Graduates Employed in the Field" means graduates who beginning within six months after a
 student completes the applicable educational program are gainfully employed, whose
 employment has been reported, and for whom the institution has documented verification of
 employment. For occupations for which the state requires passing an examination, the six months
 period begins after the announcement of the examination results for the first examination
 available after a student completes an applicable educational program.
- "Placement Rate Employed in the Field" is calculated by dividing the number of graduates gainfully employed in the field by the number of graduates available for employment.
- "Number of Graduates Taking Exam" is the number of graduates who took the first available exam in the reported calendar year.
- "First Available Exam Date" is the date for the first available exam after a student completed a program.
- "Passage Rate" is calculated by dividing the number of graduates who passed the exam by the number of graduates who took the reported licensing exam
- "Number Who Passed First Available Exam" is the number of graduates who took and passed the first available licensing exam after completing the program.
- "Salary" is as reported by a graduate or graduate's employer.
- "No Salary Information Reported" is the number of graduates for whom, after making reasonable attempts, the school was not able to obtain salary information.



SCHOOL PERFORMANCE FACT SHEET CALENDAR YEARS 2018 & 2019

Program Name - Ableton Live 32 Hours

On-Time Complete Rates (Graduation Rates)

Calendar Year	Number of Students Who Began the Program	Students Available for Graduation	Number of On-Time Graduates	On-Time Completion Rates
2018	0	0	0	0.00%
2019	0	0	0	0.00%

Student's	Initials	i I	Date				
Initial only	y after	you have had suf	ficient time to re	ead and u	ınderstand t	he informat	tion.

Students Completing Within 150% of the Published Program Length

Calendar Year	Number of Students Who Began the Program	Students Available for Graduation	150% Complete Number	150% Complete Rate
2018	0	0	0	0.00%
2019	0	0	0	0.00%

Student's Ini	itials	Date			
Initial only at	fter you	u have had sufficient tir	ne to read and	understand tl	he information.

Job Placement Rates

Calendar Year	Number of Students Who Began the Program		Graduates Available for Employment		Placement Rate % employed in the Field
2018	0	0	0	0	0.00%
2019	0	0	0	0	0.00%

You may obtain from the institution a list of the employment positions determined to be in the field for which a student received education and training. Below is a list of employment positions and you may reach out to our staff at info@pyramind.com for further information about job placement opportunities.



General SOC codes that apply to Pyramind include:

27-1014 Multimedia Artist, 27-1019 Artist (general), 27-2012 Producer - Sound, 27-2099 Entertainer and Performer (general), 27-3099 Media Worker (other), 27-4011 AV technician, 27-4014 Sound Engineering Technician

Gainfully Employed Categories

Part-time vs. Full-Time Employment

Calendar Year	Graduates Employed in the Field 20-29 Hours Per Week	Graduates Employed in the Field at Least 30 Hours Per Week	Total Graduates Employed in the Field
2018	0	0	0
2019	0	0	0

Single Position vs. Concurrent Aggregated Position

Calendar Year	Graduates Employed in the Field in a Single Position	Graduates Employed in the Field in Concurrent Aggregated Position	Total Graduates Employed in the Field
2018	0	0	3
2019	0	0	0

Self-Employed / Freelance Positions

Calendar Year	Graduates Employed who are Self-Employed or Working Freelance	Total Graduates Employed in the Field
2018	0	0
2019	0	0

Institutional Employment

Calend	dar	Graduates Employed in the Field who are Employed by the Institution, an Employer Owned by the Institution, or an Employer who Shares Ownership with the Institution	Total Graduates Employed in the Field
2	2018	0	0
2	2019	0	0

Student's Initials	Date _			
Initial only after v	ou have had sufficient	time to read and	understand t	he information.



This program may result in freelance or self-employment.

- The work available to graduates of this program is usually for freelance or self-employment.
- This type of work may not be consistent.
- The period of employment can range from one day to weeks to several months
- Hours worked in a day or week may be more or less than the traditional 8 hour work day or 40 hour work week.
- You can expect to spend unpaid time expanding your networks, advertising, promoting your services, or honing your skills.
- Once graduates begin to work freelance or are self-employed, they will be asked to
 provide documentation that they are employed as such so that they may be counted as
 placed for our job placement records.
- Students initialing this disclosure understand that either a majority or all of this school's graduates are employed in this manner and understand what comprises this work style.

Student's Initials	Date	_
Initial only after you have ha	d sufficient time to read	d and understand the information.

<u>License Examination Passage Rates (Includes data for the two</u> calendar years prior to reporting)

				Number of Graduates		
First	Date Exam		Number of	who	Number	
Available	Results	Number of Graduates	Graduates	Passed	who Failed	Passage
Exam Date	Announced	in Calendar Year	Taking Exam	Exam	Exam	Rate
N/A	N/A	N/A	N/A	N/A	N/A	N/A

Pyramind nor the Sound, Music, or Audio Industry requires any State or Other Certification Exam for Graduation or Licensing.

Student's Initials	Date
Initial only after you have had su	fficient time to read and understand the information.



Salary and Wage Info (Includes Data for the Two Calendar Years Prior to Reporting)

Annual Salary and Wages Reported for Graduates Employed in the Field

			Annual Salary and Wages Reported by Graduates Employed in the Field				duates
Calendar Year	Graduates Available for Employment	Total Graduates Employed in the Field	\$20,000 - \$35,000	\$35,001 - \$40,000	\$40,001 - \$45,000	\$45,001 - \$50,000	No Salary Info Reported
2018	0	0	0	0	0	0	0
2019	0	0	0	0	0	0	0

A list of sources used to substantiate salary disclosures is available from the school. For further information about salaries and wages of our graduates you may reach out to our staff at info@pyramind.com.

Student's Initials	Date	
Initial only after you have	had sufficient time	e to read and understand the information.
	Cost of Educa	ational Program
Total charges may be higher	for students that do n for students comp	leting on time in 2018/2019: \$2,295
Student's Initials Initial only after you have	Date had sufficient time	e to read and understand the information.
	=	al student loans. This institution does not meet would allow its students to participate in federal
Student's Initials Initial only after you have	Date had sufficient time	e to read and understand the information.



This fact sheet is filed with the Bureau for Private Postsecondary Education. Regardless of any information you may have relating to completion rates, placement rates, starting salaries, or license exam passage rates, this fact sheet contains the information as calculated pursuant to state law.

Any questions a student may have regarding this fact sheet that have not been satisfactorily answered by the institution

may be directed to the Bureau for Private Postsecondary Education at 1747 N. Market Blvd, Suite 225, Sacramento, CA

95834, www.bppe.ca.gov, toll-free telephone number (888) 370-7589 or by fax (916) 263-1897.

Student Name		
Student Signature	 Date	
School Official Name		
 School Official Signature	 Date	



Student Right to Cancel

Each student has the right to cancel the enrollment agreement and obtain a refund of charges paid through attendance at the first class session, or the seventh day after enrollment, whichever is later; herein known as the "cancellation period". Refer to Enrollment Agreement section I.H.1. 'Cancellations and Withdrawals' for specifics.

Student Name		
 Student Signature	 Date	
otadent dignature	Date	
School Official Name		
School Official Signature	 Date	
-		



Definitions

- "Number of Students Who Began the Program" means the number of students who began a
 program who were scheduled to complete the program within 100% of the published program
 length within the reporting calendar year and excludes all students who canceled during the
 cancellation period.
- "Students Available for Graduation" is the number of students who began the program minus the number of students who have died, been incarcerated, or been called to active military duty.
- "Number of On-time Graduates" is the number of students who completed the program within 100% of the published program length within the reporting calendar year.
- "On-time Completion Rate" is the number of on-time graduates divided by the number of students available for graduation.
- "150% Graduates" is the number of students who completed the program within 150% of the program length (includes on-time graduates).
- "150% Completion Rate" is the number of students who completed the program in the reported calendar year within 150% of the published program length, including on-time graduates, divided by the number of students available for graduation.
- "Graduates Available for Employment" means the number of graduates minus the number of graduates unavailable for employment.
- "Graduates Unavailable for Employment" means the graduates who, after graduation, die, become incarcerated, are called to active military duty, are international students that leave the United States or do not have a visa allowing employment in the United States, or are continuing their education in an accredited or bureau-approved postsecondary institution.
- "Graduates Employed in the Field" means graduates who beginning within six months after a
 student completes the applicable educational program are gainfully employed, whose
 employment has been reported, and for whom the institution has documented verification of
 employment. For occupations for which the state requires passing an examination, the six months
 period begins after the announcement of the examination results for the first examination
 available after a student completes an applicable educational program.
- "Placement Rate Employed in the Field" is calculated by dividing the number of graduates gainfully employed in the field by the number of graduates available for employment.
- "Number of Graduates Taking Exam" is the number of graduates who took the first available exam in the reported calendar year.
- "First Available Exam Date" is the date for the first available exam after a student completed a program.
- "Passage Rate" is calculated by dividing the number of graduates who passed the exam by the number of graduates who took the reported licensing exam
- "Number Who Passed First Available Exam" is the number of graduates who took and passed the first available licensing exam after completing the program.
- "Salary" is as reported by a graduate or graduate's employer.
- "No Salary Information Reported" is the number of graduates for whom, after making reasonable attempts, the school was not able to obtain salary information.



SCHOOL PERFORMANCE FACT SHEET CALENDAR YEARS 2018 & 2019

Program Name - Ableton Night Program 64 Hours

Note: This program is not designed for employment, all classes are for personal enrichment. However, graduates of this program may find employment

On-Time Complete Rates (Graduation Rates)

Calendar Year	Number of Students Who Began the Program	Students Available for Graduation	Number of On-Time Graduates	On-Time Completion Rates
2018	49	49	49	100.00%
2019	71	71	0	0.00%

Student's Initials	Date	
Initial only after v	ou have had sufficient time to re	ad and understand the information.

Students Completing Within 150% of the Published Program Length

	Number of Students Who Began the Program	Students Available for Graduation	150% Complete Number	150% Complete Rate
2018	49	49	0	0.00%
2019	71	71	0	0.00%

Student's Initials	Date			
Initial only after you	have had sufficient time to	o read and unders	stand the information	n.

Job Placement Rates

Calendar Year	Number of Students Who Began the Program	Number of	Graduates Available for Employment		Placement Rate % employed in the Field
2018	49	5	5	0	0.00%
2019	71	0	0	0	0.00%



General SOC codes that apply to Pyramind include:

27-1014 Multimedia Artist, 27-1019 Artist (general), 27-2012 Producer - Sound, 27-2099 Entertainer and Performer (general), 27-3099 Media Worker (other)

Gainfully Employed Categories

Part-time vs. Full-Time Employment

Calendar Year	Graduates Employed in the Field 20-29 Hours Per Week	' '	Total Graduates Employed in the Field
2018	0	0	0
2019	0	0	0

Single Position vs. Concurrent Aggregated Position

Calendar Year	Graduates Employed in the Field in a Single Position	Graduates Employed in the Field in Concurrent Aggregated Position	Total Graduates Employed in the Field
2018	0		0
2019	0		0

Self-Employed / Freelance Positions

Calendar Year	Graduates Employed who are Self-Employed or Working Freelance	Total Graduates Employed in the Field
2018	0	0
2019	0	0

Institutional Employment

Calendar Year	Graduates Employed in the Field who are Employed by the Institution, an Employer Owned by the Institution, or an Employer who Shares Ownership with the Institution	Total Graduates Employed in the Field
2018	0	0
2019	0	0

Student's Initials	Date		
Initial only after you have h	had sufficient time	to read and understan	d the information.



This program may result in freelance or self-employment.

- The work available to graduates of this program is usually for freelance of self-employment.
- This type of work may not be consistent.
- The period of employment can range from one day to weeks to several months
- Hours worked in a day or week may be more or less than the traditional 8 hour work day or 40 hour work week.
- You can expect to spend unpaid time expanding your networks, advertising, promoting your services, or honing your skills.
- Once graduates begin to work freelance or are self-employed, the will be asked to
 provide documentation that they are employed as such so that they may be counted as
 placed for our job placement records.
- Students initialing this disclosure understand that either a majority or all of this school's graduates are employed in this manner and understand what comprises this work style.

Student's Initia	ls	Date		
Initial only afte	r you have had su	fficient time to read	and understand t	he information.


License Examination Passage Rates (Includes data for the two calendar years prior to reporting)

				Number of Graduates		
First	Date Exam		Number of	who	Number	
Available	Results	Number of Graduates	Graduates	Passed	who Failed	Passage
Exam Date	Announced	in Calendar Year	Taking Exam	Exam	Exam	Rate
N/A	N/A	N/A	N/A	N/A	N/A	N/A

Pyramind nor the Sound, Music, or Audio Industry requires any State or Other Certification Exam for Graduation or Licensing.

A list of sources used to substantiate salary disclosures is available from the school.

Student's Initials	Date
	fficient time to read and understand the information.
illiliai olliy alter you have had su	inclent time to read and understand the information.



Salary and Wage Info (Includes Data for the Two Calendar Years Prior to Reporting)

Annual Salary and Wages Reported for Graduates Employed in the Field

			Annual Sa	•	/ages Rep	orted by (Graduates	Employed
Calendar Year	Graduates Available for Employment	Total Graduates Employed in the Field	-	\$30,000 - \$35,000	\$35,000 - \$40,000	\$40,000 - \$45,000	\$45,000 - \$50,000	No Salary Info Reported
2018	49	0		0	0	0	0	0
2019	71	0		0	0	0	0	0

Pyramind collects employment data through direct communication with our graduates via phone, email, and other social communications.

Student's Initials	Date	
	had sufficient time to read and	understand the information.
	Cost of Educational Pro	gram
Total charges may be higher Total charges for the progra	m for students completing on time i for students that do not complete o m for students completing on time i for students that do not complete o	on time. n 2018/2019: \$2,295
	Date had sufficient time to read and	understand the information.
•	not eligible for federal student loan ucation criteria that would allow its	
	Date had sufficient time to read and	



This fact sheet is filed with the Bureau for Private Postsecondary Education. Regardless of any information you may have relating to completion rates, placement rates, starting salaries, or license exam passage rates, this fact sheet contains the information as calculated pursuant to state law.

Any questions a student may have regarding this fact sheet that has not been satisfactorily answered by the institution may be directed to the Bureau for Private Postsecondary Education at 2535 Capitol Oaks Drive, Suite 400, Sacramento, CA 95833, www.bppe.ca.gov, toll-free telephone number (888) 370-7589 or by fax (916) 263-1897.

Student Name		
Student Signature	Date	
School Official Name		
School Official Signature	Date	

Definitions

- "Number of Students Who Began the Program" means the number of students who began a
 program who were scheduled to complete the program within 100% of the published program
 length within the reporting calendar year and excludes all students who canceled during the
 cancellation period.
- "Students Available for Graduation" is the number of students who began the program minus the number of students who have died, been incarcerated, or been called to active military duty.



- "Number of On-time Graduates" is the number of students who completed the program within 100% of the published program length within the reporting calendar year.
- "On-time Completion Rate" is the number of on-time graduates divided by the number of students available for graduation.
- "150% Graduates" is the number of students who completed the program within 150% of the program length (includes on-time graduates).
- "150% Completion Rate" is the number of students who completed the program in the reported calendar year within 150% of the published program length, including on-time graduates, divided by the number of students available for graduation.
- "Graduates Available for Employment" means the number of graduates minus the number of graduates unavailable for employment.
- "Graduates Unavailable for Employment" means the graduates who, after graduation, die, become incarcerated, are called to active military duty, are international students that leave the United States or do not have a visa allowing employment in the United States, or are continuing their education in an accredited or bureau-approved postsecondary institution.
- "Graduates Employed in the Field" means graduates who beginning within six months after a
 student completes the applicable educational program are gainfully employed, whose
 employment has been reported, and for whom the institution has documented verification of
 employment. For occupations for which the state requires passing an examination, the six months
 period begins after the announcement of the examination results for the first examination
 available after a student completes an applicable educational program.
- "Placement Rate Employed in the Field" is calculated by dividing the number of graduates gainfully employed in the field by the number of graduates available for employment.
- "Number of Graduates Taking Exam" is the number of graduates who took the first available exam in the reported calendar year.
- "First Available Exam Date" is the date for the first available exam after a student completed a program.
- "Passage Rate" is calculated by dividing the number of graduates who passed the exam by the number of graduates who took the reported licensing exam
- "Number Who Passed First Available Exam" is the number of graduates who took and passed the first available licensing exam after completing the program.
- "Salary" is as reported by graduate or graduate's employer.
- "No Salary Information Reported" is the number of graduates for whom, after making reasonable attempts, the school was not able to obtain salary information.



SCHOOL PERFORMANCE FACT SHEET CALENDAR YEARS 2018 & 2019

Program Name - Avid Pro Tools 96 Hours

On-Time Complete Rates (Graduation Rates)

Calendar Year	Number of Students Who Began the Program	Students Available for Graduation	Number of On-Time Graduates	On-Time Completion Rates
2018	0	0	0	0.00%
2019	0	0	0	0.00%

Student's	Initials	sD	ate	_	
Initial only	y after	you have had suffi	cient time to read	and understand	the information.

Students Completing Within 150% of the Published Program Length

Calendar Year	Number of Students Who Began the Program	Students Available for Graduation	150% Complete Number	150% Complete Rate
2018	0	0	0	0.00%
2019	0	0	0	0.00%

Student's Ini	itials	Date			
Initial only at	fter you	u have had sufficient tir	ne to read and	understand tl	he information.

Job Placement Rates

Calendar Year	Number of Students Who Began the Program		Graduates Available for Employment		Placement Rate % employed in the Field
2018	0	0	0	0	0.00%
2019	0	0	0	0	0.00%

You may obtain from the institution a list of the employment positions determined to be in the field for which a student received education and training. Below is a list of employment positions and you may reach out to our staff at info@pyramind.com for further information about job placement opportunities.



General SOC codes that apply to Pyramind include:

27-1014 Multimedia Artist, 27-1019 Artist (general), 27-2012 Producer - Sound, 27-2099 Entertainer and Performer (general), 27-3099 Media Worker (other), 27-4011 AV technician, 27-4014 Sound Engineering Technician

Gainfully Employed Categories

Part-time vs. Full-Time Employment

Calendar Year	Graduates Employed in the Field 20-29 Hours Per Week	Graduates Employed in the Field at Least 30 Hours Per Week	Total Graduates Employed in the Field
2018	0	0	0
2019	0	0	0

Single Position vs. Concurrent Aggregated Position

Calendar Year	Graduates Employed in the Field in a Single Position	Graduates Employed in the Field in Concurrent Aggregated Position	Total Graduates Employed in the Field
2018	0	0	3
2019	0	0	0

Self-Employed / Freelance Positions

Calendar Year	Graduates Employed who are Self-Employed or Working Freelance	Total Graduates Employed in the Field
2018	0	0
2019	0	0

Institutional Employment

Calend	dar	Graduates Employed in the Field who are Employed by the Institution, an Employer Owned by the Institution, or an Employer who Shares Ownership with the Institution	Total Graduates Employed in the Field
2	2018	0	0
2	2019	0	0

Student's Initials	Date _			
Initial only after v	ou have had sufficient	time to read and	understand t	he information.



This program may result in freelance or self-employment.

- The work available to graduates of this program is usually for freelance or self-employment.
- This type of work may not be consistent.
- The period of employment can range from one day to weeks to several months
- Hours worked in a day or week may be more or less than the traditional 8 hour work day or 40 hour work week.
- You can expect to spend unpaid time expanding your networks, advertising, promoting your services, or honing your skills.
- Once graduates begin to work freelance or are self-employed, they will be asked to
 provide documentation that they are employed as such so that they may be counted as
 placed for our job placement records.
- Students initialing this disclosure understand that either a majority or all of this school's graduates are employed in this manner and understand what comprises this work style.

Student's Initials	Date	_
Initial only after you have ha	d sufficient time to read	d and understand the information.

<u>License Examination Passage Rates (Includes data for the two</u> calendar years prior to reporting)

				Number of Graduates		
First	Date Exam		Number of	who	Number	
Available	Results	Number of Graduates	Graduates	Passed	who Failed	Passage
Exam Date	Announced	in Calendar Year	Taking Exam	Exam	Exam	Rate
N/A	N/A	N/A	N/A	N/A	N/A	N/A

Pyramind nor the Sound, Music, or Audio Industry requires any State or Other Certification Exam for Graduation or Licensing.

Student's Initials	Date
Initial only after you have had su	fficient time to read and understand the information.



Salary and Wage Info (Includes Data for the Two Calendar Years Prior to Reporting)

Annual Salary and Wages Reported for Graduates Employed in the Field

				lary and Wa	•	ted by Gra	duates
Calendar Year	Graduates Available for Employment	Total Graduates Employed in the Field	\$20,000 - \$35,000	\$35,001 - \$40,000	\$40,001 - \$45,000	\$45,001 - \$50,000	No Salary Info Reported
2018	0	0	0	0	0	0	0
2019	0	0	0	0	0	0	0

A list of sources used to substantiate salary disclosures is available from the school. For further information about salaries and wages of our graduates you may reach out to our staff at info@pyramind.com.

Student's Initials	Date	
Initial only after you have h	nad sufficient tim	e to read and understand the information.
	Cost of Educ	ational Program
Total charges may be higher f	or students that do for students comp	oleting on time in 2018/2019: \$6,065
Student's Initials Initial only after you have h	Date nad sufficient tim	ne to read and understand the information.
	=	al student loans. This institution does not meet would allow its students to participate in federal
Student's Initials Initial only after you have h	Date nad sufficient tim	ne to read and understand the information.



This fact sheet is filed with the Bureau for Private Postsecondary Education. Regardless of any information you may have relating to completion rates, placement rates, starting salaries, or license exam passage rates, this fact sheet contains the information as calculated pursuant to state law.

Any questions a student may have regarding this fact sheet that have not been satisfactorily answered by the institution

may be directed to the Bureau for Private Postsecondary Education at 1747 N. Market Blvd, Suite 225, Sacramento, CA

95834, www.bppe.ca.gov, toll-free telephone number (888) 370-7589 or by fax (916) 263-1897.

Student Name		
Student Signature	Date	
School Official Name		
School Official Signature	 Date	



Student Right to Cancel

Each student has the right to cancel the enrollment agreement and obtain a refund of charges paid through attendance at the first class session, or the seventh day after enrollment, whichever is later; herein known as the "cancellation period". Refer to Enrollment Agreement section I.H.1. 'Cancellations and Withdrawals' for specifics.

Student Name		
 Student Signature	 Date	
otadent dignature	Date	
School Official Name		
School Official Signature	 Date	
-		



Definitions

- "Number of Students Who Began the Program" means the number of students who began a
 program who were scheduled to complete the program within 100% of the published program
 length within the reporting calendar year and excludes all students who canceled during the
 cancellation period.
- "Students Available for Graduation" is the number of students who began the program minus the number of students who have died, been incarcerated, or been called to active military duty.
- "Number of On-time Graduates" is the number of students who completed the program within 100% of the published program length within the reporting calendar year.
- "On-time Completion Rate" is the number of on-time graduates divided by the number of students available for graduation.
- "150% Graduates" is the number of students who completed the program within 150% of the program length (includes on-time graduates).
- "150% Completion Rate" is the number of students who completed the program in the reported calendar year within 150% of the published program length, including on-time graduates, divided by the number of students available for graduation.
- "Graduates Available for Employment" means the number of graduates minus the number of graduates unavailable for employment.
- "Graduates Unavailable for Employment" means the graduates who, after graduation, die, become incarcerated, are called to active military duty, are international students that leave the United States or do not have a visa allowing employment in the United States, or are continuing their education in an accredited or bureau-approved postsecondary institution.
- "Graduates Employed in the Field" means graduates who beginning within six months after a
 student completes the applicable educational program are gainfully employed, whose
 employment has been reported, and for whom the institution has documented verification of
 employment. For occupations for which the state requires passing an examination, the six months
 period begins after the announcement of the examination results for the first examination
 available after a student completes an applicable educational program.
- "Placement Rate Employed in the Field" is calculated by dividing the number of graduates gainfully employed in the field by the number of graduates available for employment.
- "Number of Graduates Taking Exam" is the number of graduates who took the first available exam in the reported calendar year.
- "First Available Exam Date" is the date for the first available exam after a student completed a program.
- "Passage Rate" is calculated by dividing the number of graduates who passed the exam by the number of graduates who took the reported licensing exam
- "Number Who Passed First Available Exam" is the number of graduates who took and passed the first available licensing exam after completing the program.
- "Salary" is as reported by a graduate or graduate's employer.
- "No Salary Information Reported" is the number of graduates for whom, after making reasonable attempts, the school was not able to obtain salary information.



SCHOOL PERFORMANCE FACT SHEET CALENDAR YEARS 2018 & 2019

Program Name - The Core Producer 536 Hours

On-Time Complete Rates (Graduation Rates)

Calendar Year	Number of Students Who Began the Program	Students Available for Graduation	Number of On-Time Graduates	On-Time Completion Rates
2018	7	7	1	14.29%
2019	5	5	0	0.00%

Student's Initia	ıls [Date		
Initial only afte	r you have had suff	icient time to read and	understand the	information.

Students Completing Within 150% of the Published Program Length

Calendar Year	Number of Students Who Began the Program	Students Available for Graduation	150% Complete Number	150% Complete Rate
2018	7	7	0	0.00%
2019	5	5	0	0.00%

Student's Initials	5 Date			
Initial only after	you have had sufficier	nt time to read and	understand t	he information.

Job Placement Rates

Calendar Year	Number of Students Who Began the Program	Number of	Graduates Available for Employment		Placement Rate % employed in the Field
2018	7	5	4	1	25.00%
2019	5	0	0	0	0.00%

You may obtain from the institution a list of the employment positions determined to be in the field for which a student received education and training. Below is a list of employment positions and you may reach out to our staff at info@pyramind.com for further information about job placement opportunities.



General SOC codes that apply to Pyramind include:

27-1014 Multimedia Artist, 27-1019 Artist (general), 27-2012 Producer - Sound, 27-2099 Entertainer and Performer (general), 27-3099 Media Worker (other)

Gainfully Employed Categories

Part-time vs. Full-Time Employment

Calendar Year	Graduates Employed in the Field 20-29 Hours Per Week	Graduates Employed in the Field at Least 30 Hours Per Week	Total Graduates Employed in the Field
2018	1	0	1
2019	0	0	0

Single Position vs. Concurrent Aggregated Position

Calendar Year	' '	Graduates Employed in the Field in Concurrent Aggregated Position	Total Graduates Employed in the Field
2018	0	1	1
2019	0		0


Self-Employed / Freelance Positions

Calendar Year	Graduates Employed who are Self-Employed or Working Freelance	Total Graduates Employed in the Field
2018	1	1
2019	0	0

Institutional Employment

Calendar Year	Graduates Employed in the Field who are Employed by the Institution, an Employer Owned by the Institution, or an Employer who Shares Ownership with the Institution	Total Graduates Employed in the Field
2018	1	1
2019	0	0

Student's Initials	Date		
Initial only after you have h	had sufficient time	to read and understan	d the information.



This program may result in freelance or self-employment.

- The work available to graduates of this program is usually for freelance of self-employment.
- This type of work may not be consistent.
- The period of employment can range from one day to weeks to several months
- Hours worked in a day or week may be more or less than the traditional 8 hour work day or 40 hour work week.
- You can expect to spend unpaid time expanding your networks, advertising, promoting your services, or honing your skills.
- Once graduates begin to work freelance or are self-employed, the will be asked to
 provide documentation that they are employed as such so that they may be counted as
 placed for our job placement records.
- Students initialing this disclosure understand that either a majority or all of this school's graduates are employed in this manner and understand what comprises this work style.

Student's Initials	Date	_
Initial only after you have ha	d sufficient time to read	d and understand the information.

<u>License Examination Passage Rates (Includes data for the two</u> calendar years prior to reporting)

				Number of Graduates		
First	Date Exam		Number of	who	Number	
Available	Results	Number of Graduates	Graduates	Passed	who Failed	Passage
Exam Date	Announced	in Calendar Year	Taking Exam	Exam	Exam	Rate
N/A	N/A	N/A	N/A	N/A	N/A	N/A

Pyramind nor the Sound, Music, or Audio Industry requires any State or Other Certification Exam for Graduation or Licensing.

Student's Initials	_ Date
Initial only after you have had so	ufficient time to read and understand the information.



Salary and Wage Info (Includes Data for the Two Calendar Years Prior to Reporting)

Annual Salary and Wages Reported for Graduates Employed in the Field

			Annual Salary and Wages Reported by Graduates Employed in the Field				s	
Calendar Year	Graduates Available for Employment	Employed in the	\$25,000 - \$30,000	\$30,000 - \$35,000	\$35,000 - \$40,000	\$40,000 - \$45,000	\$45,000 - \$50,000	No Salary Info Reported
2018	4	1	0	1	0	0	0	0
2019	4	0	0	0	0	0	0	0

A list of sources used to substantiate salary disclosures is available from the school. For further information about salaries and wages of our graduates you may reach out to our staff at info@pyramind.com.

Student's Initials	Date	
Initial only after you have	had sufficient time	to read and understand the information.
	Cost of Educa	tional Program
Total charges may be higher	for students that do r n for students comple	eting on time in 2018/2019: \$18,995
Student's Initials Initial only after you have		to read and understand the information.
•	-	student loans. This institution does not meet rould allow its students to participate in federal
Student's Initials Initial only after you have	Date had sufficient time	to read and understand the information.



This fact sheet is filed with the Bureau for Private Postsecondary Education. Regardless of any information you may have relating to completion rates, placement rates, starting salaries, or license exam passage rates, this fact sheet contains the information as calculated pursuant to state law.

Any questions a student may have regarding this fact sheet that have not been satisfactorily answered by the institution

may be directed to the Bureau for Private Postsecondary Education at 1747 N. Market Blvd, Suite 225, Sacramento, CA

95834, www.bppe.ca.gov, toll-free telephone number (888) 370-7589 or by fax (916) 263-1897.

Student Name		
Student Signature	Date	
School Official Name		
School Official Signature	Date	



Student Right to Cancel

Each student has the right to cancel the enrollment agreement and obtain a refund of charges paid through attendance at the first class session, or the seventh day after enrollment, whichever is later; herein known as the "cancellation period". Refer to Enrollment Agreement section I.H.1. 'Cancellations and Withdrawals' for specifics.

Student Name		
Student Signature	 Date	
School Official Name		
School Official Signature	 	



Definitions

- "Number of Students Who Began the Program" means the number of students who began a
 program who were scheduled to complete the program within 100% of the published program
 length within the reporting calendar year and excludes all students who canceled during the
 cancellation period.
- "Students Available for Graduation" is the number of students who began the program minus the number of students who have died, been incarcerated, or been called to active military duty.
- "Number of On-time Graduates" is the number of students who completed the program within 100% of the published program length within the reporting calendar year.
- "On-time Completion Rate" is the number of on-time graduates divided by the number of students available for graduation.
- "150% Graduates" is the number of students who completed the program within 150% of the program length (includes on-time graduates).
- "150% Completion Rate" is the number of students who completed the program in the reported calendar year within 150% of the published program length, including on-time graduates, divided by the number of students available for graduation.
- "Graduates Available for Employment" means the number of graduates minus the number of graduates unavailable for employment.
- "Graduates Unavailable for Employment" means the graduates who, after graduation, die, become incarcerated, are called to active military duty, are international students that leave the United States or do not have a visa allowing employment in the United States, or are continuing their education in an accredited or bureau-approved postsecondary institution.
- "Graduates Employed in the Field" means graduates who beginning within six months after a student completes the applicable educational program are gainfully employed, whose employment has been reported, and for whom the institution has documented verification of employment. For occupations for which the state requires passing an examination, the six months period begins after the announcement of the examination results for the first examination available after a student completes an applicable educational program.
- "Placement Rate Employed in the Field" is calculated by dividing the number of graduates gainfully employed in the field by the number of graduates available for employment.
- "Number of Graduates Taking Exam" is the number of graduates who took the first available exam in the reported calendar year.
- "First Available Exam Date" is the date for the first available exam after a student completed a program.
- "Passage Rate" is calculated by dividing the number of graduates who passed the exam by the number of graduates who took the reported licensing exam
- "Number Who Passed First Available Exam" is the number of graduates who took and passed the first available licensing exam after completing the program.
- "Salary" is as reported by graduate or graduate's employer.
- "No Salary Information Reported" is the number of graduates for whom, after making reasonable attempts, the school was not able to obtain salary information.



SCHOOL PERFORMANCE FACT SHEET CALENDAR YEARS 2018, & 2019

Program Name - Custom Curriculum - Up to 912 Hours

Note: This program is not designed for employment, all classes are for personal enrichment. However, graduates of this program may find employment

On-Time Complete Rates (Graduation Rates)

Calendar Year	Number of Students Who Began the Program	Students Available for Graduation	Number of On-Time Graduates	On-Time Completion Rates
2018	14	14	10	71.43%
2019	12	12	0	0.00%

Student's Initials	Date	
Initial only after v	ou have had sufficient time to re	ad and understand the information.

Students Completing Within 150% of the Published Program Length

	Number of Students Who Began the Program		150% Complete Number	150% Complete Rate
2018	14	10	0	0.00%
2019	12	12	0	0.00%

Student's Initials	Date		
Initial only after y	ou have had sufficient time	e to read and underst	and the information

Job Placement Rates

Calendar Year	Number of Students Who Began the Program	Number of	Graduates Available for Employment		Placement Rate % employed in the Field
2018	14	5	10	0	0.00%
2019	12	0	0	0	0.00%



General SOC codes that apply to Pyramind include:

27-1014 Multimedia Artist, 27-1019 Artist (general), 27-2012 Producer - Sound, 27-2099 Entertainer and Performer (general), 27-3099 Media Worker (other)

Gainfully Employed Categories

Part-time vs. Full-Time Employment

Calendar Year	Graduates Employed in the Field 20-29 Hours Per Week	, ,	Total Graduates Employed in the Field
2018	0	0	0
2019	0	0	0

Single Position vs. Concurrent Aggregated Position

Calendar Year	Graduates Employed in the Field in a Single Position	Graduates Employed in the Field in Concurrent Aggregated Position	Total Graduates Employed in the Field
2018	0	0	0
2019	0	0	0

Self-Employed / Freelance Positions

Calendar Year	Graduates Employed who are Self-Employed or Working Freelance	Total Graduates Employed in the Field
2018	0	0
2019	0	0

Institutional Employment

Calendar	Graduates Employed in the Field who are Employed by the Institution, an Employer Owned by the Institution, or an Employer who Shares Ownership with the Institution	Total Graduates Employed in the Field
2018	0	0
2019	0	0

Student's	Initials	Date
Initial only	after y	ou have had sufficient time to read and understand the information.



This program may result in freelance or self-employment.

- The work available to graduates of this program is usually for freelance or self-employment.
- This type of work may not be consistent.
- The period of employment can range from one day to weeks to several months
- Hours worked in a day or week may be more or less than the traditional 8 hour work day or 40 hour work week.
- You can expect to spend unpaid time expanding your networks, advertising, promoting your services, or honing your skills.
- Once graduates begin to work freelance or are self-employed, the will be asked to
 provide documentation that they are employed as such so that they may be counted as
 placed for our job placement records.
- Students initialing this disclosure understand that either a majority or all of this school's graduates are employed in this manner and understand what comprises this work style.

Student's Initials	Date		
Initial only after you have	had sufficient time	ne to read and understand the information	
License Examin	ation Passage	Rates (Includes data for the two	
•	_	prior to reporting)	

				Number of Graduates		
First	Date Exam		Number of	who	Number	
Available	Results	Number of Graduates	Graduates	Passed	who Failed	Passage
Exam Date	Announced	in Calendar Year	Taking Exam	Exam	Exam	Rate
N/A	N/A	N/A	N/A	N/A	N/A	N/A

Pyramind nor the Sound, Music, or Audio Industry requires any State or Other Certification Exam for Graduation or Licensing.

Student's Initials	Date
Initial only after you have had su	fficient time to read and understand the information.



Salary and Wage Info (Includes Data for the Two Calendar Years Prior to Reporting)

Annual Salary and Wages Reported for Graduates Employed in the Field

				alary and \	Wages Re	ported by	Graduates	S
Calendar Year	Graduates Available for Employment	Total Graduates Employed in the Field	\$25,000 - \$30,000	\$30,000 - \$35,000	\$35,000 - \$40,000	\$40,000 - \$45,000	\$45,000 - \$50,000	No Salary Info Reported
2018	12	0	0	0	0	0	0	0
2019	12	0	0	0	0	0	0	0

Pyramind collects employment data through direct communication with our graduates via phone, email, and other social communications.

Student's Initials Initial only after you have		e to read and understand the information.
variable between \$6	95 and \$30,000	students completing on-time: O based on customer choices. ed if the program is not completed
Student's Initials Initial only after you have	Date had sufficient tim	e to read and understand the information.
	-	al student loans. This institution does not meet would allow its students to participate in federal
Student's Initials Initial only after you have		e to read and understand the information.



This fact sheet is filed with the Bureau for Private Postsecondary Education. Regardless of any information you may have relating to completion rates, placement rates, starting salaries, or license exam passage rates, this fact sheet contains the information as calculated pursuant to state law.


Any questions a student may have regarding this fact sheet that has not been satisfactorily answered by the institution may be directed to the Bureau for Private Postsecondary Education at 2535 Capitol Oaks Drive, Suite 400, Sacramento, CA 95833, www.bppe.ca.gov, toll-free telephone number (888) 370-7589 or by fax (916) 263-1897.

Student Name		
Student Signature	 Date	
School Official Name		
School Official Signature	 Date	



Definitions

- "Number of Students Who Began the Program" means the number of students who began a
 program who were scheduled to complete the program within 100% of the published program
 length within the reporting calendar year and excludes all students who canceled during the
 cancellation period.
- "Students Available for Graduation" is the number of students who began the program minus the number of students who have died, been incarcerated, or been called to active military duty.
- "Number of On-time Graduates" is the number of students who completed the program within 100% of the published program length within the reporting calendar year.
- "On-time Completion Rate" is the number of on-time graduates divided by the number of students available for graduation.
- "150% Graduates" is the number of students who completed the program within 150% of the program length (includes on-time graduates).
- "150% Completion Rate" is the number of students who completed the program in the reported calendar year within 150% of the published program length, including on-time graduates, divided by the number of students available for graduation.
- "Graduates Available for Employment" means the number of graduates minus the number of graduates unavailable for employment.
- "Graduates Unavailable for Employment" means the graduates who, after graduation, die, become incarcerated, are called to active military duty, are international students that leave the United States or do not have a visa allowing employment in the United States, or are continuing their education in an accredited or bureau-approved postsecondary institution.
- "Graduates Employed in the Field" means graduates who beginning within six months after a student completes the applicable educational program are gainfully employed, whose employment has been reported, and for whom the institution has documented verification of employment. For occupations for which the state requires passing an examination, the six months period begins after the announcement of the examination results for the first examination available after a student completes an applicable educational program.
- "Placement Rate Employed in the Field" is calculated by dividing the number of graduates gainfully employed in the field by the number of graduates available for employment.
- "Number of Graduates Taking Exam" is the number of graduates who took the first available exam in the reported calendar year.
- "First Available Exam Date" is the date for the first available exam after a student completed a program.
- "Passage Rate" is calculated by dividing the number of graduates who passed the exam by the number of graduates who took the reported licensing exam
- "Number Who Passed First Available Exam" is the number of graduates who took and passed the first available licensing exam after completing the program.
- "Salary" is as reported by graduate or graduate's employer.
- "No Salary Information Reported" is the number of graduates for whom, after making reasonable attempts, the school was not able to obtain salary information.



SCHOOL PERFORMANCE FACT SHEET CALENDAR YEARS 2018 & 2019

Program Name - DJing 32 Hours

On-Time Complete Rates (Graduation Rates)

Calendar Year	Number of Students Who Began the Program	Students Available for Graduation	Number of On-Time Graduates	On-Time Completion Rates
2018	0	0	0	0.00%
2019	0	0	0	0.00%

Student's	Initials	Date			
Initial only	after	you have had sufficient	time to read and	understand t	the information.

Students Completing Within 150% of the Published Program Length

Calendar Year	Number of Students Who Began the Program	Students Available for Graduation	150% Complete Number	150% Complete Rate
2018	0	0	0	0.00%
2019	0	0	0	0.00%

Student's Ini	itials	Date			
Initial only at	fter you	u have had sufficient tir	ne to read and	understand tl	he information.

Job Placement Rates

Calendar Year	Number of Students Who Began the Program		Graduates Available for Employment		Placement Rate % employed in the Field
2018	0	0	0	0	0.00%
2019	0	0	0	0	0.00%

You may obtain from the institution a list of the employment positions determined to be in the field for which a student received education and training. Below is a list of employment positions and you may reach out to our staff at info@pyramind.com for further information about job placement opportunities.



General SOC codes that apply to Pyramind include:

27-1014 Multimedia Artist, 27-1019 Artist (general), 27-2012 Producer - Sound, 27-2099 Entertainer and Performer (general), 27-3099 Media Worker (other), 27-4011 AV technician, 27-4014 Sound Engineering Technician

Gainfully Employed Categories

Part-time vs. Full-Time Employment

Calendar Year	Graduates Employed in the Field 20-29 Hours Per Week	Graduates Employed in the Field at Least 30 Hours Per Week	Total Graduates Employed in the Field
2018	0	0	0
2019	0	0	0

Single Position vs. Concurrent Aggregated Position

Calendar Year	Graduates Employed in the Field in a Single Position	Graduates Employed in the Field in Concurrent Aggregated Position	Total Graduates Employed in the Field
2018	0	0	3
2019	0	0	0

Self-Employed / Freelance Positions

Calendar Year	Graduates Employed who are Self-Employed or Working Freelance	Total Graduates Employed in the Field
2018	0	0
2019	0	0

Institutional Employment

Calend	dar	Graduates Employed in the Field who are Employed by the Institution, an Employer Owned by the Institution, or an Employer who Shares Ownership with the Institution	Total Graduates Employed in the Field
2	2018	0	0
2	2019	0	0

Student's Initials	Date _			
Initial only after v	ou have had sufficient	time to read and	understand t	he information.



This program may result in freelance or self-employment.

- The work available to graduates of this program is usually for freelance or self-employment.
- This type of work may not be consistent.
- The period of employment can range from one day to weeks to several months
- Hours worked in a day or week may be more or less than the traditional 8 hour work day or 40 hour work week.
- You can expect to spend unpaid time expanding your networks, advertising, promoting your services, or honing your skills.
- Once graduates begin to work freelance or are self-employed, they will be asked to
 provide documentation that they are employed as such so that they may be counted as
 placed for our job placement records.
- Students initialing this disclosure understand that either a majority or all of this school's graduates are employed in this manner and understand what comprises this work style.

Student's Initials	Date	_
Initial only after you have ha	d sufficient time to read	d and understand the information.

<u>License Examination Passage Rates (Includes data for the two</u> calendar years prior to reporting)

				Number of Graduates		
First	Date Exam		Number of	who	Number	
Available	Results	Number of Graduates	Graduates	Passed	who Failed	Passage
Exam Date	Announced	in Calendar Year	Taking Exam	Exam	Exam	Rate
N/A	N/A	N/A	N/A	N/A	N/A	N/A

Pyramind nor the Sound, Music, or Audio Industry requires any State or Other Certification Exam for Graduation or Licensing.

Student's Initials	Date
Initial only after you have had su	fficient time to read and understand the information.



Salary and Wage Info (Includes Data for the Two Calendar Years Prior to Reporting)

Annual Salary and Wages Reported for Graduates Employed in the Field

			Annual Salary and Wages Reported by Graduates Employed in the Field				duates
Calendar Year	Graduates Available for Employment	Total Graduates Employed in the Field	\$20,000 - \$35,000	\$35,001 - \$40,000	\$40,001 - \$45,000	\$45,001 - \$50,000	No Salary Info Reported
2018	0	0	0	0	0	0	0
2019	0	0	0	0	0	0	0

A list of sources used to substantiate salary disclosures is available from the school. For further information about salaries and wages of our graduates you may reach out to our staff at info@pyramind.com.

Student's Initials	Date	
Initial only after you have I	nad sufficient tim	ne to read and understand the information.
	Cost of Educ	ational Program
Total charges may be higher f	for students that do n for students comp	oleting on time in 2018/2019: \$1,495
Student's Initials Initial only after you have I	Date had sufficient tim	ne to read and understand the information.
	-	al student loans. This institution does not meet would allow its students to participate in federal
Student's Initials Initial only after you have I	Date had sufficient tim	ne to read and understand the information.



This fact sheet is filed with the Bureau for Private Postsecondary Education. Regardless of any information you may have relating to completion rates, placement rates, starting salaries, or license exam passage rates, this fact sheet contains the information as calculated pursuant to state law.

Any questions a student may have regarding this fact sheet that have not been satisfactorily answered by the institution

may be directed to the Bureau for Private Postsecondary Education at 1747 N. Market Blvd, Suite 225, Sacramento, CA

95834, www.bppe.ca.gov, toll-free telephone number (888) 370-7589 or by fax (916) 263-1897.

Student Name		
Student Signature	 Date	
School Official Name		
 School Official Signature	 Date	



Student Right to Cancel

Each student has the right to cancel the enrollment agreement and obtain a refund of charges paid through attendance at the first class session, or the seventh day after enrollment, whichever is later; herein known as the "cancellation period". Refer to Enrollment Agreement section I.H.1. 'Cancellations and Withdrawals' for specifics.

Student Name		
 Student Signature	 Date	
otadent dignature	Date	
School Official Name		
School Official Signature	 Date	
-		



Definitions

- "Number of Students Who Began the Program" means the number of students who began a
 program who were scheduled to complete the program within 100% of the published program
 length within the reporting calendar year and excludes all students who canceled during the
 cancellation period.
- "Students Available for Graduation" is the number of students who began the program minus the number of students who have died, been incarcerated, or been called to active military duty.
- "Number of On-time Graduates" is the number of students who completed the program within 100% of the published program length within the reporting calendar year.
- "On-time Completion Rate" is the number of on-time graduates divided by the number of students available for graduation.
- "150% Graduates" is the number of students who completed the program within 150% of the program length (includes on-time graduates).
- "150% Completion Rate" is the number of students who completed the program in the reported calendar year within 150% of the published program length, including on-time graduates, divided by the number of students available for graduation.
- "Graduates Available for Employment" means the number of graduates minus the number of graduates unavailable for employment.
- "Graduates Unavailable for Employment" means the graduates who, after graduation, die, become incarcerated, are called to active military duty, are international students that leave the United States or do not have a visa allowing employment in the United States, or are continuing their education in an accredited or bureau-approved postsecondary institution.
- "Graduates Employed in the Field" means graduates who beginning within six months after a
 student completes the applicable educational program are gainfully employed, whose
 employment has been reported, and for whom the institution has documented verification of
 employment. For occupations for which the state requires passing an examination, the six months
 period begins after the announcement of the examination results for the first examination
 available after a student completes an applicable educational program.
- "Placement Rate Employed in the Field" is calculated by dividing the number of graduates gainfully employed in the field by the number of graduates available for employment.
- "Number of Graduates Taking Exam" is the number of graduates who took the first available exam in the reported calendar year.
- "First Available Exam Date" is the date for the first available exam after a student completed a program.
- "Passage Rate" is calculated by dividing the number of graduates who passed the exam by the number of graduates who took the reported licensing exam
- "Number Who Passed First Available Exam" is the number of graduates who took and passed the first available licensing exam after completing the program.
- "Salary" is as reported by a graduate or graduate's employer.
- "No Salary Information Reported" is the number of graduates for whom, after making reasonable attempts, the school was not able to obtain salary information.



SCHOOL PERFORMANCE FACT SHEET CALENDAR YEARS 2018, & 2019

Program Name - Electronic Music Producer Online 12 Months

On-Time Complete Rates (Graduation Rates)

Calendar Year	Number of Students Who Began the Program	Students Available for Graduation	Number of On-Time Graduates	On-Time Completion Rates
2018	0	0	0	0%
2019	0	0	0	0%

Student's Initials	Date	
Initial only after v	ou have had sufficient time to re	ad and understand the information.

Students Completing Within 150% of the Published Program Length

Calendar Year	Number of Students Who Began the Program	Students Available for Graduation	150% Complete Number	150% Complete Rate
2018	0	0	0	0.00%
2019	0	0	0	0.00%

Student's	Initials	·	Date					
Initial only	y after y	you have l	nad sufficie	nt time to	read and	understand	the info	rmation.

Job Placement Rates

Calendar Year	Number of Students Who Began the Program	Number of	Graduates Available for Employment		Placement Rate % employed in the Field
2018	0	0	0	0	0.00%
2019	0	0	0	0	0.00%

You may obtain from the institution a list of the employment positions determined to be in the field for which a student received education and training. Below is a list of employment positions and you may reach out to our staff at info@pyramind.com for further information about job placement opportunities.



General SOC codes that apply to Pyramind include:

27-1014 Multimedia Artist, 27-1019 Artist (general), 27-2012 Producer - Sound, 27-2099 Entertainer and Performer (general), 27-3099 Media Worker (other)

Gainfully Employed Categories

Part-time vs. Full-Time Employment

Calendar Year	Graduates Employed in the Field 20-29 Hours Per Week	' '	Total Graduates Employed in the Field
2018	0	0	0
2019	0	0	0

Single Position vs. Concurrent Aggregated Position

Calendar Year	Graduates Employed in the Field in a Single Position	Graduates Employed in the Field in Concurrent Aggregated Position	Total Graduates Employed in the Field
2018	0	0	0
2019	0	0	0

Self-Employed / Freelance Positions

Calendar Year	Graduates Employed who are Self-Employed or Working Freelance	Total Graduates Employed in the Field
2018	0	0
2019	0	0

Institutional Employment

Calendar	Graduates Employed in the Field who are Employed by the Institution, an Employer Owned by the Institution, or an Employer who Shares Ownership with the Institution	Total Graduates Employed in the Field
2018	0	0
2019	0	0

Student's Initials	Date	
Initial only after you h	nave had sufficient time to	read and understand the information.



This program may result in freelance or self-employment.


- The work available to graduates of this program is usually for freelance or self-employment.
- This type of work may not be consistent.
- The period of employment can range from one day to weeks to several months
- Hours worked in a day or week may be more or less than the traditional 8 hour work day or 40 hour work week.
- You can expect to spend unpaid time expanding your networks, advertising, promoting your services, or honing your skills.
- Once graduates begin to work freelance or are self-employed, the will be asked to
 provide documentation that they are employed as such so that they may be counted as
 placed for our job placement records.
- Students initialing this disclosure understand that either a majority or all of this school's graduates are employed in this manner and understand what comprises this work style.

Student's Initials	Date		
Initial only after you have	had sufficient time	ne to read and understand the information	
License Examin	ation Passage	Rates (Includes data for the two	
•	_	prior to reporting)	

				Number of Graduates		
First	Date Exam		Number of	who	Number	
Available	Results	Number of Graduates	Graduates	Passed	who Failed	Passage
Exam Date	Announced	in Calendar Year	Taking Exam	Exam	Exam	Rate
N/A	N/A	N/A	N/A	N/A	N/A	N/A

Pyramind nor the Sound, Music, or Audio Industry requires any State or Other Certification Exam for Graduation or Licensing.

Student's Initials	Date
Initial only after you have had su	fficient time to read and understand the information.



Salary and Wage Info (Includes Data for the Two Calendar Years Prior to Reporting)

Annual Salary and Wages Reported for Graduates Employed in the Field

				alary and '	_	ported by	Graduates	S
Calendar Year	Graduates Available for Employment	Total Graduates Employed in the Field	\$25,000 - \$30,000	\$30,000 - \$35,000	\$35,000 - \$40,000	\$40,000 - \$45,000	\$45,000 - \$50,000	No Salary Info Reported
2018	0	0	0	0	0	0	0	0
2019	0	0	0	0	0	0	0	0

A list of sources used to substantiate salary disclosures is available from the school. For further information about salaries and wages of our graduates you may reach out to our staff at info@pyramind.com.

Student's Initials	Date	
Initial only after you have	e had sufficient tin	me to read and understand the information.
	Cost of Educ	cational Program
Total charges may be highe	r for students that d im for students com	npleting on time in 2018/2019: \$3,995
Student's Initials Initial only after you have		me to read and understand the information.
-	•	eral student loans. This institution does not meet t would allow its students to participate in federa
Student's Initials	Date	



Initial only after you have had sufficient time to read and understand the information.

This fact sheet is filed with the Bureau for Private Postsecondary Education. Regardless of any information you may have relating to completion rates, placement rates, starting salaries, or license exam passage rates, this fact sheet contains the information as calculated pursuant to state law.

Any questions a student may have regarding this fact sheet that have not been satisfactorily answered by the institution

may be directed to the Bureau for Private Postsecondary Education at 1747 N. Market Blvd, Suite 225, Sacramento, CA

95834, www.bppe.ca.gov, toll-free telephone number (888) 370-7589 or by fax (916) 263-1897.

Otrada at Nama		
Student Name		
Student Signature	Date	
School Official Name		
School Official Signature	 Date	



Student Right to Cancel

Each student has the right to cancel the enrollment agreement and obtain a refund of charges paid through attendance at the first class session, or the seventh day after enrollment, whichever is later; herein known as the "cancellation period". Refer to Enrollment Agreement section I.H.1. 'Cancellations and Withdrawals' for specifics.

Student Name		
Student Signature	 Date	
School Official Name		
School Official Signature	 	



Definitions

- "Number of Students Who Began the Program" means the number of students who began a
 program who were scheduled to complete the program within 100% of the published program
 length within the reporting calendar year and excludes all students who canceled during the
 cancellation period.
- "Students Available for Graduation" is the number of students who began the program minus the number of students who have died, been incarcerated, or been called to active military duty.
- "Number of On-time Graduates" is the number of students who completed the program within 100% of the published program length within the reporting calendar year.
- "On-time Completion Rate" is the number of on-time graduates divided by the number of students available for graduation.
- "150% Graduates" is the number of students who completed the program within 150% of the program length (includes on-time graduates).
- "150% Completion Rate" is the number of students who completed the program in the reported calendar year within 150% of the published program length, including on-time graduates, divided by the number of students available for graduation.
- "Graduates Available for Employment" means the number of graduates minus the number of graduates unavailable for employment.
- "Graduates Unavailable for Employment" means the graduates who, after graduation, die, become incarcerated, are called to active military duty, are international students that leave the United States or do not have a visa allowing employment in the United States, or are continuing their education in an accredited or bureau-approved postsecondary institution.
- "Graduates Employed in the Field" means graduates who beginning within six months after a
 student completes the applicable educational program are gainfully employed, whose
 employment has been reported, and for whom the institution has documented verification of
 employment. For occupations for which the state requires passing an examination, the six months
 period begins after the announcement of the examination results for the first examination
 available after a student completes an applicable educational program.
- "Placement Rate Employed in the Field" is calculated by dividing the number of graduates gainfully employed in the field by the number of graduates available for employment.
- "Number of Graduates Taking Exam" is the number of graduates who took the first available exam in the reported calendar year.
- "First Available Exam Date" is the date for the first available exam after a student completed a program.
- "Passage Rate" is calculated by dividing the number of graduates who passed the exam by the number of graduates who took the reported licensing exam
- "Number Who Passed First Available Exam" is the number of graduates who took and passed the first available licensing exam after completing the program.
- "Salary" is as reported by a graduate or graduate's employer.
- "No Salary Information Reported" is the number of graduates for whom, after making reasonable attempts, the school was not able to obtain salary information.



SCHOOL PERFORMANCE FACT SHEET CALENDAR YEARS 2018, & 2019

Program Name - Electronic Music Producer 624 Hours

On-Time Complete Rates (Graduation Rates)

Calendar Year	Number of Students Who Began the Program	Students Available for Graduation	Number of On-Time Graduates	On-Time Completion Rates
2018	26	26	11	42.31%
2019	28	28	11	39.29%

Student's Initials _____ Date ____ Initial only after you have had sufficient time to read and understand the information.

Students Completing Within 150% of the Published Program Length

	Number of Students Who Began the Program	Students Available for Graduation	150% Complete Number	150% Complete Rate
2018	26	26	0	0.00%
2019	28	28	0	0.00%

Student's	Initials	·	Date					
Initial only	y after y	you have l	nad sufficie	nt time to	read and	understand	the info	rmation.

Job Placement Rates

Calendar Year	Number of Students Who Began the Program	Number of	Graduates Available for Employment		Placement Rate % employed in the Field
2018	26	11	11	11	61.11%
2019	28	11	11	2	7.69%

You may obtain from the institution a list of the employment positions determined to be in the field for which a student received education and training. Below is a list of employment positions and you may reach out to our staff at info@pyramind.com for further information about job placement opportunities.



General SOC codes that apply to Pyramind include:

27-1014 Multimedia Artist, 27-1019 Artist (general), 27-2012 Producer - Sound, 27-2099 Entertainer and Performer (general), 27-3099 Media Worker (other)

Gainfully Employed Categories

Part-time vs. Full-Time Employment

Calendar Year	Graduates Employed in the Field 20-29 Hours Per Week	, ,	Total Graduates Employed in the Field
2018	5	1	11
2019	1	1	2

Single Position vs. Concurrent Aggregated Position

Calendar Year	Graduates Employed in the Field in a Single Position	Graduates Employed in the Field in Concurrent Aggregated Position	Total Graduates Employed in the Field
2018	0	11	11
2019	1	1	2

Self-Employed / Freelance Positions

Calendar Year	Graduates Employed who are Self-Employed or Working Freelance	Total Graduates Employed in the Field
2018	10	11
2019	1	2

Institutional Employment

Calendar Year	Graduates Employed in the Field who are Employed by the Institution, an Employer Owned by the Institution, or an Employer who Shares Ownership with the Institution	Total Graduates Employed in the Field
2018	1	11
2019	1	2

Student's Initials	Date		
Initial only after you have h	had sufficient time	to read and understan	d the information.



This program may result in freelance or self-employment.

- The work available to graduates of this program is usually for freelance or self-employment.
- This type of work may not be consistent.
- The period of employment can range from one day to weeks to several months
- Hours worked in a day or week may be more or less than the traditional 8 hour work day or 40 hour work week.
- You can expect to spend unpaid time expanding your networks, advertising, promoting your services, or honing your skills.
- Once graduates begin to work freelance or are self-employed, the will be asked to
 provide documentation that they are employed as such so that they may be counted as
 placed for our job placement records.
- Students initialing this disclosure understand that either a majority or all of this school's graduates are employed in this manner and understand what comprises this work style.

Student's Initials	Date		
Initial only after you have	had sufficient time	ne to read and understand the information	
License Examin	ation Passage	Rates (Includes data for the two	
•	_	prior to reporting)	

				Number of Graduates		
First	Date Exam		Number of	who	Number	
Available	Results	Number of Graduates	Graduates	Passed	who Failed	Passage
Exam Date	Announced	in Calendar Year	Taking Exam	Exam	Exam	Rate
N/A	N/A	N/A	N/A	N/A	N/A	N/A

Pyramind nor the Sound, Music, or Audio Industry requires any State or Other Certification Exam for Graduation or Licensing.

Student's Initials	Date
Initial only after you have had su	fficient time to read and understand the information.



Salary and Wage Info (Includes Data for the Two Calendar Years Prior to Reporting)

Annual Salary and Wages Reported for Graduates Employed in the Field

				alary and '	_	ported by	Graduate	S
Calendar Year	Graduates Available for Employment	Total Graduates Employed in the Field	\$25,000 - \$30,000	\$30,000 - \$35,000	\$35,000 - \$40,000	\$40,000 - \$45,000	\$45,000 - \$50,000	No Salary Info Reported
2018	18	11	2	7	1	1	0	0
2019	26	2	0	1	0	0	1	0

A list of sources used to substantiate salary disclosures is available from the school. For further information about salaries and wages of our graduates you may reach out to our staff at info@pyramind.com.

Student's Initials	Date	
Initial only after you have	had sufficient tin	ne to read and understand the information.
	Cost of Educ	cational Program
Total charges may be highe	r for students that d m for students com	pleting on time in 2018/2019: \$20,995
Student's Initials Initial only after you have		ne to read and understand the information.
<u>•</u>	_	ral student loans. This institution does not meet t would allow its students to participate in federa
Student's Initials	Date	



Initial only after you have had sufficient time to read and understand the information.

This fact sheet is filed with the Bureau for Private Postsecondary Education. Regardless of any information you may have relating to completion rates, placement rates, starting salaries, or license exam passage rates, this fact sheet contains the information as calculated pursuant to state law.

Any questions a student may have regarding this fact sheet that have not been satisfactorily answered by the institution

may be directed to the Bureau for Private Postsecondary Education at 1747 N. Market Blvd, Suite 225, Sacramento, CA

95834, www.bppe.ca.gov, toll-free telephone number (888) 370-7589 or by fax (916) 263-1897.

Otrada at Nama		
Student Name		
Student Signature	Date	
School Official Name		
School Official Signature	 Date	



Student Right to Cancel

Each student has the right to cancel the enrollment agreement and obtain a refund of charges paid through attendance at the first class session, or the seventh day after enrollment, whichever is later; herein known as the "cancellation period". Refer to Enrollment Agreement section I.H.1. 'Cancellations and Withdrawals' for specifics.

Student Name		
Student Signature	 Date	
School Official Name		
School Official Signature	 	



Definitions

- "Number of Students Who Began the Program" means the number of students who began a
 program who were scheduled to complete the program within 100% of the published program
 length within the reporting calendar year and excludes all students who canceled during the
 cancellation period.
- "Students Available for Graduation" is the number of students who began the program minus the number of students who have died, been incarcerated, or been called to active military duty.
- "Number of On-time Graduates" is the number of students who completed the program within 100% of the published program length within the reporting calendar year.
- "On-time Completion Rate" is the number of on-time graduates divided by the number of students available for graduation.
- "150% Graduates" is the number of students who completed the program within 150% of the program length (includes on-time graduates).
- "150% Completion Rate" is the number of students who completed the program in the reported calendar year within 150% of the published program length, including on-time graduates, divided by the number of students available for graduation.
- "Graduates Available for Employment" means the number of graduates minus the number of graduates unavailable for employment.
- "Graduates Unavailable for Employment" means the graduates who, after graduation, die, become incarcerated, are called to active military duty, are international students that leave the United States or do not have a visa allowing employment in the United States, or are continuing their education in an accredited or bureau-approved postsecondary institution.
- "Graduates Employed in the Field" means graduates who beginning within six months after a student completes the applicable educational program are gainfully employed, whose employment has been reported, and for whom the institution has documented verification of employment. For occupations for which the state requires passing an examination, the six months period begins after the announcement of the examination results for the first examination available after a student completes an applicable educational program.
- "Placement Rate Employed in the Field" is calculated by dividing the number of graduates gainfully employed in the field by the number of graduates available for employment.
- "Number of Graduates Taking Exam" is the number of graduates who took the first available exam in the reported calendar year.
- "First Available Exam Date" is the date for the first available exam after a student completed a program.
- "Passage Rate" is calculated by dividing the number of graduates who passed the exam by the number of graduates who took the reported licensing exam
- "Number Who Passed First Available Exam" is the number of graduates who took and passed the first available licensing exam after completing the program.
- "Salary" is as reported by graduate or graduate's employer.
- "No Salary Information Reported" is the number of graduates for whom, after making reasonable attempts, the school was not able to obtain salary information.



SCHOOL PERFORMANCE FACT SHEET CALENDAR YEARS 2018 & 2019

Program Name - Apple Logic Pro X 32 Hours

On-Time Complete Rates (Graduation Rates)

Calendar Year	Number of Students Who Began the Program	Students Available for Graduation	Number of On-Time Graduates	On-Time Completion Rates
2018	0	0	0	0.00%
2019	0	0		0.00%

Student's Initials _.	Date			
Initial only after ye	ou have had sufficie	nt time to read ar	nd understand th	e information.

Students Completing Within 150% of the Published Program Length

	Number of Students Who Began the Program		150% Complete Number	150% Complete Rate
2018	0	0	0	0.00%
2019	0	0	0	0.00%

Student's	Initials	Da	te		
Initial only	after y	ou have had suffic	ient time to read and	d understand t	he information.

Job Placement Rates

Calendar Year	Number of Students Who Began the Program		Graduates Available for Employment		Placement Rate % employed in the Field
2018	0	0	0	0	0.00%
2019	0	0	0	0	0.00%

You may obtain from the institution a list of the employment positions determined to be in the field for which a student received education and training. Below is a list of employment positions and you may reach out to our staff at info@pyramind.com for further information about job placement opportunities.



General SOC codes that apply to Pyramind include:

27-1014 Multimedia Artist, 27-1019 Artist (general), 27-2012 Producer - Sound, 27-2099 Entertainer and Performer (general), 27-3099 Media Worker (other), 27-4011 AV technician, 27-4014 Sound Engineering Technician

Gainfully Employed Categories

Part-time vs. Full-Time Employment

Calendar Year	Graduates Employed in the Field 20-29 Hours Per Week	Graduates Employed in the Field at Least 30 Hours Per Week	Total Graduates Employed in the Field
2018	0	0	0
2019	0	0	0

Single Position vs. Concurrent Aggregated Position

Calendar Year	Graduates Employed in the Field in a Single Position	Graduates Employed in the Field in Concurrent Aggregated Position	Total Graduates Employed in the Field
2018	0	0	3
2019	0	0	0

Self-Employed / Freelance Positions

Calendar Year	Graduates Employed who are Self-Employed or Working Freelance	Total Graduates Employed in the Field
2018	0	0
2019	0	0

Institutional Employment

Calend	dar	Graduates Employed in the Field who are Employed by the Institution, an Employer Owned by the Institution, or an Employer who Shares Ownership with the Institution	Total Graduates Employed in the Field
2	2018	0	0
2	2019	0	0

Student's Initials	Date _			
Initial only after v	ou have had sufficient	time to read and	understand t	he information.



This program may result in freelance or self-employment.

- The work available to graduates of this program is usually for freelance or self-employment.
- This type of work may not be consistent.
- The period of employment can range from one day to weeks to several months
- Hours worked in a day or week may be more or less than the traditional 8 hour work day or 40 hour work week.
- You can expect to spend unpaid time expanding your networks, advertising, promoting your services, or honing your skills.
- Once graduates begin to work freelance or are self-employed, they will be asked to
 provide documentation that they are employed as such so that they may be counted as
 placed for our job placement records.
- Students initialing this disclosure understand that either a majority or all of this school's graduates are employed in this manner and understand what comprises this work style.

Student's Initials	Date	_
Initial only after you have ha	d sufficient time to read	d and understand the information.

<u>License Examination Passage Rates (Includes data for the two</u> calendar years prior to reporting)

				Number of Graduates		
First	Date Exam		Number of	who	Number	
Available	Results	Number of Graduates	Graduates	Passed	who Failed	Passage
Exam Date	Announced	in Calendar Year	Taking Exam	Exam	Exam	Rate
N/A	N/A	N/A	N/A	N/A	N/A	N/A

Pyramind nor the Sound, Music, or Audio Industry requires any State or Other Certification Exam for Graduation or Licensing.

Student's Initials	Date
Initial only after you have had su	fficient time to read and understand the information.



Salary and Wage Info (Includes Data for the Two Calendar Years Prior to Reporting)

Annual Salary and Wages Reported for Graduates Employed in the Field

			Annual Salary and Wages Reported by Graduates Employed in the Field				duates
Calendar Year	Graduates Available for Employment	Total Graduates Employed in the Field	\$20,000 - \$35,000	\$35,001 - \$40,000	\$40,001 - \$45,000	\$45,001 - \$50,000	No Salary Info Reported
2018	0	0	0	0	0	0	0
2019	0	0	0	0	0	0	0

A list of sources used to substantiate salary disclosures is available from the school. For further information about salaries and wages of our graduates you may reach out to our staff at info@pyramind.com.

Student's Initials	Date	
Initial only after you have	had sufficient time	e to read and understand the information.
	Cost of Educa	ational Program
Total charges may be higher	for students that do n for students comp	leting on time in 2018/2019: \$2,295
Student's Initials Initial only after you have	Date had sufficient time	e to read and understand the information.
	=	al student loans. This institution does not meet would allow its students to participate in federal
Student's Initials Initial only after you have	Date had sufficient time	e to read and understand the information.



This fact sheet is filed with the Bureau for Private Postsecondary Education. Regardless of any information you may have relating to completion rates, placement rates, starting salaries, or license exam passage rates, this fact sheet contains the information as calculated pursuant to state law.

Any questions a student may have regarding this fact sheet that have not been satisfactorily answered by the institution

may be directed to the Bureau for Private Postsecondary Education at 1747 N. Market Blvd, Suite 225, Sacramento, CA

95834, www.bppe.ca.gov, toll-free telephone number (888) 370-7589 or by fax (916) 263-1897.

Student Name		
Student Signature	Date	
School Official Name		
School Official Signature	 Date	



Student Right to Cancel

Each student has the right to cancel the enrollment agreement and obtain a refund of charges paid through attendance at the first class session, or the seventh day after enrollment, whichever is later; herein known as the "cancellation period". Refer to Enrollment Agreement section I.H.1. 'Cancellations and Withdrawals' for specifics.

Student Name		
 Student Signature	 Date	
otadent dignature	Date	
School Official Name		
School Official Signature	 Date	
-		



Definitions

- "Number of Students Who Began the Program" means the number of students who began a
 program who were scheduled to complete the program within 100% of the published program
 length within the reporting calendar year and excludes all students who canceled during the
 cancellation period.
- "Students Available for Graduation" is the number of students who began the program minus the number of students who have died, been incarcerated, or been called to active military duty.
- "Number of On-time Graduates" is the number of students who completed the program within 100% of the published program length within the reporting calendar year.
- "On-time Completion Rate" is the number of on-time graduates divided by the number of students available for graduation.
- "150% Graduates" is the number of students who completed the program within 150% of the program length (includes on-time graduates).
- "150% Completion Rate" is the number of students who completed the program in the reported calendar year within 150% of the published program length, including on-time graduates, divided by the number of students available for graduation.
- "Graduates Available for Employment" means the number of graduates minus the number of graduates unavailable for employment.
- "Graduates Unavailable for Employment" means the graduates who, after graduation, die, become incarcerated, are called to active military duty, are international students that leave the United States or do not have a visa allowing employment in the United States, or are continuing their education in an accredited or bureau-approved postsecondary institution.
- "Graduates Employed in the Field" means graduates who beginning within six months after a
 student completes the applicable educational program are gainfully employed, whose
 employment has been reported, and for whom the institution has documented verification of
 employment. For occupations for which the state requires passing an examination, the six months
 period begins after the announcement of the examination results for the first examination
 available after a student completes an applicable educational program.
- "Placement Rate Employed in the Field" is calculated by dividing the number of graduates gainfully employed in the field by the number of graduates available for employment.
- "Number of Graduates Taking Exam" is the number of graduates who took the first available exam in the reported calendar year.
- "First Available Exam Date" is the date for the first available exam after a student completed a program.
- "Passage Rate" is calculated by dividing the number of graduates who passed the exam by the number of graduates who took the reported licensing exam
- "Number Who Passed First Available Exam" is the number of graduates who took and passed the first available licensing exam after completing the program.
- "Salary" is as reported by a graduate or graduate's employer.
- "No Salary Information Reported" is the number of graduates for whom, after making reasonable attempts, the school was not able to obtain salary information.



SCHOOL PERFORMANCE FACT SHEET CALENDAR YEARS 2018, & 2019

Program Name - Sound for Picture and Games 768 Hours

On-Time Complete Rates (Graduation Rates)

Calendar Year	Number of Students Who Began the Program	Students Available for Graduation	Number of On-Time Graduates	On-Time Completion Rates
2018	2	2	2	100.00%
2019	2	2	0	0.00%

Student's Ir	nitials		_ Date _					
Initial only	after y	ou have had s	ufficient	time to r	ead and	understand	the inform	nation.

Students Completing Within 150% of the Published Program Length

Calendar Year	Number of Students Who Began the Program	Students Available for Graduation	150% Complete Number	150% Complete Rate
2018	2	2	0	0.00%
2019	2	2	0	0.00%

Student's Initia	als	Date				
Initial only afte	er you have had	sufficient time to	read and u	inderstand th	e informatio	n.

Job Placement Rates

Calendar Year	Number of Students Who Began the Program	Number of	Graduates Available for Employment		Placement Rate % employed in the Field
2018	2	2	2	1	50.00%
2019	2	0	0	0	0.00%

You may obtain from the institution a list of the employment positions determined to be in the field for which a student received education and training. Below is a list of employment positions and you may reach out to our staff at info@pyramind.com for further information about job placement opportunities.



General SOC codes that apply to Pyramind include:

27-1014 Multimedia Artist, 27-1019 Artist (general), 27-2012 Producer - Sound, 27-2099 Entertainer and Performer (general), 27-3099 Media Worker (other)

Gainfully Employed Categories

Part-time vs. Full-Time Employment

Calendar Year	Graduates Employed in the Field 20-29 Hours Per Week	Graduates Employed in the Field at Least 30 Hours Per Week	Total Graduates Employed in the Field
2018	0	1	1
2019	0	0	0

Single Position vs. Concurrent Aggregated Position

Calendar Year	' '	Graduates Employed in the Field in Concurrent Aggregated Position	Total Graduates Employed in the Field
2018	0	1	1
2019	0		0

<u>Self-Employed / Freelance Positions</u>

Calendar Year	Graduates Employed who are Self-Employed or Working Freelance	Total Graduates Employed in the Field
2018	0	1
2019	0	0

Institutional Employment

	Graduates Employed in the Field who are Employed by the Institution, an Employer Owned by the Institution, or an Employer who Shares Ownership with the Institution	Total Graduates Employed in the Field
2018	0	1
2019	0	0

Student's Initials _	Date	
Initial only after yo	u have had sufficient time to re	ad and understand the information.



This program may result in freelance or self-employment.


- The work available to graduates of this program is usually for freelance or self-employment.
- This type of work may not be consistent.
- The period of employment can range from one day to weeks to several months
- Hours worked in a day or week may be more or less than the traditional 8 hour work day or 40 hour work week.
- You can expect to spend unpaid time expanding your networks, advertising, promoting your services, or honing your skills.
- Once graduates begin to work freelance or are self-employed, the will be asked to
 provide documentation that they are employed as such so that they may be counted as
 placed for our job placement records.
- Students initialing this disclosure understand that either a majority or all of this school's graduates are employed in this manner and understand what comprises this work style.

Student's Initials	Date		
Initial only after you have	had sufficient time	ne to read and understand the information	
License Examin	ation Passage	Rates (Includes data for the two	
•	_	prior to reporting)	

				Number of Graduates		
First	Date Exam		Number of	who	Number	
Available	Results	Number of Graduates	Graduates	Passed	who Failed	Passage
Exam Date	Announced	in Calendar Year	Taking Exam	Exam	Exam	Rate
N/A	N/A	N/A	N/A	N/A	N/A	N/A

Pyramind nor the Sound, Music, or Audio Industry requires any State or Other Certification Exam for Graduation or Licensing.

Student's Initials	Date
Initial only after you have had su	fficient time to read and understand the information.



Salary and Wage Info (Includes Data for the Two Calendar Years Prior to Reporting)

Annual Salary and Wages Reported for Graduates Employed in the Field

			Annual Salary and Wages Reported by Graduates Employed in the Field					
Calenda r Year	Graduates Available for Employment	Total Graduates Employed in the Field	\$25,000 - \$30,000	\$30,000 - \$35,000	\$35,000 - \$40,000	\$40,000 - \$45,000	\$45,000 - \$50,000	No Salary Info Reporte d
2018	1	1	0	1	0	0	0	0
2019	2	0	0	0	0	0	0	0

A list of sources used to substantiate salary disclosures is available from the school. For further information about salaries and wages of our graduates you may reach out to our staff at info@pyramind.com.

Student's Initials	Date	
Initial only after you have	e had sufficient time	e to read and understand the information.
	Cost of Educa	ational Program
Total charges may be high	er for students that do am for students comp	leting on time in 2018/2019: \$25,995
Student's Initials Initial only after you hav		e to read and understand the information.
•	•	al student loans. This institution does not meet would allow its students to participate in federal
Student's Initials	Date	e to read and understand the information.



This fact sheet is filed with the Bureau for Private Postsecondary Education. Regardless of any information you may have relating to completion rates, placement rates, starting salaries, or license exam passage rates, this fact sheet contains the information as calculated pursuant to state law.

Any questions a student may have regarding this fact sheet that have not been satisfactorily answered by the institution

may be directed to the Bureau for Private Postsecondary Education at 1747 N. Market Blvd, Suite 225, Sacramento, CA

95834, www.bppe.ca.gov, toll-free telephone number (888) 370-7589 or by fax (916) 263-1897.

Student Name		
Student Signature	Date	
School Official Name		
School Official Name		
School Official Signature	Date	



Student Right to Cancel

Each student has the right to cancel the enrollment agreement and obtain a refund of charges paid through attendance at the first class session, or the seventh day after enrollment, whichever is later; herein known as the "cancellation period". Refer to Enrollment Agreement section I.H.1. 'Cancellations and Withdrawals' for specifics.

Student Name		
Student Signature	 Date	
School Official Name		
School Official Signature	 Date	



Definitions

- "Number of Students Who Began the Program" means the number of students who began a
 program who were scheduled to complete the program within 100% of the published program
 length within the reporting calendar year and excludes all students who canceled during the
 cancellation period.
- "Students Available for Graduation" is the number of students who began the program minus the number of students who have died, been incarcerated, or been called to active military duty.
- "Number of On-time Graduates" is the number of students who completed the program within 100% of the published program length within the reporting calendar year.
- "On-time Completion Rate" is the number of on-time graduates divided by the number of students available for graduation.
- "150% Graduates" is the number of students who completed the program within 150% of the program length (includes on-time graduates).
- "150% Completion Rate" is the number of students who completed the program in the reported calendar year within 150% of the published program length, including on-time graduates, divided by the number of students available for graduation.
- "Graduates Available for Employment" means the number of graduates minus the number of graduates unavailable for employment.
- "Graduates Unavailable for Employment" means the graduates who, after graduation, die, become incarcerated, are called to active military duty, are international students that leave the United States or do not have a visa allowing employment in the United States, or are continuing their education in an accredited or bureau-approved postsecondary institution.
- "Graduates Employed in the Field" means graduates who beginning within six months after a student completes the applicable educational program are gainfully employed, whose employment has been reported, and for whom the institution has documented verification of employment. For occupations for which the state requires passing an examination, the six months period begins after the announcement of the examination results for the first examination available after a student completes an applicable educational program.
- "Placement Rate Employed in the Field" is calculated by dividing the number of graduates gainfully employed in the field by the number of graduates available for employment.
- "Number of Graduates Taking Exam" is the number of graduates who took the first available exam in the reported calendar year.
- "First Available Exam Date" is the date for the first available exam after a student completed a program.
- "Passage Rate" is calculated by dividing the number of graduates who passed the exam by the number of graduates who took the reported licensing exam
- "Number Who Passed First Available Exam" is the number of graduates who took and passed the first available licensing exam after completing the program.
- "Salary" is as reported by graduate or graduate's employer.
- "No Salary Information Reported" is the number of graduates for whom, after making reasonable attempts, the school was not able to obtain salary information.