2018-2019 San Francisco School Performance Fact Sheets

GENERAL ASSEMBLY



San Francisco School Performance Fact Sheet (2018-2019)

User Experience Design Immersive (400 Hours)

Cost of Educational Program

Total charges for the program for students completing on-time in year of 2018: \$14,950 Total charges for the program for students completing on-time in year of 2019: \$14,950 Total charges may be higher for students that do not complete on-time.

Student's Initials	Date	Initial only after you have had sufficient time
		to read and understand the information.

Federal Aid

Students at General Assembly are not eligible for federal student loans. The U.S. Department of Education has determined that this institution does not meet the criteria that would allow its students to participate in federal aid programs.

Student's Initials _____ Date ____ Initial only after you have had sufficient time to read and understand the information.

On-time Completion Rates (Graduation rates)

(includes data for the two calendar years prior to reporting)

Calendar Year	Number of Students Who Began the Program ¹	Students Available for Graduation ²	Number of On-time Graduates ³	On-time Completion Rate ⁴
2018	177	177	162	92%
2019	216	216	202	94%

Student's Initials _____ Date ____ Initial only after you have had sufficient time to read and understand the information.

Job Placement Rates

(includes data for the two calendar years prior to reporting)

Calendar Year	Number of Students Who Began the Program ¹	Number of On-Time Graduates ³	Graduates Available for Employment ⁷	Graduates Employed in the Field ⁹	Placement Rate % Employed in the Field ¹⁰
2018	177	162	155	103	66.45%
2019	216	202	198	129	65.15%



You may obtain from the institution a list of the employment positions determined to be in the field for which a student received education and training by contacting the Admissions team.

Gainful employment categories

(includes data for the two calendar years prior to reporting)

Calendar Year	Graduates Employed in the field 20 to 29 hours per week	Graduates Employed in the field at least 30 hours per week	Total Graduates Employed in the Field
2018	4	99	103
2019	16	111	129

Part Time vs. Full Time Employment

Single Position vs. Concurrent Aggregated Positions

Calendar Year	Graduates Employed in field in a single position	Graduates Employed in the field in concurrent aggregated positions	Total Graduates Employed in the Field
2018	103	0	103
2019	124	4	129

Self-Employed/Freelance Positions

Calendar Year	Graduates Employed who are self-employed or working freelance	Total Graduates Employed in the Field
2018	1	103
2019	6	129

Institutional Employment

Calendar	Graduates Employed who are employed by this institution, an employer owned by the institution, or an employer who shares ownership with the institution	Total Graduates Year Employed in the Field
2018	1	103
2019	3	129

Student's Initials _____ Date ____ Initial only after you have had sufficient time to read and understand the information.



License Examination Passage Rates

(includes data for the two calendar years prior to reporting)

Calendar Year	First Available Exam Date ¹⁴	No of Graduates in Calendar Year	No. of Graduates Taking Exam ¹³	No. who Passed First Available Exam ¹⁶	No. who Failed First Available Exam	Passage Rate ¹⁵
2018	-	-	-	-	-	-
2019	-	-	-	-	-	-

Not applicable. This course does not have any licensure examinations as part of its educational goals.

Student's Initials _____ Date ____ Initial only after you have had sufficient time to read and understand the information.

Salary and Wage Information

Calendar Year	Graduates Available for Employment 7	Graduates Employed in the Field	Annual Salary Reported by Graduates Employed in the Field ¹¹		
			\$20,000- \$24,999	\$25,000- \$29,999	\$30,000- \$34,999
2018	155	103	0	0	0
2019	198	129	0	0	0
			\$35,000- \$39,999	\$40,000- \$44,999	\$45,000- \$49,999
2018	155	103	0	1	1
2019	198	129	0	1	1
			\$50,000- \$54,999	\$55,000- \$59,999	\$60,000- \$64,999
2018	155	103	2	1	1
2019	198	129	0	0	4
			\$65,000- \$69,999	\$70,000- \$74,999	\$75,000- \$79,999
2018	155	103	1	1	2
2019	198	129	3	4	0



Calendar Year	Graduates Available for Employment 7	Graduates Employed in the Field	Annual Salary Reported by Graduates Employed in the Field ¹¹		
			\$80,000- \$84,999	\$85,000- \$89,999	\$90,000- \$94,999
2018	155	103	2	2	2
2019	198	129	2	3	3
			\$95,000- \$99,999	\$100,000- \$104,999	\$105,000- \$109,999
2018	155	103	1	2	0
2019	198	129	2	6	0
			\$110,000- \$114,999	\$115,000- \$119,999	\$120,000- \$124,999
2018	155	103	1	0	1
2019	198	129	0	1	1
			\$125,000- \$129,999	\$130,000- \$134,999	\$135,000- \$139,999
2018	155	103	1	0	0
2019	198	129	1	0	1
			\$140,000- \$144,999	\$145,000- \$149,999	\$150,000- \$154,999
2018	155	103	0	0	0
2019	198	129	0	0	0
			\$155,000- \$159,999	\$160,000- \$164,999	\$165,000- \$169,999
2018	155	103	0	0	1
2019	198	129	0	0	0
			\$170,000- \$174,999	\$175,000- \$179,999	\$180,000- \$184,999
2018	155	103	2	0	0
2019	198	129	0	0	0
			\$185,000- \$189,999	\$190,000- \$194,999	\$195,000- \$199,999
2018	155	103	0	0	0
2019	198	129	0	0	0



Calendar Year	Graduates Available for Employment 7	Graduates Employed in the Field	Annual Salary Reported by Graduates Employed in the Field ¹¹		
			\$200,000- \$204,999	\$205,000- \$209,999	\$210,000- \$214,999
2018	155	103	0	0	0
2019	198	129	0	1	0

Student's Initials_____Date____Initial only after you have had sufficient time to read and understand the information.

A list of sources used to substantiate salary disclosures is available from the school by contacting the Admissions team.

This fact sheet is filed with the Bureau for Private Postsecondary Education. Regardless of any information you may have relating to completion rates, placement rates, starting salaries, or license exam passage rates, this fact sheet contains the information as calculated pursuant to state law.

Any questions a student may have regarding this fact sheet that have not been satisfactorily answered by the institution may be directed to the Bureau for Private Postsecondary Education at 2535 Capitol Oaks Drive, Suite 400, Sacramento, CA 95833, www.bppe.ca.gov, toll- free telephone number (888) 370-7589 or by fax (916) 263-1897.

I have read and understand this School Performance Fact Sheet. The School Performance Fact Sheet was reviewed and discussed with a school official prior to signing an enrollment agreement.

Printed Name of Student		
Signature of Student	Date	
Signature and Title of School Official	Date	



Definitions

¹Number of Students Who Began the Program

The number of students who began a program who were scheduled to complete the program within 100% of the published program length within the reporting calendar year and excludes all students who canceled during the cancellation period.

² Students Available for Graduation

The number of students who began the program minus the number of students who have died, been incarcerated, or been called to active military duty.

³ Number of On-Time Graduates

The number of students who completed the program within 100% of the published program length within the reporting calendar year.

⁴ On-Time Completion Rate

The number of on-time graduates divided by the number of students available for graduation.

⁵ 150% Graduates

The number of students who completed the program within 150% of the program length (includes on-time graduates)—not applicable for GA.

⁶ 150% Completion Rate

The number of students who completed the program in the reported calendar year within 150% of the published program length, including on-time graduates, divided by the number of students available for graduation - not applicable for GA.

⁷ Graduates Available for Employment

The number of graduates minus the number of graduates unavailable for employment.

⁸ Graduates Unavailable for Employment

The graduates who, after graduation, die, become incarcerated, are called to active military duty, are international students that leave the United States or do not have a visa allowing employment in the United States, or are continuing their education in an accredited or bureau-approved postsecondary institution.

⁹ Graduates Employed in the Field

Graduates who beginning within six months after a student completes the applicable educational program are gainfully employed, whose employment has been reported, and for whom the institution has documented verification of employment. For occupations for which the state requires passing an examination, the six-month period begins after the announcement of the examination results for the first examination available after a student completes an applicable educational program.



¹⁰ Placement Rate Employed in the Field

Calculated by dividing the number of graduates gainfully employed in the field by the number of graduates available for employment.

¹¹ Salary

As reported by the graduate or graduate's employer.

¹² No Salary Information Reported

The number of graduates for whom, after making reasonable attempts, the school was not able to obtain salary information.

¹³Number of Graduates Taking Exam

The number of graduates who took the first available exam in the reported calendar year - not applicable for GA.

¹⁴ First Available Exam Date

The date for the first available exam after a student completed a program - not applicable for GA.

¹⁵ Passage Rate

The rate calculated by dividing the number of graduates who passed the exam by the number of graduates who took the reported licensing exam - not applicable for GA.

¹⁶Number Who Passed First Available Exam

The number of graduates who took and passed the first available licensing exam after completing the program - not applicable for GA.



- Cancellation occurs when the student provides a written notice of cancellation at the address of attendance stated on the enrollment agreement. This can be done by email or by hand delivery. The written notice of cancellation, if sent by mail, is effective when deposited in the mail properly addressed with proper postage.
- 2 The written notice of cancellation need not take any particular form and, however expressed, it is effective if it shows that the student no longer wishes to be bound by the Enrollment Agreement.
- 3. You have the right to cancel your course of instruction, without any penalty or obligation, through attendance at the first-class session (the Course Start Date on p. 1 of Enrollment Agreement) or seven days after enrollment (the execution date of EnrollmentAgreement), whichever comes later.
- 4. If the Enrollment Agreement is canceled, the school will refund any money he/she paid, less the registration and course materials received by the student within 30 days after the notice of cancellation is received.

Student's Initials _____ Date ____ Initial only after you have had sufficient time to read and understand the information.



San Francisco School Performance Fact Sheet (2018-2019)

Software Engineering Immersive (480 Hours)

Cost of Educational Program

Total charges for the program for students completing on-time in year of 2018: \$14,950 Total charges for the program for students completing on-time in year of 2019: \$14,950 Total charges may be higher for students that do not complete on-time.

Student's Initials	Date	Initial only after you have had sufficient time
		to read and understand the information.

Federal Aid

Students at General Assembly are not eligible for federal student loans. The U.S. Department of Education has determined that this institution does not meet the criteria that would allow its students to participate in federal aid programs.

Student's Initials _____ Date ____ Initial only after you have had sufficient time to read and understand the information.

On-time Completion Rates (Graduation rates)

(includes data for the two calendar years prior to reporting)

Calendar Year	Number of Students Who Began the Program ¹	Students Available for Graduation ²	Number of On-time Graduates ³	On-time Completion Rate ⁴
2018	91	91	78	86%
2019	165	165	137	83%

Student's Initials _____ Date ____ Initial only after you have had sufficient time to read and understand the information.

Job Placement Rates

(includes data for the two calendar years prior to reporting)

Calendar Year	Number of Students Who Began the Program ¹	Number of On-Time Graduates ³	Graduates Available for Employment ⁷	Graduates Employed in the Field ⁹	Placement Rate % Employed in the Field ¹⁰
2018	91	78	73	52	71.23%
2019	165	137	130	73	56.15%



You may obtain from the institution a list of the employment positions determined to be in the field for which a student received education and training by contacting the Admissions team.

Gainful employment categories

(includes data for the two calendar years prior to reporting)

Part Time vs. Full Time Employment

Calendar Year	Graduates Employed in the field 20 to 29 hours per week	Graduates Employed in the field at least 30 hours per week	Total Graduates Employed in the Field
2018	0	52	52
2019	3	67	73

Single Position vs. Concurrent Aggregated Positions

Calendar Year	Graduates Employed in field in a single position	Graduates Employed in the field in concurrent aggregated positions	Total Graduates Employed in the Field
2018	52	0	52
2019	71	1	73

Self-Employed/Freelance Positions

Calendar Year	Graduates Employed who are self-employed or working freelance	Total Graduates Employed in the Field
2018	4	52
2019	4	73

Institutional Employment

Calendar	Graduates Employed who are employed by this institution, an employer owned by the institution, or an employer who shares ownership with the institution	Total Graduates Year Employed in the Field
2018	0	52
2019	4	73

Student's Initials_____Date____Initial only after you have had sufficient time to read and understand the information.



License Examination Passage Rates

(includes data for the two calendar years prior to reporting)

Calendar Year	First Available Exam Date ¹⁴	No of Graduates in Calendar Year	No. of Graduates Taking Exam ¹³	No. who Passed First Available Exam ¹⁶	No. who Failed First Available Exam	Passage Rate ¹⁵
2018	-	-	-	-	-	-
2019	-	-	-	-	-	-

Not applicable. This course does not have any licensure examinations as part of its educational goals.

Student's Initials _____ Date ____ Initial only after you have had sufficient time to read and understand the information.

Salary and Wage Information

Calendar Year	Graduates Available for Employment 7	Graduates Employed in the Field	Annual Salary Reported by Graduates Employed in the Field ¹¹		
			\$20,000- \$24,999	\$25,000- \$29,999	\$30,000- \$34,999
2018	73	52	0	0	0
2019	130	73	0	0	1
			\$35,000- \$39,999	\$40,000- \$44,999	\$45,000- \$49,999
2018	73	52	1	0	1
2019	130	73	1	0	0
			\$50,000- \$54,999	\$55,000- \$59,999	\$60,000- \$64,999
2018	73	52	0	3	1
2019	130	73	1	1	3
			\$65,000- \$69,999	\$70,000- \$74,999	\$75,000- \$79,999
2018	73	52	0	2	3
2019	130	73	0	2	6



Calendar Year	Graduates Available for Employment 7	Graduates Employed in the Field	Annual Salary Reported by Graduates Employed in the Field ¹¹		
			\$80,000- \$84,999	\$85,000- \$89,999	\$90,000- \$94,999
2018	73	52	0	2	1
2019	130	73	3	0	2
			\$95,000- \$99,999	\$100,000- \$104,999	\$105,000- \$109,999
2018	73	52	1	1	2
2019	130	73	0	1	0
			\$110,000- \$114,999	\$115,000- \$119,999	\$120,000- \$124,999
2018	73	52	1	0	1
2019	130	73	0	0	1
			\$125,000- \$129,999	\$130,000- \$134,999	\$135,000- \$139,999
2018	73	52	0	0	0
2019	130	73	0	0	0
			\$140,000- \$144,999	\$145,000- \$149,999	\$150,000- \$154,999
2018	73	52	0	0	0
2019	130	73	0	0	1
			\$155,000- \$159,999	\$160,000- \$164,999	\$165,000- \$169,999
2018	73	52	0	0	0
2019	130	73	2	0	1
			\$170,000- \$174,999	\$175,000- \$179,999	\$180,000- \$184,999
2018	73	52	0	0	0
2019	130	73	0	0	1
			\$185,000- \$189,999	\$190,000- \$194,999	\$195,000- \$199,999
2018	73	52	1	0	0
2019	130	73	0	0	0



Calendar Year	Graduates Available for Employment 7	Graduates Employed in the Field	Annual Salary Re	ported by Graduat in the Field ¹¹	tes Employed
			\$200,000- \$204,999	\$205,000- \$209,999	\$210,000- \$214,999
2018	73	52	0	1	0
2019	130	73	0	0	0

Student's Initials_____Date____Initial only after you have had sufficient time to read and understand the information.

A list of sources used to substantiate salary disclosures is available from the school by contacting the Admissions team.

This fact sheet is filed with the Bureau for Private Postsecondary Education. Regardless of any information you may have relating to completion rates, placement rates, starting salaries, or license exam passage rates, this fact sheet contains the information as calculated pursuant to state law.

Any questions a student may have regarding this fact sheet that have not been satisfactorily answered by the institution may be directed to the Bureau for Private Postsecondary Education at 2535 Capitol Oaks Drive, Suite 400, Sacramento, CA 95833, www.bppe.ca.gov, toll- free telephone number (888) 370-7589 or by fax (916) 263-1897.

I have read and understand this School Performance Fact Sheet. The School Performance Fact Sheet was reviewed and discussed with a school official prior to signing an enrollment agreement.

Printed Name of Student	
Signature of Student	Date
Signature and Title of School Official	Date



Definitions

¹Number of Students Who Began the Program

The number of students who began a program who were scheduled to complete the program within 100% of the published program length within the reporting calendar year and excludes all students who canceled during the cancellation period.

² Students Available for Graduation

The number of students who began the program minus the number of students who have died, been incarcerated, or been called to active military duty.

³ Number of On-Time Graduates

The number of students who completed the program within 100% of the published program length within the reporting calendar year.

⁴ On-Time Completion Rate

The number of on-time graduates divided by the number of students available for graduation.

⁵ 150% Graduates

The number of students who completed the program within 150% of the program length (includes on-time graduates)—not applicable for GA.

⁶ 150% Completion Rate

The number of students who completed the program in the reported calendar year within 150% of the published program length, including on-time graduates, divided by the number of students available for graduation - not applicable for GA.

⁷ Graduates Available for Employment

The number of graduates minus the number of graduates unavailable for employment.

⁸ Graduates Unavailable for Employment

The graduates who, after graduation, die, become incarcerated, are called to active military duty, are international students that leave the United States or do not have a visa allowing employment in the United States, or are continuing their education in an accredited or bureau-approved postsecondary institution.

⁹ Graduates Employed in the Field

Graduates who beginning within six months after a student completes the applicable educational program are gainfully employed, whose employment has been reported, and for whom the institution has documented verification of employment. For occupations for which the state requires passing an examination, the six-month period begins after the announcement of the examination results for the first examination available after a student completes an applicable educational program.



¹⁰ Placement Rate Employed in the Field

Calculated by dividing the number of graduates gainfully employed in the field by the number of graduates available for employment.

¹¹ Salary

As reported by the graduate or graduate's employer.

¹² No Salary Information Reported

The number of graduates for whom, after making reasonable attempts, the school was not able to obtain salary information.

¹³Number of Graduates Taking Exam

The number of graduates who took the first available exam in the reported calendar year - not applicable for GA.

¹⁴ First Available Exam Date

The date for the first available exam after a student completed a program - not applicable for GA.

¹⁵ Passage Rate

The rate calculated by dividing the number of graduates who passed the exam by the number of graduates who took the reported licensing exam - not applicable for GA.

¹⁶Number Who Passed First Available Exam

The number of graduates who took and passed the first available licensing exam after completing the program - not applicable for GA.



- Cancellation occurs when the student provides a written notice of cancellation at the address of attendance stated on the enrollment agreement. This can be done by email or by hand delivery. The written notice of cancellation, if sent by mail, is effective when deposited in the mail properly addressed with proper postage.
- 2 The written notice of cancellation need not take any particular form and, however expressed, it is effective if it shows that the student no longer wishes to be bound by the Enrollment Agreement.
- 3. You have the right to cancel your course of instruction, without any penalty or obligation, through attendance at the first-class session (the Course Start Date on p. 1 of Enrollment Agreement) or seven days after enrollment (the execution date of EnrollmentAgreement), whichever comes later.
- 4. If the Enrollment Agreement is canceled, the school will refund any money he/she paid, less the registration and course materials received by the student within 30 days after the notice of cancellation is received.

Student's Initials _____ Date ____ Initial only after you have had sufficient time to read and understand the information.



San Francisco School Performance Fact Sheet (2018-2019)

Data Science Immersive (480 Hours)

Cost of Educational Program

Total charges for the program for students completing on-time in year of 2018: \$15,950 Total charges for the program for students completing on-time in year of 2019: \$15,950 Total charges may be higher for students that do not complete on-time.

Student's Initials	Date	Initial only after you have had sufficient time
		to read and understand the information.

Federal Aid

Students at General Assembly are not eligible for federal student loans. The U.S. Department of Education has determined that this institution does not meet the criteria that would allow its students to participate in federal aid programs.

Student's Initials _____ Date ____ Initial only after you have had sufficient time to read and understand the information.

On-time Completion Rates (Graduation rates)

(includes data for the two calendar years prior to reporting)

Calendar Year	Number of Students Who Began the Program ¹	Students Available for Graduation ²	Number of On-time Graduates ³	On-time Completion Rate ⁴
2018	44	44	39	89%
2019	65	65	50	77%

Student's Initials _____ Date ____ Initial only after you have had sufficient time to read and understand the information.

Job Placement Rates

(includes data for the two calendar years prior to reporting)

Calendar Year	Number of Students Who Began the Program ¹	Number of On-Time Graduates ³	Graduates Available for Employment ⁷	Graduates Employed in the Field ⁹	Placement Rate % Employed in the Field ¹⁰
2018	44	39	38	22	57.89%
2019	65	50	49	31	63.27%



You may obtain from the institution a list of the employment positions determined to be in the field for which a student received education and training by contacting the Admissions team.

Gainful employment categories

(includes data for the two calendar years prior to reporting)

Part Time vs. Full Time Employment

Calendar Year	Graduates Employed in the field 20 to 29 hours per week	Graduates Employed in the field at least 30 hours per week	Total Graduates Employed in the Field
2018	1	21	22
2019	1	30	31

Single Position vs. Concurrent Aggregated Positions

Calendar Year	Graduates Employed in field in a single position	Graduates Employed in the field in concurrent aggregated positions	Total Graduates Employed in the Field
2018	22	0	22
2019	31	0	31

Self-Employed/Freelance Positions

Calendar Year	Graduates Employed who are self-employed or working freelance	Total Graduates Employed in the Field
2018	0	22
2019	0	31

Institutional Employment

Calendar	Graduates Employed who are employed by this institution, an employer owned by the institution, or an employer who shares ownership with the institution	Total Graduates Year Employed in the Field
2018	0	22
2019	3	31

Student's Initials_____Date____Initial only after you have had sufficient time to read and understand the information.



License Examination Passage Rates

(includes data for the two calendar years prior to reporting)

Calendar Year	First Available Exam Date ¹⁴	No of Graduates in Calendar Year	No. of Graduates Taking Exam ¹³	No. who Passed First Available Exam ¹⁶	No. who Failed First Available Exam	Passage Rate ¹⁵
2018	-	-	-	-	-	-
2019	-	-	-	-	-	-

Not applicable. This course does not have any licensure examinations as part of its educational goals.

Student's Initials _____ Date ____ Initial only after you have had sufficient time to read and understand the information.

Salary and Wage Information

Calendar Year	Graduates Available for Employment 7	Graduates Employed in the Field	Annual Salary Reported by Graduates Employed in the Field ¹¹		
			\$20,000- \$24,999	\$25,000- \$29,999	\$30,000- \$34,999
2018	38	22	0	0	0
2019	49	31	0	0	0
			\$35,000- \$39,999	\$40,000- \$44,999	\$45,000- \$49,999
2018	38	22	0	1	1
2019	49	31	1	0	0
			\$50,000- \$54,999	\$55,000- \$59,999	\$60,000- \$64,999
2018	38	22	2	0	0
2019	49	31	0	1	1
			\$65,000- \$69,999	\$70,000- \$74,999	\$75,000- \$79,999
2018	38	22	0	1	1
2019	49	31	0	1	0



Calendar Year	Graduates Available for Employment 7	Graduates Employed in the Field	Annual Salary Reported by Graduates Employed in the Field ¹¹		tes Employed
			\$80,000- \$84,999	\$85,000- \$89,999	\$90,000- \$94,999
2018	38	22	0	1	1
2019	49	31	0	0	1
			\$95,000- \$99,999	\$100,000- \$104,999	\$105,000- \$109,999
2018	38	22	2	0	0
2019	49	31	0	2	0
			\$110,000- \$114,999	\$115,000- \$119,999	\$120,000- \$124,999
2018	38	22	1	0	0
2019	49	31	0	0	0
			\$125,000- \$129,999	\$130,000- \$134,999	\$135,000- \$139,999
2018	38	22	1	0	0
2019	49	31	0	0	0
			\$140,000- \$144,999	\$145,000- \$149,999	\$150,000- \$154,999
2018	38	22	0	0	0
2019	49	31	0	0	1
			\$155,000- \$159,999	\$160,000- \$164,999	\$165,000- \$169,999
2018	38	22	0	0	0
2019	49	31	0	0	0
			\$170,000- \$174,999	\$175,000- \$179,999	\$180,000- \$184,999
2018	38	22	0	0	0
2019	49	31	0	0	0
			\$185,000- \$189,999	\$190,000- \$194,999	\$195,000- \$199,999
2018	38	22	0	0	0
2019	49	31	1	0	0



Calendar Year	Graduates Available for Employment 7	Graduates Employed in the Field	Annual Salary Re	eported by Gradua in the Field ¹¹	tes Employed
			\$200,000- \$204,999	\$205,000- \$209,999	\$210,000- \$214,999
2018	38	22	0	0	0
2019	49	31	0	0	0

Student's Initials_____Date____Initial only after you have had sufficient time to read and understand the information.

A list of sources used to substantiate salary disclosures is available from the school by contacting the Admissions team.

This fact sheet is filed with the Bureau for Private Postsecondary Education. Regardless of any information you may have relating to completion rates, placement rates, starting salaries, or license exam passage rates, this fact sheet contains the information as calculated pursuant to state law.

Any questions a student may have regarding this fact sheet that have not been satisfactorily answered by the institution may be directed to the Bureau for Private Postsecondary Education at 2535 Capitol Oaks Drive, Suite 400, Sacramento, CA 95833, www.bppe.ca.gov, toll- free telephone number (888) 370-7589 or by fax (916) 263-1897.

I have read and understand this School Performance Fact Sheet. The School Performance Fact Sheet was reviewed and discussed with a school official prior to signing an enrollment agreement.

Printed Name of Student	
Signature of Student	Date
Signature and Title of School Official	Date



Definitions

¹Number of Students Who Began the Program

The number of students who began a program who were scheduled to complete the program within 100% of the published program length within the reporting calendar year and excludes all students who canceled during the cancellation period.

² Students Available for Graduation

The number of students who began the program minus the number of students who have died, been incarcerated, or been called to active military duty.

³ Number of On-Time Graduates

The number of students who completed the program within 100% of the published program length within the reporting calendar year.

⁴ On-Time Completion Rate

The number of on-time graduates divided by the number of students available for graduation.

⁵ 150% Graduates

The number of students who completed the program within 150% of the program length (includes on-time graduates)—not applicable for GA.

⁶ 150% Completion Rate

The number of students who completed the program in the reported calendar year within 150% of the published program length, including on-time graduates, divided by the number of students available for graduation - not applicable for GA.

⁷ Graduates Available for Employment

The number of graduates minus the number of graduates unavailable for employment.

⁸ Graduates Unavailable for Employment

The graduates who, after graduation, die, become incarcerated, are called to active military duty, are international students that leave the United States or do not have a visa allowing employment in the United States, or are continuing their education in an accredited or bureau-approved postsecondary institution.

⁹ Graduates Employed in the Field

Graduates who beginning within six months after a student completes the applicable educational program are gainfully employed, whose employment has been reported, and for whom the institution has documented verification of employment. For occupations for which the state requires passing an examination, the six-month period begins after the announcement of the examination results for the first examination available after a student completes an applicable educational program.



¹⁰ Placement Rate Employed in the Field

Calculated by dividing the number of graduates gainfully employed in the field by the number of graduates available for employment.

¹¹ Salary

As reported by the graduate or graduate's employer.

¹² No Salary Information Reported

The number of graduates for whom, after making reasonable attempts, the school was not able to obtain salary information.

¹³Number of Graduates Taking Exam

The number of graduates who took the first available exam in the reported calendar year - not applicable for GA.

¹⁴ First Available Exam Date

The date for the first available exam after a student completed a program - not applicable for GA.

¹⁵ Passage Rate

The rate calculated by dividing the number of graduates who passed the exam by the number of graduates who took the reported licensing exam - not applicable for GA.

¹⁶Number Who Passed First Available Exam

The number of graduates who took and passed the first available licensing exam after completing the program - not applicable for GA.



- Cancellation occurs when the student provides a written notice of cancellation at the address of attendance stated on the enrollment agreement. This can be done by email or by hand delivery. The written notice of cancellation, if sent by mail, is effective when deposited in the mail properly addressed with proper postage.
- 2 The written notice of cancellation need not take any particular form and, however expressed, it is effective if it shows that the student no longer wishes to be bound by the Enrollment Agreement.
- 3. You have the right to cancel your course of instruction, without any penalty or obligation, through attendance at the first-class session (the Course Start Date on p. 1 of Enrollment Agreement) or seven days after enrollment (the execution date of EnrollmentAgreement), whichever comes later.
- 4. If the Enrollment Agreement is canceled, the school will refund any money he/she paid, less the registration and course materials received by the student within 30 days after the notice of cancellation is received.

Student's Initials _____ Date ____ Initial only after you have had sufficient time to read and understand the information.



San Francisco School Performance Fact Sheet (2018-2019)

Data Analytics (40 Hours)

Cost of Educational Program

Total charges for the program for students completing on-time in year of 2018: \$3,950 Total charges for the program for students completing on-time in year of 2019: \$3,950 Total charges may be higher for students that do not complete on-time.

Student's Initials	Date	Initial only after you have had sufficient time
		to read and understand the information.

Federal Aid

Students at General Assembly are not eligible for federal student loans. The U.S. Department of Education has determined that this institution does not meet the criteria that would allow its students to participate in federal aid programs.

Student's Initials _____ Date ____ Initial only after you have had sufficient time to read and understand the information.

On-time Completion Rates (Graduation rates)

(includes data for the two calendar years prior to reporting)

Calendar Year	Number of Students Who Began the Program ¹	Students Available for Graduation ²	Number of On-time Graduates ³	On-time Completion Rate ⁴
2018	153	153	123	80%
2019	154	154	134	87%

Student's Initials _____ Date ____ Initial only after you have had sufficient time to read and understand the information.

Job Placement Rates

(includes data for the two calendar years prior to reporting)

Calendar Year	Number of Students Who Began the Program ¹	Number of On-Time Graduates ³	Graduates Available for Employment ⁷	Graduates Employed in the Field ⁹	Placement Rate % Employed in the Field ¹⁰
2018	-	-	-	-	-
2019	-	-	-	-	-

Not applicable. This program does not lead to employment.



You may obtain from the institution a list of the employment positions determined to be in the field for which a student received education and training by contacting the Admissions team.

Gainful employment categories

(includes data for the two calendar years prior to reporting)

Part Time vs. Full Time Employment

Calendar Year	Graduates Employed in the field 20 to 29 hours per week	Graduates Employed in the field at least 30 hours per week	Total Graduates Employed in the Field
2018	-	-	-
2019	-	-	-

Not applicable. This program does not lead to employment. Single

Position vs. Concurrent Aggregated Positions

Calendar Year	Graduates Employed in field in a single position	Graduates Employed in the field in concurrent aggregated positions	Total Graduates Employed in the Field
2018	-	-	-
2019	-	-	-

Not applicable. This program does not lead to employment. Self-

Employed/Freelance Positions

Calendar Year	Graduates Employed who are self-employed or working freelance	Total Graduates Employed in the Field
2018	-	-
2019	-	-

Not applicable. This program does not lead to employment.

	Graduates Employed who are employed by this institution, an employer owned by the institution, or an employer who shares ownership with the institution	Total Graduates Year Employed in the Field
2018	-	-
2019	-	-

Institutional Employment



Not applicable. This program does not lead to employment.

Student's Initials _____ Date ____ Initial only after you have had sufficient time to read and understand the information.

License Examination Passage Rates

(includes data for the two calendar years prior to reporting)

Calendar Year	First Available Exam Date ¹⁴	No of Graduates in Calendar Year	No. of Graduates Taking Exam ¹³	No. who Passed First Available Exam ¹⁶	No. who Failed First Available Exam	Passage Rate ¹⁵
2018	-	-	-	-	-	-
2019	-	-	-	-	-	-

Not applicable. This course does not have any licensure examinations as part of its educational goals.

Student's Initials _____ Date ____ Initial only after you have had sufficient time to read and understand the information.

Salary and Wage Information

Calendar	Graduates Available for Employment ⁷	Graduates Employed in the Field ⁹	Annual Salary Reported by Year Graduates Employed in the Field ¹¹
2018	-	-	-
2019	-	-	-

Not applicable. This program does not lead to employment.

Student's Initials_____Date____Initial only after you have had sufficient time to read and understand the information.

A list of sources used to substantiate salary disclosures is available from the school by contacting the Admissions team.

This fact sheet is filed with the Bureau for Private Postsecondary Education. Regardless of any information you may have relating to completion rates, placement rates, starting salaries, or license exam passage rates, this fact sheet contains the information as calculated pursuant to state law.



Any questions a student may have regarding this fact sheet that have not been satisfactorily answered by the institution may be directed to the Bureau for Private Postsecondary Education at 2535 Capitol Oaks Drive, Suite 400, Sacramento, CA 95833, www.bppe.ca.gov, toll- free telephone number (888) 370-7589 or by fax (916) 263-1897.

I have read and understand this School Performance Fact Sheet. The School Performance Fact Sheet was reviewed and discussed with a school official prior to signing an enrollment agreement.

Printed Name of Student						
Signature of Student	Date					
Signature and Title of School Official	Date					

Definitions

¹Number of Students Who Began the Program

The number of students who began a program who were scheduled to complete the program within 100% of the published program length within the reporting calendar year and excludes all students who canceled during the cancellation period.

² Students Available for Graduation

The number of students who began the program minus the number of students who have died, been incarcerated, or been called to active military duty.

³ Number of On-Time Graduates

The number of students who completed the program within 100% of the published program length within the reporting calendar year.

⁴ On-Time Completion Rate

The number of on-time graduates divided by the number of students available for graduation.

⁵150% Graduates

The number of students who completed the program within 150% of the program length (includes on-time graduates)—not applicable for GA.

⁶150% Completion Rate

The number of students who completed the program in the reported calendar year within 150% of the published program length, including on-time graduates, divided by the number of students available for graduation - not applicable for GA.



⁷ Graduates Available for Employment

The number of graduates minus the number of graduates unavailable for employment.

⁸ Graduates Unavailable for Employment

The graduates who, after graduation, die, become incarcerated, are called to active military duty, are international students that leave the United States or do not have a visa allowing employment in the United States, or are continuing their education in an accredited or bureau-approved postsecondary institution.

⁹ Graduates Employed in the Field

Graduates who beginning within six months after a student completes the applicable educational program are gainfully employed, whose employment has been reported, and for whom the institution has documented verification of employment. For occupations for which the state requires passing an examination, the six-month period begins after the announcement of the examination results for the first examination available after a student completes an applicable educational program.

¹⁰ Placement Rate Employed in the Field

Calculated by dividing the number of graduates gainfully employed in the field by the number of graduates available for employment.

¹¹ Salary

As reported by the graduate or graduate's employer.

¹²No Salary Information Reported

The number of graduates for whom, after making reasonable attempts, the school was not able to obtain salary information.

¹³Number of Graduates Taking Exam

The number of graduates who took the first available exam in the reported calendar year - not applicable for GA.

¹⁴ First Available Exam Date

The date for the first available exam after a student completed a program - not applicable for GA.

¹⁵ Passage Rate

The rate calculated by dividing the number of graduates who passed the exam by the number of graduates who took the reported licensing exam - not applicable for GA.

¹⁶Number Who Passed First Available Exam

The number of graduates who took and passed the first available licensing exam after completing the program - not applicable for GA.



Student's Right to Cancel

- Cancellation occurs when the student provides a written notice of cancellation at the address of attendance stated on the enrollment agreement. This can be done by email or by hand delivery. The written notice of cancellation, if sent by mail, is effective when deposited in the mail properly addressed with proper postage.
- 2 The written notice of cancellation need not take any particular form and, however expressed, it is effective if it shows that the student no longer wishes to be bound by the Enrollment Agreement.
- 3. You have the right to cancel your course of instruction, without any penalty or obligation, through attendance at the first-class session (the Course Start Date on p. 1 of Enrollment Agreement) or seven days after enrollment (the execution date of EnrollmentAgreement), whichever comes later.
- 4. If the Enrollment Agreement is canceled, the school will refund any money he/she paid, less the registration and course materials received by the student within 30 days after the notice of cancellation is received.

Student's Initials _____ Date ____ Initial only after you have had sufficient time to read and understand the information.



San Francisco School Performance Fact Sheet (2018-2019)

Data Science (60 Hours)

Cost of Educational Program

Total charges for the program for students completing on-time in year of 2018: \$3,950 Total charges for the program for students completing on-time in year of 2019: \$3,950 Total charges may be higher for students that do not complete on-time.

Student's Initials	Date	Initial only after you have had sufficient time
		to read and understand the information.

Federal Aid

Students at General Assembly are not eligible for federal student loans. The U.S. Department of Education has determined that this institution does not meet the criteria that would allow its students to participate in federal aid programs.

Student's Initials_____Date____Initial only after you have had sufficient time to read and understand the information.

On-time Completion Rates (Graduation rates)

(includes data for the two calendar years prior to reporting)

Calendar Year	Number of Students Who Began the Program ¹	Students Available for Graduation ²	Number of On-time Graduates ³	On-time Completion Rate ⁴
2018	105	105	86	82%
2019	93	93	75	81%

Student's Initials _____ Date ____ Initial only after you have had sufficient time to read and understand the information.

Job Placement Rates

(includes data for the two calendar years prior to reporting)

Calendar Year	Number of Students Who Began the Program ¹	Number of On-Time Graduates ³	Graduates Available for Employment ⁷	Graduates Employed in the Field ⁹	Placement Rate % Employed in the Field
2018	-	-	-	-	-
2019	-	-	-	-	-

Not applicable. This program does not lead to employment.



You may obtain from the institution a list of the employment positions determined to be in the field for which a student received education and training by contacting the Admissions team.

Gainful employment categories

(includes data for the two calendar years prior to reporting)

Part Time vs. Full Time Employment

Calendar Year	Graduates Employed in the field 20 to 29 hours per week	Graduates Employed in the field at least 30 hours per week	Total Graduates Employed in the Field
2018	-	-	-
2019	-	-	-

Not applicable. This program does not lead to employment. Single

Position vs. Concurrent Aggregated Positions

Calendar Year	Graduates Employed in field in a single position	Graduates Employed in the field in concurrent aggregated positions	Total Graduates Employed in the Field
2018	-	-	-
2019	-	-	-

Not applicable. This program does not lead to employment. Self-

Employed/Freelance Positions

Calendar Year	Graduates Employed who are self-employed or working freelance	Total Graduates Employed in the Field
2018	-	-
2019	-	-

Not applicable. This program does not lead to employment.

	Graduates Employed who are employed by this institution, an employer owned by the institution, or an employer who shares ownership with the institution	Total Graduates Year Employed in the Field
2018	-	-
2019	-	-

Institutional Employment



Not applicable. This program does not lead to employment.

Student's Initials _____ Date ____ Initial only after you have had sufficient time to read and understand the information.

License Examination Passage Rates

(includes data for the two calendar years prior to reporting)

Calendar Year	First Available Exam Date ¹⁴	No of Graduates in Calendar Year	No. of Graduates Taking Exam ¹³	No. who Passed First Available Exam ¹⁶	No. who Failed First Available Exam	Passage Rate ¹⁵
2018	-	-	-	-	-	-
2019	-	-	-	-	-	-

Not applicable. This course does not have any licensure examinations as part of its educational goals.

Student's Initials _____ Date ____ Initial only after you have had sufficient time to read and understand the information.

Salary and Wage Information

Calendar	Graduates Available for Employment ⁷	Graduates Employed in the Field ⁹	Annual Salary Reported by Year Graduates Employed in the Field ¹¹
2018	-	-	-
2019	-	-	-

Not applicable. This program does not lead to employment.

Student's Initials_____Date____Initial only after you have had sufficient time to read and understand the information.

A list of sources used to substantiate salary disclosures is available from the school by contacting the Admissions team.

This fact sheet is filed with the Bureau for Private Postsecondary Education. Regardless of any information you may have relating to completion rates, placement rates, starting salaries, or license exam passage rates, this fact sheet contains the information as calculated pursuant to state law.



Any questions a student may have regarding this fact sheet that have not been satisfactorily answered by the institution may be directed to the Bureau for Private Postsecondary Education at 2535 Capitol Oaks Drive, Suite 400, Sacramento, CA 95833, www.bppe.ca.gov, toll- free telephone number (888) 370-7589 or by fax (916) 263-1897.

I have read and understand this School Performance Fact Sheet. The School Performance Fact Sheet was reviewed and discussed with a school official prior to signing an enrollment agreement.

Printed Name of Student		
Signature of Student	Date	
Signature and Title of School Official	Date	

Definitions

¹Number of Students Who Began the Program

The number of students who began a program who were scheduled to complete the program within 100% of the published program length within the reporting calendar year and excludes all students who canceled during the cancellation period.

² Students Available for Graduation

The number of students who began the program minus the number of students who have died, been incarcerated, or been called to active military duty.

³ Number of On-Time Graduates

The number of students who completed the program within 100% of the published program length within the reporting calendar year.

⁴ On-Time Completion Rate

The number of on-time graduates divided by the number of students available for graduation.

⁵150% Graduates

The number of students who completed the program within 150% of the program length (includes on-time graduates)—not applicable for GA.

⁶ 150% Completion Rate

The number of students who completed the program in the reported calendar year within 150% of the published program length, including on-time graduates, divided by the number of students available for graduation - not applicable for GA.



⁷ Graduates Available for Employment

The number of graduates minus the number of graduates unavailable for employment.

⁸ Graduates Unavailable for Employment

The graduates who, after graduation, die, become incarcerated, are called to active military duty, are international students that leave the United States or do not have a visa allowing employment in the United States, or are continuing their education in an accredited or bureau-approved postsecondary institution.

⁹ Graduates Employed in the Field

Graduates who beginning within six months after a student completes the applicable educational program are gainfully employed, whose employment has been reported, and for whom the institution has documented verification of employment. For occupations for which the state requires passing an examination, the six-month period begins after the announcement of the examination results for the first examination available after a student completes an applicable educational program.

¹⁰ Placement Rate Employed in the Field

Calculated by dividing the number of graduates gainfully employed in the field by the number of graduates available for employment.

¹¹ Salary

As reported by the graduate or graduate's employer.

¹²No Salary Information Reported

The number of graduates for whom, after making reasonable attempts, the school was not able to obtain salary information.

¹³Number of Graduates Taking Exam

The number of graduates who took the first available exam in the reported calendar year - not applicable for GA.

¹⁴ First Available Exam Date

The date for the first available exam after a student completed a program - not applicable for GA.

¹⁵ Passage Rate

The rate calculated by dividing the number of graduates who passed the exam by the number of graduates who took the reported licensing exam - not applicable for GA.

¹⁶Number Who Passed First Available Exam

The number of graduates who took and passed the first available licensing exam after completing the program - not applicable for GA.



Student's Right to Cancel

- Cancellation occurs when the student provides a written notice of cancellation at the address of attendance stated on the enrollment agreement. This can be done by email or by hand delivery. The written notice of cancellation, if sent by mail, is effective when deposited in the mail properly addressed with proper postage.
- 2 The written notice of cancellation need not take any particular form and, however expressed, it is effective if it shows that the student no longer wishes to be bound by the Enrollment Agreement.
- 3. You have the right to cancel your course of instruction, without any penalty or obligation, through attendance at the first-class session (the Course Start Date on p. 1 of Enrollment Agreement) or seven days after enrollment (the execution date of EnrollmentAgreement), whichever comes later.
- 4. If the Enrollment Agreement is canceled, the school will refund any money he/she paid, less the registration and course materials received by the student within 30 days after the notice of cancellation is received.

Student's Initials _____ Date ____ Initial only after you have had sufficient time to read and understand the information.



San Francisco School Performance Fact Sheet (2018-2019)

Digital Marketing (40 Hours)

Cost of Educational Program

Total charges for the program for students completing on-time in year of 2018: \$3,950 Total charges for the program for students completing on-time in year of 2019: \$3,950 Total charges may be higher for students that do not complete on-time.

Student's Initials	Date	Initial only after you have had sufficient time
		to read and understand the information.

Federal Aid

Students at General Assembly are not eligible for federal student loans. The U.S. Department of Education has determined that this institution does not meet the criteria that would allow its students to participate in federal aid programs.

Student's Initials_____Date____Initial only after you have had sufficient time to read and understand the information.

On-time Completion Rates (Graduation rates)

(includes data for the two calendar years prior to reporting)

Calendar Year	Number of Students Who Began the Program ¹	Students Available for Graduation ²	Number of On-time Graduates ³	On-time Completion Rate ⁴
2018	110	110	91	83%
2019	90	90	80	89%

Student's Initials _____ Date ____ Initial only after you have had sufficient time to read and understand the information.

Job Placement Rates

(includes data for the two calendar years prior to reporting)

Calendar Year	Number of Students Who Began the Program ¹	Number of On-Time Graduates ³	Graduates Available for Employment ⁷	Graduates Employed in the Field ⁹	Placement Rate % Employed in the Field ¹⁰
2018	-	-	-	-	-
2019	-	-	-	-	-

Not applicable. This program does not lead to employment.



You may obtain from the institution a list of the employment positions determined to be in the field for which a student received education and training by contacting the Admissions team.

Gainful employment categories

(includes data for the two calendar years prior to reporting)

Part Time vs. Full Time Employment

Calendar Year	Graduates Employed in the field 20 to 29 hours per week	Graduates Employed in the field at least 30 hours per week	Total Graduates Employed in the Field
2018	-	-	-
2019	-	-	-

Not applicable. This program does not lead to employment. Single

Position vs. Concurrent Aggregated Positions

Calendar Year	Graduates Employed in field in a single position	Graduates Employed in the field in concurrent aggregated positions	Total Graduates Employed in the Field
2018	-	-	-
2019	-	-	-

Not applicable. This program does not lead to employment. Self-

Employed/Freelance Positions

Calendar Year	Graduates Employed who are self-employed or working freelance	Total Graduates Employed in the Field
2018	-	-
2019	-	-

Not applicable. This program does not lead to employment.

	Graduates Employed who are employed by this institution, an employer owned by the institution, or an employer who shares ownership with the institution	Total Graduates Year Employed in the Field
2018	-	-
2019	-	-

Institutional Employment



Not applicable. This program does not lead to employment.

Student's Initials _____ Date ____ Initial only after you have had sufficient time to read and understand the information.

License Examination Passage Rates

(includes data for the two calendar years prior to reporting)

Calendar Year	First Available Exam Date ¹⁴	No of Graduates in Calendar Year	No. of Graduates Taking Exam ¹³	No. who Passed First Available Exam ¹⁶	No. who Failed First Available Exam	Passage Rate ¹⁵
2018	-	-	-	-	-	-
2019	-	-	-	-	-	-

Not applicable. This course does not have any licensure examinations as part of its educational goals.

Student's Initials _____ Date ____ Initial only after you have had sufficient time to read and understand the information.

Salary and Wage Information

Calendar	Graduates Available for Employment ⁷	Graduates Employed in the Field ⁹	Annual Salary Reported by Year Graduates Employed in the Field ¹¹
2018	-	-	-
2019	-	-	-

Not applicable. This program does not lead to employment.

Student's Initials_____Date____Initial only after you have had sufficient time to read and understand the information.

A list of sources used to substantiate salary disclosures is available from the school by contacting the Admissions team.

This fact sheet is filed with the Bureau for Private Postsecondary Education. Regardless of any information you may have relating to completion rates, placement rates, starting salaries, or license exam passage rates, this fact sheet contains the information as calculated pursuant to state law.



Any questions a student may have regarding this fact sheet that have not been satisfactorily answered by the institution may be directed to the Bureau for Private Postsecondary Education at 2535 Capitol Oaks Drive, Suite 400, Sacramento, CA 95833, www.bppe.ca.gov, toll- free telephone number (888) 370-7589 or by fax (916) 263-1897.

I have read and understand this School Performance Fact Sheet. The School Performance Fact Sheet was reviewed and discussed with a school official prior to signing an enrollment agreement.

Printed Name of Student		
Signature of Student	Date	
Signature and Title of School Official	Date	

Definitions

¹Number of Students Who Began the Program

The number of students who began a program who were scheduled to complete the program within 100% of the published program length within the reporting calendar year and excludes all students who canceled during the cancellation period.

² Students Available for Graduation

The number of students who began the program minus the number of students who have died, been incarcerated, or been called to active military duty.

³ Number of On-Time Graduates

The number of students who completed the program within 100% of the published program length within the reporting calendar year.

⁴ On-Time Completion Rate

The number of on-time graduates divided by the number of students available for graduation.

⁵150% Graduates

The number of students who completed the program within 150% of the program length (includes on-time graduates)—not applicable for GA.

⁶150% Completion Rate

The number of students who completed the program in the reported calendar year within 150% of the published program length, including on-time graduates, divided by the number of students available for graduation - not applicable for GA.



⁷ Graduates Available for Employment

The number of graduates minus the number of graduates unavailable for employment.

⁸ Graduates Unavailable for Employment

The graduates who, after graduation, die, become incarcerated, are called to active military duty, are international students that leave the United States or do not have a visa allowing employment in the United States, or are continuing their education in an accredited or bureau-approved postsecondary institution.

⁹ Graduates Employed in the Field

Graduates who beginning within six months after a student completes the applicable educational program are gainfully employed, whose employment has been reported, and for whom the institution has documented verification of employment. For occupations for which the state requires passing an examination, the six-month period begins after the announcement of the examination results for the first examination available after a student completes an applicable educational program.

¹⁰ Placement Rate Employed in the Field

Calculated by dividing the number of graduates gainfully employed in the field by the number of graduates available for employment.

¹¹ Salary

As reported by the graduate or graduate's employer.

¹²No Salary Information Reported

The number of graduates for whom, after making reasonable attempts, the school was not able to obtain salary information.

¹³Number of Graduates Taking Exam

The number of graduates who took the first available exam in the reported calendar year - not applicable for GA.

¹⁴ First Available Exam Date

The date for the first available exam after a student completed a program - not applicable for GA.

¹⁵ Passage Rate

The rate calculated by dividing the number of graduates who passed the exam by the number of graduates who took the reported licensing exam - not applicable for GA.

¹⁶Number Who Passed First Available Exam

The number of graduates who took and passed the first available licensing exam after completing the program - not applicable for GA.



Student's Right to Cancel

- Cancellation occurs when the student provides a written notice of cancellation at the address of attendance stated on the enrollment agreement. This can be done by email or by hand delivery. The written notice of cancellation, if sent by mail, is effective when deposited in the mail properly addressed with proper postage.
- 2 The written notice of cancellation need not take any particular form and, however expressed, it is effective if it shows that the student no longer wishes to be bound by the Enrollment Agreement.
- 3. You have the right to cancel your course of instruction, without any penalty or obligation, through attendance at the first-class session (the Course Start Date on p. 1 of Enrollment Agreement) or seven days after enrollment (the execution date of EnrollmentAgreement), whichever comes later.
- 4. If the Enrollment Agreement is canceled, the school will refund any money he/she paid, less the registration and course materials received by the student within 30 days after the notice of cancellation is received.

Student's Initials _____ Date ____ Initial only after you have had sufficient time to read and understand the information.



San Francisco School Performance Fact Sheet (2018-2019)

Front-End Web Development (60 Hours)

Cost of Educational Program

Total charges for the program for students completing on-time in year of 2018: \$3,950 Total charges for the program for students completing on-time in year of 2019: \$3,950 Total charges may be higher for students that do not complete on-time.

Student's Initials	Date	Initial only after you have had sufficient time
		to read and understand the information.

Federal Aid

Students at General Assembly are not eligible for federal student loans. The U.S. Department of Education has determined that this institution does not meet the criteria that would allow its students to participate in federal aid programs.

Student's Initials_____Date____Initial only after you have had sufficient time to read and understand the information.

On-time Completion Rates (Graduation rates)

(includes data for the two calendar years prior to reporting)

Calendar Year	Number of Students Who Began the Program ¹	Students Available for Graduation ²	Number of On-time Graduates ³	On-time Completion Rate ⁴
2018	74	74	56	76%
2019	53	53	49	92%

Student's Initials _____ Date ____ Initial only after you have had sufficient time to read and understand the information.

Job Placement Rates

(includes data for the two calendar years prior to reporting)

Calendar Year	Number of Students Who Began the Program ¹	Number of On-Time Graduates ³	Graduates Available for Employment ⁷	Graduates Employed in the Field ⁹	Placement Rate % Employed in the Field ¹⁰
2018	-	-	-	-	-
2019	-	-	-	-	-

Not applicable. This program does not lead to employment.



You may obtain from the institution a list of the employment positions determined to be in the field for which a student received education and training by contacting the Admissions team.

Gainful employment categories

(includes data for the two calendar years prior to reporting)

Part Time vs. Full Time Employment

Calendar Year	Graduates Employed in the field 20 to 29 hours per week	Graduates Employed in the field at least 30 hours per week	Total Graduates Employed in the Field
2018	-	-	-
2019	-	-	-

Not applicable. This program does not lead to employment. Single

Position vs. Concurrent Aggregated Positions

Calendar Year	Graduates Employed in field in a single position	Graduates Employed in the field in concurrent aggregated positions	Total Graduates Employed in the Field
2018	-	-	-
2019	-	-	-

Not applicable. This program does not lead to employment. Self-

Employed/Freelance Positions

Calendar Year	Graduates Employed who are self-employed or working freelance	Total Graduates Employed in the Field
2018	-	-
2019	-	-

Not applicable. This program does not lead to employment.

	Graduates Employed who are employed by this institution, an employer owned by the institution, or an employer who shares ownership with the institution	Total Graduates Year Employed in the Field
2018	-	-
2019	-	-

Institutional Employment



Not applicable. This program does not lead to employment.

Student's Initials _____ Date ____ Initial only after you have had sufficient time to read and understand the information.

License Examination Passage Rates

(includes data for the two calendar years prior to reporting)

Calendar Year	First Available Exam Date ¹⁴	No of Graduates in Calendar Year	No. of Graduates Taking Exam ¹³	No. who Passed First Available Exam ¹⁶	No. who Failed First Available Exam	Passage Rate ¹⁵
2018	-	-	-	-	-	-
2019	-	-	-	-	-	-

Not applicable. This course does not have any licensure examinations as part of its educational goals.

Student's Initials _____ Date ____ Initial only after you have had sufficient time to read and understand the information.

Salary and Wage Information

Calendar	Graduates Available for Employment ⁷	Graduates Employed in the Field ⁹	Annual Salary Reported by Year Graduates Employed in the Field ¹¹
2018	-	-	-
2019	-	-	-

Not applicable. This program does not lead to employment.

Student's Initials_____Date____Initial only after you have had sufficient time to read and understand the information.

A list of sources used to substantiate salary disclosures is available from the school by contacting the Admissions team.

This fact sheet is filed with the Bureau for Private Postsecondary Education. Regardless of any information you may have relating to completion rates, placement rates, starting salaries, or license exam passage rates, this fact sheet contains the information as calculated pursuant to state law.



Any questions a student may have regarding this fact sheet that have not been satisfactorily answered by the institution may be directed to the Bureau for Private Postsecondary Education at 2535 Capitol Oaks Drive, Suite 400, Sacramento, CA 95833, www.bppe.ca.gov, toll- free telephone number (888) 370-7589 or by fax (916) 263-1897.

I have read and understand this School Performance Fact Sheet. The School Performance Fact Sheet was reviewed and discussed with a school official prior to signing an enrollment agreement.

Printed Name of Student		
Signature of Student	Date	
Signature and Title of School Official	Date	

Definitions

¹Number of Students Who Began the Program

The number of students who began a program who were scheduled to complete the program within 100% of the published program length within the reporting calendar year and excludes all students who canceled during the cancellation period.

² Students Available for Graduation

The number of students who began the program minus the number of students who have died, been incarcerated, or been called to active military duty.

³ Number of On-Time Graduates

The number of students who completed the program within 100% of the published program length within the reporting calendar year.

⁴ On-Time Completion Rate

The number of on-time graduates divided by the number of students available for graduation.

⁵150% Graduates

The number of students who completed the program within 150% of the program length (includes on-time graduates)—not applicable for GA.

⁶ 150% Completion Rate

The number of students who completed the program in the reported calendar year within 150% of the published program length, including on-time graduates, divided by the number of students available for graduation - not applicable for GA.



⁷ Graduates Available for Employment

The number of graduates minus the number of graduates unavailable for employment.

⁸ Graduates Unavailable for Employment

The graduates who, after graduation, die, become incarcerated, are called to active military duty, are international students that leave the United States or do not have a visa allowing employment in the United States, or are continuing their education in an accredited or bureau-approved postsecondary institution.

⁹ Graduates Employed in the Field

Graduates who beginning within six months after a student completes the applicable educational program are gainfully employed, whose employment has been reported, and for whom the institution has documented verification of employment. For occupations for which the state requires passing an examination, the six-month period begins after the announcement of the examination results for the first examination available after a student completes an applicable educational program.

¹⁰ Placement Rate Employed in the Field

Calculated by dividing the number of graduates gainfully employed in the field by the number of graduates available for employment.

¹¹ Salary

As reported by the graduate or graduate's employer.

¹²No Salary Information Reported

The number of graduates for whom, after making reasonable attempts, the school was not able to obtain salary information.

¹³Number of Graduates Taking Exam

The number of graduates who took the first available exam in the reported calendar year - not applicable for GA.

¹⁴ First Available Exam Date

The date for the first available exam after a student completed a program - not applicable for GA.

¹⁵ Passage Rate

The rate calculated by dividing the number of graduates who passed the exam by the number of graduates who took the reported licensing exam - not applicable for GA.

¹⁶Number Who Passed First Available Exam

The number of graduates who took and passed the first available licensing exam after completing the program - not applicable for GA.



Student's Right to Cancel

- Cancellation occurs when the student provides a written notice of cancellation at the address of attendance stated on the enrollment agreement. This can be done by email or by hand delivery. The written notice of cancellation, if sent by mail, is effective when deposited in the mail properly addressed with proper postage.
- 2 The written notice of cancellation need not take any particular form and, however expressed, it is effective if it shows that the student no longer wishes to be bound by the Enrollment Agreement.
- 3. You have the right to cancel your course of instruction, without any penalty or obligation, through attendance at the first-class session (the Course Start Date on p. 1 of Enrollment Agreement) or seven days after enrollment (the execution date of EnrollmentAgreement), whichever comes later.
- 4. If the Enrollment Agreement is canceled, the school will refund any money he/she paid, less the registration and course materials received by the student within 30 days after the notice of cancellation is received.

Student's Initials _____ Date ____ Initial only after you have had sufficient time to read and understand the information.



San Francisco School Performance Fact Sheet (2018-2019)

JavaScript Development (60 Hours)

Cost of Educational Program

Total charges for the program for students completing on-time in year of 2018: \$3,950 Total charges for the program for students completing on-time in year of 2019: \$3,950 Total charges may be higher for students that do not complete on-time.

Student's Initials	Date	Initial only after you have had sufficient time
		to read and understand the information.

Federal Aid

Students at General Assembly are not eligible for federal student loans. The U.S. Department of Education has determined that this institution does not meet the criteria that would allow its students to participate in federal aid programs.

Student's Initials_____Date____Initial only after you have had sufficient time to read and understand the information.

On-time Completion Rates (Graduation rates)

(includes data for the two calendar years prior to reporting)

Calendar Year	Number of Students Who Began the Program ¹	Students Available for Graduation ²	Number of On-time Graduates ³	On-time Completion Rate ⁴
2018	31	31	27	87%
2019	30	30	25	83%

Student's Initials _____ Date ____ Initial only after you have had sufficient time to read and understand the information.

Job Placement Rates

(includes data for the two calendar years prior to reporting)

Calendar Year	Number of Students Who Began the Program ¹	Number of On-Time Graduates ³	Graduates Available for Employment ⁷	Graduates Employed in the Field ⁹	Placement Rate % Employed in the Field ¹⁰
2018	-	-	-	-	-
2019	-	-	-	-	-

Not applicable. This program does not lead to employment.



You may obtain from the institution a list of the employment positions determined to be in the field for which a student received education and training by contacting the Admissions team.

Gainful employment categories

(includes data for the two calendar years prior to reporting)

Part Time vs. Full Time Employment

Calendar Year	Graduates Employed in the field 20 to 29 hours per week	Graduates Employed in the field at least 30 hours per week	Total Graduates Employed in the Field
2018	-	-	-
2019	-	-	-

Not applicable. This program does not lead to employment. Single

Position vs. Concurrent Aggregated Positions

Calendar Year	Graduates Employed in field in a single position	Graduates Employed in the field in concurrent aggregated positions	Total Graduates Employed in the Field
2018	-	-	-
2019	-	-	-

Not applicable. This program does not lead to employment. Self-

Employed/Freelance Positions

Calendar Year	Graduates Employed who are self-employed or working freelance	Total Graduates Employed in the Field
2018	-	-
2019	-	-

Not applicable. This program does not lead to employment.

	Graduates Employed who are employed by this institution, an employer owned by the institution, or an employer who shares ownership with the institution	Total Graduates Year Employed in the Field
2018	-	-
2019	-	-

Institutional Employment



Not applicable. This program does not lead to employment.

Student's Initials _____ Date ____ Initial only after you have had sufficient time to read and understand the information.

License Examination Passage Rates

(includes data for the two calendar years prior to reporting)

Calendar Year	First Available Exam Date ¹⁴	No of Graduates in Calendar Year	No. of Graduates Taking Exam ¹³	No. who Passed First Available Exam ¹⁶	No. who Failed First Available Exam	Passage Rate ¹⁵
2018	-	-	-	-	-	-
2019	-	-	-	-	-	-

Not applicable. This course does not have any licensure examinations as part of its educational goals.

Student's Initials _____ Date ____ Initial only after you have had sufficient time to read and understand the information.

Salary and Wage Information

Calendar	Graduates Available for Employment ⁷	Graduates Employed in the Field ⁹	Annual Salary Reported by Year Graduates Employed in the Field ¹¹
2018	-	-	-
2019	-	-	-

Not applicable. This program does not lead to employment.

Student's Initials_____Date____Initial only after you have had sufficient time to read and understand the information.

A list of sources used to substantiate salary disclosures is available from the school by contacting the Admissions team.

This fact sheet is filed with the Bureau for Private Postsecondary Education. Regardless of any information you may have relating to completion rates, placement rates, starting salaries, or license exam passage rates, this fact sheet contains the information as calculated pursuant to state law.



Any questions a student may have regarding this fact sheet that have not been satisfactorily answered by the institution may be directed to the Bureau for Private Postsecondary Education at 2535 Capitol Oaks Drive, Suite 400, Sacramento, CA 95833, www.bppe.ca.gov, toll- free telephone number (888) 370-7589 or by fax (916) 263-1897.

I have read and understand this School Performance Fact Sheet. The School Performance Fact Sheet was reviewed and discussed with a school official prior to signing an enrollment agreement.

Printed Name of Student		
Signature of Student	Date	
Signature and Title of School Official	Date	

Definitions

¹Number of Students Who Began the Program

The number of students who began a program who were scheduled to complete the program within 100% of the published program length within the reporting calendar year and excludes all students who canceled during the cancellation period.

² Students Available for Graduation

The number of students who began the program minus the number of students who have died, been incarcerated, or been called to active military duty.

³ Number of On-Time Graduates

The number of students who completed the program within 100% of the published program length within the reporting calendar year.

⁴ On-Time Completion Rate

The number of on-time graduates divided by the number of students available for graduation.

⁵150% Graduates

The number of students who completed the program within 150% of the program length (includes on-time graduates)—not applicable for GA.

⁶150% Completion Rate

The number of students who completed the program in the reported calendar year within 150% of the published program length, including on-time graduates, divided by the number of students available for graduation - not applicable for GA.



⁷ Graduates Available for Employment

The number of graduates minus the number of graduates unavailable for employment.

⁸ Graduates Unavailable for Employment

The graduates who, after graduation, die, become incarcerated, are called to active military duty, are international students that leave the United States or do not have a visa allowing employment in the United States, or are continuing their education in an accredited or bureau-approved postsecondary institution.

⁹ Graduates Employed in the Field

Graduates who beginning within six months after a student completes the applicable educational program are gainfully employed, whose employment has been reported, and for whom the institution has documented verification of employment. For occupations for which the state requires passing an examination, the six-month period begins after the announcement of the examination results for the first examination available after a student completes an applicable educational program.

¹⁰ Placement Rate Employed in the Field

Calculated by dividing the number of graduates gainfully employed in the field by the number of graduates available for employment.

¹¹ Salary

As reported by the graduate or graduate's employer.

¹²No Salary Information Reported

The number of graduates for whom, after making reasonable attempts, the school was not able to obtain salary information.

¹³Number of Graduates Taking Exam

The number of graduates who took the first available exam in the reported calendar year - not applicable for GA.

¹⁴ First Available Exam Date

The date for the first available exam after a student completed a program - not applicable for GA.

¹⁵ Passage Rate

The rate calculated by dividing the number of graduates who passed the exam by the number of graduates who took the reported licensing exam - not applicable for GA.

¹⁶Number Who Passed First Available Exam

The number of graduates who took and passed the first available licensing exam after completing the program - not applicable for GA.



Student's Right to Cancel

- Cancellation occurs when the student provides a written notice of cancellation at the address of attendance stated on the enrollment agreement. This can be done by email or by hand delivery. The written notice of cancellation, if sent by mail, is effective when deposited in the mail properly addressed with proper postage.
- 2 The written notice of cancellation need not take any particular form and, however expressed, it is effective if it shows that the student no longer wishes to be bound by the Enrollment Agreement.
- 3. You have the right to cancel your course of instruction, without any penalty or obligation, through attendance at the first-class session (the Course Start Date on p. 1 of Enrollment Agreement) or seven days after enrollment (the execution date of EnrollmentAgreement), whichever comes later.
- 4. If the Enrollment Agreement is canceled, the school will refund any money he/she paid, less the registration and course materials received by the student within 30 days after the notice of cancellation is received.

Student's Initials _____ Date ____ Initial only after you have had sufficient time to read and understand the information.



San Francisco School Performance Fact Sheet (2018-2019)

Product Management (40 Hours)

Cost of Educational Program

Total charges for the program for students completing on-time in year of 2018: \$3,950 Total charges for the program for students completing on-time in year of 2019: \$3,950 Total charges may be higher for students that do not complete on-time.

Student's Initials	Date	Initial only after you have had sufficient time
		to read and understand the information.

Federal Aid

Students at General Assembly are not eligible for federal student loans. The U.S. Department of Education has determined that this institution does not meet the criteria that would allow its students to participate in federal aid programs.

Student's Initials_____Date____Initial only after you have had sufficient time to read and understand the information.

On-time Completion Rates (Graduation rates)

(includes data for the two calendar years prior to reporting)

Calendar Year	Number of Students Who Began the Program ¹	Students Available for Graduation ²	Number of On-time Graduates ³	On-time Completion Rate ⁴
2018	157	157	133	85%
2019	90	90	84	93%

Student's Initials _____ Date ____ Initial only after you have had sufficient time to read and understand the information.

Job Placement Rates

(includes data for the two calendar years prior to reporting)

Calendar Year	Number of Students Who Began the Program ¹	Number of On-Time Graduates ³	Graduates Available for Employment ⁷	Graduates Employed in the Field ⁹	Placement Rate % Employed in the Field ¹⁰
2018	-	-	-	-	-
2019	-	-	-	-	-

Not applicable. This program does not lead to employment.



You may obtain from the institution a list of the employment positions determined to be in the field for which a student received education and training by contacting the Admissions team.

Gainful employment categories

(includes data for the two calendar years prior to reporting)

Part Time vs. Full Time Employment

Calendar Year	Graduates Employed in the field 20 to 29 hours per week	Graduates Employed in the field at least 30 hours per week	Total Graduates Employed in the Field
2018	-	-	-
2019	-	-	-

Not applicable. This program does not lead to employment. Single

Position vs. Concurrent Aggregated Positions

Calendar Year	Graduates Employed in field in a single position	Graduates Employed in the field in concurrent aggregated positions	Total Graduates Employed in the Field
2018	-	-	-
2019	-	-	-

Not applicable. This program does not lead to employment. Self-

Employed/Freelance Positions

Calendar Year	Graduates Employed who are self-employed or working freelance	Total Graduates Employed in the Field
2018	-	-
2019	-	-

Not applicable. This program does not lead to employment.

	Graduates Employed who are employed by this institution, an employer owned by the institution, or an employer who shares ownership with the institution	Total Graduates Year Employed in the Field
2018	-	-
2019	-	-

Institutional Employment



Not applicable. This program does not lead to employment.

Student's Initials _____ Date ____ Initial only after you have had sufficient time to read and understand the information.

License Examination Passage Rates

(includes data for the two calendar years prior to reporting)

Calendar Year	First Available Exam Date ¹⁴	No of Graduates in Calendar Year	No. of Graduates Taking Exam ¹³	No. who Passed First Available Exam ¹⁶	No. who Failed First Available Exam	Passage Rate ¹⁵
2018	-	-	-	-	-	-
2019	-	-	-	-	-	-

Not applicable. This course does not have any licensure examinations as part of its educational goals.

Student's Initials _____ Date ____ Initial only after you have had sufficient time to read and understand the information.

Salary and Wage Information

Calendar	Graduates Available for Employment ⁷	Graduates Employed in the Field ⁹	Annual Salary Reported by Year Graduates Employed in the Field ¹¹
2018	-	-	-
2019	-	-	-

Not applicable. This program does not lead to employment.

Student's Initials_____Date____Initial only after you have had sufficient time to read and understand the information.

A list of sources used to substantiate salary disclosures is available from the school by contacting the Admissions team.

This fact sheet is filed with the Bureau for Private Postsecondary Education. Regardless of any information you may have relating to completion rates, placement rates, starting salaries, or license exam passage rates, this fact sheet contains the information as calculated pursuant to state law.



Any questions a student may have regarding this fact sheet that have not been satisfactorily answered by the institution may be directed to the Bureau for Private Postsecondary Education at 2535 Capitol Oaks Drive, Suite 400, Sacramento, CA 95833, www.bppe.ca.gov, toll- free telephone number (888) 370-7589 or by fax (916) 263-1897.

I have read and understand this School Performance Fact Sheet. The School Performance Fact Sheet was reviewed and discussed with a school official prior to signing an enrollment agreement.

Printed Name of Student		
Signature of Student	Date	
Signature and Title of School Official	Date	

Definitions

¹Number of Students Who Began the Program

The number of students who began a program who were scheduled to complete the program within 100% of the published program length within the reporting calendar year and excludes all students who canceled during the cancellation period.

² Students Available for Graduation

The number of students who began the program minus the number of students who have died, been incarcerated, or been called to active military duty.

³ Number of On-Time Graduates

The number of students who completed the program within 100% of the published program length within the reporting calendar year.

⁴ On-Time Completion Rate

The number of on-time graduates divided by the number of students available for graduation.

⁵150% Graduates

The number of students who completed the program within 150% of the program length (includes on-time graduates)—not applicable for GA.

⁶ 150% Completion Rate

The number of students who completed the program in the reported calendar year within 150% of the published program length, including on-time graduates, divided by the number of students available for graduation - not applicable for GA.



⁷ Graduates Available for Employment

The number of graduates minus the number of graduates unavailable for employment.

⁸ Graduates Unavailable for Employment

The graduates who, after graduation, die, become incarcerated, are called to active military duty, are international students that leave the United States or do not have a visa allowing employment in the United States, or are continuing their education in an accredited or bureau-approved postsecondary institution.

⁹ Graduates Employed in the Field

Graduates who beginning within six months after a student completes the applicable educational program are gainfully employed, whose employment has been reported, and for whom the institution has documented verification of employment. For occupations for which the state requires passing an examination, the six-month period begins after the announcement of the examination results for the first examination available after a student completes an applicable educational program.

¹⁰ Placement Rate Employed in the Field

Calculated by dividing the number of graduates gainfully employed in the field by the number of graduates available for employment.

¹¹ Salary

As reported by the graduate or graduate's employer.

¹²No Salary Information Reported

The number of graduates for whom, after making reasonable attempts, the school was not able to obtain salary information.

¹³Number of Graduates Taking Exam

The number of graduates who took the first available exam in the reported calendar year - not applicable for GA.

¹⁴ First Available Exam Date

The date for the first available exam after a student completed a program - not applicable for GA.

¹⁵ Passage Rate

The rate calculated by dividing the number of graduates who passed the exam by the number of graduates who took the reported licensing exam - not applicable for GA.

¹⁶Number Who Passed First Available Exam

The number of graduates who took and passed the first available licensing exam after completing the program - not applicable for GA.



Student's Right to Cancel

- Cancellation occurs when the student provides a written notice of cancellation at the address of attendance stated on the enrollment agreement. This can be done by email or by hand delivery. The written notice of cancellation, if sent by mail, is effective when deposited in the mail properly addressed with proper postage.
- 2 The written notice of cancellation need not take any particular form and, however expressed, it is effective if it shows that the student no longer wishes to be bound by the Enrollment Agreement.
- 3. You have the right to cancel your course of instruction, without any penalty or obligation, through attendance at the first-class session (the Course Start Date on p. 1 of Enrollment Agreement) or seven days after enrollment (the execution date of EnrollmentAgreement), whichever comes later.
- 4. If the Enrollment Agreement is canceled, the school will refund any money he/she paid, less the registration and course materials received by the student within 30 days after the notice of cancellation is received.

Student's Initials _____ Date ____ Initial only after you have had sufficient time to read and understand the information.



San Francisco School Performance Fact Sheet (2018-2019)

User Experience Design (40 Hours)

Cost of Educational Program

Total charges for the program for students completing on-time in year of 2018: \$3,950 Total charges for the program for students completing on-time in year of 2019: \$3,950 Total charges may be higher for students that do not complete on-time.

Student's Initials	Date	Initial only after you have had sufficient time
		to read and understand the information.

Federal Aid

Students at General Assembly are not eligible for federal student loans. The U.S. Department of Education has determined that this institution does not meet the criteria that would allow its students to participate in federal aid programs.

Student's Initials_____Date____Initial only after you have had sufficient time to read and understand the information.

On-time Completion Rates (Graduation rates)

(includes data for the two calendar years prior to reporting)

Caler Y	ndar ear	Number of Students Who Began the Program ¹	Students Available for Graduation ²	Number of On-time Graduates ³	On-time Completion Rate ⁴
20	18	191	191	158	83%
20	19	154	154	140	91%

Student's Initials _____ Date ____ Initial only after you have had sufficient time to read and understand the information.

Job Placement Rates

(includes data for the two calendar years prior to reporting)

Calendar Year	Number of Students Who Began the Program ¹	Number of On-Time Graduates ³	Graduates Available for Employment ⁷	Graduates Employed in the Field ⁹	Placement Rate % Employed in the Field ¹⁰
2018	-	-	-	-	-
2019	-	-	-	-	-

Not applicable. This program does not lead to employment.



You may obtain from the institution a list of the employment positions determined to be in the field for which a student received education and training by contacting the Admissions team.

Gainful employment categories

(includes data for the two calendar years prior to reporting)

Part Time vs. Full Time Employment

Calendar Year	Graduates Employed in the field 20 to 29 hours per week	Graduates Employed in the field at least 30 hours per week	Total Graduates Employed in the Field
2018	-	-	-
2019	-	-	-

Not applicable. This program does not lead to employment. Single

Position vs. Concurrent Aggregated Positions

Calendar Year	Graduates Employed in field in a single position	Graduates Employed in the field in concurrent aggregated positions	Total Graduates Employed in the Field
2018	-	-	-
2019	-	-	-

Not applicable. This program does not lead to employment. Self-

Employed/Freelance Positions

Calendar Year	Graduates Employed who are self-employed or working freelance	Total Graduates Employed in the Field
2018	-	-
2019	-	-

Not applicable. This program does not lead to employment.

	Graduates Employed who are employed by this institution, an employer owned by the institution, or an employer who shares ownership with the institution	Total Graduates Year Employed in the Field
2018	-	-
2019	-	-

Institutional Employment



Not applicable. This program does not lead to employment.

Student's Initials _____ Date ____ Initial only after you have had sufficient time to read and understand the information.

License Examination Passage Rates

(includes data for the two calendar years prior to reporting)

Calendar Year	First Available Exam Date ¹⁴	No of Graduates in Calendar Year	No. of Graduates Taking Exam ¹³	No. who Passed First Available Exam ¹⁶	No. who Failed First Available Exam	Passage Rate ¹⁵
2018	-	-	-	-	-	-
2019	-	-	-	-	-	-

Not applicable. This course does not have any licensure examinations as part of its educational goals.

Student's Initials _____ Date ____ Initial only after you have had sufficient time to read and understand the information.

Salary and Wage Information

Calendar	Graduates Available for Employment ⁷	Graduates Employed in the Field ⁹	Annual Salary Reported by Year Graduates Employed in the Field ¹¹
2018	-	-	-
2019	-	-	-

Not applicable. This program does not lead to employment.

Student's Initials_____Date____Initial only after you have had sufficient time to read and understand the information.

A list of sources used to substantiate salary disclosures is available from the school by contacting the Admissions team.

This fact sheet is filed with the Bureau for Private Postsecondary Education. Regardless of any information you may have relating to completion rates, placement rates, starting salaries, or license exam passage rates, this fact sheet contains the information as calculated pursuant to state law.



Any questions a student may have regarding this fact sheet that have not been satisfactorily answered by the institution may be directed to the Bureau for Private Postsecondary Education at 2535 Capitol Oaks Drive, Suite 400, Sacramento, CA 95833, www.bppe.ca.gov, toll- free telephone number (888) 370-7589 or by fax (916) 263-1897.

I have read and understand this School Performance Fact Sheet. The School Performance Fact Sheet was reviewed and discussed with a school official prior to signing an enrollment agreement.

Printed Name of Student		
Signature of Student	Date	
Signature and Title of School Official	Date	

Definitions

¹Number of Students Who Began the Program

The number of students who began a program who were scheduled to complete the program within 100% of the published program length within the reporting calendar year and excludes all students who canceled during the cancellation period.

² Students Available for Graduation

The number of students who began the program minus the number of students who have died, been incarcerated, or been called to active military duty.

³ Number of On-Time Graduates

The number of students who completed the program within 100% of the published program length within the reporting calendar year.

⁴ On-Time Completion Rate

The number of on-time graduates divided by the number of students available for graduation.

⁵150% Graduates

The number of students who completed the program within 150% of the program length (includes on-time graduates)—not applicable for GA.

⁶150% Completion Rate

The number of students who completed the program in the reported calendar year within 150% of the published program length, including on-time graduates, divided by the number of students available for graduation - not applicable for GA.



⁷ Graduates Available for Employment

The number of graduates minus the number of graduates unavailable for employment.

⁸ Graduates Unavailable for Employment

The graduates who, after graduation, die, become incarcerated, are called to active military duty, are international students that leave the United States or do not have a visa allowing employment in the United States, or are continuing their education in an accredited or bureau-approved postsecondary institution.

⁹ Graduates Employed in the Field

Graduates who beginning within six months after a student completes the applicable educational program are gainfully employed, whose employment has been reported, and for whom the institution has documented verification of employment. For occupations for which the state requires passing an examination, the six-month period begins after the announcement of the examination results for the first examination available after a student completes an applicable educational program.

¹⁰ Placement Rate Employed in the Field

Calculated by dividing the number of graduates gainfully employed in the field by the number of graduates available for employment.

¹¹ Salary

As reported by the graduate or graduate's employer.

¹²No Salary Information Reported

The number of graduates for whom, after making reasonable attempts, the school was not able to obtain salary information.

¹³Number of Graduates Taking Exam

The number of graduates who took the first available exam in the reported calendar year - not applicable for GA.

¹⁴ First Available Exam Date

The date for the first available exam after a student completed a program - not applicable for GA.

¹⁵ Passage Rate

The rate calculated by dividing the number of graduates who passed the exam by the number of graduates who took the reported licensing exam - not applicable for GA.

¹⁶Number Who Passed First Available Exam

The number of graduates who took and passed the first available licensing exam after completing the program - not applicable for GA.



Student's Right to Cancel

- Cancellation occurs when the student provides a written notice of cancellation at the address of attendance stated on the enrollment agreement. This can be done by email or by hand delivery. The written notice of cancellation, if sent by mail, is effective when deposited in the mail properly addressed with proper postage.
- 2 The written notice of cancellation need not take any particular form and, however expressed, it is effective if it shows that the student no longer wishes to be bound by the Enrollment Agreement.
- 3. You have the right to cancel your course of instruction, without any penalty or obligation, through attendance at the first-class session (the Course Start Date on p. 1 of Enrollment Agreement) or seven days after enrollment (the execution date of EnrollmentAgreement), whichever comes later.
- 4. If the Enrollment Agreement is canceled, the school will refund any money he/she paid, less the registration and course materials received by the student within 30 days after the notice of cancellation is received.

Student's Initials _____ Date ____ Initial only after you have had sufficient time to read and understand the information.



San Francisco School Performance Fact Sheet (2018-2019)

Visual Design (32 Hours)

Cost of Educational Program

Total charges for the program for students completing on-time in year of 2018: \$2,800 Total charges for the program for students completing on-time in year of 2019: \$2,800 Total charges may be higher for students that do not complete on-time.

Student's Initials	Date	Initial only after you have had sufficient time
		to read and understand the information.

Federal Aid

Students at General Assembly are not eligible for federal student loans. The U.S. Department of Education has determined that this institution does not meet the criteria that would allow its students to participate in federal aid programs.

Student's Initials_____Date____Initial only after you have had sufficient time to read and understand the information.

On-time Completion Rates (Graduation rates)

(includes data for the two calendar years prior to reporting)

Calendar Year	Number of Students Who Began the Program ¹	Students Available for Graduation ²	Number of On-time Graduates ³	On-time Completion Rate ⁴
2018	69	69	61	88%
2019	53	53	50	91%

Student's Initials_____Date____Initial only after you have had sufficient time to read and understand the information.

Job Placement Rates

(includes data for the two calendar years prior to reporting)

Calendar Year	Number of Students Who Began the Program ¹	Number of On-Time Graduates ³	Graduates Available for Employment ⁷	Graduates Employed in the Field ⁹	Placement Rate % Employed in the Field ¹⁰
2018	-	-	-	-	-
2019	-	-	-	-	-

Not applicable. This program does not lead to employment.



You may obtain from the institution a list of the employment positions determined to be in the field for which a student received education and training by contacting the Admissions team.

Gainful employment categories

(includes data for the two calendar years prior to reporting)

Part Time vs. Full Time Employment

Calendar Year	Graduates Employed in the field 20 to 29 hours per week	Graduates Employed in the field at least 30 hours per week	Total Graduates Employed in the Field
2018	-	-	-
2019	-	-	-

Not applicable. This program does not lead to employment. Single

Position vs. Concurrent Aggregated Positions

Calendar Year	Graduates Employed in field in a single position	Graduates Employed in the field in concurrent aggregated positions	Total Graduates Employed in the Field
2018	-	-	-
2019	-	-	-

Not applicable. This program does not lead to employment. Self-

Employed/Freelance Positions

Calendar Year	Graduates Employed who are self-employed or working freelance	Total Graduates Employed in the Field
2018	-	-
2019	-	-

Not applicable. This program does not lead to employment.

	Graduates Employed who are employed by this institution, an employer owned by the institution, or an employer who shares ownership with the institution	Total Graduates Year Employed in the Field
2018	-	-
2019	-	-

Institutional Employment



Not applicable. This program does not lead to employment.

Student's Initials _____ Date ____ Initial only after you have had sufficient time to read and understand the information.

License Examination Passage Rates

(includes data for the two calendar years prior to reporting)

Calendar Year	First Available Exam Date ¹⁴	No of Graduates in Calendar Year	No. of Graduates Taking Exam ¹³	No. who Passed First Available Exam ¹⁶	No. who Failed First Available Exam	Passage Rate ¹⁵
2018	-	-	-	-	-	-
2019	-	-	-	-	-	-

Not applicable. This course does not have any licensure examinations as part of its educational goals.

Student's Initials _____ Date ____ Initial only after you have had sufficient time to read and understand the information.

Salary and Wage Information

Calendar	Graduates Available for Employment ⁷	Graduates Employed in the Field ⁹	Annual Salary Reported by Year Graduates Employed in the Field ¹¹
2018	-	-	-
2019	-	-	-

Not applicable. This program does not lead to employment.

Student's Initials_____Date____Initial only after you have had sufficient time to read and understand the information.

A list of sources used to substantiate salary disclosures is available from the school by contacting the Admissions team.

This fact sheet is filed with the Bureau for Private Postsecondary Education. Regardless of any information you may have relating to completion rates, placement rates, starting salaries, or license exam passage rates, this fact sheet contains the information as calculated pursuant to state law.



Any questions a student may have regarding this fact sheet that have not been satisfactorily answered by the institution may be directed to the Bureau for Private Postsecondary Education at 2535 Capitol Oaks Drive, Suite 400, Sacramento, CA 95833, www.bppe.ca.gov, toll- free telephone number (888) 370-7589 or by fax (916) 263-1897.

I have read and understand this School Performance Fact Sheet. The School Performance Fact Sheet was reviewed and discussed with a school official prior to signing an enrollment agreement.

Printed Name of Student		
Signature of Student	Date	
Signature and Title of School Official	Date	

Definitions

¹Number of Students Who Began the Program

The number of students who began a program who were scheduled to complete the program within 100% of the published program length within the reporting calendar year and excludes all students who canceled during the cancellation period.

² Students Available for Graduation

The number of students who began the program minus the number of students who have died, been incarcerated, or been called to active military duty.

³ Number of On-Time Graduates

The number of students who completed the program within 100% of the published program length within the reporting calendar year.

⁴ On-Time Completion Rate

The number of on-time graduates divided by the number of students available for graduation.

⁵150% Graduates

The number of students who completed the program within 150% of the program length (includes on-time graduates)—not applicable for GA.

⁶ 150% Completion Rate

The number of students who completed the program in the reported calendar year within 150% of the published program length, including on-time graduates, divided by the number of students available for graduation - not applicable for GA.



⁷ Graduates Available for Employment

The number of graduates minus the number of graduates unavailable for employment.

⁸ Graduates Unavailable for Employment

The graduates who, after graduation, die, become incarcerated, are called to active military duty, are international students that leave the United States or do not have a visa allowing employment in the United States, or are continuing their education in an accredited or bureau-approved postsecondary institution.

⁹ Graduates Employed in the Field

Graduates who beginning within six months after a student completes the applicable educational program are gainfully employed, whose employment has been reported, and for whom the institution has documented verification of employment. For occupations for which the state requires passing an examination, the six-month period begins after the announcement of the examination results for the first examination available after a student completes an applicable educational program.

¹⁰ Placement Rate Employed in the Field

Calculated by dividing the number of graduates gainfully employed in the field by the number of graduates available for employment.

¹¹ Salary

As reported by the graduate or graduate's employer.

¹²No Salary Information Reported

The number of graduates for whom, after making reasonable attempts, the school was not able to obtain salary information.

¹³Number of Graduates Taking Exam

The number of graduates who took the first available exam in the reported calendar year - not applicable for GA.

¹⁴ First Available Exam Date

The date for the first available exam after a student completed a program - not applicable for GA.

¹⁵ Passage Rate

The rate calculated by dividing the number of graduates who passed the exam by the number of graduates who took the reported licensing exam - not applicable for GA.

¹⁶Number Who Passed First Available Exam

The number of graduates who took and passed the first available licensing exam after completing the program - not applicable for GA.



Student's Right to Cancel

- Cancellation occurs when the student provides a written notice of cancellation at the address of attendance stated on the enrollment agreement. This can be done by email or by hand delivery. The written notice of cancellation, if sent by mail, is effective when deposited in the mail properly addressed with proper postage.
- 2 The written notice of cancellation need not take any particular form and, however expressed, it is effective if it shows that the student no longer wishes to be bound by the Enrollment Agreement.
- 3. You have the right to cancel your course of instruction, without any penalty or obligation, through attendance at the first-class session (the Course Start Date on p. 1 of Enrollment Agreement) or seven days after enrollment (the execution date of EnrollmentAgreement), whichever comes later.
- 4. If the Enrollment Agreement is canceled, the school will refund any money he/she paid, less the registration and course materials received by the student within 30 days after the notice of cancellation is received.



San Francisco School Performance Fact Sheet (2018-2019)

Cybersecurity for Developers (40 Hours)

Cost of Educational Program

Total charges for the program for students completing on-time in year of 2018: \$3,950 Total charges for the program for students completing on-time in year of 2019: \$3,950 Total charges may be higher for students that do not complete on-time.

Student's Initials	Date	Initial only after you have had sufficient time
		to read and understand the information.

Federal Aid

Students at General Assembly are not eligible for federal student loans. The U.S. Department of Education has determined that this institution does not meet the criteria that would allow its students to participate in federal aid programs.

Student's Initials _____ Date ____ Initial only after you have had sufficient time to read and understand the information.

On-time Completion Rates (Graduation rates)

(includes data for the two calendar years prior to reporting)

Calendar Year	Number of Students Who Began the Program ¹	Students Available for Graduation ²	Number of On-time Graduates ³	On-time Completion Rate ⁴
2018	0	0	0	0%
2019	0	0	0	0%

Student's Initials _____ Date ____ Initial only after you have had sufficient time to read and understand the information.

Job Placement Rates

(includes data for the two calendar years prior to reporting)

Calendar Year	Number of Students Who Began the Program ¹	Number of On-Time Graduates ³	Graduates Available for Employment ⁷	Graduates Employed in the Field ⁹	Placement Rate % Employed in the Field
2018	-	-	-	-	-
2019	-	-	-	-	-

Not applicable. This program does not lead to employment.



You may obtain from the institution a list of the employment positions determined to be in the field for which a student received education and training by contacting the Admissions team.

Gainful employment categories

(includes data for the two calendar years prior to reporting)

Part Time vs. Full Time Employment

Calendar Year	Graduates Employed in the field 20 to 29 hours per week	Graduates Employed in the field at least 30 hours per week	Total Graduates Employed in the Field
2018	-	-	-
2019	-	-	-

Not applicable. This program does not lead to employment. Single

Position vs. Concurrent Aggregated Positions

Calendar Year	Graduates Employed in field in a single position	Graduates Employed in the field in concurrent aggregated positions	Total Graduates Employed in the Field
2018	-	-	-
2019	-	-	-

Not applicable. This program does not lead to employment. Self-

Employed/Freelance Positions

Calendar Year	Graduates Employed who are self-employed or working freelance	Total Graduates Employed in the Field
2018	-	-
2019	-	-

Not applicable. This program does not lead to employment.

	Graduates Employed who are employed by this institution, an employer owned by the institution, or an employer who shares ownership with the institution	Total Graduates Year Employed in the Field
2018	-	-
2019	-	-

Institutional Employment



Not applicable. This program does not lead to employment.

Student's Initials _____ Date ____ Initial only after you have had sufficient time to read and understand the information.

License Examination Passage Rates

(includes data for the two calendar years prior to reporting)

Calendar Year	First Available Exam Date ¹⁴	No of Graduates in Calendar Year	No. of Graduates Taking Exam ¹³	No. who Passed First Available Exam ¹⁶	No. who Failed First Available Exam	Passage Rate ¹⁵
2018	-	-	-	-	-	-
2019	-	-	-	-	-	-

Not applicable. This course does not have any licensure examinations as part of its educational goals.

Student's Initials _____ Date ____ Initial only after you have had sufficient time to read and understand the information.

Salary and Wage Information

Calendar	Graduates Available for Employment ⁷	Graduates Employed in the Field ⁹	Annual Salary Reported by Year Graduates Employed in the Field ¹¹
2018	-	-	-
2019	-	-	-

Not applicable. This program does not lead to employment.

Student's Initials_____Date____Initial only after you have had sufficient time to read and understand the information.

A list of sources used to substantiate salary disclosures is available from the school by contacting the Admissions team.

This fact sheet is filed with the Bureau for Private Postsecondary Education. Regardless of any information you may have relating to completion rates, placement rates, starting salaries, or license exam passage rates, this fact sheet contains the information as calculated pursuant to state law.



Any questions a student may have regarding this fact sheet that have not been satisfactorily answered by the institution may be directed to the Bureau for Private Postsecondary Education at 2535 Capitol Oaks Drive, Suite 400, Sacramento, CA 95833, www.bppe.ca.gov, toll- free telephone number (888) 370-7589 or by fax (916) 263-1897.

I have read and understand this School Performance Fact Sheet. The School Performance Fact Sheet was reviewed and discussed with a school official prior to signing an enrollment agreement.

Printed Name of Student						
Signature of Student	Date					
Signature and Title of School Official	Date					

Definitions

¹Number of Students Who Began the Program

The number of students who began a program who were scheduled to complete the program within 100% of the published program length within the reporting calendar year and excludes all students who canceled during the cancellation period.

² Students Available for Graduation

The number of students who began the program minus the number of students who have died, been incarcerated, or been called to active military duty.

³ Number of On-Time Graduates

The number of students who completed the program within 100% of the published program length within the reporting calendar year.

⁴ On-Time Completion Rate

The number of on-time graduates divided by the number of students available for graduation.

⁵150% Graduates

The number of students who completed the program within 150% of the program length (includes on-time graduates)—not applicable for GA.

⁶ 150% Completion Rate

The number of students who completed the program in the reported calendar year within 150% of the published program length, including on-time graduates, divided by the number of students available for graduation - not applicable for GA.



⁷ Graduates Available for Employment

The number of graduates minus the number of graduates unavailable for employment.

⁸ Graduates Unavailable for Employment

The graduates who, after graduation, die, become incarcerated, are called to active military duty, are international students that leave the United States or do not have a visa allowing employment in the United States, or are continuing their education in an accredited or bureau-approved postsecondary institution.

⁹ Graduates Employed in the Field

Graduates who beginning within six months after a student completes the applicable educational program are gainfully employed, whose employment has been reported, and for whom the institution has documented verification of employment. For occupations for which the state requires passing an examination, the six-month period begins after the announcement of the examination results for the first examination available after a student completes an applicable educational program.

¹⁰ Placement Rate Employed in the Field

Calculated by dividing the number of graduates gainfully employed in the field by the number of graduates available for employment.

¹¹ Salary

As reported by the graduate or graduate's employer.

¹²No Salary Information Reported

The number of graduates for whom, after making reasonable attempts, the school was not able to obtain salary information.

¹³Number of Graduates Taking Exam

The number of graduates who took the first available exam in the reported calendar year - not applicable for GA.

¹⁴ First Available Exam Date

The date for the first available exam after a student completed a program - not applicable for GA.

¹⁵ Passage Rate

The rate calculated by dividing the number of graduates who passed the exam by the number of graduates who took the reported licensing exam - not applicable for GA.

¹⁶Number Who Passed First Available Exam

The number of graduates who took and passed the first available licensing exam after completing the program - not applicable for GA.



Student's Right to Cancel

- Cancellation occurs when the student provides a written notice of cancellation at the address of attendance stated on the enrollment agreement. This can be done by email or by hand delivery. The written notice of cancellation, if sent by mail, is effective when deposited in the mail properly addressed with proper postage.
- 2 The written notice of cancellation need not take any particular form and, however expressed, it is effective if it shows that the student no longer wishes to be bound by the Enrollment Agreement.
- 3. You have the right to cancel your course of instruction, without any penalty or obligation, through attendance at the first-class session (the Course Start Date on p. 1 of Enrollment Agreement) or seven days after enrollment (the execution date of EnrollmentAgreement), whichever comes later.
- 4. If the Enrollment Agreement is canceled, the school will refund any money he/she paid, less the registration and course materials received by the student within 30 days after the notice of cancellation is received.



San Francisco School Performance Fact Sheet (2018-2019)

Python Programming (40 Hours)

Cost of Educational Program

Total charges for the program for students completing on-time in year of 2018: \$3,950 Total charges for the program for students completing on-time in year of 2019: \$3,950 Total charges may be higher for students that do not complete on-time.

Student's Initials	Date	Initial only after you have had sufficient time
		to read and understand the information.

Federal Aid

Students at General Assembly are not eligible for federal student loans. The U.S. Department of Education has determined that this institution does not meet the criteria that would allow its students to participate in federal aid programs.

Student's Initials_____Date____Initial only after you have had sufficient time to read and understand the information.

On-time Completion Rates (Graduation rates)

(includes data for the two calendar years prior to reporting)

Calendar Year	Number of Students Who Began the Program ¹	Students Available for Graduation ²	Number of On-time Graduates ³	On-time Completion Rate ⁴
2018	6	6	6	100%
2019	54	54	44	81%

Student's Initials _____ Date ____ Initial only after you have had sufficient time to read and understand the information.

Job Placement Rates

(includes data for the two calendar years prior to reporting)

Calendar Year	Number of Students Who Began the Program ¹	Number of On-Time Graduates ³	Graduates Available for Employment ⁷	Graduates Employed in the Field ⁹	Placement Rate % Employed in the Field
2018	-	-	-	-	-
2019	-	-	-	-	-

Not applicable. This program does not lead to employment.



You may obtain from the institution a list of the employment positions determined to be in the field for which a student received education and training by contacting the Admissions team.

Gainful employment categories

(includes data for the two calendar years prior to reporting)

Part Time vs. Full Time Employment

Calendar Year	Graduates Employed in the field 20 to 29 hours per week	Graduates Employed in the field at least 30 hours per week	Total Graduates Employed in the Field
2018	-	-	-
2019	-	-	-

Not applicable. This program does not lead to employment. Single

Position vs. Concurrent Aggregated Positions

Calendar Year	Graduates Employed in field in a single position	Graduates Employed in the field in concurrent aggregated positions	Total Graduates Employed in the Field
2018	-	-	-
2019	-	-	-

Not applicable. This program does not lead to employment. Self-

Employed/Freelance Positions

Calendar Year	Graduates Employed who are self-employed or working freelance	Total Graduates Employed in the Field
2018	-	-
2019	-	-

Not applicable. This program does not lead to employment.

	Graduates Employed who are employed by this institution, an employer owned by the institution, or an employer who shares ownership with the institution	Total Graduates Year Employed in the Field
2018	-	-
2019	-	-

Institutional Employment



Not applicable. This program does not lead to employment.

Student's Initials _____ Date ____ Initial only after you have had sufficient time to read and understand the information.

License Examination Passage Rates

(includes data for the two calendar years prior to reporting)

Calendar Year	First Available Exam Date ¹⁴	No of Graduates in Calendar Year	No. of Graduates Taking Exam ¹³	No. who Passed First Available Exam ¹⁶	No. who Failed First Available Exam	Passage Rate ¹⁵
2018	-	-	-	-	-	-
2019	-	-	-	-	-	-

Not applicable. This course does not have any licensure examinations as part of its educational goals.

Student's Initials _____ Date ____ Initial only after you have had sufficient time to read and understand the information.

Salary and Wage Information

Calendar	Graduates Available for Employment ⁷	Graduates Employed in the Field ⁹	Annual Salary Reported by Year Graduates Employed in the Field ¹¹
2018	-	-	-
2019	-	-	-

Not applicable. This program does not lead to employment.

Student's Initials_____Date____Initial only after you have had sufficient time to read and understand the information.

A list of sources used to substantiate salary disclosures is available from the school by contacting the Admissions team.

This fact sheet is filed with the Bureau for Private Postsecondary Education. Regardless of any information you may have relating to completion rates, placement rates, starting salaries, or license exam passage rates, this fact sheet contains the information as calculated pursuant to state law.



Any questions a student may have regarding this fact sheet that have not been satisfactorily answered by the institution may be directed to the Bureau for Private Postsecondary Education at 2535 Capitol Oaks Drive, Suite 400, Sacramento, CA 95833, www.bppe.ca.gov, toll- free telephone number (888) 370-7589 or by fax (916) 263-1897.

I have read and understand this School Performance Fact Sheet. The School Performance Fact Sheet was reviewed and discussed with a school official prior to signing an enrollment agreement.

Printed Name of Student		
Signature of Student	Date	
Signature and Title of School Official	Date	

Definitions

¹Number of Students Who Began the Program

The number of students who began a program who were scheduled to complete the program within 100% of the published program length within the reporting calendar year and excludes all students who canceled during the cancellation period.

² Students Available for Graduation

The number of students who began the program minus the number of students who have died, been incarcerated, or been called to active military duty.

³ Number of On-Time Graduates

The number of students who completed the program within 100% of the published program length within the reporting calendar year.

⁴ On-Time Completion Rate

The number of on-time graduates divided by the number of students available for graduation.

⁵150% Graduates

The number of students who completed the program within 150% of the program length (includes on-time graduates)—not applicable for GA.

⁶ 150% Completion Rate

The number of students who completed the program in the reported calendar year within 150% of the published program length, including on-time graduates, divided by the number of students available for graduation - not applicable for GA.



⁷ Graduates Available for Employment

The number of graduates minus the number of graduates unavailable for employment.

⁸ Graduates Unavailable for Employment

The graduates who, after graduation, die, become incarcerated, are called to active military duty, are international students that leave the United States or do not have a visa allowing employment in the United States, or are continuing their education in an accredited or bureau-approved postsecondary institution.

⁹ Graduates Employed in the Field

Graduates who beginning within six months after a student completes the applicable educational program are gainfully employed, whose employment has been reported, and for whom the institution has documented verification of employment. For occupations for which the state requires passing an examination, the six-month period begins after the announcement of the examination results for the first examination available after a student completes an applicable educational program.

¹⁰ Placement Rate Employed in the Field

Calculated by dividing the number of graduates gainfully employed in the field by the number of graduates available for employment.

¹¹ Salary

As reported by the graduate or graduate's employer.

¹²No Salary Information Reported

The number of graduates for whom, after making reasonable attempts, the school was not able to obtain salary information.

¹³Number of Graduates Taking Exam

The number of graduates who took the first available exam in the reported calendar year - not applicable for GA.

¹⁴ First Available Exam Date

The date for the first available exam after a student completed a program - not applicable for GA.

¹⁵ Passage Rate

The rate calculated by dividing the number of graduates who passed the exam by the number of graduates who took the reported licensing exam - not applicable for GA.

¹⁶Number Who Passed First Available Exam

The number of graduates who took and passed the first available licensing exam after completing the program - not applicable for GA.



Student's Right to Cancel

- Cancellation occurs when the student provides a written notice of cancellation at the address of attendance stated on the enrollment agreement. This can be done by email or by hand delivery. The written notice of cancellation, if sent by mail, is effective when deposited in the mail properly addressed with proper postage.
- 2 The written notice of cancellation need not take any particular form and, however expressed, it is effective if it shows that the student no longer wishes to be bound by the Enrollment Agreement.
- 3. You have the right to cancel your course of instruction, without any penalty or obligation, through attendance at the first-class session (the Course Start Date on p. 1 of Enrollment Agreement) or seven days after enrollment (the execution date of EnrollmentAgreement), whichever comes later.
- 4. If the Enrollment Agreement is canceled, the school will refund any money he/she paid, less the registration and course materials received by the student within 30 days after the notice of cancellation is received.



San Francisco School Performance Fact Sheet (2018-2019)

React Development (40 Hours)

Cost of Educational Program

Total charges for the program for students completing on-time in year of 2018: \$3,950 Total charges for the program for students completing on-time in year of 2019: \$3,950 Total charges may be higher for students that do not complete on-time.

Student's Initials	Date	Initial only after you have had sufficient time
		to read and understand the information.

Federal Aid

Students at General Assembly are not eligible for federal student loans. The U.S. Department of Education has determined that this institution does not meet the criteria that would allow its students to participate in federal aid programs.

Student's Initials_____Date____Initial only after you have had sufficient time to read and understand the information.

On-time Completion Rates (Graduation rates)

(includes data for the two calendar years prior to reporting)

Calendar Year	Number of Students Who Began the Program ¹	Students Available for Graduation ²	Number of On-time Graduates ³	On-time Completion Rate ⁴
2018	0	0	0	0%
2019	0	0	0	0%

Student's Initials _____ Date ____ Initial only after you have had sufficient time to read and understand the information.

Job Placement Rates

(includes data for the two calendar years prior to reporting)

Calendar Year	Number of Students Who Began the Program ¹	Number of On-Time Graduates ³	Graduates Available for Employment ⁷	Graduates Employed in the Field ⁹	Placement Rate % Employed in the Field ¹⁰
2018	-	-	-	-	-
2019	-	-	-	-	-

Not applicable. This program does not lead to employment.



You may obtain from the institution a list of the employment positions determined to be in the field for which a student received education and training by contacting the Admissions team.

Gainful employment categories

(includes data for the two calendar years prior to reporting)

Part Time vs. Full Time Employment

Calendar Year	Graduates Employed in the field 20 to 29 hours per week	Graduates Employed in the field at least 30 hours per week	Total Graduates Employed in the Field
2018	-	-	-
2019	-	-	-

Not applicable. This program does not lead to employment. Single

Position vs. Concurrent Aggregated Positions

Calendar Year	Graduates Employed in field in a single position	Graduates Employed in the field in concurrent aggregated positions	Total Graduates Employed in the Field
2018	-	-	-
2019	-	-	-

Not applicable. This program does not lead to employment. Self-

Employed/Freelance Positions

Calendar Year	Graduates Employed who are self-employed or working freelance	Total Graduates Employed in the Field
2018	-	-
2019	-	-

Not applicable. This program does not lead to employment.

Calendar Graduates Employed who are employed by this institution, an employer owned by the institution, or an employer who shares ownership with the institution		Total Graduates Year Employed in the Field
2018	-	-
2019	-	-

Institutional Employment



Not applicable. This program does not lead to employment.

Student's Initials _____ Date ____ Initial only after you have had sufficient time to read and understand the information.

License Examination Passage Rates

(includes data for the two calendar years prior to reporting)

Calendar Year	First Available Exam Date ¹⁴	No of Graduates in Calendar Year	No. of Graduates Taking Exam ¹³	No. who Passed First Available Exam ¹⁶	No. who Failed First Available Exam	Passage Rate ¹⁵
2018	-	-	-	-	-	-
2019	-	-	-	-	-	-

Not applicable. This course does not have any licensure examinations as part of its educational goals.

Student's Initials _____ Date ____ Initial only after you have had sufficient time to read and understand the information.

Salary and Wage Information

Calendar	Graduates Available for Employment ⁷	Graduates Employed in the Field ⁹	Annual Salary Reported by Year Graduates Employed in the Field ¹¹
2018	-	-	-
2019	-	-	-

Not applicable. This program does not lead to employment.

Student's Initials_____Date____Initial only after you have had sufficient time to read and understand the information.

A list of sources used to substantiate salary disclosures is available from the school by contacting the Admissions team.

This fact sheet is filed with the Bureau for Private Postsecondary Education. Regardless of any information you may have relating to completion rates, placement rates, starting salaries, or license exam passage rates, this fact sheet contains the information as calculated pursuant to state law.



Any questions a student may have regarding this fact sheet that have not been satisfactorily answered by the institution may be directed to the Bureau for Private Postsecondary Education at 2535 Capitol Oaks Drive, Suite 400, Sacramento, CA 95833, www.bppe.ca.gov, toll- free telephone number (888) 370-7589 or by fax (916) 263-1897.

I have read and understand this School Performance Fact Sheet. The School Performance Fact Sheet was reviewed and discussed with a school official prior to signing an enrollment agreement.

Printed Name of Student		
Signature of Student	Date	
Signature and Title of School Official	Date	

Definitions

¹Number of Students Who Began the Program

The number of students who began a program who were scheduled to complete the program within 100% of the published program length within the reporting calendar year and excludes all students who canceled during the cancellation period.

² Students Available for Graduation

The number of students who began the program minus the number of students who have died, been incarcerated, or been called to active military duty.

³ Number of On-Time Graduates

The number of students who completed the program within 100% of the published program length within the reporting calendar year.

⁴ On-Time Completion Rate

The number of on-time graduates divided by the number of students available for graduation.

⁵150% Graduates

The number of students who completed the program within 150% of the program length (includes on-time graduates)—not applicable for GA.

⁶ 150% Completion Rate

The number of students who completed the program in the reported calendar year within 150% of the published program length, including on-time graduates, divided by the number of students available for graduation - not applicable for GA.



⁷ Graduates Available for Employment

The number of graduates minus the number of graduates unavailable for employment.

⁸ Graduates Unavailable for Employment

The graduates who, after graduation, die, become incarcerated, are called to active military duty, are international students that leave the United States or do not have a visa allowing employment in the United States, or are continuing their education in an accredited or bureau-approved postsecondary institution.

⁹ Graduates Employed in the Field

Graduates who beginning within six months after a student completes the applicable educational program are gainfully employed, whose employment has been reported, and for whom the institution has documented verification of employment. For occupations for which the state requires passing an examination, the six-month period begins after the announcement of the examination results for the first examination available after a student completes an applicable educational program.

¹⁰ Placement Rate Employed in the Field

Calculated by dividing the number of graduates gainfully employed in the field by the number of graduates available for employment.

¹¹ Salary

As reported by the graduate or graduate's employer.

¹²No Salary Information Reported

The number of graduates for whom, after making reasonable attempts, the school was not able to obtain salary information.

¹³Number of Graduates Taking Exam

The number of graduates who took the first available exam in the reported calendar year - not applicable for GA.

¹⁴ First Available Exam Date

The date for the first available exam after a student completed a program - not applicable for GA.

¹⁵ Passage Rate

The rate calculated by dividing the number of graduates who passed the exam by the number of graduates who took the reported licensing exam - not applicable for GA.

¹⁶Number Who Passed First Available Exam

The number of graduates who took and passed the first available licensing exam after completing the program - not applicable for GA.



Student's Right to Cancel

- Cancellation occurs when the student provides a written notice of cancellation at the address of attendance stated on the enrollment agreement. This can be done by email or by hand delivery. The written notice of cancellation, if sent by mail, is effective when deposited in the mail properly addressed with proper postage.
- 2 The written notice of cancellation need not take any particular form and, however expressed, it is effective if it shows that the student no longer wishes to be bound by the Enrollment Agreement.
- 3. You have the right to cancel your course of instruction, without any penalty or obligation, through attendance at the first-class session (the Course Start Date on p. 1 of Enrollment Agreement) or seven days after enrollment (the execution date of EnrollmentAgreement), whichever comes later.
- 4. If the Enrollment Agreement is canceled, the school will refund any money he/she paid, less the registration and course materials received by the student within 30 days after the notice of cancellation is received.



San Francisco School Performance Fact Sheet (2018-2019)

Software Engineering Immersive Remote (420 Hours)

Cost of Educational Program

Total charges for the program for students completing on-time in year of 2019: \$13,950 Total charges for the program for students completing on-time in year of 2019: \$13,950 Total charges may be higher for students that do not complete on-time.

Student's Initials	Date	Initial only after you have had sufficient time
		to read and understand the information.

Federal Aid

Students at General Assembly are not eligible for federal student loans. The U.S. Department of Education has determined that this institution does not meet the criteria that would allow its students to participate in federal aid programs.

Student's Initials _____ Date ____ Initial only after you have had sufficient time to read and understand the information.

On-time Completion Rates (Graduation rates)

(includes data for the two calendar years prior to reporting)

Calendar Year	Number of Students Who Began the Program ¹	Students Available for Graduation ²	Number of On-time Graduates ³	On-time Completion Rate ⁴
2018	8	8	6	75%
2019	21	21	15	71%

Student's Initials _____ Date ____ Initial only after you have had sufficient time to read and understand the information.

Job Placement Rates

(includes data for the two calendar years prior to reporting)

Calendar Year	Number of Students Who Began the Program ¹	Number of On-Time Graduates ³	Graduates Available for Employment ⁷	Graduates Employed in the Field ⁹	Placement Rate % Employed in the Field ¹⁰
2018	8	6	6	3	50.00%
2019	21	15	14	9	64.29%



You may obtain from the institution a list of the employment positions determined to be in the field for which a student received education and training by contacting the Admissions team.

Gainful employment categories

(includes data for the two calendar years prior to reporting)

Calendar **Graduates Employed** Graduates Employed in **Total Graduates** Year in the field the field Employed in the Field 20 to 29 hours at least 30 hours per week per week 0 3 3 2018 1 8 9 2019

Part Time vs. Full Time Employment

Single Position vs. Concurrent Aggregated Positions

Calendar Year	Graduates Employed in field in a single position	Graduates Employed in the field in concurrent aggregated positions	Total Graduates Employed in the Field
2018	3	0	3
2019	9	0	9

Self-Employed/Freelance Positions

Calendar Year	Graduates Employed who are self-employed or working freelance	Total Graduates Employed in the Field
2018	0	3
2019	0	9

Institutional Employment

Calendar	Graduates Employed who are employed by this institution, an employer owned by the institution, or an employer who shares ownership with the institution	Total Graduates Year Employed in the Field
2018	0	3
2019	0	9



License Examination Passage Rates

(includes data for the two calendar years prior to reporting)

Calendar Year	First Available Exam Date ¹⁴	No of Graduates in Calendar Year	No. of Graduates Taking Exam ¹³	No. who Passed First Available Exam ¹⁶	No. who Failed First Available Exam	Passage Rate ¹⁵
2018	-	-	-	-	-	-
2019	-	-	-	-	-	-

Not applicable. This course does not have any licensure examinations as part of its educational goals.

Student's Initials	Date	Initial only after you have had sufficient time
		to read and understand the information.

Salary and Wage Information

Calendar Year	Graduates Available for Employment 7	Graduates Employed in the Field	Annual Salary Reported by Graduates Employed in the Field ¹¹		
			\$35,000- \$39,999	\$40,000- \$44,999	\$45,000- \$49,999
2018	6	3	0	0	0
2019	14	9	1	0	0
			\$50,000- \$54,999	\$55,000- \$59,999	\$60,000- \$64,999
2018	6	3	0	0	0
2019	14	9	2	0	2
			\$65,000- \$69,999	\$70,000- \$74,999	\$75,000- \$79,999
2018	6	3	0	0	0
2019	14	9	1	0	0
			\$0-\$5000		
2019	14	9	1		
Student's InitialsDate		_Date		after you have ha d understand the	

General Assembly | San Francisco, CA | +1 (415) 592-6885 | sf@generalassemb.ly | generalassemb.ly



A list of sources used to substantiate salary disclosures is available from the school by contacting the Admissions team.

This fact sheet is filed with the Bureau for Private Postsecondary Education. Regardless of any information you may have relating to completion rates, placement rates, starting salaries, or license exam passage rates, this fact sheet contains the information as calculated pursuant to state law.

Any questions a student may have regarding this fact sheet that have not been satisfactorily answered by the institution may be directed to the Bureau for Private Postsecondary Education at 2535 Capitol Oaks Drive, Suite 400, Sacramento, CA 95833, www.bppe.ca.gov, toll- free telephone number (888) 370-7589 or by fax (916) 263-1897.

I have read and understand this School Performance Fact Sheet. The School Performance Fact Sheet was reviewed and discussed with a school official prior to signing an enrollment agreement.

Printed Name of Student		
Signature of Student	Date	
Signature and Title of School Official	Date	

Definitions

¹Number of Students Who Began the Program

The number of students who began a program who were scheduled to complete the program within 100% of the published program length within the reporting calendar year and excludes all students who canceled during the cancellation period.

² Students Available for Graduation

The number of students who began the program minus the number of students who have died, been incarcerated, or been called to active military duty.

³ Number of On-Time Graduates

The number of students who completed the program within 100% of the published program length within the reporting calendar year.



⁴ On-Time Completion Rate

The number of on-time graduates divided by the number of students available for graduation.

⁵150% Graduates

The number of students who completed the program within 150% of the program length (includes on-time graduates)—not applicable for GA.

⁶150% Completion Rate

The number of students who completed the program in the reported calendar year within 150% of the published program length, including on-time graduates, divided by the number of students available for graduation - not applicable for GA.

⁷ Graduates Available for Employment

The number of graduates minus the number of graduates unavailable for employment.

⁸ Graduates Unavailable for Employment

The graduates who, after graduation, die, become incarcerated, are called to active military duty, are international students that leave the United States or do not have a visa allowing employment in the United States, or are continuing their education in an accredited or bureau-approved postsecondary institution.

⁹ Graduates Employed in the Field

Graduates who beginning within six months after a student completes the applicable educational program are gainfully employed, whose employment has been reported, and for whom the institution has documented verification of employment. For occupations for which the state requires passing an examination, the six-month period begins after the announcement of the examination results for the first examination available after a student completes an applicable educational program.

¹⁰ Placement Rate Employed in the Field

Calculated by dividing the number of graduates gainfully employed in the field by the number of graduates available for employment.

¹¹ Salary

As reported by the graduate or graduate's employer.

¹² No Salary Information Reported

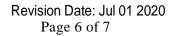
The number of graduates for whom, after making reasonable attempts, the school was not able to obtain salary information.

¹³Number of Graduates Taking Exam

The number of graduates who took the first available exam in the reported calendar year - not applicable for GA.

¹⁴ First Available Exam Date

The date for the first available exam after a student completed a program - not applicable for GA.





¹⁵ Passage Rate

The rate calculated by dividing the number of graduates who passed the exam by the number of graduates who took the reported licensing exam - not applicable for GA.

¹⁶Number Who Passed First Available Exam

The number of graduates who took and passed the first available licensing exam after completing the program - not applicable for GA.



- Cancellation occurs when the student provides a written notice of cancellation at the address of attendance stated on the enrollment agreement. This can be done by email or by hand delivery. The written notice of cancellation, if sent by mail, is effective when deposited in the mail properly addressed with proper postage.
- 2 The written notice of cancellation need not take any particular form and, however expressed, it is effective if it shows that the student no longer wishes to be bound by the Enrollment Agreement.
- 3. You have the right to cancel your course of instruction, without any penalty or obligation, through attendance at the first-class session (the Course Start Date on p. 1 of Enrollment Agreement) or seven days after enrollment (the execution date of EnrollmentAgreement), whichever comes later.
- 4. If the Enrollment Agreement is canceled, the school will refund any money he/she paid, less the registration and course materials received by the student within 30 days after the notice of cancellation is received.



San Francisco School Performance Fact Sheet (2018-2019)

User Experience Design Immersive Remote (480 Hours)

Cost of Educational Program

Total charges for the program for students completing on-time in year of 2018: \$14,950.00 Total charges for the program for students completing on-time in year of 2019: \$14,950.00 Total charges may be higher for students that do not complete on-time.

Student's Initials	Date	Initial only after you have had sufficient time
		to read and understand the information.

Federal Aid

Students at General Assembly are not eligible for federal student loans. The U.S. Department of Education has determined that this institution does not meet the criteria that would allow its students to participate in federal aid programs.

Student's Initials _____ Date ____ Initial only after you have had sufficient time to read and understand the information.

On-time Completion Rates (Graduation rates)

(includes data for the two calendar years prior to reporting)

Calendar Year	Number of Students Who Began the Program ¹	Students Available for Graduation ²	Number of On-time Graduates ³	On-time Completion Rate ⁴
2018	-	-	-	
2019	0	0	0	0%

Student's Initials _____ Date ____ Initial only after you have had sufficient time to read and understand the information.

Job Placement Rates

(includes data for the two calendar years prior to reporting)

Calendar Year	Number of Students Who Began the Program ¹	Number of On-Time Graduates ³	Graduates Available for Employment ⁷	Graduates Employed in the Field ⁹	Placement Rate % Employed in the Field
2018	-	-	_	_	_
2019	0	0	0	0	0%



You may obtain from the institution a list of the employment positions determined to be in the field for which a student received education and training by contacting the Admissions team.

Gainful employment categories

(includes data for the two calendar years prior to reporting)

Part Time vs. Full Time Employment

Calendar Year	Graduates Employed in the field 20 to 29 hours per week	Graduates Employed in the field at least 30 hours per week	Total Graduates Employed in the Field
2018	_	_	_
2019	0	0	0

Single Position vs. Concurrent Aggregated Positions

Calendar Year	Graduates Employed in field in a single position	Graduates Employed in the field in concurrent aggregated positions	Total Graduates Employed in the Field
2018	_	_	_
2019	0	0	0

Self-Employed/Freelance Positions

Calendar Year	Graduates Employed who are self-employed or working freelance	Total Graduates Employed in the Field
2018	_	_
2019	0	0

Institutional Employment

Calendar	Calendar Graduates Employed who are employed by this institution, an employer owned by the institution, or an employer who shares ownership with the institution		Total Graduates Year Employed in the Field
2018	_		_
2019	0		0
Student's Init	ials Data	Initial only ofter you	have had sufficient time



License Examination Passage Rates

(includes data for the two calendar years prior to reporting)

Calendar Year	First Available Exam Date ¹⁴	No of Graduates in Calendar Year	No. of Graduates Taking Exam ¹³	No. who Passed First Available Exam ¹⁶	No. who Failed First Available Exam	Passage Rate ¹⁵
2018	-	-	-	-	-	-
2019	-	-	-	-	-	-

Not applicable. This course does not have any licensure examinations as part of its educational goals.

Student's Initials	Date	Initial only after you have had sufficient time
		to read and understand the information.

Salary and Wage Information

Calendar Year	Graduates Available for Employment 7	Graduates Employed in the Field	Annual Salary Reported by Graduates Employed in the Field ¹¹			
			\$35,000- \$39,999	\$40,000- \$44,999	\$45,000- \$49,999	
2018	_	_	0	0	0	
2019	0 0	0	0	0		
			\$50,000- \$54,999	\$55,000- \$59,999	\$60,000- \$64,999	
2018	-	-	0	0	0	
2019	0	0	0	0	0	
			\$65,000- \$69,999	\$70,000- \$74,999	\$75,000- \$79,999	
2018	_	_	0	0	0	
2019	0	0	0	0	0	

Student's Initials	Date	Initial only after you have had sufficient time
		to read and understand the information.



A list of sources used to substantiate salary disclosures is available from the school by contacting the Admissions team.

This fact sheet is filed with the Bureau for Private Postsecondary Education. Regardless of any information you may have relating to completion rates, placement rates, starting salaries, or license exam passage rates, this fact sheet contains the information as calculated pursuant to state law.

Any questions a student may have regarding this fact sheet that have not been satisfactorily answered by the institution may be directed to the Bureau for Private Postsecondary Education at 2535 Capitol Oaks Drive, Suite 400, Sacramento, CA 95833, www.bppe.ca.gov, toll- free telephone number (888) 370-7589 or by fax (916) 263-1897.

I have read and understand this School Performance Fact Sheet. The School Performance Fact Sheet was reviewed and discussed with a school official prior to signing an enrollment agreement.

Printed Name of Student		
Signature of Student	Date	
Signature and Title of School Official	Date	

Definitions

¹Number of Students Who Began the Program

The number of students who began a program who were scheduled to complete the program within 100% of the published program length within the reporting calendar year and excludes all students who canceled during the cancellation period.

² Students Available for Graduation

The number of students who began the program minus the number of students who have died, been incarcerated, or been called to active military duty.

³ Number of On-Time Graduates

The number of students who completed the program within 100% of the published program length within the reporting calendar year.



⁴ On-Time Completion Rate

The number of on-time graduates divided by the number of students available for graduation.

⁵150% Graduates

The number of students who completed the program within 150% of the program length (includes on-time graduates)—not applicable for GA.

⁶150% Completion Rate

The number of students who completed the program in the reported calendar year within 150% of the published program length, including on-time graduates, divided by the number of students available for graduation - not applicable for GA.

⁷ Graduates Available for Employment

The number of graduates minus the number of graduates unavailable for employment.

⁸ Graduates Unavailable for Employment

The graduates who, after graduation, die, become incarcerated, are called to active military duty, are international students that leave the United States or do not have a visa allowing employment in the United States, or are continuing their education in an accredited or bureau-approved postsecondary institution.

⁹ Graduates Employed in the Field

Graduates who beginning within six months after a student completes the applicable educational program are gainfully employed, whose employment has been reported, and for whom the institution has documented verification of employment. For occupations for which the state requires passing an examination, the six-month period begins after the announcement of the examination results for the first examination available after a student completes an applicable educational program.

¹⁰ Placement Rate Employed in the Field

Calculated by dividing the number of graduates gainfully employed in the field by the number of graduates available for employment.

¹¹ Salary

As reported by the graduate or graduate's employer.

¹² No Salary Information Reported


The number of graduates for whom, after making reasonable attempts, the school was not able to obtain salary information.

¹³Number of Graduates Taking Exam

The number of graduates who took the first available exam in the reported calendar year - not applicable for GA.

¹⁴ First Available Exam Date

The date for the first available exam after a student completed a program - not applicable for GA.





¹⁵ Passage Rate

The rate calculated by dividing the number of graduates who passed the exam by the number of graduates who took the reported licensing exam - not applicable for GA.

¹⁶Number Who Passed First Available Exam

The number of graduates who took and passed the first available licensing exam after completing the program - not applicable for GA.



- Cancellation occurs when the student provides a written notice of cancellation at the address of attendance stated on the enrollment agreement. This can be done by email or by hand delivery. The written notice of cancellation, if sent by mail, is effective when deposited in the mail properly addressed with proper postage.
- 2 The written notice of cancellation need not take any particular form and, however expressed, it is effective if it shows that the student no longer wishes to be bound by the Enrollment Agreement.
- 3. You have the right to cancel your course of instruction, without any penalty or obligation, through attendance at the first-class session (the Course Start Date on p. 1 of Enrollment Agreement) or seven days after enrollment (the execution date of EnrollmentAgreement), whichever comes later.
- 4. If the Enrollment Agreement is canceled, the school will refund any money he/she paid, less the registration and course materials received by the student within 30 days after the notice of cancellation is received.



San Francisco School Performance Fact Sheet (2018-2019)

Data Science Immersive Remote (480 Hours)

Cost of Educational Program

Total charges for the program for students completing on-time in year of 2018: \$15,950.00 Total charges for the program for students completing on-time in year of 2019: \$15,950.00 Total charges may be higher for students that do not complete on-time.

Student's Initials	Date	Initial only after you have had sufficient time
		to read and understand the information.

Federal Aid

Students at General Assembly are not eligible for federal student loans. The U.S. Department of Education has determined that this institution does not meet the criteria that would allow its students to participate in federal aid programs.

Student's Initials_____Date____Initial only after you have had sufficient time to read and understand the information.

On-time Completion Rates (Graduation rates)

(includes data for the two calendar years prior to reporting)

Calendar Year	Number of Students Who Began the Program ¹	Students Available for Graduation ²	Number of On-time Graduates ³	On-time Completion Rate ⁴
2018	-	-	-	
2019	0	0	0	0%

Student's Initials _____ Date ____ Initial only after you have had sufficient time to read and understand the information.

Job Placement Rates

(includes data for the two calendar years prior to reporting)

Calendar Year	Number of Students Who Began the Program ¹	Number of On-Time Graduates ³	Graduates Available for Employment ⁷	Graduates Employed in the Field ⁹	Placement Rate % Employed in the Field
2018	-	-	_	_	_
2019	0	0	0	0	0%



You may obtain from the institution a list of the employment positions determined to be in the field for which a student received education and training by contacting the Admissions team.

Gainful employment categories

(includes data for the two calendar years prior to reporting)

Part Time vs. Full Time Employment

Graduates Employed in the field 20 to 29 hours per week	Graduates Employed in the field at least 30 hours per week	Total Graduates Employed in the Field
_	-	_
0	0	0
	in the field 20 to 29 hours	in the field the field 20 to 29 hours at least 30 hours

Single Position vs. Concurrent Aggregated Positions

Calendar Year	Graduates Employed in field in a single position	Graduates Employed in the field in concurrent aggregated positions	Total Graduates Employed in the Field
2018	_	_	_
2019	0	0	0

Self-Employed/Freelance Positions

Calendar Year	Graduates Employed who are self-employed or working freelance	Total Graduates Employed in the Field
2018	_	_
2019	0	0

Institutional Employment

Calendar	Graduates Employed who are employed who are employer ow by this institution, an employer ow the institution, or an employer who ownership with the instituti	o shares
2018	_	_
2019	0	0
Ctudantia Init	iele Dete Ini	ial only often you have had sufficient time



License Examination Passage Rates

(includes data for the two calendar years prior to reporting)

Calendar Year	First Available Exam Date ¹⁴	No of Graduates in Calendar Year	No. of Graduates Taking Exam ¹³	No. who Passed First Available Exam ¹⁶	No. who Failed First Available Exam	Passage Rate ¹⁵
2018	-	-	-	-	-	-
2019	-	-	-	-	-	-

Not applicable. This course does not have any licensure examinations as part of its educational goals.

Student's Initials	Date	Initial only after you have had sufficient time
		to read and understand the information.

Salary and Wage Information

Calendar Year	Graduates Available for Employment 7	Graduates Employed in the Field	Annual Salary Re	ported by Gradua in the Field ¹¹	tes Employed
			\$35,000- \$39,999	\$40,000- \$44,999	\$45,000- \$49,999
2018	_	_	0	0	0
2019	0	0	0	0	0
			\$50,000- \$54,999	\$55,000- \$59,999	\$60,000- \$64,999
2018	-	-	0	0	0
2019	0	0	0	0	0
			\$65,000- \$69,999	\$70,000- \$74,999	\$75,000- \$79,999
2018	_	_	0	0	0
2019	0	0	0	0	0

Student's Initials	Date	Initial only after you have had sufficient time	
		to read and understand the information.	



A list of sources used to substantiate salary disclosures is available from the school by contacting the Admissions team.

This fact sheet is filed with the Bureau for Private Postsecondary Education. Regardless of any information you may have relating to completion rates, placement rates, starting salaries, or license exam passage rates, this fact sheet contains the information as calculated pursuant to state law.

Any questions a student may have regarding this fact sheet that have not been satisfactorily answered by the institution may be directed to the Bureau for Private Postsecondary Education at 2535 Capitol Oaks Drive, Suite 400, Sacramento, CA 95833, www.bppe.ca.gov, toll- free telephone number (888) 370-7589 or by fax (916) 263-1897.

I have read and understand this School Performance Fact Sheet. The School Performance Fact Sheet was reviewed and discussed with a school official prior to signing an enrollment agreement.

Printed Name of Student		
Signature of Student	Date	
Signature and Title of School Official	Date	

Definitions

¹Number of Students Who Began the Program

The number of students who began a program who were scheduled to complete the program within 100% of the published program length within the reporting calendar year and excludes all students who canceled during the cancellation period.

² Students Available for Graduation

The number of students who began the program minus the number of students who have died, been incarcerated, or been called to active military duty.

³ Number of On-Time Graduates

The number of students who completed the program within 100% of the published program length within the reporting calendar year.



⁴ On-Time Completion Rate

The number of on-time graduates divided by the number of students available for graduation.

⁵150% Graduates

The number of students who completed the program within 150% of the program length (includes on-time graduates)—not applicable for GA.

⁶150% Completion Rate

The number of students who completed the program in the reported calendar year within 150% of the published program length, including on-time graduates, divided by the number of students available for graduation - not applicable for GA.

⁷ Graduates Available for Employment

The number of graduates minus the number of graduates unavailable for employment.

⁸ Graduates Unavailable for Employment

The graduates who, after graduation, die, become incarcerated, are called to active military duty, are international students that leave the United States or do not have a visa allowing employment in the United States, or are continuing their education in an accredited or bureau-approved postsecondary institution.

⁹ Graduates Employed in the Field

Graduates who beginning within six months after a student completes the applicable educational program are gainfully employed, whose employment has been reported, and for whom the institution has documented verification of employment. For occupations for which the state requires passing an examination, the six-month period begins after the announcement of the examination results for the first examination available after a student completes an applicable educational program.

¹⁰ Placement Rate Employed in the Field

Calculated by dividing the number of graduates gainfully employed in the field by the number of graduates available for employment.

¹¹ Salary

As reported by the graduate or graduate's employer.

¹² No Salary Information Reported


The number of graduates for whom, after making reasonable attempts, the school was not able to obtain salary information.

¹³Number of Graduates Taking Exam

The number of graduates who took the first available exam in the reported calendar year - not applicable for GA.

¹⁴ First Available Exam Date

The date for the first available exam after a student completed a program - not applicable for GA.





¹⁵ Passage Rate

The rate calculated by dividing the number of graduates who passed the exam by the number of graduates who took the reported licensing exam - not applicable for GA.

¹⁶Number Who Passed First Available Exam

The number of graduates who took and passed the first available licensing exam after completing the program - not applicable for GA.



- Cancellation occurs when the student provides a written notice of cancellation at the address of attendance stated on the enrollment agreement. This can be done by email or by hand delivery. The written notice of cancellation, if sent by mail, is effective when deposited in the mail properly addressed with proper postage.
- 2 The written notice of cancellation need not take any particular form and, however expressed, it is effective if it shows that the student no longer wishes to be bound by the Enrollment Agreement.
- 3. You have the right to cancel your course of instruction, without any penalty or obligation, through attendance at the first-class session (the Course Start Date on p. 1 of Enrollment Agreement) or seven days after enrollment (the execution date of EnrollmentAgreement), whichever comes later.
- 4. If the Enrollment Agreement is canceled, the school will refund any money he/she paid, less the registration and course materials received by the student within 30 days after the notice of cancellation is received.

Student's Initials _____ Date ____ Initial only after you have had sufficient time to read and understand the information.



San Francisco School Performance Fact Sheet (2018-2019)

Data Analytics Remote (40 Hours)

Cost of Educational Program

Total charges for the program for students completing on-time in year of 2018: \$3,950 Total charges for the program for students completing on-time in year of 2019: \$3,950 Total charges may be higher for students that do not complete on-time.

Student's Initials	Date	Initial only after you have had sufficient time
		to read and understand the information.

Federal Aid

Students at General Assembly are not eligible for federal student loans. The U.S. Department of Education has determined that this institution does not meet the criteria that would allow its students to participate in federal aid programs.

Student's Initials_____Date____Initial only after you have had sufficient time to read and understand the information.

On-time Completion Rates (Graduation rates)

(includes data for the two calendar years prior to reporting)

Calendar Year	Number of Students Who Began the Program ¹	Students Available for Graduation ²	Number of On-time Graduates ³	On-time Completion Rate ⁴
2018	50	50	46	92%
2019	76	76	61	80%

Student's Initials _____ Date ____ Initial only after you have had sufficient time to read and understand the information.

Job Placement Rates

(includes data for the two calendar years prior to reporting)

Calendar Year	Number of Students Who Began the Program ¹	Number of On-Time Graduates ³	Graduates Available for Employment ⁷	Graduates Employed in the Field ⁹	Placement Rate % Employed in the Field ¹⁰
2018	-	-	-	-	-
2019	-	-	-	-	-



You may obtain from the institution a list of the employment positions determined to be in the field for which a student received education and training by contacting the Admissions team.

Gainful employment categories

(includes data for the two calendar years prior to reporting)

Part Time vs. Full Time Employment

Calendar Year	Graduates Employed in the field 20 to 29 hours per week	Graduates Employed in the field at least 30 hours per week	Total Graduates Employed in the Field
2018	-	-	-
2019	-	-	-

Not applicable. This program does not lead to employment. Single

Position vs. Concurrent Aggregated Positions

Calendar Year	Graduates Employed in field in a single position	Graduates Employed in the field in concurrent aggregated positions	Total Graduates Employed in the Field
2018	-	-	-
2019	-	-	-

Not applicable. This program does not lead to employment. Self-

Employed/Freelance Positions

Calendar Year	Graduates Employed who are self-employed or working freelance	Total Graduates Employed in the Field
2018	-	-
2019	-	-

Calendar	Graduates Employed who are employed by this institution, an employer owned by the institution, or an employer who shares ownership with the institution	Total Graduates Year Employed in the Field
2018	-	-
2019	-	



Institutional Employment

Not applicable. This program does not lead to employment.

Student's Initials _____ Date ____ Initial only after you have had sufficient time to read and understand the information.

License Examination Passage Rates

(includes data for the two calendar years prior to reporting)

Calendar Year	First Available Exam Date ¹⁴	No of Graduates in Calendar Year	No. of Graduates Taking Exam ¹³	No. who Passed First Available Exam ¹⁶	No. who Failed First Available Exam	Passage Rate ¹⁵
2018	-	-	-	-	-	-
2019	-	-	-	-	-	-

Not applicable. This course does not have any licensure examinations as part of its educational goals.

Student's Initials	Date	Initial only after you have had sufficient time
		to read and understand the information.

Salary and Wage Information

Calendar	Graduates Available for Employment ⁷	Graduates Employed in the Field ⁹	Annual Salary Reported by Year Graduates Employed in the Field ¹¹
2018	-	-	-
2019	-	-	-

Not applicable. This program does not lead to employment.

Student's Initials_____Date____Initial only after you have had sufficient time to read and understand the information.

A list of sources used to substantiate salary disclosures is available from the school by contacting the Admissions team.



This fact sheet is filed with the Bureau for Private Postsecondary Education. Regardless of any information you may have relating to completion rates, placement rates, starting salaries, or license exam passage rates, this fact sheet contains the information as calculated pursuant to state law.

Any questions a student may have regarding this fact sheet that have not been satisfactorily answered by the institution may be directed to the Bureau for Private Postsecondary Education at 2535 Capitol Oaks Drive, Suite 400, Sacramento, CA 95833, www.bppe.ca.gov, toll- free telephone number (888) 370-7589 or by fax (916) 263-1897.

I have read and understand this School Performance Fact Sheet. The School Performance Fact Sheet was reviewed and discussed with a school official prior to signing an enrollment agreement.

Printed Name of Student						
Signature of Student	Date					
Signature and Title of School Official	Date					

Definitions

¹Number of Students Who Began the Program

The number of students who began a program who were scheduled to complete the pro- gram within 100% of the published program length within the reporting calendar year and excludes all students who canceled during the cancellation period.

² Students Available for Graduation

The number of students who began the program minus the number of students who have died, been incarcerated, or been called to active military duty.

³ Number of On-Time Graduates

The number of students who completed the program within 100% of the published program length within the reporting calendar year.

⁴ On-Time Completion Rate

The number of on-time graduates divided by the number of students available for graduation.

⁵150% Graduates

The number of students who completed the program within 150% of the program length (includes on-time graduates)—not applicable for GA.



⁶150% Completion Rate

The number of students who completed the program in the reported calendar year within 150% of the published program length, including on-time graduates, divided by the number of students available for graduation - not applicable for GA.

⁷ Graduates Available for Employment

The number of graduates minus the number of graduates unavailable for employment.

⁸ Graduates Unavailable for Employment

The graduates who, after graduation, die, become incarcerated, are called to active military duty, are international students that leave the United States or do not have a visa allowing employment in the United States, or are continuing their education in an accredited or bureau-approved postsecondary institution.

⁹ Graduates Employed in the Field

Graduates who beginning within six months after a student completes the applicable educational program are gainfully employed, whose employment has been reported, and for whom the institution has documented verification of employment. For occupations for which the state requires passing an examination, the six-month period begins after the announcement of the examination results for the first examination available after a student completes an applicable educational program.

¹⁰ Placement Rate Employed in the Field

Calculated by dividing the number of graduates gainfully employed in the field by the number of graduates available for employment.

¹¹ Salary

As reported by the graduate or graduate's employer.

¹²No Salary Information Reported

The number of graduates for whom, after making reasonable attempts, the school was not able to obtain salary information.

¹³Number of Graduates Taking Exam

The number of graduates who took the first available exam in the reported calendar year - not applicable for GA.

¹⁴ First Available Exam Date

The date for the first available exam after a student completed a program - not applicable for GA.

¹⁵ Passage Rate

The rate calculated by dividing the number of graduates who passed the exam by the number of graduates who took the reported licensing exam - not applicable for GA.

¹⁶ Number Who Passed First Available Exam

The number of graduates who took and passed the first available licensing exam after completing the program - not applicable for GA.



Student's Right to Cancel

- Cancellation occurs when the student provides a written notice of cancellation at the address of attendance stated on the enrollment agreement. This can be done by email or by hand delivery. The written notice of cancellation, if sent by mail, is effective when deposited in the mail properly addressed with proper postage.
- 2 The written notice of cancellation need not take any particular form and, however expressed, it is effective if it shows that the student no longer wishes to be bound by the Enrollment Agreement.
- 3. You have the right to cancel your course of instruction, without any penalty or obligation, through attendance at the first-class session (the Course Start Date on p. 1 of Enrollment Agreement) or seven days after enrollment (the execution date of EnrollmentAgreement), whichever comes later.
- 4. If the Enrollment Agreement is canceled, the school will refund any money he/she paid, less the registration and course materials received by the student within 30 days after the notice of cancellation is received.

Student's Initials _____ Date ____ Initial only after you have had sufficient time to read and understand the information.



San Francisco School Performance Fact Sheet (2018-2019)

Data Science Remote (60 Hours)

Cost of Educational Program

Total charges for the program for students completing on-time in year of 2018: \$3,950 Total charges for the program for students completing on-time in year of 2019: \$3,950 Total charges may be higher for students that do not complete on-time.

Student's Initials	Date	Initial only after you have had sufficient time
		to read and understand the information.

Federal Aid

Students at General Assembly are not eligible for federal student loans. The U.S. Department of Education has determined that this institution does not meet the criteria that would allow its students to participate in federal aid programs.

Student's Initials_____Date____Initial only after you have had sufficient time to read and understand the information.

On-time Completion Rates (Graduation rates)

(includes data for the two calendar years prior to reporting)

Calendar Year	Number of Students Who Began the Program ¹	Students Available for Graduation ²	Number of On-time Graduates ³	On-time Completion Rate ⁴
2018	31	31	26	84%
2019	38	38	35	92%

Student's Initials _____ Date ____ Initial only after you have had sufficient time to read and understand the information.

Job Placement Rates

(includes data for the two calendar years prior to reporting)

Calendar Year	Number of Students Who Began the Program ¹	Number of On-Time Graduates ³	Graduates Available for Employment ⁷	Graduates Employed in the Field ⁹	Placement Rate % Employed in the Field ¹⁰
2018	-	-	-	-	-
2019	-	-	-	-	-



You may obtain from the institution a list of the employment positions determined to be in the field for which a student received education and training by contacting the Admissions team.

Gainful employment categories

(includes data for the two calendar years prior to reporting)

Part Time vs. Full Time Employment

Calendar Year	Graduates Employed in the field 20 to 29 hours per week	Graduates Employed in the field at least 30 hours per week	Total Graduates Employed in the Field
2018	-	-	-
2019	-	-	-

Not applicable. This program does not lead to employment. Single

Position vs. Concurrent Aggregated Positions

Calendar Year	Graduates Employed in field in a single position	Graduates Employed in the field in concurrent aggregated positions	Total Graduates Employed in the Field
2018	-	-	-
2019	-	-	-

Not applicable. This program does not lead to employment. Self-

Employed/Freelance Positions

Calendar Year	Graduates Employed who are self-employed or working freelance	Total Graduates Employed in the Field
2018	-	-
2019	-	-

Calendar	Graduates Employed who are employed by this institution, an employer owned by the institution, or an employer who shares ownership with the institution	Total Graduates Year Employed in the Field
2018	-	-
2019	-	



Institutional Employment

Not applicable. This program does not lead to employment.

Student's Initials _____ Date ____ Initial only after you have had sufficient time to read and understand the information.

License Examination Passage Rates

(includes data for the two calendar years prior to reporting)

Calendar Year	First Available Exam Date ¹⁴	No of Graduates in Calendar Year	No. of Graduates Taking Exam ¹³	No. who Passed First Available Exam ¹⁶	No. who Failed First Available Exam	Passage Rate ¹⁵
2018	-	-	-	-	-	-
2019	-	-	-	-	-	-

Not applicable. This course does not have any licensure examinations as part of its educational goals.

Student's Initials	Date	Initial only after you have had sufficient time
		to read and understand the information.

Salary and Wage Information

Calendar	Graduates Available for Employment ⁷	Graduates Employed in the Field ⁹	Annual Salary Reported by Year Graduates Employed in the Field ¹¹
2018	-	-	-
2019	-	-	-

Not applicable. This program does not lead to employment.

Student's Initials_____Date____Initial only after you have had sufficient time to read and understand the information.

A list of sources used to substantiate salary disclosures is available from the school by contacting the Admissions team.



This fact sheet is filed with the Bureau for Private Postsecondary Education. Regardless of any information you may have relating to completion rates, placement rates, starting salaries, or license exam passage rates, this fact sheet contains the information as calculated pursuant to state law.

Any questions a student may have regarding this fact sheet that have not been satisfactorily answered by the institution may be directed to the Bureau for Private Postsecondary Education at 2535 Capitol Oaks Drive, Suite 400, Sacramento, CA 95833, www.bppe.ca.gov, toll- free telephone number (888) 370-7589 or by fax (916) 263-1897.

I have read and understand this School Performance Fact Sheet. The School Performance Fact Sheet was reviewed and discussed with a school official prior to signing an enrollment agreement.

Printed Name of Student				
Signature of Student	Date			
Signature and Title of School Official	Date			

Definitions

¹Number of Students Who Began the Program

The number of students who began a program who were scheduled to complete the pro- gram within 100% of the published program length within the reporting calendar year and excludes all students who canceled during the cancellation period.

² Students Available for Graduation

The number of students who began the program minus the number of students who have died, been incarcerated, or been called to active military duty.

³ Number of On-Time Graduates

The number of students who completed the program within 100% of the published program length within the reporting calendar year.

⁴ On-Time Completion Rate

The number of on-time graduates divided by the number of students available for graduation.

⁵150% Graduates

The number of students who completed the program within 150% of the program length (includes on-time graduates)—not applicable for GA.



⁶150% Completion Rate

The number of students who completed the program in the reported calendar year within 150% of the published program length, including on-time graduates, divided by the number of students available for graduation - not applicable for GA.

⁷ Graduates Available for Employment

The number of graduates minus the number of graduates unavailable for employment.

⁸ Graduates Unavailable for Employment

The graduates who, after graduation, die, become incarcerated, are called to active military duty, are international students that leave the United States or do not have a visa allowing employment in the United States, or are continuing their education in an accredited or bureau-approved postsecondary institution.

⁹ Graduates Employed in the Field

Graduates who beginning within six months after a student completes the applicable educational program are gainfully employed, whose employment has been reported, and for whom the institution has documented verification of employment. For occupations for which the state requires passing an examination, the six-month period begins after the announcement of the examination results for the first examination available after a student completes an applicable educational program.

¹⁰ Placement Rate Employed in the Field

Calculated by dividing the number of graduates gainfully employed in the field by the number of graduates available for employment.

¹¹ Salary

As reported by the graduate or graduate's employer.

¹²No Salary Information Reported

The number of graduates for whom, after making reasonable attempts, the school was not able to obtain salary information.

¹³Number of Graduates Taking Exam

The number of graduates who took the first available exam in the reported calendar year - not applicable for GA.

¹⁴ First Available Exam Date

The date for the first available exam after a student completed a program - not applicable for GA.

¹⁵ Passage Rate

The rate calculated by dividing the number of graduates who passed the exam by the number of graduates who took the reported licensing exam - not applicable for GA.

¹⁶ Number Who Passed First Available Exam

The number of graduates who took and passed the first available licensing exam after completing the program - not applicable for GA.



Student's Right to Cancel

- Cancellation occurs when the student provides a written notice of cancellation at the address of attendance stated on the enrollment agreement. This can be done by email or by hand delivery. The written notice of cancellation, if sent by mail, is effective when deposited in the mail properly addressed with proper postage.
- 2 The written notice of cancellation need not take any particular form and, however expressed, it is effective if it shows that the student no longer wishes to be bound by the Enrollment Agreement.
- 3. You have the right to cancel your course of instruction, without any penalty or obligation, through attendance at the first-class session (the Course Start Date on p. 1 of Enrollment Agreement) or seven days after enrollment (the execution date of EnrollmentAgreement), whichever comes later.
- 4. If the Enrollment Agreement is canceled, the school will refund any money he/she paid, less the registration and course materials received by the student within 30 days after the notice of cancellation is received.

Student's Initials _____ Date ____ Initial only after you have had sufficient time to read and understand the information.



San Francisco School Performance Fact Sheet (2018-2019)

Digital Marketing Remote (40 Hours)

Cost of Educational Program

Total charges for the program for students completing on-time in year of 2019: \$3,950 Total charges for the program for students completing on-time in year of 2019: \$3,950 Total charges may be higher for students that do not complete on-time.

Student's Initials	Date	Initial only after you have had sufficient time
		to read and understand the information.

Federal Aid

Students at General Assembly are not eligible for federal student loans. The U.S. Department of Education has determined that this institution does not meet the criteria that would allow its students to participate in federal aid programs.

Student's Initials _____ Date ____ Initial only after you have had sufficient time to read and understand the information.

On-time Completion Rates (Graduation rates)

(includes data for the two calendar years prior to reporting)

C	Calendar Year	Number of Students Who Began the Program ¹	Students Available for Graduation ²	Number of On-time Graduates ³	On-time Completion Rate ⁴
	2018	42	42	34	81%
	2019	47	47	44	94%

Student's Initials _____ Date ____ Initial only after you have had sufficient time to read and understand the information.

Job Placement Rates

(includes data for the two calendar years prior to reporting)

Calendar Year	Number of Students Who Began the Program ¹	Number of On-Time Graduates ³	Graduates Available for Employment ⁷	Graduates Employed in the Field ⁹	Placement Rate % Employed in the Field ¹⁰
2018	-	-	-	-	-
2019	-	-	-	-	-



You may obtain from the institution a list of the employment positions determined to be in the field for which a student received education and training by contacting the Admissions team.

Gainful employment categories

(includes data for the two calendar years prior to reporting)

Part Time vs. Full Time Employment

Calendar Year	Graduates Employed in the field 20 to 29 hours per week	Graduates Employed in the field at least 30 hours per week	Total Graduates Employed in the Field
2018	-	-	-
2019	-		-

Not applicable. This program does not lead to employment. Single

Position vs. Concurrent Aggregated Positions

Calendar Year	Graduates Employed in field in a single position	Graduates Employed in the field in concurrent aggregated positions	Total Graduates Employed in the Field
2018	-	-	-
2019	-	-	-

Not applicable. This program does not lead to employment. Self-

Employed/Freelance Positions

Calendar Year	Graduates Employed who are self-employed or working freelance	Total Graduates Employed in the Field
2018	-	-
2019	-	-

Calendar	Graduates Employed who are employed by this institution, an employer owned by the institution, or an employer who shares ownership with the institution	Total Graduates Year Employed in the Field
2018	-	-
2019	-	



Institutional Employment

Not applicable. This program does not lead to employment.

Student's Initials _____ Date ____ Initial only after you have had sufficient time to read and understand the information.

License Examination Passage Rates

(includes data for the two calendar years prior to reporting)

Calendar Year	First Available Exam Date ¹⁴	No of Graduates in Calendar Year	No. of Graduates Taking Exam ¹³	No. who Passed First Available Exam ¹⁶	No. who Failed First Available Exam	Passage Rate ¹⁵
2018	-	-	-	-	-	-
2019	-	-	-	-	-	-

Not applicable. This course does not have any licensure examinations as part of its educational goals.

Student's Initials	Date	Initial only after you have had sufficient time
		to read and understand the information.

Salary and Wage Information

Calendar	Graduates Available for Employment ⁷	Graduates Employed in the Field ⁹	Annual Salary Reported by Year Graduates Employed in the Field ¹¹
2018	-	-	-
2019	-	-	-

Not applicable. This program does not lead to employment.

Student's Initials_____Date____Initial only after you have had sufficient time to read and understand the information.

A list of sources used to substantiate salary disclosures is available from the school by contacting the Admissions team.



This fact sheet is filed with the Bureau for Private Postsecondary Education. Regardless of any information you may have relating to completion rates, placement rates, starting salaries, or license exam passage rates, this fact sheet contains the information as calculated pursuant to state law.

Any questions a student may have regarding this fact sheet that have not been satisfactorily answered by the institution may be directed to the Bureau for Private Postsecondary Education at 2535 Capitol Oaks Drive, Suite 400, Sacramento, CA 95833, www.bppe.ca.gov, toll- free telephone number (888) 370-7589 or by fax (916) 263-1897.

I have read and understand this School Performance Fact Sheet. The School Performance Fact Sheet was reviewed and discussed with a school official prior to signing an enrollment agreement.

Printed Name of Student						
Signature of Student	Date					
Signature and Title of School Official	Date					

Definitions

¹Number of Students Who Began the Program

The number of students who began a program who were scheduled to complete the pro- gram within 100% of the published program length within the reporting calendar year and excludes all students who canceled during the cancellation period.

² Students Available for Graduation

The number of students who began the program minus the number of students who have died, been incarcerated, or been called to active military duty.

³ Number of On-Time Graduates

The number of students who completed the program within 100% of the published program length within the reporting calendar year.

⁴ On-Time Completion Rate

The number of on-time graduates divided by the number of students available for graduation.

⁵150% Graduates

The number of students who completed the program within 150% of the program length (includes on-time graduates)—not applicable for GA.



⁶150% Completion Rate

The number of students who completed the program in the reported calendar year within 150% of the published program length, including on-time graduates, divided by the number of students available for graduation - not applicable for GA.

⁷ Graduates Available for Employment

The number of graduates minus the number of graduates unavailable for employment.

⁸ Graduates Unavailable for Employment

The graduates who, after graduation, die, become incarcerated, are called to active military duty, are international students that leave the United States or do not have a visa allowing employment in the United States, or are continuing their education in an accredited or bureau-approved postsecondary institution.

⁹ Graduates Employed in the Field

Graduates who beginning within six months after a student completes the applicable educational program are gainfully employed, whose employment has been reported, and for whom the institution has documented verification of employment. For occupations for which the state requires passing an examination, the six-month period begins after the announcement of the examination results for the first examination available after a student completes an applicable educational program.

¹⁰ Placement Rate Employed in the Field

Calculated by dividing the number of graduates gainfully employed in the field by the number of graduates available for employment.

¹¹ Salary

As reported by the graduate or graduate's employer.

¹²No Salary Information Reported

The number of graduates for whom, after making reasonable attempts, the school was not able to obtain salary information.

¹³Number of Graduates Taking Exam

The number of graduates who took the first available exam in the reported calendar year - not applicable for GA.

¹⁴ First Available Exam Date

The date for the first available exam after a student completed a program - not applicable for GA.

¹⁵ Passage Rate

The rate calculated by dividing the number of graduates who passed the exam by the number of graduates who took the reported licensing exam - not applicable for GA.

¹⁶ Number Who Passed First Available Exam

The number of graduates who took and passed the first available licensing exam after completing the program - not applicable for GA.



Student's Right to Cancel

- Cancellation occurs when the student provides a written notice of cancellation at the address of attendance stated on the enrollment agreement. This can be done by email or by hand delivery. The written notice of cancellation, if sent by mail, is effective when deposited in the mail properly addressed with proper postage.
- 2 The written notice of cancellation need not take any particular form and, however expressed, it is effective if it shows that the student no longer wishes to be bound by the Enrollment Agreement.
- 3. You have the right to cancel your course of instruction, without any penalty or obligation, through attendance at the first-class session (the Course Start Date on p. 1 of Enrollment Agreement) or seven days after enrollment (the execution date of EnrollmentAgreement), whichever comes later.
- 4. If the Enrollment Agreement is canceled, the school will refund any money he/she paid, less the registration and course materials received by the student within 30 days after the notice of cancellation is received.

Student's Initials _____ Date ____ Initial only after you have had sufficient time to read and understand the information.



San Francisco School Performance Fact Sheet (2018-2019)

Front-End Web Development Remote (60 Hours)

Cost of Educational Program

Total charges for the program for students completing on-time in year of 2018: \$3,950 Total charges for the program for students completing on-time in year of 2019: \$3,950 Total charges may be higher for students that do not complete on-time.

Student's Initials	Date	Initial only after you have had sufficient time
		to read and understand the information.

Federal Aid

Students at General Assembly are not eligible for federal student loans. The U.S. Department of Education has determined that this institution does not meet the criteria that would allow its students to participate in federal aid programs.

Student's Initials _____ Date ____ Initial only after you have had sufficient time to read and understand the information.

On-time Completion Rates (Graduation rates)

(includes data for the two calendar years prior to reporting)

С	alendar Year	Number of Students Who Began the Program ¹	Students Available for Graduation ²	Number of On-time Graduates ³	On-time Completion Rate ⁴
	2018	12	12	8	67%
	2019	27	27	25	93%

Student's Initials _____ Date ____ Initial only after you have had sufficient time to read and understand the information.

Job Placement Rates

(includes data for the two calendar years prior to reporting)

Calendar Year	Number of Students Who Began the Program ¹	Number of On-Time Graduates ³	Graduates Available for Employment ⁷	Graduates Employed in the Field ⁹	Placement Rate % Employed in the Field ¹⁰
2018	-	-	-	-	-
2019	-	-	-	-	-



You may obtain from the institution a list of the employment positions determined to be in the field for which a student received education and training by contacting the Admissions team.

Gainful employment categories

(includes data for the two calendar years prior to reporting)

Part Time vs. Full Time Employment

Calendar Year	Graduates Employed in the field 20 to 29 hours per week	Graduates Employed in the field at least 30 hours per week	Total Graduates Employed in the Field
2018	-	-	-
2019	-		-

Not applicable. This program does not lead to employment. Single

Position vs. Concurrent Aggregated Positions

Calendar Year	Graduates Employed in field in a single position	Graduates Employed in the field in concurrent aggregated positions	Total Graduates Employed in the Field
2018	-	-	-
2019	-	-	-

Not applicable. This program does not lead to employment. Self-

Employed/Freelance Positions

Calendar Year	Graduates Employed who are self-employed or working freelance	Total Graduates Employed in the Field
2018	-	-
2019	-	-

Calendar	Graduates Employed who are employed by this institution, an employer owned by the institution, or an employer who shares ownership with the institution	Total Graduates Year Employed in the Field
2018	-	-
2019	-	



Institutional Employment

Not applicable. This program does not lead to employment.

Student's Initials _____ Date ____ Initial only after you have had sufficient time to read and understand the information.

License Examination Passage Rates

(includes data for the two calendar years prior to reporting)

Calendar Year	First Available Exam Date ¹⁴	No of Graduates in Calendar Year	No. of Graduates Taking Exam ¹³	No. who Passed First Available Exam ¹⁶	No. who Failed First Available Exam	Passage Rate ¹⁵
2018	-	-	-	-	-	-
2019	-	-	-	-	-	-

Not applicable. This course does not have any licensure examinations as part of its educational goals.

Student's Initials	Date	Initial only after you have had sufficient time
		to read and understand the information.

Salary and Wage Information

Calendar	Graduates Available for Employment ⁷	Graduates Employed in the Field ⁹	Annual Salary Reported by Year Graduates Employed in the Field ¹¹
2018	-	-	-
2019	-	-	-

Not applicable. This program does not lead to employment.

Student's Initials_____Date____Initial only after you have had sufficient time to read and understand the information.

A list of sources used to substantiate salary disclosures is available from the school by contacting the Admissions team.



This fact sheet is filed with the Bureau for Private Postsecondary Education. Regardless of any information you may have relating to completion rates, placement rates, starting salaries, or license exam passage rates, this fact sheet contains the information as calculated pursuant to state law.

Any questions a student may have regarding this fact sheet that have not been satisfactorily answered by the institution may be directed to the Bureau for Private Postsecondary Education at 2535 Capitol Oaks Drive, Suite 400, Sacramento, CA 95833, www.bppe.ca.gov, toll- free telephone number (888) 370-7589 or by fax (916) 263-1897.

I have read and understand this School Performance Fact Sheet. The School Performance Fact Sheet was reviewed and discussed with a school official prior to signing an enrollment agreement.

Printed Name of Student						
Signature of Student	Date					
Signature and Title of School Official	Date					

Definitions

¹Number of Students Who Began the Program

The number of students who began a program who were scheduled to complete the pro- gram within 100% of the published program length within the reporting calendar year and excludes all students who canceled during the cancellation period.

² Students Available for Graduation

The number of students who began the program minus the number of students who have died, been incarcerated, or been called to active military duty.

³ Number of On-Time Graduates

The number of students who completed the program within 100% of the published program length within the reporting calendar year.

⁴ On-Time Completion Rate

The number of on-time graduates divided by the number of students available for graduation.

⁵150% Graduates

The number of students who completed the program within 150% of the program length (includes on-time graduates)—not applicable for GA.



⁶150% Completion Rate

The number of students who completed the program in the reported calendar year within 150% of the published program length, including on-time graduates, divided by the number of students available for graduation - not applicable for GA.

⁷ Graduates Available for Employment

The number of graduates minus the number of graduates unavailable for employment.

⁸ Graduates Unavailable for Employment

The graduates who, after graduation, die, become incarcerated, are called to active military duty, are international students that leave the United States or do not have a visa allowing employment in the United States, or are continuing their education in an accredited or bureau-approved postsecondary institution.

⁹ Graduates Employed in the Field

Graduates who beginning within six months after a student completes the applicable educational program are gainfully employed, whose employment has been reported, and for whom the institution has documented verification of employment. For occupations for which the state requires passing an examination, the six-month period begins after the announcement of the examination results for the first examination available after a student completes an applicable educational program.

¹⁰ Placement Rate Employed in the Field

Calculated by dividing the number of graduates gainfully employed in the field by the number of graduates available for employment.

¹¹ Salary

As reported by the graduate or graduate's employer.

¹²No Salary Information Reported

The number of graduates for whom, after making reasonable attempts, the school was not able to obtain salary information.

¹³Number of Graduates Taking Exam

The number of graduates who took the first available exam in the reported calendar year - not applicable for GA.

¹⁴ First Available Exam Date

The date for the first available exam after a student completed a program - not applicable for GA.

¹⁵ Passage Rate

The rate calculated by dividing the number of graduates who passed the exam by the number of graduates who took the reported licensing exam - not applicable for GA.

¹⁶ Number Who Passed First Available Exam

The number of graduates who took and passed the first available licensing exam after completing the program - not applicable for GA.



Student's Right to Cancel

- Cancellation occurs when the student provides a written notice of cancellation at the address of attendance stated on the enrollment agreement. This can be done by email or by hand delivery. The written notice of cancellation, if sent by mail, is effective when deposited in the mail properly addressed with proper postage.
- 2 The written notice of cancellation need not take any particular form and, however expressed, it is effective if it shows that the student no longer wishes to be bound by the Enrollment Agreement.
- 3. You have the right to cancel your course of instruction, without any penalty or obligation, through attendance at the first-class session (the Course Start Date on p. 1 of Enrollment Agreement) or seven days after enrollment (the execution date of EnrollmentAgreement), whichever comes later.
- 4. If the Enrollment Agreement is canceled, the school will refund any money he/she paid, less the registration and course materials received by the student within 30 days after the notice of cancellation is received.

Student's Initials _____ Date ____ Initial only after you have had sufficient time to read and understand the information.



San Francisco School Performance Fact Sheet (2018-2019)

JavaScript Development Remote (60 Hours)

Cost of Educational Program

Total charges for the program for students completing on-time in year of 2018: \$3,950 Total charges for the program for students completing on-time in year of 2019: \$3,950 Total charges may be higher for students that do not complete on-time.

Student's Initials	Date	Initial only after you have had sufficient time
		to read and understand the information.

Federal Aid

Students at General Assembly are not eligible for federal student loans. The U.S. Department of Education has determined that this institution does not meet the criteria that would allow its students to participate in federal aid programs.

Student's Initials_____Date____Initial only after you have had sufficient time to read and understand the information.

On-time Completion Rates (Graduation rates)

(includes data for the two calendar years prior to reporting)

Calendar Year	Number of Students Who Began the Program ¹	Students Available for Graduation ²	Number of On-time Graduates ³	On-time Completion Rate ⁴
2018	18	18	13	72%
2019	12	12	9	75%

Student's Initials _____ Date ____ Initial only after you have had sufficient time to read and understand the information.

Job Placement Rates

(includes data for the two calendar years prior to reporting)

Calendar Year	Number of Students Who Began the Program ¹	Number of On-Time Graduates ³	Graduates Available for Employment ⁷	Graduates Employed in the Field ⁹	Placement Rate % Employed in the Field ¹⁰
2018	-	-	-	-	-
2019	-	-	-	-	-



You may obtain from the institution a list of the employment positions determined to be in the field for which a student received education and training by contacting the Admissions team.

Gainful employment categories

(includes data for the two calendar years prior to reporting)

Part Time vs. Full Time Employment

Calendar Year	Graduates Employed in the field 20 to 29 hours per week	Graduates Employed in the field at least 30 hours per week	Total Graduates Employed in the Field
2018	-	-	-
2019	-		-

Not applicable. This program does not lead to employment. Single

Position vs. Concurrent Aggregated Positions

Calendar Year	Graduates Employed in field in a single position	Graduates Employed in the field in concurrent aggregated positions	Total Graduates Employed in the Field
2018	-	-	-
2019	-	-	-

Not applicable. This program does not lead to employment. Self-

Employed/Freelance Positions

Calendar Year	Graduates Employed who are self-employed or working freelance	Total Graduates Employed in the Field
2018	-	-
2019	-	-

Calendar	Graduates Employed who are employed by this institution, an employer owned by the institution, or an employer who shares ownership with the institution	Total Graduates Year Employed in the Field
2018	-	-
2019	-	



Institutional Employment

Not applicable. This program does not lead to employment.

Student's Initials _____ Date ____ Initial only after you have had sufficient time to read and understand the information.

License Examination Passage Rates

(includes data for the two calendar years prior to reporting)

Calendar Year	First Available Exam Date ¹⁴	No of Graduates in Calendar Year	No. of Graduates Taking Exam ¹³	No. who Passed First Available Exam ¹⁶	No. who Failed First Available Exam	Passage Rate ¹⁵
2018	-	-	-	-	-	-
2019	-	-	-	-	-	-

Not applicable. This course does not have any licensure examinations as part of its educational goals.

Student's Initials	Date	Initial only after you have had sufficient time
		to read and understand the information.

Salary and Wage Information

Calendar	Graduates Available for Employment ⁷	Graduates Employed in the Field ⁹	Annual Salary Reported by Year Graduates Employed in the Field ¹¹
2018	-	-	-
2019	-	-	-

Not applicable. This program does not lead to employment.

Student's Initials_____Date____Initial only after you have had sufficient time to read and understand the information.

A list of sources used to substantiate salary disclosures is available from the school by contacting the Admissions team.



This fact sheet is filed with the Bureau for Private Postsecondary Education. Regardless of any information you may have relating to completion rates, placement rates, starting salaries, or license exam passage rates, this fact sheet contains the information as calculated pursuant to state law.

Any questions a student may have regarding this fact sheet that have not been satisfactorily answered by the institution may be directed to the Bureau for Private Postsecondary Education at 2535 Capitol Oaks Drive, Suite 400, Sacramento, CA 95833, www.bppe.ca.gov, toll- free telephone number (888) 370-7589 or by fax (916) 263-1897.

I have read and understand this School Performance Fact Sheet. The School Performance Fact Sheet was reviewed and discussed with a school official prior to signing an enrollment agreement.

Printed Name of Student						
Signature of Student	Date					
Signature and Title of School Official	Date					

Definitions

¹Number of Students Who Began the Program

The number of students who began a program who were scheduled to complete the pro- gram within 100% of the published program length within the reporting calendar year and excludes all students who canceled during the cancellation period.

² Students Available for Graduation

The number of students who began the program minus the number of students who have died, been incarcerated, or been called to active military duty.

³ Number of On-Time Graduates

The number of students who completed the program within 100% of the published program length within the reporting calendar year.

⁴ On-Time Completion Rate

The number of on-time graduates divided by the number of students available for graduation.

⁵150% Graduates

The number of students who completed the program within 150% of the program length (includes on-time graduates)—not applicable for GA.



⁶150% Completion Rate

The number of students who completed the program in the reported calendar year within 150% of the published program length, including on-time graduates, divided by the number of students available for graduation - not applicable for GA.

⁷ Graduates Available for Employment

The number of graduates minus the number of graduates unavailable for employment.

⁸ Graduates Unavailable for Employment

The graduates who, after graduation, die, become incarcerated, are called to active military duty, are international students that leave the United States or do not have a visa allowing employment in the United States, or are continuing their education in an accredited or bureau-approved postsecondary institution.

⁹ Graduates Employed in the Field

Graduates who beginning within six months after a student completes the applicable educational program are gainfully employed, whose employment has been reported, and for whom the institution has documented verification of employment. For occupations for which the state requires passing an examination, the six-month period begins after the announcement of the examination results for the first examination available after a student completes an applicable educational program.

¹⁰ Placement Rate Employed in the Field

Calculated by dividing the number of graduates gainfully employed in the field by the number of graduates available for employment.

¹¹ Salary

As reported by the graduate or graduate's employer.

¹²No Salary Information Reported

The number of graduates for whom, after making reasonable attempts, the school was not able to obtain salary information.

¹³Number of Graduates Taking Exam

The number of graduates who took the first available exam in the reported calendar year - not applicable for GA.

¹⁴ First Available Exam Date

The date for the first available exam after a student completed a program - not applicable for GA.

¹⁵ Passage Rate

The rate calculated by dividing the number of graduates who passed the exam by the number of graduates who took the reported licensing exam - not applicable for GA.

¹⁶ Number Who Passed First Available Exam

The number of graduates who took and passed the first available licensing exam after completing the program - not applicable for GA.



Student's Right to Cancel

- Cancellation occurs when the student provides a written notice of cancellation at the address of attendance stated on the enrollment agreement. This can be done by email or by hand delivery. The written notice of cancellation, if sent by mail, is effective when deposited in the mail properly addressed with proper postage.
- 2 The written notice of cancellation need not take any particular form and, however expressed, it is effective if it shows that the student no longer wishes to be bound by the Enrollment Agreement.
- 3. You have the right to cancel your course of instruction, without any penalty or obligation, through attendance at the first-class session (the Course Start Date on p. 1 of Enrollment Agreement) or seven days after enrollment (the execution date of EnrollmentAgreement), whichever comes later.
- 4. If the Enrollment Agreement is canceled, the school will refund any money he/she paid, less the registration and course materials received by the student within 30 days after the notice of cancellation is received.

Student's Initials _____ Date ____ Initial only after you have had sufficient time to read and understand the information.



San Francisco School Performance Fact Sheet (2018-2019)

Product Management Remote (40 Hours)

Cost of Educational Program

Total charges for the program for students completing on-time in year of 2018: \$3,950 Total charges for the program for students completing on-time in year of 2019: \$3,950 Total charges may be higher for students that do not complete on-time.

Student's Initials	Date	Initial only after you have had sufficient time
		to read and understand the information.

Federal Aid

Students at General Assembly are not eligible for federal student loans. The U.S. Department of Education has determined that this institution does not meet the criteria that would allow its students to participate in federal aid programs.

Student's Initials_____Date____Initial only after you have had sufficient time to read and understand the information.

On-time Completion Rates (Graduation rates)

(includes data for the two calendar years prior to reporting)

Calendar Year	Number of Students Who Began the Program ¹	Students Available for Graduation ²	Number of On-time Graduates ³	On-time Completion Rate ⁴
2018	43	43	39	91%
2019	32	32	29	91%

Student's Initials _____ Date ____ Initial only after you have had sufficient time to read and understand the information.

Job Placement Rates

(includes data for the two calendar years prior to reporting)

Calendar Year	Number of Students Who Began the Program ¹	Number of On-Time Graduates ³	Graduates Available for Employment ⁷	Graduates Employed in the Field ⁹	Placement Rate % Employed in the Field ¹⁰
2018	-	-	-	-	-
2019	-	-	-	-	-



You may obtain from the institution a list of the employment positions determined to be in the field for which a student received education and training by contacting the Admissions team.

Gainful employment categories

(includes data for the two calendar years prior to reporting)

Part Time vs. Full Time Employment

Calendar Year	Graduates Employed in the field 20 to 29 hours per week	Graduates Employed in the field at least 30 hours per week	Total Graduates Employed in the Field
2018	-	-	-
2019	-		-

Not applicable. This program does not lead to employment. Single

Position vs. Concurrent Aggregated Positions

Calendar Year	Graduates Employed in field in a single position	Graduates Employed in the field in concurrent aggregated positions	Total Graduates Employed in the Field
2018	-	-	-
2019	-	-	-

Not applicable. This program does not lead to employment. Self-

Employed/Freelance Positions

Calendar Year	Graduates Employed who are self-employed or working freelance	Total Graduates Employed in the Field
2018	-	-
2019	-	-

Calendar	Graduates Employed who are employed by this institution, an employer owned by the institution, or an employer who shares ownership with the institution	Total Graduates Year Employed in the Field
2018	-	-
2019	-	



Institutional Employment

Not applicable. This program does not lead to employment.

Student's Initials _____ Date ____ Initial only after you have had sufficient time to read and understand the information.

License Examination Passage Rates

(includes data for the two calendar years prior to reporting)

Calendar Year	First Available Exam Date ¹⁴	No of Graduates in Calendar Year	No. of Graduates Taking Exam ¹³	No. who Passed First Available Exam ¹⁶	No. who Failed First Available Exam	Passage Rate ¹⁵
2018	-	-	-	-	-	-
2019	-	-	-	-	-	-

Not applicable. This course does not have any licensure examinations as part of its educational goals.

Student's InitialsDate		Initial only after you have had sufficient time		
		to read and understand the information.		

Salary and Wage Information

Calendar	Graduates Available for Employment ⁷	Graduates Employed in the Field ⁹	Annual Salary Reported by Year Graduates Employed in the Field ¹¹
2018	-	-	-
2019	-	-	-

Not applicable. This program does not lead to employment.

Student's Initials_____Date____Initial only after you have had sufficient time to read and understand the information.

A list of sources used to substantiate salary disclosures is available from the school by contacting the Admissions team.



This fact sheet is filed with the Bureau for Private Postsecondary Education. Regardless of any information you may have relating to completion rates, placement rates, starting salaries, or license exam passage rates, this fact sheet contains the information as calculated pursuant to state law.

Any questions a student may have regarding this fact sheet that have not been satisfactorily answered by the institution may be directed to the Bureau for Private Postsecondary Education at 2535 Capitol Oaks Drive, Suite 400, Sacramento, CA 95833, www.bppe.ca.gov, toll- free telephone number (888) 370-7589 or by fax (916) 263-1897.

I have read and understand this School Performance Fact Sheet. The School Performance Fact Sheet was reviewed and discussed with a school official prior to signing an enrollment agreement.

Printed Name of Student		
Signature of Student	Date	
Signature and Title of School Official	Date	

Definitions

¹Number of Students Who Began the Program

The number of students who began a program who were scheduled to complete the pro- gram within 100% of the published program length within the reporting calendar year and excludes all students who canceled during the cancellation period.

² Students Available for Graduation

The number of students who began the program minus the number of students who have died, been incarcerated, or been called to active military duty.

³ Number of On-Time Graduates

The number of students who completed the program within 100% of the published program length within the reporting calendar year.

⁴ On-Time Completion Rate

The number of on-time graduates divided by the number of students available for graduation.

⁵150% Graduates

The number of students who completed the program within 150% of the program length (includes on-time graduates)—not applicable for GA.



⁶150% Completion Rate

The number of students who completed the program in the reported calendar year within 150% of the published program length, including on-time graduates, divided by the number of students available for graduation - not applicable for GA.

⁷ Graduates Available for Employment

The number of graduates minus the number of graduates unavailable for employment.

⁸ Graduates Unavailable for Employment

The graduates who, after graduation, die, become incarcerated, are called to active military duty, are international students that leave the United States or do not have a visa allowing employment in the United States, or are continuing their education in an accredited or bureau-approved postsecondary institution.

⁹ Graduates Employed in the Field

Graduates who beginning within six months after a student completes the applicable educational program are gainfully employed, whose employment has been reported, and for whom the institution has documented verification of employment. For occupations for which the state requires passing an examination, the six-month period begins after the announcement of the examination results for the first examination available after a student completes an applicable educational program.

¹⁰ Placement Rate Employed in the Field

Calculated by dividing the number of graduates gainfully employed in the field by the number of graduates available for employment.

¹¹ Salary

As reported by the graduate or graduate's employer.

¹²No Salary Information Reported

The number of graduates for whom, after making reasonable attempts, the school was not able to obtain salary information.

¹³Number of Graduates Taking Exam

The number of graduates who took the first available exam in the reported calendar year - not applicable for GA.

¹⁴ First Available Exam Date

The date for the first available exam after a student completed a program - not applicable for GA.

¹⁵ Passage Rate

The rate calculated by dividing the number of graduates who passed the exam by the number of graduates who took the reported licensing exam - not applicable for GA.

¹⁶ Number Who Passed First Available Exam

The number of graduates who took and passed the first available licensing exam after completing the program - not applicable for GA.



Student's Right to Cancel

- Cancellation occurs when the student provides a written notice of cancellation at the address of attendance stated on the enrollment agreement. This can be done by email or by hand delivery. The written notice of cancellation, if sent by mail, is effective when deposited in the mail properly addressed with proper postage.
- 2 The written notice of cancellation need not take any particular form and, however expressed, it is effective if it shows that the student no longer wishes to be bound by the Enrollment Agreement.
- 3. You have the right to cancel your course of instruction, without any penalty or obligation, through attendance at the first-class session (the Course Start Date on p. 1 of Enrollment Agreement) or seven days after enrollment (the execution date of EnrollmentAgreement), whichever comes later.
- 4. If the Enrollment Agreement is canceled, the school will refund any money he/she paid, less the registration and course materials received by the student within 30 days after the notice of cancellation is received.

Student's Initials _____ Date ____ Initial only after you have had sufficient time to read and understand the information.



San Francisco School Performance Fact Sheet (2018-2019)

User Experience Design Remote (40 Hours)

Cost of Educational Program

Total charges for the program for students completing on-time in year of 2018: \$3,950 Total charges for the program for students completing on-time in year of 2019: \$3,950 Total charges may be higher for students that do not complete on-time.

Student's Initials	Date	Initial only after you have had sufficient time
		to read and understand the information.

Federal Aid

Students at General Assembly are not eligible for federal student loans. The U.S. Department of Education has determined that this institution does not meet the criteria that would allow its students to participate in federal aid programs.

Student's Initials_____Date____Initial only after you have had sufficient time to read and understand the information.

On-time Completion Rates (Graduation rates)

(includes data for the two calendar years prior to reporting)

Calendar Year	Number of Students Who Began the Program ¹	Students Available for Graduation ²	Number of On-time Graduates ³	On-time Completion Rate ⁴
2018	34	34	30	88%
2019	85	85	77	91%

Student's Initials _____ Date ____ Initial only after you have had sufficient time to read and understand the information.

Job Placement Rates

(includes data for the two calendar years prior to reporting)

Calendar Year	Number of Students Who Began the Program ¹	Number of On-Time Graduates ³	Graduates Available for Employment ⁷	Graduates Employed in the Field ⁹	Placement Rate % Employed in the Field ¹⁰
2018	-	-	-	-	-
2019	-	-	-	-	-



You may obtain from the institution a list of the employment positions determined to be in the field for which a student received education and training by contacting the Admissions team.

Gainful employment categories

(includes data for the two calendar years prior to reporting)

Part Time vs. Full Time Employment

Calendar Year	Graduates Employed in the field 20 to 29 hours per week	Graduates Employed in the field at least 30 hours per week	Total Graduates Employed in the Field
2018	-	-	-
2019	-		-

Not applicable. This program does not lead to employment. Single

Position vs. Concurrent Aggregated Positions

Calendar Year	Graduates Employed in field in a single position	Graduates Employed in the field in concurrent aggregated positions	Total Graduates Employed in the Field
2018	-	-	-
2019	-	-	-

Not applicable. This program does not lead to employment. Self-

Employed/Freelance Positions

Calendar Year	Graduates Employed who are self-employed or working freelance	Total Graduates Employed in the Field
2018	-	-
2019	-	-

Calendar	Graduates Employed who are employed by this institution, an employer owned by the institution, or an employer who shares ownership with the institution	Total Graduates Year Employed in the Field
2018	-	-
2019	-	



Institutional Employment

Not applicable. This program does not lead to employment.

Student's Initials _____ Date ____ Initial only after you have had sufficient time to read and understand the information.

License Examination Passage Rates

(includes data for the two calendar years prior to reporting)

Calendar Year	First Available Exam Date ¹⁴	No of Graduates in Calendar Year	No. of Graduates Taking Exam ¹³	No. who Passed First Available Exam ¹⁶	No. who Failed First Available Exam	Passage Rate ¹⁵
2018	-	-	-	-	-	-
2019	-	-	-	-	-	-

Not applicable. This course does not have any licensure examinations as part of its educational goals.

Student's Initials	Date	Initial only after you have had sufficient time
		to read and understand the information.

Salary and Wage Information

Calendar	Graduates Available for Employment ⁷	Graduates Employed in the Field ⁹	Annual Salary Reported by Year Graduates Employed in the Field ¹¹
2018	-	-	-
2019	-	-	-

Not applicable. This program does not lead to employment.

Student's Initials_____Date____Initial only after you have had sufficient time to read and understand the information.

A list of sources used to substantiate salary disclosures is available from the school by contacting the Admissions team.



This fact sheet is filed with the Bureau for Private Postsecondary Education. Regardless of any information you may have relating to completion rates, placement rates, starting salaries, or license exam passage rates, this fact sheet contains the information as calculated pursuant to state law.

Any questions a student may have regarding this fact sheet that have not been satisfactorily answered by the institution may be directed to the Bureau for Private Postsecondary Education at 2535 Capitol Oaks Drive, Suite 400, Sacramento, CA 95833, www.bppe.ca.gov, toll- free telephone number (888) 370-7589 or by fax (916) 263-1897.

I have read and understand this School Performance Fact Sheet. The School Performance Fact Sheet was reviewed and discussed with a school official prior to signing an enrollment agreement.

Printed Name of Student		
Signature of Student	Date	
Signature and Title of School Official	Date	

Definitions

¹Number of Students Who Began the Program

The number of students who began a program who were scheduled to complete the pro- gram within 100% of the published program length within the reporting calendar year and excludes all students who canceled during the cancellation period.

² Students Available for Graduation

The number of students who began the program minus the number of students who have died, been incarcerated, or been called to active military duty.

³ Number of On-Time Graduates

The number of students who completed the program within 100% of the published program length within the reporting calendar year.

⁴ On-Time Completion Rate

The number of on-time graduates divided by the number of students available for graduation.

⁵150% Graduates

The number of students who completed the program within 150% of the program length (includes on-time graduates)—not applicable for GA.



⁶150% Completion Rate

The number of students who completed the program in the reported calendar year within 150% of the published program length, including on-time graduates, divided by the number of students available for graduation - not applicable for GA.

⁷ Graduates Available for Employment

The number of graduates minus the number of graduates unavailable for employment.

⁸ Graduates Unavailable for Employment

The graduates who, after graduation, die, become incarcerated, are called to active military duty, are international students that leave the United States or do not have a visa allowing employment in the United States, or are continuing their education in an accredited or bureau-approved postsecondary institution.

⁹ Graduates Employed in the Field

Graduates who beginning within six months after a student completes the applicable educational program are gainfully employed, whose employment has been reported, and for whom the institution has documented verification of employment. For occupations for which the state requires passing an examination, the six-month period begins after the announcement of the examination results for the first examination available after a student completes an applicable educational program.

¹⁰ Placement Rate Employed in the Field

Calculated by dividing the number of graduates gainfully employed in the field by the number of graduates available for employment.

¹¹ Salary

As reported by the graduate or graduate's employer.

¹²No Salary Information Reported

The number of graduates for whom, after making reasonable attempts, the school was not able to obtain salary information.

¹³Number of Graduates Taking Exam

The number of graduates who took the first available exam in the reported calendar year - not applicable for GA.

¹⁴ First Available Exam Date

The date for the first available exam after a student completed a program - not applicable for GA.

¹⁵ Passage Rate

The rate calculated by dividing the number of graduates who passed the exam by the number of graduates who took the reported licensing exam - not applicable for GA.

¹⁶ Number Who Passed First Available Exam

The number of graduates who took and passed the first available licensing exam after completing the program - not applicable for GA.



Student's Right to Cancel

- Cancellation occurs when the student provides a written notice of cancellation at the address of attendance stated on the enrollment agreement. This can be done by email or by hand delivery. The written notice of cancellation, if sent by mail, is effective when deposited in the mail properly addressed with proper postage.
- 2 The written notice of cancellation need not take any particular form and, however expressed, it is effective if it shows that the student no longer wishes to be bound by the Enrollment Agreement.
- 3. You have the right to cancel your course of instruction, without any penalty or obligation, through attendance at the first-class session (the Course Start Date on p. 1 of Enrollment Agreement) or seven days after enrollment (the execution date of EnrollmentAgreement), whichever comes later.
- 4. If the Enrollment Agreement is canceled, the school will refund any money he/she paid, less the registration and course materials received by the student within 30 days after the notice of cancellation is received.

Student's Initials _____ Date ____ Initial only after you have had sufficient time to read and understand the information.



San Francisco School Performance Fact Sheet (2018-2019)

Visual Design Remote (32 Hours)

Cost of Educational Program

Total charges for the program for students completing on-time in year of 2018: \$2,800 Total charges for the program for students completing on-time in year of 2019: \$2,800 Total charges may be higher for students that do not complete on-time.

Student's Initials	Date	Initial only after you have had sufficient time
		to read and understand the information.

Federal Aid

Students at General Assembly are not eligible for federal student loans. The U.S. Department of Education has determined that this institution does not meet the criteria that would allow its students to participate in federal aid programs.

Student's Initials_____Date____Initial only after you have had sufficient time to read and understand the information.

On-time Completion Rates (Graduation rates)

(includes data for the two calendar years prior to reporting)

Calendar Year	Number of Students Who Began the Program ¹	Students Available for Graduation ²	Number of On-time Graduates ³	On-time Completion Rate ⁴
2018	38	38	36	95%
2019	30	30	28	93%

Student's Initials _____ Date ____ Initial only after you have had sufficient time to read and understand the information.

Job Placement Rates

(includes data for the two calendar years prior to reporting)

Calendar Year	Number of Students Who Began the Program ¹	Number of On-Time Graduates ³	Graduates Available for Employment ⁷	Graduates Employed in the Field ⁹	Placement Rate % Employed in the Field ¹⁰
2018	-	-	-	-	-
2019	-	-	-	-	-



You may obtain from the institution a list of the employment positions determined to be in the field for which a student received education and training by contacting the Admissions team.

Gainful employment categories

(includes data for the two calendar years prior to reporting)

Part Time vs. Full Time Employment

Calendar Year	Graduates Employed in the field 20 to 29 hours per week	Graduates Employed in the field at least 30 hours per week	Total Graduates Employed in the Field
2018	-	-	-
2019	-	-	-

Not applicable. This program does not lead to employment. Single

Position vs. Concurrent Aggregated Positions

Calendar Year	Graduates Employed in field in a single position	Graduates Employed in the field in concurrent aggregated positions	Total Graduates Employed in the Field
2018	-	-	-
2019	-	-	-

Not applicable. This program does not lead to employment. Self-

Employed/Freelance Positions

Calendar Year	Graduates Employed who are self-employed or working freelance	Total Graduates Employed in the Field
2018	-	-
2019	-	-

Calendar	Graduates Employed who are employed by this institution, an employer owned by the institution, or an employer who shares ownership with the institution	Total Graduates Year Employed in the Field
2018	-	-
2019	-	



Institutional Employment

Not applicable. This program does not lead to employment.

Student's Initials _____ Date ____ Initial only after you have had sufficient time to read and understand the information.

License Examination Passage Rates

(includes data for the two calendar years prior to reporting)

Calendar Year	First Available Exam Date ¹⁴	No of Graduates in Calendar Year	No. of Graduates Taking Exam ¹³	No. who Passed First Available Exam ¹⁶	No. who Failed First Available Exam	Passage Rate ¹⁵
2018	-	-	-	-	-	-
2019	-	-	-	-	-	-

Not applicable. This course does not have any licensure examinations as part of its educational goals.

Student's Initials	Date	Initial only after you have had sufficient time
		to read and understand the information.

Salary and Wage Information

Calendar	Graduates Available for Employment ⁷	Graduates Employed in the Field ⁹	Annual Salary Reported by Year Graduates Employed in the Field ¹¹
2018	-	-	-
2019	-	-	-

Not applicable. This program does not lead to employment.

Student's Initials_____Date____Initial only after you have had sufficient time to read and understand the information.

A list of sources used to substantiate salary disclosures is available from the school by contacting the Admissions team.



This fact sheet is filed with the Bureau for Private Postsecondary Education. Regardless of any information you may have relating to completion rates, placement rates, starting salaries, or license exam passage rates, this fact sheet contains the information as calculated pursuant to state law.

Any questions a student may have regarding this fact sheet that have not been satisfactorily answered by the institution may be directed to the Bureau for Private Postsecondary Education at 2535 Capitol Oaks Drive, Suite 400, Sacramento, CA 95833, www.bppe.ca.gov, toll- free telephone number (888) 370-7589 or by fax (916) 263-1897.

I have read and understand this School Performance Fact Sheet. The School Performance Fact Sheet was reviewed and discussed with a school official prior to signing an enrollment agreement.

Printed Name of Student				
Signature of Student	Date			
Signature and Title of School Official	Date			

Definitions

¹Number of Students Who Began the Program

The number of students who began a program who were scheduled to complete the pro- gram within 100% of the published program length within the reporting calendar year and excludes all students who canceled during the cancellation period.

² Students Available for Graduation

The number of students who began the program minus the number of students who have died, been incarcerated, or been called to active military duty.

³ Number of On-Time Graduates

The number of students who completed the program within 100% of the published program length within the reporting calendar year.

⁴ On-Time Completion Rate

The number of on-time graduates divided by the number of students available for graduation.

⁵150% Graduates

The number of students who completed the program within 150% of the program length (includes on-time graduates)—not applicable for GA.



⁶150% Completion Rate

The number of students who completed the program in the reported calendar year within 150% of the published program length, including on-time graduates, divided by the number of students available for graduation - not applicable for GA.

⁷ Graduates Available for Employment

The number of graduates minus the number of graduates unavailable for employment.

⁸ Graduates Unavailable for Employment

The graduates who, after graduation, die, become incarcerated, are called to active military duty, are international students that leave the United States or do not have a visa allowing employment in the United States, or are continuing their education in an accredited or bureau-approved postsecondary institution.

⁹ Graduates Employed in the Field

Graduates who beginning within six months after a student completes the applicable educational program are gainfully employed, whose employment has been reported, and for whom the institution has documented verification of employment. For occupations for which the state requires passing an examination, the six-month period begins after the announcement of the examination results for the first examination available after a student completes an applicable educational program.

¹⁰ Placement Rate Employed in the Field

Calculated by dividing the number of graduates gainfully employed in the field by the number of graduates available for employment.

¹¹ Salary

As reported by the graduate or graduate's employer.

¹²No Salary Information Reported

The number of graduates for whom, after making reasonable attempts, the school was not able to obtain salary information.

¹³Number of Graduates Taking Exam

The number of graduates who took the first available exam in the reported calendar year - not applicable for GA.

¹⁴ First Available Exam Date

The date for the first available exam after a student completed a program - not applicable for GA.

¹⁵ Passage Rate

The rate calculated by dividing the number of graduates who passed the exam by the number of graduates who took the reported licensing exam - not applicable for GA.

¹⁶ Number Who Passed First Available Exam

The number of graduates who took and passed the first available licensing exam after completing the program - not applicable for GA.



Student's Right to Cancel

- Cancellation occurs when the student provides a written notice of cancellation at the address of attendance stated on the enrollment agreement. This can be done by email or by hand delivery. The written notice of cancellation, if sent by mail, is effective when deposited in the mail properly addressed with proper postage.
- 2 The written notice of cancellation need not take any particular form and, however expressed, it is effective if it shows that the student no longer wishes to be bound by the Enrollment Agreement.
- 3. You have the right to cancel your course of instruction, without any penalty or obligation, through attendance at the first-class session (the Course Start Date on p. 1 of Enrollment Agreement) or seven days after enrollment (the execution date of EnrollmentAgreement), whichever comes later.
- 4. If the Enrollment Agreement is canceled, the school will refund any money he/she paid, less the registration and course materials received by the student within 30 days after the notice of cancellation is received.

Student's Initials _____ Date ____ Initial only after you have had sufficient time to read and understand the information.



San Francisco School Performance Fact Sheet (2018-2019)

Cybersecurity for Developers Remote (40 Hours)

Cost of Educational Program

Total charges for the program for students completing on-time in year of 2018: \$3,950 Total charges for the program for students completing on-time in year of 2019: \$3,950 Total charges may be higher for students that do not complete on-time.

Student's Initials	Date	Initial only after you have had sufficient time
		to read and understand the information.

Federal Aid

Students at General Assembly are not eligible for federal student loans. The U.S. Department of Education has determined that this institution does not meet the criteria that would allow its students to participate in federal aid programs.

Student's Initials _____ Date ____ Initial only after you have had sufficient time to read and understand the information.

On-time Completion Rates (Graduation rates)

(includes data for the two calendar years prior to reporting)

Calendar Year	Number of Students Who Began the Program ¹	Students Available for Graduation ²	Number of On-time Graduates ³	On-time Completion Rate ⁴
2018	0	0	0	0%
2019	0	0	0	0%

Student's Initials _____ Date ____ Initial only after you have had sufficient time to read and understand the information.

Job Placement Rates

(includes data for the two calendar years prior to reporting)

Calendar Year	Number of Students Who Began the Program ¹	Number of On-Time Graduates ³	Graduates Available for Employment ⁷	Graduates Employed in the Field ⁹	Placement Rate % Employed in the Field
2018	-	-	-	-	-
2019	-	-	-	-	-



You may obtain from the institution a list of the employment positions determined to be in the field for which a student received education and training by contacting the Admissions team.

Gainful employment categories

(includes data for the two calendar years prior to reporting)

Part Time vs. Full Time Employment

Calendar Year	Graduates Employed in the field 20 to 29 hours per week	Graduates Employed in the field at least 30 hours per week	Total Graduates Employed in the Field
2018	-	-	-
2019	-		-

Not applicable. This program does not lead to employment. Single

Position vs. Concurrent Aggregated Positions

Calendar Year	Graduates Employed in field in a single position	Graduates Employed in the field in concurrent aggregated positions	Total Graduates Employed in the Field
2018	-	-	-
2019	-	-	-

Not applicable. This program does not lead to employment. Self-

Employed/Freelance Positions

Calendar Year	Graduates Employed who are self-employed or working freelance	Total Graduates Employed in the Field
2018	-	-
2019	-	-

Calendar	Graduates Employed who are employed by this institution, an employer owned by the institution, or an employer who shares ownership with the institution	Total Graduates Year Employed in the Field
2018	-	-
2019	-	



Institutional Employment

Not applicable. This program does not lead to employment.

Student's Initials _____ Date ____ Initial only after you have had sufficient time to read and understand the information.

License Examination Passage Rates

(includes data for the two calendar years prior to reporting)

Calendar Year	First Available Exam Date ¹⁴	No of Graduates in Calendar Year	No. of Graduates Taking Exam ¹³	No. who Passed First Available Exam ¹⁶	No. who Failed First Available Exam	Passage Rate ¹⁵
2018	-	-	-	-	-	-
2019	-	-	-	-	-	-

Not applicable. This course does not have any licensure examinations as part of its educational goals.

Student's Initials	Date	Initial only after you have had sufficient time
		to read and understand the information.

Salary and Wage Information

Calendar	Graduates Available for Employment ⁷	Graduates Employed in the Field ⁹	Annual Salary Reported by Year Graduates Employed in the Field ¹¹
2018	-	-	-
2019	-	-	-

Not applicable. This program does not lead to employment.

Student's Initials_____Date____Initial only after you have had sufficient time to read and understand the information.

A list of sources used to substantiate salary disclosures is available from the school by contacting the Admissions team.



This fact sheet is filed with the Bureau for Private Postsecondary Education. Regardless of any information you may have relating to completion rates, placement rates, starting salaries, or license exam passage rates, this fact sheet contains the information as calculated pursuant to state law.

Any questions a student may have regarding this fact sheet that have not been satisfactorily answered by the institution may be directed to the Bureau for Private Postsecondary Education at 2535 Capitol Oaks Drive, Suite 400, Sacramento, CA 95833, www.bppe.ca.gov, toll- free telephone number (888) 370-7589 or by fax (916) 263-1897.

I have read and understand this School Performance Fact Sheet. The School Performance Fact Sheet was reviewed and discussed with a school official prior to signing an enrollment agreement.

Printed Name of Student		
Signature of Student	Date	
Signature and Title of School Official	Date	

Definitions

¹Number of Students Who Began the Program

The number of students who began a program who were scheduled to complete the pro- gram within 100% of the published program length within the reporting calendar year and excludes all students who canceled during the cancellation period.

² Students Available for Graduation

The number of students who began the program minus the number of students who have died, been incarcerated, or been called to active military duty.

³ Number of On-Time Graduates

The number of students who completed the program within 100% of the published program length within the reporting calendar year.

⁴ On-Time Completion Rate

The number of on-time graduates divided by the number of students available for graduation.

⁵150% Graduates

The number of students who completed the program within 150% of the program length (includes on-time graduates)—not applicable for GA.



⁶150% Completion Rate

The number of students who completed the program in the reported calendar year within 150% of the published program length, including on-time graduates, divided by the number of students available for graduation - not applicable for GA.

⁷ Graduates Available for Employment

The number of graduates minus the number of graduates unavailable for employment.

⁸ Graduates Unavailable for Employment

The graduates who, after graduation, die, become incarcerated, are called to active military duty, are international students that leave the United States or do not have a visa allowing employment in the United States, or are continuing their education in an accredited or bureau-approved postsecondary institution.

⁹ Graduates Employed in the Field

Graduates who beginning within six months after a student completes the applicable educational program are gainfully employed, whose employment has been reported, and for whom the institution has documented verification of employment. For occupations for which the state requires passing an examination, the six-month period begins after the announcement of the examination results for the first examination available after a student completes an applicable educational program.

¹⁰ Placement Rate Employed in the Field

Calculated by dividing the number of graduates gainfully employed in the field by the number of graduates available for employment.

¹¹ Salary

As reported by the graduate or graduate's employer.

¹²No Salary Information Reported

The number of graduates for whom, after making reasonable attempts, the school was not able to obtain salary information.

¹³Number of Graduates Taking Exam

The number of graduates who took the first available exam in the reported calendar year - not applicable for GA.

¹⁴ First Available Exam Date

The date for the first available exam after a student completed a program - not applicable for GA.

¹⁵ Passage Rate

The rate calculated by dividing the number of graduates who passed the exam by the number of graduates who took the reported licensing exam - not applicable for GA.

¹⁶ Number Who Passed First Available Exam

The number of graduates who took and passed the first available licensing exam after completing the program - not applicable for GA.



Student's Right to Cancel

- Cancellation occurs when the student provides a written notice of cancellation at the address of attendance stated on the enrollment agreement. This can be done by email or by hand delivery. The written notice of cancellation, if sent by mail, is effective when deposited in the mail properly addressed with proper postage.
- 2 The written notice of cancellation need not take any particular form and, however expressed, it is effective if it shows that the student no longer wishes to be bound by the Enrollment Agreement.
- 3. You have the right to cancel your course of instruction, without any penalty or obligation, through attendance at the first-class session (the Course Start Date on p. 1 of Enrollment Agreement) or seven days after enrollment (the execution date of EnrollmentAgreement), whichever comes later.
- 4. If the Enrollment Agreement is canceled, the school will refund any money he/she paid, less the registration and course materials received by the student within 30 days after the notice of cancellation is received.

Student's Initials _____ Date ____ Initial only after you have had sufficient time to read and understand the information.



San Francisco School Performance Fact Sheet (2018-2019)

Python Programming Remote (40 Hours)

Cost of Educational Program

Total charges for the program for students completing on-time in year of 2018: \$3,950 Total charges for the program for students completing on-time in year of 2019: \$3,950 Total charges may be higher for students that do not complete on-time.

Student's Initials	Date	Initial only after you have had sufficient time
		to read and understand the information.

Federal Aid

Students at General Assembly are not eligible for federal student loans. The U.S. Department of Education has determined that this institution does not meet the criteria that would allow its students to participate in federal aid programs.

Student's Initials _____ Date ____ Initial only after you have had sufficient time to read and understand the information.

On-time Completion Rates (Graduation rates)

(includes data for the two calendar years prior to reporting)

	ndar (ear	Number of Students Who Began the Program ¹	Students Available for Graduation ²	Number of On-time Graduates ³	On-time Completion Rate ⁴
20)18	6	6	6	100%
20)19	46	46	44	96%

Student's Initials _____ Date ____ Initial only after you have had sufficient time to read and understand the information.

Job Placement Rates

(includes data for the two calendar years prior to reporting)

Calendar Year	Number of Students Who Began the Program ¹	Number of On-Time Graduates ³	Graduates Available for Employment ⁷	Graduates Employed in the Field ⁹	Placement Rate % Employed in the Field ¹⁰
2018	-	-	-	-	-
2019	-	-	-	-	-



You may obtain from the institution a list of the employment positions determined to be in the field for which a student received education and training by contacting the Admissions team.

Gainful employment categories

(includes data for the two calendar years prior to reporting)

Part Time vs. Full Time Employment

Calendar Year	Graduates Employed in the field 20 to 29 hours per week	Graduates Employed in the field at least 30 hours per week	Total Graduates Employed in the Field
2018	-	-	-
2019	-		-

Not applicable. This program does not lead to employment. Single

Position vs. Concurrent Aggregated Positions

Calendar Year	Graduates Employed in field in a single position	Graduates Employed in the field in concurrent aggregated positions	Total Graduates Employed in the Field
2018	-	-	-
2019	-	-	-

Not applicable. This program does not lead to employment. Self-

Employed/Freelance Positions

Calendar Year	Graduates Employed who are self-employed or working freelance	Total Graduates Employed in the Field
2018	-	-
2019	-	-

Calendar	Graduates Employed who are employed by this institution, an employer owned by the institution, or an employer who shares ownership with the institution	Total Graduates Year Employed in the Field
2018	-	-
2019	-	



Institutional Employment

Not applicable. This program does not lead to employment.

Student's Initials _____ Date ____ Initial only after you have had sufficient time to read and understand the information.

License Examination Passage Rates

(includes data for the two calendar years prior to reporting)

Calendar Year	First Available Exam Date ¹⁴	No of Graduates in Calendar Year	No. of Graduates Taking Exam ¹³	No. who Passed First Available Exam ¹⁶	No. who Failed First Available Exam	Passage Rate ¹⁵
2018	-	-	-	-	-	-
2019	-	-	-	-	-	-

Not applicable. This course does not have any licensure examinations as part of its educational goals.

Student's Initials	Date	Initial only after you have had sufficient time
		to read and understand the information.

Salary and Wage Information

Calendar	Graduates Available for Employment ⁷	Graduates Employed in the Field ⁹	Annual Salary Reported by Year Graduates Employed in the Field ¹¹
2018	-	-	-
2019	-	-	-

Not applicable. This program does not lead to employment.

Student's Initials_____Date____Initial only after you have had sufficient time to read and understand the information.

A list of sources used to substantiate salary disclosures is available from the school by contacting the Admissions team.



This fact sheet is filed with the Bureau for Private Postsecondary Education. Regardless of any information you may have relating to completion rates, placement rates, starting salaries, or license exam passage rates, this fact sheet contains the information as calculated pursuant to state law.

Any questions a student may have regarding this fact sheet that have not been satisfactorily answered by the institution may be directed to the Bureau for Private Postsecondary Education at 2535 Capitol Oaks Drive, Suite 400, Sacramento, CA 95833, www.bppe.ca.gov, toll- free telephone number (888) 370-7589 or by fax (916) 263-1897.

I have read and understand this School Performance Fact Sheet. The School Performance Fact Sheet was reviewed and discussed with a school official prior to signing an enrollment agreement.

Printed Name of Student					
Signature of Student	Date				
Signature and Title of School Official	Date				

Definitions

¹Number of Students Who Began the Program

The number of students who began a program who were scheduled to complete the pro- gram within 100% of the published program length within the reporting calendar year and excludes all students who canceled during the cancellation period.

² Students Available for Graduation

The number of students who began the program minus the number of students who have died, been incarcerated, or been called to active military duty.

³ Number of On-Time Graduates

The number of students who completed the program within 100% of the published program length within the reporting calendar year.

⁴ On-Time Completion Rate

The number of on-time graduates divided by the number of students available for graduation.

⁵150% Graduates

The number of students who completed the program within 150% of the program length (includes on-time graduates)—not applicable for GA.



⁶150% Completion Rate

The number of students who completed the program in the reported calendar year within 150% of the published program length, including on-time graduates, divided by the number of students available for graduation - not applicable for GA.

⁷ Graduates Available for Employment

The number of graduates minus the number of graduates unavailable for employment.

⁸ Graduates Unavailable for Employment

The graduates who, after graduation, die, become incarcerated, are called to active military duty, are international students that leave the United States or do not have a visa allowing employment in the United States, or are continuing their education in an accredited or bureau-approved postsecondary institution.

⁹ Graduates Employed in the Field

Graduates who beginning within six months after a student completes the applicable educational program are gainfully employed, whose employment has been reported, and for whom the institution has documented verification of employment. For occupations for which the state requires passing an examination, the six-month period begins after the announcement of the examination results for the first examination available after a student completes an applicable educational program.

¹⁰ Placement Rate Employed in the Field

Calculated by dividing the number of graduates gainfully employed in the field by the number of graduates available for employment.

¹¹ Salary

As reported by the graduate or graduate's employer.

¹²No Salary Information Reported

The number of graduates for whom, after making reasonable attempts, the school was not able to obtain salary information.

¹³Number of Graduates Taking Exam

The number of graduates who took the first available exam in the reported calendar year - not applicable for GA.

¹⁴ First Available Exam Date

The date for the first available exam after a student completed a program - not applicable for GA.

¹⁵ Passage Rate

The rate calculated by dividing the number of graduates who passed the exam by the number of graduates who took the reported licensing exam - not applicable for GA.

¹⁶ Number Who Passed First Available Exam

The number of graduates who took and passed the first available licensing exam after completing the program - not applicable for GA.



Student's Right to Cancel

- Cancellation occurs when the student provides a written notice of cancellation at the address of attendance stated on the enrollment agreement. This can be done by email or by hand delivery. The written notice of cancellation, if sent by mail, is effective when deposited in the mail properly addressed with proper postage.
- 2 The written notice of cancellation need not take any particular form and, however expressed, it is effective if it shows that the student no longer wishes to be bound by the Enrollment Agreement.
- 3. You have the right to cancel your course of instruction, without any penalty or obligation, through attendance at the first-class session (the Course Start Date on p. 1 of Enrollment Agreement) or seven days after enrollment (the execution date of EnrollmentAgreement), whichever comes later.
- 4. If the Enrollment Agreement is canceled, the school will refund any money he/she paid, less the registration and course materials received by the student within 30 days after the notice of cancellation is received.

Student's Initials _____ Date ____ Initial only after you have had sufficient time to read and understand the information.



San Francisco School Performance Fact Sheet (2018-2019)

React Development Remote (40 Hours)

Cost of Educational Program

Total charges for the program for students completing on-time in year of 2018: \$3,950 Total charges for the program for students completing on-time in year of 2019: \$3,950 Total charges may be higher for students that do not complete on-time.

Student's Initials	Date	Initial only after you have had sufficient time
		to read and understand the information.

Federal Aid

Students at General Assembly are not eligible for federal student loans. The U.S. Department of Education has determined that this institution does not meet the criteria that would allow its students to participate in federal aid programs.

Student's Initials_____Date____Initial only after you have had sufficient time to read and understand the information.

On-time Completion Rates (Graduation rates)

(includes data for the two calendar years prior to reporting)

Calendar Year	Number of Students Who Began the Program ¹	Students Available for Graduation ²	Number of On-time Graduates ³	On-time Completion Rate ⁴
2018	0	0	0	0%
2019	0	0	0	0%

Student's Initials _____ Date ____ Initial only after you have had sufficient time to read and understand the information.

Job Placement Rates

(includes data for the two calendar years prior to reporting)

Calendar Year	Number of Students Who Began the Program ¹	Number of On-Time Graduates ³	Graduates Available for Employment ⁷	Graduates Employed in the Field ⁹	Placement Rate % Employed in the Field ¹⁰
2018	-	-	-	-	-
2019	-	-	-	-	-



You may obtain from the institution a list of the employment positions determined to be in the field for which a student received education and training by contacting the Admissions team.

Gainful employment categories

(includes data for the two calendar years prior to reporting)

Part Time vs. Full Time Employment

Calendar Year	Graduates Employed in the field 20 to 29 hours per week	Graduates Employed in the field at least 30 hours per week	Total Graduates Employed in the Field
2018	-	-	-
2019	-		-

Not applicable. This program does not lead to employment. Single

Position vs. Concurrent Aggregated Positions

Calendar Year	Graduates Employed in field in a single position	Graduates Employed in the field in concurrent aggregated positions	Total Graduates Employed in the Field
2018	-	-	-
2019	-	-	-

Not applicable. This program does not lead to employment. Self-

Employed/Freelance Positions

Calendar Year	Graduates Employed who are self-employed or working freelance	Total Graduates Employed in the Field
2018	-	-
2019	-	-

Calendar	Graduates Employed who are employed by this institution, an employer owned by the institution, or an employer who shares ownership with the institution	Total Graduates Year Employed in the Field
2018	-	-
2019	-	



Institutional Employment

Not applicable. This program does not lead to employment.

Student's Initials _____ Date ____ Initial only after you have had sufficient time to read and understand the information.

License Examination Passage Rates

(includes data for the two calendar years prior to reporting)

Calendar Year	First Available Exam Date ¹⁴	No of Graduates in Calendar Year	No. of Graduates Taking Exam ¹³	No. who Passed First Available Exam ¹⁶	No. who Failed First Available Exam	Passage Rate ¹⁵
2018	-	-	-	-	-	-
2019	-	-	-	-	-	-

Not applicable. This course does not have any licensure examinations as part of its educational goals.

Student's Initials	Date	Initial only after you have had sufficient time
		to read and understand the information.

Salary and Wage Information

Calendar	Graduates Available for Employment ⁷	Graduates Employed in the Field ⁹	Annual Salary Reported by Year Graduates Employed in the Field ¹¹
2018	-	-	-
2019	-	-	-

Not applicable. This program does not lead to employment.

Student's Initials_____Date____Initial only after you have had sufficient time to read and understand the information.

A list of sources used to substantiate salary disclosures is available from the school by contacting the Admissions team.



This fact sheet is filed with the Bureau for Private Postsecondary Education. Regardless of any information you may have relating to completion rates, placement rates, starting salaries, or license exam passage rates, this fact sheet contains the information as calculated pursuant to state law.

Any questions a student may have regarding this fact sheet that have not been satisfactorily answered by the institution may be directed to the Bureau for Private Postsecondary Education at 2535 Capitol Oaks Drive, Suite 400, Sacramento, CA 95833, www.bppe.ca.gov, toll- free telephone number (888) 370-7589 or by fax (916) 263-1897.

I have read and understand this School Performance Fact Sheet. The School Performance Fact Sheet was reviewed and discussed with a school official prior to signing an enrollment agreement.

Printed Name of Student				
Signature of Student	Date			
Signature and Title of School Official	Date			

Definitions

¹Number of Students Who Began the Program

The number of students who began a program who were scheduled to complete the pro- gram within 100% of the published program length within the reporting calendar year and excludes all students who canceled during the cancellation period.

² Students Available for Graduation

The number of students who began the program minus the number of students who have died, been incarcerated, or been called to active military duty.

³ Number of On-Time Graduates

The number of students who completed the program within 100% of the published program length within the reporting calendar year.

⁴ On-Time Completion Rate

The number of on-time graduates divided by the number of students available for graduation.

⁵150% Graduates

The number of students who completed the program within 150% of the program length (includes on-time graduates)—not applicable for GA.



⁶150% Completion Rate

The number of students who completed the program in the reported calendar year within 150% of the published program length, including on-time graduates, divided by the number of students available for graduation - not applicable for GA.

⁷ Graduates Available for Employment

The number of graduates minus the number of graduates unavailable for employment.

⁸ Graduates Unavailable for Employment

The graduates who, after graduation, die, become incarcerated, are called to active military duty, are international students that leave the United States or do not have a visa allowing employment in the United States, or are continuing their education in an accredited or bureau-approved postsecondary institution.

⁹ Graduates Employed in the Field

Graduates who beginning within six months after a student completes the applicable educational program are gainfully employed, whose employment has been reported, and for whom the institution has documented verification of employment. For occupations for which the state requires passing an examination, the six-month period begins after the announcement of the examination results for the first examination available after a student completes an applicable educational program.

¹⁰ Placement Rate Employed in the Field

Calculated by dividing the number of graduates gainfully employed in the field by the number of graduates available for employment.

¹¹ Salary

As reported by the graduate or graduate's employer.

¹²No Salary Information Reported

The number of graduates for whom, after making reasonable attempts, the school was not able to obtain salary information.

¹³Number of Graduates Taking Exam

The number of graduates who took the first available exam in the reported calendar year - not applicable for GA.

¹⁴ First Available Exam Date

The date for the first available exam after a student completed a program - not applicable for GA.

¹⁵ Passage Rate

The rate calculated by dividing the number of graduates who passed the exam by the number of graduates who took the reported licensing exam - not applicable for GA.

¹⁶ Number Who Passed First Available Exam

The number of graduates who took and passed the first available licensing exam after completing the program - not applicable for GA.



Student's Right to Cancel

- Cancellation occurs when the student provides a written notice of cancellation at the address of attendance stated on the enrollment agreement. This can be done by email or by hand delivery. The written notice of cancellation, if sent by mail, is effective when deposited in the mail properly addressed with proper postage.
- 2 The written notice of cancellation need not take any particular form and, however expressed, it is effective if it shows that the student no longer wishes to be bound by the Enrollment Agreement.
- 3. You have the right to cancel your course of instruction, without any penalty or obligation, through attendance at the first-class session (the Course Start Date on p. 1 of Enrollment Agreement) or seven days after enrollment (the execution date of EnrollmentAgreement), whichever comes later.
- 4. If the Enrollment Agreement is canceled, the school will refund any money he/she paid, less the registration and course materials received by the student within 30 days after the notice of cancellation is received.

Student's Initials _____ Date ____ Initial only after you have had sufficient time to read and understand the information.

2018-2019 Los Angeles School Performance Fact Sheets

GENERAL ASSEMBLY



Los Angeles School Performance Fact Sheet (2018-2019)

User Experience Design Immersive (400 Hours)

Cost of Educational Program

Total charges for the program for students completing on-time in year of 2018: \$14,950 Total charges for the program for students completing on-time in year of 2019: \$14,950 Total charges may be higher for students that do not complete on-time.

Student's Initials	Date	Initial only after you have had sufficient time
		to read and understand the information.

Federal Aid

Students at General Assembly are not eligible for federal student loans. The U.S. Department of Education has determined that this institution does not meet the criteria that would allow its students to participate in federal aid programs.

Student's Initials_____Date____Initial only after you have had sufficient time to read and understand the information.

On-time Completion Rates (Graduation rates)

(includes data for the two calendar years prior to reporting)

Calendar Year	Number of Students Who Began the Program ¹	Students Available for Graduation ²	Number of On-time Graduates ³	On-time Completion Rate ⁴
2018	101	101	95	94%
2019	149	149	132	89%

Student's Initials _____ Date ____ Initial only after you have had sufficient time to read and understand the information.

Job Placement Rates

(includes data for the two calendar years prior to reporting)

Calendar Year	Number of Students Who Began the Program ¹	Number of On-Time Graduates ³	Graduates Available for Employment ⁷	Graduates Employed in the Field ⁹	Placement Rate % Employed in the Field ¹⁰
2018	101	95	93	61	65.59%
2019	149	132	127	84	66.14%



You may obtain from the institution a list of the employment positions determined to be in the field for which a student received education and training by contacting the Admissions team.

Gainful employment categories

(includes data for the two calendar years prior to reporting)

Part Time vs. Full Time Employment

Calendar Year	Graduates Employed in the field 20 to 29 hours per week	Graduates Employed in the field at least 30 hours per week	Total Graduates Employed in the Field
2018	1	60	61
2019	2	82	84

Single Position vs. Concurrent Aggregated Positions

Calendar Year	Graduates Employed in field in a single position	Graduates Employed in the field in concurrent aggregated positions	Total Graduates Employed in the Field
2018	61	0	61
2019	78	6	84

Self-Employed/Freelance Positions

Calendar Year	Graduates Employed who are self-employed or working freelance	Total Graduates Employed in the Field
2018	1	61
2019	8	84

Institutional Employment

Calendar	Graduates Employed who are employed by this institution, an employer owned by the institution, or an employer who shares ownership with the institution	Total Graduates Year Employed in the Field
2018	0	61
2019	3	84



License Examination Passage Rates

(includes data for the two calendar years prior to reporting)

Calendar Year	First Available Exam Date ¹⁴	No of Graduates in Calendar Year	No. of Graduates Taking Exam ¹³	No. who Passed First Available Exam ¹⁶	No. who Failed First Available Exam	Passage Rate ¹⁵
2018	-	-	-	-	-	-
2019	-	-	-	-	-	-

Not applicable. This course does not have any licensure examinations as part of its educational goals.

Student's Initials _____ Date ____ Initial only after you have had sufficient time to read and understand the information.

Salary and Wage Information

Calendar Year	Graduates Available for Employment 7	Graduates Employed in the Field	Annual Salary Reported by Graduates Employed in the Field ¹¹		
			\$20,000- \$24,999	\$25,000- \$29,999	\$30,000- \$34,999
2018	93	61	0	0	0
2019	127	84	0	0	0
			\$35,000- \$39,999	\$40,000- \$44,999	\$45,000- \$49,999
2018	93	61	0	0	0
2019	127	84	1	1	0
			\$50,000- \$54,999	\$55,000- \$59,999	\$60,000- \$64,999
2018	93	61	0	0	0
2019	127	84	2	1	1
			\$65,000- \$69,999	\$70,000- \$74,999	\$75,000- \$79,999
2018	93	61	0	0	0
2019	127	84	4	5	1



Calendar Year	Graduates Available for Employment 7	Graduates Employed in the Field	Annual Salary Reported by Graduates Employed in the Field ¹¹		
			\$80,000- \$84,999	\$85,000- \$89,999	\$90,000- \$94,999
2018	93	61	0	0	0
2019	127	84	7	0	4
			\$95,000- \$99,999	\$100,000- \$104,999	\$105,000- \$109,999
2018	93	61	3	0	2
2019	127	84	0	2	2
			\$110,000- \$114,999	\$115,000- \$119,999	\$120,000- \$124,999
2018	93	61	1	0	0
2019	127	84	1	1	0
			\$125,000- \$129,999	\$130,000- \$134,999	\$135,000- \$139,999
2018	93	61	0	0	0
2019	127	84	0	0	0
			\$140,000- \$144,999	\$145,000- \$149,999	\$150,000- \$154,999
2018	93	61	0	0	0
2019	127	84	0	0	0
			\$155,000- \$159,999	\$160,000- \$164,999	\$165,000- \$169,999
2018	93	61	0	0	0
2019	127	84	0	0	0
			\$170,000- \$174,999	\$175,000- \$179,999	\$180,000- \$184,999
2018	93	61	0	0	0
2019	127	84	0	0	1
udent's Initia	lls	_Date		after you have ha nd understand th	



A list of sources used to substantiate salary disclosures is available from the school by contacting the Admissions team.

This fact sheet is filed with the Bureau for Private Postsecondary Education. Regardless of any information you may have relating to completion rates, placement rates, starting salaries, or license exam passage rates, this fact sheet contains the information as calculated pursuant to state law.

Any questions a student may have regarding this fact sheet that have not been satisfactorily answered by the institution may be directed to the Bureau for Private Postsecondary Education at 2535 Capitol Oaks Drive, Suite 400, Sacramento, CA 95833, www.bppe.ca.gov, toll- free telephone number (888) 370-7589 or by fax (916) 263-1897.

I have read and understand this School Performance Fact Sheet. The School Performance Fact Sheet was reviewed and discussed with a school official prior to signing an enrollment agreement.

Printed Name of Student		
Signature of Student	Date	
Signature and Title of School Official	Date	

Definitions

¹Number of Students Who Began the Program

The number of students who began a program who were scheduled to complete the program within 100% of the published program length within the reporting calendar year and excludes all students who canceled during the cancellation period.

² Students Available for Graduation

The number of students who began the program minus the number of students who have died, been incarcerated, or been called to active military duty.

³ Number of On-Time Graduates

The number of students who completed the program within 100% of the published program length within the reporting calendar year.



⁴ On-Time Completion Rate

The number of on-time graduates divided by the number of students available for graduation.

⁵150% Graduates

The number of students who completed the program within 150% of the program length (includes on-time graduates)—not applicable for GA.

⁶150% Completion Rate

The number of students who completed the program in the reported calendar year within 150% of the published program length, including on-time graduates, divided by the number of students available for graduation - not applicable for GA.

⁷ Graduates Available for Employment

The number of graduates minus the number of graduates unavailable for employment.

⁸ Graduates Unavailable for Employment

The graduates who, after graduation, die, become incarcerated, are called to active military duty, are international students that leave the United States or do not have a visa allowing employment in the United States, or are continuing their education in an accredited or bureau-approved postsecondary institution.

⁹ Graduates Employed in the Field

Graduates who beginning within six months after a student completes the applicable educational program are gainfully employed, whose employment has been reported, and for whom the institution has documented verification of employment. For occupations for which the state requires passing an examination, the six-month period begins after the announcement of the examination results for the first examination available after a student completes an applicable educational program.

¹⁰ Placement Rate Employed in the Field

Calculated by dividing the number of graduates gainfully employed in the field by the number of graduates available for employment.

¹¹ Salary

As reported by the graduate or graduate's employer.

¹² No Salary Information Reported

The number of graduates for whom, after making reasonable attempts, the school was not able to obtain salary information.

¹³Number of Graduates Taking Exam

The number of graduates who took the first available exam in the reported calendar year - not applicable for GA.



Revision Date: Jul 1, 2020 Page 7 of 8

¹⁴ First Available Exam Date

The date for the first available exam after a student completed a program - not applicable for GA.

¹⁵ Passage Rate

The rate calculated by dividing the number of graduates who passed the exam by the number of graduates who took the reported licensing exam - not applicable for GA.

¹⁶Number Who Passed First Available Exam

The number of graduates who took and passed the first available licensing exam after completing the program - not applicable for GA.



- Cancellation occurs when the student provides a written notice of cancellation at the address of attendance stated on the enrollment agreement. This can be done by email or by hand delivery. The written notice of cancellation, if sent by mail, is effective when deposited in the mail properly addressed with proper postage.
- 2 The written notice of cancellation need not take any particular form and, however expressed, it is effective if it shows that the student no longer wishes to be bound by the Enrollment Agreement.
- 3. You have the right to cancel your course of instruction, without any penalty or obligation, through attendance at the first-class session (the Course Start Date on p. 1 of Enrollment Agreement) or seven days after enrollment (the execution date of EnrollmentAgreement), whichever comes later.
- 4. If the Enrollment Agreement is canceled, the school will refund any money he/she paid, less the registration and course materials received by the student within 30 days after the notice of cancellation is received.



Los Angeles School Performance Fact Sheet (2018-2019)

Software Engineering Immersive (480 Hours)

Cost of Educational Program

Total charges for the program for students completing on-time in year of 2018: \$14,950 Total charges for the program for students completing on-time in year of 2019: \$14,950 Total charges may be higher for students that do not complete on-time.

Student's Initials	Date	Initial only after you have had sufficient time
		to read and understand the information.

Federal Aid

Students at General Assembly are not eligible for federal student loans. The U.S. Department of Education has determined that this institution does not meet the criteria that would allow its students to participate in federal aid programs.

Student's Initials_____Date____Initial only after you have had sufficient time to read and understand the information.

On-time Completion Rates (Graduation rates)

(includes data for the two calendar years prior to reporting)

Calendar Year	Number of Students Who Began the Program ¹	Students Available for Graduation ²	Number of On-time Graduates ³	On-time Completion Rate ⁴
2018	83	83	63	76%
2019	120	120	104	87%

Student's Initials _____ Date ____ Initial only after you have had sufficient time to read and understand the information.

Job Placement Rates

(includes data for the two calendar years prior to reporting)

Calendar Year	Number of Students Who Began the Program ¹	Number of On-Time Graduates ³	Graduates Available for Employment ⁷	Graduates Employed in the Field ⁹	Placement Rate % Employed in the Field ¹⁰
2018	83	63	60	44	73.33%
2019	120	104	100	59	59.00%



You may obtain from the institution a list of the employment positions determined to be in the field for which a student received education and training by contacting the Admissions team.

Gainful employment categories

(includes data for the two calendar years prior to reporting)

Part Time vs. Full Time Employment

Calendar Year	Graduates Employed in the field 20 to 29 hours per week	Graduates Employed in the field at least 30 hours per week	Total Graduates Employed in the Field
2018	0	44	44
2019	1	58	59

Single Position vs. Concurrent Aggregated Positions

Calendar Year	Graduates Employed in field in a single position	Graduates Employed in the field in concurrent aggregated positions	Total Graduates Employed in the Field
2018	44	0	44
2019	55	4	59

Self-Employed/Freelance Positions

Calendar Year	Graduates Employed who are self-employed or working freelance	Total Graduates Employed in the Field
2018	1	44
2019	4	59

Institutional Employment

Calendar	Graduates Employed who are employed by this institution, an employer owned by the institution, or an employer who shares ownership with the institution	Total Graduates Year Employed in the Field
2018	0	44
2019	1	59



License Examination Passage Rates

(includes data for the two calendar years prior to reporting)

Calendar Year	First Available Exam Date ¹⁴	No of Graduates in Calendar Year	No. of Graduates Taking Exam ¹³	No. who Passed First Available Exam ¹⁶	No. who Failed First Available Exam	Passage Rate ¹⁵
2018	-	-	-	-	-	-
2019	-	-	-	-	-	-

Not applicable. This course does not have any licensure examinations as part of its educational goals.

Student's Initials _____ Date ____ Initial only after you have had sufficient time to read and understand the information.

Salary and Wage Information

Calendar Year	Graduates Available for Employment 7	Graduates Employed in the Field	Annual Salary Reported by Graduates Employed in the Field ¹¹		
			\$20,000- \$24,999	\$25,000- \$29,999	\$30,000- \$34,999
2018	60	44	0	0	0
2019	100	59	0	0	0
			\$35,000- \$39,999	\$40,000- \$44,999	\$45,000- \$49,999
2018	60	44	0	0	0
2019	100	59	0	0	0
			\$50,000- \$54,999	\$55,000- \$59,999	\$60,000- \$64,999
2018	60	44	0	0	0
2019	100	59	2	2	1
			\$65,000- \$69,999	\$70,000- \$74,999	\$75,000- \$79,999
2018	60	44	0	0	0
2019	100	59	7	4	2



Calendar Year	Graduates Available for Employment 7	Graduates Employed in the Field	Annual Salary Reported by Graduates Employed in the Field ¹¹		
			\$80,000- \$84,999	\$85,000- \$89,999	\$90,000- \$94,999
2018	60	44	0	0	2
2019	100	59	2	0	0
			\$95,000- \$99,999	\$100,000- \$104,999	\$105,000- \$109,999
2018	60	44	1	1	0
2019	100	59	0	0	0
			\$110,000- \$114,999	\$115,000- \$119,999	\$120,000- \$124,999
2018	60	44	0	0	0
2019	100	59	0	0	0
			\$125,000- \$129,999	\$130,000- \$134,999	\$135,000- \$139,999
2018	60	44	0	0	0
2019	100	59	0	0	0
			\$140,000- \$144,999	\$145,000- \$149,999	\$150,000- \$154,999
2018	60	44	0	0	0
2019	100	59	0	0	1
			\$155,000- \$159,999	\$160,000- \$164,999	\$165,000- \$169,999
2018	60	44	0	0	0
2019	100	59	0	0	0
			\$170,000- \$174,999	\$175,000- \$179,999	\$180,000- \$184,999
2018	60	44	0	0	0
2019	100	59	0	0	0
ident's Initia	als	_Date		after you have ha nd understand th	



A list of sources used to substantiate salary disclosures is available from the school by contacting the Admissions team.

This fact sheet is filed with the Bureau for Private Postsecondary Education. Regardless of any information you may have relating to completion rates, placement rates, starting salaries, or license exam passage rates, this fact sheet contains the information as calculated pursuant to state law.

Any questions a student may have regarding this fact sheet that have not been satisfactorily answered by the institution may be directed to the Bureau for Private Postsecondary Education at 2535 Capitol Oaks Drive, Suite 400, Sacramento, CA 95833, www.bppe.ca.gov, toll- free telephone number (888) 370-7589 or by fax (916) 263-1897.

I have read and understand this School Performance Fact Sheet. The School Performance Fact Sheet was reviewed and discussed with a school official prior to signing an enrollment agreement.

Printed Name of Student		
Signature of Student	Date	
Signature and Title of School Official	Date	

Definitions

¹Number of Students Who Began the Program

The number of students who began a program who were scheduled to complete the program within 100% of the published program length within the reporting calendar year and excludes all students who canceled during the cancellation period.

² Students Available for Graduation

The number of students who began the program minus the number of students who have died, been incarcerated, or been called to active military duty.

³ Number of On-Time Graduates

The number of students who completed the program within 100% of the published program length within the reporting calendar year.



⁴ On-Time Completion Rate

The number of on-time graduates divided by the number of students available for graduation.

⁵150% Graduates

The number of students who completed the program within 150% of the program length (includes on-time graduates)—not applicable for GA.

⁶150% Completion Rate

The number of students who completed the program in the reported calendar year within 150% of the published program length, including on-time graduates, divided by the number of students available for graduation - not applicable for GA.

⁷ Graduates Available for Employment

The number of graduates minus the number of graduates unavailable for employment.

⁸ Graduates Unavailable for Employment

The graduates who, after graduation, die, become incarcerated, are called to active military duty, are international students that leave the United States or do not have a visa allowing employment in the United States, or are continuing their education in an accredited or bureau-approved postsecondary institution.

⁹ Graduates Employed in the Field

Graduates who beginning within six months after a student completes the applicable educational program are gainfully employed, whose employment has been reported, and for whom the institution has documented verification of employment. For occupations for which the state requires passing an examination, the six-month period begins after the announcement of the examination results for the first examination available after a student completes an applicable educational program.

¹⁰ Placement Rate Employed in the Field

Calculated by dividing the number of graduates gainfully employed in the field by the number of graduates available for employment.

¹¹ Salary

As reported by the graduate or graduate's employer.

¹² No Salary Information Reported

The number of graduates for whom, after making reasonable attempts, the school was not able to obtain salary information.

¹³Number of Graduates Taking Exam

The number of graduates who took the first available exam in the reported calendar year - not applicable for GA.



Revision Date: Jul 1, 2020 Page 7 of 8

¹⁴ First Available Exam Date

The date for the first available exam after a student completed a program - not applicable for GA.

¹⁵ Passage Rate

The rate calculated by dividing the number of graduates who passed the exam by the number of graduates who took the reported licensing exam - not applicable for GA.

¹⁶Number Who Passed First Available Exam

The number of graduates who took and passed the first available licensing exam after completing the program - not applicable for GA.



- Cancellation occurs when the student provides a written notice of cancellation at the address of attendance stated on the enrollment agreement. This can be done by email or by hand delivery. The written notice of cancellation, if sent by mail, is effective when deposited in the mail properly addressed with proper postage.
- 2 The written notice of cancellation need not take any particular form and, however expressed, it is effective if it shows that the student no longer wishes to be bound by the Enrollment Agreement.
- 3. You have the right to cancel your course of instruction, without any penalty or obligation, through attendance at the first-class session (the Course Start Date on p. 1 of Enrollment Agreement) or seven days after enrollment (the execution date of EnrollmentAgreement), whichever comes later.
- 4. If the Enrollment Agreement is canceled, the school will refund any money he/she paid, less the registration and course materials received by the student within 30 days after the notice of cancellation is received.



Los Angeles School Performance Fact Sheet (2018-2019)

Data Science Immersive (480 Hours)

Cost of Educational Program

Total charges for the program for students completing on-time in year of 2018: \$15,950 Total charges for the program for students completing on-time in year of 2019: \$15,950 Total charges may be higher for students that do not complete on-time.

Student's Initials	Date	Initial only after you have had sufficient time
		to read and understand the information.

Federal Aid

Students at General Assembly are not eligible for federal student loans. The U.S. Department of Education has determined that this institution does not meet the criteria that would allow its students to participate in federal aid programs.

Student's Initials _____ Date ____ Initial only after you have had sufficient time to read and understand the information.

On-time Completion Rates (Graduation rates)

(includes data for the two calendar years prior to reporting)

Calendar Year	Number of Students Who Began the Program ¹	Students Available for Graduation ²	Number of On-time Graduates ³	On-time Completion Rate ⁴
2018	38	38	35	92%
2019	49	49	36	73%

Student's Initials _____ Date ____ Initial only after you have had sufficient time to read and understand the information.

Job Placement Rates

(includes data for the two calendar years prior to reporting)

Calendar Year	Number of Students Who Began the Program ¹	Number of On-Time Graduates ³	Graduates Available for Employment ⁷	Graduates Employed in the Field ⁹	Placement Rate % Employed in the Field ¹⁰
2018	38	35	34	28	82.35%
2019	49	36	36	26	72.22%



You may obtain from the institution a list of the employment positions determined to be in the field for which a student received education and training by contacting the Admissions team.

Gainful employment categories

(includes data for the two calendar years prior to reporting)

Part Time vs. Full Time Employment

Calendar Year	Graduates Employed in the field 20 to 29 hours per week	Graduates Employed in the field at least 30 hours per week	Total Graduates Employed in the Field
2018	0	28	28
2019	1	25	26

Single Position vs. Concurrent Aggregated Positions

Calendar Year	Graduates Employed in field in a single position	Graduates Employed in the field in concurrent aggregated positions	Total Graduates Employed in the Field
2018	28	0	28
2019	26	0	26

Self-Employed/Freelance Positions

Calendar Year	Graduates Employed who are self-employed or working freelance	Total Graduates Employed in the Field
2018	0	28
2019	0	26

Institutional Employment

Calendar	Graduates Employed who are employed by this institution, an employer owned by the institution, or an employer who shares ownership with the institution	Total Graduates Year Employed in the Field
2018	0	28
2019	1	26



License Examination Passage Rates

(includes data for the two calendar years prior to reporting)

Calendar Year	First Available Exam Date ¹⁴	No of Graduates in Calendar Year	No. of Graduates Taking Exam ¹³	No. who Passed First Available Exam ¹⁶	No. who Failed First Available Exam	Passage Rate ¹⁵
2018	-	-	-	-	-	-
2019	-	-	-	-	-	-

Not applicable. This course does not have any licensure examinations as part of its educational goals.

Student's Initials _____ Date ____ Initial only after you have had sufficient time to read and understand the information.

Salary and Wage Information

Calendar Year	Graduates Available for Employment 7	Graduates Employed in the Field	Annual Salary Reported by Graduates Employed in the Field ¹¹		tes Employed
			\$20,000- \$24,999	\$25,000- \$29,999	\$30,000- \$34,999
2018	34	28	0	0	0
2019	36	26	0	0	0
			\$35,000- \$39,999	\$40,000- \$44,999	\$45,000- \$49,999
2018	34	28	0	0	0
2019	36	26	0	0	0
			\$50,000- \$54,999	\$55,000- \$59,999	\$60,000- \$64,999
2018	34	28	0	0	0
2019	36	26	0	0	5
			\$65,000- \$69,999	\$70,000- \$74,999	\$75,000- \$79,999
2018	34	28	0	0	0
2019	36	26	2	2	1



Calendar Year	Graduates Available for Employment 7	Graduates Employed in the Field	Annual Salary Reported by Graduates Employed in the Field ¹¹		
			\$80,000- \$84,999	\$85,000- \$89,999	\$90,000- \$94,999
2018	34	28	3	1	0
2019	36	26	0	1	0
			\$95,000- \$99,999	\$100,000- \$104,999	\$105,000- \$109,999
2018	34	28	1	0	1
2019	36	26	0	2	1
			\$110,000- \$114,999	\$115,000- \$119,999	\$120,000- \$124,999
2018	34	28	0	0	0
2019	36	26	0	0	0
			\$125,000- \$129,999	\$130,000- \$134,999	\$135,000- \$139,999
2018	34	28	0	0	0
2019	36	26	0	0	1
			\$140,000- \$144,999	\$145,000- \$149,999	\$150,000- \$154,999
2018	34	28	0	0	0
2019	36	26	0	0	0
			\$155,000- \$159,999	\$160,000- \$164,999	\$165,000- \$169,999
2018	34	28	0	0	0
2019	36	26	0	0	0
			\$170,000- \$174,999	\$175,000- \$179,999	\$180,000- \$184,999
2018	34	28	0	0	0
2019	36	26	0	0	0
udent's Initia	ls	_Date	Initial only	after you have ha	d sufficient ti



A list of sources used to substantiate salary disclosures is available from the school by contacting the Admissions team.

This fact sheet is filed with the Bureau for Private Postsecondary Education. Regardless of any information you may have relating to completion rates, placement rates, starting salaries, or license exam passage rates, this fact sheet contains the information as calculated pursuant to state law.

Any questions a student may have regarding this fact sheet that have not been satisfactorily answered by the institution may be directed to the Bureau for Private Postsecondary Education at 2535 Capitol Oaks Drive, Suite 400, Sacramento, CA 95833, www.bppe.ca.gov, toll- free telephone number (888) 370-7589 or by fax (916) 263-1897.

I have read and understand this School Performance Fact Sheet. The School Performance Fact Sheet was reviewed and discussed with a school official prior to signing an enrollment agreement.

Printed Name of Student		
Signature of Student	Date	
Signature and Title of School Official	Date	

Definitions

¹Number of Students Who Began the Program

The number of students who began a program who were scheduled to complete the program within 100% of the published program length within the reporting calendar year and excludes all students who canceled during the cancellation period.

² Students Available for Graduation

The number of students who began the program minus the number of students who have died, been incarcerated, or been called to active military duty.

³ Number of On-Time Graduates

The number of students who completed the program within 100% of the published program length within the reporting calendar year.



⁴ On-Time Completion Rate

The number of on-time graduates divided by the number of students available for graduation.

⁵150% Graduates

The number of students who completed the program within 150% of the program length (includes on-time graduates)—not applicable for GA.

⁶150% Completion Rate

The number of students who completed the program in the reported calendar year within 150% of the published program length, including on-time graduates, divided by the number of students available for graduation - not applicable for GA.

⁷ Graduates Available for Employment

The number of graduates minus the number of graduates unavailable for employment.

⁸ Graduates Unavailable for Employment

The graduates who, after graduation, die, become incarcerated, are called to active military duty, are international students that leave the United States or do not have a visa allowing employment in the United States, or are continuing their education in an accredited or bureau-approved postsecondary institution.

⁹ Graduates Employed in the Field

Graduates who beginning within six months after a student completes the applicable educational program are gainfully employed, whose employment has been reported, and for whom the institution has documented verification of employment. For occupations for which the state requires passing an examination, the six-month period begins after the announcement of the examination results for the first examination available after a student completes an applicable educational program.

¹⁰ Placement Rate Employed in the Field

Calculated by dividing the number of graduates gainfully employed in the field by the number of graduates available for employment.

¹¹ Salary

As reported by the graduate or graduate's employer.

¹² No Salary Information Reported

The number of graduates for whom, after making reasonable attempts, the school was not able to obtain salary information.

¹³Number of Graduates Taking Exam

The number of graduates who took the first available exam in the reported calendar year - not applicable for GA.



Revision Date: Jul 1, 2020 Page 7 of 8

¹⁴ First Available Exam Date

The date for the first available exam after a student completed a program - not applicable for GA.

¹⁵ Passage Rate

The rate calculated by dividing the number of graduates who passed the exam by the number of graduates who took the reported licensing exam - not applicable for GA.

¹⁶Number Who Passed First Available Exam

The number of graduates who took and passed the first available licensing exam after completing the program - not applicable for GA.



- Cancellation occurs when the student provides a written notice of cancellation at the address of attendance stated on the enrollment agreement. This can be done by email or by hand delivery. The written notice of cancellation, if sent by mail, is effective when deposited in the mail properly addressed with proper postage.
- 2 The written notice of cancellation need not take any particular form and, however expressed, it is effective if it shows that the student no longer wishes to be bound by the Enrollment Agreement.
- 3. You have the right to cancel your course of instruction, without any penalty or obligation, through attendance at the first-class session (the Course Start Date on p. 1 of Enrollment Agreement) or seven days after enrollment (the execution date of EnrollmentAgreement), whichever comes later.
- 4. If the Enrollment Agreement is canceled, the school will refund any money he/she paid, less the registration and course materials received by the student within 30 days after the notice of cancellation is received.



Los Angeles School Performance Fact Sheet (2018-2019)

Data Analytics (40 Hours)

Cost of Educational Program

Total charges for the program for students completing on-time in year of 2018: \$3,950 Total charges for the program for students completing on-time in year of 2019: \$3,950 Total charges may be higher for students that do not complete on-time.

Student's Initials	Date	Initial only after you have had sufficient time
		to read and understand the information.

Federal Aid

Students at General Assembly are not eligible for federal student loans. The U.S. Department of Education has determined that this institution does not meet the criteria that would allow its students to participate in federal aid programs.

Student's Initials_____Date____Initial only after you have had sufficient time to read and understand the information.

On-time Completion Rates (Graduation rates)

(includes data for the two calendar years prior to reporting)

Calendar Year	Number of Students Who Began the Program ¹	Students Available for Graduation ²	Number of On-time Graduates ³	On-time Completion Rate ⁴
2018	84	84	76	90%
2019	60	60	49	82%

Student's Initials_____Date____Initial only after you have had sufficient time to read and understand the information.

Job Placement Rates

(includes data for the two calendar years prior to reporting)

Calendar Year	Number of Students Who Began the Program ¹	Number of On-Time Graduates ³	Graduates Available for Employment ⁷	Graduates Employed in the Field ⁹	Placement Rate % Employed in the Field ¹⁰
2018	-	-	-	-	-
2019	-	-	-	-	-

Not applicable. This program does not lead to employment.



You may obtain from the institution a list of the employment positions determined to be in the field for which a student received education and training by contacting the Admissions team.

Gainful employment categories

(includes data for the two calendar years prior to reporting)

Part Time vs. Full Time Employment

Calendar Year	Graduates Employed in the field 20 to 29 hours per week	Graduates Employed in the field at least 30 hours per week	Total Graduates Employed in the Field
2018	-	-	-
2019	-	-	-

Not applicable. This program does not lead to employment. Single

Position vs. Concurrent Aggregated Positions

Calendar Year	Graduates Employed in field in a single position	Graduates Employed in the field in concurrent aggregated positions	Total Graduates Employed in the Field
2018	-	-	-
2019	-		-

Not applicable. This program does not lead to employment. Self-

Employed/Freelance Positions

Calendar Year	Graduates Employed who are self-employed or working freelance	Total Graduates Employed in the Field
2018	-	-
2019		-

Not applicable. This program does not lead to employment.

Calendar	Graduates Employed who are employed by this institution, an employer owned by the institution, or an employer who shares ownership with the institution	Total Graduates Year Employed in the Field
2018	-	-
2019	-	-



Not applicable. This program does not lead to employment.

Student's Initials _____ Date ____ Initial only after you have had sufficient time to read and understand the information.

License Examination Passage Rates

(includes data for the two calendar years prior to reporting)

Calendar Year	First Available Exam Date ¹⁴	No of Graduates in Calendar Year	No. of Graduates Taking Exam ¹³	No. who Passed First Available Exam ¹⁶	No. who Failed First Available Exam	Passage Rate ¹⁵
2018	-	-	-	-	-	-
2019	-	-	-	-	-	-

Not applicable. This course does not have any licensure examinations as part of its educational goals.

Student's Initials	Date	Initial only after you have had sufficient time
		to read and understand the information.

Salary and Wage Information

Calendar	Graduates Available for Employment ⁷	Graduates Employed in the Field ⁹	Annual Salary Reported by Year Graduates Employed in the Field ¹¹
2018	-	-	-
2019	-	-	-

Not applicable. This program does not lead to employment.

Student's Initials_____Date____Initial only after you have had sufficient time to read and understand the information.

A list of sources used to substantiate salary disclosures is available from the school by contacting the Admissions team.

This fact sheet is filed with the Bureau for Private Postsecondary Education. Regardless of any information you may have relating to completion rates, placement rates, starting salaries, or license exam passage rates, this fact sheet contains the information as calculated pursuant to state law.



Any questions a student may have regarding this fact sheet that have not been satisfactorily answered by the institution may be directed to the Bureau for Private Postsecondary Education at 2535 Capitol Oaks Drive, Suite 400, Sacramento, CA 95833, www.bppe.ca.gov, toll- free telephone number (888) 370-7589 or by fax (916) 263-1897.

I have read and understand this School Performance Fact Sheet. The School Performance Fact Sheet was reviewed and discussed with a school official prior to signing an enrollment agreement.

Printed Name of Student		
Signature of Student	Date	
Signature and Title of School Official	Date	

Definitions

¹Number of Students Who Began the Program

The number of students who began a program who were scheduled to complete the program within 100% of the published program length within the reporting calendar year and excludes all students who canceled during the cancellation period.

² Students Available for Graduation

The number of students who began the program minus the number of students who have died, been incarcerated, or been called to active military duty.

³ Number of On-Time Graduates

The number of students who completed the program within 100% of the published program length within the reporting calendar year.

⁴ On-Time Completion Rate

The number of on-time graduates divided by the number of students available for graduation.

⁵150% Graduates

The number of students who completed the program within 150% of the program length (includes on-time graduates)—not applicable for GA.

⁶ 150% Completion Rate

The number of students who completed the program in the reported calendar year within 150% of the published program length, including on-time graduates, divided by the number of students available for graduation - not applicable for GA.



⁷ Graduates Available for Employment

The number of graduates minus the number of graduates unavailable for employment.

⁸ Graduates Unavailable for Employment

The graduates who, after graduation, die, become incarcerated, are called to active military duty, are international students that leave the United States or do not have a visa allowing employment in the United States, or are continuing their education in an accredited or bureau-approved postsecondary institution.

⁹ Graduates Employed in the Field

Graduates who beginning within six months after a student completes the applicable educational program are gainfully employed, whose employment has been reported, and for whom the institution has documented verification of employment. For occupations for which the state requires passing an examination, the six-month period begins after the announcement of the examination results for the first examination available after a student completes an applicable educational program.

¹⁰ Placement Rate Employed in the Field

Calculated by dividing the number of graduates gainfully employed in the field by the number of graduates available for employment.

¹¹ Salary

As reported by the graduate or graduate's employer.

¹²No Salary Information Reported

The number of graduates for whom, after making reasonable attempts, the school was not able to obtain salary information.

¹³Number of Graduates Taking Exam

The number of graduates who took the first available exam in the reported calendar year - not applicable for GA.

¹⁴ First Available Exam Date

The date for the first available exam after a student completed a program - not applicable for GA.

¹⁵ Passage Rate

The rate calculated by dividing the number of graduates who passed the exam by the number of graduates who took the reported licensing exam - not applicable for GA.

¹⁶Number Who Passed First Available Exam

The number of graduates who took and passed the first available licensing exam after completing the program - not applicable for GA.



Student's Right to Cancel

- Cancellation occurs when the student provides a written notice of cancellation at the address of attendance stated on the enrollment agreement. This can be done by email or by hand delivery. The written notice of cancellation, if sent by mail, is effective when deposited in the mail properly addressed with proper postage.
- 2 The written notice of cancellation need not take any particular form and, however expressed, it is effective if it shows that the student no longer wishes to be bound by the Enrollment Agreement.
- 3. You have the right to cancel your course of instruction, without any penalty or obligation, through attendance at the first-class session (the Course Start Date on p. 1 of Enrollment Agreement) or seven days after enrollment (the execution date of EnrollmentAgreement), whichever comes later.
- 4. If the Enrollment Agreement is canceled, the school will refund any money he/she paid, less the registration and course materials received by the student within 30 days after the notice of cancellation is received.



Los Angeles School Performance Fact Sheet (2018-2019)

Data Science (60 Hours)

Cost of Educational Program

Total charges for the program for students completing on-time in year of 2018: \$3,950 Total charges for the program for students completing on-time in year of 2019: \$3,950 Total charges may be higher for students that do not complete on-time.

Student's Initials	Date	Initial only after you have had sufficient time
		to read and understand the information.

Federal Aid

Students at General Assembly are not eligible for federal student loans. The U.S. Department of Education has determined that this institution does not meet the criteria that would allow its students to participate in federal aid programs.

Student's Initials_____Date____Initial only after you have had sufficient time to read and understand the information.

On-time Completion Rates (Graduation rates)

(includes data for the two calendar years prior to reporting)

Calendar Year	Number of Students Who Began the Program ¹	Students Available for Graduation ²	Number of On-time Graduates ³	On-time Completion Rate ⁴
2018	26	26	23	88%
2019	26	26	23	88%

Student's Initials _____ Date ____ Initial only after you have had sufficient time to read and understand the information.

Job Placement Rates

(includes data for the two calendar years prior to reporting)

Calendar Year	Number of Students Who Began the Program ¹	Number of On-Time Graduates ³	Graduates Available for Employment ⁷	Graduates Employed in the Field ⁹	Placement Rate % Employed in the Field ¹⁰
2018	-	-	-	-	-
2019	-	-	-	-	-

Not applicable. This program does not lead to employment.



You may obtain from the institution a list of the employment positions determined to be in the field for which a student received education and training by contacting the Admissions team.

Gainful employment categories

(includes data for the two calendar years prior to reporting)

Part Time vs. Full Time Employment

Calendar Year	Graduates Employed in the field 20 to 29 hours per week	Graduates Employed in the field at least 30 hours per week	Total Graduates Employed in the Field
2018	-	-	-
2019	-		-

Not applicable. This program does not lead to employment. Single

Position vs. Concurrent Aggregated Positions

Calendar Year	Graduates Employed in field in a single position	Graduates Employed in the field in concurrent aggregated positions	Total Graduates Employed in the Field
2018	-	-	-
2019	-	-	-

Not applicable. This program does not lead to employment. Self-

Employed/Freelance Positions

Calendar Year	Graduates Employed who are self-employed or working freelance	Total Graduates Employed in the Field
2018	-	-
2019	-	-

Not applicable. This program does not lead to employment.

Calendar	Graduates Employed who are employed by this institution, an employer owned by the institution, or an employer who shares ownership with the institution	Total Graduates Year Employed in the Field
2018	-	-
2019	-	-



Not applicable. This program does not lead to employment.

Student's Initials _____ Date ____ Initial only after you have had sufficient time to read and understand the information.

License Examination Passage Rates

(includes data for the two calendar years prior to reporting)

Calendar Year	First Available Exam Date ¹⁴	No of Graduates in Calendar Year	No. of Graduates Taking Exam ¹³	No. who Passed First Available Exam ¹⁶	No. who Failed First Available Exam	Passage Rate ¹⁵
2018	-	-	-	-	-	-
2019	-	-	-	-	-	-

Not applicable. This course does not have any licensure examinations as part of its educational goals.

Student's Initials	Date	Initial only after you have had sufficient time
		to read and understand the information.

Salary and Wage Information

Calendar	Graduates Available for Employment ⁷	Graduates Employed in the Field ⁹	Annual Salary Reported by Year Graduates Employed in the Field ¹¹
2018	-	-	-
2019	-	-	-

Not applicable. This program does not lead to employment.

Student's Initials_____Date____Initial only after you have had sufficient time to read and understand the information.

A list of sources used to substantiate salary disclosures is available from the school by contacting the Admissions team.

This fact sheet is filed with the Bureau for Private Postsecondary Education. Regardless of any information you may have relating to completion rates, placement rates, starting salaries, or license exam passage rates, this fact sheet contains the information as calculated pursuant to state law.



Any questions a student may have regarding this fact sheet that have not been satisfactorily answered by the institution may be directed to the Bureau for Private Postsecondary Education at 2535 Capitol Oaks Drive, Suite 400, Sacramento, CA 95833, www.bppe.ca.gov, toll- free telephone number (888) 370-7589 or by fax (916) 263-1897.

I have read and understand this School Performance Fact Sheet. The School Performance Fact Sheet was reviewed and discussed with a school official prior to signing an enrollment agreement.

Printed Name of Student		
Signature of Student	Date	
Signature and Title of School Official	Date	

Definitions

¹Number of Students Who Began the Program

The number of students who began a program who were scheduled to complete the program within 100% of the published program length within the reporting calendar year and excludes all students who canceled during the cancellation period.

² Students Available for Graduation

The number of students who began the program minus the number of students who have died, been incarcerated, or been called to active military duty.

³ Number of On-Time Graduates

The number of students who completed the program within 100% of the published program length within the reporting calendar year.

⁴ On-Time Completion Rate

The number of on-time graduates divided by the number of students available for graduation.

⁵150% Graduates

The number of students who completed the program within 150% of the program length (includes on-time graduates)—not applicable for GA.

⁶ 150% Completion Rate

The number of students who completed the program in the reported calendar year within 150% of the published program length, including on-time graduates, divided by the number of students available for graduation - not applicable for GA.



⁷ Graduates Available for Employment

The number of graduates minus the number of graduates unavailable for employment.

⁸ Graduates Unavailable for Employment

The graduates who, after graduation, die, become incarcerated, are called to active military duty, are international students that leave the United States or do not have a visa allowing employment in the United States, or are continuing their education in an accredited or bureau-approved postsecondary institution.

⁹ Graduates Employed in the Field

Graduates who beginning within six months after a student completes the applicable educational program are gainfully employed, whose employment has been reported, and for whom the institution has documented verification of employment. For occupations for which the state requires passing an examination, the six-month period begins after the announcement of the examination results for the first examination available after a student completes an applicable educational program.

¹⁰ Placement Rate Employed in the Field

Calculated by dividing the number of graduates gainfully employed in the field by the number of graduates available for employment.

¹¹ Salary

As reported by the graduate or graduate's employer.

¹²No Salary Information Reported

The number of graduates for whom, after making reasonable attempts, the school was not able to obtain salary information.

¹³Number of Graduates Taking Exam

The number of graduates who took the first available exam in the reported calendar year - not applicable for GA.

¹⁴ First Available Exam Date

The date for the first available exam after a student completed a program - not applicable for GA.

¹⁵ Passage Rate

The rate calculated by dividing the number of graduates who passed the exam by the number of graduates who took the reported licensing exam - not applicable for GA.

¹⁶Number Who Passed First Available Exam

The number of graduates who took and passed the first available licensing exam after completing the program - not applicable for GA.



Student's Right to Cancel

- Cancellation occurs when the student provides a written notice of cancellation at the address of attendance stated on the enrollment agreement. This can be done by email or by hand delivery. The written notice of cancellation, if sent by mail, is effective when deposited in the mail properly addressed with proper postage.
- 2 The written notice of cancellation need not take any particular form and, however expressed, it is effective if it shows that the student no longer wishes to be bound by the Enrollment Agreement.
- 3. You have the right to cancel your course of instruction, without any penalty or obligation, through attendance at the first-class session (the Course Start Date on p. 1 of Enrollment Agreement) or seven days after enrollment (the execution date of EnrollmentAgreement), whichever comes later.
- 4. If the Enrollment Agreement is canceled, the school will refund any money he/she paid, less the registration and course materials received by the student within 30 days after the notice of cancellation is received.



Los Angeles School Performance Fact Sheet (2018-2019)

Digital Marketing (40 Hours)

Cost of Educational Program

Total charges for the program for students completing on-time in year of 2018: \$3,950 Total charges for the program for students completing on-time in year of 2019: \$3,950 Total charges may be higher for students that do not complete on-time.

Student's Initials	Date	Initial only after you have had sufficient time
		to read and understand the information.

Federal Aid

Students at General Assembly are not eligible for federal student loans. The U.S. Department of Education has determined that this institution does not meet the criteria that would allow its students to participate in federal aid programs.

Student's Initials_____Date____Initial only after you have had sufficient time to read and understand the information.

On-time Completion Rates (Graduation rates)

(includes data for the two calendar years prior to reporting)

С	alendar Year	Number of Students Who Began the Program ¹	Students Available for Graduation ²	Number of On-time Graduates ³	On-time Completion Rate ⁴
	2018	123	123	111	90%
	2019	101	101	87	86%

Student's Initials_____Date____Initial only after you have had sufficient time to read and understand the information.

Job Placement Rates

(includes data for the two calendar years prior to reporting)

Calendar Year	Number of Students Who Began the Program ¹	Number of On-Time Graduates ³	Graduates Available for Employment ⁷	Graduates Employed in the Field ⁹	Placement Rate % Employed in the Field ¹⁰
2018	-	-	-	-	-
2019	-	-	-	-	-

Not applicable. This program does not lead to employment.



You may obtain from the institution a list of the employment positions determined to be in the field for which a student received education and training by contacting the Admissions team.

Gainful employment categories

(includes data for the two calendar years prior to reporting)

Part Time vs. Full Time Employment

Calendar Year	Graduates Employed in the field 20 to 29 hours per week	Graduates Employed in the field at least 30 hours per week	Total Graduates Employed in the Field
2018	-	-	-
2019	-		-

Not applicable. This program does not lead to employment. Single

Position vs. Concurrent Aggregated Positions

Calendar Year	Graduates Employed in field in a single position	Graduates Employed in the field in concurrent aggregated positions	Total Graduates Employed in the Field
2018	-	-	-
2019	-	-	-

Not applicable. This program does not lead to employment. Self-

Employed/Freelance Positions

Calendar Year	Graduates Employed who are self-employed or working freelance	Total Graduates Employed in the Field
2018	-	-
2019	-	-

Calendar	Graduates Employed who are employed by this institution, an employer owned by the institution, or an employer who shares ownership with the institution	Total Graduates Year Employed in the Field
2018	-	-
2019	-	-



Not applicable. This program does not lead to employment.

Student's Initials _____ Date ____ Initial only after you have had sufficient time to read and understand the information.

License Examination Passage Rates

(includes data for the two calendar years prior to reporting)

Calendar Year	First Available Exam Date ¹⁴	No of Graduates in Calendar Year	No. of Graduates Taking Exam ¹³	No. who Passed First Available Exam ¹⁶	No. who Failed First Available Exam	Passage Rate ¹⁵
2018	-	-	-	-	-	-
2019	-	-	-	-	-	-

Not applicable. This course does not have any licensure examinations as part of its educational goals.

Student's Initials	Date	Initial only after you have had sufficient time
		to read and understand the information.

Salary and Wage Information

Calendar	Graduates Available for Employment ⁷	Graduates Employed in the Field ⁹	Annual Salary Reported by Year Graduates Employed in the Field ¹¹
2018	-	-	-
2019	-	-	-

Not applicable. This program does not lead to employment.

Student's Initials_____Date____Initial only after you have had sufficient time to read and understand the information.

A list of sources used to substantiate salary disclosures is available from the school by contacting the Admissions team.

This fact sheet is filed with the Bureau for Private Postsecondary Education. Regardless of any information you may have relating to completion rates, placement rates, starting salaries, or license exam passage rates, this fact sheet contains the information as calculated pursuant to state law.



Any questions a student may have regarding this fact sheet that have not been satisfactorily answered by the institution may be directed to the Bureau for Private Postsecondary Education at 2535 Capitol Oaks Drive, Suite 400, Sacramento, CA 95833, www.bppe.ca.gov, toll- free telephone number (888) 370-7589 or by fax (916) 263-1897.

I have read and understand this School Performance Fact Sheet. The School Performance Fact Sheet was reviewed and discussed with a school official prior to signing an enrollment agreement.

Printed Name of Student		
Signature of Student	Date	
Signature and Title of School Official	Date	

Definitions

¹Number of Students Who Began the Program

The number of students who began a program who were scheduled to complete the program within 100% of the published program length within the reporting calendar year and excludes all students who canceled during the cancellation period.

² Students Available for Graduation

The number of students who began the program minus the number of students who have died, been incarcerated, or been called to active military duty.

³ Number of On-Time Graduates

The number of students who completed the program within 100% of the published program length within the reporting calendar year.

⁴ On-Time Completion Rate

The number of on-time graduates divided by the number of students available for graduation.

⁵150% Graduates

The number of students who completed the program within 150% of the program length (includes on-time graduates)—not applicable for GA.

⁶ 150% Completion Rate

The number of students who completed the program in the reported calendar year within 150% of the published program length, including on-time graduates, divided by the number of students available for graduation - not applicable for GA.



⁷ Graduates Available for Employment

The number of graduates minus the number of graduates unavailable for employment.

⁸ Graduates Unavailable for Employment

The graduates who, after graduation, die, become incarcerated, are called to active military duty, are international students that leave the United States or do not have a visa allowing employment in the United States, or are continuing their education in an accredited or bureau-approved postsecondary institution.

⁹ Graduates Employed in the Field

Graduates who beginning within six months after a student completes the applicable educational program are gainfully employed, whose employment has been reported, and for whom the institution has documented verification of employment. For occupations for which the state requires passing an examination, the six-month period begins after the announcement of the examination results for the first examination available after a student completes an applicable educational program.

¹⁰ Placement Rate Employed in the Field

Calculated by dividing the number of graduates gainfully employed in the field by the number of graduates available for employment.

¹¹ Salary

As reported by the graduate or graduate's employer.

¹²No Salary Information Reported

The number of graduates for whom, after making reasonable attempts, the school was not able to obtain salary information.

¹³Number of Graduates Taking Exam

The number of graduates who took the first available exam in the reported calendar year - not applicable for GA.

¹⁴ First Available Exam Date

The date for the first available exam after a student completed a program - not applicable for GA.

¹⁵ Passage Rate

The rate calculated by dividing the number of graduates who passed the exam by the number of graduates who took the reported licensing exam - not applicable for GA.

¹⁶Number Who Passed First Available Exam

The number of graduates who took and passed the first available licensing exam after completing the program - not applicable for GA.



Student's Right to Cancel

- Cancellation occurs when the student provides a written notice of cancellation at the address of attendance stated on the enrollment agreement. This can be done by email or by hand delivery. The written notice of cancellation, if sent by mail, is effective when deposited in the mail properly addressed with proper postage.
- 2 The written notice of cancellation need not take any particular form and, however expressed, it is effective if it shows that the student no longer wishes to be bound by the Enrollment Agreement.
- 3. You have the right to cancel your course of instruction, without any penalty or obligation, through attendance at the first-class session (the Course Start Date on p. 1 of Enrollment Agreement) or seven days after enrollment (the execution date of EnrollmentAgreement), whichever comes later.
- 4. If the Enrollment Agreement is canceled, the school will refund any money he/she paid, less the registration and course materials received by the student within 30 days after the notice of cancellation is received.

Student's Initials _____ Date ____ Initial only after you have had sufficient time to read and understand the information.



Los Angeles School Performance Fact Sheet (2018-2019)

Front-End Web Development (60 Hours)

Cost of Educational Program

Total charges for the program for students completing on-time in year of 2018: \$3,950 Total charges for the program for students completing on-time in year of 2019: \$3,950 Total charges may be higher for students that do not complete on-time.

Student's Initials	Date	Initial only after you have had sufficient time
		to read and understand the information.

Federal Aid

Students at General Assembly are not eligible for federal student loans. The U.S. Department of Education has determined that this institution does not meet the criteria that would allow its students to participate in federal aid programs.

Student's Initials _____ Date ____ Initial only after you have had sufficient time to read and understand the information.

On-time Completion Rates (Graduation rates)

(includes data for the two calendar years prior to reporting)

Calendar Year	Number of Students Who Began the Program ¹	Students Available for Graduation ²	Number of On-time Graduates ³	On-time Completion Rate ⁴
2018	36	36	28	78%
2019	35	35	28	80%

Student's Initials _____ Date ____ Initial only after you have had sufficient time to read and understand the information.

Job Placement Rates

(includes data for the two calendar years prior to reporting)

Calendar Year	Number of Students Who Began the Program ¹	Number of On-Time Graduates ³	Graduates Available for Employment ⁷	Graduates Employed in the Field ⁹	Placement Rate % Employed in the Field ¹⁰
2018	-	-	-	-	-
2019	-	-	-	-	-



You may obtain from the institution a list of the employment positions determined to be in the field for which a student received education and training by contacting the Admissions team.

Gainful employment categories

(includes data for the two calendar years prior to reporting)

Part Time vs. Full Time Employment

Calendar Year	Graduates Employed in the field 20 to 29 hours per week	Graduates Employed in the field at least 30 hours per week	Total Graduates Employed in the Field
2018	-	-	-
2019	-	-	-

Not applicable. This program does not lead to employment. Single

Position vs. Concurrent Aggregated Positions

Calendar Year	Graduates Employed in field in a single position	Graduates Employed in the field in concurrent aggregated positions	Total Graduates Employed in the Field
2018	-	-	-
2019	-	-	-

Not applicable. This program does not lead to employment. Self-

Employed/Freelance Positions

Calendar Year	Graduates Employed who are self-employed or working freelance	Total Graduates Employed in the Field
2018	-	-
2019		-

Calendar	Graduates Employed who are employed by this institution, an employer owned by the institution, or an employer who shares ownership with the institution	Total Graduates Year Employed in the Field
2018	-	-
2019	-	-



Not applicable. This program does not lead to employment.

Student's Initials _____ Date ____ Initial only after you have had sufficient time to read and understand the information.

License Examination Passage Rates

(includes data for the two calendar years prior to reporting)

Calendar Year	First Available Exam Date ¹⁴	No of Graduates in Calendar Year	No. of Graduates Taking Exam ¹³	No. who Passed First Available Exam ¹⁶	No. who Failed First Available Exam	Passage Rate ¹⁵
2018	-	-	-	-	-	-
2019	-	-	-	-	-	-

Not applicable. This course does not have any licensure examinations as part of its educational goals.

Student's Initials	Date	Initial only after you have had sufficient time
		to read and understand the information.

Salary and Wage Information

Calendar	Graduates Available for Employment ⁷	Graduates Employed in the Field ⁹	Annual Salary Reported by Year Graduates Employed in the Field ¹¹
2018	-	-	-
2019	-	-	-

Not applicable. This program does not lead to employment.

Student's Initials_____Date____Initial only after you have had sufficient time to read and understand the information.

A list of sources used to substantiate salary disclosures is available from the school by contacting the Admissions team.

This fact sheet is filed with the Bureau for Private Postsecondary Education. Regardless of any information you may have relating to completion rates, placement rates, starting salaries, or license exam passage rates, this fact sheet contains the information as calculated pursuant to state law.



Any questions a student may have regarding this fact sheet that have not been satisfactorily answered by the institution may be directed to the Bureau for Private Postsecondary Education at 2535 Capitol Oaks Drive, Suite 400, Sacramento, CA 95833, www.bppe.ca.gov, toll- free telephone number (888) 370-7589 or by fax (916) 263-1897.

I have read and understand this School Performance Fact Sheet. The School Performance Fact Sheet was reviewed and discussed with a school official prior to signing an enrollment agreement.

Printed Name of Student						
Signature of Student	Date					
Signature and Title of School Official	Date					

Definitions

¹Number of Students Who Began the Program

The number of students who began a program who were scheduled to complete the program within 100% of the published program length within the reporting calendar year and excludes all students who canceled during the cancellation period.

² Students Available for Graduation

The number of students who began the program minus the number of students who have died, been incarcerated, or been called to active military duty.

³ Number of On-Time Graduates

The number of students who completed the program within 100% of the published program length within the reporting calendar year.

⁴ On-Time Completion Rate

The number of on-time graduates divided by the number of students available for graduation.

⁵150% Graduates

The number of students who completed the program within 150% of the program length (includes on-time graduates)—not applicable for GA.

⁶ 150% Completion Rate

The number of students who completed the program in the reported calendar year within 150% of the published program length, including on-time graduates, divided by the number of students available for graduation - not applicable for GA.



⁷ Graduates Available for Employment

The number of graduates minus the number of graduates unavailable for employment.

⁸ Graduates Unavailable for Employment

The graduates who, after graduation, die, become incarcerated, are called to active military duty, are international students that leave the United States or do not have a visa allowing employment in the United States, or are continuing their education in an accredited or bureau-approved postsecondary institution.

⁹ Graduates Employed in the Field

Graduates who beginning within six months after a student completes the applicable educational program are gainfully employed, whose employment has been reported, and for whom the institution has documented verification of employment. For occupations for which the state requires passing an examination, the six-month period begins after the announcement of the examination results for the first examination available after a student completes an applicable educational program.

¹⁰ Placement Rate Employed in the Field

Calculated by dividing the number of graduates gainfully employed in the field by the number of graduates available for employment.

¹¹ Salary

As reported by the graduate or graduate's employer.

¹²No Salary Information Reported

The number of graduates for whom, after making reasonable attempts, the school was not able to obtain salary information.

¹³Number of Graduates Taking Exam

The number of graduates who took the first available exam in the reported calendar year - not applicable for GA.

¹⁴ First Available Exam Date

The date for the first available exam after a student completed a program - not applicable for GA.

¹⁵ Passage Rate

The rate calculated by dividing the number of graduates who passed the exam by the number of graduates who took the reported licensing exam - not applicable for GA.

¹⁶Number Who Passed First Available Exam

The number of graduates who took and passed the first available licensing exam after completing the program - not applicable for GA.



Student's Right to Cancel

- Cancellation occurs when the student provides a written notice of cancellation at the address of attendance stated on the enrollment agreement. This can be done by email or by hand delivery. The written notice of cancellation, if sent by mail, is effective when deposited in the mail properly addressed with proper postage.
- 2 The written notice of cancellation need not take any particular form and, however expressed, it is effective if it shows that the student no longer wishes to be bound by the Enrollment Agreement.
- 3. You have the right to cancel your course of instruction, without any penalty or obligation, through attendance at the first-class session (the Course Start Date on p. 1 of Enrollment Agreement) or seven days after enrollment (the execution date of EnrollmentAgreement), whichever comes later.
- 4. If the Enrollment Agreement is canceled, the school will refund any money he/she paid, less the registration and course materials received by the student within 30 days after the notice of cancellation is received.

Student's Initials _____ Date ____ Initial only after you have had sufficient time to read and understand the information.



Los Angeles School Performance Fact Sheet (2018-2019)

JavaScript Development (60 Hours)

Cost of Educational Program

Total charges for the program for students completing on-time in year of 2018: \$3,950 Total charges for the program for students completing on-time in year of 2019: \$3,950 Total charges may be higher for students that do not complete on-time.

Student's Initials	Date	Initial only after you have had sufficient time
		to read and understand the information.

Federal Aid

Students at General Assembly are not eligible for federal student loans. The U.S. Department of Education has determined that this institution does not meet the criteria that would allow its students to participate in federal aid programs.

Student's Initials _____ Date ____ Initial only after you have had sufficient time to read and understand the information.

On-time Completion Rates (Graduation rates)

(includes data for the two calendar years prior to reporting)

Calendar Year	Number of Students Who Began the Program ¹	Students Available for Graduation ²	Number of On-time Graduates ³	On-time Completion Rate ⁴
2018	18	18	17	94%
2019	10	10	8	80%

Student's Initials _____ Date ____ Initial only after you have had sufficient time to read and understand the information.

Job Placement Rates

(includes data for the two calendar years prior to reporting)

Calendar Year	Number of Students Who Began the Program ¹	Number of On-Time Graduates ³	Graduates Available for Employment ⁷	Graduates Employed in the Field ⁹	Placement Rate % Employed in the Field ¹⁰
2018	-	-	-	-	-
2019	-	-	-	-	-



You may obtain from the institution a list of the employment positions determined to be in the field for which a student received education and training by contacting the Admissions team.

Gainful employment categories

(includes data for the two calendar years prior to reporting)

Part Time vs. Full Time Employment

Calendar Year	Graduates Employed in the field 20 to 29 hours per week	Graduates Employed in the field at least 30 hours per week	Total Graduates Employed in the Field
2018	-	-	-
2019	-		-

Not applicable. This program does not lead to employment. Single

Position vs. Concurrent Aggregated Positions

Calendar Year	Graduates Employed in field in a single position	Graduates Employed in the field in concurrent aggregated positions	Total Graduates Employed in the Field
2018	-	-	-
2019	-	-	-

Not applicable. This program does not lead to employment. Self-

Employed/Freelance Positions

Calendar Year	Graduates Employed who are self-employed or working freelance	Total Graduates Employed in the Field
2018	-	-
2019	-	-

Calendar	Graduates Employed who are employed by this institution, an employer owned by the institution, or an employer who shares ownership with the institution	Total Graduates Year Employed in the Field
2018	-	-
2019	-	-



Not applicable. This program does not lead to employment.

Student's Initials _____ Date ____ Initial only after you have had sufficient time to read and understand the information.

License Examination Passage Rates

(includes data for the two calendar years prior to reporting)

Calendar Year	First Available Exam Date ¹⁴	No of Graduates in Calendar Year	No. of Graduates Taking Exam ¹³	No. who Passed First Available Exam ¹⁶	No. who Failed First Available Exam	Passage Rate ¹⁵
2018	-	-	-	-	-	-
2019	-	-	-	-	-	-

Not applicable. This course does not have any licensure examinations as part of its educational goals.

Student's Initials	Date	Initial only after you have had sufficient time
		to read and understand the information.

Salary and Wage Information

Calendar	Graduates Available for Employment ⁷	Graduates Employed in the Field ⁹	Annual Salary Reported by Year Graduates Employed in the Field ¹¹
2018	-	-	-
2019	-	-	-

Not applicable. This program does not lead to employment.

Student's Initials_____Date____Initial only after you have had sufficient time to read and understand the information.

A list of sources used to substantiate salary disclosures is available from the school by contacting the Admissions team.

This fact sheet is filed with the Bureau for Private Postsecondary Education. Regardless of any information you may have relating to completion rates, placement rates, starting salaries, or license exam passage rates, this fact sheet contains the information as calculated pursuant to state law.



Any questions a student may have regarding this fact sheet that have not been satisfactorily answered by the institution may be directed to the Bureau for Private Postsecondary Education at 2535 Capitol Oaks Drive, Suite 400, Sacramento, CA 95833, www.bppe.ca.gov, toll- free telephone number (888) 370-7589 or by fax (916) 263-1897.

I have read and understand this School Performance Fact Sheet. The School Performance Fact Sheet was reviewed and discussed with a school official prior to signing an enrollment agreement.

Printed Name of Student		
Signature of Student	Date	
Signature and Title of School Official	Date	

Definitions

¹Number of Students Who Began the Program

The number of students who began a program who were scheduled to complete the program within 100% of the published program length within the reporting calendar year and excludes all students who canceled during the cancellation period.

² Students Available for Graduation

The number of students who began the program minus the number of students who have died, been incarcerated, or been called to active military duty.

³ Number of On-Time Graduates

The number of students who completed the program within 100% of the published program length within the reporting calendar year.

⁴ On-Time Completion Rate

The number of on-time graduates divided by the number of students available for graduation.

⁵150% Graduates

The number of students who completed the program within 150% of the program length (includes on-time graduates)—not applicable for GA.

⁶ 150% Completion Rate

The number of students who completed the program in the reported calendar year within 150% of the published program length, including on-time graduates, divided by the number of students available for graduation - not applicable for GA.



⁷ Graduates Available for Employment

The number of graduates minus the number of graduates unavailable for employment.

⁸ Graduates Unavailable for Employment

The graduates who, after graduation, die, become incarcerated, are called to active military duty, are international students that leave the United States or do not have a visa allowing employment in the United States, or are continuing their education in an accredited or bureau-approved postsecondary institution.

⁹ Graduates Employed in the Field

Graduates who beginning within six months after a student completes the applicable educational program are gainfully employed, whose employment has been reported, and for whom the institution has documented verification of employment. For occupations for which the state requires passing an examination, the six-month period begins after the announcement of the examination results for the first examination available after a student completes an applicable educational program.

¹⁰ Placement Rate Employed in the Field

Calculated by dividing the number of graduates gainfully employed in the field by the number of graduates available for employment.

¹¹ Salary

As reported by the graduate or graduate's employer.

¹²No Salary Information Reported

The number of graduates for whom, after making reasonable attempts, the school was not able to obtain salary information.

¹³Number of Graduates Taking Exam

The number of graduates who took the first available exam in the reported calendar year - not applicable for GA.

¹⁴ First Available Exam Date

The date for the first available exam after a student completed a program - not applicable for GA.

¹⁵ Passage Rate

The rate calculated by dividing the number of graduates who passed the exam by the number of graduates who took the reported licensing exam - not applicable for GA.

¹⁶Number Who Passed First Available Exam

The number of graduates who took and passed the first available licensing exam after completing the program - not applicable for GA.



Student's Right to Cancel

- Cancellation occurs when the student provides a written notice of cancellation at the address of attendance stated on the enrollment agreement. This can be done by email or by hand delivery. The written notice of cancellation, if sent by mail, is effective when deposited in the mail properly addressed with proper postage.
- 2 The written notice of cancellation need not take any particular form and, however expressed, it is effective if it shows that the student no longer wishes to be bound by the Enrollment Agreement.
- 3. You have the right to cancel your course of instruction, without any penalty or obligation, through attendance at the first-class session (the Course Start Date on p. 1 of Enrollment Agreement) or seven days after enrollment (the execution date of EnrollmentAgreement), whichever comes later.
- 4. If the Enrollment Agreement is canceled, the school will refund any money he/she paid, less the registration and course materials received by the student within 30 days after the notice of cancellation is received.

Student's Initials _____ Date ____ Initial only after you have had sufficient time to read and understand the information.



Los Angeles School Performance Fact Sheet (2018-2019)

Product Management (40 Hours)

Cost of Educational Program

Total charges for the program for students completing on-time in year of 2018: \$3,950 Total charges for the program for students completing on-time in year of 2019: \$3,950 Total charges may be higher for students that do not complete on-time.

Student's Initials	Date	Initial only after you have had sufficient time
		to read and understand the information.

Federal Aid

Students at General Assembly are not eligible for federal student loans. The U.S. Department of Education has determined that this institution does not meet the criteria that would allow its students to participate in federal aid programs.

Student's Initials_____Date____Initial only after you have had sufficient time to read and understand the information.

On-time Completion Rates (Graduation rates)

(includes data for the two calendar years prior to reporting)

Calendar Year	Number of Students Who Began the Program ¹	Students Available for Graduation ²	Number of On-time Graduates ³	On-time Completion Rate ⁴
2018	31	31	29	94%
2019	22	22	22	100%

Student's Initials _____ Date ____ Initial only after you have had sufficient time to read and understand the information.

Job Placement Rates

(includes data for the two calendar years prior to reporting)

Calendar Year	Number of Students Who Began the Program ¹	Number of On-Time Graduates ³	Graduates Available for Employment ⁷	Graduates Employed in the Field ⁹	Placement Rate % Employed in the Field ¹⁰
2018	-	-	-	-	-
2019	-	-	-	-	-



You may obtain from the institution a list of the employment positions determined to be in the field for which a student received education and training by contacting the Admissions team.

Gainful employment categories

(includes data for the two calendar years prior to reporting)

Part Time vs. Full Time Employment

Calendar Year	Graduates Employed in the field 20 to 29 hours per week	Graduates Employed in the field at least 30 hours per week	Total Graduates Employed in the Field
2018	-	-	-
2019	-		-

Not applicable. This program does not lead to employment. Single

Position vs. Concurrent Aggregated Positions

Calendar Year	Graduates Employed in field in a single position	Graduates Employed in the field in concurrent aggregated positions	Total Graduates Employed in the Field
2018	-	-	-
2019	-	-	-

Not applicable. This program does not lead to employment. Self-

Employed/Freelance Positions

Calendar Year	Graduates Employed who are self-employed or working freelance	Total Graduates Employed in the Field
2018	-	-
2019		-

Calendar	Graduates Employed who are employed by this institution, an employer owned by the institution, or an employer who shares ownership with the institution	Total Graduates Year Employed in the Field
2018	-	-
2019	-	-



Not applicable. This program does not lead to employment.

Student's Initials _____ Date ____ Initial only after you have had sufficient time to read and understand the information.

License Examination Passage Rates

(includes data for the two calendar years prior to reporting)

Calendar Year	First Available Exam Date ¹⁴	No of Graduates in Calendar Year	No. of Graduates Taking Exam ¹³	No. who Passed First Available Exam ¹⁶	No. who Failed First Available Exam	Passage Rate ¹⁵
2018	-	-	-	-	-	-
2019	-	-	-	-	-	-

Not applicable. This course does not have any licensure examinations as part of its educational goals.

Student's Initials	Date	Initial only after you have had sufficient time
		to read and understand the information.

Salary and Wage Information

Calendar	Graduates Available for Employment ⁷	Graduates Employed in the Field ⁹	Annual Salary Reported by Year Graduates Employed in the Field ¹¹
2018	-	-	-
2019	-	-	-

Not applicable. This program does not lead to employment.

Student's Initials_____Date____Initial only after you have had sufficient time to read and understand the information.

A list of sources used to substantiate salary disclosures is available from the school by contacting the Admissions team.

This fact sheet is filed with the Bureau for Private Postsecondary Education. Regardless of any information you may have relating to completion rates, placement rates, starting salaries, or license exam passage rates, this fact sheet contains the information as calculated pursuant to state law.



Any questions a student may have regarding this fact sheet that have not been satisfactorily answered by the institution may be directed to the Bureau for Private Postsecondary Education at 2535 Capitol Oaks Drive, Suite 400, Sacramento, CA 95833, www.bppe.ca.gov, toll- free telephone number (888) 370-7589 or by fax (916) 263-1897.

I have read and understand this School Performance Fact Sheet. The School Performance Fact Sheet was reviewed and discussed with a school official prior to signing an enrollment agreement.

Printed Name of Student		
Signature of Student	Date	
Signature and Title of School Official	Date	

Definitions

¹Number of Students Who Began the Program

The number of students who began a program who were scheduled to complete the program within 100% of the published program length within the reporting calendar year and excludes all students who canceled during the cancellation period.

² Students Available for Graduation

The number of students who began the program minus the number of students who have died, been incarcerated, or been called to active military duty.

³ Number of On-Time Graduates

The number of students who completed the program within 100% of the published program length within the reporting calendar year.

⁴ On-Time Completion Rate

The number of on-time graduates divided by the number of students available for graduation.

⁵150% Graduates

The number of students who completed the program within 150% of the program length (includes on-time graduates)—not applicable for GA.

⁶ 150% Completion Rate

The number of students who completed the program in the reported calendar year within 150% of the published program length, including on-time graduates, divided by the number of students available for graduation - not applicable for GA.



⁷ Graduates Available for Employment

The number of graduates minus the number of graduates unavailable for employment.

⁸ Graduates Unavailable for Employment

The graduates who, after graduation, die, become incarcerated, are called to active military duty, are international students that leave the United States or do not have a visa allowing employment in the United States, or are continuing their education in an accredited or bureau-approved postsecondary institution.

⁹ Graduates Employed in the Field

Graduates who beginning within six months after a student completes the applicable educational program are gainfully employed, whose employment has been reported, and for whom the institution has documented verification of employment. For occupations for which the state requires passing an examination, the six-month period begins after the announcement of the examination results for the first examination available after a student completes an applicable educational program.

¹⁰ Placement Rate Employed in the Field

Calculated by dividing the number of graduates gainfully employed in the field by the number of graduates available for employment.

¹¹ Salary

As reported by the graduate or graduate's employer.

¹²No Salary Information Reported

The number of graduates for whom, after making reasonable attempts, the school was not able to obtain salary information.

¹³Number of Graduates Taking Exam

The number of graduates who took the first available exam in the reported calendar year - not applicable for GA.

¹⁴ First Available Exam Date

The date for the first available exam after a student completed a program - not applicable for GA.

¹⁵ Passage Rate

The rate calculated by dividing the number of graduates who passed the exam by the number of graduates who took the reported licensing exam - not applicable for GA.

¹⁶Number Who Passed First Available Exam

The number of graduates who took and passed the first available licensing exam after completing the program - not applicable for GA.



Student's Right to Cancel

- Cancellation occurs when the student provides a written notice of cancellation at the address of attendance stated on the enrollment agreement. This can be done by email or by hand delivery. The written notice of cancellation, if sent by mail, is effective when deposited in the mail properly addressed with proper postage.
- 2 The written notice of cancellation need not take any particular form and, however expressed, it is effective if it shows that the student no longer wishes to be bound by the Enrollment Agreement.
- 3. You have the right to cancel your course of instruction, without any penalty or obligation, through attendance at the first-class session (the Course Start Date on p. 1 of Enrollment Agreement) or seven days after enrollment (the execution date of EnrollmentAgreement), whichever comes later.
- 4. If the Enrollment Agreement is canceled, the school will refund any money he/she paid, less the registration and course materials received by the student within 30 days after the notice of cancellation is received.

Student's Initials _____ Date ____ Initial only after you have had sufficient time to read and understand the information.



Los Angeles School Performance Fact Sheet (2018-2019)

User Experience Design (40 Hours)

Cost of Educational Program

Total charges for the program for students completing on-time in year of 2018: \$3,950 Total charges for the program for students completing on-time in year of 2019: \$3,950 Total charges may be higher for students that do not complete on-time.

Student's Initials	Date	Initial only after you have had sufficient time
		to read and understand the information.

Federal Aid

Students at General Assembly are not eligible for federal student loans. The U.S. Department of Education has determined that this institution does not meet the criteria that would allow its students to participate in federal aid programs.

Student's Initials_____Date____Initial only after you have had sufficient time to read and understand the information.

On-time Completion Rates (Graduation rates)

(includes data for the two calendar years prior to reporting)

Calendar Year	Number of Students Who Began the Program ¹	Students Available for Graduation ²	Number of On-time Graduates ³	On-time Completion Rate ⁴
2018	81	81	72	89%
2019	45	45	41	91%

Student's Initials _____ Date ____ Initial only after you have had sufficient time to read and understand the information.

Job Placement Rates

(includes data for the two calendar years prior to reporting)

Calendar Year	Number of Students Who Began the Program ¹	Number of On-Time Graduates ³	Graduates Available for Employment ⁷	Graduates Employed in the Field ⁹	Placement Rate % Employed in the Field
2018	-	-	-	-	-
2019	-	-	-	-	-



You may obtain from the institution a list of the employment positions determined to be in the field for which a student received education and training by contacting the Admissions team.

Gainful employment categories

(includes data for the two calendar years prior to reporting)

Part Time vs. Full Time Employment

Calendar Year	Graduates Employed in the field 20 to 29 hours per week	Graduates Employed in the field at least 30 hours per week	Total Graduates Employed in the Field
2018	-	-	-
2019	-		-

Not applicable. This program does not lead to employment. Single

Position vs. Concurrent Aggregated Positions

Calendar Year	Graduates Employed in field in a single position	Graduates Employed in the field in concurrent aggregated positions	Total Graduates Employed in the Field
2018	-	-	-
2019	-	-	-

Not applicable. This program does not lead to employment. Self-

Employed/Freelance Positions

Calendar Year	Graduates Employed who are self-employed or working freelance	Total Graduates Employed in the Field
2018	-	-
2019		-

Calendar	Graduates Employed who are employed by this institution, an employer owned by the institution, or an employer who shares ownership with the institution	Total Graduates Year Employed in the Field
2018	-	-
2019	-	-



Not applicable. This program does not lead to employment.

Student's Initials _____ Date ____ Initial only after you have had sufficient time to read and understand the information.

License Examination Passage Rates

(includes data for the two calendar years prior to reporting)

Calendar Year	First Available Exam Date ¹⁴	No of Graduates in Calendar Year	No. of Graduates Taking Exam ¹³	No. who Passed First Available Exam ¹⁶	No. who Failed First Available Exam	Passage Rate ¹⁵
2018	-	-	-	-	-	-
2019	-	-	-	-	-	-

Not applicable. This course does not have any licensure examinations as part of its educational goals.

Student's Initials	Date	Initial only after you have had sufficient time
		to read and understand the information.

Salary and Wage Information

Calendar	Graduates Available for Employment ⁷	Graduates Employed in the Field ⁹	Annual Salary Reported by Year Graduates Employed in the Field ¹¹
2018	-	-	-
2019	-	-	-

Not applicable. This program does not lead to employment.

Student's Initials_____Date____Initial only after you have had sufficient time to read and understand the information.

A list of sources used to substantiate salary disclosures is available from the school by contacting the Admissions team.

This fact sheet is filed with the Bureau for Private Postsecondary Education. Regardless of any information you may have relating to completion rates, placement rates, starting salaries, or license exam passage rates, this fact sheet contains the information as calculated pursuant to state law.



Any questions a student may have regarding this fact sheet that have not been satisfactorily answered by the institution may be directed to the Bureau for Private Postsecondary Education at 2535 Capitol Oaks Drive, Suite 400, Sacramento, CA 95833, www.bppe.ca.gov, toll- free telephone number (888) 370-7589 or by fax (916) 263-1897.

I have read and understand this School Performance Fact Sheet. The School Performance Fact Sheet was reviewed and discussed with a school official prior to signing an enrollment agreement.

Printed Name of Student		
Signature of Student	Date	
Signature and Title of School Official	Date	

Definitions

¹Number of Students Who Began the Program

The number of students who began a program who were scheduled to complete the program within 100% of the published program length within the reporting calendar year and excludes all students who canceled during the cancellation period.

² Students Available for Graduation

The number of students who began the program minus the number of students who have died, been incarcerated, or been called to active military duty.

³ Number of On-Time Graduates

The number of students who completed the program within 100% of the published program length within the reporting calendar year.

⁴ On-Time Completion Rate

The number of on-time graduates divided by the number of students available for graduation.

⁵150% Graduates

The number of students who completed the program within 150% of the program length (includes on-time graduates)—not applicable for GA.

⁶ 150% Completion Rate

The number of students who completed the program in the reported calendar year within 150% of the published program length, including on-time graduates, divided by the number of students available for graduation - not applicable for GA.



⁷ Graduates Available for Employment

The number of graduates minus the number of graduates unavailable for employment.

⁸ Graduates Unavailable for Employment

The graduates who, after graduation, die, become incarcerated, are called to active military duty, are international students that leave the United States or do not have a visa allowing employment in the United States, or are continuing their education in an accredited or bureau-approved postsecondary institution.

⁹ Graduates Employed in the Field

Graduates who beginning within six months after a student completes the applicable educational program are gainfully employed, whose employment has been reported, and for whom the institution has documented verification of employment. For occupations for which the state requires passing an examination, the six-month period begins after the announcement of the examination results for the first examination available after a student completes an applicable educational program.

¹⁰ Placement Rate Employed in the Field

Calculated by dividing the number of graduates gainfully employed in the field by the number of graduates available for employment.

¹¹ Salary

As reported by the graduate or graduate's employer.

¹²No Salary Information Reported

The number of graduates for whom, after making reasonable attempts, the school was not able to obtain salary information.

¹³Number of Graduates Taking Exam

The number of graduates who took the first available exam in the reported calendar year - not applicable for GA.

¹⁴ First Available Exam Date

The date for the first available exam after a student completed a program - not applicable for GA.

¹⁵ Passage Rate

The rate calculated by dividing the number of graduates who passed the exam by the number of graduates who took the reported licensing exam - not applicable for GA.

¹⁶Number Who Passed First Available Exam

The number of graduates who took and passed the first available licensing exam after completing the program - not applicable for GA.



Student's Right to Cancel

- Cancellation occurs when the student provides a written notice of cancellation at the address of attendance stated on the enrollment agreement. This can be done by email or by hand delivery. The written notice of cancellation, if sent by mail, is effective when deposited in the mail properly addressed with proper postage.
- 2 The written notice of cancellation need not take any particular form and, however expressed, it is effective if it shows that the student no longer wishes to be bound by the Enrollment Agreement.
- 3. You have the right to cancel your course of instruction, without any penalty or obligation, through attendance at the first-class session (the Course Start Date on p. 1 of Enrollment Agreement) or seven days after enrollment (the execution date of EnrollmentAgreement), whichever comes later.
- 4. If the Enrollment Agreement is canceled, the school will refund any money he/she paid, less the registration and course materials received by the student within 30 days after the notice of cancellation is received.

Student's Initials _____ Date ____ Initial only after you have had sufficient time to read and understand the information.



Los Angeles School Performance Fact Sheet (2018-2019)

Visual Design (32 Hours

Cost of Educational Program

Total charges for the program for students completing on-time in year of 2018: \$2,800 Total charges for the program for students completing on-time in year of 2019: \$2,800 Total charges may be higher for students that do not complete on-time.

Student's Initials	Date	Initial only after you have had sufficient time
		to read and understand the information.

Federal Aid

Students at General Assembly are not eligible for federal student loans. The U.S. Department of Education has determined that this institution does not meet the criteria that would allow its students to participate in federal aid programs.

Student's Initials_____Date____Initial only after you have had sufficient time to read and understand the information.

On-time Completion Rates (Graduation rates)

(includes data for the two calendar years prior to reporting)

Calendar Year	Number of Students Who Began the Program ¹	Students Available for Graduation ²	Number of On-time Graduates ³	On-time Completion Rate ⁴
2018	27	27	21	78%
2019	26	26	23	88%

Student's Initials _____ Date ____ Initial only after you have had sufficient time to read and understand the information.

Job Placement Rates

(includes data for the two calendar years prior to reporting)

Calendar Year	Number of Students Who Began the Program ¹	Number of On-Time Graduates ³	Graduates Available for Employment ⁷	Graduates Employed in the Field ⁹	Placement Rate % Employed in the Field ¹⁰
2018	-	-	-	-	-
2019	-	-	-	-	-



You may obtain from the institution a list of the employment positions determined to be in the field for which a student received education and training by contacting the Admissions team.

Gainful employment categories

(includes data for the two calendar years prior to reporting)

Part Time vs. Full Time Employment

Calendar Year	Graduates Employed in the field 20 to 29 hours per week	Graduates Employed in the field at least 30 hours per week	Total Graduates Employed in the Field
2018	-	-	-
2019	-		-

Not applicable. This program does not lead to employment. Single

Position vs. Concurrent Aggregated Positions

Calendar Year	Graduates Employed in field in a single position	Graduates Employed in the field in concurrent aggregated positions	Total Graduates Employed in the Field
2018	-	-	-
2019	-	-	-

Not applicable. This program does not lead to employment. Self-

Employed/Freelance Positions

Calendar Year	Graduates Employed who are self-employed or working freelance	Total Graduates Employed in the Field
2018	-	-
2019		-

Calendar	Graduates Employed who are employed by this institution, an employer owned by the institution, or an employer who shares ownership with the institution	Total Graduates Year Employed in the Field
2018	-	-
2019	-	-



Not applicable. This program does not lead to employment.

Student's Initials _____ Date ____ Initial only after you have had sufficient time to read and understand the information.

License Examination Passage Rates

(includes data for the two calendar years prior to reporting)

Calendar Year	First Available Exam Date ¹⁴	No of Graduates in Calendar Year	No. of Graduates Taking Exam ¹³	No. who Passed First Available Exam ¹⁶	No. who Failed First Available Exam	Passage Rate ¹⁵
2018	-	-	-	-	-	-
2019	-	-	-	-	-	-

Not applicable. This course does not have any licensure examinations as part of its educational goals.

Student's Initials	Date	Initial only after you have had sufficient time
		to read and understand the information.

Salary and Wage Information

Calendar	Graduates Available for Employment ⁷	Graduates Employed in the Field ⁹	Annual Salary Reported by Year Graduates Employed in the Field ¹¹
2018	-	-	-
2019	-	-	-

Not applicable. This program does not lead to employment.

Student's Initials_____Date____Initial only after you have had sufficient time to read and understand the information.

A list of sources used to substantiate salary disclosures is available from the school by contacting the Admissions team.

This fact sheet is filed with the Bureau for Private Postsecondary Education. Regardless of any information you may have relating to completion rates, placement rates, starting salaries, or license exam passage rates, this fact sheet contains the information as calculated pursuant to state law.



Any questions a student may have regarding this fact sheet that have not been satisfactorily answered by the institution may be directed to the Bureau for Private Postsecondary Education at 2535 Capitol Oaks Drive, Suite 400, Sacramento, CA 95833, www.bppe.ca.gov, toll- free telephone number (888) 370-7589 or by fax (916) 263-1897.

I have read and understand this School Performance Fact Sheet. The School Performance Fact Sheet was reviewed and discussed with a school official prior to signing an enrollment agreement.

Printed Name of Student		
Signature of Student	Date	
Signature and Title of School Official	Date	

Definitions

¹Number of Students Who Began the Program

The number of students who began a program who were scheduled to complete the program within 100% of the published program length within the reporting calendar year and excludes all students who canceled during the cancellation period.

² Students Available for Graduation

The number of students who began the program minus the number of students who have died, been incarcerated, or been called to active military duty.

³ Number of On-Time Graduates

The number of students who completed the program within 100% of the published program length within the reporting calendar year.

⁴ On-Time Completion Rate

The number of on-time graduates divided by the number of students available for graduation.

⁵150% Graduates

The number of students who completed the program within 150% of the program length (includes on-time graduates)—not applicable for GA.

⁶ 150% Completion Rate

The number of students who completed the program in the reported calendar year within 150% of the published program length, including on-time graduates, divided by the number of students available for graduation - not applicable for GA.



⁷ Graduates Available for Employment

The number of graduates minus the number of graduates unavailable for employment.

⁸ Graduates Unavailable for Employment

The graduates who, after graduation, die, become incarcerated, are called to active military duty, are international students that leave the United States or do not have a visa allowing employment in the United States, or are continuing their education in an accredited or bureau-approved postsecondary institution.

⁹ Graduates Employed in the Field

Graduates who beginning within six months after a student completes the applicable educational program are gainfully employed, whose employment has been reported, and for whom the institution has documented verification of employment. For occupations for which the state requires passing an examination, the six-month period begins after the announcement of the examination results for the first examination available after a student completes an applicable educational program.

¹⁰ Placement Rate Employed in the Field

Calculated by dividing the number of graduates gainfully employed in the field by the number of graduates available for employment.

¹¹ Salary

As reported by the graduate or graduate's employer.

¹²No Salary Information Reported

The number of graduates for whom, after making reasonable attempts, the school was not able to obtain salary information.

¹³Number of Graduates Taking Exam

The number of graduates who took the first available exam in the reported calendar year - not applicable for GA.

¹⁴ First Available Exam Date

The date for the first available exam after a student completed a program - not applicable for GA.

¹⁵ Passage Rate

The rate calculated by dividing the number of graduates who passed the exam by the number of graduates who took the reported licensing exam - not applicable for GA.

¹⁶Number Who Passed First Available Exam

The number of graduates who took and passed the first available licensing exam after completing the program - not applicable for GA.



Student's Right to Cancel

- Cancellation occurs when the student provides a written notice of cancellation at the address of attendance stated on the enrollment agreement. This can be done by email or by hand delivery. The written notice of cancellation, if sent by mail, is effective when deposited in the mail properly addressed with proper postage.
- 2 The written notice of cancellation need not take any particular form and, however expressed, it is effective if it shows that the student no longer wishes to be bound by the Enrollment Agreement.
- 3. You have the right to cancel your course of instruction, without any penalty or obligation, through attendance at the first-class session (the Course Start Date on p. 1 of Enrollment Agreement) or seven days after enrollment (the execution date of EnrollmentAgreement), whichever comes later.
- 4. If the Enrollment Agreement is canceled, the school will refund any money he/she paid, less the registration and course materials received by the student within 30 days after the notice of cancellation is received.

Student's Initials _____ Date ____ Initial only after you have had sufficient time to read and understand the information.



Los Angeles School Performance Fact Sheet (2018-2019)

Cybersecurity for Developers (40 Hours)

Cost of Educational Program

Total charges for the program for students completing on-time in year of 2018: \$3,950 Total charges for the program for students completing on-time in year of 2019: \$3,950 Total charges may be higher for students that do not complete on-time.

Student's Initials	Date	Initial only after you have had sufficient time	
		to read and understand the information.	

Federal Aid

Students at General Assembly are not eligible for federal student loans. The U.S. Department of Education has determined that this institution does not meet the criteria that would allow its students to participate in federal aid programs.

Student's Initials _____ Date ____ Initial only after you have had sufficient time to read and understand the information.

On-time Completion Rates (Graduation rates)

(includes data for the two calendar years prior to reporting)

Calendar Year	Number of Students Who Began the Program ¹	Students Available for Graduation ²	Number of On-time Graduates ³	On-time Completion Rate ⁴
2018	0	0	0	0%
2019	0	0	0	0%

Student's Initials _____ Date ____ Initial only after you have had sufficient time to read and understand the information.

Job Placement Rates

(includes data for the two calendar years prior to reporting)

Calendar Year	Number of Students Who Began the Program ¹	Number of On-Time Graduates ³	Graduates Available for Employment ⁷	Graduates Employed in the Field ⁹	Placement Rate % Employed in the Field
2018	-	-	-	-	-
2019	-	-	-	-	-



You may obtain from the institution a list of the employment positions determined to be in the field for which a student received education and training by contacting the Admissions team.

Gainful employment categories

(includes data for the two calendar years prior to reporting)

Part Time vs. Full Time Employment

Calendar Year	Graduates Employed in the field 20 to 29 hours per week	Graduates Employed in the field at least 30 hours per week	Total Graduates Employed in the Field
2018	-	-	-
2019	-		-

Not applicable. This program does not lead to employment. Single

Position vs. Concurrent Aggregated Positions

Calendar Year	Graduates Employed in field in a single position	Graduates Employed in the field in concurrent aggregated positions	Total Graduates Employed in the Field
2018	-	-	-
2019	-	-	-

Not applicable. This program does not lead to employment. Self-

Employed/Freelance Positions

Calendar Year	Graduates Employed who are self-employed or working freelance	Total Graduates Employed in the Field
2018	-	-
2019		-

Not applicable. This program does not lead to employment.

Calendar	Graduates Employed who are employed by this institution, an employer owned by the institution, or an employer who shares ownership with the institution	Total Graduates Year Employed in the Field
2018	-	-
2019	-	-



Not applicable. This program does not lead to employment.

Student's Initials _____ Date ____ Initial only after you have had sufficient time to read and understand the information.

License Examination Passage Rates

(includes data for the two calendar years prior to reporting)

Calendar Year	First Available Exam Date ¹⁴	No of Graduates in Calendar Year	No. of Graduates Taking Exam ¹³	No. who Passed First Available Exam ¹⁶	No. who Failed First Available Exam	Passage Rate ¹⁵
2018	-	-	-	-	-	-
2019	-	-	-	-	-	-

Not applicable. This course does not have any licensure examinations as part of its educational goals.

Student's Initials	Date	Initial only after you have had sufficient time
		to read and understand the information.

Salary and Wage Information

Calendar	Graduates Available for Employment ⁷	Graduates Employed in the Field ⁹	Annual Salary Reported by Year Graduates Employed in the Field ¹¹
2018	-	-	-
2019	-	-	-

Not applicable. This program does not lead to employment.

Student's Initials_____Date____Initial only after you have had sufficient time to read and understand the information.

A list of sources used to substantiate salary disclosures is available from the school by contacting the Admissions team.

This fact sheet is filed with the Bureau for Private Postsecondary Education. Regardless of any information you may have relating to completion rates, placement rates, starting salaries, or license exam passage rates, this fact sheet contains the information as calculated pursuant to state law.



Any questions a student may have regarding this fact sheet that have not been satisfactorily answered by the institution may be directed to the Bureau for Private Postsecondary Education at 2535 Capitol Oaks Drive, Suite 400, Sacramento, CA 95833, www.bppe.ca.gov, toll- free telephone number (888) 370-7589 or by fax (916) 263-1897.

I have read and understand this School Performance Fact Sheet. The School Performance Fact Sheet was reviewed and discussed with a school official prior to signing an enrollment agreement.

Printed Name of Student						
Signature of Student	Date					
Signature and Title of School Official	Date					

Definitions

¹Number of Students Who Began the Program

The number of students who began a program who were scheduled to complete the program within 100% of the published program length within the reporting calendar year and excludes all students who canceled during the cancellation period.

² Students Available for Graduation

The number of students who began the program minus the number of students who have died, been incarcerated, or been called to active military duty.

³ Number of On-Time Graduates

The number of students who completed the program within 100% of the published program length within the reporting calendar year.

⁴ On-Time Completion Rate

The number of on-time graduates divided by the number of students available for graduation.

⁵150% Graduates

The number of students who completed the program within 150% of the program length (includes on-time graduates)—not applicable for GA.

⁶ 150% Completion Rate

The number of students who completed the program in the reported calendar year within 150% of the published program length, including on-time graduates, divided by the number of students available for graduation - not applicable for GA.



⁷ Graduates Available for Employment

The number of graduates minus the number of graduates unavailable for employment.

⁸ Graduates Unavailable for Employment

The graduates who, after graduation, die, become incarcerated, are called to active military duty, are international students that leave the United States or do not have a visa allowing employment in the United States, or are continuing their education in an accredited or bureau-approved postsecondary institution.

⁹ Graduates Employed in the Field

Graduates who beginning within six months after a student completes the applicable educational program are gainfully employed, whose employment has been reported, and for whom the institution has documented verification of employment. For occupations for which the state requires passing an examination, the six-month period begins after the announcement of the examination results for the first examination available after a student completes an applicable educational program.

¹⁰ Placement Rate Employed in the Field

Calculated by dividing the number of graduates gainfully employed in the field by the number of graduates available for employment.

¹¹ Salary

As reported by the graduate or graduate's employer.

¹²No Salary Information Reported

The number of graduates for whom, after making reasonable attempts, the school was not able to obtain salary information.

¹³Number of Graduates Taking Exam

The number of graduates who took the first available exam in the reported calendar year - not applicable for GA.

¹⁴ First Available Exam Date

The date for the first available exam after a student completed a program - not applicable for GA.

¹⁵ Passage Rate

The rate calculated by dividing the number of graduates who passed the exam by the number of graduates who took the reported licensing exam - not applicable for GA.

¹⁶Number Who Passed First Available Exam

The number of graduates who took and passed the first available licensing exam after completing the program - not applicable for GA.



Student's Right to Cancel

- Cancellation occurs when the student provides a written notice of cancellation at the address of attendance stated on the enrollment agreement. This can be done by email or by hand delivery. The written notice of cancellation, if sent by mail, is effective when deposited in the mail properly addressed with proper postage.
- 2 The written notice of cancellation need not take any particular form and, however expressed, it is effective if it shows that the student no longer wishes to be bound by the Enrollment Agreement.
- 3. You have the right to cancel your course of instruction, without any penalty or obligation, through attendance at the first-class session (the Course Start Date on p. 1 of Enrollment Agreement) or seven days after enrollment (the execution date of EnrollmentAgreement), whichever comes later.
- 4. If the Enrollment Agreement is canceled, the school will refund any money he/she paid, less the registration and course materials received by the student within 30 days after the notice of cancellation is received.

Student's Initials _____ Date ____ Initial only after you have had sufficient time to read and understand the information.



Los Angeles School Performance Fact Sheet (2018-2019)

Python Programming (40 Hours)

Cost of Educational Program

Total charges for the program for students completing on-time in year of 2018: \$3,950 Total charges for the program for students completing on-time in year of 2019: \$3,950 Total charges may be higher for students that do not complete on-time.

Student's Initials	Date	Initial only after you have had sufficient time
		to read and understand the information.

Federal Aid

Students at General Assembly are not eligible for federal student loans. The U.S. Department of Education has determined that this institution does not meet the criteria that would allow its students to participate in federal aid programs.

Student's Initials_____Date____Initial only after you have had sufficient time to read and understand the information.

On-time Completion Rates (Graduation rates)

(includes data for the two calendar years prior to reporting)

Calendar Year	Number of Students Who Began the Program ¹	Students Available for Graduation ²	Number of On-time Graduates ³	On-time Completion Rate ⁴
2018	7	7	5	71%
2019	13	13	10	77%

Student's Initials _____ Date ____ Initial only after you have had sufficient time to read and understand the information.

Job Placement Rates

(includes data for the two calendar years prior to reporting)

Calendar Year	Number of Students Who Began the Program ¹	Number of On-Time Graduates ³	Graduates Available for Employment ⁷	Graduates Employed in the Field ⁹	Placement Rate % Employed in the Field ¹⁰
2018	-	-	-	-	-
2019	-	-	-	-	-

Not applicable. This program does not lead to employment.



You may obtain from the institution a list of the employment positions determined to be in the field for which a student received education and training by contacting the Admissions team.

Gainful employment categories

(includes data for the two calendar years prior to reporting)

Part Time vs. Full Time Employment

Calendar Year	Graduates Employed in the field 20 to 29 hours per week	Graduates Employed in the field at least 30 hours per week	Total Graduates Employed in the Field
2018	-	-	-
2019	-		-

Not applicable. This program does not lead to employment. Single

Position vs. Concurrent Aggregated Positions

Calendar Year	Graduates Employed in field in a single position	Graduates Employed in the field in concurrent aggregated positions	Total Graduates Employed in the Field
2018	-	-	-
2019	-	-	-

Not applicable. This program does not lead to employment. Self-

Employed/Freelance Positions

Calendar Year	Graduates Employed who are self-employed or working freelance	Total Graduates Employed in the Field
2018	-	-
2019		-

Not applicable. This program does not lead to employment.

Calendar	Graduates Employed who are employed by this institution, an employer owned by the institution, or an employer who shares ownership with the institution	Total Graduates Year Employed in the Field
2018	-	-
2019	-	-



Not applicable. This program does not lead to employment.

Student's Initials _____ Date ____ Initial only after you have had sufficient time to read and understand the information.

License Examination Passage Rates

(includes data for the two calendar years prior to reporting)

Calendar Year	First Available Exam Date ¹⁴	No of Graduates in Calendar Year	No. of Graduates Taking Exam ¹³	No. who Passed First Available Exam ¹⁶	No. who Failed First Available Exam	Passage Rate ¹⁵
2018	-	-	-	-	-	-
2019	-	-	-	-	-	-

Not applicable. This course does not have any licensure examinations as part of its educational goals.

Student's Initials	Date	Initial only after you have had sufficient time
		to read and understand the information.

Salary and Wage Information

Calendar	Graduates Available for Employment ⁷	Graduates Employed in the Field ⁹	Annual Salary Reported by Year Graduates Employed in the Field ¹¹
2018	-	-	-
2019	-	-	-

Not applicable. This program does not lead to employment.

Student's Initials_____Date____Initial only after you have had sufficient time to read and understand the information.

A list of sources used to substantiate salary disclosures is available from the school by contacting the Admissions team.

This fact sheet is filed with the Bureau for Private Postsecondary Education. Regardless of any information you may have relating to completion rates, placement rates, starting salaries, or license exam passage rates, this fact sheet contains the information as calculated pursuant to state law.



Any questions a student may have regarding this fact sheet that have not been satisfactorily answered by the institution may be directed to the Bureau for Private Postsecondary Education at 2535 Capitol Oaks Drive, Suite 400, Sacramento, CA 95833, www.bppe.ca.gov, toll- free telephone number (888) 370-7589 or by fax (916) 263-1897.

I have read and understand this School Performance Fact Sheet. The School Performance Fact Sheet was reviewed and discussed with a school official prior to signing an enrollment agreement.

Printed Name of Student		
Signature of Student	Date	
Signature and Title of School Official	Date	

Definitions

¹Number of Students Who Began the Program

The number of students who began a program who were scheduled to complete the program within 100% of the published program length within the reporting calendar year and excludes all students who canceled during the cancellation period.

² Students Available for Graduation

The number of students who began the program minus the number of students who have died, been incarcerated, or been called to active military duty.

³ Number of On-Time Graduates

The number of students who completed the program within 100% of the published program length within the reporting calendar year.

⁴ On-Time Completion Rate

The number of on-time graduates divided by the number of students available for graduation.

⁵150% Graduates

The number of students who completed the program within 150% of the program length (includes on-time graduates)—not applicable for GA.

⁶ 150% Completion Rate

The number of students who completed the program in the reported calendar year within 150% of the published program length, including on-time graduates, divided by the number of students available for graduation - not applicable for GA.



⁷ Graduates Available for Employment

The number of graduates minus the number of graduates unavailable for employment.

⁸ Graduates Unavailable for Employment

The graduates who, after graduation, die, become incarcerated, are called to active military duty, are international students that leave the United States or do not have a visa allowing employment in the United States, or are continuing their education in an accredited or bureau-approved postsecondary institution.

⁹ Graduates Employed in the Field

Graduates who beginning within six months after a student completes the applicable educational program are gainfully employed, whose employment has been reported, and for whom the institution has documented verification of employment. For occupations for which the state requires passing an examination, the six-month period begins after the announcement of the examination results for the first examination available after a student completes an applicable educational program.

¹⁰ Placement Rate Employed in the Field

Calculated by dividing the number of graduates gainfully employed in the field by the number of graduates available for employment.

¹¹ Salary

As reported by the graduate or graduate's employer.

¹²No Salary Information Reported

The number of graduates for whom, after making reasonable attempts, the school was not able to obtain salary information.

¹³Number of Graduates Taking Exam

The number of graduates who took the first available exam in the reported calendar year - not applicable for GA.

¹⁴ First Available Exam Date

The date for the first available exam after a student completed a program - not applicable for GA.

¹⁵ Passage Rate

The rate calculated by dividing the number of graduates who passed the exam by the number of graduates who took the reported licensing exam - not applicable for GA.

¹⁶Number Who Passed First Available Exam

The number of graduates who took and passed the first available licensing exam after completing the program - not applicable for GA.



Student's Right to Cancel

- Cancellation occurs when the student provides a written notice of cancellation at the address of attendance stated on the enrollment agreement. This can be done by email or by hand delivery. The written notice of cancellation, if sent by mail, is effective when deposited in the mail properly addressed with proper postage.
- 2 The written notice of cancellation need not take any particular form and, however expressed, it is effective if it shows that the student no longer wishes to be bound by the Enrollment Agreement.
- 3. You have the right to cancel your course of instruction, without any penalty or obligation, through attendance at the first-class session (the Course Start Date on p. 1 of Enrollment Agreement) or seven days after enrollment (the execution date of EnrollmentAgreement), whichever comes later.
- 4. If the Enrollment Agreement is canceled, the school will refund any money he/she paid, less the registration and course materials received by the student within 30 days after the notice of cancellation is received.

Student's Initials _____ Date ____ Initial only after you have had sufficient time to read and understand the information.



Los Angeles School Performance Fact Sheet (2018-2019)

React Development (40 Hours)

Cost of Educational Program

Total charges for the program for students completing on-time in year of 2018: \$3,950 Total charges for the program for students completing on-time in year of 2019: \$3,950 Total charges may be higher for students that do not complete on-time.

Student's Initials	Date	Initial only after you have had sufficient time
		to read and understand the information.

Federal Aid

Students at General Assembly are not eligible for federal student loans. The U.S. Department of Education has determined that this institution does not meet the criteria that would allow its students to participate in federal aid programs.

Student's Initials_____Date____Initial only after you have had sufficient time to read and understand the information.

On-time Completion Rates (Graduation rates)

(includes data for the two calendar years prior to reporting)

Calendar Year	Number of Students Who Began the Program ¹	Students Available for Graduation ²	Number of On-time Graduates ³	On-time Completion Rate ⁴
2018	0	0	0	0%
2019	0	0	0	0%

Student's Initials_____Date____Initial only after you have had sufficient time to read and understand the information.

Job Placement Rates

(includes data for the two calendar years prior to reporting)

Calendar Year	Number of Students Who Began the Program ¹	Number of On-Time Graduates ³	Graduates Available for Employment ⁷	Graduates Employed in the Field ⁹	Placement Rate % Employed in the Field ¹⁰
2018	-	-	-	-	-
2019	-	-	-	-	-

Not applicable. This program does not lead to employment.



You may obtain from the institution a list of the employment positions determined to be in the field for which a student received education and training by contacting the Admissions team.

Gainful employment categories

(includes data for the two calendar years prior to reporting)

Part Time vs. Full Time Employment

Calendar Year	Graduates Employed in the field 20 to 29 hours per week	Graduates Employed in the field at least 30 hours per week	Total Graduates Employed in the Field
2018	-	-	-
2019	-		-

Not applicable. This program does not lead to employment. Single

Position vs. Concurrent Aggregated Positions

Calendar Year	Graduates Employed in field in a single position	Graduates Employed in the field in concurrent aggregated positions	Total Graduates Employed in the Field
2018	-	-	-
2019	-	-	-

Not applicable. This program does not lead to employment. Self-

Employed/Freelance Positions

Calendar Year	Graduates Employed who are self-employed or working freelance	Total Graduates Employed in the Field
2018	-	-
2019		-

Not applicable. This program does not lead to employment.

Calendar	Graduates Employed who are employed by this institution, an employer owned by the institution, or an employer who shares ownership with the institution	Total Graduates Year Employed in the Field
2018	-	-
2019	-	-



Not applicable. This program does not lead to employment.

Student's Initials _____ Date ____ Initial only after you have had sufficient time to read and understand the information.

License Examination Passage Rates

(includes data for the two calendar years prior to reporting)

Calendar Year	First Available Exam Date ¹⁴	No of Graduates in Calendar Year	No. of Graduates Taking Exam ¹³	No. who Passed First Available Exam ¹⁶	No. who Failed First Available Exam	Passage Rate ¹⁵
2018	-	-	-	-	-	-
2019	-	-	-	-	-	-

Not applicable. This course does not have any licensure examinations as part of its educational goals.

Student's Initials	Date	Initial only after you have had sufficient time
		to read and understand the information.

Salary and Wage Information

Calendar	Graduates Available for Employment ⁷	Graduates Employed in the Field ⁹	Annual Salary Reported by Year Graduates Employed in the Field ¹¹
2018	-	-	-
2019	-	-	-

Not applicable. This program does not lead to employment.

Student's Initials_____Date____Initial only after you have had sufficient time to read and understand the information.

A list of sources used to substantiate salary disclosures is available from the school by contacting the Admissions team.

This fact sheet is filed with the Bureau for Private Postsecondary Education. Regardless of any information you may have relating to completion rates, placement rates, starting salaries, or license exam passage rates, this fact sheet contains the information as calculated pursuant to state law.



Any questions a student may have regarding this fact sheet that have not been satisfactorily answered by the institution may be directed to the Bureau for Private Postsecondary Education at 2535 Capitol Oaks Drive, Suite 400, Sacramento, CA 95833, www.bppe.ca.gov, toll- free telephone number (888) 370-7589 or by fax (916) 263-1897.

I have read and understand this School Performance Fact Sheet. The School Performance Fact Sheet was reviewed and discussed with a school official prior to signing an enrollment agreement.

Printed Name of Student		
Signature of Student	Date	
Signature and Title of School Official	Date	

Definitions

¹Number of Students Who Began the Program

The number of students who began a program who were scheduled to complete the program within 100% of the published program length within the reporting calendar year and excludes all students who canceled during the cancellation period.

² Students Available for Graduation

The number of students who began the program minus the number of students who have died, been incarcerated, or been called to active military duty.

³ Number of On-Time Graduates

The number of students who completed the program within 100% of the published program length within the reporting calendar year.

⁴ On-Time Completion Rate

The number of on-time graduates divided by the number of students available for graduation.

⁵150% Graduates

The number of students who completed the program within 150% of the program length (includes on-time graduates)—not applicable for GA.

⁶ 150% Completion Rate

The number of students who completed the program in the reported calendar year within 150% of the published program length, including on-time graduates, divided by the number of students available for graduation - not applicable for GA.



⁷ Graduates Available for Employment

The number of graduates minus the number of graduates unavailable for employment.

⁸ Graduates Unavailable for Employment

The graduates who, after graduation, die, become incarcerated, are called to active military duty, are international students that leave the United States or do not have a visa allowing employment in the United States, or are continuing their education in an accredited or bureau-approved postsecondary institution.

⁹ Graduates Employed in the Field

Graduates who beginning within six months after a student completes the applicable educational program are gainfully employed, whose employment has been reported, and for whom the institution has documented verification of employment. For occupations for which the state requires passing an examination, the six-month period begins after the announcement of the examination results for the first examination available after a student completes an applicable educational program.

¹⁰ Placement Rate Employed in the Field

Calculated by dividing the number of graduates gainfully employed in the field by the number of graduates available for employment.

¹¹ Salary

As reported by the graduate or graduate's employer.

¹²No Salary Information Reported

The number of graduates for whom, after making reasonable attempts, the school was not able to obtain salary information.

¹³Number of Graduates Taking Exam

The number of graduates who took the first available exam in the reported calendar year - not applicable for GA.

¹⁴ First Available Exam Date

The date for the first available exam after a student completed a program - not applicable for GA.

¹⁵ Passage Rate

The rate calculated by dividing the number of graduates who passed the exam by the number of graduates who took the reported licensing exam - not applicable for GA.

¹⁶Number Who Passed First Available Exam

The number of graduates who took and passed the first available licensing exam after completing the program - not applicable for GA.



Student's Right to Cancel

- Cancellation occurs when the student provides a written notice of cancellation at the address of attendance stated on the enrollment agreement. This can be done by email or by hand delivery. The written notice of cancellation, if sent by mail, is effective when deposited in the mail properly addressed with proper postage.
- 2 The written notice of cancellation need not take any particular form and, however expressed, it is effective if it shows that the student no longer wishes to be bound by the Enrollment Agreement.
- 3. You have the right to cancel your course of instruction, without any penalty or obligation, through attendance at the first-class session (the Course Start Date on p. 1 of Enrollment Agreement) or seven days after enrollment (the execution date of EnrollmentAgreement), whichever comes later.
- 4. If the Enrollment Agreement is canceled, the school will refund any money he/she paid, less the registration and course materials received by the student within 30 days after the notice of cancellation is received.

Student's Initials _____ Date ____ Initial only after you have had sufficient time to read and understand the information.

2018-2019 San Diego School Performance Fact Sheets

GENERAL ASSEMBLY



San Diego School Performance Fact Sheet (2018-2019)

User Experience Design Immersive (400 Hours)

Cost of Educational Program

Total charges for the program for students completing on-time in year of 2018: \$14,950 Total charges for the program for students completing on-time in year of 2019: \$14,950 Total charges may be higher for students that do not complete on-time.

Student's Initials	Date	Initial only after you have had sufficient time
		to read and understand the information.

Federal Aid

Students at General Assembly are not eligible for federal student loans. The U.S. Department of Education has determined that this institution does not meet the criteria that would allow its students to participate in federal aid programs.

Student's Initials _____ Date ____ Initial only after you have had sufficient time to read and understand the information.

On-time Completion Rates (Graduation rates)

(includes data for the two calendar years prior to reporting)

Calendar Year	Number of Students Who Began the Program ¹	Students Available for Graduation ²	Number of On-time Graduates ³	On-time Completion Rate ⁴
2018	0	0	0	0%
2019	0	0	0	0%

Student's Initials _____ Date ____ Initial only after you have had sufficient time to read and understand the information.

Job Placement Rates

(includes data for the two calendar years prior to reporting)

Calendar Year	Number of Students Who Began the Program ¹	Number of On-Time Graduates ³	Graduates Available for Employment ⁷	Graduates Employed in the Field ⁹	Placement Rate % Employed in the Field ¹⁰
2018	0	0	0	0	0%
2019	0	0	0	0	0%



You may obtain from the institution a list of the employment positions determined to be in the field for which a student received education and training by contacting the Admissions team.

Gainful employment categories

(includes data for the two calendar years prior to reporting)

Part Time vs. Full Time Employment

Calendar Year	Graduates Employed in the field 20 to 29 hours per week	Graduates Employed in the field at least 30 hours per week	Total Graduates Employed in the Field
2018	0	0	0
2019	0	0	0

Single Position vs. Concurrent Aggregated Positions

Calendar Year	Graduates Employed in field in a single position	Graduates Employed in the field in concurrent aggregated positions	Total Graduates Employed in the Field
2018	0	0	0
2019	0	0	0

Self-Employed/Freelance Positions

Calendar Year	Graduates Employed who are self-employed or working freelance	Total Graduates Employed in the Field
2018	0	0
2019	0	0

Institutional Employment

Calendar	Graduates Employed who are employed by this institution, an employer owned by the institution, or an employer who shares ownership with the institution	Total Graduates Year Employed in the Field
2018	0	0
2019	0	0

Student's Initials_____Date____Initial only after you have had sufficient time to read and understand the information.



License Examination Passage Rates

(includes data for the two calendar years prior to reporting)

Calendar Year	First Available Exam Date ¹⁴	No of Graduates in Calendar Year	No. of Graduates Taking Exam ¹³	No. who Passed First Available Exam ¹⁶	No. who Failed First Available Exam	Passage Rate ¹⁵
2018	-	-	-	-	-	-
2019	-	-	-	-	-	-

Not applicable. This course does not have any licensure examinations as part of its educational goals.

Student's Initials _____ Date ____ Initial only after you have had sufficient time to read and understand the information.

Salary and Wage Information

Calendar Year	Graduates Available for Employment 7	Graduates Employed in the Field	Annual Salary Reported by Graduates Employed in the Field ¹¹			
			\$20,000- \$24,999	\$25,000- \$29,999	\$30,000- \$34,999	
2018	0	0	0	0	0	
2019	0	0	0	0	0	
			\$35,000- \$39,999	\$40,000- \$44,999	\$45,000- \$49,999	
2018	0	0	0	0	0	
2019	0	0	0	0	0	
			\$50,000- \$54,999	\$55,000- \$59,999	\$60,000- \$64,999	
2018	0	0	0	0	0	
2019	0	0	0	0	0	

Student's Initials_____Date____Initial only after you have had sufficient time to read and understand the information.



A list of sources used to substantiate salary disclosures is available from the school by contacting the Admissions team.

This fact sheet is filed with the Bureau for Private Postsecondary Education. Regardless of any information you may have relating to completion rates, placement rates, starting salaries, or license exam passage rates, this fact sheet contains the information as calculated pursuant to state law.

Any questions a student may have regarding this fact sheet that have not been satisfactorily answered by the institution may be directed to the Bureau for Private Postsecondary Education at 2535 Capitol Oaks Drive, Suite 400, Sacramento, CA 95833, www.bppe.ca.gov, toll- free telephone number (888) 370-7589 or by fax (916) 263-1897.

I have read and understand this School Performance Fact Sheet. The School Performance Fact Sheet was reviewed and discussed with a school official prior to signing an enrollment agreement.

Printed Name of Student		
Signature of Student	Date	
Signature and Title of School Official	Date	

Definitions

¹Number of Students Who Began the Program

The number of students who began a program who were scheduled to complete the program within 100% of the published program length within the reporting calendar year and excludes all students who canceled during the cancellation period.

² Students Available for Graduation

The number of students who began the program minus the number of students who have died, been incarcerated, or been called to active military duty.

³ Number of On-Time Graduates

The number of students who completed the program within 100% of the published program length within the reporting calendar year.



⁴ On-Time Completion Rate

The number of on-time graduates divided by the number of students available for graduation.

⁵150% Graduates

The number of students who completed the program within 150% of the program length (includes on-time graduates)—not applicable for GA.

⁶150% Completion Rate

The number of students who completed the program in the reported calendar year within 150% of the published program length, including on-time graduates, divided by the number of students available for graduation - not applicable for GA.

⁷ Graduates Available for Employment

The number of graduates minus the number of graduates unavailable for employment.

⁸ Graduates Unavailable for Employment

The graduates who, after graduation, die, become incarcerated, are called to active military duty, are international students that leave the United States or do not have a visa allowing employment in the United States, or are continuing their education in an accredited or bureau-approved postsecondary institution.

⁹ Graduates Employed in the Field

Graduates who beginning within six months after a student completes the applicable educational program are gainfully employed, whose employment has been reported, and for whom the institution has documented verification of employment. For occupations for which the state requires passing an examination, the six-month period begins after the announcement of the examination results for the first examination available after a student completes an applicable educational program.

¹⁰ Placement Rate Employed in the Field

Calculated by dividing the number of graduates gainfully employed in the field by the number of graduates available for employment.

¹¹ Salary

As reported by the graduate or graduate's employer.

¹² No Salary Information Reported

The number of graduates for whom, after making reasonable attempts, the school was not able to obtain salary information.

¹³Number of Graduates Taking Exam

The number of graduates who took the first available exam in the reported calendar year - not applicable for GA.



¹⁴ First Available Exam Date

The date for the first available exam after a student completed a program - not applicable for GA.

¹⁵ Passage Rate

The rate calculated by dividing the number of graduates who passed the exam by the number of graduates who took the reported licensing exam - not applicable for GA.

¹⁶Number Who Passed First Available Exam

The number of graduates who took and passed the first available licensing exam after completing the program - not applicable for GA.



- Cancellation occurs when the student provides a written notice of cancellation at the address of attendance stated on the enrollment agreement. This can be done by email or by hand delivery. The written notice of cancellation, if sent by mail, is effective when deposited in the mail properly addressed with proper postage.
- 2 The written notice of cancellation need not take any particular form and, however expressed, it is effective if it shows that the student no longer wishes to be bound by the Enrollment Agreement.
- 3. You have the right to cancel your course of instruction, without any penalty or obligation, through attendance at the first-class session (the Course Start Date on p. 1 of Enrollment Agreement) or seven days after enrollment (the execution date of EnrollmentAgreement), whichever comes later.
- 4. If the Enrollment Agreement is canceled, the school will refund any money he/she paid, less the registration and course materials received by the student within 30 days after the notice of cancellation is received.

Student's Initials _____ Date ____ Initial only after you have had sufficient time to read and understand the information.



San Diego School Performance Fact Sheet (2018-2019)

Software Engineering Immersive (480 Hours)

Cost of Educational Program

Total charges for the program for students completing on-time in year of 2018: \$14,950 Total charges for the program for students completing on-time in year of 2019: \$14,950 Total charges may be higher for students that do not complete on-time.

Student's Initials	Date	Initial only after you have had sufficient time
		to read and understand the information.

Federal Aid

Students at General Assembly are not eligible for federal student loans. The U.S. Department of Education has determined that this institution does not meet the criteria that would allow its students to participate in federal aid programs.

Student's Initials _____ Date ____ Initial only after you have had sufficient time to read and understand the information.

On-time Completion Rates (Graduation rates)

(includes data for the two calendar years prior to reporting)

Calendar Year	Number of Students Who Began the Program ¹	Students Available for Graduation ²	Number of On-time Graduates ³	On-time Completion Rate ⁴
2018	0	0	0	0%
2019	0	0	0	0%

Student's Initials _____ Date ____ Initial only after you have had sufficient time to read and understand the information.

Job Placement Rates

(includes data for the two calendar years prior to reporting)

Calendar Year	Number of Students Who Began the Program ¹	Number of On-Time Graduates ³	Graduates Available for Employment ⁷	Graduates Employed in the Field ⁹	Placement Rate % Employed in the Field ¹⁰
2018	0	0	0	0	0%
2019	0	0	0	0	0%



You may obtain from the institution a list of the employment positions determined to be in the field for which a student received education and training by contacting the Admissions team.

Gainful employment categories

(includes data for the two calendar years prior to reporting)

Part Time vs. Full Time Employment

Calendar Year	Graduates Employed in the field 20 to 29 hours per week	Graduates Employed in the field at least 30 hours per week	Total Graduates Employed in the Field
2018	0	0	0
2019	0	0	0

Single Position vs. Concurrent Aggregated Positions

Calendar Year	Graduates Employed in field in a single position	Graduates Employed in the field in concurrent aggregated positions	Total Graduates Employed in the Field
2018	0	0	0
2019	0	0	0

Self-Employed/Freelance Positions

Calendar Year	Graduates Employed who are self-employed or working freelance	Total Graduates Employed in the Field
2018	0	0
2019	0	0

Institutional Employment

Calendar	Graduates Employed who are employed by this institution, an employer owned by the institution, or an employer who shares ownership with the institution	Total Graduates Year Employed in the Field
2018	0	0
2019	0	0

Student's Initials_____Date____Initial only after you have had sufficient time to read and understand the information.



License Examination Passage Rates

(includes data for the two calendar years prior to reporting)

Calendar Year	First Available Exam Date ¹⁴	No of Graduates in Calendar Year	No. of Graduates Taking Exam ¹³	No. who Passed First Available Exam ¹⁶	No. who Failed First Available Exam	Passage Rate ¹⁵
2018	-	-	-	-	-	-
2019	-	-	-	-	-	-

Not applicable. This course does not have any licensure examinations as part of its educational goals.

Student's Initials _____ Date ____ Initial only after you have had sufficient time to read and understand the information.

Salary and Wage Information

Calendar Year	Graduates Available for Employment 7	Graduates Employed in the Field	Annual Salary Reported by Graduates Employed in the Field ¹¹		
			\$20,000- \$24,999	\$25,000- \$29,999	\$30,000- \$34,999
2018	0	0	0	0	0
2019	0	0	0	0	0
			\$35,000- \$39,999	\$40,000- \$44,999	\$45,000- \$49,999
2018	0	0	0	0	0
2019	0	0	0	0	0
			\$50,000- \$54,999	\$55,000- \$59,999	\$60,000- \$64,999
2018	0	0	0	0	0
2019	0	0	0	0	0

Student's Initials_____Date____Initial only after you have had sufficient time to read and understand the information.



A list of sources used to substantiate salary disclosures is available from the school by contacting the Admissions team.

This fact sheet is filed with the Bureau for Private Postsecondary Education. Regardless of any information you may have relating to completion rates, placement rates, starting salaries, or license exam passage rates, this fact sheet contains the information as calculated pursuant to state law.

Any questions a student may have regarding this fact sheet that have not been satisfactorily answered by the institution may be directed to the Bureau for Private Postsecondary Education at 2535 Capitol Oaks Drive, Suite 400, Sacramento, CA 95833, www.bppe.ca.gov, toll- free telephone number (888) 370-7589 or by fax (916) 263-1897.

I have read and understand this School Performance Fact Sheet. The School Performance Fact Sheet was reviewed and discussed with a school official prior to signing an enrollment agreement.

Printed Name of Student		
Signature of Student	Date	
Signature and Title of School Official	Date	

Definitions

¹Number of Students Who Began the Program

The number of students who began a program who were scheduled to complete the program within 100% of the published program length within the reporting calendar year and excludes all students who canceled during the cancellation period.

² Students Available for Graduation

The number of students who began the program minus the number of students who have died, been incarcerated, or been called to active military duty.

³ Number of On-Time Graduates

The number of students who completed the program within 100% of the published program length within the reporting calendar year.



⁴ On-Time Completion Rate

The number of on-time graduates divided by the number of students available for graduation.

⁵150% Graduates

The number of students who completed the program within 150% of the program length (includes on-time graduates)—not applicable for GA.

⁶150% Completion Rate

The number of students who completed the program in the reported calendar year within 150% of the published program length, including on-time graduates, divided by the number of students available for graduation - not applicable for GA.

⁷ Graduates Available for Employment

The number of graduates minus the number of graduates unavailable for employment.

⁸ Graduates Unavailable for Employment

The graduates who, after graduation, die, become incarcerated, are called to active military duty, are international students that leave the United States or do not have a visa allowing employment in the United States, or are continuing their education in an accredited or bureau-approved postsecondary institution.

⁹ Graduates Employed in the Field

Graduates who beginning within six months after a student completes the applicable educational program are gainfully employed, whose employment has been reported, and for whom the institution has documented verification of employment. For occupations for which the state requires passing an examination, the six-month period begins after the announcement of the examination results for the first examination available after a student completes an applicable educational program.

¹⁰ Placement Rate Employed in the Field

Calculated by dividing the number of graduates gainfully employed in the field by the number of graduates available for employment.

¹¹ Salary

As reported by the graduate or graduate's employer.

¹² No Salary Information Reported

The number of graduates for whom, after making reasonable attempts, the school was not able to obtain salary information.

¹³Number of Graduates Taking Exam

The number of graduates who took the first available exam in the reported calendar year - not applicable for GA.



¹⁴ First Available Exam Date

The date for the first available exam after a student completed a program - not applicable for GA.

¹⁵ Passage Rate

The rate calculated by dividing the number of graduates who passed the exam by the number of graduates who took the reported licensing exam - not applicable for GA.

¹⁶Number Who Passed First Available Exam

The number of graduates who took and passed the first available licensing exam after completing the program - not applicable for GA.



- Cancellation occurs when the student provides a written notice of cancellation at the address of attendance stated on the enrollment agreement. This can be done by email or by hand delivery. The written notice of cancellation, if sent by mail, is effective when deposited in the mail properly addressed with proper postage.
- 2 The written notice of cancellation need not take any particular form and, however expressed, it is effective if it shows that the student no longer wishes to be bound by the Enrollment Agreement.
- 3. You have the right to cancel your course of instruction, without any penalty or obligation, through attendance at the first-class session (the Course Start Date on p. 1 of Enrollment Agreement) or seven days after enrollment (the execution date of EnrollmentAgreement), whichever comes later.
- 4. If the Enrollment Agreement is canceled, the school will refund any money he/she paid, less the registration and course materials received by the student within 30 days after the notice of cancellation is received.

Student's Initials _____ Date ____ Initial only after you have had sufficient time to read and understand the information.



San Diego School Performance Fact Sheet (2018-2019)

Data Science Immersive (480 Hours)

Cost of Educational Program

Total charges for the program for students completing on-time in year of 2018: \$15,950 Total charges for the program for students completing on-time in year of 2019: \$15,950 Total charges may be higher for students that do not complete on-time.

Student's Initials	Date	Initial only after you have had sufficient time
		to read and understand the information.

Federal Aid

Students at General Assembly are not eligible for federal student loans. The U.S. Department of Education has determined that this institution does not meet the criteria that would allow its students to participate in federal aid programs.

Student's Initials_____Date____Initial only after you have had sufficient time to read and understand the information.

On-time Completion Rates (Graduation rates)

(includes data for the two calendar years prior to reporting)

Calendar Year	Number of Students Who Began the Program ¹	Students Available for Graduation ²	Number of On-time Graduates ³	On-time Completion Rate ⁴
2018	0	0	0	0%
2019	0	0	0	0%

Student's Initials _____ Date ____ Initial only after you have had sufficient time to read and understand the information.

Job Placement Rates

(includes data for the two calendar years prior to reporting)

Calendar Year	Number of Students Who Began the Program ¹	Number of On-Time Graduates ³	Graduates Available for Employment ⁷	Graduates Employed in the Field ⁹	Placement Rate % Employed in the Field ¹⁰
2018	0	0	0	0	0%
2019	0	0	0	0	0%



You may obtain from the institution a list of the employment positions determined to be in the field for which a student received education and training by contacting the Admissions team.

Gainful employment categories

(includes data for the two calendar years prior to reporting)

Part Time vs. Full Time Employment

Calendar Year	Graduates Employed in the field 20 to 29 hours per week	Graduates Employed in the field at least 30 hours per week	Total Graduates Employed in the Field
2018	0	0	0
2019	0	0	0

Single Position vs. Concurrent Aggregated Positions

Calendar Year	Graduates Employed in field in a single position	Graduates Employed in the field in concurrent aggregated positions	Total Graduates Employed in the Field
2018	0	0	0
2019	0	0	0

Self-Employed/Freelance Positions

Calendar Year	Graduates Employed who are self-employed or working freelance	Total Graduates Employed in the Field
2018	0	0
2019	0	0

Institutional Employment

Calendar	Graduates Employed who are employed by this institution, an employer owned by the institution, or an employer who shares ownership with the institution	Total Graduates Year Employed in the Field
2018	0	0
2019	0	0

Student's Initials_____Date____Initial only after you have had sufficient time to read and understand the information.



License Examination Passage Rates

(includes data for the two calendar years prior to reporting)

Calendar Year	First Available Exam Date ¹⁴	No of Graduates in Calendar Year	No. of Graduates Taking Exam ¹³	No. who Passed First Available Exam ¹⁶	No. who Failed First Available Exam	Passage Rate ¹⁵
2018	-	-	-	-	-	-
2019	-	-	-	-	-	-

Not applicable. This course does not have any licensure examinations as part of its educational goals.

Student's Initials _____ Date ____ Initial only after you have had sufficient time to read and understand the information.

Salary and Wage Information

Calendar Year	Graduates Available for Employment 7	Graduates Employed in the Field	Annual Salary Reported by Graduates Employed in the Field ¹¹		
			\$20,000- \$24,999	\$25,000- \$29,999	\$30,000- \$34,999
2018	0	0	0	0	0
2019	0	0	0	0	0
			\$35,000- \$39,999	\$40,000- \$44,999	\$45,000- \$49,999
2018	0	0	0	0	0
2019	0	0	0	0	0
			\$50,000- \$54,999	\$55,000- \$59,999	\$60,000- \$64,999
2018	0	0	0	0	0
2019	0	0	0	0	0

Student's Initials_____Date____Initial only after you have had sufficient time to read and understand the information.



A list of sources used to substantiate salary disclosures is available from the school by contacting the Admissions team.

This fact sheet is filed with the Bureau for Private Postsecondary Education. Regardless of any information you may have relating to completion rates, placement rates, starting salaries, or license exam passage rates, this fact sheet contains the information as calculated pursuant to state law.

Any questions a student may have regarding this fact sheet that have not been satisfactorily answered by the institution may be directed to the Bureau for Private Postsecondary Education at 2535 Capitol Oaks Drive, Suite 400, Sacramento, CA 95833, www.bppe.ca.gov, toll- free telephone number (888) 370-7589 or by fax (916) 263-1897.

I have read and understand this School Performance Fact Sheet. The School Performance Fact Sheet was reviewed and discussed with a school official prior to signing an enrollment agreement.

Printed Name of Student		
Signature of Student	Date	
Signature and Title of School Official	Date	

Definitions

¹Number of Students Who Began the Program

The number of students who began a program who were scheduled to complete the program within 100% of the published program length within the reporting calendar year and excludes all students who canceled during the cancellation period.

² Students Available for Graduation

The number of students who began the program minus the number of students who have died, been incarcerated, or been called to active military duty.

³ Number of On-Time Graduates

The number of students who completed the program within 100% of the published program length within the reporting calendar year.



⁴ On-Time Completion Rate

The number of on-time graduates divided by the number of students available for graduation.

⁵150% Graduates

The number of students who completed the program within 150% of the program length (includes on-time graduates)—not applicable for GA.

⁶150% Completion Rate

The number of students who completed the program in the reported calendar year within 150% of the published program length, including on-time graduates, divided by the number of students available for graduation - not applicable for GA.

⁷ Graduates Available for Employment

The number of graduates minus the number of graduates unavailable for employment.

⁸ Graduates Unavailable for Employment

The graduates who, after graduation, die, become incarcerated, are called to active military duty, are international students that leave the United States or do not have a visa allowing employment in the United States, or are continuing their education in an accredited or bureau-approved postsecondary institution.

⁹ Graduates Employed in the Field

Graduates who beginning within six months after a student completes the applicable educational program are gainfully employed, whose employment has been reported, and for whom the institution has documented verification of employment. For occupations for which the state requires passing an examination, the six-month period begins after the announcement of the examination results for the first examination available after a student completes an applicable educational program.

¹⁰ Placement Rate Employed in the Field

Calculated by dividing the number of graduates gainfully employed in the field by the number of graduates available for employment.

¹¹ Salary

As reported by the graduate or graduate's employer.

¹² No Salary Information Reported

The number of graduates for whom, after making reasonable attempts, the school was not able to obtain salary information.

¹³Number of Graduates Taking Exam

The number of graduates who took the first available exam in the reported calendar year - not applicable for GA.



¹⁴ First Available Exam Date

The date for the first available exam after a student completed a program - not applicable for GA.

¹⁵ Passage Rate

The rate calculated by dividing the number of graduates who passed the exam by the number of graduates who took the reported licensing exam - not applicable for GA.

¹⁶Number Who Passed First Available Exam

The number of graduates who took and passed the first available licensing exam after completing the program - not applicable for GA.



- Cancellation occurs when the student provides a written notice of cancellation at the address of attendance stated on the enrollment agreement. This can be done by email or by hand delivery. The written notice of cancellation, if sent by mail, is effective when deposited in the mail properly addressed with proper postage.
- 2 The written notice of cancellation need not take any particular form and, however expressed, it is effective if it shows that the student no longer wishes to be bound by the Enrollment Agreement.
- 3. You have the right to cancel your course of instruction, without any penalty or obligation, through attendance at the first-class session (the Course Start Date on p. 1 of Enrollment Agreement) or seven days after enrollment (the execution date of EnrollmentAgreement), whichever comes later.
- 4. If the Enrollment Agreement is canceled, the school will refund any money he/she paid, less the registration and course materials received by the student within 30 days after the notice of cancellation is received.

Student's Initials _____ Date ____ Initial only after you have had sufficient time to read and understand the information.



San Diego School Performance Fact Sheet (2018-2019)

Cybersecurity for Developers (40 Hours)

Cost of Educational Program

Total charges for the program for students completing on-time in year of 2018: \$3,950 Total charges for the program for students completing on-time in year of 2019: \$3,950 Total charges may be higher for students that do not complete on-time.

Student's Initials	Date	Initial only after you have had sufficient time
		to read and understand the information.

Federal Aid

Students at General Assembly are not eligible for federal student loans. The U.S. Department of Education has determined that this institution does not meet the criteria that would allow its students to participate in federal aid programs.

Student's Initials_____Date____Initial only after you have had sufficient time to read and understand the information.

On-time Completion Rates (Graduation rates)

(includes data for the two calendar years prior to reporting)

Calendar Year	Number of Students Who Began the Program ¹	Students Available for Graduation ²	Number of On-time Graduates ³	On-time Completion Rate ⁴
2018	0	0	0	0%
2019	0	0	0	0%

Student's Initials_____Date____Initial only after you have had sufficient time to read and understand the information.

Job Placement Rates

(includes data for the two calendar years prior to reporting)

Calendar Year	Number of Students Who Began the Program ¹	Number of On-Time Graduates ³	Graduates Available for Employment ⁷	Graduates Employed in the Field ⁹	Placement Rate % Employed in the Field
2018	-	-	-	-	-
2019	-	-	-	-	-

Not applicable. This program does not lead to employment.



You may obtain from the institution a list of the employment positions determined to be in the field for which a student received education and training by contacting the Admissions team.

Gainful employment categories

(includes data for the two calendar years prior to reporting)

Part Time vs. Full Time Employment

Calendar Year	Graduates Employed in the field 20 to 29 hours per week	Graduates Employed in the field at least 30 hours per week	Total Graduates Employed in the Field
2018	-	-	-
2019		-	-

Not applicable. This program does not lead to employment. Single

Position vs. Concurrent Aggregated Positions

Calendar Year	Graduates Employed in field in a single position	Graduates Employed in the field in concurrent aggregated positions	Total Graduates Employed in the Field
2018	-	-	-
2019	-	-	-

Not applicable. This program does not lead to employment. Self-

Employed/Freelance Positions

Calendar Year	Graduates Employed who are self-employed or working freelance	Total Graduates Employed in the Field
2018	-	-
2019	-	
Not applicable	. This preason does not load to employment	

Not applicable. This program does not lead to employment.

Institutional Employment

Calendar	Graduates Employed who are employed by this institution, an employer owned by the institution, or an employer who shares ownership with the institution	Total Graduates Year Employed in the Field
2018	-	-
2019		-

General Assembly | San Diego, CA | +1 (213) 263-4147 | sd@generalassemb.ly | generalassemb.ly



Not applicable. This program does not lead to employment.

Student's Initials _____ Date ____ Initial only after you have had sufficient time

to read and understand the information.

License Examination Passage Rates

(includes data for the two calendar years prior to reporting)

Calendar Year	First Available Exam Date ¹⁴	No of Graduates in Calendar Year	No. of Graduates Taking Exam ¹³	No. who Passed First Available Exam ¹⁶	No. who Failed First Available Exam	Passage Rate ¹⁵
2018	-	-	-	-	-	-
2019	-	-	-	-	-	-

Not applicable. This course does not have any licensure examinations as part of its educational goals.

Student's Initials _____ Date ____ Initial only after you have had sufficient time to read and understand the information.

Salary and Wage Information

Calendar	Graduates Available for Employment ⁷	Graduates Employed in the Field ⁹	Annual Salary Reported by Year Graduates Employed in the Field ¹¹
2018	-	-	-
2019	-	-	-

Not applicable. This program does not lead to employment.

Student's Initials______Date_____Initial only after you have had sufficient time to read and understand the information.

A list of sources used to substantiate salary disclosures is available from the school by contacting the Admissions team.

This fact sheet is filed with the Bureau for Private Postsecondary Education. Regardless of any information you may have relating to completion rates, placement rates, starting salaries, or license exam passage rates, this fact sheet contains the information as calculated pursuant to state law.

Any questions a student may have regarding this fact sheet that have not been satisfactorily answered by the institution may be directed to the Bureau for Private Postsecondary Education at 2535 Capitol



Printed Name of Student

Oaks Drive, Suite 400, Sacramento, CA 95833, www.bppe.ca.gov, toll- free telephone number (888) 370-7589 or by fax (916) 263-1897.

I have read and understand this School Performance Fact Sheet. The School Performance Fact Sheet was reviewed and discussed with a school official prior to signing an enrollment agreement.

Signature of Student	Date	
Signature and Title of School Official	Date	

Definitions

¹ Number of Students Who Began the Program

The number of students who began a program who were scheduled to complete the pro- gram within 100% of the published program length within the reporting calendar year and excludes all students who canceled during the cancellation period.

² Students Available for Graduation

The number of students who began the program minus the number of students who have died, been incarcerated, or been called to active military duty.

³ Number of On-Time Graduates

The number of students who completed the program within 100% of the published program length within the reporting calendar year.

⁴ On-Time Completion Rate

The number of on-time graduates divided by the number of students available for graduation.

⁵ 150% Graduates

The number of students who completed the program within 150% of the program length (includes on-time graduates)—not applicable for GA.

⁶ 150% Completion Rate

The number of students who completed the program in the reported calendar year within 150% of the published program length, including on-time graduates, divided by the number of students available for graduation - not applicable for GA.



⁷ Graduates Available for Employment

The number of graduates minus the number of graduates unavailable for employment.

⁸ Graduates Unavailable for Employment

The graduates who, after graduation, die, become incarcerated, are called to active military duty, are international students that leave the United States or do not have a visa allowing employment in the United States, or are continuing their education in an accredited or bureau-approved postsecondary institution.

⁹ Graduates Employed in the Field

Graduates who beginning within six months after a student completes the applicable educational program are gainfully employed, whose employment has been reported, and for whom the institution has documented verification of employment. For occupations for which the state requires passing an examination, the six-month period begins after the announcement of the examination results for the first examination available after a student completes an applicable educational program.

¹⁰ Placement Rate Employed in the Field

Calculated by dividing the number of graduates gainfully employed in the field by the number of graduates available for employment.

¹¹ Salary

As reported by the graduate or graduate's employer.

¹² No Salary Information Reported

The number of graduates for whom, after making reasonable attempts, the school was not able to obtain salary information.

¹³ Number of Graduates Taking Exam

The number of graduates who took the first available exam in the reported calendar year - not applicable for GA.

¹⁴ First Available Exam Date

The date for the first available exam after a student completed a program - not applicable for GA.

¹⁵ Passage Rate

The rate calculated by dividing the number of graduates who passed the exam by the number of graduates who took the reported licensing exam - not applicable for GA.

¹⁶ Number Who Passed First Available Exam

The number of graduates who took and passed the first available licensing exam after completing the program - not applicable for GA.



Student's Right to Cancel

- Cancellation occurs when the student provides a written notice of cancellation at the address of attendance stated on the enrollment agreement. This can be done by email or by hand delivery. The written notice of cancellation, if sent by mail, is effective when deposited in the mail properly addressed with proper postage.
- 2 The written notice of cancellation need not take any particular form and, however expressed, it is effective if it shows that the student no longer wishes to be bound by the Enrollment Agreement.
- 3. You have the right to cancel your course of instruction, without any penalty or obligation, through attendance at the first-class session (the Course Start Date on p. 1 of Enrollment Agreement) or seven days after enrollment (the execution date of EnrollmentAgreement), whichever comes later.
- 4. If the Enrollment Agreement is canceled, the school will refund any money he/she paid, less the registration and course materials received by the student within 30 days afterthe notice of cancellation is received.

Student's Initials_____Date____Initial only after you have had sufficient time to read and understand the information.



San Diego School Performance Fact Sheet (2018-2019)

Data Analytics (40 Hours)

Cost of Educational Program

Total charges for the program for students completing on-time in year of 2018: \$3,950 Total charges for the program for students completing on-time in year of 2019: \$3,950 Total charges may be higher for students that do not complete on-time.

Student's Initials	Date	Initial only after you have had sufficient time
		to read and understand the information.

Federal Aid

Students at General Assembly are not eligible for federal student loans. The U.S. Department of Education has determined that this institution does not meet the criteria that would allow its students to participate in federal aid programs.

Student's Initials_____Date____Initial only after you have had sufficient time to read and understand the information.

On-time Completion Rates (Graduation rates)

(includes data for the two calendar years prior to reporting)

Calendar Year	Number of Students Who Began the Program ¹	Students Available for Graduation ²	Number of On-time Graduates ³	On-time Completion Rate ⁴
2018	0	0	0	0%
2019	0	0	0	0%

Student's Initials_____Date____Initial only after you have had sufficient time to read and understand the information.

Job Placement Rates

(includes data for the two calendar years prior to reporting)

Calendar Year	Number of Students Who Began the Program ¹	Number of On-Time Graduates ³	Graduates Available for Employment ⁷	Graduates Employed in the Field ⁹	Placement Rate % Employed in the Field ¹⁰
2018	-	-	-	-	-
2019	-	-	-	-	-

Not applicable. This program does not lead to employment.



You may obtain from the institution a list of the employment positions determined to be in the field for which a student received education and training by contacting the Admissions team.

Gainful employment categories

(includes data for the two calendar years prior to reporting)

Part Time vs. Full Time Employment

Calendar Year	Graduates Employed in the field 20 to 29 hours per week	Graduates Employed in the field at least 30 hours per week	Total Graduates Employed in the Field
2018	-	-	-
2019	-	-	-

Not applicable. This program does not lead to employment. Single

Position vs. Concurrent Aggregated Positions

Calendar Year	Graduates Employed in field in a single position	Graduates Employed in the field in concurrent aggregated positions	Total Graduates Employed in the Field
2018	-	-	-
2019	-	-	-

Not applicable. This program does not lead to employment. Self-

Employed/Freelance Positions

Calendar Year	Graduates Employed who are self-employed or working freelance	Total Graduates Employed in the Field
2018	-	-
2019	-	
Not applicable	a This preason does not load to employment	

Not applicable. This program does not lead to employment.

Institutional Employment

Calendar	Graduates Employed who are employed by this institution, an employer owned by the institution, or an employer who shares ownership with the institution	Total Graduates Year Employed in the Field
2018	-	-
2019		-

General Assembly | San Diego, CA | +1 (213) 263-4147 | sd@generalassemb.ly | generalassemb.ly



Not applicable. This program does not lead to employment.

Student's Initials _____ Date ____ Initial only after you have had sufficient time

to read and understand the information.

License Examination Passage Rates

(includes data for the two calendar years prior to reporting)

Calendar Year	First Available Exam Date ¹⁴	No of Graduates in Calendar Year	No. of Graduates Taking Exam ¹³	No. who Passed First Available Exam ¹⁶	No. who Failed First Available Exam	Passage Rate ¹⁵
2018	-	-	-	-	-	-
2019	-	-	-	-	-	-

Not applicable. This course does not have any licensure examinations as part of its educational goals.

Student's Initials _____ Date ____ Initial only after you have had sufficient time to read and understand the information.

Salary and Wage Information

Calendar	Graduates Available for Employment ⁷	Graduates Employed in the Field ⁹	Annual Salary Reported by Year Graduates Employed in the Field ¹¹
2018	-	-	-
2019	-	-	-

Not applicable. This program does not lead to employment.

Student's Initials______Date_____Initial only after you have had sufficient time to read and understand the information.

A list of sources used to substantiate salary disclosures is available from the school by contacting the Admissions team.

This fact sheet is filed with the Bureau for Private Postsecondary Education. Regardless of any information you may have relating to completion rates, placement rates, starting salaries, or license exam passage rates, this fact sheet contains the information as calculated pursuant to state law.

Any questions a student may have regarding this fact sheet that have not been satisfactorily answered by the institution may be directed to the Bureau for Private Postsecondary Education at 2535 Capitol



Printed Name of Student

Oaks Drive, Suite 400, Sacramento, CA 95833, www.bppe.ca.gov, toll- free telephone number (888) 370-7589 or by fax (916) 263-1897.

I have read and understand this School Performance Fact Sheet. The School Performance Fact Sheet was reviewed and discussed with a school official prior to signing an enrollment agreement.

Signature of Student	Date	
Signature and Title of School Official	Date	

Definitions

¹ Number of Students Who Began the Program

The number of students who began a program who were scheduled to complete the pro- gram within 100% of the published program length within the reporting calendar year and excludes all students who canceled during the cancellation period.

² Students Available for Graduation

The number of students who began the program minus the number of students who have died, been incarcerated, or been called to active military duty.

³ Number of On-Time Graduates

The number of students who completed the program within 100% of the published program length within the reporting calendar year.

⁴ On-Time Completion Rate

The number of on-time graduates divided by the number of students available for graduation.

⁵ 150% Graduates

The number of students who completed the program within 150% of the program length (includes on-time graduates)—not applicable for GA.

⁶ 150% Completion Rate

The number of students who completed the program in the reported calendar year within 150% of the published program length, including on-time graduates, divided by the number of students available for graduation - not applicable for GA.



⁷ Graduates Available for Employment

The number of graduates minus the number of graduates unavailable for employment.

⁸ Graduates Unavailable for Employment

The graduates who, after graduation, die, become incarcerated, are called to active military duty, are international students that leave the United States or do not have a visa allowing employment in the United States, or are continuing their education in an accredited or bureau-approved postsecondary institution.

⁹ Graduates Employed in the Field

Graduates who beginning within six months after a student completes the applicable educational program are gainfully employed, whose employment has been reported, and for whom the institution has documented verification of employment. For occupations for which the state requires passing an examination, the six-month period begins after the announcement of the examination results for the first examination available after a student completes an applicable educational program.

¹⁰ Placement Rate Employed in the Field

Calculated by dividing the number of graduates gainfully employed in the field by the number of graduates available for employment.

¹¹ Salary

As reported by the graduate or graduate's employer.

¹² No Salary Information Reported

The number of graduates for whom, after making reasonable attempts, the school was not able to obtain salary information.

¹³ Number of Graduates Taking Exam

The number of graduates who took the first available exam in the reported calendar year - not applicable for GA.

¹⁴ First Available Exam Date

The date for the first available exam after a student completed a program - not applicable for GA.

¹⁵ Passage Rate

The rate calculated by dividing the number of graduates who passed the exam by the number of graduates who took the reported licensing exam - not applicable for GA.

¹⁶ Number Who Passed First Available Exam

The number of graduates who took and passed the first available licensing exam after completing the program - not applicable for GA.



Student's Right to Cancel

- Cancellation occurs when the student provides a written notice of cancellation at the address of attendance stated on the enrollment agreement. This can be done by email or by hand delivery. The written notice of cancellation, if sent by mail, is effective when deposited in the mail properly addressed with proper postage.
- 2 The written notice of cancellation need not take any particular form and, however expressed, it is effective if it shows that the student no longer wishes to be bound by the Enrollment Agreement.
- 3. You have the right to cancel your course of instruction, without any penalty or obligation, through attendance at the first-class session (the Course Start Date on p. 1 of Enrollment Agreement) or seven days after enrollment (the execution date of EnrollmentAgreement), whichever comes later.
- 4. If the Enrollment Agreement is canceled, the school will refund any money he/she paid, less the registration and course materials received by the student within 30 days afterthe notice of cancellation is received.

Student's Initials_____Date____Initial only after you have had sufficient time to read and understand the information.



San Diego School Performance Fact Sheet (2018-2019)

Data Science (60 Hours)

Cost of Educational Program

Total charges for the program for students completing on-time in year of 2018: \$3,950 Total charges for the program for students completing on-time in year of 2019: \$3,950 Total charges may be higher for students that do not complete on-time.

Student's Initials	Date	Initial only after you have had sufficient time
		to read and understand the information.

Federal Aid

Students at General Assembly are not eligible for federal student loans. The U.S. Department of Education has determined that this institution does not meet the criteria that would allow its students to participate in federal aid programs.

Student's Initials_____Date____Initial only after you have had sufficient time to read and understand the information.

On-time Completion Rates (Graduation rates)

(includes data for the two calendar years prior to reporting)

Calendar Year	Number of Students Who Began the Program ¹	Students Available for Graduation ²	Number of On-time Graduates ³	On-time Completion Rate ⁴
2018	0	0	0	0%
2019	0	0	0	0%

Student's Initials_____Date____Initial only after you have had sufficient time to read and understand the information.

Job Placement Rates

(includes data for the two calendar years prior to reporting)

Calendar Year	Number of Students Who Began the Program ¹	Number of On-Time Graduates ³	Graduates Available for Employment ⁷	Graduates Employed in the Field ⁹	Placement Rate % Employed in the Field ¹⁰
2018	-	-	-	-	-
2019	-	-	-	-	-

Not applicable. This program does not lead to employment.



You may obtain from the institution a list of the employment positions determined to be in the field for which a student received education and training by contacting the Admissions team.

Gainful employment categories

(includes data for the two calendar years prior to reporting)

Part Time vs. Full Time Employment

Calendar Year	Graduates Employed in the field 20 to 29 hours per week	Graduates Employed in the field at least 30 hours per week	Total Graduates Employed in the Field
2018	-	-	-
2019		-	-

Not applicable. This program does not lead to employment. Single

Position vs. Concurrent Aggregated Positions

Calendar Year	Graduates Employed in field in a single position	Graduates Employed in the field in concurrent aggregated positions	Total Graduates Employed in the Field
2018	-	-	-
2019	-	-	-

Not applicable. This program does not lead to employment. Self-

Employed/Freelance Positions

Calendar Year	Graduates Employed who are self-employed or working freelance	Total Graduates Employed in the Field
2018	-	-
2019	-	
Not applicable	. This preason does not load to employment	

Not applicable. This program does not lead to employment.

Institutional Employment

Calendar Graduates Employed who are employed by this institution, an employer owned by the institution, or an employer who shares ownership with the institution		Total Graduates Year Employed in the Field
2018	-	-
2019		-

General Assembly | San Diego, CA | +1 (213) 263-4147 | sd@generalassemb.ly | generalassemb.ly



Not applicable. This program does not lead to employment.

Student's Initials _____ Date ____ Initial only after you have had sufficient time

to read and understand the information.

License Examination Passage Rates

(includes data for the two calendar years prior to reporting)

Calendar Year	First Available Exam Date ¹⁴	No of Graduates in Calendar Year	No. of Graduates Taking Exam ¹³	No. who Passed First Available Exam ¹⁶	No. who Failed First Available Exam	Passage Rate ¹⁵
2018	-	-	-	-	-	-
2019	-	-	-	-	-	-

Not applicable. This course does not have any licensure examinations as part of its educational goals.

Student's Initials _____ Date ____ Initial only after you have had sufficient time to read and understand the information.

Salary and Wage Information

Calendar	Graduates Available for Employment ⁷	Graduates Employed in the Field ⁹	Annual Salary Reported by Year Graduates Employed in the Field ¹¹
2018	-	-	-
2019	-	-	-

Not applicable. This program does not lead to employment.

Student's Initials______Date_____Initial only after you have had sufficient time to read and understand the information.

A list of sources used to substantiate salary disclosures is available from the school by contacting the Admissions team.

This fact sheet is filed with the Bureau for Private Postsecondary Education. Regardless of any information you may have relating to completion rates, placement rates, starting salaries, or license exam passage rates, this fact sheet contains the information as calculated pursuant to state law.

Any questions a student may have regarding this fact sheet that have not been satisfactorily answered by the institution may be directed to the Bureau for Private Postsecondary Education at 2535 Capitol



Printed Name of Student

Oaks Drive, Suite 400, Sacramento, CA 95833, www.bppe.ca.gov, toll- free telephone number (888) 370-7589 or by fax (916) 263-1897.

I have read and understand this School Performance Fact Sheet. The School Performance Fact Sheet was reviewed and discussed with a school official prior to signing an enrollment agreement.

Signature of Student	Date	
Signature and Title of School Official	Date	

Definitions

¹ Number of Students Who Began the Program

The number of students who began a program who were scheduled to complete the pro- gram within 100% of the published program length within the reporting calendar year and excludes all students who canceled during the cancellation period.

² Students Available for Graduation

The number of students who began the program minus the number of students who have died, been incarcerated, or been called to active military duty.

³ Number of On-Time Graduates

The number of students who completed the program within 100% of the published program length within the reporting calendar year.

⁴ On-Time Completion Rate

The number of on-time graduates divided by the number of students available for graduation.

⁵ 150% Graduates

The number of students who completed the program within 150% of the program length (includes on-time graduates)—not applicable for GA.

⁶ 150% Completion Rate

The number of students who completed the program in the reported calendar year within 150% of the published program length, including on-time graduates, divided by the number of students available for graduation - not applicable for GA.



⁷ Graduates Available for Employment

The number of graduates minus the number of graduates unavailable for employment.

⁸ Graduates Unavailable for Employment

The graduates who, after graduation, die, become incarcerated, are called to active military duty, are international students that leave the United States or do not have a visa allowing employment in the United States, or are continuing their education in an accredited or bureau-approved postsecondary institution.

⁹ Graduates Employed in the Field

Graduates who beginning within six months after a student completes the applicable educational program are gainfully employed, whose employment has been reported, and for whom the institution has documented verification of employment. For occupations for which the state requires passing an examination, the six-month period begins after the announcement of the examination results for the first examination available after a student completes an applicable educational program.

¹⁰ Placement Rate Employed in the Field

Calculated by dividing the number of graduates gainfully employed in the field by the number of graduates available for employment.

¹¹ Salary

As reported by the graduate or graduate's employer.

¹² No Salary Information Reported

The number of graduates for whom, after making reasonable attempts, the school was not able to obtain salary information.

¹³ Number of Graduates Taking Exam

The number of graduates who took the first available exam in the reported calendar year - not applicable for GA.

¹⁴ First Available Exam Date

The date for the first available exam after a student completed a program - not applicable for GA.

¹⁵ Passage Rate

The rate calculated by dividing the number of graduates who passed the exam by the number of graduates who took the reported licensing exam - not applicable for GA.

¹⁶ Number Who Passed First Available Exam

The number of graduates who took and passed the first available licensing exam after completing the program - not applicable for GA.



Student's Right to Cancel

- Cancellation occurs when the student provides a written notice of cancellation at the address of attendance stated on the enrollment agreement. This can be done by email or by hand delivery. The written notice of cancellation, if sent by mail, is effective when deposited in the mail properly addressed with proper postage.
- 2 The written notice of cancellation need not take any particular form and, however expressed, it is effective if it shows that the student no longer wishes to be bound by the Enrollment Agreement.
- 3. You have the right to cancel your course of instruction, without any penalty or obligation, through attendance at the first-class session (the Course Start Date on p. 1 of Enrollment Agreement) or seven days after enrollment (the execution date of EnrollmentAgreement), whichever comes later.
- 4. If the Enrollment Agreement is canceled, the school will refund any money he/she paid, less the registration and course materials received by the student within 30 days afterthe notice of cancellation is received.

Student's Initials_____Date____Initial only after you have had sufficient time to read and understand the information.



San Diego School Performance Fact Sheet (2018-2019)

Digital Marketing (40 Hours)

Cost of Educational Program

Total charges for the program for students completing on-time in year of 2018: \$3,950 Total charges for the program for students completing on-time in year of 2019: \$3,950 Total charges may be higher for students that do not complete on-time.

Student's Initials	Date	Initial only after you have had sufficient time
		to read and understand the information.

Federal Aid

Students at General Assembly are not eligible for federal student loans. The U.S. Department of Education has determined that this institution does not meet the criteria that would allow its students to participate in federal aid programs.

Student's Initials_____Date____Initial only after you have had sufficient time to read and understand the information.

On-time Completion Rates (Graduation rates)

(includes data for the two calendar years prior to reporting)

Calendar Year	Number of Students Who Began the Program ¹	Students Available for Graduation ²	Number of On-time Graduates ³	On-time Completion Rate ⁴
2018	0	0	0	0%
2019	0	0	0	0%

Student's Initials_____Date____Initial only after you have had sufficient time to read and understand the information.

Job Placement Rates

(includes data for the two calendar years prior to reporting)

Calendar Year	Number of Students Who Began the Program ¹	Number of On-Time Graduates ³	Graduates Available for Employment ⁷	Graduates Employed in the Field ⁹	Placement Rate % Employed in the Field ¹⁰
2018	-	-	-	-	-
2019	-	-	-	-	-

Not applicable. This program does not lead to employment.



You may obtain from the institution a list of the employment positions determined to be in the field for which a student received education and training by contacting the Admissions team.

Gainful employment categories

(includes data for the two calendar years prior to reporting)

Part Time vs. Full Time Employment

Calendar Year	Graduates Employed in the field 20 to 29 hours per week	Graduates Employed in the field at least 30 hours per week	Total Graduates Employed in the Field
2018	-	-	-
2019	-	-	-

Not applicable. This program does not lead to employment. Single

Position vs. Concurrent Aggregated Positions

Calendar Year	Graduates Employed in field in a single position	Graduates Employed in the field in concurrent aggregated positions	Total Graduates Employed in the Field
2018	-	-	-
2019	-	-	-

Not applicable. This program does not lead to employment. Self-

Employed/Freelance Positions

Calendar Year	Graduates Employed who are self-employed or working freelance	Total Graduates Employed in the Field
2018	-	-
2019	-	
Not applicable	a This preason does not load to employment	

Not applicable. This program does not lead to employment.

Institutional Employment

Calendar	Graduates Employed who are employed by this institution, an employer owned by the institution, or an employer who shares ownership with the institution	Total Graduates Year Employed in the Field
2018	-	-
2019		-

General Assembly | San Diego, CA | +1 (213) 263-4147 | sd@generalassemb.ly | generalassemb.ly



Not applicable. This program does not lead to employment.

Student's Initials _____ Date ____ Initial only after you have had sufficient time

to read and understand the information.

License Examination Passage Rates

(includes data for the two calendar years prior to reporting)

Calendar Year	First Available Exam Date ¹⁴	No of Graduates in Calendar Year	No. of Graduates Taking Exam ¹³	No. who Passed First Available Exam ¹⁶	No. who Failed First Available Exam	Passage Rate ¹⁵
2018	-	-	-	-	-	-
2019	-	-	-	-	-	-

Not applicable. This course does not have any licensure examinations as part of its educational goals.

Student's Initials _____ Date ____ Initial only after you have had sufficient time to read and understand the information.

Salary and Wage Information

Calendar	Graduates Available for Employment ⁷	Graduates Employed in the Field ⁹	Annual Salary Reported by Year Graduates Employed in the Field ¹¹
2018	-	-	-
2019	-	-	-

Not applicable. This program does not lead to employment.

Student's Initials______Date_____Initial only after you have had sufficient time to read and understand the information.

A list of sources used to substantiate salary disclosures is available from the school by contacting the Admissions team.

This fact sheet is filed with the Bureau for Private Postsecondary Education. Regardless of any information you may have relating to completion rates, placement rates, starting salaries, or license exam passage rates, this fact sheet contains the information as calculated pursuant to state law.

Any questions a student may have regarding this fact sheet that have not been satisfactorily answered by the institution may be directed to the Bureau for Private Postsecondary Education at 2535 Capitol



Printed Name of Student

Oaks Drive, Suite 400, Sacramento, CA 95833, www.bppe.ca.gov, toll- free telephone number (888) 370-7589 or by fax (916) 263-1897.

I have read and understand this School Performance Fact Sheet. The School Performance Fact Sheet was reviewed and discussed with a school official prior to signing an enrollment agreement.

Signature of Student	Date	
Signature and Title of School Official	Date	

Definitions

¹ Number of Students Who Began the Program

The number of students who began a program who were scheduled to complete the pro- gram within 100% of the published program length within the reporting calendar year and excludes all students who canceled during the cancellation period.

² Students Available for Graduation

The number of students who began the program minus the number of students who have died, been incarcerated, or been called to active military duty.

³ Number of On-Time Graduates

The number of students who completed the program within 100% of the published program length within the reporting calendar year.

⁴ On-Time Completion Rate

The number of on-time graduates divided by the number of students available for graduation.

⁵ 150% Graduates

The number of students who completed the program within 150% of the program length (includes on-time graduates)—not applicable for GA.

⁶ 150% Completion Rate

The number of students who completed the program in the reported calendar year within 150% of the published program length, including on-time graduates, divided by the number of students available for graduation - not applicable for GA.



⁷ Graduates Available for Employment

The number of graduates minus the number of graduates unavailable for employment.

⁸ Graduates Unavailable for Employment

The graduates who, after graduation, die, become incarcerated, are called to active military duty, are international students that leave the United States or do not have a visa allowing employment in the United States, or are continuing their education in an accredited or bureau-approved postsecondary institution.

⁹ Graduates Employed in the Field

Graduates who beginning within six months after a student completes the applicable educational program are gainfully employed, whose employment has been reported, and for whom the institution has documented verification of employment. For occupations for which the state requires passing an examination, the six-month period begins after the announcement of the examination results for the first examination available after a student completes an applicable educational program.

¹⁰ Placement Rate Employed in the Field

Calculated by dividing the number of graduates gainfully employed in the field by the number of graduates available for employment.

¹¹ Salary

As reported by the graduate or graduate's employer.

¹² No Salary Information Reported

The number of graduates for whom, after making reasonable attempts, the school was not able to obtain salary information.

¹³ Number of Graduates Taking Exam

The number of graduates who took the first available exam in the reported calendar year - not applicable for GA.

¹⁴ First Available Exam Date

The date for the first available exam after a student completed a program - not applicable for GA.

¹⁵ Passage Rate

The rate calculated by dividing the number of graduates who passed the exam by the number of graduates who took the reported licensing exam - not applicable for GA.

¹⁶ Number Who Passed First Available Exam

The number of graduates who took and passed the first available licensing exam after completing the program - not applicable for GA.



Student's Right to Cancel

- Cancellation occurs when the student provides a written notice of cancellation at the address of attendance stated on the enrollment agreement. This can be done by email or by hand delivery. The written notice of cancellation, if sent by mail, is effective when deposited in the mail properly addressed with proper postage.
- 2 The written notice of cancellation need not take any particular form and, however expressed, it is effective if it shows that the student no longer wishes to be bound by the Enrollment Agreement.
- 3. You have the right to cancel your course of instruction, without any penalty or obligation, through attendance at the first-class session (the Course Start Date on p. 1 of Enrollment Agreement) or seven days after enrollment (the execution date of EnrollmentAgreement), whichever comes later.
- 4. If the Enrollment Agreement is canceled, the school will refund any money he/she paid, less the registration and course materials received by the student within 30 days afterthe notice of cancellation is received.

Student's Initials_____Date____Initial only after you have had sufficient time to read and understand the information.



San Diego School Performance Fact Sheet (2018-2019)

Front-End Web Development (60 Hours)

Cost of Educational Program

Total charges for the program for students completing on-time in year of 2018: \$3,950 Total charges for the program for students completing on-time in year of 2019: \$3,950 Total charges may be higher for students that do not complete on-time.

Student's Initials	Date	Initial only after you have had sufficient time
		to read and understand the information.

Federal Aid

Students at General Assembly are not eligible for federal student loans. The U.S. Department of Education has determined that this institution does not meet the criteria that would allow its students to participate in federal aid programs.

Student's Initials_____Date____Initial only after you have had sufficient time to read and understand the information.

On-time Completion Rates (Graduation rates)

(includes data for the two calendar years prior to reporting)

Calendar Year	Number of Students Who Began the Program ¹	Students Available for Graduation ²	Number of On-time Graduates ³	On-time Completion Rate ⁴
2018	0	0	0	0%
2019	0	0	0	0%

Student's Initials_____Date____Initial only after you have had sufficient time to read and understand the information.

Job Placement Rates

(includes data for the two calendar years prior to reporting)

Calendar Year	Number of Students Who Began the Program ¹	Number of On-Time Graduates ³	Graduates Available for Employment ⁷	Graduates Employed in the Field ⁹	Placement Rate % Employed in the Field
2018	-	-	-	-	-
2019	-	-	-	-	-

Not applicable. This program does not lead to employment.



You may obtain from the institution a list of the employment positions determined to be in the field for which a student received education and training by contacting the Admissions team.

Gainful employment categories

(includes data for the two calendar years prior to reporting)

Part Time vs. Full Time Employment

Calendar Year	Graduates Employed in the field 20 to 29 hours per week	Graduates Employed in the field at least 30 hours per week	Total Graduates Employed in the Field
2018	-	-	-
2019	-	-	-

Not applicable. This program does not lead to employment. Single

Position vs. Concurrent Aggregated Positions

Calendar Year	Graduates Employed in field in a single position	Graduates Employed in the field in concurrent aggregated positions	Total Graduates Employed in the Field
2018	-	-	-
2019	-	-	-

Not applicable. This program does not lead to employment. Self-

Employed/Freelance Positions

Calendar Year	Graduates Employed who are self-employed or working freelance	Total Graduates Employed in the Field
2018	-	-
2019	-	
Not applicable	a This preason does not load to employment	

Not applicable. This program does not lead to employment.

Institutional Employment

Calendar	Graduates Employed who are employed by this institution, an employer owned by the institution, or an employer who shares ownership with the institution	Total Graduates Year Employed in the Field
2018	-	-
2019		-

General Assembly | San Diego, CA | +1 (213) 263-4147 | sd@generalassemb.ly | generalassemb.ly



Not applicable. This program does not lead to employment.

Student's Initials _____ Date ____ Initial only after you have had sufficient time

to read and understand the information.

License Examination Passage Rates

(includes data for the two calendar years prior to reporting)

Calendar Year	First Available Exam Date ¹⁴	No of Graduates in Calendar Year	No. of Graduates Taking Exam ¹³	No. who Passed First Available Exam ¹⁶	No. who Failed First Available Exam	Passage Rate ¹⁵
2018	-	-	-	-	-	-
2019	-	-	-	-	-	-

Not applicable. This course does not have any licensure examinations as part of its educational goals.

Student's Initials _____ Date ____ Initial only after you have had sufficient time to read and understand the information.

Salary and Wage Information

Calendar	Graduates Available for Employment ⁷	Graduates Employed in the Field ⁹	Annual Salary Reported by Year Graduates Employed in the Field ¹¹
2018	-	-	-
2019	-	-	-

Not applicable. This program does not lead to employment.

Student's Initials______Date_____Initial only after you have had sufficient time to read and understand the information.

A list of sources used to substantiate salary disclosures is available from the school by contacting the Admissions team.

This fact sheet is filed with the Bureau for Private Postsecondary Education. Regardless of any information you may have relating to completion rates, placement rates, starting salaries, or license exam passage rates, this fact sheet contains the information as calculated pursuant to state law.

Any questions a student may have regarding this fact sheet that have not been satisfactorily answered by the institution may be directed to the Bureau for Private Postsecondary Education at 2535 Capitol



Printed Name of Student

Oaks Drive, Suite 400, Sacramento, CA 95833, www.bppe.ca.gov, toll- free telephone number (888) 370-7589 or by fax (916) 263-1897.

I have read and understand this School Performance Fact Sheet. The School Performance Fact Sheet was reviewed and discussed with a school official prior to signing an enrollment agreement.

Signature of Student	Date	
Signature and Title of School Official	Date	

Definitions

¹ Number of Students Who Began the Program

The number of students who began a program who were scheduled to complete the pro- gram within 100% of the published program length within the reporting calendar year and excludes all students who canceled during the cancellation period.

² Students Available for Graduation

The number of students who began the program minus the number of students who have died, been incarcerated, or been called to active military duty.

³ Number of On-Time Graduates

The number of students who completed the program within 100% of the published program length within the reporting calendar year.

⁴ On-Time Completion Rate

The number of on-time graduates divided by the number of students available for graduation.

⁵ 150% Graduates

The number of students who completed the program within 150% of the program length (includes on-time graduates)—not applicable for GA.

⁶ 150% Completion Rate

The number of students who completed the program in the reported calendar year within 150% of the published program length, including on-time graduates, divided by the number of students available for graduation - not applicable for GA.



⁷ Graduates Available for Employment

The number of graduates minus the number of graduates unavailable for employment.

⁸ Graduates Unavailable for Employment

The graduates who, after graduation, die, become incarcerated, are called to active military duty, are international students that leave the United States or do not have a visa allowing employment in the United States, or are continuing their education in an accredited or bureau-approved postsecondary institution.

⁹ Graduates Employed in the Field

Graduates who beginning within six months after a student completes the applicable educational program are gainfully employed, whose employment has been reported, and for whom the institution has documented verification of employment. For occupations for which the state requires passing an examination, the six-month period begins after the announcement of the examination results for the first examination available after a student completes an applicable educational program.

¹⁰ Placement Rate Employed in the Field

Calculated by dividing the number of graduates gainfully employed in the field by the number of graduates available for employment.

¹¹ Salary

As reported by the graduate or graduate's employer.

¹² No Salary Information Reported

The number of graduates for whom, after making reasonable attempts, the school was not able to obtain salary information.

¹³ Number of Graduates Taking Exam

The number of graduates who took the first available exam in the reported calendar year - not applicable for GA.

¹⁴ First Available Exam Date

The date for the first available exam after a student completed a program - not applicable for GA.

¹⁵ Passage Rate

The rate calculated by dividing the number of graduates who passed the exam by the number of graduates who took the reported licensing exam - not applicable for GA.

¹⁶ Number Who Passed First Available Exam

The number of graduates who took and passed the first available licensing exam after completing the program - not applicable for GA.



Student's Right to Cancel

- Cancellation occurs when the student provides a written notice of cancellation at the address of attendance stated on the enrollment agreement. This can be done by email or by hand delivery. The written notice of cancellation, if sent by mail, is effective when deposited in the mail properly addressed with proper postage.
- 2 The written notice of cancellation need not take any particular form and, however expressed, it is effective if it shows that the student no longer wishes to be bound by the Enrollment Agreement.
- 3. You have the right to cancel your course of instruction, without any penalty or obligation, through attendance at the first-class session (the Course Start Date on p. 1 of Enrollment Agreement) or seven days after enrollment (the execution date of EnrollmentAgreement), whichever comes later.
- 4. If the Enrollment Agreement is canceled, the school will refund any money he/she paid, less the registration and course materials received by the student within 30 days afterthe notice of cancellation is received.

Student's Initials_____Date____Initial only after you have had sufficient time to read and understand the information.



San Diego School Performance Fact Sheet (2018-2019)

JavaScript Development (60 Hours)

Cost of Educational Program

Total charges for the program for students completing on-time in year of 2018: \$3,950 Total charges for the program for students completing on-time in year of 2019: \$3,950 Total charges may be higher for students that do not complete on-time.

Student's Initials	Date	Initial only after you have had sufficient time
		to read and understand the information.

Federal Aid

Students at General Assembly are not eligible for federal student loans. The U.S. Department of Education has determined that this institution does not meet the criteria that would allow its students to participate in federal aid programs.

Student's Initials_____Date____Initial only after you have had sufficient time to read and understand the information.

On-time Completion Rates (Graduation rates)

(includes data for the two calendar years prior to reporting)

Calendar Year	Number of Students Who Began the Program ¹	Students Available for Graduation ²	Number of On-time Graduates ³	On-time Completion Rate ⁴
2018	0	0	0	0%
2019	0	0	0	0%

Student's Initials_____Date____Initial only after you have had sufficient time to read and understand the information.

Job Placement Rates

(includes data for the two calendar years prior to reporting)

Calendar Year	Number of Students Who Began the Program ¹	Number of On-Time Graduates ³	Graduates Available for Employment ⁷	Graduates Employed in the Field ⁹	Placement Rate % Employed in the Field
2018	-	-	-	-	-
2019	-	-	-	-	-

Not applicable. This program does not lead to employment.



You may obtain from the institution a list of the employment positions determined to be in the field for which a student received education and training by contacting the Admissions team.

Gainful employment categories

(includes data for the two calendar years prior to reporting)

Part Time vs. Full Time Employment

Calendar Year	Graduates Employed in the field 20 to 29 hours per week	Graduates Employed in the field at least 30 hours per week	Total Graduates Employed in the Field
2018	-	-	-
2019	-	-	-

Not applicable. This program does not lead to employment. Single

Position vs. Concurrent Aggregated Positions

Calendar Year	Graduates Employed in field in a single position	Graduates Employed in the field in concurrent aggregated positions	Total Graduates Employed in the Field
2018	-	-	-
2019	-	-	-

Not applicable. This program does not lead to employment. Self-

Employed/Freelance Positions

Calendar Year	Graduates Employed who are self-employed or working freelance	Total Graduates Employed in the Field
2018	-	-
2019	-	
Not applicable	a This preason does not load to employment	

Not applicable. This program does not lead to employment.

Institutional Employment

Calendar	Graduates Employed who are employed by this institution, an employer owned by the institution, or an employer who shares ownership with the institution	Total Graduates Year Employed in the Field
2018	-	-
2019	-	-

General Assembly | San Diego, CA | +1 (213) 263-4147 | sd@generalassemb.ly | generalassemb.ly



Not applicable. This program does not lead to employment.

Student's Initials _____ Date ____ Initial only after you have had sufficient time

to read and understand the information.

License Examination Passage Rates

(includes data for the two calendar years prior to reporting)

Calendar Year	First Available Exam Date ¹⁴	No of Graduates in Calendar Year	No. of Graduates Taking Exam ¹³	No. who Passed First Available Exam ¹⁶	No. who Failed First Available Exam	Passage Rate ¹⁵
2018	-	-	-	-	-	-
2019	-	-	-	-	-	-

Not applicable. This course does not have any licensure examinations as part of its educational goals.

Student's Initials _____ Date ____ Initial only after you have had sufficient time to read and understand the information.

Salary and Wage Information

Calendar	Graduates Available for Employment ⁷	Graduates Employed in the Field ⁹	Annual Salary Reported by Year Graduates Employed in the Field ¹¹
2018	-	-	-
2019	-	-	-

Not applicable. This program does not lead to employment.

Student's Initials______Date_____Initial only after you have had sufficient time to read and understand the information.

A list of sources used to substantiate salary disclosures is available from the school by contacting the Admissions team.

This fact sheet is filed with the Bureau for Private Postsecondary Education. Regardless of any information you may have relating to completion rates, placement rates, starting salaries, or license exam passage rates, this fact sheet contains the information as calculated pursuant to state law.

Any questions a student may have regarding this fact sheet that have not been satisfactorily answered by the institution may be directed to the Bureau for Private Postsecondary Education at 2535 Capitol



Printed Name of Student

Oaks Drive, Suite 400, Sacramento, CA 95833, www.bppe.ca.gov, toll- free telephone number (888) 370-7589 or by fax (916) 263-1897.

I have read and understand this School Performance Fact Sheet. The School Performance Fact Sheet was reviewed and discussed with a school official prior to signing an enrollment agreement.

Signature of Student	Date	
Signature and Title of School Official	Date	

Definitions

¹ Number of Students Who Began the Program

The number of students who began a program who were scheduled to complete the pro- gram within 100% of the published program length within the reporting calendar year and excludes all students who canceled during the cancellation period.

² Students Available for Graduation

The number of students who began the program minus the number of students who have died, been incarcerated, or been called to active military duty.

³ Number of On-Time Graduates

The number of students who completed the program within 100% of the published program length within the reporting calendar year.

⁴ On-Time Completion Rate

The number of on-time graduates divided by the number of students available for graduation.

⁵ 150% Graduates

The number of students who completed the program within 150% of the program length (includes on-time graduates)—not applicable for GA.

⁶ 150% Completion Rate

The number of students who completed the program in the reported calendar year within 150% of the published program length, including on-time graduates, divided by the number of students available for graduation - not applicable for GA.



⁷ Graduates Available for Employment

The number of graduates minus the number of graduates unavailable for employment.

⁸ Graduates Unavailable for Employment

The graduates who, after graduation, die, become incarcerated, are called to active military duty, are international students that leave the United States or do not have a visa allowing employment in the United States, or are continuing their education in an accredited or bureau-approved postsecondary institution.

⁹ Graduates Employed in the Field

Graduates who beginning within six months after a student completes the applicable educational program are gainfully employed, whose employment has been reported, and for whom the institution has documented verification of employment. For occupations for which the state requires passing an examination, the six-month period begins after the announcement of the examination results for the first examination available after a student completes an applicable educational program.

¹⁰ Placement Rate Employed in the Field

Calculated by dividing the number of graduates gainfully employed in the field by the number of graduates available for employment.

¹¹ Salary

As reported by the graduate or graduate's employer.

¹² No Salary Information Reported

The number of graduates for whom, after making reasonable attempts, the school was not able to obtain salary information.

¹³ Number of Graduates Taking Exam

The number of graduates who took the first available exam in the reported calendar year - not applicable for GA.

¹⁴ First Available Exam Date

The date for the first available exam after a student completed a program - not applicable for GA.

¹⁵ Passage Rate

The rate calculated by dividing the number of graduates who passed the exam by the number of graduates who took the reported licensing exam - not applicable for GA.

¹⁶ Number Who Passed First Available Exam

The number of graduates who took and passed the first available licensing exam after completing the program - not applicable for GA.



Student's Right to Cancel

- Cancellation occurs when the student provides a written notice of cancellation at the address of attendance stated on the enrollment agreement. This can be done by email or by hand delivery. The written notice of cancellation, if sent by mail, is effective when deposited in the mail properly addressed with proper postage.
- 2 The written notice of cancellation need not take any particular form and, however expressed, it is effective if it shows that the student no longer wishes to be bound by the Enrollment Agreement.
- 3. You have the right to cancel your course of instruction, without any penalty or obligation, through attendance at the first-class session (the Course Start Date on p. 1 of Enrollment Agreement) or seven days after enrollment (the execution date of EnrollmentAgreement), whichever comes later.
- 4. If the Enrollment Agreement is canceled, the school will refund any money he/she paid, less the registration and course materials received by the student within 30 days afterthe notice of cancellation is received.

Student's Initials_____Date____Initial only after you have had sufficient time to read and understand the information.



San Diego School Performance Fact Sheet (2018-2019)

Product Management (40 Hours)

Cost of Educational Program

Total charges for the program for students completing on-time in year of 2018: \$3,950 Total charges for the program for students completing on-time in year of 2019: \$3,950 Total charges may be higher for students that do not complete on-time.

Student's Initials	Date	Initial only after you have had sufficient time
		to read and understand the information.

Federal Aid

Students at General Assembly are not eligible for federal student loans. The U.S. Department of Education has determined that this institution does not meet the criteria that would allow its students to participate in federal aid programs.

Student's Initials_____Date____Initial only after you have had sufficient time to read and understand the information.

On-time Completion Rates (Graduation rates)

(includes data for the two calendar years prior to reporting)

Calenda Year	r Number of Students Who Began the Program ¹	Students Available for Graduation ²	Number of On-time Graduates ³	On-time Completion Rate ⁴
2018	0	0	0	0%
2019	0	0	0	0%

Student's Initials_____Date____Initial only after you have had sufficient time to read and understand the information.

Job Placement Rates

(includes data for the two calendar years prior to reporting)

Calendar Year	Number of Students Who Began the Program ¹	Number of On-Time Graduates ³	Graduates Available for Employment ⁷	Graduates Employed in the Field ⁹	Placement Rate % Employed in the Field
2018	-	-	-	-	-
2019	-	-	-	-	-

Not applicable. This program does not lead to employment.



You may obtain from the institution a list of the employment positions determined to be in the field for which a student received education and training by contacting the Admissions team.

Gainful employment categories

(includes data for the two calendar years prior to reporting)

Part Time vs. Full Time Employment

Calendar Year	Graduates Employed in the field 20 to 29 hours per week	Graduates Employed in the field at least 30 hours per week	Total Graduates Employed in the Field
2018	-	-	-
2019	-	-	-

Not applicable. This program does not lead to employment. Single

Position vs. Concurrent Aggregated Positions

Calendar Year	Graduates Employed in field in a single position	Graduates Employed in the field in concurrent aggregated positions	Total Graduates Employed in the Field
2018	-	-	-
2019	-	-	-

Not applicable. This program does not lead to employment. Self-

Employed/Freelance Positions

Calendar Year	Graduates Employed who are self-employed or working freelance	Total Graduates Employed in the Field
2018	-	-
2019	-	
Not applicable	a This preason does not load to employment	

Not applicable. This program does not lead to employment.

Institutional Employment

Calendar	Graduates Employed who are employed by this institution, an employer owned by the institution, or an employer who shares ownership with the institution	Total Graduates Year Employed in the Field
2018	-	-
2019		-

General Assembly | San Diego, CA | +1 (213) 263-4147 | sd@generalassemb.ly | generalassemb.ly



Not applicable. This program does not lead to employment.

Student's Initials _____ Date ____ Initial only after you have had sufficient time

to read and understand the information.

License Examination Passage Rates

(includes data for the two calendar years prior to reporting)

Calendar Year	First Available Exam Date ¹⁴	No of Graduates in Calendar Year	No. of Graduates Taking Exam ¹³	No. who Passed First Available Exam ¹⁶	No. who Failed First Available Exam	Passage Rate ¹⁵
2018	-	-	-	-	-	-
2019	-	-	-	-	-	-

Not applicable. This course does not have any licensure examinations as part of its educational goals.

Student's Initials _____ Date ____ Initial only after you have had sufficient time to read and understand the information.

Salary and Wage Information

Calendar	Graduates Available for Employment ⁷	Graduates Employed in the Field ⁹	Annual Salary Reported by Year Graduates Employed in the Field ¹¹
2018	-	-	-
2019	-	-	-

Not applicable. This program does not lead to employment.

Student's Initials______Date_____Initial only after you have had sufficient time to read and understand the information.

A list of sources used to substantiate salary disclosures is available from the school by contacting the Admissions team.

This fact sheet is filed with the Bureau for Private Postsecondary Education. Regardless of any information you may have relating to completion rates, placement rates, starting salaries, or license exam passage rates, this fact sheet contains the information as calculated pursuant to state law.

Any questions a student may have regarding this fact sheet that have not been satisfactorily answered by the institution may be directed to the Bureau for Private Postsecondary Education at 2535 Capitol



Printed Name of Student

Oaks Drive, Suite 400, Sacramento, CA 95833, www.bppe.ca.gov, toll- free telephone number (888) 370-7589 or by fax (916) 263-1897.

I have read and understand this School Performance Fact Sheet. The School Performance Fact Sheet was reviewed and discussed with a school official prior to signing an enrollment agreement.

Signature of Student	Date	
Signature and Title of School Official	Date	

Definitions

¹ Number of Students Who Began the Program

The number of students who began a program who were scheduled to complete the pro- gram within 100% of the published program length within the reporting calendar year and excludes all students who canceled during the cancellation period.

² Students Available for Graduation

The number of students who began the program minus the number of students who have died, been incarcerated, or been called to active military duty.

³ Number of On-Time Graduates

The number of students who completed the program within 100% of the published program length within the reporting calendar year.

⁴ On-Time Completion Rate

The number of on-time graduates divided by the number of students available for graduation.

⁵ 150% Graduates

The number of students who completed the program within 150% of the program length (includes on-time graduates)—not applicable for GA.

⁶ 150% Completion Rate

The number of students who completed the program in the reported calendar year within 150% of the published program length, including on-time graduates, divided by the number of students available for graduation - not applicable for GA.



⁷ Graduates Available for Employment

The number of graduates minus the number of graduates unavailable for employment.

⁸ Graduates Unavailable for Employment

The graduates who, after graduation, die, become incarcerated, are called to active military duty, are international students that leave the United States or do not have a visa allowing employment in the United States, or are continuing their education in an accredited or bureau-approved postsecondary institution.

⁹ Graduates Employed in the Field

Graduates who beginning within six months after a student completes the applicable educational program are gainfully employed, whose employment has been reported, and for whom the institution has documented verification of employment. For occupations for which the state requires passing an examination, the six-month period begins after the announcement of the examination results for the first examination available after a student completes an applicable educational program.

¹⁰ Placement Rate Employed in the Field

Calculated by dividing the number of graduates gainfully employed in the field by the number of graduates available for employment.

¹¹ Salary

As reported by the graduate or graduate's employer.

¹² No Salary Information Reported

The number of graduates for whom, after making reasonable attempts, the school was not able to obtain salary information.

¹³ Number of Graduates Taking Exam

The number of graduates who took the first available exam in the reported calendar year - not applicable for GA.

¹⁴ First Available Exam Date

The date for the first available exam after a student completed a program - not applicable for GA.

¹⁵ Passage Rate

The rate calculated by dividing the number of graduates who passed the exam by the number of graduates who took the reported licensing exam - not applicable for GA.

¹⁶ Number Who Passed First Available Exam

The number of graduates who took and passed the first available licensing exam after completing the program - not applicable for GA.



Student's Right to Cancel

- Cancellation occurs when the student provides a written notice of cancellation at the address of attendance stated on the enrollment agreement. This can be done by email or by hand delivery. The written notice of cancellation, if sent by mail, is effective when deposited in the mail properly addressed with proper postage.
- 2 The written notice of cancellation need not take any particular form and, however expressed, it is effective if it shows that the student no longer wishes to be bound by the Enrollment Agreement.
- 3. You have the right to cancel your course of instruction, without any penalty or obligation, through attendance at the first-class session (the Course Start Date on p. 1 of Enrollment Agreement) or seven days after enrollment (the execution date of EnrollmentAgreement), whichever comes later.
- 4. If the Enrollment Agreement is canceled, the school will refund any money he/she paid, less the registration and course materials received by the student within 30 days afterthe notice of cancellation is received.

Student's Initials_____Date____Initial only after you have had sufficient time to read and understand the information.



San Diego School Performance Fact Sheet (2018-2019)

Python Programming (40 Hours)

Cost of Educational Program

Total charges for the program for students completing on-time in year of 2018: \$3,950 Total charges for the program for students completing on-time in year of 2019: \$3,950 Total charges may be higher for students that do not complete on-time.

Student's Initials	Date	Initial only after you have had sufficient time
		to read and understand the information.

Federal Aid

Students at General Assembly are not eligible for federal student loans. The U.S. Department of Education has determined that this institution does not meet the criteria that would allow its students to participate in federal aid programs.

Student's Initials_____Date____Initial only after you have had sufficient time to read and understand the information.

On-time Completion Rates (Graduation rates)

(includes data for the two calendar years prior to reporting)

Calendar Year	Number of Students Who Began the Program ¹	Students Available for Graduation ²	Number of On-time Graduates ³	On-time Completion Rate ⁴
2018	0	0	0	0%
2019	0	0	0	0%

Student's Initials_____Date____Initial only after you have had sufficient time to read and understand the information.

Job Placement Rates

(includes data for the two calendar years prior to reporting)

Calendar Year	Number of Students Who Began the Program ¹	Number of On-Time Graduates ³	Graduates Available for Employment ⁷	Graduates Employed in the Field ⁹	Placement Rate % Employed in the Field
2018	-	-	-	-	-
2019	-	-	-	-	-

Not applicable. This program does not lead to employment.



You may obtain from the institution a list of the employment positions determined to be in the field for which a student received education and training by contacting the Admissions team.

Gainful employment categories

(includes data for the two calendar years prior to reporting)

Part Time vs. Full Time Employment

Calendar Year	Graduates Employed in the field 20 to 29 hours per week	Graduates Employed in the field at least 30 hours per week	Total Graduates Employed in the Field
2018	-	-	-
2019	-	-	-

Not applicable. This program does not lead to employment. Single

Position vs. Concurrent Aggregated Positions

Calendar Year	Graduates Employed in field in a single position	Graduates Employed in the field in concurrent aggregated positions	Total Graduates Employed in the Field
2018	-	-	-
2019	-	-	-

Not applicable. This program does not lead to employment. Self-

Employed/Freelance Positions

Calendar Year	Graduates Employed who are self-employed or working freelance	Total Graduates Employed in the Field
2018	-	-
2019	-	
Not applicable	a This preason does not load to employment	

Not applicable. This program does not lead to employment.

Institutional Employment

Calendar	Graduates Employed who are employed by this institution, an employer owned by the institution, or an employer who shares ownership with the institution	Total Graduates Year Employed in the Field
2018	-	-
2019		-

General Assembly | San Diego, CA | +1 (213) 263-4147 | sd@generalassemb.ly | generalassemb.ly



Not applicable. This program does not lead to employment.

Student's Initials _____ Date ____ Initial only after you have had sufficient time

to read and understand the information.

License Examination Passage Rates

(includes data for the two calendar years prior to reporting)

Calendar Year	First Available Exam Date ¹⁴	No of Graduates in Calendar Year	No. of Graduates Taking Exam ¹³	No. who Passed First Available Exam ¹⁶	No. who Failed First Available Exam	Passage Rate ¹⁵
2018	-	-	-	-	-	-
2019	-	-	-	-	-	-

Not applicable. This course does not have any licensure examinations as part of its educational goals.

Student's Initials _____ Date ____ Initial only after you have had sufficient time to read and understand the information.

Salary and Wage Information

Calendar	Graduates Available for Employment ⁷	Graduates Employed in the Field ⁹	Annual Salary Reported by Year Graduates Employed in the Field ¹¹
2018	-	-	-
2019	-	-	-

Not applicable. This program does not lead to employment.

Student's Initials______Date_____Initial only after you have had sufficient time to read and understand the information.

A list of sources used to substantiate salary disclosures is available from the school by contacting the Admissions team.

This fact sheet is filed with the Bureau for Private Postsecondary Education. Regardless of any information you may have relating to completion rates, placement rates, starting salaries, or license exam passage rates, this fact sheet contains the information as calculated pursuant to state law.

Any questions a student may have regarding this fact sheet that have not been satisfactorily answered by the institution may be directed to the Bureau for Private Postsecondary Education at 2535 Capitol



Printed Name of Student

Oaks Drive, Suite 400, Sacramento, CA 95833, www.bppe.ca.gov, toll- free telephone number (888) 370-7589 or by fax (916) 263-1897.

I have read and understand this School Performance Fact Sheet. The School Performance Fact Sheet was reviewed and discussed with a school official prior to signing an enrollment agreement.

Signature of Student	Date	
Signature and Title of School Official	Date	

Definitions

¹ Number of Students Who Began the Program

The number of students who began a program who were scheduled to complete the pro- gram within 100% of the published program length within the reporting calendar year and excludes all students who canceled during the cancellation period.

² Students Available for Graduation

The number of students who began the program minus the number of students who have died, been incarcerated, or been called to active military duty.

³ Number of On-Time Graduates

The number of students who completed the program within 100% of the published program length within the reporting calendar year.

⁴ On-Time Completion Rate

The number of on-time graduates divided by the number of students available for graduation.

⁵ 150% Graduates

The number of students who completed the program within 150% of the program length (includes on-time graduates)—not applicable for GA.

⁶ 150% Completion Rate

The number of students who completed the program in the reported calendar year within 150% of the published program length, including on-time graduates, divided by the number of students available for graduation - not applicable for GA.



⁷ Graduates Available for Employment

The number of graduates minus the number of graduates unavailable for employment.

⁸ Graduates Unavailable for Employment

The graduates who, after graduation, die, become incarcerated, are called to active military duty, are international students that leave the United States or do not have a visa allowing employment in the United States, or are continuing their education in an accredited or bureau-approved postsecondary institution.

⁹ Graduates Employed in the Field

Graduates who beginning within six months after a student completes the applicable educational program are gainfully employed, whose employment has been reported, and for whom the institution has documented verification of employment. For occupations for which the state requires passing an examination, the six-month period begins after the announcement of the examination results for the first examination available after a student completes an applicable educational program.

¹⁰ Placement Rate Employed in the Field

Calculated by dividing the number of graduates gainfully employed in the field by the number of graduates available for employment.

¹¹ Salary

As reported by the graduate or graduate's employer.

¹² No Salary Information Reported

The number of graduates for whom, after making reasonable attempts, the school was not able to obtain salary information.

¹³ Number of Graduates Taking Exam

The number of graduates who took the first available exam in the reported calendar year - not applicable for GA.

¹⁴ First Available Exam Date

The date for the first available exam after a student completed a program - not applicable for GA.

¹⁵ Passage Rate

The rate calculated by dividing the number of graduates who passed the exam by the number of graduates who took the reported licensing exam - not applicable for GA.

¹⁶ Number Who Passed First Available Exam

The number of graduates who took and passed the first available licensing exam after completing the program - not applicable for GA.



Student's Right to Cancel

- Cancellation occurs when the student provides a written notice of cancellation at the address of attendance stated on the enrollment agreement. This can be done by email or by hand delivery. The written notice of cancellation, if sent by mail, is effective when deposited in the mail properly addressed with proper postage.
- 2 The written notice of cancellation need not take any particular form and, however expressed, it is effective if it shows that the student no longer wishes to be bound by the Enrollment Agreement.
- 3. You have the right to cancel your course of instruction, without any penalty or obligation, through attendance at the first-class session (the Course Start Date on p. 1 of Enrollment Agreement) or seven days after enrollment (the execution date of EnrollmentAgreement), whichever comes later.
- 4. If the Enrollment Agreement is canceled, the school will refund any money he/she paid, less the registration and course materials received by the student within 30 days afterthe notice of cancellation is received.

Student's Initials_____Date____Initial only after you have had sufficient time to read and understand the information.



San Diego School Performance Fact Sheet (2018-2019)

React Development (40 Hours)

Cost of Educational Program

Total charges for the program for students completing on-time in year of 2018: \$3,950 Total charges for the program for students completing on-time in year of 2019: \$3,950 Total charges may be higher for students that do not complete on-time.

Student's Initials	Date	Initial only after you have had sufficient time
		to read and understand the information.

Federal Aid

Students at General Assembly are not eligible for federal student loans. The U.S. Department of Education has determined that this institution does not meet the criteria that would allow its students to participate in federal aid programs.

Student's Initials_____Date____Initial only after you have had sufficient time to read and understand the information.

On-time Completion Rates (Graduation rates)

(includes data for the two calendar years prior to reporting)

Calenda Year	r Number of Students Who Began the Program ¹	Students Available for Graduation ²	Number of On-time Graduates ³	On-time Completion Rate ⁴
2018	0	0	0	0%
2019	0	0	0	0%

Student's Initials_____Date____Initial only after you have had sufficient time to read and understand the information.

Job Placement Rates

(includes data for the two calendar years prior to reporting)

Calendar Year	Number of Students Who Began the Program ¹	Number of On-Time Graduates ³	Graduates Available for Employment ⁷	Graduates Employed in the Field ⁹	Placement Rate % Employed in the Field
2018	-	-	-	-	-
2019	-	-	-	-	-

Not applicable. This program does not lead to employment.



You may obtain from the institution a list of the employment positions determined to be in the field for which a student received education and training by contacting the Admissions team.

Gainful employment categories

(includes data for the two calendar years prior to reporting)

Part Time vs. Full Time Employment

Calendar Year	Graduates Employed in the field 20 to 29 hours per week	Graduates Employed in the field at least 30 hours per week	Total Graduates Employed in the Field
2018	-	-	-
2019	-	-	-

Not applicable. This program does not lead to employment. Single

Position vs. Concurrent Aggregated Positions

Calendar Year	Graduates Employed in field in a single position	Graduates Employed in the field in concurrent aggregated positions	Total Graduates Employed in the Field
2018	-	-	-
2019	-	-	-

Not applicable. This program does not lead to employment. Self-

Employed/Freelance Positions

Calendar Year	Graduates Employed who are self-employed or working freelance	Total Graduates Employed in the Field
2018	-	-
2019	-	
Not applicable	a This preason does not load to employment	

Not applicable. This program does not lead to employment.

Institutional Employment

Calendar	Graduates Employed who are employed by this institution, an employer owned by the institution, or an employer who shares ownership with the institution	Total Graduates Year Employed in the Field
2018	-	-
2019		-

General Assembly | San Diego, CA | +1 (213) 263-4147 | sd@generalassemb.ly | generalassemb.ly



Not applicable. This program does not lead to employment.

Student's Initials _____ Date ____ Initial only after you have had sufficient time

to read and understand the information.

License Examination Passage Rates

(includes data for the two calendar years prior to reporting)

Calendar Year	First Available Exam Date ¹⁴	No of Graduates in Calendar Year	No. of Graduates Taking Exam ¹³	No. who Passed First Available Exam ¹⁶	No. who Failed First Available Exam	Passage Rate ¹⁵
2018	-	-	-	-	-	-
2019	-	-	-	-	-	-

Not applicable. This course does not have any licensure examinations as part of its educational goals.

Student's Initials _____ Date ____ Initial only after you have had sufficient time to read and understand the information.

Salary and Wage Information

Calendar	Graduates Available for Employment ⁷	Graduates Employed in the Field ⁹	Annual Salary Reported by Year Graduates Employed in the Field ¹¹
2018	-	-	-
2019	-	-	-

Not applicable. This program does not lead to employment.

Student's Initials______Date_____Initial only after you have had sufficient time to read and understand the information.

A list of sources used to substantiate salary disclosures is available from the school by contacting the Admissions team.

This fact sheet is filed with the Bureau for Private Postsecondary Education. Regardless of any information you may have relating to completion rates, placement rates, starting salaries, or license exam passage rates, this fact sheet contains the information as calculated pursuant to state law.

Any questions a student may have regarding this fact sheet that have not been satisfactorily answered by the institution may be directed to the Bureau for Private Postsecondary Education at 2535 Capitol



Printed Name of Student

Oaks Drive, Suite 400, Sacramento, CA 95833, www.bppe.ca.gov, toll- free telephone number (888) 370-7589 or by fax (916) 263-1897.

I have read and understand this School Performance Fact Sheet. The School Performance Fact Sheet was reviewed and discussed with a school official prior to signing an enrollment agreement.

Signature of Student	Date	
Signature and Title of School Official	Date	

Definitions

¹ Number of Students Who Began the Program

The number of students who began a program who were scheduled to complete the pro- gram within 100% of the published program length within the reporting calendar year and excludes all students who canceled during the cancellation period.

² Students Available for Graduation

The number of students who began the program minus the number of students who have died, been incarcerated, or been called to active military duty.

³ Number of On-Time Graduates

The number of students who completed the program within 100% of the published program length within the reporting calendar year.

⁴ On-Time Completion Rate

The number of on-time graduates divided by the number of students available for graduation.

⁵ 150% Graduates

The number of students who completed the program within 150% of the program length (includes on-time graduates)—not applicable for GA.

⁶ 150% Completion Rate

The number of students who completed the program in the reported calendar year within 150% of the published program length, including on-time graduates, divided by the number of students available for graduation - not applicable for GA.



⁷ Graduates Available for Employment

The number of graduates minus the number of graduates unavailable for employment.

⁸ Graduates Unavailable for Employment

The graduates who, after graduation, die, become incarcerated, are called to active military duty, are international students that leave the United States or do not have a visa allowing employment in the United States, or are continuing their education in an accredited or bureau-approved postsecondary institution.

⁹ Graduates Employed in the Field

Graduates who beginning within six months after a student completes the applicable educational program are gainfully employed, whose employment has been reported, and for whom the institution has documented verification of employment. For occupations for which the state requires passing an examination, the six-month period begins after the announcement of the examination results for the first examination available after a student completes an applicable educational program.

¹⁰ Placement Rate Employed in the Field

Calculated by dividing the number of graduates gainfully employed in the field by the number of graduates available for employment.

¹¹ Salary

As reported by the graduate or graduate's employer.

¹² No Salary Information Reported

The number of graduates for whom, after making reasonable attempts, the school was not able to obtain salary information.

¹³ Number of Graduates Taking Exam

The number of graduates who took the first available exam in the reported calendar year - not applicable for GA.

¹⁴ First Available Exam Date

The date for the first available exam after a student completed a program - not applicable for GA.

¹⁵ Passage Rate

The rate calculated by dividing the number of graduates who passed the exam by the number of graduates who took the reported licensing exam - not applicable for GA.

¹⁶ Number Who Passed First Available Exam

The number of graduates who took and passed the first available licensing exam after completing the program - not applicable for GA.



Student's Right to Cancel

- Cancellation occurs when the student provides a written notice of cancellation at the address of attendance stated on the enrollment agreement. This can be done by email or by hand delivery. The written notice of cancellation, if sent by mail, is effective when deposited in the mail properly addressed with proper postage.
- 2 The written notice of cancellation need not take any particular form and, however expressed, it is effective if it shows that the student no longer wishes to be bound by the Enrollment Agreement.
- 3. You have the right to cancel your course of instruction, without any penalty or obligation, through attendance at the first-class session (the Course Start Date on p. 1 of Enrollment Agreement) or seven days after enrollment (the execution date of EnrollmentAgreement), whichever comes later.
- 4. If the Enrollment Agreement is canceled, the school will refund any money he/she paid, less the registration and course materials received by the student within 30 days afterthe notice of cancellation is received.

Student's Initials_____Date____Initial only after you have had sufficient time to read and understand the information.



San Diego School Performance Fact Sheet (2018-2019)

User Experience Design (40 Hours)

Cost of Educational Program

Total charges for the program for students completing on-time in year of 2018: \$3,950 Total charges for the program for students completing on-time in year of 2019: \$3,950 Total charges may be higher for students that do not complete on-time.

Student's Initials	Date	Initial only after you have had sufficient time
		to read and understand the information.

Federal Aid

Students at General Assembly are not eligible for federal student loans. The U.S. Department of Education has determined that this institution does not meet the criteria that would allow its students to participate in federal aid programs.

Student's Initials_____Date____Initial only after you have had sufficient time to read and understand the information.

On-time Completion Rates (Graduation rates)

(includes data for the two calendar years prior to reporting)

Calendar Year	Number of Students Who Began the Program ¹	Students Available for Graduation ²	Number of On-time Graduates ³	On-time Completion Rate ⁴
2018	0	0	0	0%
2019	0	0	0	0%

Student's Initials_____Date____Initial only after you have had sufficient time to read and understand the information.

Job Placement Rates

(includes data for the two calendar years prior to reporting)

Calendar Year	Number of Students Who Began the Program ¹	Number of On-Time Graduates ³	Graduates Available for Employment ⁷	Graduates Employed in the Field ⁹	Placement Rate % Employed in the Field ¹⁰
2018	-	-	-	-	-
2019	-	-	-	-	-

Not applicable. This program does not lead to employment.



You may obtain from the institution a list of the employment positions determined to be in the field for which a student received education and training by contacting the Admissions team.

Gainful employment categories

(includes data for the two calendar years prior to reporting)

Part Time vs. Full Time Employment

Calendar Year	Graduates Employed in the field 20 to 29 hours per week	Graduates Employed in the field at least 30 hours per week	Total Graduates Employed in the Field
2018	-	-	-
2019	-	-	-

Not applicable. This program does not lead to employment. Single

Position vs. Concurrent Aggregated Positions

Calendar Year	Graduates Employed in field in a single position	Graduates Employed in the field in concurrent aggregated positions	Total Graduates Employed in the Field
2018	-	-	-
2019	-	-	-

Not applicable. This program does not lead to employment. Self-

Employed/Freelance Positions

Calendar Year	Graduates Employed who are self-employed or working freelance	Total Graduates Employed in the Field
2018	-	-
2019	-	
Not applicable	a This preason does not load to employment	

Not applicable. This program does not lead to employment.

Institutional Employment

Calendar	Graduates Employed who are employed by this institution, an employer owned by the institution, or an employer who shares ownership with the institution	Total Graduates Year Employed in the Field
2018	-	-
2019		-

General Assembly | San Diego, CA | +1 (213) 263-4147 | sd@generalassemb.ly | generalassemb.ly



Not applicable. This program does not lead to employment.

Student's Initials _____ Date ____ Initial only after you have had sufficient time

to read and understand the information.

License Examination Passage Rates

(includes data for the two calendar years prior to reporting)

Calendar Year	First Available Exam Date ¹⁴	No of Graduates in Calendar Year	No. of Graduates Taking Exam ¹³	No. who Passed First Available Exam ¹⁶	No. who Failed First Available Exam	Passage Rate ¹⁵
2018	-	-	-	-	-	-
2019	-	-	-	-	-	-

Not applicable. This course does not have any licensure examinations as part of its educational goals.

Student's Initials _____ Date ____ Initial only after you have had sufficient time to read and understand the information.

Salary and Wage Information

Calendar	Graduates Available for Employment ⁷	Graduates Employed in the Field ⁹	Annual Salary Reported by Year Graduates Employed in the Field ¹¹
2018	-	-	-
2019	-	-	-

Not applicable. This program does not lead to employment.

Student's Initials______Date_____Initial only after you have had sufficient time to read and understand the information.

A list of sources used to substantiate salary disclosures is available from the school by contacting the Admissions team.

This fact sheet is filed with the Bureau for Private Postsecondary Education. Regardless of any information you may have relating to completion rates, placement rates, starting salaries, or license exam passage rates, this fact sheet contains the information as calculated pursuant to state law.

Any questions a student may have regarding this fact sheet that have not been satisfactorily answered by the institution may be directed to the Bureau for Private Postsecondary Education at 2535 Capitol



Printed Name of Student

Oaks Drive, Suite 400, Sacramento, CA 95833, www.bppe.ca.gov, toll- free telephone number (888) 370-7589 or by fax (916) 263-1897.

I have read and understand this School Performance Fact Sheet. The School Performance Fact Sheet was reviewed and discussed with a school official prior to signing an enrollment agreement.

Signature of Student	Date	
Signature and Title of School Official	Date	

Definitions

¹ Number of Students Who Began the Program

The number of students who began a program who were scheduled to complete the pro- gram within 100% of the published program length within the reporting calendar year and excludes all students who canceled during the cancellation period.

² Students Available for Graduation

The number of students who began the program minus the number of students who have died, been incarcerated, or been called to active military duty.

³ Number of On-Time Graduates

The number of students who completed the program within 100% of the published program length within the reporting calendar year.

⁴ On-Time Completion Rate

The number of on-time graduates divided by the number of students available for graduation.

⁵ 150% Graduates

The number of students who completed the program within 150% of the program length (includes on-time graduates)—not applicable for GA.

⁶ 150% Completion Rate

The number of students who completed the program in the reported calendar year within 150% of the published program length, including on-time graduates, divided by the number of students available for graduation - not applicable for GA.



⁷ Graduates Available for Employment

The number of graduates minus the number of graduates unavailable for employment.

⁸ Graduates Unavailable for Employment

The graduates who, after graduation, die, become incarcerated, are called to active military duty, are international students that leave the United States or do not have a visa allowing employment in the United States, or are continuing their education in an accredited or bureau-approved postsecondary institution.

⁹ Graduates Employed in the Field

Graduates who beginning within six months after a student completes the applicable educational program are gainfully employed, whose employment has been reported, and for whom the institution has documented verification of employment. For occupations for which the state requires passing an examination, the six-month period begins after the announcement of the examination results for the first examination available after a student completes an applicable educational program.

¹⁰ Placement Rate Employed in the Field

Calculated by dividing the number of graduates gainfully employed in the field by the number of graduates available for employment.

¹¹ Salary

As reported by the graduate or graduate's employer.

¹² No Salary Information Reported

The number of graduates for whom, after making reasonable attempts, the school was not able to obtain salary information.

¹³ Number of Graduates Taking Exam

The number of graduates who took the first available exam in the reported calendar year - not applicable for GA.

¹⁴ First Available Exam Date

The date for the first available exam after a student completed a program - not applicable for GA.

¹⁵ Passage Rate

The rate calculated by dividing the number of graduates who passed the exam by the number of graduates who took the reported licensing exam - not applicable for GA.

¹⁶ Number Who Passed First Available Exam

The number of graduates who took and passed the first available licensing exam after completing the program - not applicable for GA.



Student's Right to Cancel

- Cancellation occurs when the student provides a written notice of cancellation at the address of attendance stated on the enrollment agreement. This can be done by email or by hand delivery. The written notice of cancellation, if sent by mail, is effective when deposited in the mail properly addressed with proper postage.
- 2 The written notice of cancellation need not take any particular form and, however expressed, it is effective if it shows that the student no longer wishes to be bound by the Enrollment Agreement.
- 3. You have the right to cancel your course of instruction, without any penalty or obligation, through attendance at the first-class session (the Course Start Date on p. 1 of Enrollment Agreement) or seven days after enrollment (the execution date of EnrollmentAgreement), whichever comes later.
- 4. If the Enrollment Agreement is canceled, the school will refund any money he/she paid, less the registration and course materials received by the student within 30 days afterthe notice of cancellation is received.

Student's Initials_____Date____Initial only after you have had sufficient time to read and understand the information.



San Diego School Performance Fact Sheet (2018-2019)

Visual Design (32 Hours)

Cost of Educational Program

Total charges for the program for students completing on-time in year of 2018: \$2,800 Total charges for the program for students completing on-time in year of 2019: \$2,800 Total charges may be higher for students that do not complete on-time.

Student's Initials	Date	Initial only after you have had sufficient time
		to read and understand the information.

Federal Aid

Students at General Assembly are not eligible for federal student loans. The U.S. Department of Education has determined that this institution does not meet the criteria that would allow its students to participate in federal aid programs.

Student's Initials_____Date____Initial only after you have had sufficient time to read and understand the information.

On-time Completion Rates (Graduation rates)

(includes data for the two calendar years prior to reporting)

Calendar Year	Number of Students Who Began the Program ¹	Students Available for Graduation ²	Number of On-time Graduates ³	On-time Completion Rate ⁴
2018	0	0	0	0%
2019	0	0	0	0%

Student's Initials_____Date____Initial only after you have had sufficient time to read and understand the information.

Job Placement Rates

(includes data for the two calendar years prior to reporting)

Calendar Year	Number of Students Who Began the Program ¹	Number of On-Time Graduates ³	Graduates Available for Employment ⁷	Graduates Employed in the Field ⁹	Placement Rate % Employed in the Field
2018	-	-	-	-	-
2019	-	-	-	-	-

Not applicable. This program does not lead to employment.



You may obtain from the institution a list of the employment positions determined to be in the field for which a student received education and training by contacting the Admissions team.

Gainful employment categories

(includes data for the two calendar years prior to reporting)

Part Time vs. Full Time Employment

Calendar Year	Graduates Employed in the field 20 to 29 hours per week	Graduates Employed in the field at least 30 hours per week	Total Graduates Employed in the Field
2018	-	-	-
2019		-	-

Not applicable. This program does not lead to employment. Single

Position vs. Concurrent Aggregated Positions

Calendar Year	Graduates Employed in field in a single position	Graduates Employed in the field in concurrent aggregated positions	Total Graduates Employed in the Field
2018	-	-	-
2019	-	-	-

Not applicable. This program does not lead to employment. Self-

Employed/Freelance Positions

Calendar Year	Graduates Employed who are self-employed or working freelance	Total Graduates Employed in the Field
2018	-	-
2019	-	
Not applicable	a This preason does not load to employment	

Not applicable. This program does not lead to employment.

Institutional Employment

Calendar	Graduates Employed who are employed by this institution, an employer owned by the institution, or an employer who shares ownership with the institution	Total Graduates Year Employed in the Field
2018	-	-
2019	-	-

General Assembly | San Diego, CA | +1 (213) 263-4147 | sd@generalassemb.ly | generalassemb.ly



Not applicable. This program does not lead to employment.

Student's Initials _____ Date ____ Initial only after you have had sufficient time

to read and understand the information.

License Examination Passage Rates

(includes data for the two calendar years prior to reporting)

Calendar Year	First Available Exam Date ¹⁴	No of Graduates in Calendar Year	No. of Graduates Taking Exam ¹³	No. who Passed First Available Exam ¹⁶	No. who Failed First Available Exam	Passage Rate ¹⁵
2018	-	-	-	-	-	-
2019	-	-	-	-	-	-

Not applicable. This course does not have any licensure examinations as part of its educational goals.

Student's Initials _____ Date ____ Initial only after you have had sufficient time to read and understand the information.

Salary and Wage Information

Calendar	Graduates Available for Employment ⁷	Graduates Employed in the Field ⁹	Annual Salary Reported by Year Graduates Employed in the Field ¹¹	
2018	-	-	-	
2019	-	-	-	

Not applicable. This program does not lead to employment.

Student's Initials______Date_____Initial only after you have had sufficient time to read and understand the information.

A list of sources used to substantiate salary disclosures is available from the school by contacting the Admissions team.

This fact sheet is filed with the Bureau for Private Postsecondary Education. Regardless of any information you may have relating to completion rates, placement rates, starting salaries, or license exam passage rates, this fact sheet contains the information as calculated pursuant to state law.

Any questions a student may have regarding this fact sheet that have not been satisfactorily answered by the institution may be directed to the Bureau for Private Postsecondary Education at 2535 Capitol



Printed Name of Student

Oaks Drive, Suite 400, Sacramento, CA 95833, www.bppe.ca.gov, toll- free telephone number (888) 370-7589 or by fax (916) 263-1897.

I have read and understand this School Performance Fact Sheet. The School Performance Fact Sheet was reviewed and discussed with a school official prior to signing an enrollment agreement.

Signature of Student	Date	
Signature and Title of School Official	Date	

Definitions

¹ Number of Students Who Began the Program

The number of students who began a program who were scheduled to complete the pro- gram within 100% of the published program length within the reporting calendar year and excludes all students who canceled during the cancellation period.

² Students Available for Graduation

The number of students who began the program minus the number of students who have died, been incarcerated, or been called to active military duty.

³ Number of On-Time Graduates

The number of students who completed the program within 100% of the published program length within the reporting calendar year.

⁴ On-Time Completion Rate

The number of on-time graduates divided by the number of students available for graduation.

⁵ 150% Graduates

The number of students who completed the program within 150% of the program length (includes on-time graduates)—not applicable for GA.

⁶ 150% Completion Rate

The number of students who completed the program in the reported calendar year within 150% of the published program length, including on-time graduates, divided by the number of students available for graduation - not applicable for GA.



⁷ Graduates Available for Employment

The number of graduates minus the number of graduates unavailable for employment.

⁸ Graduates Unavailable for Employment

The graduates who, after graduation, die, become incarcerated, are called to active military duty, are international students that leave the United States or do not have a visa allowing employment in the United States, or are continuing their education in an accredited or bureau-approved postsecondary institution.

⁹ Graduates Employed in the Field

Graduates who beginning within six months after a student completes the applicable educational program are gainfully employed, whose employment has been reported, and for whom the institution has documented verification of employment. For occupations for which the state requires passing an examination, the six-month period begins after the announcement of the examination results for the first examination available after a student completes an applicable educational program.

¹⁰ Placement Rate Employed in the Field

Calculated by dividing the number of graduates gainfully employed in the field by the number of graduates available for employment.

¹¹ Salary

As reported by the graduate or graduate's employer.

¹² No Salary Information Reported

The number of graduates for whom, after making reasonable attempts, the school was not able to obtain salary information.

¹³ Number of Graduates Taking Exam

The number of graduates who took the first available exam in the reported calendar year - not applicable for GA.

¹⁴ First Available Exam Date

The date for the first available exam after a student completed a program - not applicable for GA.

¹⁵ Passage Rate

The rate calculated by dividing the number of graduates who passed the exam by the number of graduates who took the reported licensing exam - not applicable for GA.

¹⁶ Number Who Passed First Available Exam

The number of graduates who took and passed the first available licensing exam after completing the program - not applicable for GA.



Student's Right to Cancel

- Cancellation occurs when the student provides a written notice of cancellation at the address of attendance stated on the enrollment agreement. This can be done by email or by hand delivery. The written notice of cancellation, if sent by mail, is effective when deposited in the mail properly addressed with proper postage.
- 2 The written notice of cancellation need not take any particular form and, however expressed, it is effective if it shows that the student no longer wishes to be bound by the Enrollment Agreement.
- 3. You have the right to cancel your course of instruction, without any penalty or obligation, through attendance at the first-class session (the Course Start Date on p. 1 of Enrollment Agreement) or seven days after enrollment (the execution date of EnrollmentAgreement), whichever comes later.
- 4. If the Enrollment Agreement is canceled, the school will refund any money he/she paid, less the registration and course materials received by the student within 30 days afterthe notice of cancellation is received.

Student's Initials_____Date____Initial only after you have had sufficient time to read and understand the information.