# School Performance Fact Sheet Calendar Years 2018 & 2019

Educational Program: Associate of Science in Nursing Program Length: 9 months

## **On-Time Completion Rates (Graduation Rates)**

Includes data for the two calendar years prior to reporting.

Calendar Year	Number of Students Who Began the Program	Students Available for Graduation	Number of On- Time Graduates	On-Time Completion Rate
2018	159	159	147	93%
2019	162	162	128	79%

Student's Initials:	Date:	
Initial only after you have had su	ifficient time to read and understand the information.	

## **Students Completing Within 150% of the Published Program Length**

Calendar	Number of Students	Students Available	150% Graduates	150% Completion	
Year	Who Began the Program	for Graduation		Rate	
2018	159	159	150	94%	
2019	162	162	141	87%	

Student's Initials:	s: Date:	
Initial only after yo	ou have had sufficient time to read and understand the inform	nation.

## Job Placement Rates (includes data for the two calendar years prior to reporting)

Calendar Year	Number of Students Who Began the Program	Number of Graduates	Graduates Available for Employment	Graduates Employed in the Field	Placement Rate % Employed in the Field
2018	159	154	154	64	42%
2019	162	144	140	90	64%

The following information is available upon request from the Career Services Department or Campus Director: a list of the employment positions determined to be within this program's field of study, and used to calculate job placement rates.



## Gainfully Employed Categories (includes data for the two calendar years prior to reporting)

# Part-Time vs. Full-Time Employment

Calendar Year	Graduate Employed in the Field 20-29 Hours Per Week	Graduates Employed in the Field at Least 30 Hours Per Week	Total Graduates Employed in the Field
2018	1	63	64
2019	5	85	90

## **Single Position vs. Concurrent Aggregated Position**

Calendar Year	Graduates Employed in the Field in a Single Position	Graduates Employed in the Field in Concurrent Aggregated Positions	Total Graduates Employed in the Field
2018	64	0	64
2019	90	0	90

# **Self-Employed / Freelance Position**

Calendar Year	Graduates Employed who are Self Employed	Total Graduates Employed in the Field
rear	or Working Freelance	rieiu
2018	0	64
2019	0	90

## **Institution Employment**

Calendar	Graduates Employed in the Field who are Employed by the	<b>Total Graduates</b>
Year	Institution, an Employer Owned by the Institution, or an	Employed in the
	Employer who Shares Ownership with the Institution	Field
2018	0	64
2019	0	90

Student's Initials:	Dat	e:

Initial only after you have had sufficient time to read and understand the information



# <u>License Examination Pass Rates (includes data for the two calendar year prior to reporting)</u>

Calendar Year	Number of Graduates in Calendar Year	Number of Graduates Taking Exam	Number Who Passed First Available Exam	Number Who Failed First Available Exam	Pass Rate
2018	154	153	152	1	99%
2019	144	138	135	3	98%

Licensure examination passage data is not available from the state agency administering the examination. We are unable to collect data from 7 graduates.

Student's Initials:	Date:	
Initial only after you have had	ufficient time to read and understand the info	rmation



## Salary and Wage Information (includes data for the two calendar years prior to reporting)

Calendar Year	Graduates Available for Employment	Graduates Employed in Field	\$55,001 - \$60,000	\$60,001 - \$65,000	\$65,001 - \$70,000	\$70,001 - \$75,000	\$75,001 - \$80,000	\$80,001 - \$85,000
2018	154	64	1	1	3	8	6	5
2019	140	90	2	2	4	3	14	10

Calendar	Graduates Available for	Graduates Employed in	\$85,001	\$90,001	\$95,001	\$100,001	No Salary Information
Year	Employment	Field	\$90,000	\$95,000	\$100,000	+	Reported
2018	151	125	2	6	8	7	17
2019	140	90	12	8	4	21	10

A list of sources used to substantiate salary disclosures is available from the school. This information can be obtained upon request from the Career Services Department or Campus Director.

Student's Initials:	Date:					
Initial only after you have had suffic	Initial only after you have had sufficient time to read and understand the information.					
	Cost of Education Drogram					
	Cost of Education Program					
Total charges for the program for stube incurred if the program is not con	udents completing on-time in 2019: \$92,855.00. Addition5al charges may mpleted on-time.					
Total charges for the program for sto be incurred if the program is not cor	udents completing on-time in 2018: \$92,855.00. Addition5al charges may mpleted on-time.					
Student's Initials:	Date:					
Initial only after you have had suffic	cient time to read and understand the information.					



#### **Federal Student Loan Debt**

Calendar Year	Most recent three year cohort default rate, as reported by the United State Department of Education <sup>1</sup>	The average amount of federal student loan debt of 2018/2019 graduates who took out federal student loans at this institution	The percentage of graduates in 2018/2019 who took out federal student loans to pay for this program	The percentage of enrolled students in 2018/2019 receiving federal student loans to pay for this program
2018	10.4%	\$8,748	82%	81%
2019	10%	\$12,981	82%	83%

<sup>1</sup>The percentage of students who defaulted on their federal student loans is called the Cohort Default Rate (CDR). It shows the percentage of this school's students who were more than 270 days (9 months) behind on their federal student loans within three years of when the first payment was due. This is the most recent CDR reported by the U.S. Department of Education for the OPEID of this institution.

This fact sheet is filed with the Bureau for Private Postsecondary Education. Regardless of any information you may have relating to completion rates, placement rates, starting salaries, or license exam passage rates, this fact sheet contains the information as calculated pursuant to state law.

Any questions a student may have regarding this fact sheet that have not been satisfactorily answered by the institution may be directed to the Bureau for Private Postsecondary Education at 1747 N. Market Blvd. Ste 225 Sacramento, CA 95834 or P.O. Box 980818, West Sacramento, CA 95798-0818, www.bppe.ca.gov, toll-free phone number (888) 370-7589 or fax (916) 263-1897.

Student Name – Print		
Student Signature	Date	
School Official	 Date	



#### **Definitions:**

- "Number of Students Who Began the Program" means the number of students who began a program who were scheduled to complete the program within 100% of the published program length within the reporting calendar year and excludes all students who cancelled during the cancellation period.
- "Students Available for Graduation" is the number of students who began the program minus the number of students who have died, been incarcerated, or been called to active military duty.
- "Number of On-time Graduates" is the number of students who completed the program within 100% of the published program length within the reporting calendar year.
- "On-time Completion Rate" is the number of on-time graduates divided by the number of students available for graduation.
- "150% Graduates" is the number of students who completed the program within 150% of the program length (includes on-time graduates).
- "150% Completion Rate" is the number of students who completed the program in the reported calendar year within 150% of the published program length, including on-time graduates, divided by the number of students available for graduation.
- "Graduates Available for Employment" means the number of graduates minus the number of graduates unavailable for employment.
- "Graduates Unavailable for Employment" means the graduates who, after graduation, die, become incarcerated, are called to active military duty, are international students that leave the United States or do not have a visa allowing employment in the United States, or are continuing their education in an accredited or bureau-approved postsecondary institution.
- "Graduates Employed in the Field" means graduates who beginning within six months after a student completes the applicable educational program are gainfully employed, whose employment has been reported, and for whom the institution has documented verification of employment. For occupations for which the state requires passing an examination, the six months period begins after the announcement of the examination results for the first examination available after a student completes an applicable educational program.
- "Placement Rate Employed in the Field" is calculated by dividing the number of graduates gainfully employed in the field by the number of graduates available for employment.
- "Number of Graduates Taking Exam" is the number of graduates who took the first available exam in the reported calendar year.
- "First Available Exam Date" is the date for the first available exam after a student completed a program.
- "Passage Rate" is calculated by dividing the number of graduates who passed the exam by the number of graduates who took the reported licensing exam.
- "Number Who Passed First Available Exam" is the number of graduates who took and passed the first available licensing exam after completing the program.
- "Salary" is as reported by graduate or graduate's employer.
- "No Salary Information Reported" is the number of graduates for whom, after making reasonable attempts, the school was not able to obtain salary information.



#### STUDENT'S RIGHT TO CANCEL

- 1. The student has the right to cancel and obtain a refund of charges paid through attendance at the first class session, or the seventh (7th) day after enrollment, whichever is later.
- 2. "Enrollment" as stated in No. 1 above is defined as the execution of an enrollment agreement signed by all required parties.
- 3. To provide all students in the same class with equal time to cancel after beginning the educational program and to comply with the California Bureau for Private Postsecondary Education (BPPE) requirement in No. 1 above, the College extends the cancellation period and requires that students exercise the right to cancel by the seventh (7th) calendar day after their scheduled program start date.
- 4. Students may withdraw from the School at any time after the cancellation period & receive a pro rata refund if they have completed 60 percent or less of the scheduled days in their program's current payment period through the last day of attendance. The refund will be less a registration or administration fee not to exceed \$150.00. If a Student has completed more than 60 percent of the period of attendance for which the Student was charged, the tuition is considered earned & the Student will not receive a refund.
- 5. Cancellation shall occur when the student provides notice of cancellation at the address of their respective campus. This can be communicated by mail, email or hand delivery.
- 6. A cancellation notice, if sent by mail, is effective when deposited in the mail properly addressed with proper postage.
- 7. A cancellation notice need not take any particular form and, however expressed, it is effective if it shows that the student no longer wishes to be bound by the Enrollment Agreement.
- 8. If an enrollment is cancelled, the school will refund any money paid by the student, less a registration/administration fee not to exceed \$150.00, & less deductions for equipment not returned in good condition, within 45 days after the notice of cancellation is received. Textbooks and Chromebooks which have been opened (e.g. shrink wrap removed, or removed from their original packaging) are not returnable and cannot be refunded, regardless of condition.
- 9. Any registration fee is non-refundable if the cancellation request is received more than 3 days after signing the enrollment agreement.
- 10. Upon cancellation, if the student has received Federal Student Financial Aid funds, the student is entitled to a refund of monies not paid from Federal Student Financial Aid program funds.



# **School Performance Fact Sheet** Calendar Years 2018 & 2019

Educational Program: Associate of Science, Vocational Nursing Program Length: 12 months

# **On-Time Completion Rates (Graduation Rates)**

Includes data for the two calendar years prior to reporting.

Calendar Year	Number of Students Who Began the Program	Students Available for Graduation	Number of On- Time Graduates	On-Time Completion Rate
2018	274	274	212	77%
2019	405	405	299	74%

Student's Initials:	Date:	
Initial only after you have	had sufficient time to read and	understand the information.

## **Students Completing Within 150% of the Published Program Length**

Calendar	Number of Students	Students Available	150% Graduates	150% Completion
Year	Who Began the Program	for Graduation		Rate
2018	274	274	215	79%
2019	405	405	314	78%

Student's Initials:	Date:	
Initial only after you have had su	ufficient time to read	and understand the information.

# Job Placement Rates (includes data for the two calendar years prior to reporting)

Calendar Year	Number of Students Who Began the Program	Number of Graduates	Graduates Available for Employment	Graduates Employed in the Field	Placement Rate % Employed in the Field
2018	274	216	174	83	48%
2019	405	316	259	146	56%

The following information is available upon request from the Career Services Department or Campus Director: a list of the employment positions determined to be within this program's field of study, and used to calculate job placement rates.



## Gainfully Employed Categories (includes data for the two calendar years prior to reporting)

#### Part-Time vs. Full-Time Employment

Calendar Year	Graduates Employed in the Field 20-29 Hours Per Week	Graduates Employed in the Field at Least 30 Hours Per Week	Total Graduates Employed in the Field
2018	1	82	83
2019	7	139	146

# **Single Position vs. Concurrent Aggregated Position**

Calendar Year	Graduates Employed in the Field in a Single Position	Graduates Employed in the Field in Concurrent Aggregated Positions	Total Graduates Employed in the Field
2018	83	0	83
2019	146	0	146

## **Self-Employed / Freelance Position**

Calendar Year	Graduates Employed who are Self Employed or Working Freelance	Total Graduates Employed in the Field
2018	0	83
2019	0	146

# **Institution Employment**

Calendar Year	Graduates Employed in the Field who are Employed by the Institution, an Employer Owned by the Institution, or an Employer who Shares Ownership with the Institution	Total Graduates Employed in the Field
2018	2	83
2019	0	146

Student's Initials:	Date:	

Initial only after you have had sufficient time to read and understand the information



# <u>License Examination Pass Rates (includes data for the two calendar year prior to reporting)</u>

Calendar Year	Number of Graduates in Calendar Year	Number of Graduates Taking Exam	Number Who Passed First Available Exam	Number Who Failed First Available Exam	Pass Rate
2018	**	**	**	**	**
2019	**	**	**	**	**

<sup>\*\*</sup>This is a post-licensure nursing program.

Student's Initials:	Date:
Initial only after you have had su	fficient time to read and understand the information.

# Salary and Wage Information (includes data for the two calendar years prior to reporting)

Calendar	Graduates	Graduates	\$35,001	\$40,001	\$45,001	\$50,001	\$55,001
	Available for	Employed in	-	-	-	-	-
Year	Employment	Field	\$40,000	\$45,000	\$50,000	\$55,000	\$60,000
2018	174	83	1	0	2	4	12
2019	259	146	0	0	5	9	11

Calendar Year	Graduates Available for Employment	Graduates Employed in Field	\$60,001 - \$65,000	\$65,001 - \$70,000	\$70,001 - \$75,000	\$75,001 - \$80,000	\$80,001 - \$85,000
2018	174	83	11	4	8	4	4
2019	259	146	33	16	14	14	Q

Calendar Year	Graduates Available for Employment	Graduates Employed in Field	\$85,001 - \$90,000	\$90,001 - \$95,000	\$95,001 - \$100,000	\$100,001 - +	No Salary Information Reported
2018	174	83	1	1	0	2	29
2019	259	146	6	2	3	2	13

A list of sources used to substantiate salary disclosures is available from the school. This information can be obtained upon request from the Career Services Department or Campus Director.

Student's Initials:	Date:
---------------------	-------

Initial only after you have had sufficient time to read and understand the information.



## **Cost of Education Program**

Total charges for the program for students completing on-time in 2019: \$18,287.00. Additional charges may be incurred if the program is not completed on-time.

Total charges for the progr be incurred if the program		. •	\$17,462.00.	Additional charges may
Student's Initials:	Date:			
Initial only after you have	had sufficient time t	o read and understand t	he informati	on.



#### **Federal Student Loan Debt**

Calendar	Most recent	The average	The percentage	The percentage
Year	three year	amount of federal	of graduates in	of enrolled
	cohort default	student loan debt	2018/2019 who	students in
	rate, as	of 2018/2019	took out	2018/2019
	reported by the	graduates who took	federal student	receiving
	United State	out federal student	loans to pay for	federal student
	Department of	loans at this	this program	loans to pay for
	Education <sup>1</sup>	institution		this program
2018	10.4%	\$6,792	80%	81%
2019	10%	\$7,099	75%	75%

<sup>1</sup>The percentage of students who defaulted on their federal student loans is called the Cohort Default Rate (CDR). It shows the percentage of this school's students who were more than 270 days (9 months) behind on their federal student loans within three years of when the first payment was due. This is the most recent CDR reported by the U.S. Department of Education for the OPEID of this institution.

This fact sheet is filed with the Bureau for Private Postsecondary Education. Regardless of any information you may have relating to completion rates, placement rates, starting salaries, or license exam passage rates, this fact sheet contains the information as calculated pursuant to state law.

Any questions a student may have regarding this fact sheet that have not been satisfactorily answered by the institution may be directed to the Bureau for Private Postsecondary Education at 1747 N. Market Blvd. Ste 225 Sacramento, CA 95834 or P.O. Box 980818, West Sacramento, CA 95798-0818, www.bppe.ca.gov, toll-free phone number (888) 370-7589 or fax (916) 263-1897.

Student Name – Print		
Student Signature	Date	
School Official	 Date	



#### **Definitions:**

- "Number of Students Who Began the Program" means the number of students who began a program who were scheduled to complete the program within 100% of the published program length within the reporting calendar year and excludes all students who cancelled during the cancellation period.
- "Students Available for Graduation" is the number of students who began the program minus the number
  of students who have died, been incarcerated, or been called to active military duty.
- "Number of On-time Graduates" is the number of students who completed the program within 100% of the published program length within the reporting calendar year.
- "On-time Completion Rate" is the number of on-time graduates divided by the number of students available for graduation.
- "150% Graduates" is the number of students who completed the program within 150% of the program length (includes on-time graduates).
- "150% Completion Rate" is the number of students who completed the program in the reported calendar year within 150% of the published program length, including on-time graduates, divided by the number of students available for graduation.
- "Graduates Available for Employment" means the number of graduates minus the number of graduates unavailable for employment.
- "Graduates Unavailable for Employment" means the graduates who, after graduation, die, become incarcerated, are called to active military duty, are international students that leave the United States or do not have a visa allowing employment in the United States, or are continuing their education in an accredited or bureau-approved postsecondary institution.
- "Graduates Employed in the Field" means graduates who beginning within six months after a student
  completes the applicable educational program are gainfully employed, whose employment has been
  reported, and for whom the institution has documented verification of employment. For occupations for
  which the state requires passing an examination, the six months period begins after the announcement of
  the examination results for the first examination available after a student completes an applicable
  educational program.
- "Placement Rate Employed in the Field" is calculated by dividing the number of graduates gainfully employed in the field by the number of graduates available for employment.
- "Number of Graduates Taking Exam" is the number of graduates who took the first available exam in the reported calendar year.
- "First Available Exam Date" is the date for the first available exam after a student completed a program.
- "Passage Rate" is calculated by dividing the number of graduates who passed the exam by the number of graduates who took the reported licensing exam.
- "Number Who Passed First Available Exam" is the number of graduates who took and passed the first available licensing exam after completing the program.
- "Salary" is as reported by graduate or graduate's employer.
- "No Salary Information Reported" is the number of graduates for whom, after making reasonable attempts, the school was not able to obtain salary information.

## **STUDENT'S RIGHT TO CANCEL**

- 1. The student has the right to cancel and obtain a refund of charges paid through attendance at the first class session, or the seventh (7th) day after enrollment, whichever is later.
- 2. "Enrollment" as stated in No. 1 above is defined as the execution of an enrollment agreement signed by all required parties.
- 3. To provide all students in the same class with equal time to cancel after beginning the educational program and to comply with the California Bureau for Private Postsecondary Education (BPPE) requirement in No. 1 above, the College extends the cancellation period and requires that students exercise the right to cancel by the seventh (7th) calendar day after their scheduled program start date.
- 4. Students may withdraw from the School at any time after the cancellation period & receive a pro rata refund if they have completed 60 percent or less of the scheduled days in their program's current payment period through the last day of attendance. The refund will be less a registration or administration fee not to exceed \$150.00. If a Student has completed more than 60 percent of the period of attendance for which the Student was charged, the tuition is considered earned & the Student will not receive a refund.
- 5. Cancellation shall occur when the student provides notice of cancellation at the address of their respective campus. This can be communicated by mail, email or hand delivery.
- 6. A cancellation notice, if sent by mail, is effective when deposited in the mail properly addressed with proper postage.
- 7. A cancellation notice need not take any particular form and, however expressed, it is effective if it shows that the student no longer wishes to be bound by the Enrollment Agreement.
- 8. If an enrollment is cancelled, the school will refund any money paid by the student, less a registration/administration fee not to exceed \$150.00, & less deductions for equipment not returned in good condition, within 45 days after the notice of cancellation is received. Textbooks and Chromebooks which have been opened (e.g. shrink wrap removed, or removed from their original packaging) are not returnable and cannot be refunded, regardless of condition.
- 9. Any registration fee is non-refundable if the cancellation request is received more than 3 days after signing the enrollment agreement.
- 10. Upon cancellation, if the student has received Federal Student Financial Aid funds, the student is entitled to a refund of monies not paid from Federal Student Financial Aid program funds.



# **School Performance Fact Sheet** Calendar Years 2018 & 2019

**Educational Program:** Bachelor of Science in Nursing **Program Lengths:** 36 months

This program is new, therefore the number of students who graduate, the number who gain employment, and the salaries earned after finishing the program are unknown at this time. Information regarding general salary and placement statistics may be available from government sources or from the institution, but is not equivalent to actual performance data. Data for this program is expected to be available for reporting as of 12/1/2022.

## **On-Time Completion Rates (Graduation Rates)**

Includes data for the two calendar years prior to reporting.

Calendar Year	Number of Students Who Began the Program	Students Available for Graduation	Number of On- Time Graduates	On-Time Completion Rate
2018	0	0	0	0
2019	0	0	0	0

Student's Initia	ls:	Date:	
Initial only afte	r you have had suffic	cient time to read and understand the information.	

## **Students Completing Within 150% of the Published Program Length**

Calendar	Number of Students	Students Available	150% Graduates	150% Completion
Year	Who Began the Program	for Graduation		Rate
2018	0	0	0	0
2019	0	0	0	0

Student's Initials:	Date:

Initial only after you have had sufficient time to read and understand the information.



## Job Placement Rates (includes data for the two calendar years prior to reporting)

Calendar Year	Number of Students Who Began the Program	Number of Graduates	Graduates Available for Employment	Graduates Employed in the Field	Placement Rate % Employed in the Field
2018	0	0	0	0	0
2019	0	0	0	0	0

The following information is available upon request from the Career Services Department or Campus Director: a list of the employment positions determined to be within this program's field of study, and used to calculate job placement rates.



## Gainfully Employed Categories (includes data for the two calendar years prior to reporting)

# Part-Time vs. Full-Time Employment

Calendar Year	Graduate Employed in the Field 20-29 Hours Per Week	Graduates Employed in the Field at Least 30 Hours Per Week	Total Graduates Employed in the Field
2018	0	0	0
2019	0	0	0

## **Single Position vs. Concurrent Aggregated Position**

Calendar Year	Graduates Employed in the Field in a Single Position	Graduates Employed in the Field in Concurrent Aggregated Positions	Total Graduates Employed in the Field
2018	0	0	0
2019	0	0	0

## **Self-Employed / Freelance Position**

Calendar	Graduates Employed who are Self Employed	Total Graduates Employed in the
Year	or Working Freelance	Field
2018	0	0
2019	0	0

# **Institution Employment**

Calendar	Graduates Employed in the Field who are Employed by the	Total Graduates
Year	Institution, an Employer Owned by the Institution, or an	Employed in the
	Employer who Shares Ownership with the Institution	Field
2018	0	0
2019	0	0

Student's Initials:	Date:	

Initial only after you have had sufficient time to read and understand the information



## License Examination Pass Rates (includes data for the two calendar year prior to reporting)

Calendar Year	Number of Graduates in Calendar Year	Number of Graduates Taking Exam	Number Who Passed First Available Exam	Number Who Failed First Available Exam	Pass Rate
2018	0	0	0	0	0
2019	0	0	0	0	0

Licensure examination passage data is not available from the state agency administering the examination. We are unable to collect data from 0 graduates.

Student's Initials:	Date:
Initial only after y	ou have had sufficient time to read and understand the information.

## Salary and Wage Information (includes data for the two calendar years prior to reporting)

Calendar Year	Graduates Available for Employment	Graduates Employed in Field	\$20,001 - \$25,000	\$35,001 - \$40,000	\$40,001 - \$45,000	\$45,001 - \$50,000	No Salary Information Reported
2018	0	0	0	0	0	0	0
2019	0	0	0	0	0	0	0

A list of sources used to substantiate salary disclosures is available from the school. This information can be obtained upon request from the Career Services Department or Campus Director.

Student's Initials:	Date:	
Initial only after you	have had sufficient time to read and	d understand the information.

# **Cost of Education Program**

Total charges for the program for students completing on-time in 2019: \$0.00. Additional charges may be incurred if the program is not completed on-time.

Total charges for the program for students completing on-time in 2018: \$0.00. Additional charges may be incurred if the program is not completed on-time.

Student's Initials:	Date:

Initial only after you have had sufficient time to read and understand the information.



#### **Federal Student Loan Debt**

Calendar Years	Most recent three year cohort default rate, as reported by the United State Department of Education <sup>1</sup>	The average amount of federal student loan debt of 2018/2019 graduates who took out federal student loans at this institution	The percentage of graduates in 2018/2019 who took out federal student loans to pay for this program	The percentage of enrolled students in 2018/2019 receiving federal student loans to pay for this program
2018	10.4%	\$13,144	87%	0%
2019	10%	\$0	0%	90%

<sup>1</sup>The percentage of students who defaulted on their federal student loans is called the Cohort Default Rate (CDR). It shows the percentage of this school's students who were more than 270 days (9 months) behind on their federal student loans within three years of when the first payment was due. This is the most recent CDR reported by the U.S. Department of Education for the OPEID of this institution.

This fact sheet is filed with the Bureau for Private Postsecondary Education. Regardless of any information you may have relating to completion rates, placement rates, starting salaries, or license exam passage rates, this fact sheet contains the information as calculated pursuant to state law.

Any questions a student may have regarding this fact sheet that have not been satisfactorily answered by the institution may be directed to the Bureau for Private Postsecondary Education at 1747 N. Market Blvd. Ste 225 Sacramento, CA 95834 or P.O. Box 980818, West Sacramento, CA 95798-0818, www.bppe.ca.gov, toll-free phone number (888) 370-7589 or fax (916) 263-1897.

Student Name – Print	_	
Student Signature	 Date	
School Official	 Date	



#### **Definitions:**

- "Number of Students Who Began the Program" means the number of students who began a program who were scheduled to complete the program within 100% of the published program length within the reporting calendar year and excludes all students who cancelled during the cancellation period.
- "Students Available for Graduation" is the number of students who began the program minus the number of students who have died, been incarcerated, or been called to active military duty.
- "Number of On-time Graduates" is the number of students who completed the program within 100% of the published program length within the reporting calendar year.
- "On-time Completion Rate" is the number of on-time graduates divided by the number of students available for graduation.
- "150% Graduates" is the number of students who completed the program within 150% of the program length (includes on-time graduates).
- "150% Completion Rate" is the number of students who completed the program in the reported calendar year within 150% of the published program length, including on-time graduates, divided by the number of students available for graduation.
- "Graduates Available for Employment" means the number of graduates minus the number of graduates unavailable for employment.
- "Graduates Unavailable for Employment" means the graduates who, after graduation, die, become
  incarcerated, are called to active military duty, are international students that leave the United States or
  do not have a visa allowing employment in the United States, or are continuing their education in an
  accredited or bureau-approved postsecondary institution.
- "Graduates Employed in the Field" means graduates who beginning within six months after a student
  completes the applicable educational program are gainfully employed, whose employment has been
  reported, and for whom the institution has documented verification of employment. For occupations for
  which the state requires passing an examination, the six months period begins after the announcement of
  the examination results for the first examination available after a student completes an applicable
  educational program.
- "Placement Rate Employed in the Field" is calculated by dividing the number of graduates gainfully employed in the field by the number of graduates available for employment.
- "Number of Graduates Taking Exam" is the number of graduates who took the first available exam in the reported calendar year.
- "First Available Exam Date" is the date for the first available exam after a student completed a program.
- "Passage Rate" is calculated by dividing the number of graduates who passed the exam by the number of graduates who took the reported licensing exam.
- "Number Who Passed First Available Exam" is the number of graduates who took and passed the first available licensing exam after completing the program.
- "Salary" is as reported by graduate or graduate's employer.
- "No Salary Information Reported" is the number of graduates for whom, after making reasonable attempts, the school was not able to obtain salary information.



## **STUDENT'S RIGHT TO CANCEL**

- 1. The student has the right to cancel and obtain a refund of charges paid through attendance at the first class session, or the seventh (7th) day after enrollment, whichever is later.
- 2. "Enrollment" as stated in No. 1 above is defined as the execution of an enrollment agreement signed by all required parties.
- 3. To provide all students in the same class with equal time to cancel after beginning the educational program and to comply with the California Bureau for Private Postsecondary Education (BPPE) requirement in No. 1 above, the College extends the cancellation period and requires that students exercise the right to cancel by the seventh (7th) calendar day after their scheduled program start date.
- 4. Students may withdraw from the School at any time after the cancellation period & receive a pro rata refund if they have completed 60 percent or less of the scheduled days in their program's current payment period through the last day of attendance. The refund will be less a registration or administration fee not to exceed \$150.00. If a Student has completed more than 60 percent of the period of attendance for which the Student was charged, the tuition is considered earned & the Student will not receive a refund.
- 5. Cancellation shall occur when the student provides notice of cancellation at the address of their respective campus. This can be communicated by mail, email or hand delivery.
- 6. A cancellation notice, if sent by mail, is effective when deposited in the mail properly addressed with proper postage.
- 7. A cancellation notice need not take any particular form and, however expressed, it is effective if it shows that the student no longer wishes to be bound by the Enrollment Agreement.
- 8. If an enrollment is cancelled, the school will refund any money paid by the student, less a registration/administration fee not to exceed \$150.00, & less deductions for equipment not returned in good condition, within 45 days after the notice of cancellation is received. Textbooks and Chromebooks which have been opened (e.g. shrink wrap removed, or removed from their original packaging) are not returnable and cannot be refunded, regardless of condition.
- 9. Any registration fee is non-refundable if the cancellation request is received more than 3 days after signing the enrollment agreement.
- 10. Upon cancellation, if the student has received Federal Student Financial Aid funds, the student is entitled to a refund of monies not paid from Federal Student Financial Aid program funds.

# School Performance Fact Sheet Calendar Years 2018-2019

**Educational Program:** Information Technology **Program Length:** 9 months

# **On-Time Completion Rates (Graduation Rates)**

Includes data for the two calendar years prior to reporting.

Calendar Year	Number of Students Who Began the Program	Students Available for Graduation	Number of On- Time Graduates	On-Time Completion Rate
2018	41	41	22	54%
2019	22	22	17	77%

Student's Initials:	Date:	
Initial only after you	have had sufficient time to read and understand the inform	nation.

## **Students Completing Within 150% of the Published Program Length**

Calendar	Number of Students	Students Available	150% Graduates	150% Completion
Year	Who Began the Program	for Graduation		Rate
2018	41	41	29	71%
2019	22	22	18	82%

Student's Initials:	Date:	
Initial only after yo	ou have had sufficient tim	e to read and understand the information.

# Job Placement Rates (includes data for the two calendar years prior to reporting)

Calendar Year	Number of Students Who Began the Program	Number of Graduates	Graduates Available for Employment	Graduates Employed in the Field	Placement Rate % Employed in the Field
2018	41	29	28	20	71%
2019	22	18	18	12	67%

The following information is available upon request from the Career Services Department or Campus Director: a list of the employment positions determined to be within this program's field of study, and used to calculate job placement rates.



# Gainfully Employed Categories (includes data for the two calendar years prior to reporting)

## **Part-Time vs. Full-Time Employment**

Calendar	Graduate Employed in the	Graduates Employed in the Field	Total Graduates
Year	Field 20-29 Hours Per Week	at Least 30 Hours Per Week	Employed in the Field
2018	0	20	20
2019	0	12	12

# **Single Position vs. Concurrent Aggregated Position**

Calendar Year	Graduates Employed in the Field in a Single Position	Graduates Employed in the Field in Concurrent Aggregated Positions	Total Graduates Employed in the Field
2018	20	0	20
2019	12	0	12

## **Self-Employed / Freelance Position**

Calendar Year	Graduates Employed who are Self Employed or Working Freelance	Total Graduates Employed in the Field
2018	0	20
2019	0	12

# **Institution Employment**

Calendar	Graduates Employed in the Field who are Employed by the	Total Graduates
Year	Institution, an Employer Owned by the Institution, or an	Employed in the
	Employer who Shares Ownership with the Institution	Field
2018	0	20
2019	0	12

Student's Initials:	Date:
---------------------	-------

Initial only after you have had sufficient time to read and understand the information



## License Examination Pass Rates (includes data for the two calendar year prior to reporting)

Calendar Year	Number of Graduates in Calendar Year	Number of Graduates Taking Exam	Number Who Passed First Available Exam	Number Who Failed First Available Exam	Pass Rate
2018	**	**	**	**	**
2019	**	**	**	**	**

<sup>\*\*</sup>This program does not lead to employment requiring licensure.

Student's Initials:	Date:	
Initial only after you have had	sufficient time t	read and understand the information.

## Salary and Wage Information (includes data for the two calendar years prior to reporting)

Calendar Year	Graduates Available for Employment	Graduates Employed in Field	\$25,001 - \$30,000	\$30,001 - \$35,000	\$35,001 - \$40,000	\$40,001 - \$45,000	\$45,001 - \$50,000
2018	28	20	1	2	5	1	0
2019	18	12	0	2	4	2	1

Calendar Year	Graduates Available for Employment	Graduates Employed in Field	\$50,001 - \$55,000	\$55,001 - \$60,000	\$60,001 - \$65,000	\$65,001 - \$70,000	\$70,001 - \$75,000
2018	28	20	0	2	1	0	0
2019	18	12	0	0	1	0	0

Calendar Year	Graduates Available for Employment	Graduates Employed in Field	\$75,001 - \$80,000	\$80,001 - \$85,000	\$85,001 - \$90,000	\$90,001 - \$95,000	No Salary Information Reported
2018	28	20	0	0	0	0	8
2019	18	12	0	0	0	1	1

A list of sources used to substantiate salary disclosures is available from the school. This information can be obtained upon request from the Career Services Department or Campus Director.

Student's Initials:	Date:	
Initial only after you have	e had sufficient time to read	and understand the information.



# **Cost of Education Program**

Total charges for the program for students completing on-time in 2019: \$16,560.00. Additional charges may be incurred if the program is not completed on-time.

Total charges for the program be incurred if the program is r	•	•	\$16,140.00.	Additional charg	es may
Student's Initials:	Date:	<del></del>			
Initial only after you have had	sufficient time to r	ead and understand	the informati	on.	

#### **Federal Student Loan Debt**

Calendar Year	Most recent three year cohort default rate, as reported by the United State Department of Education <sup>1</sup>	The average amount of federal student loan debt of 2019 graduates who took out federal student loans at this institution	The percentage of graduates in 2019 who took out federal student loans to pay for this program	The percentage of enrolled students in 2019 receiving federal student loans to pay for this program
2018	10.4%	\$7,505	86%	81%
2019	10%	\$5,474	61%	64%

<sup>1</sup>The percentage of students who defaulted on their federal student loans is called the Cohort Default Rate (CDR). It shows the percentage of this school's students who were more than 270 days (9 months) behind on their federal student loans within three years of when the first payment was due. This is the most recent CDR reported by the U.S. Department of Education for the OPEID of this institution.

This fact sheet is filed with the Bureau for Private Postsecondary Education. Regardless of any information you may have relating to completion rates, placement rates, starting salaries, or license exam passage rates, this fact sheet contains the information as calculated pursuant to state law.

Any questions a student may have regarding this fact sheet that have not been satisfactorily answered by the institution may be directed to the Bureau for Private Postsecondary Education at 1747 N. Market Blvd. Ste 225 Sacramento, CA 95834 or P.O. Box 980818, West Sacramento, CA 95798-0818, www.bppe.ca.gov, toll-free phone number (888) 370-7589 or fax (916) 263-1897.

Student Name – Print		
Student Signature	Date	
School Official	Date	



#### **Definitions:**

- "Number of Students Who Began the Program" means the number of students who began a program who were scheduled to complete the program within 100% of the published program length within the reporting calendar year and excludes all students who cancelled during the cancellation period.
- "Students Available for Graduation" is the number of students who began the program minus the number of students who have died, been incarcerated, or been called to active military duty.
- "Number of On-time Graduates" is the number of students who completed the program within 100% of the published program length within the reporting calendar year.
- "On-time Completion Rate" is the number of on-time graduates divided by the number of students available for graduation.
- "150% Graduates" is the number of students who completed the program within 150% of the program length (includes on-time graduates).
- "150% Completion Rate" is the number of students who completed the program in the reported calendar year within 150% of the published program length, including on-time graduates, divided by the number of students available for graduation.
- "Graduates Available for Employment" means the number of graduates minus the number of graduates unavailable for employment.
- "Graduates Unavailable for Employment" means the graduates who, after graduation, die, become incarcerated, are called to active military duty, are international students that leave the United States or do not have a visa allowing employment in the United States, or are continuing their education in an accredited or bureau-approved postsecondary institution.
- "Graduates Employed in the Field" means graduates who beginning within six months after a student completes the applicable educational program are gainfully employed, whose employment has been reported, and for whom the institution has documented verification of employment. For occupations for which the state requires passing an examination, the six months period begins after the announcement of the examination results for the first examination available after a student completes an applicable educational program.
- "Placement Rate Employed in the Field" is calculated by dividing the number of graduates gainfully employed in the field by the number of graduates available for employment.
- "Number of Graduates Taking Exam" is the number of graduates who took the first available exam in the reported calendar year.
- "First Available Exam Date" is the date for the first available exam after a student completed a program.
- "Passage Rate" is calculated by dividing the number of graduates who passed the exam by the number of graduates who took the reported licensing exam.
- "Number Who Passed First Available Exam" is the number of graduates who took and passed the first available licensing exam after completing the program.
- "Salary" is as reported by graduate or graduate's employer.
- "No Salary Information Reported" is the number of graduates for whom, after making reasonable attempts, the school was not able to obtain salary information.



#### STUDENT'S RIGHT TO CANCEL

- 1. The student has the right to cancel and obtain a refund of charges paid through attendance at the first class session, or the seventh (7th) day after enrollment, whichever is later.
- 2. "Enrollment" as stated in No. 1 above is defined as the execution of an enrollment agreement signed by all required parties.
- 3. To provide all students in the same class with equal time to cancel after beginning the educational program and to comply with the California Bureau for Private Postsecondary Education (BPPE) requirement in No. 1 above, the College extends the cancellation period and requires that students exercise the right to cancel by the seventh (7th) calendar day after their scheduled program start date.
- 4. Students may withdraw from the School at any time after the cancellation period & receive a pro rata refund if they have completed 60 percent or less of the scheduled days in their program's current payment period through the last day of attendance. The refund will be less a registration or administration fee not to exceed \$150.00. If a Student has completed more than 60 percent of the period of attendance for which the Student was charged, the tuition is considered earned & the Student will not receive a refund.
- 5. Cancellation shall occur when the student provides notice of cancellation at the address of their respective campus. This can be communicated by mail, email or hand delivery.
- 6. A cancellation notice, if sent by mail, is effective when deposited in the mail properly addressed with proper postage.
- 7. A cancellation notice need not take any particular form and, however expressed, it is effective if it shows that the student no longer wishes to be bound by the Enrollment Agreement.
- 8. If an enrollment is cancelled, the school will refund any money paid by the student, less a registration/administration fee not to exceed \$150.00, & less deductions for equipment not returned in good condition, within 45 days after the notice of cancellation is received. Textbooks and Chromebooks which have been opened (e.g. shrink wrap removed, or removed from their original packaging) are not returnable and cannot be refunded, regardless of condition.
- 9. Any registration fee is non-refundable if the cancellation request is received more than 3 days after signing the enrollment agreement.
- 10. Upon cancellation, if the student has received Federal Student Financial Aid funds, the student is entitled to a refund of monies not paid from Federal Student Financial Aid program funds.



# School Performance Fact Sheet Calendar Years 2018 & 2019

**Educational Program:** Medical Assisting **Program Length:** 9 months

# **On-Time Completion Rates (Graduation Rates)**

Includes data for the two calendar years prior to reporting.

Calendar Year	Number of Students Who Began the Program	Students Available for Graduation	Number of On- Time Graduates	On-Time Completion Rate
2018	115	115	78	68%
2019	164	164	118	72%

Student's Initials:	Date:		
Initial only after you have had s	ufficient time t	o read and understand the information.	

## **Students Completing Within 150% of the Published Program Length**

Calendar Year	Number of Students Who Began the Program	Students Available for Graduation	150% Graduates	150% Completion Rate
2018	115	115	80	70%
2019	164	164	125	76%

Student's Initials:	Date:	
Initial only after y	ou have had sufficient time to read and understand the information.	

# Job Placement Rates (includes data for the two calendar years prior to reporting)

Calendar Year	Number of Students Who Began the Program	Number of Graduates	Graduates Available for Employment	Graduates Employed in the Field	Placement Rate % Employed in the Field
2018	115	82	80	44	55%
2019	164	129	126	67	53%

The following information is available upon request from the Career Services Department or Campus Director: a list of the employment positions determined to be within this program's field of study, and used to calculate job placement rates.



# Gainfully Employed Categories (includes data for the two calendar years prior to reporting)

## **Part-Time vs. Full-Time Employment**

Calendar	Graduates Employed in the	Graduates Employed in the Field	Total Graduates	
Year	Field 20-29 Hours Per Week	at Least 30 Hours Per Week	Employed in the Field	
2018	2	42	44	
2019	3	64	67	

## **Single Position vs. Concurrent Aggregated Position**

Calendar Year	Graduates Employed in the Field in a Single Position	Graduates Employed in the Field in Concurrent Aggregated Positions	Total Graduates Employed in the Field
2018	44	0	44
2019	67	0	67

# **Self-Employed / Freelance Position**

Calendar Year	Graduates Employed who are Self Employed or Working Freelance	Total Graduates Employed in the Field
2018	0	44
2019	0	67

## **Institution Employment**

Calendar Year	Graduates Employed in the Field who are Employed by the Institution, an Employer Owned by the Institution, or an Employer who Shares Ownership with the Institution	Total Graduates Employed in the Field
2018	0	44
2019	0	67

Student's Initials:	Date: _	
Initial autoraftan		

Initial only after you have had sufficient time to read and understand the information



## License Examination Pass Rates (includes data for the two calendar year prior to reporting)

Calendar Year	Number of Graduates in Calendar Year	Number of Graduates Taking Exam	Number Who Passed First Available Exam	Number Who Failed First Available Exam	Pass Rate
2018	**	**	**	**	**
2019	**	**	**	**	**

<sup>\*\*</sup>This program does not lead to employment requiring licensure.

Student's Initials:	Date:
Initial only after you have had suffice	cient time to read and understand the information.

## Salary and Wage Information (includes data for the two calendar years prior to reporting)

Calendar Year	Graduates Available for Employment	Graduates Employed in Field	\$25,001 - \$30,000	\$30,001 - \$35,000	\$35,001 - \$40,000	\$40,001 - \$45,000	\$45,001 - \$50,000
2018	80	44	5	10	22	3	1
2019	126	67	2	17	28	2	8

Calendar Year	Graduates Available for Employment	Graduates Employed in Field	\$50,001 - \$55,000	\$55,001 - \$60,000	\$60,001 - \$65,000	No Salary Information Reported
2018	80	44	0	2	0	1
2019	126	67	2	4	1	3

A list of sources used to substantiate salary disclosures is available from the school. This information can be obtained upon request from the Career Services Department or Campus Director.

Student's Initials:	Date:	
Initial only after you have h	and sufficient time to read a	nd understand the information



# **Cost of Education Program**

Total charges for the program for students completing on-time in 2019: \$14,870.00. Additional charges may be incurred if the program is not completed on-time.

Total charges for the program for students completing on-time in 2018: \$14,645.00. Additional charges may be incurred if the program is not completed on-time.

Student's Initials:	Date:	<del></del>
Initial only after you have	had sufficient time to rea	d and understand the information.



#### **Federal Student Loan Debt**

Calendar Year	Most recent three year cohort default rate, as reported by the United State Department of Education <sup>1</sup>	The average amount of federal student loan debt of 2018/2019 graduates who took out federal student loans at this institution	The percentage of graduates in 2018/2019 who took out federal student loans to pay for this program	The percentage of enrolled students in 2018/2019 receiving federal student loans to pay for this program
2018	10.4%	\$8,676	87%	87%
2019	10%	\$12,982	82%	83%

<sup>1</sup>The percentage of students who defaulted on their federal student loans is called the Cohort Default Rate (CDR). It shows the percentage of this school's students who were more than 270 days (9 months) behind on their federal student loans within three years of when the first payment was due. This is the most recent CDR reported by the U.S. Department of Education for the OPEID of this institution.

This fact sheet is filed with the Bureau for Private Postsecondary Education. Regardless of any information you may have relating to completion rates, placement rates, starting salaries, or license exam passage rates, this fact sheet contains the information as calculated pursuant to state law.

Any questions a student may have regarding this fact sheet that have not been satisfactorily answered by the institution may be directed to the Bureau for Private Postsecondary Education at 1747 N. Market Blvd. Ste 225 Sacramento, CA 95834 or P.O. Box 980818, West Sacramento, CA 95798-0818, www.bppe.ca.gov, toll-free phone number (888) 370-7589 or fax (916) 263-1897.

Student Name – Print	_	
Student Signature	 Date	
School Official		



#### **Definitions:**

- "Number of Students Who Began the Program" means the number of students who began a program who were scheduled to complete the program within 100% of the published program length within the reporting calendar year and excludes all students who cancelled during the cancellation period.
- "Students Available for Graduation" is the number of students who began the program minus the number of students who have died, been incarcerated, or been called to active military duty.
- "Number of On-time Graduates" is the number of students who completed the program within 100% of the published program length within the reporting calendar year.
- "On-time Completion Rate" is the number of on-time graduates divided by the number of students available for graduation.
- "150% Graduates" is the number of students who completed the program within 150% of the program length (includes on-time graduates).
- "150% Completion Rate" is the number of students who completed the program in the reported calendar year within 150% of the published program length, including on-time graduates, divided by the number of students available for graduation.
- "Graduates Available for Employment" means the number of graduates minus the number of graduates unavailable for employment.
- "Graduates Unavailable for Employment" means the graduates who, after graduation, die, become
  incarcerated, are called to active military duty, are international students that leave the United States or
  do not have a visa allowing employment in the United States, or are continuing their education in an
  accredited or bureau-approved postsecondary institution.
- "Graduates Employed in the Field" means graduates who beginning within six months after a student
  completes the applicable educational program are gainfully employed, whose employment has been
  reported, and for whom the institution has documented verification of employment. For occupations for
  which the state requires passing an examination, the six months period begins after the announcement of
  the examination results for the first examination available after a student completes an applicable
  educational program.
- "Placement Rate Employed in the Field" is calculated by dividing the number of graduates gainfully employed in the field by the number of graduates available for employment.
- "Number of Graduates Taking Exam" is the number of graduates who took the first available exam in the reported calendar year.
- "First Available Exam Date" is the date for the first available exam after a student completed a program.
- "Passage Rate" is calculated by dividing the number of graduates who passed the exam by the number of graduates who took the reported licensing exam.
- "Number Who Passed First Available Exam" is the number of graduates who took and passed the first available licensing exam after completing the program.
- "Salary" is as reported by graduate or graduate's employer.
- "No Salary Information Reported" is the number of graduates for whom, after making reasonable attempts, the school was not able to obtain salary information.



#### STUDENT'S RIGHT TO CANCEL

- 1. The student has the right to cancel and obtain a refund of charges paid through attendance at the first class session, or the seventh (7th) day after enrollment, whichever is later.
- 2. "Enrollment" as stated in No. 1 above is defined as the execution of an enrollment agreement signed by all required parties.
- 3. To provide all students in the same class with equal time to cancel after beginning the educational program and to comply with the California Bureau for Private Postsecondary Education (BPPE) requirement in No. 1 above, the College extends the cancellation period and requires that students exercise the right to cancel by the seventh (7th) calendar day after their scheduled program start date.
- 4. Students may withdraw from the School at any time after the cancellation period & receive a pro rata refund if they have completed 60 percent or less of the scheduled days in their program's current payment period through the last day of attendance. The refund will be less a registration or administration fee not to exceed \$150.00. If a Student has completed more than 60 percent of the period of attendance for which the Student was charged, the tuition is considered earned & the Student will not receive a refund.
- 5. Cancellation shall occur when the student provides notice of cancellation at the address of their respective campus. This can be communicated by mail, email or hand delivery.
- 6. A cancellation notice, if sent by mail, is effective when deposited in the mail properly addressed with proper postage.
- 7. A cancellation notice need not take any particular form and, however expressed, it is effective if it shows that the student no longer wishes to be bound by the Enrollment Agreement.
- 8. If an enrollment is cancelled, the school will refund any money paid by the student, less a registration/administration fee not to exceed \$150.00, & less deductions for equipment not returned in good condition, within 45 days after the notice of cancellation is received. Textbooks and Chromebooks which have been opened (e.g. shrink wrap removed, or removed from their original packaging) are not returnable and cannot be refunded, regardless of condition.
- 9. Any registration fee is non-refundable if the cancellation request is received more than 3 days after signing the enrollment agreement.
- 10. Upon cancellation, if the student has received Federal Student Financial Aid funds, the student is entitled to a refund of monies not paid from Federal Student Financial Aid program funds.



# **School Performance Fact Sheet** Calendar Years 2018 & 2019

**Educational Program:** Medical Office Administration Program Length: 9 months

# **On-Time Completion Rates (Graduation Rates)**

Includes data for the two calendar years prior to reporting.

Calendar Year	Number of Students Who Began the Program	Students Available for Graduation	Number of On- Time Graduates	On-Time Completion Rate
2018	7	7	6	86%
2019	19	19	12	63%

Student's Initials:	Date:	
Initial only after you have had s	ufficient time to read and understand the information.	

## **Students Completing Within 150% of the Published Program Length**

Calendar	Number of Students	Students Available	150% Graduates	150% Completion
Year	Who Began the Program	for Graduation		Rate
2018	7	7	7	100%
2019	19	19	13	68%

Student's Initials:	Date:	
Initial only after you have had su	ufficient time to read	and understand the information.

# Job Placement Rates (includes data for the two calendar years prior to reporting)

Calendar Year	Number of Students Who Began the Program	Number of Graduates	Graduates Available for Employment	Graduates Employed in the Field	Placement Rate % Employed in the Field
2018	7	7	7	4	57%
2019	19	14	13	9	69%

The following information is available upon request from the Career Services Department or Campus Director: a list of the employment positions determined to be within this program's field of study, and used to calculate job placement rates.

### Gainfully Employed Categories (includes data for the two calendar years prior to reporting)

# Part-Time vs. Full-Time Employment

Calendar Year	Graduate Employed in the Field 20-29 Hours Per Week	Graduates Employed in the Field at Least 30 Hours Per Week	Total Graduates Employed in the Field
2018	0	4	4
2019	0	9	9

### **Single Position vs. Concurrent Aggregated Position**

Calendar Year	Graduates Employed in the Field in a Single Position	Graduates Employed in the Field in Concurrent Aggregated Positions	Total Graduates Employed in the Field
2018	4	0	4
2019	9	0	9

# **Self-Employed / Freelance Position**

Calendar Year	Graduates Employed who are Self Employed or Working Freelance	Total Graduates Employed in the Field
2018	0	4
2019	0	9

# **Institution Employment**

Calendar	Graduates Employed in the Field who are Employed by the	Total Graduates
Year	Institution, an Employer Owned by the Institution, or an Employer who Shares Ownership with the Institution	Employed in the Field
2018	0	4
2019	0	9

Student's Initials:	Date:

Initial only after you have had sufficient time to read and understand the information



# License Examination Pass Rates (includes data for the two calendar year prior to reporting)

Calendar Year	Number of Graduates in Calendar Year	Number of Graduates Taking Exam	Number Who Passed First Available Exam	Number Who Failed First Available Exam	Pass Rate
2018	**	**	**	**	**
2019	**	**	**	**	**

<sup>\*\*</sup>This program does not lead to employment requiring licensure.

Student's Initials:	Date:	
Initial only after you have	had sufficient time to r	ead and understand the information.

### Salary and Wage Information (includes data for the two calendar years prior to reporting)

Calendar Year	Graduates Available for Employment	Graduates Employed in Field	\$30,001 - \$35,000	\$35,001 - \$40,000	\$40,001 - \$45,000	\$45,001 - \$50,000
2018	7	4	0	3	0	1
2019	13	9	1	6	0	1

Calendar	Graduates Available for	Graduates Employed in	\$50,001 -	\$55,001 -	\$60,001	No Salary Information
Year	Employment	Field	\$55,000	\$60,000	\$65,000	Reported
2018	7	4	0	0	0	0
2019	13	9	0	0	1	0

A list of sources used to substantiate salary disclosures is available from the school. This information can be obtained upon request from the Career Services Department or Campus Director.

Student's Initials	s: Date:	
Initial only after	you have had sufficient time to read and understand the i	nformation.

### **Cost of Education Program**

Total charges for the program for students completing on-time in 2019: \$14,225.00. Additional charges may be incurred if the program is not completed on-time.

Total charges for the program for students completing on-time in 2018: \$14,000.00. Additional charges may be incurred if the program is not completed on-time.

Student's Initials:	Date:
Initial only after you have had suffi	signt time to read and understand the inf

Initial only after you have had sufficient time to read and understand the information.



### **Federal Student Loan Debt**

Calendar	Most recent	The average amount	The percentage	The percentage of
Year	three year cohort	of federal student	of graduates in	enrolled students
	default rate, as	loan debt of	2018/2019 who	in 2018/2019
	reported by the	2018/2019 graduates	took out federal	receiving federal
	United State	who took out federal	student loans to	student loans to
	Department of	student loans at this	pay for this	pay for this
	Education <sup>1</sup>	institution	program	program
2018	10.4%	\$8,224	86%	86%
2019	10%	\$4,580	50%	58%

<sup>1</sup>The percentage of students who defaulted on their federal student loans is called the Cohort Default Rate (CDR). It shows the percentage of this school's students who were more than 270 days (9 months) behind on their federal student loans within three years of when the first payment was due. This is the most recent CDR reported by the U.S. Department of Education for the OPEID of this institution.

This fact sheet is filed with the Bureau for Private Postsecondary Education. Regardless of any information you may have relating to completion rates, placement rates, starting salaries, or license exam passage rates, this fact sheet contains the information as calculated pursuant to state law.

Any questions a student may have regarding this fact sheet that have not been satisfactorily answered by the institution may be directed to the Bureau for Private Postsecondary Education at 1747 N. Market Blvd. Ste 225 Sacramento, CA 95834 or P.O. Box 980818, West Sacramento, CA 95798-0818, www.bppe.ca.gov, toll-free phone number (888) 370-7589 or fax (916) 263-1897.

Student Name – Print	-	
Student Signature	Date	
School Official		



### **Definitions:**

- "Number of Students Who Began the Program" means the number of students who began a program who were scheduled to complete the program within 100% of the published program length within the reporting calendar year and excludes all students who cancelled during the cancellation period.
- "Students Available for Graduation" is the number of students who began the program minus the number of students who have died, been incarcerated, or been called to active military duty.
- "Number of On-time Graduates" is the number of students who completed the program within 100% of the published program length within the reporting calendar year.
- "On-time Completion Rate" is the number of on-time graduates divided by the number of students available for graduation.
- "150% Graduates" is the number of students who completed the program within 150% of the program length (includes on-time graduates).
- "150% Completion Rate" is the number of students who completed the program in the reported calendar
  year within 150% of the published program length, including on-time graduates, divided by the number of
  students available for graduation.
- "Graduates Available for Employment" means the number of graduates minus the number of graduates unavailable for employment.
- "Graduates Unavailable for Employment" means the graduates who, after graduation, die, become
  incarcerated, are called to active military duty, are international students that leave the United States or
  do not have a visa allowing employment in the United States, or are continuing their education in an
  accredited or bureau-approved postsecondary institution.
- "Graduates Employed in the Field" means graduates who beginning within six months after a student
  completes the applicable educational program are gainfully employed, whose employment has been
  reported, and for whom the institution has documented verification of employment. For occupations for
  which the state requires passing an examination, the six months period begins after the announcement of
  the examination results for the first examination available after a student completes an applicable
  educational program.
- "Placement Rate Employed in the Field" is calculated by dividing the number of graduates gainfully employed in the field by the number of graduates available for employment.
- "Number of Graduates Taking Exam" is the number of graduates who took the first available exam in the reported calendar year.
- "First Available Exam Date" is the date for the first available exam after a student completed a program.
- "Passage Rate" is calculated by dividing the number of graduates who passed the exam by the number of graduates who took the reported licensing exam.
- "Number Who Passed First Available Exam" is the number of graduates who took and passed the first available licensing exam after completing the program.
- "Salary" is as reported by graduate or graduate's employer.
- "No Salary Information Reported" is the number of graduates for whom, after making reasonable attempts, the school was not able to obtain salary information.



### **STUDENT'S RIGHT TO CANCEL**

- 1. The student has the right to cancel and obtain a refund of charges paid through attendance at the first class session, or the seventh (7th) day after enrollment, whichever is later.
- 2. "Enrollment" as stated in No. 1 above is defined as the execution of an enrollment agreement signed by all required parties.
- 3. To provide all students in the same class with equal time to cancel after beginning the educational program and to comply with the California Bureau for Private Postsecondary Education (BPPE) requirement in No. 1 above, the College extends the cancellation period and requires that students exercise the right to cancel by the seventh (7th) calendar day after their scheduled program start date.
- 4. Students may withdraw from the School at any time after the cancellation period & receive a pro rata refund if they have completed 60 percent or less of the scheduled days in their program's current payment period through the last day of attendance. The refund will be less a registration or administration fee not to exceed \$150.00. If a Student has completed more than 60 percent of the period of attendance for which the Student was charged, the tuition is considered earned & the Student will not receive a refund.
- 5. Cancellation shall occur when the student provides notice of cancellation at the address of their respective campus. This can be communicated by mail, email or hand delivery.
- 6. A cancellation notice, if sent by mail, is effective when deposited in the mail properly addressed with proper postage.
- 7. A cancellation notice need not take any particular form and, however expressed, it is effective if it shows that the student no longer wishes to be bound by the Enrollment Agreement.
- 8. If an enrollment is cancelled, the school will refund any money paid by the student, less a registration/administration fee not to exceed \$150.00, & less deductions for equipment not returned in good condition, within 45 days after the notice of cancellation is received. Textbooks and Chromebooks which have been opened (e.g. shrink wrap removed, or removed from their original packaging) are not returnable and cannot be refunded, regardless of condition.
- 9. Any registration fee is non-refundable if the cancellation request is received more than 3 days after signing the enrollment agreement.
- 10. Upon cancellation, if the student has received Federal Student Financial Aid funds, the student is entitled to a refund of monies not paid from Federal Student Financial Aid program funds.

# School Performance Fact Sheet Calendar Years 2018 & 2019

**Educational Program:** Pharmacy Technician **Program Length:** 9 months

# **On-Time Completion Rates (Graduation Rates)**

Includes data for the two calendar years prior to reporting.

Calendar	Number of Students	Students Available	Students Available Number of On-	
Year	Who Began the Program	for Graduation	Time Graduates	Completion Rate
2018	23	23	19	83%
2019	1	1	0	0%

Student's Initials	Date:	
Initial only after	ou have had sufficient time to read and understand the information.	

### **Students Completing Within 150% of the Published Program Length**

Calendar	Number of Students	Students Available	150% Graduates	150% Completion
Year	Who Began the Program	for Graduation		Rate
2018	23	23	19	83%
2019	1	1	1	100%

Student's Initials:	Date:	
Initial only after you	u have had sufficient time to read and understand	the information.

# Job Placement Rates (includes data for the two calendar years prior to reporting)

Calendar Year	Number of Students Who Began the Program	Number of Graduates	Graduates Available for Employment	Graduates Employed in the Field	Placement Rate % Employed in the Field
2018	23	19	19	10	53%
2019	1	1	1	1	100%

The following information is available upon request from the Career Services Department or Campus Director: a list of the employment positions determined to be within this program's field of study, and used to calculate job placement rates.



# Gainfully Employed Categories (includes data for the two calendar years prior to reporting)

### Part-Time vs. Full-Time Employment

Calendar Year	Graduates Employed in the Field 20-29 Hours Per Week	Graduates Employed in the Field at Least 30 Hours Per Week	Total Graduates Employed in the Field	
2018	1	9	10	
2019	0	1	1	

# **Single Position vs. Concurrent Aggregated Position**

Calendar Year	Graduates Employed in the Field in a Single Position	Graduates Employed in the Field in Concurrent Aggregated Positions	Total Graduates Employed in the Field
2018	10	0	10
2019	1	0	1

# **Self-Employed / Freelance Position**

Calendar Year	Graduates Employed who are Self Employed or Working Freelance	Total Graduates Employed in the Field
2018	0	10
2019	0	1

# **Institution Employment**

Calendar Year	Graduates Employed in the Field who are Employed by the Institution, an Employer Owned by the Institution, or an Employer who Shares Ownership with the Institution	Total Graduates Employed in the Field
2018	0	10
2019	0	1

Student's Initials:	Date:
---------------------	-------

Initial only after you have had sufficient time to read and understand the information



# <u>License Examination Pass Rates (includes data for the two calendar year prior to reporting)</u>

Calendar Year	Number of Graduates in Calendar Year	Number of Graduates Taking Exam	Number Who Passed First Available Exam	Number Who Failed First Available Exam	Pass Rate
2018	**	**	**	**	**
2019	**	**	**	**	**

<sup>\*\*</sup>This program does not lead to employment requiring licensure.

Student's Initials:	Date:	
Initial only after you have had s	sufficient time to	read and understand the information.



# Salary and Wage Information (includes data for the two calendar years prior to reporting)

Calendar Year	Graduates Available for Employment	Graduates Employed in Field	\$25,001 - \$30,000	\$30,001 - \$35,000	\$35,001 - \$40,000	\$40,001 - \$45,000	\$45,001 - \$50,000
2018	19	10	2	2	1	0	0
2019	1	1	1	0	0	0	0

Calendar Year	Graduates Available for Employment	Graduates Employed in Field	\$45,001 - \$50,000	\$50,001 - \$55,000	\$60,001 - \$65,000	\$65,001 - \$70,000	No Salary Information Reported
2018	19	10	0	0	0	1	4
2019	1	1	0	0	0	0	0

A list of sources used to substantiate salary disclosures is available from the school. This information can be obtained upon request from the Career Services Department or Campus Director.

Student's Initials:	Date:					
Initial only after you have had suffi	Initial only after you have had sufficient time to read and understand the information.					
	Cost of Education Program					
Total charges for the program for st be incurred if the program is not co	cudents completing on-time in 2019: \$15,180.00. Additional charges may mpleted on-time.					
Total charges for the program for st be incurred if the program is not co	tudents completing on-time in 2018: \$15,180.00. Additional charges may mpleted on-time.					
Student's Initials:	Date:					
Initial only after you have had suffi	cient time to read and understand the information.					



#### **Federal Student Loan Debt**

Calendar	Most recent	The average	The percentage of	The percentage
Year	three year	amount of federal	graduates in	of enrolled
	cohort default	student loan debt	2018/2019 who	students in
	rate, as	of 2018/2019	took out federal	2018/2019
	reported by the	graduates who	student loans to	receiving
	United State	took out federal	pay for this	federal student
	Department of	student loans at	program	loans to pay for
	Education <sup>1</sup>	this institution		this program
2018	10.4%	\$5,957	58%	57%
2019	10%	\$9,228	100%	100%

<sup>1</sup>The percentage of students who defaulted on their federal student loans is called the Cohort Default Rate (CDR). It shows the percentage of this school's students who were more than 270 days (9 months) behind on their federal student loans within three years of when the first payment was due. This is the most recent CDR reported by the U.S. Department of Education for the OPEID of this institution.

This fact sheet is filed with the Bureau for Private Postsecondary Education. Regardless of any information you may have relating to completion rates, placement rates, starting salaries, or license exam passage rates, this fact sheet contains the information as calculated pursuant to state law.

Any questions a student may have regarding this fact sheet that have not been satisfactorily answered by the institution may be directed to the Bureau for Private Postsecondary Education at 1747 N. Market Blvd. Ste 225 Sacramento, CA 95834 or P.O. Box 980818, West Sacramento, CA 95798-0818, www.bppe.ca.gov, toll-free phone number (888) 370-7589 or fax (916) 263-1897.

Student Name – Print		
Student Signature	Date	
School Official	 Date	



### **Definitions:**

- "Number of Students Who Began the Program" means the number of students who began a program who were scheduled to complete the program within 100% of the published program length within the reporting calendar year and excludes all students who cancelled during the cancellation period.
- "Students Available for Graduation" is the number of students who began the program minus the number of students who have died, been incarcerated, or been called to active military duty.
- "Number of On-time Graduates" is the number of students who completed the program within 100% of the published program length within the reporting calendar year.
- "On-time Completion Rate" is the number of on-time graduates divided by the number of students available for graduation.
- "150% Graduates" is the number of students who completed the program within 150% of the program length (includes on-time graduates).
- "150% Completion Rate" is the number of students who completed the program in the reported calendar year within 150% of the published program length, including on-time graduates, divided by the number of students available for graduation.
- "Graduates Available for Employment" means the number of graduates minus the number of graduates unavailable for employment.
- "Graduates Unavailable for Employment" means the graduates who, after graduation, die, become incarcerated, are called to active military duty, are international students that leave the United States or do not have a visa allowing employment in the United States, or are continuing their education in an accredited or bureau-approved postsecondary institution.
- "Graduates Employed in the Field" means graduates who beginning within six months after a student completes the applicable educational program are gainfully employed, whose employment has been reported, and for whom the institution has documented verification of employment. For occupations for which the state requires passing an examination, the six months period begins after the announcement of the examination results for the first examination available after a student completes an applicable educational program.
- "Placement Rate Employed in the Field" is calculated by dividing the number of graduates gainfully employed in the field by the number of graduates available for employment.
- "Number of Graduates Taking Exam" is the number of graduates who took the first available exam in the reported calendar year.
- "First Available Exam Date" is the date for the first available exam after a student completed a program.
- "Passage Rate" is calculated by dividing the number of graduates who passed the exam by the number of graduates who took the reported licensing exam.
- "Number Who Passed First Available Exam" is the number of graduates who took and passed the first available licensing exam after completing the program.
- "Salary" is as reported by graduate or graduate's employer.
- "No Salary Information Reported" is the number of graduates for whom, after making reasonable attempts, the school was not able to obtain salary information.



#### STUDENT'S RIGHT TO CANCEL

- 1. The student has the right to cancel and obtain a refund of charges paid through attendance at the first class session, or the seventh (7th) day after enrollment, whichever is later.
- 2. "Enrollment" as stated in No. 1 above is defined as the execution of an enrollment agreement signed by all required parties.
- 3. To provide all students in the same class with equal time to cancel after beginning the educational program and to comply with the California Bureau for Private Postsecondary Education (BPPE) requirement in No. 1 above, the College extends the cancellation period and requires that students exercise the right to cancel by the seventh (7th) calendar day after their scheduled program start date.
- 4. Students may withdraw from the School at any time after the cancellation period & receive a pro rata refund if they have completed 60 percent or less of the scheduled days in their program's current payment period through the last day of attendance. The refund will be less a registration or administration fee not to exceed \$150.00. If a Student has completed more than 60 percent of the period of attendance for which the Student was charged, the tuition is considered earned & the Student will not receive a refund.
- 5. Cancellation shall occur when the student provides notice of cancellation at the address of their respective campus. This can be communicated by mail, email or hand delivery.
- 6. A cancellation notice, if sent by mail, is effective when deposited in the mail properly addressed with proper postage.
- 7. A cancellation notice need not take any particular form and, however expressed, it is effective if it shows that the student no longer wishes to be bound by the Enrollment Agreement.
- 8. If an enrollment is cancelled, the school will refund any money paid by the student, less a registration/administration fee not to exceed \$150.00, & less deductions for equipment not returned in good condition, within 45 days after the notice of cancellation is received. Textbooks and Chromebooks which have been opened (e.g. shrink wrap removed, or removed from their original packaging) are not returnable and cannot be refunded, regardless of condition.
- 9. Any registration fee is non-refundable if the cancellation request is received more than 3 days after signing the enrollment agreement.
- 10. Upon cancellation, if the student has received Federal Student Financial Aid funds, the student is entitled to a refund of monies not paid from Federal Student Financial Aid program funds.

# School Performance Fact Sheet Calendar Years 2018 & 2019

**Educational Program:** RN-to-BSN **Program Length:** 40 months

# **On-Time Completion Rates (Graduation Rates)**

Includes data for the two calendar years prior to reporting.

Calendar Year	Number of Students Who Began the Program	Students Available for Graduation	Number of On- Time Graduates	On-Time Completion Rate
2018	7 7		3	43%
2019	7	7	1	14%

Student's Initials:	Date:	
Initial only after you have had s	ifficient time to read and understand the information	

### **Students Completing Within 150% of the Published Program Length**

Calendar	Number of Students	Students Available	150% Graduates	150% Completion
Year	Who Began the Program	for Graduation		Rate
2018	7	7	5	71%
2019	7	7	2	29%

Student's Initials:	Date:	
Initial only after you have had su	ficient time to read and understand the information.	

# Job Placement Rates (includes data for the two calendar years prior to reporting)

Calendar Year	Number of Students Who Began the Program	Number of Graduates	Graduates Available for Employment	Graduates Employed in the Field	Placement Rate % Employed in the Field
2018	7	6	6	4	67%
2019	7	5	5	2	40%

The following information is available upon request from the Career Services Department or Campus Director: a list of the employment positions determined to be within this program's field of study, and used to calculate job placement rates.



# Gainfully Employed Categories (includes data for the two calendar years prior to reporting)

### Part-Time vs. Full-Time Employment

Calendar Year	Graduates Employed in the Field 20-29 Hours Per Week	Graduates Employed in the Field at Least 30 Hours Per Week	Total Graduates Employed in the Field
2018	0	4	4
2019	0	2	2

# **Single Position vs. Concurrent Aggregated Position**

Calendar Year	Graduates Employed in the Field in a Single Position	Graduates Employed in the Field in Concurrent Aggregated Positions	Total Graduates Employed in the Field
2018	4	0	4
2019	2	0	2

# **Self-Employed / Freelance Position**

Calendar Year	Graduates Employed who are Self Employed	Total Graduates Employed in the Field
rear	or Working Freelance	rieiu
2018	0	4
2019	0	2

### **Institution Employment**

Calendar	Graduates Employed in the Field who are Employed by the	Total Graduates
Year	Institution, an Employer Owned by the Institution, or an	Employed in the
	Employer who Shares Ownership with the Institution	Field
2018	0	4
2019	0	2

Student's Initials:	Date:	
Initial only after you have had	d sufficient time to rea	d and understand the informa



# <u>License Examination Pass Rates (includes data for the two calendar year prior to reporting)</u>

Calendar Year	Number of Graduates in Calendar Year	Number of Graduates Taking Exam	Number Who Passed First Available Exam	Number Who Failed First Available Exam	Pass Rate
2018	**	**	**	**	**
2019	**	**	**	**	**

<sup>\*\*</sup>This is a post-licensure nursing program.

Student's Initials:	Date:	
Initial only after you have	had sufficient time to rea	d and understand the information.

# Salary and Wage Information (includes data for the two calendar years prior to reporting)

Calendar Year	Graduates Available for Employment	Graduates Employed in Field	\$70,001 - \$75,000	\$75,001 - \$80,000	\$80,001 - \$85,000	\$80,001 - \$85,000	\$85,001 - \$90,000
2018	6	4	1	0	0	0	0
2019	5	2	0	0	0	0	0

Calendar Year	Graduates Available for Employment	Graduates Employed in Field	\$85,001 - \$90,000	\$90,001 - \$95,000	\$95,001 - \$100,000	\$100,001 - +	No Salary Information Reported
2018	3	2	0	0	0	1	2
2019	5	2	0	0	0	2	0

A list of sources used to substantiate salary disclosures is available from the school. This information can be obtained upon request from the Career Services Department or Campus Director.

Student's Initials:	Date:					
Initial only after you have had sufficient time to read and understand the information.						
	Cost of Education Program					
Total charges for the program for sto be incurred if the program is not cor	udents completing on-time in 2019: \$22,025.00. Additional charges manpleted on-time.					
Total charges for the program for sto be incurred if the program is not con	udents completing on-time in 2018: \$19,000.00. Additional charges may mpleted on-time.					
Student's Initials:	Date:					
Initial only after you have had suffice	cient time to read and understand the information.					



#### **Federal Student Loan Debt**

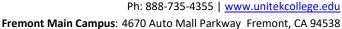
Calendar	Most recent three	The average	The	The percentage
Year	year cohort	amount of federal	percentage of	of enrolled
	default rate, as	student loan debt	graduates in	students in
	reported by the	of 2018/2019	2018/2019	2018/2019
	United State	graduates who	who took out	receiving
	Department of	took out federal	federal	federal student
	Education <sup>1</sup>	student loans at	student loans	loans to pay for
		this institution	to pay for this	this program
			program	
2018	10.4%	\$5,092	33%	43%
2019	10%	\$6,783	40%	43%

<sup>1</sup>The percentage of students who defaulted on their federal student loans is called the Cohort Default Rate (CDR). It shows the percentage of this school's students who were more than 270 days (9 months) behind on their federal student loans within three years of when the first payment was due. This is the most recent CDR reported by the U.S. Department of Education for the OPEID of this institution.

This fact sheet is filed with the Bureau for Private Postsecondary Education. Regardless of any information you may have relating to completion rates, placement rates, starting salaries, or license exam passage rates, this fact sheet contains the information as calculated pursuant to state law.

Any questions a student may have regarding this fact sheet that have not been satisfactorily answered by the institution may be directed to the Bureau for Private Postsecondary Education at 1747 N. Market Blvd. Ste 225 Sacramento, CA 95834 or P.O. Box 980818, West Sacramento, CA 95798-0818, www.bppe.ca.gov, toll-free phone number (888) 370-7589 or fax (916) 263-1897.

Student Name – Print	_
Student Signature	
School Official	 Date





### **Definitions:**

- "Number of Students Who Began the Program" means the number of students who began a program who were scheduled to complete the program within 100% of the published program length within the reporting calendar year and excludes all students who cancelled during the cancellation period.
- "Students Available for Graduation" is the number of students who began the program minus the number of students who have died, been incarcerated, or been called to active military duty.
- "Number of On-time Graduates" is the number of students who completed the program within 100% of the published program length within the reporting calendar year.
- "On-time Completion Rate" is the number of on-time graduates divided by the number of students available for graduation.
- "150% Graduates" is the number of students who completed the program within 150% of the program length (includes on-time graduates).
- "150% Completion Rate" is the number of students who completed the program in the reported calendar year within 150% of the published program length, including on-time graduates, divided by the number of students available for graduation.
- "Graduates Available for Employment" means the number of graduates minus the number of graduates unavailable for employment.
- "Graduates Unavailable for Employment" means the graduates who, after graduation, die, become incarcerated, are called to active military duty, are international students that leave the United States or do not have a visa allowing employment in the United States, or are continuing their education in an accredited or bureau-approved postsecondary institution.
- "Graduates Employed in the Field" means graduates who beginning within six months after a student completes the applicable educational program are gainfully employed, whose employment has been reported, and for whom the institution has documented verification of employment. For occupations for which the state requires passing an examination, the six months period begins after the announcement of the examination results for the first examination available after a student completes an applicable educational program.
- "Placement Rate Employed in the Field" is calculated by dividing the number of graduates gainfully employed in the field by the number of graduates available for employment.
- "Number of Graduates Taking Exam" is the number of graduates who took the first available exam in the reported calendar year.
- "First Available Exam Date" is the date for the first available exam after a student completed a program.
- "Passage Rate" is calculated by dividing the number of graduates who passed the exam by the number of graduates who took the reported licensing exam.
- "Number Who Passed First Available Exam" is the number of graduates who took and passed the first available licensing exam after completing the program.
- "Salary" is as reported by graduate or graduate's employer.
- "No Salary Information Reported" is the number of graduates for whom, after making reasonable attempts, the school was not able to obtain salary information.

### **STUDENT'S RIGHT TO CANCEL**

- 1. The student has the right to cancel and obtain a refund of charges paid through attendance at the first class session, or the seventh (7th) day after enrollment, whichever is later.
- 2. "Enrollment" as stated in No. 1 above is defined as the execution of an enrollment agreement signed by all required parties.
- 3. To provide all students in the same class with equal time to cancel after beginning the educational program and to comply with the California Bureau for Private Postsecondary Education (BPPE) requirement in No. 1 above, the College extends the cancellation period and requires that students exercise the right to cancel by the seventh (7th) calendar day after their scheduled program start date.
- 4. Students may withdraw from the School at any time after the cancellation period & receive a pro rata refund if they have completed 60 percent or less of the scheduled days in their program's current payment period through the last day of attendance. The refund will be less a registration or administration fee not to exceed \$150.00. If a Student has completed more than 60 percent of the period of attendance for which the Student was charged, the tuition is considered earned & the Student will not receive a refund.
- 5. Cancellation shall occur when the student provides notice of cancellation at the address of their respective campus. This can be communicated by mail, email or hand delivery.
- 6. A cancellation notice, if sent by mail, is effective when deposited in the mail properly addressed with proper postage.
- 7. A cancellation notice need not take any particular form and, however expressed, it is effective if it shows that the student no longer wishes to be bound by the Enrollment Agreement.
- 8. If an enrollment is cancelled, the school will refund any money paid by the student, less a registration/administration fee not to exceed \$150.00, & less deductions for equipment not returned in good condition, within 45 days after the notice of cancellation is received. Textbooks and Chromebooks which have been opened (e.g. shrink wrap removed, or removed from their original packaging) are not returnable and cannot be refunded, regardless of condition.
- 9. Any registration fee is non-refundable if the cancellation request is received more than 3 days after signing the enrollment agreement.
- 10. Upon cancellation, if the student has received Federal Student Financial Aid funds, the student is entitled to a refund of monies not paid from Federal Student Financial Aid program funds.

# **School Performance Fact Sheet** Calendar Years 2018 & 2019

**Educational Program:** Vocational Nursing Program Lengths: 1620 Hours

# **On-Time Completion Rates (Graduation Rates)**

Includes data for the two calendar years prior to reporting.

Calendar Year	Number of Students Who Began the Program	Students Available for Graduation	Number of On- Time Graduates	On-Time Completion Rate
2018	200	200	103	52%
2019	224	224	109	49%

i cai	Willo Begain the Frogram	TOT GTAGAGGOTT		completion rate
2018	200	200	103	52%
2019	224	224	109	49%

Student's initials:	vate:	
		 •

Initial only after you have had sufficient time to read and understand the information.

### Students Completing Within 150% of the Published Program Length

Calendar	Number of Students	Students Available	150% Graduates	150% Completion
Year	Who Began the Program	for Graduation		Rate
2018	200	200	147	74%
2019	224	224	151	67%

Carrala mada Induiada.	Data.	
Student's Initials:	Date:	

Initial only after you have had sufficient time to read and understand the information.

# Job Placement Rates (includes data for the two calendar years prior to reporting)

Calendar Year	Number of Students Who Began the Program	Number of Graduates	Graduates Available for Employment	Graduates Employed in the Field	Placement Rate % Employed in the Field
2018	200	154	143	68	48%
2019	224	157	152	102	67%

The following information is available upon request from the Career Services Department or Campus Director: a list of the employment positions determined to be within this program's field of study, and used to calculate job placement rates.



# Gainfully Employed Categories (includes data for the two calendar years prior to reporting)

### Part-Time vs. Full-Time Employment

Calendar Year	Graduate Employed in the Field 20-29 Hours Per Week	Graduates Employed in the Field at Least 30 Hours Per Week	Total Graduates Employed in the Field
2018	4	64	68
2019	9	93	102

# **Single Position vs. Concurrent Aggregated Position**

Calendar Year	Graduates Employed in the Field in a Single Position	Graduates Employed in the Field in Concurrent Aggregated Positions	Total Graduates Employed in the Field
2018	68	0	68
2019	102	0	102

# **Self-Employed / Freelance Position**

Calendar Year	Graduates Employed who are Self Employed or Working Freelance	Total Graduates Employed in the Field
2018	0	68
2019	0	102

# **Institution Employment**

Calendar Year	Graduates Employed in the Field who are Employed by the Institution, an Employer Owned by the Institution, or an Employer who Shares Ownership with the Institution	Total Graduates Employed in the Field
2018	0	68
2019	0	102

Student's Initials:	 Date:	

Initial only after you have had sufficient time to read and understand the information



# <u>License Examination Pass Rates (includes data for the two calendar year prior to reporting)</u>

Calendar Year	Number of Graduates in Calendar Year	Number of Graduates Taking Exam	Number Who Passed First Available Exam	Number Who Failed First Available Exam	Pass Rate
2018	154	130	114	16	88%
2019	157	143	130	13	91%

Licensure examination passage data is not available from the state agency administering the examination. We are unable to collect data from 38 graduates.

Student's Initials:	Date:	
Initial only after you have h	sufficient time to read and understand the informa	tion



# Salary and Wage Information (includes data for the two calendar years prior to reporting)

Calendar Year	Graduates Available for	Graduates Employed in	\$40,001	\$45,001	\$50,001	\$55,001	\$60,001
	Employment	Field	\$45,000	\$50,000	\$55,000	\$60,000	\$65,000
2018	143	68	0	1	9	19	16
2019	152	102	2	5	11	33	22

Calendar Year	Graduates Available for Employment	Graduates Employed in Field	\$65,001 - \$70,000	\$70,001 - \$75,000	\$75,001 - \$80,000	\$80,001 - \$85,000	\$85,001 - \$90,000
2018	143	68	2	1	0	0	0
2019	152	102	11	7	1	2	1

Calendar Year	Graduates Available for Employment	Graduates Employed in Field	\$90,001 - \$95,000	\$95,001 - \$100,000	\$100,00 - +	No Salary Information Reported
2018	143	68	0	0	0	20
2019	152	102	0	0	1	5

A list of sources used to substantiate salary disclosures is available from the school. This information can be obtained upon request from the Career Services Department or Campus Director.

Student's Initials:	Date:	
Initial only after you have	had sufficient time to rea	d and understand the information.



# **Cost of Education Program**

Total charges for the program for students completing on-time in 2019: \$36,254.00. Additional charges may be incurred if the program is not completed on-time.

Total charges for the program for students completing on-time in 2018: \$34,485.00. Additional charges may be incurred if the program is not completed on-time.

Student's Initials:	Date:
Initial only after you have had suff	ficient time to read and understand the information.



#### **Federal Student Loan Debt**

Calendar	Most recent	The average	The percentage	The percentage
Year	three year	amount of federal	of graduates in	of enrolled
	cohort default	student loan debt of	2018/2019 who	students in
	rate, as	2018/2019	took out	2018/2019
	reported by the	graduates who took	federal student	receiving federal
	United State	out federal student	loans to pay for	student loans to
	Department of	loans at this	this program	pay for this
	Education <sup>1</sup>	institution		program
2018	10.4%	\$15,997	84%	77%
2019	10%	\$15,393	86%	83%

<sup>1</sup>The percentage of students who defaulted on their federal student loans is called the Cohort Default Rate (CDR). It shows the percentage of this school's students who were more than 270 days (9 months) behind on their federal student loans within three years of when the first payment was due. This is the most recent CDR reported by the U.S. Department of Education for the OPEID of this institution.

This fact sheet is filed with the Bureau for Private Postsecondary Education. Regardless of any information you may have relating to completion rates, placement rates, starting salaries, or license exam passage rates, this fact sheet contains the information as calculated pursuant to state law.

Any questions a student may have regarding this fact sheet that have not been satisfactorily answered by the institution may be directed to the Bureau for Private Postsecondary Education at 1747 N. Market Blvd. Ste 225 Sacramento, CA 95834 or P.O. Box 980818, West Sacramento, CA 95798-0818, www.bppe.ca.gov, toll-free phone number (888) 370-7589 or fax (916) 263-1897.

Student Name – Print		
Student Signature	Date	
School Official	 Date	



### **Definitions:**

- "Number of Students Who Began the Program" means the number of students who began a program who were scheduled to complete the program within 100% of the published program length within the reporting calendar year and excludes all students who cancelled during the cancellation period.
- "Students Available for Graduation" is the number of students who began the program minus the number of students who have died, been incarcerated, or been called to active military duty.
- "Number of On-time Graduates" is the number of students who completed the program within 100% of the published program length within the reporting calendar year.
- "On-time Completion Rate" is the number of on-time graduates divided by the number of students available for graduation.
- "150% Graduates" is the number of students who completed the program within 150% of the program length (includes on-time graduates).
- "150% Completion Rate" is the number of students who completed the program in the reported calendar year within 150% of the published program length, including on-time graduates, divided by the number of students available for graduation.
- "Graduates Available for Employment" means the number of graduates minus the number of graduates unavailable for employment.
- "Graduates Unavailable for Employment" means the graduates who, after graduation, die, become
  incarcerated, are called to active military duty, are international students that leave the United States or
  do not have a visa allowing employment in the United States, or are continuing their education in an
  accredited or bureau-approved postsecondary institution.
- "Graduates Employed in the Field" means graduates who beginning within six months after a student
  completes the applicable educational program are gainfully employed, whose employment has been
  reported, and for whom the institution has documented verification of employment. For occupations for
  which the state requires passing an examination, the six months period begins after the announcement of
  the examination results for the first examination available after a student completes an applicable
  educational program.
- "Placement Rate Employed in the Field" is calculated by dividing the number of graduates gainfully employed in the field by the number of graduates available for employment.
- "Number of Graduates Taking Exam" is the number of graduates who took the first available exam in the reported calendar year.
- "First Available Exam Date" is the date for the first available exam after a student completed a program.
- "Passage Rate" is calculated by dividing the number of graduates who passed the exam by the number of graduates who took the reported licensing exam.
- "Number Who Passed First Available Exam" is the number of graduates who took and passed the first available licensing exam after completing the program.
- "Salary" is as reported by graduate or graduate's employer.
- "No Salary Information Reported" is the number of graduates for whom, after making reasonable attempts, the school was not able to obtain salary information.



### **STUDENT'S RIGHT TO CANCEL**

- 1. The student has the right to cancel and obtain a refund of charges paid through attendance at the first class session, or the seventh (7th) day after enrollment, whichever is later.
- 2. "Enrollment" as stated in No. 1 above is defined as the execution of an enrollment agreement signed by all required parties.
- 3. To provide all students in the same class with equal time to cancel after beginning the educational program and to comply with the California Bureau for Private Postsecondary Education (BPPE) requirement in No. 1 above, the College extends the cancellation period and requires that students exercise the right to cancel by the seventh (7th) calendar day after their scheduled program start date.
- 4. Students may withdraw from the School at any time after the cancellation period & receive a pro rata refund if they have completed 60 percent or less of the scheduled days in their program's current payment period through the last day of attendance. The refund will be less a registration or administration fee not to exceed \$150.00. If a Student has completed more than 60 percent of the period of attendance for which the Student was charged, the tuition is considered earned & the Student will not receive a refund.
- 5. Cancellation shall occur when the student provides notice of cancellation at the address of their respective campus. This can be communicated by mail, email or hand delivery.
- 6. A cancellation notice, if sent by mail, is effective when deposited in the mail properly addressed with proper postage.
- 7. A cancellation notice need not take any particular form and, however expressed, it is effective if it shows that the student no longer wishes to be bound by the Enrollment Agreement.
- 8. If an enrollment is cancelled, the school will refund any money paid by the student, less a registration/administration fee not to exceed \$150.00, & less deductions for equipment not returned in good condition, within 45 days after the notice of cancellation is received. Textbooks and Chromebooks which have been opened (e.g. shrink wrap removed, or removed from their original packaging) are not returnable and cannot be refunded, regardless of condition.
- 9. Any registration fee is non-refundable if the cancellation request is received more than 3 days after signing the enrollment agreement.
- 10. Upon cancellation, if the student has received Federal Student Financial Aid funds, the student is entitled to a refund of monies not paid from Federal Student Financial Aid program funds.



# **School Performance Fact Sheet** Calendar Years 2018 & 2019

Program Length: 1 month **Educational Program:** Vocational Nursing Prerequisite Course

# **On-Time Completion Rates (Graduation Rates)**

Includes data for the two calendar years prior to reporting.

Calendar Year	Number of Students Who Began the Program			On-Time Completion Rate	
2018	299	299	273	91%	
2019	260	260	232	89%	

Student's Initials:	Date:	
Initial only after you	have had sufficient time to read and unders	tand the information.

### **Students Completing Within 150% of the Published Program Length**

Calendar	Number of Students	Students Available	150% Graduates	150% Completion
Year	Who Began the Program	for Graduation		Rate
2018	299	299	273	91%
2019	260	260	232	89%

Student's Initials:	Date:	<del></del>	
Initial only after you have had	l sufficient time to read an	d understand the information.	

# Job Placement Rates (includes data for the two calendar years prior to reporting)

Calendar Year	Number of Students Who Began the	Number of Graduates	Graduates Available for	Graduates Employed in	Placement Rate % Employed in
Teal	Program	Graduates	Employment	the Field	the Field
2018	299	273	273	0	0
2019	260	232	232	0	0

As an avocational course required for admission to the Vocational Nursing program, this course does not lead to employment. The following information is available upon request from the Career Services Department or Campus Director: a list of the employment positions determined to be within this program's field of study, and used to calculate job placement rates.



# Gainfully Employed Categories (includes data for the two calendar years prior to reporting)

# **Part-Time vs. Full-Time Employment**

Calendar Year	Graduate Employed in the Field 20-29 Hours Per Week	Graduates Employed in the Field at Least 30 Hours Per Week	Total Graduates Employed in the Field
2018	0	0	0
2019	0	0	0

# **Single Position vs. Concurrent Aggregated Position**

Calendar Year	Graduates Employed in the Field in a Single Position	Graduates Employed in the Field in Concurrent Aggregated Positions	Total Graduates Employed in the Field
2018	0	0	0
2019	0	0	0

# **Self-Employed / Freelance Position**

Calendar	Graduates Employed who are Self Employed	Total Graduates Employed in the
Year	or Working Freelance	Field
2018	0	0
2019	0	0

# **Institution Employment**

Calendar Year	Graduates Employed in the Field who are Employed by the Institution, an Employer Owned by the Institution, or an Employer who Shares Ownership with the Institution	Total Graduates Employed in the Field
2018	0	0
2019	0	0

Student's Initials:	Date:	<del></del>
Initial only after you have	had sufficient time to read a	and understand the information



# License Examination Pass Rates (includes data for the two calendar year prior to reporting)

Calendar Year	Number of Graduates in Calendar Year	Number of Graduates Taking Exam	Number Who Passed First Available Exam	Number Who Failed First Available Exam	Pass Rate
2018	**	**	**	**	**
2019	**	**	**	**	**

010							
This progr	am does not lead	d to employmer	nt requiring	g licensure.			
udent's Ini	itials:	Date:					
	fter you have ha				stand the i	nformation	1
nai oniy a	reer you have no		ic to read t	and anders	tana tire n	mormation	
ary and V	Nage Informat	tion (includes	data for	the two	<u>calendar</u>	years pri	<u>or to reportin</u>
Calendar	Graduates	Graduates	\$20,001	\$35,001	\$40,001	\$45,001	No Salary
Year	Available for	Employed in	-	-	-	-	Information
	Employment	Field		\$40,000	-	-	
2018	188	0	0	0	0	0	0
2019	275 objective sources	0	0	0	0	0	0
ciai Oilly a	fter you have ha					mormation	
		<u>Cost o</u>	of Educat	ion Progr	<u>am</u>		
_	s for the progran ne program is not			on-time in	2018: \$1,0	655.00. Ad	ditional charges
_	s for the progran			on-time in	2018: \$3,1	.50.00. Add	litional charges
tudent's Ini	itials:	Date: _					
itial only a	fter you have ha	nd sufficient tim	ne to read a	and unders	stand the i	nformation	1.
•	•						



#### **Federal Student Loan Debt**

Calendar	Most recent	The average	The percentage of	The percentage of
Year	three year	amount of federal	graduates in	enrolled students
	cohort default	student loan debt	2018/2019 who	in 2018/2019
	rate, as reported	of 2018/2019	took out federal	receiving federal
	by the United	graduates who	student loans to	student loans to
	State	took out federal	pay for this	pay for this
	Department of	student loans at	program	program
	Education <sup>1</sup>	this institution		
2018	10.4%	\$0	0%	0%
2019	10%	\$0	0%	0%

<sup>1</sup>The percentage of students who defaulted on their federal student loans is called the Cohort Default Rate (CDR). It shows the percentage of this school's students who were more than 270 days (9 months) behind on their federal student loans within three years of when the first payment was due. This is the most recent CDR reported by the U.S. Department of Education for the OPEID of this institution.

This fact sheet is filed with the Bureau for Private Postsecondary Education. Regardless of any information you may have relating to completion rates, placement rates, starting salaries, or license exam passage rates, this fact sheet contains the information as calculated pursuant to state law.

Any questions a student may have regarding this fact sheet that have not been satisfactorily answered by the institution may be directed to the Bureau for Private Postsecondary Education at 1747 N. Market Blvd. Ste 225 Sacramento, CA 95834 or P.O. Box 980818, West Sacramento, CA 95798-0818, www.bppe.ca.gov, toll-free phone number (888) 370-7589 or fax (916) 263-1897.

Student Name – Print		
Student Signature	Date	
School Official	Date	



### **Definitions:**

- "Number of Students Who Began the Program" means the number of students who began a program who were scheduled to complete the program within 100% of the published program length within the reporting calendar year and excludes all students who cancelled during the cancellation period.
- "Students Available for Graduation" is the number of students who began the program minus the number of students who have died, been incarcerated, or been called to active military duty.
- "Number of On-time Graduates" is the number of students who completed the program within 100% of the published program length within the reporting calendar year.
- "On-time Completion Rate" is the number of on-time graduates divided by the number of students available for graduation.
- "150% Graduates" is the number of students who completed the program within 150% of the program length (includes on-time graduates).
- "150% Completion Rate" is the number of students who completed the program in the reported calendar year within 150% of the published program length, including on-time graduates, divided by the number of students available for graduation.
- "Graduates Available for Employment" means the number of graduates minus the number of graduates unavailable for employment.
- "Graduates Unavailable for Employment" means the graduates who, after graduation, die, become
  incarcerated, are called to active military duty, are international students that leave the United States or
  do not have a visa allowing employment in the United States, or are continuing their education in an
  accredited or bureau-approved postsecondary institution.
- "Graduates Employed in the Field" means graduates who beginning within six months after a student
  completes the applicable educational program are gainfully employed, whose employment has been
  reported, and for whom the institution has documented verification of employment. For occupations for
  which the state requires passing an examination, the six months period begins after the announcement of
  the examination results for the first examination available after a student completes an applicable
  educational program.
- "Placement Rate Employed in the Field" is calculated by dividing the number of graduates gainfully employed in the field by the number of graduates available for employment.
- "Number of Graduates Taking Exam" is the number of graduates who took the first available exam in the reported calendar year.
- "First Available Exam Date" is the date for the first available exam after a student completed a program.
- "Passage Rate" is calculated by dividing the number of graduates who passed the exam by the number of graduates who took the reported licensing exam.
- "Number Who Passed First Available Exam" is the number of graduates who took and passed the first available licensing exam after completing the program.
- "Salary" is as reported by graduate or graduate's employer.
- "No Salary Information Reported" is the number of graduates for whom, after making reasonable attempts, the school was not able to obtain salary information.



### **STUDENT'S RIGHT TO CANCEL**

- 1. The student has the right to cancel and obtain a refund of charges paid through attendance at the first class session, or the seventh (7th) day after enrollment, whichever is later.
- 2. "Enrollment" as stated in No. 1 above is defined as the execution of an enrollment agreement signed by all required parties.
- 3. To provide all students in the same class with equal time to cancel after beginning the educational program and to comply with the California Bureau for Private Postsecondary Education (BPPE) requirement in No. 1 above, the College extends the cancellation period and requires that students exercise the right to cancel by the seventh (7th) calendar day after their scheduled program start date.
- 4. Students may withdraw from the School at any time after the cancellation period & receive a pro rata refund if they have completed 60 percent or less of the scheduled days in their program's current payment period through the last day of attendance. The refund will be less a registration or administration fee not to exceed \$150.00. If a Student has completed more than 60 percent of the period of attendance for which the Student was charged, the tuition is considered earned & the Student will not receive a refund.
- 5. Cancellation shall occur when the student provides notice of cancellation at the address of their respective campus. This can be communicated by mail, email or hand delivery.
- 6. A cancellation notice, if sent by mail, is effective when deposited in the mail properly addressed with proper postage.
- 7. A cancellation notice need not take any particular form and, however expressed, it is effective if it shows that the student no longer wishes to be bound by the Enrollment Agreement.
- 8. If an enrollment is cancelled, the school will refund any money paid by the student, less a registration/administration fee not to exceed \$150.00, & less deductions for equipment not returned in good condition, within 45 days after the notice of cancellation is received. Textbooks and Chromebooks which have been opened (e.g. shrink wrap removed, or removed from their original packaging) are not returnable and cannot be refunded, regardless of condition.
- 9. Any registration fee is non-refundable if the cancellation request is received more than 3 days after signing the enrollment agreement.
- 10. Upon cancellation, if the student has received Federal Student Financial Aid funds, the student is entitled to a refund of monies not paid from Federal Student Financial Aid program funds.





Student's Initials.

# School Performance Fact Sheet Calendar Years 2018 & 2019

Educational Program: Nursing (BSN) Program Length: 36 months

This program is new, therefore the number of students who graduate, the number who gain employment, and the salaries earned after finishing the program are unknown at this time. Information regarding general salary and placement statistics may be available from government sources or from the institution, but is not equivalent to actual performance data. Data for this program is expected to be available for reporting as of 12/1/2022.

### **On-Time Completion Rates (Graduation Rates)**

Includes data for the two calendar years prior to reporting.

Calendar	Number of Students	Students Available	Number of On-	On-Time
Year	Who Began the Program	for Graduation	Time Graduates	Completion Rate
2018	0	0	0	0
2019	0	0	0	0

Student's Initials:	Date:
Initial only after you have had suffic	ient time to read and understand the information.

### Students Completing Within 150% of the Published Program Length

Calendar	Number of Students	Number of Students  Students Available		150% Completion	
Year	Who Began the Program	for Graduation		Rate	
2018	0	0	0	0	
2019	0	0	0	0	

5.0	adent 5 milliais.	· ————						
اناما	al only after vo	u baya bad c	ufficiont ti	mo to roce	d and unda	rctand tha i	nformatio	_
IMITI	ai oniv atter vo	u nave nad s	surricient ti	me to read	a and unde	rstand the I	mormatio	M.

Date:

# Job Placement Rates (includes data for the two calendar years prior to reporting)

Calendar Year	Number of Students Who Began the Program	Number of Graduates	Graduates Available for Employment	Graduates Employed in the Field	Placement Rate % Employed in the Field
2018	0	0	0	0	0

The following information is available upon request from the Career Services Department or Campus Director: a list of the employment positions determined to be within this program's field of study, and used to calculate job placement rates.



### Gainfully Employed Categories (includes data for the two calendar years prior to reporting)

### Part-Time vs. Full-Time Employment

Calendar Year	Graduate Employed in the Field 20-29 Hours Per Week	Graduates Employed in the Field at Least 30 Hours Per Week	Total Graduates Employed in the Field
2018	0	0	0
2019	0	0	0

### **Single Position vs. Concurrent Aggregated Position**

Calendar Year	Graduates Employed in the Field in a Single Position	Graduates Employed in the Field in Concurrent Aggregated Positions	Total Graduates Employed in the Field
2018	0	0	0
2019	0	0	0

# **Self-Employed / Freelance Position**

Calendar Year	Graduates Employed who are Self Employed or Working Freelance	Total Graduates Employed in the Field
2018	0	0
2019	0	0

# **Institution Employment**

Calendar	Graduates Employed in the Field who are Employed by the	Total Graduates
Year	Institution, an Employer Owned by the Institution, or an Employer who Shares Ownership with the Institution	Employed in the Field
2018	0	0
2019	0	0

Student's Initials:	Date:	<del></del>	
Initial only after you have	ve had sufficient time to	o read and understand the inforn	nation



# <u>License Examination Pass Rates (includes data for the two calendar year prior to reporting)</u>

Calendar Year	Number of Graduates in Calendar Year	Number of Graduates Taking Exam	Number Who Passed First Available Exam Available Ex		Pass Rate	
2018	0	0	0	0	0	
2019	0	0	0	0	0	

Student's In	Date: _							
Initial only a	Initial only after you have had sufficient time to read and understand the information.							
Salary a	and Wage Info	ormation (incl	ludes dat	a for the	two cale	ndar year	rs prior to rep	orting)
Calendar	Graduates	Graduates	\$20,001	\$35,001	\$40,001	\$45,001	No Salary	
Year	Available for	Employed in	-	-	-	-	Information	
	Employment	Field	\$25,000			\$50,000	Reported	<u>l</u>
2018	0	0	0	0	0	0	0	_
2019	0	0	0	0	0	0	0	
obtained up	ces used to subs on request from itials:	the Career Serv	ices Depar	tment or C			s information ce	iii be
Initial only after you have had sufficient time to read and understand the information.								
		Cost o	of Educat	ion Progr	<u>am</u>			
_	s for the progran ne program is not			on-time in	2018: \$0.0	00. Additio	nal charges may	y be
Student's In	itials:	Date: _						
Initial only a	fter you have ha	d sufficient tim	e to read a	and unders	tand the i	nformation	) <b>.</b>	



#### **Federal Student Loan Debt**

Most recent three year	The percentage of	The average amount of	The percentage of
cohort default rate, as	enrolled students in	federal student loan debt	graduates in 2018
reported by the United	2018 receiving federal	of 2018 graduates who	with federal student
State Department of	student loans to pay	took out federal student	loans as calculated
Education <sup>1</sup>	for this program	loans at this institution	by the institution
10%	0%	\$0	0%

<sup>1</sup>The percentage of students who defaulted on their federal student loans is called the Cohort Default Rate (CDR). It shows the percentage of this school's students who were more than 270 days (9 months) behind on their federal student loans within three years of when the first payment was due. This is the most recent CDR reported by the U.S. Department of Education for the OPEID of this institution.

This fact sheet is filed with the Bureau for Private Postsecondary Education. Regardless of any information you may have relating to completion rates, placement rates, starting salaries, or license exam passage rates, this fact sheet contains the information as calculated pursuant to state law.

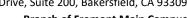
Any questions a student may have regarding this fact sheet that have not been satisfactorily answered by the institution may be directed to the Bureau for Private Postsecondary Education at 1747 N. Market Blvd. Ste 225 Sacramento, CA 95834 or P.O. Box 980818, West Sacramento, CA 95798-0818, www.bppe.ca.gov, toll-free phone number (888) 370-7589 or fax (916) 263-1897.

Ctudent Neme Drint	-	
Student Name – Print		
Student Signature	Date	
	-	
School Official	Date	



#### **Definitions:**

- "Number of Students Who Began the Program" means the number of students who began a program
  who were scheduled to complete the program within 100% of the published program length within the
  reporting calendar year and excludes all students who cancelled during the cancellation period.
- "Students Available for Graduation" is the number of students who began the program minus the number of students who have died, been incarcerated, or been called to active military duty.
- "Number of On-time Graduates" is the number of students who completed the program within 100% of the published program length within the reporting calendar year.
- "On-time Completion Rate" is the number of on-time graduates divided by the number of students available for graduation.
- "150% Graduates" is the number of students who completed the program within 150% of the program length (includes on-time graduates).
- "150% Completion Rate" is the number of students who completed the program in the reported calendar year within 150% of the published program length, including on-time graduates, divided by the number of students available for graduation.
- "Graduates Available for Employment" means the number of graduates minus the number of graduates unavailable for employment.
- "Graduates Unavailable for Employment" means the graduates who, after graduation, die, become
  incarcerated, are called to active military duty, are international students that leave the United States or
  do not have a visa allowing employment in the United States, or are continuing their education in an
  accredited or bureau-approved postsecondary institution.
- "Graduates Employed in the Field" means graduates who beginning within six months after a student
  completes the applicable educational program are gainfully employed, whose employment has been
  reported, and for whom the institution has documented verification of employment. For occupations for
  which the state requires passing an examination, the six months period begins after the announcement of
  the examination results for the first examination available after a student completes an applicable
  educational program.
- "Placement Rate Employed in the Field" is calculated by dividing the number of graduates gainfully employed in the field by the number of graduates available for employment.
- "Number of Graduates Taking Exam" is the number of graduates who took the first available exam in the reported calendar year.
- "First Available Exam Date" is the date for the first available exam after a student completed a program.
- "Passage Rate" is calculated by dividing the number of graduates who passed the exam by the number of graduates who took the reported licensing exam.
- "Number Who Passed First Available Exam" is the number of graduates who took and passed the first available licensing exam after completing the program.
- "Salary" is as reported by graduate or graduate's employer.
- "No Salary Information Reported" is the number of graduates for whom, after making reasonable attempts, the school was not able to obtain salary information.





#### STUDENT'S RIGHT TO CANCEL

- 1. The student has the right to cancel and obtain a refund of charges paid through attendance at the first class session, or the seventh (7th) day after enrollment, whichever is later.
- 2. "Enrollment" as stated in No. 1 above is defined as the execution of an enrollment agreement signed by all required parties.
- 3. To provide all students in the same class with equal time to cancel after beginning the educational program and to comply with the California Bureau for Private Postsecondary Education (BPPE) requirement in No. 1 above, the College extends the cancellation period and requires that students exercise the right to cancel by the seventh (7th) calendar day after their scheduled program start date.
- 4. Students may withdraw from the School at any time after the cancellation period & receive a pro rata refund if they have completed 60 percent or less of the scheduled days in their program's current payment period through the last day of attendance. The refund will be less a registration or administration fee not to exceed \$150.00. If a Student has completed more than 60 percent of the period of attendance for which the Student was charged, the tuition is considered earned & the Student will not receive a refund.
- 5. Cancellation shall occur when the student provides notice of cancellation at the address of their respective campus. This can be communicated by mail, email or hand delivery.
- 6. A cancellation notice, if sent by mail, is effective when deposited in the mail properly addressed with proper postage.
- 7. A cancellation notice need not take any particular form and, however expressed, it is effective if it shows that the student no longer wishes to be bound by the Enrollment Agreement.
- 8. If an enrollment is cancelled, the school will refund any money paid by the student, less a registration/administration fee not to exceed \$150.00, & less deductions for equipment not returned in good condition, within 45 days after the notice of cancellation is received. Textbooks and Chromebooks which have been opened (e.g. shrink wrap removed, or removed from their original packaging) are not returnable and cannot be refunded, regardless of condition.
- 9. Any registration fee is non-refundable if the cancellation request is received more than 3 days after signing the enrollment agreement.
- 10. Upon cancellation, if the student has received Federal Student Financial Aid funds, the student is entitled to a refund of monies not paid from Federal Student Financial Aid program funds.





# School Performance Fact Sheet Calendar Years 2018 & 2019

**Educational Program:** Medical Assisting **Program Length:** 9 months

## **On-Time Completion Rates (Graduation Rates)**

Includes data for the two calendar years prior to reporting.

Calendar Year	Number of Students Who Began the Program	Students Available for Graduation	Number of On- Time Graduates	On-Time Completion Rate
2018	2	2	1	50%
2019	27	27	19	70%

Student's Initials:	Date:	<del></del>
Initial only after you have h	nad sufficient time to read	and understand the information.

## **Students Completing Within 150% of the Published Program Length**

Calendar	Number of Students	Students Available	150% Graduates	150% Completion
Year	Who Began the Program	for Graduation		Rate
2018	2	2	1	50%
2019	27	27	19	70%

Student's Initials:	Date:
Initial only after y	ou have had sufficient time to read and understand the information.

# Job Placement Rates (includes data for the two calendar years prior to reporting)

Calendar Year	Number of Students Who Began the Program	Number of Graduates	Graduates Available for Employment	Graduates Employed in the Field	Placement Rate % Employed in the Field
2018	2	1	1	1	100%
2019	27	19	19	15	79%

The following information is available upon request from the Career Services Department or Campus Director: a list of the employment positions determined to be within this program's field of study, and used to calculate job placement rates.



## Gainfully Employed Categories (includes data for the two calendar years prior to reporting)

## Part-Time vs. Full-Time Employment

Calendar Year	Graduate Employed in the Field 20-29 Hours Per Week	Graduates Employed in the Field at Least 30 Hours Per Week	Total Graduates Employed in the Field
2018	0	1	1
2019	1	14	15

### **Single Position vs. Concurrent Aggregated Position**

Calendar Year	Graduates Employed in the Field in a Single Position	Graduates Employed in the Field in Concurrent Aggregated Positions	Total Graduates Employed in the Field
2018	1	0	2
2019	15	0	15

# **Self-Employed / Freelance Position**

Calendar	Graduates Employed who are Self Employed	Total Graduates Employed in the
Year	or Working Freelance	Field
2018	0	1
2019	0	15

# **Institution Employment**

Calendar	Graduates Employed in the Field who are Employed by the	Total Graduates
Year	Institution, an Employer Owned by the Institution, or an	Employed in the
	Employer who Shares Ownership with the Institution	Field
2018	0	1
2019	0	15


Student's Initials	:	Date:	<del></del>	
Initial only after	you have had suffici	ent time to read and	d understand ti	ne information



#### <u>License Examination Pass Rates (includes data for the two calendar year prior to reporting)</u>

Calendar Year	Number of Graduates in Calendar Year	Number of Graduates Taking Exam	Number Who Passed First Available Exam	Number Who Failed First Available Exam	Pass Rate
2018	**	**	**	**	**
2019	**	**	**	**	**

<sup>\*\*</sup>This program does not lead to employment requiring licensure. Student's Initials: \_\_\_\_\_ Date: Initial only after you have had sufficient time to read and understand the information. Salary and Wage Information (includes data for the two calendar years prior to reporting) Graduates Graduates \$20,001 \$25,001 \$30,001 \$35,001 **No Salary** Calendar Available for **Employed** in Information Year **Employment** Field \$25,000 \$30,000 \$35,000 \$40,000 Reported 2018 1 1 0 19 15 9 5 0 0 1 2019 A list of sources used to substantiate salary disclosures is available from the school. This information can be obtained upon request from the Career Services Department or Campus Director. Student's Initials: \_\_\_\_\_ Date: \_\_\_\_ Initial only after you have had sufficient time to read and understand the information. **Cost of Education Program** Total charges for the program for students completing on-time in 2019: \$12,870.00. Additional charges may be incurred if the program is not completed on-time. Total charges for the program for students completing on-time in 2018: \$12,645.00. Additional charges may be incurred if the program is not completed on-time. Student's Initials: \_\_\_\_\_ Date: \_\_\_\_\_ Initial only after you have had sufficient time to read and understand the information.





#### **Federal Student Loan Debt**

Calendar	Most recent	The average	The percentage	The percentage of
Year	three year cohort	amount of federal	of graduates in	enrolled students in
	default rate, as	student loan debt of	2018/2019 who	2018/2019 receiving
	reported by the	2018/2019	took out federal	federal student
	United State	graduates who took	student loans to	loans to pay for this
	Department of	out federal student	pay for this	program
	Education <sup>1</sup>	loans at this	program	
		institution		
2018	10.4%	0	0	0
2019	10%	\$5,656	79%	67%

<sup>1</sup>The percentage of students who defaulted on their federal student loans is called the Cohort Default Rate (CDR). It shows the percentage of this school's students who were more than 270 days (9 months) behind on their federal student loans within three years of when the first payment was due. This is the most recent CDR reported by the U.S. Department of Education for the OPEID of this institution.

This fact sheet is filed with the Bureau for Private Postsecondary Education. Regardless of any information you may have relating to completion rates, placement rates, starting salaries, or license exam passage rates, this fact sheet contains the information as calculated pursuant to state law.

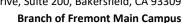
Any questions a student may have regarding this fact sheet that have not been satisfactorily answered by the institution may be directed to the Bureau for Private Postsecondary Education at 1747 N. Market Blvd. Ste 225 Sacramento, CA 95834 or P.O. Box 980818, West Sacramento, CA 95798-0818, www.bppe.ca.gov, toll-free phone number (888) 370-7589 or fax (916) 263-1897.

Student Name – Print		
Student Signature	Date	
School Official	 Date	



#### **Definitions:**

- "Number of Students Who Began the Program" means the number of students who began a program who were scheduled to complete the program within 100% of the published program length within the reporting calendar year and excludes all students who cancelled during the cancellation period.
- "Students Available for Graduation" is the number of students who began the program minus the number of students who have died, been incarcerated, or been called to active military duty.
- "Number of On-time Graduates" is the number of students who completed the program within 100% of the published program length within the reporting calendar year.
- "On-time Completion Rate" is the number of on-time graduates divided by the number of students available for graduation.
- "150% Graduates" is the number of students who completed the program within 150% of the program length (includes on-time graduates).
- "150% Completion Rate" is the number of students who completed the program in the reported calendar year within 150% of the published program length, including on-time graduates, divided by the number of students available for graduation.
- "Graduates Available for Employment" means the number of graduates minus the number of graduates unavailable for employment.
- "Graduates Unavailable for Employment" means the graduates who, after graduation, die, become
  incarcerated, are called to active military duty, are international students that leave the United States or
  do not have a visa allowing employment in the United States, or are continuing their education in an
  accredited or bureau-approved postsecondary institution.
- "Graduates Employed in the Field" means graduates who beginning within six months after a student
  completes the applicable educational program are gainfully employed, whose employment has been
  reported, and for whom the institution has documented verification of employment. For occupations for
  which the state requires passing an examination, the six months period begins after the announcement of
  the examination results for the first examination available after a student completes an applicable
  educational program.
- "Placement Rate Employed in the Field" is calculated by dividing the number of graduates gainfully employed in the field by the number of graduates available for employment.
- "Number of Graduates Taking Exam" is the number of graduates who took the first available exam in the reported calendar year.
- "First Available Exam Date" is the date for the first available exam after a student completed a program.
- "Passage Rate" is calculated by dividing the number of graduates who passed the exam by the number of graduates who took the reported licensing exam.
- "Number Who Passed First Available Exam" is the number of graduates who took and passed the first available licensing exam after completing the program.
- "Salary" is as reported by graduate or graduate's employer.
- "No Salary Information Reported" is the number of graduates for whom, after making reasonable attempts, the school was not able to obtain salary information.





#### STUDENT'S RIGHT TO CANCEL

- 1. The student has the right to cancel and obtain a refund of charges paid through attendance at the first class session, or the seventh (7th) day after enrollment, whichever is later.
- 2. "Enrollment" as stated in No. 1 above is defined as the execution of an enrollment agreement signed by all required parties.
- 3. To provide all students in the same class with equal time to cancel after beginning the educational program and to comply with the California Bureau for Private Postsecondary Education (BPPE) requirement in No. 1 above, the College extends the cancellation period and requires that students exercise the right to cancel by the seventh (7th) calendar day after their scheduled program start date.
- 4. Students may withdraw from the School at any time after the cancellation period & receive a pro rata refund if they have completed 60 percent or less of the scheduled days in their program's current payment period through the last day of attendance. The refund will be less a registration or administration fee not to exceed \$150.00. If a Student has completed more than 60 percent of the period of attendance for which the Student was charged, the tuition is considered earned & the Student will not receive a refund.
- 5. Cancellation shall occur when the student provides notice of cancellation at the address of their respective campus. This can be communicated by mail, email or hand delivery.
- 6. A cancellation notice, if sent by mail, is effective when deposited in the mail properly addressed with proper postage.
- 7. A cancellation notice need not take any particular form and, however expressed, it is effective if it shows that the student no longer wishes to be bound by the Enrollment Agreement.
- 8. If an enrollment is cancelled, the school will refund any money paid by the student, less a registration/administration fee not to exceed \$150.00, & less deductions for equipment not returned in good condition, within 45 days after the notice of cancellation is received. Textbooks and Chromebooks which have been opened (e.g. shrink wrap removed, or removed from their original packaging) are not returnable and cannot be refunded, regardless of condition.
- 9. Any registration fee is non-refundable if the cancellation request is received more than 3 days after signing the enrollment agreement.
- 10. Upon cancellation, if the student has received Federal Student Financial Aid funds, the student is entitled to a refund of monies not paid from Federal Student Financial Aid program funds.





# School Performance Fact Sheet Calendar Years 2018 & 2019

**Educational Program:** Vocational Nursing **Program Lengths:** 1620 Hours

## **On-Time Completion Rates (Graduation Rates)**

Includes data for the two calendar years prior to reporting.

Calendar Year	Number of Students Who Began the Program	Students Available for Graduation	Number of On- Time Graduates	On-Time Completion Rate
2018	37	37	7	19%
2019	87	87	42	48%

Student's Initials:	Date:
Initial only after you have had suffici	ent time to read and understand the information.

#### Students Completing Within 150% of the Published Program Length

Calendar	Number of Students	Students Available	150% Graduates	150% Completion
Year	Who Began the Program	for Graduation		Rate
2018	37	37	29	78%
2019	87	87	56	64%

Student's Initials:	Date:	
Initial only after ye	ou have had sufficient time to read and understand	the information.

# Job Placement Rates (includes data for the two calendar years prior to reporting)

Calendar Year	Number of Students Who Began the Program	Number of Graduates	Graduates Available for Employment	Graduates Employed in the Field	Placement Rate % Employed in the Field
2018	37	30	30	12	40%
2019	87	58	58	50	86%

The following information is available upon request from the Career Services Department or Campus Director: a list of the employment positions determined to be within this program's field of study, and used to calculate job placement rates.



## Gainfully Employed Categories (includes data for the two calendar years prior to reporting)

## Part-Time vs. Full-Time Employment

Calendar Year	Graduate Employed in the Field 20-29 Hours Per Week	Graduates Employed in the Field at Least 30 Hours Per Week	Total Graduates Employed in the Field
2018	0	12	12
2019	1	49	50

# **Single Position vs. Concurrent Aggregated Position**

Calendar Year	Graduates Employed in the Field in a Single Position	Graduates Employed in the Field in Concurrent Aggregated Positions	Total Graduates Employed in the Field
2018	12	0	11
2019	50	0	50

# **Self-Employed / Freelance Position**

Calendar Year	Graduates Employed who are Self Employed or Working Freelance	Total Graduates Employed in the Field
rear	or working Freelance	rieiu
2018	0	112
2019	0	50

# **Institution Employment**

Calendar	Graduates Employed in the Field who are Employed by the	<b>Total Graduates</b>
Year	Institution, an Employer Owned by the Institution, or an	Employed in the
	Employer who Shares Ownership with the Institution	Field
2018	0	12
2019	0	50

Student's Initials:	Date:	
Initial only after	ou have had sufficient time to read and understand the information	n



# License Examination Pass Rates (includes data for the two calendar year prior to reporting)

Calendar Year	Number of Graduates in Calendar Year	Number of Graduates Taking Exam	Number Who Passed First Available Exam	Number Who Failed First Available Exam	Pass Rate
2018	30	16	15	1	94%
2019	58	55	49	7	87%

Licensure examination passage data is not available from the state agency administering the examination. We are unable to collect data from 17 graduates.

Student's Initials:	Date:	
Initial only after you h	have had sufficient time to rea	d and understand the information.

# Salary and Wage Information (includes data for the two calendar years prior to reporting)

Calendar Year	Graduates Available for Employment	Graduates Employed in Field	\$25,001 - \$30,000	\$30,001 - \$35,000	\$35,001 - \$40,000	\$40,001 - \$45,000	\$45,001 - \$50,000
2018	30	12	0	0	1	3	3
2019	58	50	0	0	0	8	25

Calendar Year	Graduates Available for Employment	Graduates Employed in Field	\$50,001 - \$55,000	\$55,001 - \$60,000	\$60,001 - \$65,000	\$65,001 - 705,000	No Salary Information Reported
2018	30	30	3	1	1	0	1
2019	58	50	14	2	1	0	1

A list of sources used to substantiate salary disclosures is available from the school. This information can be obtained upon request from the Career Services Department or Campus Director.

Student's Initials: _	Date: _	<del></del>	
Initial only after yo	ou have had sufficient tin	ne to read and understand	the information.



### **Cost of Education Program**

Total charges for the program for students completing on-time in 2019: \$35,304.00. Additional charges may be incurred if the program is not completed on-time.

Total charges for the program for students completing on-time in 2018: \$33,615.00. Additional charges may be incurred if the program is not completed on-time.

Student's Initials:	Date:
Initial only after you have had suf	fficient time to read and understand the information.



#### **Federal Student Loan Debt**

Calendar	Most recent three	The average amount	The percentage of	The percentage of
Year	year cohort default	of federal student loan	graduates in	enrolled students in
	rate, as reported by	debt of 2018/2019	2018/2019 who took	2018/2019 receiving
	the United State	graduates who took	out federal student	federal student
	Department of	out federal student	loans to pay for this	loans to pay for this
	Education <sup>1</sup>	loans at this institution	program	program
2018	10.4%	\$9,329	95%	96%
2019	10%	\$12,568	81%	81%

<sup>1</sup>The percentage of students who defaulted on their federal student loans is called the Cohort Default Rate (CDR). It shows the percentage of this school's students who were more than 270 days (9 months) behind on their federal student loans within three years of when the first payment was due. This is the most recent CDR reported by the U.S. Department of Education for the OPEID of this institution.

This fact sheet is filed with the Bureau for Private Postsecondary Education. Regardless of any information you may have relating to completion rates, placement rates, starting salaries, or license exam passage rates, this fact sheet contains the information as calculated pursuant to state law.

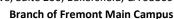
Any questions a student may have regarding this fact sheet that have not been satisfactorily answered by the institution may be directed to the Bureau for Private Postsecondary Education at 1747 N. Market Blvd. Ste 225 Sacramento, CA 95834 or P.O. Box 980818, West Sacramento, CA 95798-0818, www.bppe.ca.gov, toll-free phone number (888) 370-7589 or fax (916) 263-1897.

Student Name – Print	-	
Student Signature	Date	
School Official	 Date	



#### **Definitions:**

- "Number of Students Who Began the Program" means the number of students who began a program
  who were scheduled to complete the program within 100% of the published program length within the
  reporting calendar year and excludes all students who cancelled during the cancellation period.
- "Students Available for Graduation" is the number of students who began the program minus the number of students who have died, been incarcerated, or been called to active military duty.
- "Number of On-time Graduates" is the number of students who completed the program within 100% of the published program length within the reporting calendar year.
- "On-time Completion Rate" is the number of on-time graduates divided by the number of students available for graduation.
- "150% Graduates" is the number of students who completed the program within 150% of the program length (includes on-time graduates).
- "150% Completion Rate" is the number of students who completed the program in the reported calendar year within 150% of the published program length, including on-time graduates, divided by the number of students available for graduation.
- "Graduates Available for Employment" means the number of graduates minus the number of graduates unavailable for employment.
- "Graduates Unavailable for Employment" means the graduates who, after graduation, die, become
  incarcerated, are called to active military duty, are international students that leave the United States or
  do not have a visa allowing employment in the United States, or are continuing their education in an
  accredited or bureau-approved postsecondary institution.
- "Graduates Employed in the Field" means graduates who beginning within six months after a student
  completes the applicable educational program are gainfully employed, whose employment has been
  reported, and for whom the institution has documented verification of employment. For occupations for
  which the state requires passing an examination, the six months period begins after the announcement of
  the examination results for the first examination available after a student completes an applicable
  educational program.
- "Placement Rate Employed in the Field" is calculated by dividing the number of graduates gainfully employed in the field by the number of graduates available for employment.
- "Number of Graduates Taking Exam" is the number of graduates who took the first available exam in the reported calendar year.
- "First Available Exam Date" is the date for the first available exam after a student completed a program.
- "Passage Rate" is calculated by dividing the number of graduates who passed the exam by the number of graduates who took the reported licensing exam.
- "Number Who Passed First Available Exam" is the number of graduates who took and passed the first available licensing exam after completing the program.
- "Salary" is as reported by graduate or graduate's employer.
- "No Salary Information Reported" is the number of graduates for whom, after making reasonable attempts, the school was not able to obtain salary information.





#### STUDENT'S RIGHT TO CANCEL

- 1. The student has the right to cancel and obtain a refund of charges paid through attendance at the first class session, or the seventh (7th) day after enrollment, whichever is later.
- 2. "Enrollment" as stated in No. 1 above is defined as the execution of an enrollment agreement signed by all required parties.
- 3. To provide all students in the same class with equal time to cancel after beginning the educational program and to comply with the California Bureau for Private Postsecondary Education (BPPE) requirement in No. 1 above, the College extends the cancellation period and requires that students exercise the right to cancel by the seventh (7th) calendar day after their scheduled program start date.
- 4. Students may withdraw from the School at any time after the cancellation period & receive a pro rata refund if they have completed 60 percent or less of the scheduled days in their program's current payment period through the last day of attendance. The refund will be less a registration or administration fee not to exceed \$150.00. If a Student has completed more than 60 percent of the period of attendance for which the Student was charged, the tuition is considered earned & the Student will not receive a refund.
- 5. Cancellation shall occur when the student provides notice of cancellation at the address of their respective campus. This can be communicated by mail, email or hand delivery.
- 6. A cancellation notice, if sent by mail, is effective when deposited in the mail properly addressed with proper postage.
- 7. A cancellation notice need not take any particular form and, however expressed, it is effective if it shows that the student no longer wishes to be bound by the Enrollment Agreement.
- 8. If an enrollment is cancelled, the school will refund any money paid by the student, less a registration/administration fee not to exceed \$150.00, & less deductions for equipment not returned in good condition, within 45 days after the notice of cancellation is received. Textbooks and Chromebooks which have been opened (e.g. shrink wrap removed, or removed from their original packaging) are not returnable and cannot be refunded, regardless of condition.
- 9. Any registration fee is non-refundable if the cancellation request is received more than 3 days after signing the enrollment agreement.
- 10. Upon cancellation, if the student has received Federal Student Financial Aid funds, the student is entitled to a refund of monies not paid from Federal Student Financial Aid program funds.



# School Performance Fact Sheet Calendar Years 2018 & 2019

**Educational Program:** Vocational Nursing Prerequisite Course **Program Length:** 1 month

## **On-Time Completion Rates (Graduation Rates)**

Includes data for the two calendar years prior to reporting.

Calendar Year	Number of Students Who Began the Program	Students Available for Graduation	Number of On- Time Graduates	On-Time Completion Rate
2018	196	196	170	87%
2019	145	145	124	86%

Student's Initials:	Date:	<del></del>
Initial only after you have h	ad sufficient time to read a	nd understand the information.

## Students Completing Within 150% of the Published Program Length

Calendar	Number of Students	Students Available	150% Graduates	150% Completion
Year	Who Began the Program	for Graduation		Rate
2018	196	196	170	87%
2019	145	145	124	86%

Student's Initials: _	Date:	
Initial only after yo	have had sufficient time to read and understand the inform	mation.

# Job Placement Rates (includes data for the two calendar years prior to reporting)

Calendar Year	Number of Students Who Began the Program	Number of Graduates	Graduates Available for Employment	Graduates Employed in the Field	Placement Rate % Employed in the Field
2018	196	172	172	0	0
2019	145	125	125	0	0

As an avocational course required for admission to the Vocational Nursing program, this course does not lead to employment. The following information is available upon request from the Career Services Department or Campus Director: a list of the employment positions determined to be within this program's field of study, and used to calculate job placement rates.



# Gainfully Employed Categories (includes data for the two calendar years prior to reporting)

# Part-Time vs. Full-Time Employment

Calendar Year	Graduate Employed in the Field 20-29 Hours Per Week	Graduates Employed in the Field at Least 30 Hours Per Week	Total Graduates Employed in the Field
2018	0	0	0
2019	0	0	0

# **Single Position vs. Concurrent Aggregated Position**

Calendar Year	Graduates Employed in the Field in a Single Position	Graduates Employed in the Field in Concurrent Aggregated Positions	Total Graduates Employed in the Field
2018	0	0	0
2019	0	0	0

## **Self-Employed / Freelance Position**

Calendar	Graduates Employed who are Self Employed	Total Graduates Employed in the
Year	or Working Freelance	Field
2018	0	0
2019	0	0

# **Institution Employment**

Calendar Year	Graduates Employed in the Field who are Employed by the Institution, an Employer Owned by the Institution, or an Employer who Shares Ownership with the Institution	Total Graduates Employed in the Field
2018	0	0
2019	0	0

Student's initials:	Date:	<del></del>
Initial only after you h	ave had sufficient time to re	ad and understand the information



# License Examination Pass Rates (includes data for the two calendar year prior to reporting)

Calendar Year	Number of Graduates in Calendar Year	Number of Graduates Taking Exam	Number Who Passed First Available Exam	Number Who Failed First Available Exam	Pass Rate
2018	**	**	**	**	**
2019	**	**	**	**	**

2018	**	**		**		**	**	
2019	**	**		**		**	**	]
*This progr	ram does not lead	d to employmer	nt requiring	g licensure.				-
tudent's In	itials:	Date: _						
nitial only a	after you have ha	nd sufficient tim	e to read a	and unders	tand the i	nformation	1.	
, .	,							
lary and \	Nage Informat	tion <i>lincludes</i>	data for	the two	calendar	vears pri	or to reportin	a)
				1		1		<b>37</b> 1
Calendar	Graduates	Graduates	\$20,001	\$35,001	\$40,001	\$45,001	No Salary	
Year	Available for	Employed in	-	-	-	-	Information	
	Employment	Field	\$35,000		-		Reported	
2018	0	0	0	0	0	0	0	ļ
2019	0	0	0	0	0	0	0	
اist of sour ،	ces used to subs	tantiate salary c	lisclosures	is available	from the	school. Thi	s information ca	n be
	itials:		e to read a		tand the i	nformatior	1.	
		Cost o	of Educat	ion Progr	<u>am</u>			
	es for the program ne program is no			on-time in	2019: \$1,0	005.00. Ad	ditional charges	may
_	es for the progran ne program is no			on-time in	2018: \$1,0	000.00. Ad	ditional charges	may
Student's In	itials:	Date:						
nitial only a	after you have ha	nd sufficient tim	e to read a	and unders	tand the i	nformation	١.	
	. ,							



#### **Federal Student Loan Debt**

Calendar	Most recent three	The average amount	The percentage of	The percentage of
Year	year cohort default	of federal student loan	graduates in	enrolled students in
	rate, as reported by	debt of 2018/2019	2018/2019 who took	2018/2019 receiving
	the United State	graduates who took	out federal student	federal student
	Department of	out federal student	loans to pay for this	loans to pay for this
	Education <sup>1</sup>	loans at this institution	program	program
2018	10.4%	0	0	0
2019	10%	0	0	0

<sup>1</sup>The percentage of students who defaulted on their federal student loans is called the Cohort Default Rate (CDR). It shows the percentage of this school's students who were more than 270 days (9 months) behind on their federal student loans within three years of when the first payment was due. This is the most recent CDR reported by the U.S. Department of Education for the OPEID of this institution.

This fact sheet is filed with the Bureau for Private Postsecondary Education. Regardless of any information you may have relating to completion rates, placement rates, starting salaries, or license exam passage rates, this fact sheet contains the information as calculated pursuant to state law.

Any questions a student may have regarding this fact sheet that have not been satisfactorily answered by the institution may be directed to the Bureau for Private Postsecondary Education at 2535 Capitol Oaks Drive, Suite 400, Sacramento, CA 95833, www.bppe.ca.gov, toll-free phone number (888) 370-7589 or fax (916) 263-1897.

Student Name – Print		
Student Signature	Date	
School Official	 Date	



#### **Definitions:**

- "Number of Students Who Began the Program" means the number of students who began a program who were scheduled to complete the program within 100% of the published program length within the reporting calendar year and excludes all students who cancelled during the cancellation period.
- "Students Available for Graduation" is the number of students who began the program minus the number of students who have died, been incarcerated, or been called to active military duty.
- "Number of On-time Graduates" is the number of students who completed the program within 100% of the published program length within the reporting calendar year.
- "On-time Completion Rate" is the number of on-time graduates divided by the number of students available for graduation.
- "150% Graduates" is the number of students who completed the program within 150% of the program length (includes on-time graduates).
- "150% Completion Rate" is the number of students who completed the program in the reported calendar year within 150% of the published program length, including on-time graduates, divided by the number of students available for graduation.
- "Graduates Available for Employment" means the number of graduates minus the number of graduates unavailable for employment.
- "Graduates Unavailable for Employment" means the graduates who, after graduation, die, become
  incarcerated, are called to active military duty, are international students that leave the United States or
  do not have a visa allowing employment in the United States, or are continuing their education in an
  accredited or bureau-approved postsecondary institution.
- "Graduates Employed in the Field" means graduates who beginning within six months after a student
  completes the applicable educational program are gainfully employed, whose employment has been
  reported, and for whom the institution has documented verification of employment. For occupations for
  which the state requires passing an examination, the six months period begins after the announcement of
  the examination results for the first examination available after a student completes an applicable
  educational program.
- "Placement Rate Employed in the Field" is calculated by dividing the number of graduates gainfully employed in the field by the number of graduates available for employment.
- "Number of Graduates Taking Exam" is the number of graduates who took the first available exam in the reported calendar year.
- "First Available Exam Date" is the date for the first available exam after a student completed a program.
- "Passage Rate" is calculated by dividing the number of graduates who passed the exam by the number of graduates who took the reported licensing exam.
- "Number Who Passed First Available Exam" is the number of graduates who took and passed the first available licensing exam after completing the program.
- "Salary" is as reported by graduate or graduate's employer.
- "No Salary Information Reported" is the number of graduates for whom, after making reasonable attempts, the school was not able to obtain salary information.



**Branch of Fremont Main Campus** 

#### STUDENT'S RIGHT TO CANCEL

1. The student has the right to cancel and obtain a refund of charges paid through attendance at the first class session, or the seventh (7th) day after enrollment, whichever is later.

**Unitek**COLLEGE

- 2. "Enrollment" as stated in No. 1 above is defined as the execution of an enrollment agreement signed by all required parties.
- 3. To provide all students in the same class with equal time to cancel after beginning the educational program and to comply with the California Bureau for Private Postsecondary Education (BPPE) requirement in No. 1 above, the College extends the cancellation period and requires that students exercise the right to cancel by the seventh (7th) calendar day after their scheduled program start date.
- 4. Students may withdraw from the School at any time after the cancellation period & receive a pro rata refund if they have completed 60 percent or less of the scheduled days in their program's current payment period through the last day of attendance. The refund will be less a registration or administration fee not to exceed \$150.00. If a Student has completed more than 60 percent of the period of attendance for which the Student was charged, the tuition is considered earned & the Student will not receive a refund.
- 5. Cancellation shall occur when the student provides notice of cancellation at the address of their respective campus. This can be communicated by mail, email or hand delivery.
- 6. A cancellation notice, if sent by mail, is effective when deposited in the mail properly addressed with proper postage.
- 7. A cancellation notice need not take any particular form and, however expressed, it is effective if it shows that the student no longer wishes to be bound by the Enrollment Agreement.
- 8. If an enrollment is cancelled, the school will refund any money paid by the student, less a registration/administration fee not to exceed \$150.00, & less deductions for equipment not returned in good condition, within 45 days after the notice of cancellation is received. Textbooks and Chromebooks which have been opened (e.g. shrink wrap removed, or removed from their original packaging) are not returnable and cannot be refunded, regardless of condition.
- 9. Any registration fee is non-refundable if the cancellation request is received more than 3 days after signing the enrollment agreement.
- 10. Upon cancellation, if the student has received Federal Student Financial Aid funds, the student is entitled to a refund of monies not paid from Federal Student Financial Aid program funds.



# School Performance Fact Sheet Calendar Years 2018 & 2019

**Educational Program:** Medical Assisting **Program Length:** 9 months

## **On-Time Completion Rates (Graduation Rates)**

Includes data for the two calendar years prior to reporting.

Calendar Year	Number of Students Who Began the Program	Students Available for Graduation	Number of On- Time Graduates	On-Time Completion Rate
2018	100	100	58	58%
2019	157	157	83	53%

Student's Initials:	Date:
Initial only after you have had suffici	ent time to read and understand the information.

# Students Completing Within 150% of the Published Program Length

Calendar	Number of Students	Students Available	150% Graduates	150% Completion
Year	Who Began the Program	for Graduation		Rate
2018	100	100	70	70%
2019	157	157	96	61%

Student's initials:	Date:
nitial only after you have had sufficie	ent time to read and understand the information.

### Job Placement Rates (includes data for the two calendar years prior to reporting)

Calendar Year	Number of Students Who Began the Program	Number of Graduates	Graduates Available for Employment	Graduates Employed in the Field	Placement Rate % Employed in the Field
2018	100	70	66	32	49%
2019	157	101	95	68	72%

The following information is available upon request from the Career Services Department or Campus Director: a list of the employment positions determined to be within this program's field of study, and used to calculate job placement rates.



# Gainfully Employed Categories (includes data for the two calendar years prior to reporting)

### **Part-Time vs. Full-Time Employment**

Calendar Year	Graduate Employed in the Field 20-29 Hours Per Week	Graduates Employed in the Field at Least 30 Hours Per Week	Total Graduates Employed in the Field	
2018	0	32	32	
2019	2	66	68	

# **Single Position vs. Concurrent Aggregated Position**

Calendar Year	Graduates Employed in the Field in a Single Position	Graduates Employed in the Field in Concurrent Aggregated Positions	Total Graduates Employed in the Field
2018	32	0	32
2019	68	0	68

# **Self-Employed / Freelance Position**

Calendar Year	Graduates Employed who are Self Employed or Working Freelance	Total Graduates Employed in the Field
2018	0	32
2019	0	68

# **Institution Employment**

Calendar Year	Graduates Employed in the Field who are Employed by the Institution, an Employer Owned by the Institution, or an Employer who Shares Ownership with the Institution	Total Graduates Employed in the Field
2018	0	32
2019	0	68

Student's Initials:	Date:	

Initial only after you have had sufficient time to read and understand the information



# License Examination Pass Rates (includes data for the two calendar year prior to reporting)

Calendar Year	Number of Graduates in Calendar Year	Number of Graduates Taking Exam	Number Who Passed First Available Exam	Number Who Failed First Available Exam	Pass Rate
2018	**	**	**	**	**
2019	**	**	**	**	**

<sup>\*\*</sup>This program does not lead to employment requiring licensure.

Student's Initials:	Date:
Initial only after you have had suffi	cient time to read and understand the information.

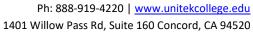
## Salary and Wage Information (includes data for the two calendar years prior to reporting)

Calendar Year	Graduates Available for Employment	Graduates Employed in Field	\$25,001 - \$30,000	\$30,001 - \$35,000	\$35,001 - \$40,000	\$40,001 - \$45,000	\$45,001 - \$50,000
2018	66	32	3	12	7	2	2
2019	95	68	10	23	18	5	3

Calendar Year	Graduates Available for Employment	Graduates Employed in Field	\$50,001 - \$55,000	\$55,001 - \$60,000	\$60,001 - \$65,000	No Salary Information Reported
2018	66	32	0	0	0	5
2019	95	68	0	2	2	5

A list of sources used to substantiate salary disclosures is available from the school. This information can be obtained upon request from the Career Services Department or Campus Director.

Student's Initials:	Date:		
Initial only after y	ou have had sufficient t	ime to read and under	stand the information.







# **Cost of Education Program**

Total charges for the program for students completing on-time in 2019: \$13,870.00. Additional charges may be incurred if the program is not completed on-time.

Total charges for the program for students completing on-time in 2018: \$13,645.00. Additional charges may be incurred if the program is not completed on-time.

Student's Initials:	Date:
Initial only after you have had suff	ficient time to read and understand the information.



#### **Federal Student Loan Debt**

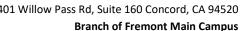
Calendar Year	Most recent three year cohort default rate, as reported by the United State Department of Education <sup>1</sup>	The average amount of federal student loan debt of 2018/2019 graduates who took out federal student loans at this institution	The percentage of graduates in 2018/2019 who took out federal student loans to pay for this program	The percentage of enrolled students in 2018/2019 receiving federal student loans to pay for this program
2018	10.4%	\$9,378	97%	94%
2019	10%	\$8,698	96%	88%

<sup>1</sup>The percentage of students who defaulted on their federal student loans is called the Cohort Default Rate (CDR). It shows the percentage of this school's students who were more than 270 days (9 months) behind on their federal student loans within three years of when the first payment was due. This is the most recent CDR reported by the U.S. Department of Education for the OPEID of this institution.

This fact sheet is filed with the Bureau for Private Postsecondary Education. Regardless of any information you may have relating to completion rates, placement rates, starting salaries, or license exam passage rates, this fact sheet contains the information as calculated pursuant to state law.

Any questions a student may have regarding this fact sheet that have not been satisfactorily answered by the institution may be directed to the Bureau for Private Postsecondary Education at 1747 N. Market Blvd. Ste 225 Sacramento, CA 95834 or P.O. Box 980818, West Sacramento, CA 95798-0818, www.bppe.ca.gov, toll-free phone number (888) 370-7589 or fax (916) 263-1897.

Student Name – Print	_	
Student Signature	Date	
School Official		





#### **Definitions:**

- "Number of Students Who Began the Program" means the number of students who began a program who were scheduled to complete the program within 100% of the published program length within the reporting calendar year and excludes all students who cancelled during the cancellation period.
- "Students Available for Graduation" is the number of students who began the program minus the number of students who have died, been incarcerated, or been called to active military duty.
- "Number of On-time Graduates" is the number of students who completed the program within 100% of the published program length within the reporting calendar year.
- "On-time Completion Rate" is the number of on-time graduates divided by the number of students available for graduation.
- "150% Graduates" is the number of students who completed the program within 150% of the program length (includes on-time graduates).
- "150% Completion Rate" is the number of students who completed the program in the reported calendar year within 150% of the published program length, including on-time graduates, divided by the number of students available for graduation.
- "Graduates Available for Employment" means the number of graduates minus the number of graduates unavailable for employment.
- "Graduates Unavailable for Employment" means the graduates who, after graduation, die, become incarcerated, are called to active military duty, are international students that leave the United States or do not have a visa allowing employment in the United States, or are continuing their education in an accredited or bureau-approved postsecondary institution.
- "Graduates Employed in the Field" means graduates who beginning within six months after a student completes the applicable educational program are gainfully employed, whose employment has been reported, and for whom the institution has documented verification of employment. For occupations for which the state requires passing an examination, the six months period begins after the announcement of the examination results for the first examination available after a student completes an applicable educational program.
- "Placement Rate Employed in the Field" is calculated by dividing the number of graduates gainfully employed in the field by the number of graduates available for employment.
- "Number of Graduates Taking Exam" is the number of graduates who took the first available exam in the reported calendar year.
- "First Available Exam Date" is the date for the first available exam after a student completed a program.
- "Passage Rate" is calculated by dividing the number of graduates who passed the exam by the number of graduates who took the reported licensing exam.
- "Number Who Passed First Available Exam" is the number of graduates who took and passed the first available licensing exam after completing the program.
- "Salary" is as reported by graduate or graduate's employer.
- "No Salary Information Reported" is the number of graduates for whom, after making reasonable attempts, the school was not able to obtain salary information.



#### STUDENT'S RIGHT TO CANCEL

- 1. The student has the right to cancel and obtain a refund of charges paid through attendance at the first class session, or the seventh (7th) day after enrollment, whichever is later.
- 2. "Enrollment" as stated in No. 1 above is defined as the execution of an enrollment agreement signed by all required parties.
- 3. To provide all students in the same class with equal time to cancel after beginning the educational program and to comply with the California Bureau for Private Postsecondary Education (BPPE) requirement in No. 1 above, the College extends the cancellation period and requires that students exercise the right to cancel by the seventh (7th) calendar day after their scheduled program start date.
- 4. Students may withdraw from the School at any time after the cancellation period & receive a pro rata refund if they have completed 60 percent or less of the scheduled days in their program's current payment period through the last day of attendance. The refund will be less a registration or administration fee not to exceed \$150.00. If a Student has completed more than 60 percent of the period of attendance for which the Student was charged, the tuition is considered earned & the Student will not receive a refund.
- 5. Cancellation shall occur when the student provides notice of cancellation at the address of their respective campus. This can be communicated by mail, email or hand delivery.
- 6. A cancellation notice, if sent by mail, is effective when deposited in the mail properly addressed with proper postage.
- 7. A cancellation notice need not take any particular form and, however expressed, it is effective if it shows that the student no longer wishes to be bound by the Enrollment Agreement.
- 8. If an enrollment is cancelled, the school will refund any money paid by the student, less a registration/administration fee not to exceed \$150.00, & less deductions for equipment not returned in good condition, within 45 days after the notice of cancellation is received. Textbooks and Chromebooks which have been opened (e.g. shrink wrap removed, or removed from their original packaging) are not returnable and cannot be refunded, regardless of condition.
- 9. Any registration fee is non-refundable if the cancellation request is received more than 3 days after signing the enrollment agreement.
- 10. Upon cancellation, if the student has received Federal Student Financial Aid funds, the student is entitled to a refund of monies not paid from Federal Student Financial Aid program funds.

# School Performance Fact Sheet Calendar Years 2018 & 2019

**Educational Program:** Medical Office Administration **Program Length:** 9 months

## **On-Time Completion Rates (Graduation Rates)**

Includes data for the two calendar years prior to reporting.

Calendar	Number of Students	Students Available	Number of On-	On-Time
Year	Who Began the Program	for Graduation	Time Graduates	Completion Rate
2018	3	3	2	67%
2019	19	19	12	63%

Student's Initials:	Date:	

## **Students Completing Within 150% of the Published Program Length**

Calendar	Number of Students	Students Available	150% Graduates	150% Completion
Year	Who Began the Program	for Graduation		Rate
2018	3	3	2	67%
2019	19	19	13	68%

Student's Initials:	Date:
Initial only after you have had suffic	cient time to read and understand the information

Initial only after you have had sufficient time to read and understand the information.

# Job Placement Rates (includes data for the two calendar years prior to reporting)

Calendar Year	Number of Students Who Began the Program	Number of Graduates	Graduates Available for Employment	Graduates Employed in the Field	Placement Rate % Employed in the Field
2018	3	3	3	2	67\$
2019	19	13	11	6	55%

The following information is available upon request from the Career Services Department or Campus Director: a list of the employment positions determined to be within this program's field of study, and used to calculate job placement rates.

# Gainfully Employed Categories (includes data for the two calendar years prior to reporting)

## **Part-Time vs. Full-Time Employment**

Calendar	Graduate Employed in the	Graduates Employed in the Field	Total Graduates
Year	Field 20-29 Hours Per Week	at Least 30 Hours Per Week	Employed in the Field
2018	1	1	2
2019	0	6	6

# **Single Position vs. Concurrent Aggregated Position**

Calendar Year	Graduates Employed in the Field in a Single Position	Graduates Employed in the Field in Concurrent Aggregated Positions	Total Graduates Employed in the Field
2018	2	0	2
2019	6	0	6

# **Self-Employed / Freelance Position**

Calendar	Graduates Employed who are Self Employed	Total Graduates Employed in the
Year	or Working Freelance	Field
2018	0	2
2019	0	6

# **Institution Employment**

Calendar	Graduates Employed in the Field who are Employed by the	Total Graduates
Year	Institution, an Employer Owned by the Institution, or an	Employed in the
	Employer who Shares Ownership with the Institution	Field
2018	0	2
2019	0	6

Student's Initials: Date:	
---------------------------	--

Initial only after you have had sufficient time to read and understand the information

# License Examination Pass Rates (includes data for the two calendar year prior to reporting)

Calendar Year	Number of Graduates in Calendar Year	Number of Graduates Taking Exam	Number Who Passed First Available Exam	Number Who Failed First Available Exam	Pass Rate
2018	**	**	**	**	**
2019	**	**	**	**	**

<sup>\*\*</sup>This program does not lead to employment requiring licensure.

Student's Initials:	Date:
Initial only after you have had su	fficient time to read and understand the information.

# Salary and Wage Information (includes data for the two calendar years prior to reporting)

Calendar Year	Graduates Available for Employment	Graduates Employed in Field	\$20,001 - \$25,000	\$25,001 - \$30,000	\$30,001 - \$35,000
2018	3	2	1	1	0
2019	11	6	0	0	2

Calendar Year	Graduates Available for Employment	Graduates Employed in Field	\$35,001 - \$40,000	\$40,001 - \$45,000	No Salary Information Reported
2018	3	2	0	0	0
2019	11	6	1	1	2

A list of sources used to substantiate salary disclosures is available from the school. This information can be obtained upon request from the Career Services Department or Campus Director.

Student's Initials:	Date:	
Initial only after you ha	ave had sufficient time to read a	nd understand the information.



# **Cost of Education Program**

Total charges for the program for students completing on-time in 2019: \$13,225.00. Additional charges may be incurred if the program is not completed on-time.

Total charges for the program for students completing on-time in 2018: \$13,000.00. Additional charges may be incurred if the program is not completed on-time.

Student's Initials:	Date:	
Initial only after you have ha	d sufficient time to rea	d and understand the information



#### **Federal Student Loan Debt**

Calendar	Most recent three	The average amount	The percentage of	The percentage of
Year	year cohort default	of federal student loan	graduates in	enrolled students in
	rate, as reported by	debt of 2018/2019	2018/2019 who took	2018/2019 receiving
	the United State	graduates who took	out federal student	federal student
	Department of	out federal student	loans to pay for this	loans to pay for this
	Education <sup>1</sup>	loans at this institution	program	program
2018	Education <sup>1</sup> 10.4%	loans at this institution \$9,500	program 100%	program 100%

<sup>1</sup>The percentage of students who defaulted on their federal student loans is called the Cohort Default Rate (CDR). It shows the percentage of this school's students who were more than 270 days (9 months) behind on their federal student loans within three years of when the first payment was due. This is the most recent CDR reported by the U.S. Department of Education for the OPEID of this institution.

This fact sheet is filed with the Bureau for Private Postsecondary Education. Regardless of any information you may have relating to completion rates, placement rates, starting salaries, or license exam passage rates, this fact sheet contains the information as calculated pursuant to state law.

Any questions a student may have regarding this fact sheet that have not been satisfactorily answered by the institution may be directed to the Bureau for Private Postsecondary Education at 1747 N. Market Blvd. Ste 225 Sacramento, CA 95834 or P.O. Box 980818, West Sacramento, CA 95798-0818, www.bppe.ca.gov, toll-free phone number (888) 370-7589 or fax (916) 263-1897.

Student Name – Print	-	
Student Signature	Date	
School Official	 Date	

#### **Definitions:**

- "Number of Students Who Began the Program" means the number of students who began a program who were scheduled to complete the program within 100% of the published program length within the reporting calendar year and excludes all students who cancelled during the cancellation period.
- "Students Available for Graduation" is the number of students who began the program minus the number of students who have died, been incarcerated, or been called to active military duty.
- "Number of On-time Graduates" is the number of students who completed the program within 100% of the published program length within the reporting calendar year.
- "On-time Completion Rate" is the number of on-time graduates divided by the number of students available for graduation.
- "150% Graduates" is the number of students who completed the program within 150% of the program length (includes on-time graduates).
- "150% Completion Rate" is the number of students who completed the program in the reported calendar year within 150% of the published program length, including on-time graduates, divided by the number of students available for graduation.
- "Graduates Available for Employment" means the number of graduates minus the number of graduates unavailable for employment.
- "Graduates Unavailable for Employment" means the graduates who, after graduation, die, become
  incarcerated, are called to active military duty, are international students that leave the United States or
  do not have a visa allowing employment in the United States, or are continuing their education in an
  accredited or bureau-approved postsecondary institution.
- "Graduates Employed in the Field" means graduates who beginning within six months after a student
  completes the applicable educational program are gainfully employed, whose employment has been
  reported, and for whom the institution has documented verification of employment. For occupations for
  which the state requires passing an examination, the six months period begins after the announcement of
  the examination results for the first examination available after a student completes an applicable
  educational program.
- "Placement Rate Employed in the Field" is calculated by dividing the number of graduates gainfully employed in the field by the number of graduates available for employment.
- "Number of Graduates Taking Exam" is the number of graduates who took the first available exam in the reported calendar year.
- "First Available Exam Date" is the date for the first available exam after a student completed a program.
- "Passage Rate" is calculated by dividing the number of graduates who passed the exam by the number of graduates who took the reported licensing exam.
- "Number Who Passed First Available Exam" is the number of graduates who took and passed the first available licensing exam after completing the program.
- "Salary" is as reported by graduate or graduate's employer.
- "No Salary Information Reported" is the number of graduates for whom, after making reasonable attempts, the school was not able to obtain salary information.

**Unitek**COLLEGE

#### STUDENT'S RIGHT TO CANCEL

- 1. The student has the right to cancel and obtain a refund of charges paid through attendance at the first class session, or the seventh (7th) day after enrollment, whichever is later.
- 2. "Enrollment" as stated in No. 1 above is defined as the execution of an enrollment agreement signed by all required parties.
- 3. To provide all students in the same class with equal time to cancel after beginning the educational program and to comply with the California Bureau for Private Postsecondary Education (BPPE) requirement in No. 1 above, the College extends the cancellation period and requires that students exercise the right to cancel by the seventh (7th) calendar day after their scheduled program start date.
- 4. Students may withdraw from the School at any time after the cancellation period & receive a pro rata refund if they have completed 60 percent or less of the scheduled days in their program's current payment period through the last day of attendance. The refund will be less a registration or administration fee not to exceed \$150.00. If a Student has completed more than 60 percent of the period of attendance for which the Student was charged, the tuition is considered earned & the Student will not receive a refund.
- 5. Cancellation shall occur when the student provides notice of cancellation at the address of their respective campus. This can be communicated by mail, email or hand delivery.
- 6. A cancellation notice, if sent by mail, is effective when deposited in the mail properly addressed with proper postage.
- 7. A cancellation notice need not take any particular form and, however expressed, it is effective if it shows that the student no longer wishes to be bound by the Enrollment Agreement.
- 8. If an enrollment is cancelled, the school will refund any money paid by the student, less a registration/administration fee not to exceed \$150.00, & less deductions for equipment not returned in good condition, within 45 days after the notice of cancellation is received. Textbooks and Chromebooks which have been opened (e.g. shrink wrap removed, or removed from their original packaging) are not returnable and cannot be refunded, regardless of condition.
- 9. Any registration fee is non-refundable if the cancellation request is received more than 3 days after signing the enrollment agreement.
- 10. Upon cancellation, if the student has received Federal Student Financial Aid funds, the student is entitled to a refund of monies not paid from Federal Student Financial Aid program funds.



# School Performance Fact Sheet Calendar Years 2018 & 2019

**Educational Program:** Pharmacy Technician **Program Length:** 9 months

## **On-Time Completion Rates (Graduation Rates)**

Includes data for the two calendar years prior to reporting.

Calendar Year	Number of Students Who Began the Program	Students Available for Graduation	Number of On- Time Graduates	On-Time Completion Rate
2018	28	28	22	79%
2019	3	3	2	67%

Student's Initials:	Date:
Initial only after you have had suffi	cient time to read and understand the information

# Students Completing Within 150% of the Published Program Length

Calendar	Number of Students	Students Available	150% Graduates	150% Completion
Year	Who Began the Program	for Graduation		Rate
2018	28	28	25	89%
2019	3	3	2	67%

Student's initials:	Date:
nitial only after you have had suffici	ent time to read and understand the information.

# Job Placement Rates (includes data for the two calendar years prior to reporting)

Calendar Year	Number of Students Who Began the Program	Number of Graduates	Graduates Available for Employment	Graduates Employed in the Field	Placement Rate % Employed in the Field
2018	28	25	25	12	48%
2019	3	2	2	1	50%

The following information is available upon request from the Career Services Department or Campus Director: a list of the employment positions determined to be within this program's field of study, and used to calculate job placement rates.



# Gainfully Employed Categories (includes data for the two calendar years prior to reporting)

### **Part-Time vs. Full-Time Employment**

Calendar Year	Graduate Employed in the Field 20-29 Hours Per Week	Graduates Employed in the Field at Least 30 Hours Per Week	Total Graduates Employed in the Field
2018	0	12	12
2019	0	1	1

# **Single Position vs. Concurrent Aggregated Position**

Calendar Year	Graduates Employed in the Field in a Single Position	Graduates Employed in the Field in Concurrent Aggregated Positions	Total Graduates Employed in the Field
2018	12	0	12
2019	1	0	1

# **Self-Employed / Freelance Position**

Calendar	Graduates Employed who are Self Employed	Total Graduates Employed in the
Year	or Working Freelance	Field
2018	0	12
2019	0	1

# **Institution Employment**

Calendar Year	Graduates Employed in the Field who are Employed by the Institution, an Employer Owned by the Institution, or an Employer who Shares Ownership with the Institution	Total Graduates Employed in the Field
2018	0	12
2019	0	1

Student's Initials:	: Dat	e:		
Initial only after	ou have had sufficient	time to read and	understand t	the information



Student's Initials:

### <u>License Examination Pass Rates (includes data for the two calendar year prior to reporting)</u>

Calendar Year	Number of Graduates in Calendar Year	Number of Graduates Taking Exam	Number Who Passed First Available Exam	Number Who Failed First Available Exam	Pass Rate
2018	**	**	**	**	**
2019	**	**	**	**	**

<sup>\*\*</sup>This program does not lead to employment requiring licensure. Student's Initials: \_\_\_\_\_ Date: \_\_\_\_ Initial only after you have had sufficient time to read and understand the information. Salary and Wage Information (includes data for the two calendar years prior to reporting) Graduates Graduates \$20,001 \$25,001 \$30,001 \$35,001 No Salary Calendar Available for **Employed in** Information Year **Employment** Field \$25,000 \$30,000 \$35,000 \$40,000 Reported 25 12 3 2018 2 1 2 1 0 0 2019 2 1 0 0 A list of sources used to substantiate salary disclosures is available from the school. This information can be obtained upon request from the Career Services Department or Campus Director. Student's Initials: \_\_\_\_\_ Date: \_\_\_\_ Initial only after you have had sufficient time to read and understand the information. **Cost of Education Program** Total charges for the program for students completing on-time in 2019: \$15,180.00. Additional charges may be incurred if the program is not completed on-time. Total charges for the program for students completing on-time in 2018: \$15,180.00. Additional charges may be incurred if the program is not completed on-time.

Date: \_\_\_\_

Initial only after you have had sufficient time to read and understand the information.



#### **Federal Student Loan Debt**

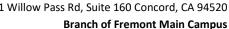
Calendar	Most recent three	The average	The percentage of	The percentage
Year	year cohort default	amount of federal	graduates in	of enrolled
	rate, as reported by	student loan debt	2018/2019 who took	students in
	the United State	of 2018/2019	out federal student	2018/2019
	Department of	graduates who	loans to pay for this	receiving federal
	Education <sup>1</sup>	took out federal	program	student loans to
		student loans at		pay for this
		this institution		program
2018	10.4%	\$9,302	92%	93%
2019	10%	\$9,259	100%	100%

<sup>&</sup>lt;sup>1</sup>The percentage of students who defaulted on their federal student loans is called the Cohort Default Rate (CDR). It shows the percentage of this school's students who were more than 270 days (9 months) behind on their federal student loans within three years of when the first payment was due. This is the most recent CDR reported by the U.S. Department of Education for the OPEID of this institution.

This fact sheet is filed with the Bureau for Private Postsecondary Education. Regardless of any information you may have relating to completion rates, placement rates, starting salaries, or license exam passage rates, this fact sheet contains the information as calculated pursuant to state law.

Any questions a student may have regarding this fact sheet that have not been satisfactorily answered by the institution may be directed to the Bureau for Private Postsecondary Education at 1747 N. Market Blvd. Ste 225 Sacramento, CA 95834 or P.O. Box 980818, West Sacramento, CA 95798-0818, www.bppe.ca.gov, toll-free phone number (888) 370-7589 or fax (916) 263-1897.

Student Name – Print	_	
Student Signature	Date	
School Official	 Date	





#### **Definitions:**

- "Number of Students Who Began the Program" means the number of students who began a program who were scheduled to complete the program within 100% of the published program length within the reporting calendar year and excludes all students who cancelled during the cancellation period.
- "Students Available for Graduation" is the number of students who began the program minus the number of students who have died, been incarcerated, or been called to active military duty.
- "Number of On-time Graduates" is the number of students who completed the program within 100% of the published program length within the reporting calendar year.
- "On-time Completion Rate" is the number of on-time graduates divided by the number of students available for graduation.
- "150% Graduates" is the number of students who completed the program within 150% of the program length (includes on-time graduates).
- "150% Completion Rate" is the number of students who completed the program in the reported calendar year within 150% of the published program length, including on-time graduates, divided by the number of students available for graduation.
- "Graduates Available for Employment" means the number of graduates minus the number of graduates unavailable for employment.
- "Graduates Unavailable for Employment" means the graduates who, after graduation, die, become incarcerated, are called to active military duty, are international students that leave the United States or do not have a visa allowing employment in the United States, or are continuing their education in an accredited or bureau-approved postsecondary institution.
- "Graduates Employed in the Field" means graduates who beginning within six months after a student completes the applicable educational program are gainfully employed, whose employment has been reported, and for whom the institution has documented verification of employment. For occupations for which the state requires passing an examination, the six months period begins after the announcement of the examination results for the first examination available after a student completes an applicable educational program.
- "Placement Rate Employed in the Field" is calculated by dividing the number of graduates gainfully employed in the field by the number of graduates available for employment.
- "Number of Graduates Taking Exam" is the number of graduates who took the first available exam in the reported calendar year.
- "First Available Exam Date" is the date for the first available exam after a student completed a program.
- "Passage Rate" is calculated by dividing the number of graduates who passed the exam by the number of graduates who took the reported licensing exam.
- "Number Who Passed First Available Exam" is the number of graduates who took and passed the first available licensing exam after completing the program.
- "Salary" is as reported by graduate or graduate's employer.
- "No Salary Information Reported" is the number of graduates for whom, after making reasonable attempts, the school was not able to obtain salary information.



#### STUDENT'S RIGHT TO CANCEL

- 1. The student has the right to cancel and obtain a refund of charges paid through attendance at the first class session, or the seventh (7th) day after enrollment, whichever is later.
- 2. "Enrollment" as stated in No. 1 above is defined as the execution of an enrollment agreement signed by all required parties.
- 3. To provide all students in the same class with equal time to cancel after beginning the educational program and to comply with the California Bureau for Private Postsecondary Education (BPPE) requirement in No. 1 above, the College extends the cancellation period and requires that students exercise the right to cancel by the seventh (7th) calendar day after their scheduled program start date.
- 4. Students may withdraw from the School at any time after the cancellation period & receive a pro rata refund if they have completed 60 percent or less of the scheduled days in their program's current payment period through the last day of attendance. The refund will be less a registration or administration fee not to exceed \$150.00. If a Student has completed more than 60 percent of the period of attendance for which the Student was charged, the tuition is considered earned & the Student will not receive a refund.
- 5. Cancellation shall occur when the student provides notice of cancellation at the address of their respective campus. This can be communicated by mail, email or hand delivery.
- 6. A cancellation notice, if sent by mail, is effective when deposited in the mail properly addressed with proper postage.
- 7. A cancellation notice need not take any particular form and, however expressed, it is effective if it shows that the student no longer wishes to be bound by the Enrollment Agreement.
- 8. If an enrollment is cancelled, the school will refund any money paid by the student, less a registration/administration fee not to exceed \$150.00, & less deductions for equipment not returned in good condition, within 45 days after the notice of cancellation is received. Textbooks and Chromebooks which have been opened (e.g. shrink wrap removed, or removed from their original packaging) are not returnable and cannot be refunded, regardless of condition.
- 9. Any registration fee is non-refundable if the cancellation request is received more than 3 days after signing the enrollment agreement.
- 10. Upon cancellation, if the student has received Federal Student Financial Aid funds, the student is entitled to a refund of monies not paid from Federal Student Financial Aid program funds.



# School Performance Fact Sheet Calendar Years 2018 & 2019

**Educational Program:** Vocational Nursing **Program Lengths:** 1620 Hours

## **On-Time Completion Rates (Graduation Rates)**

Includes data for the two calendar years prior to reporting.

Calendar Year	Number of Students Who Began the Program	Students Available for Graduation	Number of On- Time Graduates	On-Time Completion Rate
2018	54	54	28	52%
2019	95	95	60	63%

Student's Initials:	Date:	
Initial only after you have	had sufficient time to read an	d understand the information.

### **Students Completing Within 150% of the Published Program Length**

Calendar Year	Number of Students Who Began the Program	Students Available for Graduation	150% Graduates	150% Completion Rate
2018	54	54	34	63%
67%	95	95	70	74%

Student's Initials:	Date:	
Initial only after you have had su	ifficient time to read and understand the information.	

# Job Placement Rates (includes data for the two calendar years prior to reporting)

Calendar Year	Number of Students Who Began the Program	Number of Graduates	Graduates Available for Employment	Graduates Employed in the Field	Placement Rate % Employed in the Field
2018	54	35	33	22	67%
2019	95	77	69	54	78%

The following information is available upon request from the Career Services Department or Campus Director: a list of the employment positions determined to be within this program's field of study, and used to calculate job placement rates.



# Gainfully Employed Categories (includes data for the two calendar years prior to reporting)

## Part-Time vs. Full-Time Employment

Calendar Year	Graduate Employed in the Field 20-29 Hours Per Week	Graduates Employed in the Field at Least 30 Hours Per Week	Total Graduates Employed in the Field	
2018	3	26	29	
2019	1	53	54	

# **Single Position vs. Concurrent Aggregated Position**

Calendar Year	Graduates Employed in the Field in a Single Position	Graduates Employed in the Field in Concurrent Aggregated Positions	Total Graduates Employed in the Field
2018	29	0	29
2019	54	0	54

# **Self-Employed / Freelance Position**

Calendar Year	Graduates Employed who are Self Employed or Working Freelance	Total Graduates Employed in the Field
2018	0	29
2019	0	54

# **Institution Employment**

Calendar Year	Graduates Employed in the Field who are Employed by the Institution, an Employer Owned by the Institution, or an	Total Graduates Employed in the
	Employer who Shares Ownership with the Institution	Field
2018	0	29
2019	0	54

Student's Initials:	Date:

Initial only after you have had sufficient time to read and understand the information



# <u>License Examination Pass Rates (includes data for the two calendar year prior to reporting)</u>

Calendar Year	Number of Graduates in Calendar Year	Number of Graduates Taking Exam	Number Who Passed First Available Exam	Number Who Failed First Available Exam	Pass Rate
2018	35	33	33	0	100%
2019	77	76	74	2	97%

Licensure examination passage data is not available from the state agency administering the examination. We are unable to collect data from 3 graduates.

Student's Initials:	Date:	
Initial only after you	have had sufficient time to read a	nd understand the information.

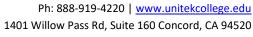
# Salary and Wage Information (includes data for the two calendar years prior to reporting)

Calendar Year	Graduates Available for Employment	Graduates Employed in Field	\$40,001 - \$45,000	\$45,001 - \$50,000	\$50,001 - \$55,000	\$55,001 - \$60,000
2018	33	22	0	3	4	7
2019	69	54	1	1	12	14

Calendar Year	Graduates Available for Employment	Graduates Employed in Field	\$60,001 - \$65,000	\$65,001 - \$70,000	\$70,001 - \$75,000	No Salary Information Reported
2018	33	22	1	3	0	4
2019	69	54	18	0	4	4

A list of sources used to substantiate salary disclosures is available from the school. This information can be obtained upon request from the Career Services Department or Campus Director.

Student's Initials:	Date:	<del></del>
Initial only after y	ou have had sufficient tir	me to read and understand the information.







# **Cost of Education Program**

Total charges for the program for students completing on-time in 2019: \$36,254.00. Additional charges may be incurred if the program is not completed on-time.

Student's Initials:	·	
Total charges for the progr be incurred if the program		1,485.00. Additional charges ma



#### **Federal Student Loan Debt**

Calendar	Most recent three	The average amount	The percentage of	The percentage of
Year	year cohort default	of federal student loan	graduates in	enrolled students in
	rate, as reported by	debt of 2018/2019	2018/2019 who took	2018/2019 receiving
	the United State	graduates who took	out federal student	federal student
	Department of	out federal student	loans to pay for this	loans to pay for this
	Education <sup>1</sup>	loans at this institution	program	program
2018	10.4%	\$19,010	94%	89%
2019	10%	\$17,578	90%	88%

<sup>1</sup>The percentage of students who defaulted on their federal student loans is called the Cohort Default Rate (CDR). It shows the percentage of this school's students who were more than 270 days (9 months) behind on their federal student loans within three years of when the first payment was due. This is the most recent CDR reported by the U.S. Department of Education for the OPEID of this institution.

This fact sheet is filed with the Bureau for Private Postsecondary Education. Regardless of any information you may have relating to completion rates, placement rates, starting salaries, or license exam passage rates, this fact sheet contains the information as calculated pursuant to state law.

Any questions a student may have regarding this fact sheet that have not been satisfactorily answered by the institution may be directed to the Bureau for Private Postsecondary Education at 1747 N. Market Blvd. Ste 225 Sacramento, CA 95834 or P.O. Box 980818, West Sacramento, CA 95798-0818, www.bppe.ca.gov, toll-free phone number (888) 370-7589 or fax (916) 263-1897.

Student Name – Print		
Student Signature	. Date	
School Official	 Date	



#### **Definitions:**

- "Number of Students Who Began the Program" means the number of students who began a program
  who were scheduled to complete the program within 100% of the published program length within the
  reporting calendar year and excludes all students who cancelled during the cancellation period.
- "Students Available for Graduation" is the number of students who began the program minus the number of students who have died, been incarcerated, or been called to active military duty.
- "Number of On-time Graduates" is the number of students who completed the program within 100% of the published program length within the reporting calendar year.
- "On-time Completion Rate" is the number of on-time graduates divided by the number of students available for graduation.
- "150% Graduates" is the number of students who completed the program within 150% of the program length (includes on-time graduates).
- "150% Completion Rate" is the number of students who completed the program in the reported calendar
  year within 150% of the published program length, including on-time graduates, divided by the number of
  students available for graduation.
- "Graduates Available for Employment" means the number of graduates minus the number of graduates unavailable for employment.
- "Graduates Unavailable for Employment" means the graduates who, after graduation, die, become
  incarcerated, are called to active military duty, are international students that leave the United States or
  do not have a visa allowing employment in the United States, or are continuing their education in an
  accredited or bureau-approved postsecondary institution.
- "Graduates Employed in the Field" means graduates who beginning within six months after a student
  completes the applicable educational program are gainfully employed, whose employment has been
  reported, and for whom the institution has documented verification of employment. For occupations for
  which the state requires passing an examination, the six months period begins after the announcement of
  the examination results for the first examination available after a student completes an applicable
  educational program.
- "Placement Rate Employed in the Field" is calculated by dividing the number of graduates gainfully employed in the field by the number of graduates available for employment.
- "Number of Graduates Taking Exam" is the number of graduates who took the first available exam in the reported calendar year.
- "First Available Exam Date" is the date for the first available exam after a student completed a program.
- "Passage Rate" is calculated by dividing the number of graduates who passed the exam by the number of graduates who took the reported licensing exam.
- "Number Who Passed First Available Exam" is the number of graduates who took and passed the first available licensing exam after completing the program.
- "Salary" is as reported by graduate or graduate's employer.
- "No Salary Information Reported" is the number of graduates for whom, after making reasonable attempts, the school was not able to obtain salary information.



#### STUDENT'S RIGHT TO CANCEL

- 1. The student has the right to cancel and obtain a refund of charges paid through attendance at the first class session, or the seventh (7th) day after enrollment, whichever is later.
- 2. "Enrollment" as stated in No. 1 above is defined as the execution of an enrollment agreement signed by all required parties.
- 3. To provide all students in the same class with equal time to cancel after beginning the educational program and to comply with the California Bureau for Private Postsecondary Education (BPPE) requirement in No. 1 above, the College extends the cancellation period and requires that students exercise the right to cancel by the seventh (7th) calendar day after their scheduled program start date.
- 4. Students may withdraw from the School at any time after the cancellation period & receive a pro rata refund if they have completed 60 percent or less of the scheduled days in their program's current payment period through the last day of attendance. The refund will be less a registration or administration fee not to exceed \$150.00. If a Student has completed more than 60 percent of the period of attendance for which the Student was charged, the tuition is considered earned & the Student will not receive a refund.
- 5. Cancellation shall occur when the student provides notice of cancellation at the address of their respective campus. This can be communicated by mail, email or hand delivery.
- 6. A cancellation notice, if sent by mail, is effective when deposited in the mail properly addressed with proper postage.
- 7. A cancellation notice need not take any particular form and, however expressed, it is effective if it shows that the student no longer wishes to be bound by the Enrollment Agreement.
- 8. If an enrollment is cancelled, the school will refund any money paid by the student, less a registration/administration fee not to exceed \$150.00, & less deductions for equipment not returned in good condition, within 45 days after the notice of cancellation is received. Textbooks and Chromebooks which have been opened (e.g. shrink wrap removed, or removed from their original packaging) are not returnable and cannot be refunded, regardless of condition.
- 9. Any registration fee is non-refundable if the cancellation request is received more than 3 days after signing the enrollment agreement.
- 10. Upon cancellation, if the student has received Federal Student Financial Aid funds, the student is entitled to a refund of monies not paid from Federal Student Financial Aid program funds.



# **School Performance Fact Sheet** Calendar Years 2018 & 2019

**Educational Program:** Vocational Nursing Prerequisite Course Program Length: 1 month

#### **On-Time Completion Rates (Graduation Rates)**

*Includes data for the two calendar years prior to reporting.* 

Calendar Year	Number of Students Who Began the Program	Students Available for Graduation	Number of On- Time Graduates	On-Time Completion Rate
2018	196	196	161	82%
2019	288	288	242	84%

Student's Initials:	Date:	
Initial only after you have h	ad sufficient time to read a	nd understand the information.

### **Students Completing Within 150% of the Published Program Length**

Calendar	Number of Students	Students Available	150% Graduates	150% Completion
Year	Who Began the Program	for Graduation		Rate
2018	196	196	161	82%
2019	288	288	242	84%

Student's Initials:	Date:
Initial only after you have had sufficie	nt time to read and understand the information.

# Job Placement Rates (includes data for the two calendar years prior to reporting)

Calendar Year	Number of Students Who Began the Program	Number of Graduates	Graduates Available for Employment	Graduates Employed in the Field	Placement Rate % Employed in the Field
2018	196	161	161	0	0
2019	288	242	241	0	0

As an avocational course required for admission to the Vocational Nursing program, this course does not lead to employment. The following information is available upon request from the Career Services Department or Campus Director: a list of the employment positions determined to be within this program's field of study, and used to calculate job placement rates.

# Gainfully Employed Categories (includes data for the two calendar years prior to reporting)

## **Part-Time vs. Full-Time Employment**

Calendar Year	Graduate Employed in the Field 20-29 Hours Per Week	Graduates Employed in the Field at Least 30 Hours Per Week	Total Graduates Employed in the Field
2018	0	0	0
2019	0	0	0

# **Single Position vs. Concurrent Aggregated Position**

Calendar Year	Graduates Employed in the Field in a Single Position	Graduates Employed in the Field in Concurrent Aggregated Positions	Total Graduates Employed in the Field
2018	0	0	0
2019	0	0	0

# **Self-Employed / Freelance Position**

Calendar	Graduates Employed who are Self Employed	Total Graduates Employed in the
Year	or Working Freelance	Field
2018	0	0
2019	0	0

# **Institution Employment**

Calendar	Graduates Employed in the Field who are Employed by the	Total Graduates
Year	Institution, an Employer Owned by the Institution, or an	Employed in the
	Employer who Shares Ownership with the Institution	Field
2018	0	0
2019	0	0

Date:
Date:

Initial only after you have had sufficient time to read and understand the information



### <u>License Examination Pass Rates (includes data for the two calendar year prior to reporting)</u>

Calendar Year	Number of Graduates in Calendar Year	Number of Graduates Taking Exam	Number Who Passed First Available Exam	Number Who Failed First Available Exam	Pass Rate
2018	**	**	**	**	**
2019	**	**	**	**	**

Student's Initials: \_\_\_\_\_ Date: \_\_\_\_\_ Initial only after you have had sufficient time to read and understand the information. Salary and Wage Information (includes data for the two calendar years prior to reporting) **Graduates Graduates** \$20,001 \$25,001 \$30,001 \$35,001 **No Salary** Calendar **Employed in** Available for Information Year **Employment** Field \$25,000 \$30,000 \$35,000 \$45,000 Reported 2018 0 58 0 2019 176 0 0 0 0 0 0

A list of sources used to substantiate salary disclosures is available from the school. This information can be obtained upon request from the Career Services Department or Campus Director.

Student's Initials:	Date:
---------------------	-------

\*\*This program does not lead to employment requiring licensure.

Initial only after you have had sufficient time to read and understand the information.

# **Cost of Education Program**

Total charges for the program for students completing on-time in 2019: \$1,655.00. Additional charges may be incurred if the program is not completed on-time.

Total charges for the program for students completing on-time in 2018: \$3,150.00. Additional charges may be incurred if the program is not completed on-time.

Student's Initials:	Date:

Initial only after you have had sufficient time to read and understand the information.



#### **Federal Student Loan Debt**

Calendar	Most recent three	The average	The percentage of	The percentage
Year	year cohort default	amount of federal	graduates in	of enrolled
	rate, as reported by	student loan debt	2018/2019 who took	students in
	the United State	of 2018/2019	out federal student	2018/2019
	Department of	graduates who	loans to pay for this	receiving federal
	Education <sup>1</sup>	took out federal	program	student loans to
		student loans at		pay for this
		this institution		program
2018	10.4%	\$0	0%	0%
2019	10%	\$0	0%	0%

<sup>&</sup>lt;sup>1</sup>The percentage of students who defaulted on their federal student loans is called the Cohort Default Rate (CDR). It shows the percentage of this school's students who were more than 270 days (9 months) behind on their federal student loans within three years of when the first payment was due. This is the most recent CDR reported by the U.S. Department of Education for the OPEID of this institution.

This fact sheet is filed with the Bureau for Private Postsecondary Education. Regardless of any information you may have relating to completion rates, placement rates, starting salaries, or license exam passage rates, this fact sheet contains the information as calculated pursuant to state law.

Any questions a student may have regarding this fact sheet that have not been satisfactorily answered by the institution may be directed to the Bureau for Private Postsecondary Education at 1747 N. Market Blvd. Ste 225 Sacramento, CA 95834 or P.O. Box 980818, West Sacramento, CA 95798-0818, www.bppe.ca.gov, toll-free phone number (888) 370-7589 or fax (916) 263-1897.

Student Name – Print	-	
Student Signature	 Date	
School Official	 Date	

#### **Definitions:**

- "Number of Students Who Began the Program" means the number of students who began a program who were scheduled to complete the program within 100% of the published program length within the reporting calendar year and excludes all students who cancelled during the cancellation period.
- "Students Available for Graduation" is the number of students who began the program minus the number of students who have died, been incarcerated, or been called to active military duty.
- "Number of On-time Graduates" is the number of students who completed the program within 100% of the published program length within the reporting calendar year.
- "On-time Completion Rate" is the number of on-time graduates divided by the number of students available for graduation.
- "150% Graduates" is the number of students who completed the program within 150% of the program length (includes on-time graduates).
- "150% Completion Rate" is the number of students who completed the program in the reported calendar year within 150% of the published program length, including on-time graduates, divided by the number of students available for graduation.
- "Graduates Available for Employment" means the number of graduates minus the number of graduates unavailable for employment.
- "Graduates Unavailable for Employment" means the graduates who, after graduation, die, become
  incarcerated, are called to active military duty, are international students that leave the United States or
  do not have a visa allowing employment in the United States, or are continuing their education in an
  accredited or bureau-approved postsecondary institution.
- "Graduates Employed in the Field" means graduates who beginning within six months after a student
  completes the applicable educational program are gainfully employed, whose employment has been
  reported, and for whom the institution has documented verification of employment. For occupations for
  which the state requires passing an examination, the six months period begins after the announcement of
  the examination results for the first examination available after a student completes an applicable
  educational program.
- "Placement Rate Employed in the Field" is calculated by dividing the number of graduates gainfully employed in the field by the number of graduates available for employment.
- "Number of Graduates Taking Exam" is the number of graduates who took the first available exam in the reported calendar year.
- "First Available Exam Date" is the date for the first available exam after a student completed a program.
- "Passage Rate" is calculated by dividing the number of graduates who passed the exam by the number of graduates who took the reported licensing exam.
- "Number Who Passed First Available Exam" is the number of graduates who took and passed the first available licensing exam after completing the program.
- "Salary" is as reported by graduate or graduate's employer.
- "No Salary Information Reported" is the number of graduates for whom, after making reasonable attempts, the school was not able to obtain salary information.

Ph: 888-919-4220 | www.unitekcollege.edu

#### **STUDENT'S RIGHT TO CANCEL**

- 1. The student has the right to cancel and obtain a refund of charges paid through attendance at the first class session, or the seventh (7th) day after enrollment, whichever is later.
- 2. "Enrollment" as stated in No. 1 above is defined as the execution of an enrollment agreement signed by all required parties.
- 3. To provide all students in the same class with equal time to cancel after beginning the educational program and to comply with the California Bureau for Private Postsecondary Education (BPPE) requirement in No. 1 above, the College extends the cancellation period and requires that students exercise the right to cancel by the seventh (7th) calendar day after their scheduled program start date.
- 4. Students may withdraw from the School at any time after the cancellation period & receive a pro rata refund if they have completed 60 percent or less of the scheduled days in their program's current payment period through the last day of attendance. The refund will be less a registration or administration fee not to exceed \$150.00. If a Student has completed more than 60 percent of the period of attendance for which the Student was charged, the tuition is considered earned & the Student will not receive a refund.
- 5. Cancellation shall occur when the student provides notice of cancellation at the address of their respective campus. This can be communicated by mail, email or hand delivery.
- 6. A cancellation notice, if sent by mail, is effective when deposited in the mail properly addressed with proper postage.
- 7. A cancellation notice need not take any particular form and, however expressed, it is effective if it shows that the student no longer wishes to be bound by the Enrollment Agreement.
- 8. If an enrollment is cancelled, the school will refund any money paid by the student, less a registration/administration fee not to exceed \$150.00, & less deductions for equipment not returned in good condition, within 45 days after the notice of cancellation is received. Textbooks and Chromebooks which have been opened (e.g. shrink wrap removed, or removed from their original packaging) are not returnable and cannot be refunded, regardless of condition.
- 9. Any registration fee is non-refundable if the cancellation request is received more than 3 days after signing the enrollment agreement.
- 10. Upon cancellation, if the student has received Federal Student Financial Aid funds, the student is entitled to a refund of monies not paid from Federal Student Financial Aid program funds.



# **School Performance Fact Sheet Calendar Years 2018 & 2019**

**Educational Program:** Dental Assisting **Program Length:** 10 months

## **On-Time Completion Rates (Graduation Rates)**

*Includes data for the two calendar years prior to reporting.* 

Calendar Year	Number of Students Who Began the Program	Students Available for Graduation	Number of On- Time Graduates	On-Time Completion Rate
2018	26	26	11	43%
2019	38	38	28	74%

	Title Degall the Fregram		Time Graduates	Completion nate
2018	26	26	11	43%
2019	38	38	28	74%

Student's Initials: \_\_\_\_\_ Date: \_\_\_\_\_

Initial only after you have had sufficient time to read and understand the information.

# **Students Completing Within 150% of the Published Program Length**

Calendar	Number of Students	Students Available	150% Graduates	150% Completion
Year	Who Began the Program	for Graduation		Rate
2018	26	26	15	58%
2019	38	38	32	84%

Student's Initials:	Date:
---------------------	-------

Initial only after you have had sufficient time to read and understand the information.

# Job Placement Rates (includes data for the two calendar years prior to reporting)

Calendar Year	Number of Students Who Began the Program	Number of Graduates	Graduates Available for Employment	Graduates Employed in the Field	Placement Rate % Employed in the Field
2018	26	19	17	11	65%
2019	38	32	32	25	78%

The following information is available upon request from the Career Services Department or Campus Director: a list of the employment positions determined to be within this program's field of study, and used to calculate job placement rates.



## Gainfully Employed Categories (includes data for the two calendar years prior to reporting)

## Part-Time vs. Full-Time Employment

Calendar Year	Graduates Employed in the Field 20-29 Hours Per Week	Graduates Employed in the Field at Least 30 Hours Per Week	Total Graduates Employed in the Field
2018	0	11	11
2019	1	24	25

# **Single Position vs. Concurrent Aggregated Position**

Calendar Year	Graduates Employed in the Field in a Single Position	Graduates Employed in the Field in Concurrent Aggregated Positions	Total Graduates Employed in the Field
2018	11	0	11
2019	25	0	25

# **Self-Employed / Freelance Position**

Calendar	Graduates Employed who are Self Employed	Total Graduates Employed in the
Year	or Working Freelance	Field
2018	0	11
2019	0	25

# **Institution Employment**

Calendar	Graduates Employed in the Field who are Employed by the	Total Graduates
Year	Institution, an Employer Owned by the Institution, or an	Employed in the
	Employer who Shares Ownership with the Institution	Field
2018	0	11
2019	0	25

Student's Initials:	 Date:

Initial only after you have had sufficient time to read and understand the information



## License Examination Pass Rates (includes data for the two calendar year prior to reporting)

Calendar Year	Number of Graduates in Calendar Year	Number of Graduates Taking Exam	Number Who Passed First Available Exam	Number Who Failed First Available Exam	Pass Rate
2018	**	**	**	**	**
2019	**	**	**	**	**

<sup>\*\*</sup>This program does not lead to employment requiring licensure.

Student's Initials: \_\_\_\_\_ Date: \_\_\_\_

Initial only after you have had sufficient time to read and understand the information.

## Salary and Wage Information (includes data for the two calendar years prior to reporting)

Calendar Year	Graduates Available for Employment	Graduates Employed in Field	\$20,001 - \$25,000	\$25,001 - \$30,000	\$30,001 - \$35,000	\$35,001 - \$40,000
2018	17	11	1	3	2	2
2019	32	25	0	0	7	15

Calendar Year	Graduates Available for Employment	Graduates Employed in Field	\$40,001 - \$45,000	\$45,001 - \$50,000	\$50,001 - \$55,000	No Salary Information Reported
2018	17	11	0	0	0	3
2019	32	25	1	0	1	1

A list of sources used to substantiate salary disclosures is available from the school. This information can be obtained upon request from the Career Services Department or Campus Director.

Student's Initials:	Date:	_
---------------------	-------	---

Initial only after you have had sufficient time to read and understand the information.





# **Cost of Education Program**

Total charges for the program for students completing on-time in 2019: \$15,980.00. Additional charges may be incurred if the program is not completed on-time.

Total charges for the program be incurred if the program	•	•	\$15,880.00.	Additional charges may
Student's Initials:	Date:			

Initial only after you have had sufficient time to read and understand the information.



#### **Federal Student Loan Debt**


Calendar	Most recent three	The average amount	The percentage of	The percentage of
Year	year cohort default	of federal student loan	graduates in	enrolled students in
	rate, as reported by	debt of 2018/2019	2018/2019 who took	2018/2019 receiving
	the United State	graduates who took	out federal student	federal student
	Department of	out federal student	loans to pay for this	loans to pay for this
	Education <sup>1</sup>	loans at this institution	program	program
2018	10.4%	\$9.329	95%	96%
2019	10%	\$9,417	94%	95%

<sup>1</sup>The percentage of students who defaulted on their federal student loans is called the Cohort Default Rate (CDR). It shows the percentage of this school's students who were more than 270 days (9 months) behind on their federal student loans within three years of when the first payment was due. This is the most recent CDR reported by the U.S. Department of Education for the OPEID of this institution.

This fact sheet is filed with the Bureau for Private Postsecondary Education. Regardless of any information you may have relating to completion rates, placement rates, starting salaries, or license exam passage rates, this fact sheet contains the information as calculated pursuant to state law.

Any questions a student may have regarding this fact sheet that have not been satisfactorily answered by the institution may be directed to the Bureau for Private Postsecondary Education at 1747 N. Market Blvd. Ste 225 Sacramento, CA 95834 or P.O. Box 980818, West Sacramento, CA 95798-0818, www.bppe.ca.gov, toll-free phone number (888) 370-7589 or fax (916) 263-1897.

Student Name – Print	-	
Student Signature	Date	
School Official		





#### **Definitions:**

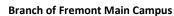
- "Number of Students Who Began the Program" means the number of students who began a program who were scheduled to complete the program within 100% of the published program length within the reporting calendar year and excludes all students who cancelled during the cancellation period.
- "Students Available for Graduation" is the number of students who began the program minus the number of students who have died, been incarcerated, or been called to active military duty.
- "Number of On-time Graduates" is the number of students who completed the program within 100% of the published program length within the reporting calendar year.
- "On-time Completion Rate" is the number of on-time graduates divided by the number of students available for graduation.
- "150% Graduates" is the number of students who completed the program within 150% of the program length (includes on-time graduates).
- "150% Completion Rate" is the number of students who completed the program in the reported calendar year within 150% of the published program length, including on-time graduates, divided by the number of students available for graduation.
- "Graduates Available for Employment" means the number of graduates minus the number of graduates unavailable for employment.
- "Graduates Unavailable for Employment" means the graduates who, after graduation, die, become incarcerated, are called to active military duty, are international students that leave the United States or do not have a visa allowing employment in the United States, or are continuing their education in an accredited or bureau-approved postsecondary institution.
- "Graduates Employed in the Field" means graduates who beginning within six months after a student completes the applicable educational program are gainfully employed, whose employment has been reported, and for whom the institution has documented verification of employment. For occupations for which the state requires passing an examination, the six months period begins after the announcement of the examination results for the first examination available after a student completes an applicable educational program.
- "Placement Rate Employed in the Field" is calculated by dividing the number of graduates gainfully employed in the field by the number of graduates available for employment.
- "Number of Graduates Taking Exam" is the number of graduates who took the first available exam in the reported calendar year.
- "First Available Exam Date" is the date for the first available exam after a student completed a program.
- "Passage Rate" is calculated by dividing the number of graduates who passed the exam by the number of graduates who took the reported licensing exam.
- "Number Who Passed First Available Exam" is the number of graduates who took and passed the first available licensing exam after completing the program.
- "Salary" is as reported by graduate or graduate's employer.
- "No Salary Information Reported" is the number of graduates for whom, after making reasonable attempts, the school was not able to obtain salary information.



**Unitek**COLLEGE

#### STUDENT'S RIGHT TO CANCEL

- 1. The student has the right to cancel and obtain a refund of charges paid through attendance at the first class session, or the seventh (7th) day after enrollment, whichever is later.
- 2. "Enrollment" as stated in No. 1 above is defined as the execution of an enrollment agreement signed by all required parties.
- 3. To provide all students in the same class with equal time to cancel after beginning the educational program and to comply with the California Bureau for Private Postsecondary Education (BPPE) requirement in No. 1 above, the College extends the cancellation period and requires that students exercise the right to cancel by the seventh (7th) calendar day after their scheduled program start date.
- 4. Students may withdraw from the School at any time after the cancellation period & receive a pro rata refund if they have completed 60 percent or less of the scheduled days in their program's current payment period through the last day of attendance. The refund will be less a registration or administration fee not to exceed \$150.00. If a Student has completed more than 60 percent of the period of attendance for which the Student was charged, the tuition is considered earned & the Student will not receive a refund.
- 5. Cancellation shall occur when the student provides notice of cancellation at the address of their respective campus. This can be communicated by mail, email or hand delivery.
- 6. A cancellation notice, if sent by mail, is effective when deposited in the mail properly addressed with proper postage.
- 7. A cancellation notice need not take any particular form and, however expressed, it is effective if it shows that the student no longer wishes to be bound by the Enrollment Agreement.
- 8. If an enrollment is cancelled, the school will refund any money paid by the student, less a registration/administration fee not to exceed \$150.00, & less deductions for equipment not returned in good condition, within 45 days after the notice of cancellation is received. Textbooks and Chromebooks which have been opened (e.g. shrink wrap removed, or removed from their original packaging) are not returnable and cannot be refunded, regardless of condition.
- 9. Any registration fee is non-refundable if the cancellation request is received more than 3 days after signing the enrollment agreement.
- 10. Upon cancellation, if the student has received Federal Student Financial Aid funds, the student is entitled to a refund of monies not paid from Federal Student Financial Aid program funds.





# School Performance Fact Sheet Calendar Years 2018 & 2019

**Educational Program:** Information Technology **Program Length:** 9 months

## **On-Time Completion Rates (Graduation Rates)**

Includes data for the two calendar years prior to reporting.

Calendar Year	Number of Students Who Began the Program	Students Available for Graduation	Number of On- Time Graduates	On-Time Completion Rate
2018	43	43	24	56%
2019	29	29	18	62%

Student's Initials:	Date:
Initial only after you have had suffic	cient time to read and understand the information.

#### Students Completing Within 150% of the Published Program Length

Calendar	Number of Students	Students Available	150% Graduates	150% Completion
Year	Who Began the Program	for Graduation		Rate
2018	43	43	31	72%
2019	29	29	20	69%

Student's Initials:	Date:	
Initial only after you have had	d sufficient time to read ar	nd understand the information.

# Job Placement Rates (includes data for the two calendar years prior to reporting)

Calendar Year	Number of Students Who Began the Program	Number of Graduates	Graduates Available for Employment	Graduates Employed in the Field	Placement Rate % Employed in the Field
2018	43	31	29	13	45%
2019	29	20	19	8	42%

The following information is available upon request from the Career Services Department or Campus Director: a list of the employment positions determined to be within this program's field of study, and used to calculate job placement rates.



# Gainfully Employed Categories (includes data for the two calendar years prior to reporting)

## Part-Time vs. Full-Time Employment

Calendar Year	Graduate Employed in the Field 20-29 Hours Per Week	Graduates Employed in the Field at Least 30 Hours Per Week	Total Graduates Employed in the Field
2018	0	13	13
2019	2	6	8

# **Single Position vs. Concurrent Aggregated Position**

Calendar Year	Graduates Employed in the Field in a Single Position	Graduates Employed in the Field in Concurrent Aggregated Positions	Total Graduates Employed in the Field
2018	13	0	13
2019	8	0	8

# **Self-Employed / Freelance Position**

Calendar Year	Graduates Employed who are Self Employed or Working Freelance	Total Graduates Employed in the Field
Teal	of working ricelance	rieiu
2018	0	13
2019	0	8

# **Institution Employment**

Calendar Year	Graduates Employed in the Field who are Employed by the Institution, an Employer Owned by the Institution, or an Employer who Shares Ownership with the Institution	Total Graduates Employed in the Field
2018	0	13
2019	0	8

Student's initials:	Date:	

Initial only after you have had sufficient time to read and understand the information



# <u>License Examination Pass Rates (includes data for the two calendar year prior to reporting)</u>

Calendar Year	Number of Graduates in Calendar Year	Number of Graduates Taking Exam	Number Who Passed First Available Exam	Number Who Failed First Available Exam	Pass Rate
2018	**	**	**	**	**
2019	**	**	**	**	**

 $<sup>\</sup>hbox{\tt **This program does not lead to employment requiring licensure}.$ 

Student's Initials:	Date:		
Initial only after you have	had sufficient time to rea	ad and understand the information.	

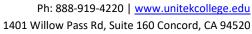
# Salary and Wage Information (includes data for the two calendar years prior to reporting)

Calendar Year	Graduates Available for Employment	Graduates Employed in Field	\$25,001 - \$30,000	\$30,001 - \$35,000	\$35,001 - \$40,000	\$40,001 - \$45,000	\$45,001 - \$50,000
2018	29	13	7	6	3	4	2
2019	19	8	0	1	3	2	0

Calendar Year	Graduates Available for	Graduates Employed in	\$50,001 -	\$55,001 -	\$60,001	\$65,001	No Salary Information
· cui	Employment	Field	\$55,000	\$60,000	\$65,000	\$70,000	Reported
2018	29	13	0	0	0	0	8
2019	19	8	1	0	0	1	0

A list of sources used to substantiate salary disclosures is available from the school. This information can	be
obtained upon request from the Career Services Department or Campus Director.	

Student's Initials:	Date:
Initial only after you have had suffic	cient time to read and understand the information.







# **Cost of Education Program**

Total charges for the program for students completing on-time in 2019: \$16,560.00. Additional charges may be incurred if the program is not completed on-time.

Total charges for the program for students completing on-time in 2018: \$16,140.00. Additional charges may be incurred if the program is not completed on-time.

Student's Initials:	Date:
Initial only after you have had suf	ficient time to read and understand the information.



#### **Federal Student Loan Debt**


Calendar	Most recent three	The average amount	The percentage of	The percentage
Year	year cohort default	of federal student	graduates in	of enrolled
	rate, as reported by	loan debt of	2018/2019 who took	students in
	the United State	2018/2019	out federal student	2018/2019
	Department of	graduates who took	loans to pay for this	receiving
	Education <sup>1</sup>	out federal student	program	federal student
		loans at this		loans to pay for
		institution		this program
2018	10.4%	\$8,794	87%	88%
2019	10%	\$9,284	80%	76%

<sup>&</sup>lt;sup>1</sup>The percentage of students who defaulted on their federal student loans is called the Cohort Default Rate (CDR). It shows the percentage of this school's students who were more than 270 days (9 months) behind on their federal student loans within three years of when the first payment was due. This is the most recent CDR reported by the U.S. Department of Education for the OPEID of this institution.

This fact sheet is filed with the Bureau for Private Postsecondary Education. Regardless of any information you may have relating to completion rates, placement rates, starting salaries, or license exam passage rates, this fact sheet contains the information as calculated pursuant to state law.

Any questions a student may have regarding this fact sheet that have not been satisfactorily answered by the institution may be directed to the Bureau for Private Postsecondary Education at 1747 N. Market Blvd. Ste 225 Sacramento, CA 95834 or P.O. Box 980818, West Sacramento, CA 95798-0818, www.bppe.ca.gov, toll-free phone number (888) 370-7589 or fax (916) 263-1897.

Student Name – Print	_
Student Signature	
School Official	





#### **Definitions:**

- "Number of Students Who Began the Program" means the number of students who began a program who were scheduled to complete the program within 100% of the published program length within the reporting calendar year and excludes all students who cancelled during the cancellation period.
- "Students Available for Graduation" is the number of students who began the program minus the number of students who have died, been incarcerated, or been called to active military duty.
- "Number of On-time Graduates" is the number of students who completed the program within 100% of the published program length within the reporting calendar year.
- "On-time Completion Rate" is the number of on-time graduates divided by the number of students available for graduation.
- "150% Graduates" is the number of students who completed the program within 150% of the program length (includes on-time graduates).
- "150% Completion Rate" is the number of students who completed the program in the reported calendar year within 150% of the published program length, including on-time graduates, divided by the number of students available for graduation.
- "Graduates Available for Employment" means the number of graduates minus the number of graduates unavailable for employment.
- "Graduates Unavailable for Employment" means the graduates who, after graduation, die, become incarcerated, are called to active military duty, are international students that leave the United States or do not have a visa allowing employment in the United States, or are continuing their education in an accredited or bureau-approved postsecondary institution.
- "Graduates Employed in the Field" means graduates who beginning within six months after a student completes the applicable educational program are gainfully employed, whose employment has been reported, and for whom the institution has documented verification of employment. For occupations for which the state requires passing an examination, the six months period begins after the announcement of the examination results for the first examination available after a student completes an applicable educational program.
- "Placement Rate Employed in the Field" is calculated by dividing the number of graduates gainfully employed in the field by the number of graduates available for employment.
- "Number of Graduates Taking Exam" is the number of graduates who took the first available exam in the reported calendar year.
- "First Available Exam Date" is the date for the first available exam after a student completed a program.
- "Passage Rate" is calculated by dividing the number of graduates who passed the exam by the number of graduates who took the reported licensing exam.
- "Number Who Passed First Available Exam" is the number of graduates who took and passed the first available licensing exam after completing the program.
- "Salary" is as reported by graduate or graduate's employer.
- "No Salary Information Reported" is the number of graduates for whom, after making reasonable attempts, the school was not able to obtain salary information.



#### STUDENT'S RIGHT TO CANCEL

- 1. The student has the right to cancel and obtain a refund of charges paid through attendance at the first class session, or the seventh (7th) day after enrollment, whichever is later.
- 2. "Enrollment" as stated in No. 1 above is defined as the execution of an enrollment agreement signed by all required parties.
- 3. To provide all students in the same class with equal time to cancel after beginning the educational program and to comply with the California Bureau for Private Postsecondary Education (BPPE) requirement in No. 1 above, the College extends the cancellation period and requires that students exercise the right to cancel by the seventh (7th) calendar day after their scheduled program start date.
- 4. Students may withdraw from the School at any time after the cancellation period & receive a pro rata refund if they have completed 60 percent or less of the scheduled days in their program's current payment period through the last day of attendance. The refund will be less a registration or administration fee not to exceed \$150.00. If a Student has completed more than 60 percent of the period of attendance for which the Student was charged, the tuition is considered earned & the Student will not receive a refund.
- 5. Cancellation shall occur when the student provides notice of cancellation at the address of their respective campus. This can be communicated by mail, email or hand delivery.
- 6. A cancellation notice, if sent by mail, is effective when deposited in the mail properly addressed with proper postage.
- 7. A cancellation notice need not take any particular form and, however expressed, it is effective if it shows that the student no longer wishes to be bound by the Enrollment Agreement.
- 8. If an enrollment is cancelled, the school will refund any money paid by the student, less a registration/administration fee not to exceed \$150.00, & less deductions for equipment not returned in good condition, within 45 days after the notice of cancellation is received. Textbooks and Chromebooks which have been opened (e.g. shrink wrap removed, or removed from their original packaging) are not returnable and cannot be refunded, regardless of condition.
- 9. Any registration fee is non-refundable if the cancellation request is received more than 3 days after signing the enrollment agreement.
- 10. Upon cancellation, if the student has received Federal Student Financial Aid funds, the student is entitled to a refund of monies not paid from Federal Student Financial Aid program funds.



# School Performance Fact Sheet Calendar Years 2018 & 2019

Educational Program: Dental Assisting Program Length: 10 months

## **On-Time Completion Rates (Graduation Rates)**

Includes data for the two calendar years prior to reporting.

Calendar Year	Number of Students Who Began the Program	Students Available for Graduation	Number of On- Time Graduates	On-Time Completion Rate
2018	23	23	14	61%
2019	25	25	16	64%

Student's Initials:	Date:	
Initial only after you have	had sufficient time to read:	and understand the information

# Students Completing Within 150% of the Published Program Length

Calendar Year	Number of Students Who Began the Program	Students Available for Graduation	150% Graduates	150% Completion Rate	
2018	23	23	16	70%	
2019	25	25	18	72%	

Student's initials:	Date:	<del></del>
Initial only after you have ha	d sufficient time to read a	nd understand the information.

## Job Placement Rates (includes data for the two calendar years prior to reporting)

Calendar Year	Number of Students Who Began the Program	Number of Graduates	Graduates Available for Employment	Graduates Employed in the Field	Placement Rate % Employed in the Field
2018	23	17	17	15	88%
2019	25	18	18	16	89%

The following information is available upon request from the Career Services Department or Campus Director: a list of the employment positions determined to be within this program's field of study, and used to calculate job placement rates.



# Gainfully Employed Categories (includes data for the two calendar years prior to reporting)

## Part-Time vs. Full-Time Employment

Calendar	Graduates Employed in the	Graduates Employed in the Field	Total Graduates	
Year	Field 20-29 Hours Per Week	at Least 30 Hours Per Week	Employed in the Field	
2018	0	15	15	
2019	0	16	16	

# **Single Position vs. Concurrent Aggregated Position**

Calendar Year	Graduates Employed in the Field in a Single Position	Graduates Employed in the Field in Concurrent Aggregated Positions	Total Graduates Employed in the Field
2018	15	0	15
2019	16	0	16

# **Self-Employed / Freelance Position**

Calendar	Graduates Employed who are Self Employed	Total Graduates Employed in the		
Year	or Working Freelance	Field		
2018	0	15		
2019	0	16		

# **Institution Employment**

Calendar Year	Graduates Employed in the Field who are Employed by the Institution, an Employer Owned by the Institution, or an Employer who Shares Ownership with the Institution	Total Graduates Employed in the Field
2018	0	15
2019	0	16

Student's initials:	Date:	

Initial only after you have had sufficient time to read and understand the information



# License Examination Pass Rates (includes data for the two calendar year prior to reporting)

Calendar Year	Number of Graduates in Calendar Year	Number of Graduates Taking Exam	Number Who Passed First Available Exam	Number Who Failed First Available Exam	Pass Rate
2018	**	**	**	**	**
2019	**	**	**	**	**

	Caicilaai i ca			anabic Ena	/ tva	ADIC EXGIII	
2018	**	**		**		**	**
2019	**	**		**		**	**
tudent's In	ram does not lead	Date: _				nformation	<b>1.</b>
Calendar Year	Wage Informates Available for Employment	Graduates Employed in Field	\$20,001 - \$25,000	\$25,001	\$30,001 - \$35,000	\$35,001 - \$40,000	No Salary Information Reported
2018	17	15	2	5	7	1	0
2019	18	16	1	4	7	4	0
iitial only a	ifter you have ha					nformation	ı <b>.</b>
		Cost o	of Educat	ion Progr	<u>am</u>		
_	es for the progran if the program is			on-time in	2019: \$15	,980.00. A	dditional charge
otal charge	s for the progran	n for students c	ompleting	on-time in	2018: \$15	,880.00. A	dditional charge
e incurred i	if the program is	not completed	on-time.				
Student's In	itials:	Date: _					
	Stan vou boug ba	d sufficient tim	o to road :	and unders	tand the i	nformation	•



#### **Federal Student Loan Debt**

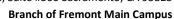
Calendar	Most recent three	The average amount	The percentage of	The percentage of
Year	year cohort default	of federal student loan	graduates in	enrolled students in
	rate, as reported by	debt of 2018/2019	2018/2019 who took	2018/2019 receiving
	the United State	graduates who took	out federal student	federal student
	Department of	out federal student	loans to pay for this	loans to pay for this
	Education <sup>1</sup>	loans at this institution	program	program
2018	10.4%	\$8,245	82%	83%
2019	10%	\$8,187	100%	100%

<sup>&</sup>lt;sup>1</sup>The percentage of students who defaulted on their federal student loans is called the Cohort Default Rate (CDR). It shows the percentage of this school's students who were more than 270 days (9 months) behind on their federal student loans within three years of when the first payment was due. This is the most recent CDR reported by the U.S. Department of Education for the OPEID of this institution

This fact sheet is filed with the Bureau for Private Postsecondary Education. Regardless of any information you may have relating to completion rates, placement rates, starting salaries, or license exam passage rates, this fact sheet contains the information as calculated pursuant to state law.

Any questions a student may have regarding this fact sheet that have not been satisfactorily answered by the institution may be directed to the Bureau for Private Postsecondary Education at 1747 N. Market Blvd. Ste 225 Sacramento, CA 95834 or P.O. Box 980818, West Sacramento, CA 95798-0818, www.bppe.ca.gov, toll-free phone number (888) 370-7589 or fax (916) 263-1897.

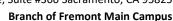
Student Name – Print		
Student Signature	Date	
School Official	 Date	





#### **Definitions:**

- "Number of Students Who Began the Program" means the number of students who began a program who were scheduled to complete the program within 100% of the published program length within the reporting calendar year and excludes all students who cancelled during the cancellation period.
- "Students Available for Graduation" is the number of students who began the program minus the number of students who have died, been incarcerated, or been called to active military duty.
- "Number of On-time Graduates" is the number of students who completed the program within 100% of the published program length within the reporting calendar year.
- "On-time Completion Rate" is the number of on-time graduates divided by the number of students available for graduation.
- "150% Graduates" is the number of students who completed the program within 150% of the program length (includes on-time graduates).
- "150% Completion Rate" is the number of students who completed the program in the reported calendar year within 150% of the published program length, including on-time graduates, divided by the number of students available for graduation.
- "Graduates Available for Employment" means the number of graduates minus the number of graduates unavailable for employment.
- "Graduates Unavailable for Employment" means the graduates who, after graduation, die, become
  incarcerated, are called to active military duty, are international students that leave the United States or
  do not have a visa allowing employment in the United States, or are continuing their education in an
  accredited or bureau-approved postsecondary institution.
- "Graduates Employed in the Field" means graduates who beginning within six months after a student
  completes the applicable educational program are gainfully employed, whose employment has been
  reported, and for whom the institution has documented verification of employment. For occupations for
  which the state requires passing an examination, the six months period begins after the announcement of
  the examination results for the first examination available after a student completes an applicable
  educational program.
- "Placement Rate Employed in the Field" is calculated by dividing the number of graduates gainfully employed in the field by the number of graduates available for employment.
- "Number of Graduates Taking Exam" is the number of graduates who took the first available exam in the reported calendar year.
- "First Available Exam Date" is the date for the first available exam after a student completed a program.
- "Passage Rate" is calculated by dividing the number of graduates who passed the exam by the number of graduates who took the reported licensing exam.
- "Number Who Passed First Available Exam" is the number of graduates who took and passed the first available licensing exam after completing the program.
- "Salary" is as reported by graduate or graduate's employer.
- "No Salary Information Reported" is the number of graduates for whom, after making reasonable attempts, the school was not able to obtain salary information.





#### STUDENT'S RIGHT TO CANCEL

- 1. The student has the right to cancel and obtain a refund of charges paid through attendance at the first class session, or the seventh (7th) day after enrollment, whichever is later.
- 2. "Enrollment" as stated in No. 1 above is defined as the execution of an enrollment agreement signed by all required parties.
- 3. To provide all students in the same class with equal time to cancel after beginning the educational program and to comply with the California Bureau for Private Postsecondary Education (BPPE) requirement in No. 1 above, the College extends the cancellation period and requires that students exercise the right to cancel by the seventh (7th) calendar day after their scheduled program start date.
- 4. Students may withdraw from the School at any time after the cancellation period & receive a pro rata refund if they have completed 60 percent or less of the scheduled days in their program's current payment period through the last day of attendance. The refund will be less a registration or administration fee not to exceed \$150.00. If a Student has completed more than 60 percent of the period of attendance for which the Student was charged, the tuition is considered earned & the Student will not receive a refund.
- 5. Cancellation shall occur when the student provides notice of cancellation at the address of their respective campus. This can be communicated by mail, email or hand delivery.
- 6. A cancellation notice, if sent by mail, is effective when deposited in the mail properly addressed with proper postage.
- 7. A cancellation notice need not take any particular form and, however expressed, it is effective if it shows that the student no longer wishes to be bound by the Enrollment Agreement.
- 8. If an enrollment is cancelled, the school will refund any money paid by the student, less a registration/administration fee not to exceed \$150.00, & less deductions for equipment not returned in good condition, within 45 days after the notice of cancellation is received. Textbooks and Chromebooks which have been opened (e.g. shrink wrap removed, or removed from their original packaging) are not returnable and cannot be refunded, regardless of condition.
- 9. Any registration fee is non-refundable if the cancellation request is received more than 3 days after signing the enrollment agreement.
- 10. Upon cancellation, if the student has received Federal Student Financial Aid funds, the student is entitled to a refund of monies not paid from Federal Student Financial Aid program funds.



# School Performance Fact Sheet Calendar Years 2018 & 2019

**Educational Program:** Information Technology **Program Length:** 9 months

## **On-Time Completion Rates (Graduation Rates)**

Includes data for the two calendar years prior to reporting.

Calendar Year	Number of Students Who Began the Program	Students Available for Graduation	Number of On- Time Graduates	On-Time Completion Rate
2018	25	24	12	50%
2019	11	11	2	18%

Student's Initials:	Date:
Initial only after you have had suffi	cient time to read and understand the information.

#### Students Completing Within 150% of the Published Program Length

Calendar	Number of Students	Students Available	150% Graduates	150% Completion
Year	Who Began the Program	for Graduation		Rate
2018	25	24	12	50%
2019	11	11	3	27%

Student's Initials:	Date:	
Initial only after you have h	and sufficient time to read a	nd understand the information

# Job Placement Rates (includes data for the two calendar years prior to reporting)

Calendar Year	Number of Students Who Began the Program	Number of Graduates	Graduates Available for Employment	Graduates Employed in the Field	Placement Rate % Employed in the Field
2018	25	13	13	11	85%
2019	11	3	3	1	33%

The following information is available upon request from the Career Services Department or Campus Director: a list of the employment positions determined to be within this program's field of study, and used to calculate job placement rates.



# Gainfully Employed Categories (includes data for the two calendar years prior to reporting)

# Part-Time vs. Full-Time Employment

Calendar	Graduates Employed in the	Graduates Employed in the Field	Total Graduates
Year	Field 20-29 Hours Per Week	at Least 30 Hours Per Week	Employed in the Field
2018	0	11	11
2019	1	0	1

# **Single Position vs. Concurrent Aggregated Position**

Calendar Year	Graduates Employed in the Field in a Single Position	Graduates Employed in the Field in Concurrent Aggregated Positions	Total Graduates Employed in the Field
2018	11	0	11
2019	1	0	1

# **Self-Employed / Freelance Position**

Calendar	Graduates Employed who are Self Employed	Total Graduates Employed in the
Year	or Working Freelance	Field
2018	0	11
2019	0	1

# **Institution Employment**

Calendar Year	Graduates Employed in the Field who are Employed by the Institution, an Employer Owned by the Institution, or an Employer who Shares Ownership with the Institution	Total Graduates Employed in the Field
2018	0	11
2019	0	1

Student's Initials:	Date:	

Initial only after you have had sufficient time to read and understand the information



# <u>License Examination Pass Rates (includes data for the two calendar year prior to reporting)</u>

Calendar Year	Number of Graduates in Calendar Year	Number of Graduates Taking Exam	Number Who Passed First Available Exam	Number Who Failed First Available Exam	Pass Rate
2018	**	**	**	**	**
2019	**	**	**	**	**

,	**This progr	am does not lead	d to employmer	it requiring	licensure.				
:	Student's In	itials:	Date:						
ı	nitial only a	fter you have ha	nd sufficient tim	e to read a	and unders	tand the ii	nformation	l <b>.</b>	
	_	-							
c.	olomy and W	Naga Informa	tion lingludge	data for	the two	calondar	voare pri	ar ta ranartin	~ l
<u>30</u>	alary allu v	Nage Informat	<u>lion (iiiciuues</u>	<u>uutu joi</u>	the two t	<u>.aienaar</u>	yeurs prid	or to reporting	<u>47</u>
	Calendar	Graduates	Graduates	\$20,001	\$25,001	\$30,001	\$35,001	No Salary	
	Year	Available for Employment	Employed in Field	- \$25,000	- \$30,000	- \$35,000	- \$40,000	Information Reported	
	2018	13	11	3	5	1	1	1	
	2019	3	1	0	1	0	0	0	
,	A list of sour	ces used to subs	tantiate salary c	lisclosures	is available	from the	school. This	s information ca	n be
(	obtained up	on request from	the Career Serv	ices Depar	tment or C	ampus Dire	ector.		
:	Student's In	itials:	Date:						
ı	nitial only a	fter you have ha	nd sufficient tim	e to read a	and unders	tand the i	nformation	ı <b>.</b>	
				6-1	_				
			<u>Cost c</u>	t Educati	on Progr	<u>am</u>			
-	Total charge	s for the progran	n for students co	ompleting	on-time in	2019: \$16	,560.00. A	dditional charge	s may
	oe incurred i	if the program is	not completed	on-time.					
-	Total charge	s for the progran	n for students co	nmnleting	on-time in	2018· ¢16	140.00 Δ	dditional charge	s may
	_	if the program is			on time in	2010. 910	,140.00. A	dartional charge	.s iliay
		. 3	·						
:	Student's In	itials:	Date: _						
ı	nitial only a	fter you have ha	nd sufficient tim	e to read a	and unders	tand the ii	nformation	ı <b>.</b>	



#### **Federal Student Loan Debt**

Calendar	Most recent three	The average amount	The percentage of	The percentage of
Year	year cohort default	of federal student loan	graduates in	enrolled students in
	rate, as reported by	debt of 2018/2019	2018/2019 who took	2018/2019 receiving
	the United State	graduates who took	out federal student	federal student
	Department of	out federal student	loans to pay for this	loans to pay for this
	Education <sup>1</sup>	loans at this institution	program	program
2018	10.4%	\$9,348	100%	92%
2019	10%	\$9,981	67%	64%

<sup>&</sup>lt;sup>1</sup>The percentage of students who defaulted on their federal student loans is called the Cohort Default Rate (CDR). It shows the percentage of this school's students who were more than 270 days (9 months) behind on their federal student loans within three years of when the first payment was due. This is the most recent CDR reported by the U.S. Department of Education for the OPEID of this institution.

This fact sheet is filed with the Bureau for Private Postsecondary Education. Regardless of any information you may have relating to completion rates, placement rates, starting salaries, or license exam passage rates, this fact sheet contains the information as calculated pursuant to state law.

Any questions a student may have regarding this fact sheet that have not been satisfactorily answered by the institution may be directed to the Bureau for Private Postsecondary Education at 1747 N. Market Blvd. Ste 225 Sacramento, CA 95834 or P.O. Box 980818, West Sacramento, CA 95798-0818, www.bppe.ca.gov, toll-free phone number (888) 370-7589 or fax (916) 263-1897.


Student Name – Print	-	
Student Signature	Date	
School Official	 Date	





#### **Definitions:**

- "Number of Students Who Began the Program" means the number of students who began a program who were scheduled to complete the program within 100% of the published program length within the reporting calendar year and excludes all students who cancelled during the cancellation period.
- "Students Available for Graduation" is the number of students who began the program minus the number of students who have died, been incarcerated, or been called to active military duty.
- "Number of On-time Graduates" is the number of students who completed the program within 100% of the published program length within the reporting calendar year.
- "On-time Completion Rate" is the number of on-time graduates divided by the number of students available for graduation.
- "150% Graduates" is the number of students who completed the program within 150% of the program length (includes on-time graduates).
- "150% Completion Rate" is the number of students who completed the program in the reported calendar year within 150% of the published program length, including on-time graduates, divided by the number of students available for graduation.
- "Graduates Available for Employment" means the number of graduates minus the number of graduates unavailable for employment.
- "Graduates Unavailable for Employment" means the graduates who, after graduation, die, become
  incarcerated, are called to active military duty, are international students that leave the United States or
  do not have a visa allowing employment in the United States, or are continuing their education in an
  accredited or bureau-approved postsecondary institution.
- "Graduates Employed in the Field" means graduates who beginning within six months after a student
  completes the applicable educational program are gainfully employed, whose employment has been
  reported, and for whom the institution has documented verification of employment. For occupations for
  which the state requires passing an examination, the six months period begins after the announcement of
  the examination results for the first examination available after a student completes an applicable
  educational program.
- "Placement Rate Employed in the Field" is calculated by dividing the number of graduates gainfully employed in the field by the number of graduates available for employment.
- "Number of Graduates Taking Exam" is the number of graduates who took the first available exam in the reported calendar year.
- "First Available Exam Date" is the date for the first available exam after a student completed a program.
- "Passage Rate" is calculated by dividing the number of graduates who passed the exam by the number of graduates who took the reported licensing exam.
- "Number Who Passed First Available Exam" is the number of graduates who took and passed the first available licensing exam after completing the program.
- "Salary" is as reported by graduate or graduate's employer.
- "No Salary Information Reported" is the number of graduates for whom, after making reasonable attempts, the school was not able to obtain salary information.





#### STUDENT'S RIGHT TO CANCEL

- 1. The student has the right to cancel and obtain a refund of charges paid through attendance at the first class session, or the seventh (7th) day after enrollment, whichever is later.
- 2. "Enrollment" as stated in No. 1 above is defined as the execution of an enrollment agreement signed by all required parties.
- 3. To provide all students in the same class with equal time to cancel after beginning the educational program and to comply with the California Bureau for Private Postsecondary Education (BPPE) requirement in No. 1 above, the College extends the cancellation period and requires that students exercise the right to cancel by the seventh (7th) calendar day after their scheduled program start date.
- 4. Students may withdraw from the School at any time after the cancellation period & receive a pro rata refund if they have completed 60 percent or less of the scheduled days in their program's current payment period through the last day of attendance. The refund will be less a registration or administration fee not to exceed \$150.00. If a Student has completed more than 60 percent of the period of attendance for which the Student was charged, the tuition is considered earned & the Student will not receive a refund.
- 5. Cancellation shall occur when the student provides notice of cancellation at the address of their respective campus. This can be communicated by mail, email or hand delivery.
- 6. A cancellation notice, if sent by mail, is effective when deposited in the mail properly addressed with proper postage.
- 7. A cancellation notice need not take any particular form and, however expressed, it is effective if it shows that the student no longer wishes to be bound by the Enrollment Agreement.
- 8. If an enrollment is cancelled, the school will refund any money paid by the student, less a registration/administration fee not to exceed \$150.00, & less deductions for equipment not returned in good condition, within 45 days after the notice of cancellation is received. Textbooks and Chromebooks which have been opened (e.g. shrink wrap removed, or removed from their original packaging) are not returnable and cannot be refunded, regardless of condition.
- 9. Any registration fee is non-refundable if the cancellation request is received more than 3 days after signing the enrollment agreement.
- 10. Upon cancellation, if the student has received Federal Student Financial Aid funds, the student is entitled to a refund of monies not paid from Federal Student Financial Aid program funds.



# School Performance Fact Sheet Calendar Years 2018 & 2019

**Educational Program:** Medical Assisting **Program Length:** 9 months

## **On-Time Completion Rates (Graduation Rates)**

Includes data for the two calendar years prior to reporting.

Calendar Year	Number of Students Who Began the Program	Students Available for Graduation	Number of On- Time Graduates	On-Time Completion Rate
2018	86	86	56	65%
2019	164	164	113	69%

Student's Initials:	Date:	
Initial only after you have	had sufficient time to read and	understand the information

#### Students Completing Within 150% of the Published Program Length

Calendar	Number of Students	Students Available	150% Graduates	150% Completion
Year	Who Began the Program	for Graduation		Rate
2018	86	86	61	71%
2019	164	164	123	75%

Student's Initials:	Date:	
Initial only after you have	ve had sufficient time to read	and understand the information

# Job Placement Rates (includes data for the two calendar years prior to reporting)

Calendar Year	Number of Students Who Began the Program	Number of Graduates	Graduates Available for Employment	Graduates Employed in the Field	Placement Rate % Employed in the Field
2018	86	63	61	45	74%
2019	164	124	122	79	65%

The following information is available upon request from the Career Services Department or Campus Director: a list of the employment positions determined to be within this program's field of study, and used to calculate job placement rates.



# Gainfully Employed Categories (includes data for the two calendar years prior to reporting)

### Part-Time vs. Full-Time Employment

Calendar	<b>Graduates Employed in the</b>	Graduates Employed in the Field	Total Graduates
Year	Field 20-29 Hours Per Week	at Least 30 Hours Per Week	Employed in the Field
2018	6	43	49
2019	10	69	79

# **Single Position vs. Concurrent Aggregated Position**

Calendar Year	Graduates Employed in the Field in a Single Position	Graduates Employed in the Field in Concurrent Aggregated Positions	Total Graduates Employed in the Field
2018	49	0	49
2019	79	0	79

# **Self-Employed / Freelance Position**

Calendar	Graduates Employed who are Self Employed	Total Graduates Employed in the
Year	or Working Freelance	Field
2018	0	49
2019	0	79

# **Institution Employment**

Calendar Year	Graduates Employed in the Field who are Employed by the Institution, an Employer Owned by the Institution, or an Employer who Shares Ownership with the Institution	Total Graduates Employed in the Field
2018	0	49
2019	0	79

Student's Initials:	Date:	

Initial only after you have had sufficient time to read and understand the information



Ctudont's Initials.

# License Examination Pass Rates (includes data for the two calendar year prior to reporting)

Calendar Year	Number of Graduates in Calendar Year	Number of Graduates Taking Exam	Number Who Passed First Available Exam	Number Who Failed First Available Exam	Pass Rate
2018	**	**	**	**	**
2019	**	**	**	**	**

<sup>\*\*</sup>This program does not lead to employment requiring licensure.

Student's Initials:	Date:	
Initial only after you have	ve had sufficient time to read	d and understand the information.

# Salary and Wage Information (includes data for the two calendar years prior to reporting)

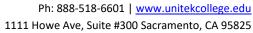
Calendar Year	Graduates Available for Employment	Graduates Employed in Field	\$20,001 - \$25,000	\$25,001 - \$30,000	\$30,001 - \$35,000	\$35,001 - \$40,000	\$40,001 - \$45,000
2018	61	45	9	29	4	2	0
2019	122	79	10	30	22	3	1

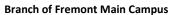
Calendar Year	Graduates Available for Employment	Graduates Employed in Field	\$45,001 - \$50,000	\$50,001 - \$55,000	\$55,001 - \$60,000	\$60,001 - \$65,000	No Salary Information Reported
2018	61	45	0	0	0	0	1
2019	122	79	1	0	1	0	1

A list of sources used to substantiate salary disclosures is available from the school. This information can be obtained upon request from the Career Services Department or Campus Director.

Student's initials:	Date:	<del></del>
Initial only after you have	had sufficient time to rea	d and understand the information.

D-1--







# **Cost of Education Program**

Total charges for the program for students completing on-time in 2019: \$12,870.00. Additional charges may be incurred if the program is not completed on-time.

Total charges for the prog be incurred if the program	•	•	\$12,645.00.	Additional charges ma
Student's Initials:	Date:			
Initial only after you have	had sufficient time to	read and understand	the informati	on.



#### **Federal Student Loan Debt**

Calendar Year	Most recent three year cohort default rate, as reported by the United State Department of Education <sup>1</sup>	The average amount of federal student loan debt of 2018/2019 graduates who took out federal student loans at this institution	The percentage of graduates in 2018/2019 who took out federal student loans to pay for this program	The percentage of enrolled students in 2018/2019 receiving federal student loans to pay for this program
2018	10.4%	\$8,586	92%	92%
2019	10%	\$7,031	90%	87%

<sup>&</sup>lt;sup>1</sup>The percentage of students who defaulted on their federal student loans is called the Cohort Default Rate (CDR). It shows the percentage of this school's students who were more than 270 days (9 months) behind on their federal student loans within three years of when the first payment was due. This is the most recent CDR reported by the U.S. Department of Education for the OPEID of this institution.

This fact sheet is filed with the Bureau for Private Postsecondary Education. Regardless of any information you may have relating to completion rates, placement rates, starting salaries, or license exam passage rates, this fact sheet contains the information as calculated pursuant to state law.

Any questions a student may have regarding this fact sheet that have not been satisfactorily answered by the institution may be directed to the Bureau for Private Postsecondary Education at 1747 N. Market Blvd. Ste 225 Sacramento, CA 95834 or P.O. Box 980818, West Sacramento, CA 95798-0818, www.bppe.ca.gov, toll-free phone number (888) 370-7589 or fax (916) 263-1897.

Student Name – Print	_	
Student Signature	Date	
School Official	 Date	





#### **Definitions:**

- "Number of Students Who Began the Program" means the number of students who began a program who were scheduled to complete the program within 100% of the published program length within the reporting calendar year and excludes all students who cancelled during the cancellation period.
- "Students Available for Graduation" is the number of students who began the program minus the number of students who have died, been incarcerated, or been called to active military duty.
- "Number of On-time Graduates" is the number of students who completed the program within 100% of the published program length within the reporting calendar year.
- "On-time Completion Rate" is the number of on-time graduates divided by the number of students available for graduation.
- "150% Graduates" is the number of students who completed the program within 150% of the program length (includes on-time graduates).
- "150% Completion Rate" is the number of students who completed the program in the reported calendar year within 150% of the published program length, including on-time graduates, divided by the number of students available for graduation.
- "Graduates Available for Employment" means the number of graduates minus the number of graduates unavailable for employment.
- "Graduates Unavailable for Employment" means the graduates who, after graduation, die, become
  incarcerated, are called to active military duty, are international students that leave the United States or
  do not have a visa allowing employment in the United States, or are continuing their education in an
  accredited or bureau-approved postsecondary institution.
- "Graduates Employed in the Field" means graduates who beginning within six months after a student
  completes the applicable educational program are gainfully employed, whose employment has been
  reported, and for whom the institution has documented verification of employment. For occupations for
  which the state requires passing an examination, the six months period begins after the announcement of
  the examination results for the first examination available after a student completes an applicable
  educational program.
- "Placement Rate Employed in the Field" is calculated by dividing the number of graduates gainfully employed in the field by the number of graduates available for employment.
- "Number of Graduates Taking Exam" is the number of graduates who took the first available exam in the reported calendar year.
- "First Available Exam Date" is the date for the first available exam after a student completed a program.
- "Passage Rate" is calculated by dividing the number of graduates who passed the exam by the number of graduates who took the reported licensing exam.
- "Number Who Passed First Available Exam" is the number of graduates who took and passed the first available licensing exam after completing the program.
- "Salary" is as reported by graduate or graduate's employer.
- "No Salary Information Reported" is the number of graduates for whom, after making reasonable attempts, the school was not able to obtain salary information.



#### STUDENT'S RIGHT TO CANCEL

- 1. The student has the right to cancel and obtain a refund of charges paid through attendance at the first class session, or the seventh (7th) day after enrollment, whichever is later.
- 2. "Enrollment" as stated in No. 1 above is defined as the execution of an enrollment agreement signed by all required parties.
- 3. To provide all students in the same class with equal time to cancel after beginning the educational program and to comply with the California Bureau for Private Postsecondary Education (BPPE) requirement in No. 1 above, the College extends the cancellation period and requires that students exercise the right to cancel by the seventh (7th) calendar day after their scheduled program start date.
- 4. Students may withdraw from the School at any time after the cancellation period & receive a pro rata refund if they have completed 60 percent or less of the scheduled days in their program's current payment period through the last day of attendance. The refund will be less a registration or administration fee not to exceed \$150.00. If a Student has completed more than 60 percent of the period of attendance for which the Student was charged, the tuition is considered earned & the Student will not receive a refund.
- 5. Cancellation shall occur when the student provides notice of cancellation at the address of their respective campus. This can be communicated by mail, email or hand delivery.
- 6. A cancellation notice, if sent by mail, is effective when deposited in the mail properly addressed with proper postage.
- 7. A cancellation notice need not take any particular form and, however expressed, it is effective if it shows that the student no longer wishes to be bound by the Enrollment Agreement.
- 8. If an enrollment is cancelled, the school will refund any money paid by the student, less a registration/administration fee not to exceed \$150.00, & less deductions for equipment not returned in good condition, within 45 days after the notice of cancellation is received. Textbooks and Chromebooks which have been opened (e.g. shrink wrap removed, or removed from their original packaging) are not returnable and cannot be refunded, regardless of condition.
- 9. Any registration fee is non-refundable if the cancellation request is received more than 3 days after signing the enrollment agreement.
- 10. Upon cancellation, if the student has received Federal Student Financial Aid funds, the student is entitled to a refund of monies not paid from Federal Student Financial Aid program funds.



# School Performance Fact Sheet Calendar Years 2018 & 2019

**Educational Program:** Medical Office Administration **Program Length:** 9 months

## **On-Time Completion Rates (Graduation Rates)**

Includes data for the two calendar years prior to reporting.

Calendar Year	Number of Students Who Began the Program	Students Available for Graduation	Number of On- Time Graduates	On-Time Completion Rate
2018	7	7	3	43%
2019	11	11	7	64%

Student's Initials:	Date: _	<del></del>
Initial only after y	ou have had sufficient tim	e to read and understand the information.

#### Students Completing Within 150% of the Published Program Length

Calendar	Number of Students	Students Available	150% Graduates	150% Completion
Year	Who Began the Program	for Graduation		Rate
2018	7	7	5	71%
2019	11	11	8	73%

Student's Initials:	Date:	
Initial only after ye	ou have had sufficient time to read and understand	the information.

# Job Placement Rates (includes data for the two calendar years prior to reporting)

Calendar Year	Number of Students Who Began the Program	Number of Graduates	Graduates Available for Employment	Graduates Employed in the Field	Placement Rate % Employed in the Field
2018	7	5	5	2	40%
2019	11	8	7	5	71%

The following information is available upon request from the Career Services Department or Campus Director: a list of the employment positions determined to be within this program's field of study, and used to calculate job placement rates.



# Gainfully Employed Categories (includes data for the two calendar years prior to reporting)

### Part-Time vs. Full-Time Employment

Calendar Year	Graduate Employed in the Field 20-29 Hours Per Week	Graduates Employed in the Field at Least 30 Hours Per Week	Total Graduates Employed in the Field
2018	0	2	2
2019	0	5	5

# **Single Position vs. Concurrent Aggregated Position**

Calendar Year	Graduates Employed in the Field in a Single Position	Graduates Employed in the Field in Concurrent Aggregated Positions	Total Graduates Employed in the Field
2018	2	0	2
2019	5	0	5

# **Self-Employed / Freelance Position**

Calendar	Graduates Employed who are Self Employed	Total Graduates Employed in the
Year	or Working Freelance	Field
2018	0	2
2019	0	5

# **Institution Employment**

Calendar	Graduates Employed in the Field who are Employed by the	<b>Total Graduates</b>
Year	Institution, an Employer Owned by the Institution, or an Employer who Shares Ownership with the Institution	Employed in the Field
2018	0	2
2019	0	5

Initial only after you have had sufficient time to read and understand the information



# <u>License Examination Pass Rates (includes data for the two calendar year prior to reporting)</u>

Calendar Year	Number of Graduates in Calendar Year	Number of Graduates Taking Exam	Number Who Passed First Available Exam	Number Who Failed First Available Exam	Pass Rate
2018	**	**	**	**	**
2019	**	**	**	**	**

2018	**	**		**		**	**
2019	**	**		**		**	**
*This progr	ram does not lead	d to employmer	it requiring	g licensure.			
tudent's In	itials:	Date: _					
nitial only a	after you have ha	nd sufficient tim	e to read a	and unders	tand the i	nformation	١.
•	•						
larv and \	Wage Informat	tion <i>(includes</i>	data for	the two	calendar	vears prid	or to reportin
Calendar	Graduates	Graduates	\$20,001	\$25,001	\$35,001	\$40,001	No Salary
Year	Available for	Employed in	- 625 000	- 620.000	- 640.000	- 645.000	Information
2040	Employment	Field	\$25,000			\$45,000	Reported
2018	5 7	<u>2</u> 5	3	0	0	0	0
2019	rces used to subs	_		_		_	_
tudent's In	itials:	Date: _					
nitial only a	after you have ha	nd sufficient tim	e to read a	and unders	tand the i	nformation	1.
		Cost	f Educati	ion Progr	2 m		
		Cost C	or Euucat	ion Progr	<u>aiii</u>		
_	es for the progran		-	on-time in	2019: \$12	,225.00. A	dditional charge
e incurred	if the program is	not completed	on-time.				
otal charge	es for the progran	n for students co	ompleting	on-time in	2018: \$12	,000.00. A	dditional charge
_	if the program is		-		·	,	Ü
tudent's In							
	itials:	Date:					



#### **Federal Student Loan Debt**

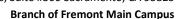
Calendar	Most recent three	The average amount	The percentage of	The percentage of
Year	year cohort default	of federal student loan	graduates in	enrolled students in
	rate, as reported by	debt of 2018/2019	2018/2019 who took	2018/2019 receiving
	the United State	graduates who took	out federal student	federal student
	Department of	out federal student	loans to pay for this	loans to pay for this
	Education <sup>1</sup>	loans at this institution	program	program
2018	10.4%	\$8,979	100%	86%
2019	10%	\$6,187	86%	73%

<sup>1</sup>The percentage of students who defaulted on their federal student loans is called the Cohort Default Rate (CDR). It shows the percentage of this school's students who were more than 270 days (9 months) behind on their federal student loans within three years of when the first payment was due. This is the most recent CDR reported by the U.S. Department of Education for the OPEID of this institution.

This fact sheet is filed with the Bureau for Private Postsecondary Education. Regardless of any information you may have relating to completion rates, placement rates, starting salaries, or license exam passage rates, this fact sheet contains the information as calculated pursuant to state law.

Any questions a student may have regarding this fact sheet that have not been satisfactorily answered by the institution may be directed to the Bureau for Private Postsecondary Education at 1747 N. Market Blvd. Ste 225 Sacramento, CA 95834 or P.O. Box 980818, West Sacramento, CA 95798-0818, www.bppe.ca.gov, toll-free phone number (888) 370-7589 or fax (916) 263-1897.

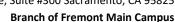
Student Name – Print		
Student Signature	Date	
School Official	 Date	





#### **Definitions:**

- "Number of Students Who Began the Program" means the number of students who began a program who were scheduled to complete the program within 100% of the published program length within the reporting calendar year and excludes all students who cancelled during the cancellation period.
- "Students Available for Graduation" is the number of students who began the program minus the number of students who have died, been incarcerated, or been called to active military duty.
- "Number of On-time Graduates" is the number of students who completed the program within 100% of the published program length within the reporting calendar year.
- "On-time Completion Rate" is the number of on-time graduates divided by the number of students available for graduation.
- "150% Graduates" is the number of students who completed the program within 150% of the program length (includes on-time graduates).
- "150% Completion Rate" is the number of students who completed the program in the reported calendar year within 150% of the published program length, including on-time graduates, divided by the number of students available for graduation.
- "Graduates Available for Employment" means the number of graduates minus the number of graduates unavailable for employment.
- "Graduates Unavailable for Employment" means the graduates who, after graduation, die, become
  incarcerated, are called to active military duty, are international students that leave the United States or
  do not have a visa allowing employment in the United States, or are continuing their education in an
  accredited or bureau-approved postsecondary institution.
- "Graduates Employed in the Field" means graduates who beginning within six months after a student
  completes the applicable educational program are gainfully employed, whose employment has been
  reported, and for whom the institution has documented verification of employment. For occupations for
  which the state requires passing an examination, the six months period begins after the announcement of
  the examination results for the first examination available after a student completes an applicable
  educational program.
- "Placement Rate Employed in the Field" is calculated by dividing the number of graduates gainfully employed in the field by the number of graduates available for employment.
- "Number of Graduates Taking Exam" is the number of graduates who took the first available exam in the reported calendar year.
- "First Available Exam Date" is the date for the first available exam after a student completed a program.
- "Passage Rate" is calculated by dividing the number of graduates who passed the exam by the number of graduates who took the reported licensing exam.
- "Number Who Passed First Available Exam" is the number of graduates who took and passed the first available licensing exam after completing the program.
- "Salary" is as reported by graduate or graduate's employer.
- "No Salary Information Reported" is the number of graduates for whom, after making reasonable attempts, the school was not able to obtain salary information.





#### STUDENT'S RIGHT TO CANCEL

- 1. The student has the right to cancel and obtain a refund of charges paid through attendance at the first class session, or the seventh (7th) day after enrollment, whichever is later.
- 2. "Enrollment" as stated in No. 1 above is defined as the execution of an enrollment agreement signed by all required parties.
- 3. To provide all students in the same class with equal time to cancel after beginning the educational program and to comply with the California Bureau for Private Postsecondary Education (BPPE) requirement in No. 1 above, the College extends the cancellation period and requires that students exercise the right to cancel by the seventh (7th) calendar day after their scheduled program start date.
- 4. Students may withdraw from the School at any time after the cancellation period & receive a pro rata refund if they have completed 60 percent or less of the scheduled days in their program's current payment period through the last day of attendance. The refund will be less a registration or administration fee not to exceed \$150.00. If a Student has completed more than 60 percent of the period of attendance for which the Student was charged, the tuition is considered earned & the Student will not receive a refund.
- 5. Cancellation shall occur when the student provides notice of cancellation at the address of their respective campus. This can be communicated by mail, email or hand delivery.
- 6. A cancellation notice, if sent by mail, is effective when deposited in the mail properly addressed with proper postage.
- 7. A cancellation notice need not take any particular form and, however expressed, it is effective if it shows that the student no longer wishes to be bound by the Enrollment Agreement.
- 8. If an enrollment is cancelled, the school will refund any money paid by the student, less a registration/administration fee not to exceed \$150.00, & less deductions for equipment not returned in good condition, within 45 days after the notice of cancellation is received. Textbooks and Chromebooks which have been opened (e.g. shrink wrap removed, or removed from their original packaging) are not returnable and cannot be refunded, regardless of condition.
- 9. Any registration fee is non-refundable if the cancellation request is received more than 3 days after signing the enrollment agreement.
- 10. Upon cancellation, if the student has received Federal Student Financial Aid funds, the student is entitled to a refund of monies not paid from Federal Student Financial Aid program funds.



# School Performance Fact Sheet Calendar Years 2018 & 2019

**Educational Program:** Vocational Nursing **Program Lengths:** 1620 Hours

### **On-Time Completion Rates (Graduation Rates)**

Includes data for the two calendar years prior to reporting.

Calendar Year	Number of Students Who Began the Program	Students Available for Graduation	Number of On- Time Graduates	On-Time Completion Rate
2018	182	182	64	35%
2019	182	182	60	33%

Student's Initials:	Date:
Initial only after y	u have had sufficient time to read and understand the information.

#### Students Completing Within 150% of the Published Program Length

Calendar	Number of Students	Students Available	150% Graduates	150% Completion
Year	Who Began the Program	for Graduation		Rate
2018	182	182	87	48%
2019	182	182	89	49%

Student's Initials:	Date:	
Initial only after you	have had sufficient time to read a	nd understand the information.

# Job Placement Rates (includes data for the two calendar years prior to reporting)

Calendar Year	Number of Students Who Began the Program	Number of Graduates	Graduates Available for Employment	Graduates Employed in the Field	Placement Rate % Employed in the Field
2018	182	99	97	78	80%
2019	182	104	104	69	63%

The following information is available upon request from the Career Services Department or Campus Director: a list of the employment positions determined to be within this program's field of study, and used to calculate job placement rates.



# Gainfully Employed Categories (includes data for the two calendar years prior to reporting)

# Part-Time vs. Full-Time Employment

Calendar	Graduate Employed in the	Graduates Employed in the Field	Total Graduates
Year	Field 20-29 Hours Per Week	at Least 30 Hours Per Week	Employed in the Field
2018	2	76	78
2019	8	58	69

# **Single Position vs. Concurrent Aggregated Position**

Calendar Year	Graduates Employed in the Field in a Single Position	Graduates Employed in the Field in Concurrent Aggregated Positions	Total Graduates Employed in the Field
2018	78	0	78
2019	69	0	69

# **Self-Employed / Freelance Position**

Calendar	Graduates Employed who are Self Employed	Total Graduates Employed in the
Year	or Working Freelance	Field
2018	0	78
2019	0	69

# **Institution Employment**

Calendar	Graduates Employed in the Field who are Employed by the	Total Graduates
Year	Institution, an Employer Owned by the Institution, or an	Employed in the
	Employer who Shares Ownership with the Institution	Field
2018	0	78
2019	0	69

Student's Initials:	Date:
---------------------	-------

Initial only after you have had sufficient time to read and understand the information



# <u>License Examination Pass Rates (includes data for the two calendar year prior to reporting)</u>

Calendar Year	Number of Graduates in Calendar Year	Number of Graduates Taking Exam	Number Who Passed First Available Exam	Number Who Failed First Available Exam	Pass Rate
2018	99	98	96	2	98%
2019	104	101	98	3	97%

Licensure examination passage data is not available from the state agency administering the examination. We are unable to collect data from 4 graduates.

Student's Initials	: Date:	
Initial only after	you have had sufficient time to read and understand the informati	on.

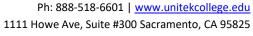
### Salary and Wage Information (includes data for the two calendar years prior to reporting)

Calendar Year	Graduates Available for	Graduates Employed in	\$40,001	\$45,001	\$50,001 -	\$55,001	-	-
	Employment	Field	\$45,000	\$50,000	\$55,000	\$60,000	\$65,000	\$70,000
2018	97	78	4	20	37	9	1	1
2019	104	69	0	19	32	10	2	1

Calendar Year	Graduates Available for Employment	Graduates Employed in Field	\$70,001 - \$75,000	\$75,001 - \$80,000	\$80,001 - \$85,000	\$85,001 - \$90,001	No Salary Information Reported
2018	97	78	1	3	1	1	1
2019	104	69	0	0	3	0	2

A list of sources used to substantiate salary disclosures is available from the school. This information can be obtained upon request from the Career Services Department or Campus Director.

Student's Initials:	Date:	
Initial only after you	I have had sufficient time to read and III	nderstand the informat



**Branch of Fremont Main Campus** 



#### **Cost of Education Program**

Total charges for the program for students completing on-time in 2019: \$35,304.00. Additional charges may be incurred if the program is not completed on-time.

Total charges for the program for students completing on-time in 2018: \$33,615.00. Additional charges may be incurred if the program is not completed on-time.

Student's Initials:	Date:	
Initial only after you have h	ad sufficient time to rea	d and understand the information.



#### **Federal Student Loan Debt**

Calendar	Most recent three	The average	The percentage of	The percentage of
Year	year cohort	amount of federal	graduates in	enrolled students in
	default rate, as	student loan debt	2018/2019 who took	2018/2019 receiving
	reported by the	of 2018/2019	out federal student	federal student
	United State	graduates who	loans to pay for this	loans to pay for this
	Department of	took out federal	program	program
	Education <sup>1</sup>	student loans at		
		this institution		
2018	10.4%	\$15,997	88%	86%
2019	10%	\$16,973	94%	87%

<sup>1</sup>The percentage of students who defaulted on their federal student loans is called the Cohort Default Rate (CDR). It shows the percentage of this school's students who were more than 270 days (9 months) behind on their federal student loans within three years of when the first payment was due. This is the most recent CDR reported by the U.S. Department of Education for the OPEID of this institution.

This fact sheet is filed with the Bureau for Private Postsecondary Education. Regardless of any information you may have relating to completion rates, placement rates, starting salaries, or license exam passage rates, this fact sheet contains the information as calculated pursuant to state law.

Any questions a student may have regarding this fact sheet that have not been satisfactorily answered by the institution may be directed to the Bureau for Private Postsecondary Education at 1747 N. Market Blvd. Ste 225 Sacramento, CA 95834 or P.O. Box 980818, West Sacramento, CA 95798-0818, www.bppe.ca.gov, toll-free phone number (888) 370-7589 or fax (916) 263-1897.

Student Name – Print	_	
Student Signature	Date	
School Official		





#### **Definitions:**

- "Number of Students Who Began the Program" means the number of students who began a program who were scheduled to complete the program within 100% of the published program length within the reporting calendar year and excludes all students who cancelled during the cancellation period.
- "Students Available for Graduation" is the number of students who began the program minus the number of students who have died, been incarcerated, or been called to active military duty.
- "Number of On-time Graduates" is the number of students who completed the program within 100% of the published program length within the reporting calendar year.
- "On-time Completion Rate" is the number of on-time graduates divided by the number of students available for graduation.
- "150% Graduates" is the number of students who completed the program within 150% of the program length (includes on-time graduates).
- "150% Completion Rate" is the number of students who completed the program in the reported calendar year within 150% of the published program length, including on-time graduates, divided by the number of students available for graduation.
- "Graduates Available for Employment" means the number of graduates minus the number of graduates unavailable for employment.
- "Graduates Unavailable for Employment" means the graduates who, after graduation, die, become
  incarcerated, are called to active military duty, are international students that leave the United States or
  do not have a visa allowing employment in the United States, or are continuing their education in an
  accredited or bureau-approved postsecondary institution.
- "Graduates Employed in the Field" means graduates who beginning within six months after a student
  completes the applicable educational program are gainfully employed, whose employment has been
  reported, and for whom the institution has documented verification of employment. For occupations for
  which the state requires passing an examination, the six months period begins after the announcement of
  the examination results for the first examination available after a student completes an applicable
  educational program.
- "Placement Rate Employed in the Field" is calculated by dividing the number of graduates gainfully employed in the field by the number of graduates available for employment.
- "Number of Graduates Taking Exam" is the number of graduates who took the first available exam in the reported calendar year.
- "First Available Exam Date" is the date for the first available exam after a student completed a program.
- "Passage Rate" is calculated by dividing the number of graduates who passed the exam by the number of graduates who took the reported licensing exam.
- "Number Who Passed First Available Exam" is the number of graduates who took and passed the first available licensing exam after completing the program.
- "Salary" is as reported by graduate or graduate's employer.
- "No Salary Information Reported" is the number of graduates for whom, after making reasonable attempts, the school was not able to obtain salary information.



#### STUDENT'S RIGHT TO CANCEL

- 1. The student has the right to cancel and obtain a refund of charges paid through attendance at the first class session, or the seventh (7th) day after enrollment, whichever is later.
- 2. "Enrollment" as stated in No. 1 above is defined as the execution of an enrollment agreement signed by all required parties.
- 3. To provide all students in the same class with equal time to cancel after beginning the educational program and to comply with the California Bureau for Private Postsecondary Education (BPPE) requirement in No. 1 above, the College extends the cancellation period and requires that students exercise the right to cancel by the seventh (7th) calendar day after their scheduled program start date.
- 4. Students may withdraw from the School at any time after the cancellation period & receive a pro rata refund if they have completed 60 percent or less of the scheduled days in their program's current payment period through the last day of attendance. The refund will be less a registration or administration fee not to exceed \$150.00. If a Student has completed more than 60 percent of the period of attendance for which the Student was charged, the tuition is considered earned & the Student will not receive a refund.
- 5. Cancellation shall occur when the student provides notice of cancellation at the address of their respective campus. This can be communicated by mail, email or hand delivery.
- 6. A cancellation notice, if sent by mail, is effective when deposited in the mail properly addressed with proper postage.
- 7. A cancellation notice need not take any particular form and, however expressed, it is effective if it shows that the student no longer wishes to be bound by the Enrollment Agreement.
- 8. If an enrollment is cancelled, the school will refund any money paid by the student, less a registration/administration fee not to exceed \$150.00, & less deductions for equipment not returned in good condition, within 45 days after the notice of cancellation is received. Textbooks and Chromebooks which have been opened (e.g. shrink wrap removed, or removed from their original packaging) are not returnable and cannot be refunded, regardless of condition.
- 9. Any registration fee is non-refundable if the cancellation request is received more than 3 days after signing the enrollment agreement.
- 10. Upon cancellation, if the student has received Federal Student Financial Aid funds, the student is entitled to a refund of monies not paid from Federal Student Financial Aid program funds.



# School Performance Fact Sheet Calendar Years 2018 & 2019

Educational Program: Vocational Nursing Prerequisite Course Program Length: 1 month

## **On-Time Completion Rates (Graduation Rates)**

*Includes data for the two calendar years prior to reporting.* 

Calendar Year	Number of Students Who Began the Program	Students Available for Graduation	Number of On- Time Graduates	On-Time Completion Rate
2018	184	184	174	95%
2019	330	330	314	95%

2019	330	330	314	95%
Student's I	nitials:	Date:		

Initial only after you have had sufficient time to read and understand the information.

#### **Students Completing Within 150% of the Published Program Length**

Calendar	Number of Students	Students Available	150% Graduates	150% Completion
Year	Who Began the Program	for Graduation		Rate
2018	184	184	174	94%
2019	330	330	314	95%

Student's Initials:	Date:	
Initial only after you have had s	ufficient time	to read and understand the information.

### Job Placement Rates (includes data for the two calendar years prior to reporting)

Calendar Year	Number of Students Who Began the Program	Number of Graduates	Graduates Available for Employment	Graduates Employed in the Field	Placement Rate % Employed in the Field
2018	184	174	174	0	0
2019	330	314	314	0	0

As an avocational course required for admission to the Vocational Nursing program, this course does not lead to employment. The following information is available upon request from the Career Services Department or Campus Director: a list of the employment positions determined to be within this program's field of study, and used to calculate job placement rates.



# Gainfully Employed Categories (includes data for the two calendar years prior to reporting)

# Part-Time vs. Full-Time Employment

Calendar	Graduate Employed in the	Graduates Employed in the Field	Total Graduates
Year	Field 20-29 Hours Per Week	at Least 30 Hours Per Week	Employed in the Field
2018	0	0	0
2019	0	0	0

# **Single Position vs. Concurrent Aggregated Position**

Calendar Year	Graduates Employed in the Field in a Single Position	Graduates Employed in the Field in Concurrent Aggregated Positions	Total Graduates Employed in the Field
2018	0	0	0
2019	0	0	0

# **Self-Employed / Freelance Position**

Calendar Year	Graduates Employed who are Self Employed or Working Freelance	Total Graduates Employed in the Field
2018	0	0
2019	0	0

# **Institution Employment**

Calendar	Graduates Employed in the Field who are Employed by the	<b>Total Graduates</b>
Year	Institution, an Employer Owned by the Institution, or an	Employed in the
	Employer who Shares Ownership with the Institution	Field
2018	0	0
2019	0	0

Student's initials	·:	Date:		<del></del>		
Initial only after	vou have had s	ufficient time to	read and	understand <sup>.</sup>	the informa	tion



# <u>License Examination Pass Rates (includes data for the two calendar year prior to reporting)</u>

Calendar Year	Number of Graduates in Calendar Year	Number of Graduates Taking Exam	Number Who Passed First Available Exam	Number Who Failed First Available Exam	Pass Rate
2018	**	**	**	**	**
2019	**	**	**	**	**

2019	**	**		**		**	**	7
**This program does not lead to employment requiring licensure.								
Student's In	itials:	Date: _						
Initial only a	after you have ha	nd sufficient tim	e to read	and unders	tand the i	nformation	1.	
alary and N	Wage Informat	tion lincludes	data for	r tha two	calondar	voare pri	or to reportin	امر
								<i>91</i> 1
Calendar	Graduates Available for	Graduates  Employed in	\$20,001	\$25,001	\$30,001	\$35,001	No Salary Information	
Year	Employment	Employed in Field	\$25,000	\$30,000	\$35,000	\$40,000	Reported	
2018	186	0	0	0	0	0	0	1
2019	314	0	0	0	0	0	0	1
	on request from				ampus Dire	ector.		
Initial only a	after you have ha	nd sufficient tim	e to read	and unders	tand the i	nformatior	1.	
		<u>Cost c</u>	of Educat	tion Progr	<u>am</u>			
_	es for the progran he program is not			on-time in	2019: \$1,0	655.00. Ad	ditional charges	may be
_	s for the program ne program is not			n-time in 20	18: \$3,150.	00. Additio	nal charges may	be
Student's In	itials:	Date: _						
Initial only a	after vou have ha	nd sufficient tim	e to read	and unders	tand the i	nformation	١.	



#### **Federal Student Loan Debt**

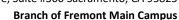
Calendar	Most recent three	The average amount	The percentage of	The percentage of
Year	year cohort default	of federal student	graduates in	enrolled students
	rate, as reported by	loan debt of	2018/2019 who	in 2018/2019
	the United State	2018/2019 graduates	took out federal	receiving federal
	Department of	who took out federal	student loans to	student loans to
	Education <sup>1</sup>	student loans at this	pay for this	pay for this
		institution	program	program
2018	10.4%	\$0	0%	0%
2019	10%	\$0	0%	0%

<sup>1</sup>The percentage of students who defaulted on their federal student loans is called the Cohort Default Rate (CDR). It shows the percentage of this school's students who were more than 270 days (9 months) behind on their federal student loans within three years of when the first payment was due. This is the most recent CDR reported by the U.S. Department of Education for the OPEID of this institution.

This fact sheet is filed with the Bureau for Private Postsecondary Education. Regardless of any information you may have relating to completion rates, placement rates, starting salaries, or license exam passage rates, this fact sheet contains the information as calculated pursuant to state law.

Any questions a student may have regarding this fact sheet that have not been satisfactorily answered by the institution may be directed to the Bureau for Private Postsecondary Education at 1747 N. Market Blvd. Ste 225 Sacramento, CA 95834 or P.O. Box 980818, West Sacramento, CA 95798-0818, www.bppe.ca.gov, toll-free phone number (888) 370-7589 or fax (916) 263-1897.

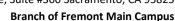
Student Name – Print		
Student Signature	 Date	
School Official	Date	





#### **Definitions:**

- "Number of Students Who Began the Program" means the number of students who began a program who were scheduled to complete the program within 100% of the published program length within the reporting calendar year and excludes all students who cancelled during the cancellation period.
- "Students Available for Graduation" is the number of students who began the program minus the number of students who have died, been incarcerated, or been called to active military duty.
- "Number of On-time Graduates" is the number of students who completed the program within 100% of the published program length within the reporting calendar year.
- "On-time Completion Rate" is the number of on-time graduates divided by the number of students available for graduation.
- "150% Graduates" is the number of students who completed the program within 150% of the program length (includes on-time graduates).
- "150% Completion Rate" is the number of students who completed the program in the reported calendar year within 150% of the published program length, including on-time graduates, divided by the number of students available for graduation.
- "Graduates Available for Employment" means the number of graduates minus the number of graduates unavailable for employment.
- "Graduates Unavailable for Employment" means the graduates who, after graduation, die, become
  incarcerated, are called to active military duty, are international students that leave the United States or
  do not have a visa allowing employment in the United States, or are continuing their education in an
  accredited or bureau-approved postsecondary institution.
- "Graduates Employed in the Field" means graduates who beginning within six months after a student
  completes the applicable educational program are gainfully employed, whose employment has been
  reported, and for whom the institution has documented verification of employment. For occupations for
  which the state requires passing an examination, the six months period begins after the announcement of
  the examination results for the first examination available after a student completes an applicable
  educational program.
- "Placement Rate Employed in the Field" is calculated by dividing the number of graduates gainfully employed in the field by the number of graduates available for employment.
- "Number of Graduates Taking Exam" is the number of graduates who took the first available exam in the reported calendar year.
- "First Available Exam Date" is the date for the first available exam after a student completed a program.
- "Passage Rate" is calculated by dividing the number of graduates who passed the exam by the number of graduates who took the reported licensing exam.
- "Number Who Passed First Available Exam" is the number of graduates who took and passed the first available licensing exam after completing the program.
- "Salary" is as reported by graduate or graduate's employer.
- "No Salary Information Reported" is the number of graduates for whom, after making reasonable attempts, the school was not able to obtain salary information.





#### STUDENT'S RIGHT TO CANCEL

- 1. The student has the right to cancel and obtain a refund of charges paid through attendance at the first class session, or the seventh (7th) day after enrollment, whichever is later.
- 2. "Enrollment" as stated in No. 1 above is defined as the execution of an enrollment agreement signed by all required parties.
- 3. To provide all students in the same class with equal time to cancel after beginning the educational program and to comply with the California Bureau for Private Postsecondary Education (BPPE) requirement in No. 1 above, the College extends the cancellation period and requires that students exercise the right to cancel by the seventh (7th) calendar day after their scheduled program start date.
- 4. Students may withdraw from the School at any time after the cancellation period & receive a pro rata refund if they have completed 60 percent or less of the scheduled days in their program's current payment period through the last day of attendance. The refund will be less a registration or administration fee not to exceed \$150.00. If a Student has completed more than 60 percent of the period of attendance for which the Student was charged, the tuition is considered earned & the Student will not receive a refund.
- 5. Cancellation shall occur when the student provides notice of cancellation at the address of their respective campus. This can be communicated by mail, email or hand delivery.
- 6. A cancellation notice, if sent by mail, is effective when deposited in the mail properly addressed with proper postage.
- 7. A cancellation notice need not take any particular form and, however expressed, it is effective if it shows that the student no longer wishes to be bound by the Enrollment Agreement.
- 8. If an enrollment is cancelled, the school will refund any money paid by the student, less a registration/administration fee not to exceed \$150.00, & less deductions for equipment not returned in good condition, within 45 days after the notice of cancellation is received. Textbooks and Chromebooks which have been opened (e.g. shrink wrap removed, or removed from their original packaging) are not returnable and cannot be refunded, regardless of condition.
- 9. Any registration fee is non-refundable if the cancellation request is received more than 3 days after signing the enrollment agreement.
- 10. Upon cancellation, if the student has received Federal Student Financial Aid funds, the student is entitled to a refund of monies not paid from Federal Student Financial Aid program funds.





# School Performance Fact Sheet Calendar Years 2018 & 2019

Educational Program: Dental Assisting Program Length: 10 months

## **On-Time Completion Rates (Graduation Rates)**

Includes data for the two calendar years prior to reporting.

Calendar Year	Number of Students Who Began the Program	Students Available for Graduation	Number of On- Time Graduates	On-Time Completion Rate
2018	13	13	11	85%
2019	17	17	13	76%

<u> </u>			
Student's Initials:	Date:	. <u></u> .	

Initial only after you have had sufficient time to read and understand the information.

#### **Students Completing Within 150% of the Published Program Length**

Calendar	Number of Students	Students Available	150% Graduates	150% Completion
Year	Who Began the Program	for Graduation		Rate
2018	13	13	12	92%
2019	17	17	13	77%

Student's Initials:	Date:	
Initial only after you have h	nad sufficient time to read and	d understand the information

# Job Placement Rates (includes data for the two calendar years prior to reporting)

Calendar Year	Number of Students Who Began the Program	Number of Graduates	Graduates Available for Employment	Graduates Employed in the Field	Placement Rate % Employed in the Field
2018	13	12	12	11	92%
2019	7	13	13	13	100%

The following information is available upon request from the Career Services Department or Campus Director: a list of the employment positions determined to be within this program's field of study, and used to calculate job placement rates.



## Gainfully Employed Categories (includes data for the two calendar years prior to reporting)

## Part-Time vs. Full-Time Employment

Calendar Year	Graduate Employed in the Field 20-29 Hours Per Week	Graduates Employed in the Field at Least 30 Hours Per Week	Total Graduates Employed in the Field
2018	1	9	10
2019	2	11	13

# **Single Position vs. Concurrent Aggregated Position**

Calendar Year	Graduates Employed in the Field in a Single Position	Graduates Employed in the Field in Concurrent Aggregated Positions	Total Graduates Employed in the Field
2018	10	0	10
2019	13	0	13

# **Self-Employed / Freelance Position**

Calendar Year	Graduates Employed who are Self Employed or Working Freelance	Total Graduates Employed in the Field
2018	0	10
2019	0	13

# **Institution Employment**

Calendar	Graduates Employed in the Field who are Employed by the	<b>Total Graduates</b>
Year	Institution, an Employer Owned by the Institution, or an Employer who Shares Ownership with the Institution	Employed in the Field
2018	0	10
2019	0	13

Student's Initials: Dat	te:
-------------------------	-----

Initial only after you have had sufficient time to read and understand the information



# <u>License Examination Pass Rates (includes data for the two calendar year prior to reporting)</u>

Calendar Year	Number of Graduates in Calendar Year	Number of Graduates Taking Exam	Number Who Passed First Available Exam	Number Who Failed First Available Exam	Pass Rate		
2018	**	**	**	**	**		
2019	**	**	**	**	**		
**This program does not lead to employment requiring licensure.							
Student's Initials: Date:							
Initial only after you have had sufficient time to read and understand the information.							

# Salary and Wage Information (includes data for the two calendar years prior to reporting)

Calendar Year	Graduates Available for Employment	Graduates Employed in Field	\$30,001 - \$35,000	\$35,001 - \$40,000	\$40,001 - \$45,000	\$45,001 - \$50,000	No Salary Information Reported
2018	12	11	5	5	1	0	0
2019	13	13	1	6	4	1	1

A list of sources used to substantiate salary disclosures is available from the school. This information can be obtained upon request from the Career Services Department or Campus Director.

Student's Initials:	Date:
Initial only after you have had suffic	cient time to read and understand the information.

# **Cost of Education Program**

Total charges for the program for students completing on-time in 2019: \$15,980.00. Additional charges may be incurred if the program is not completed on-time.

Total charges for the program for students completing on-time in 2018: \$15,880.00. Additional charges may be incurred if the program is not completed on-time.

Student's Initials:	Date:	
Initial only after you have ha	d sufficient time to read and understand the inf	formation.



#### **Federal Student Loan Debt**

Calendar	Most recent three	The average amount	The percentage of	The percentage of
Year	year cohort default	of federal student loan	graduates in	enrolled students in
	rate, as reported by	debt of 2018/2019	2018/2019 who took	2018/2019 receiving
	the United State	graduates who took	out federal student	federal student
	Department of	out federal student	loans to pay for this	loans to pay for this
	Education <sup>1</sup>	loans at this institution	program	program
2018	10.4%	\$10,330	100%	92%
2019	10%	\$8,920	85%	82%

<sup>1</sup>The percentage of students who defaulted on their federal student loans is called the Cohort Default Rate (CDR). It shows the percentage of this school's students who were more than 270 days (9 months) behind on their federal student loans within three years of when the first payment was due. This is the most recent CDR reported by the U.S. Department of Education for the OPEID of this institution.

This fact sheet is filed with the Bureau for Private Postsecondary Education. Regardless of any information you may have relating to completion rates, placement rates, starting salaries, or license exam passage rates, this fact sheet contains the information as calculated pursuant to state law.

Any questions a student may have regarding this fact sheet that have not been satisfactorily answered by the institution may be directed to the Bureau for Private Postsecondary Education at 1747 N. Market Blvd. Ste 225 Sacramento, CA 95834 or P.O. Box 980818, West Sacramento, CA 95798-0818, www.bppe.ca.gov, toll-free phone number (888) 370-7589 or fax (916) 263-1897.

Student Name – Print		
Student Signature	Date	
School Official	 Date	





#### **Definitions:**

- "Number of Students Who Began the Program" means the number of students who began a program who were scheduled to complete the program within 100% of the published program length within the reporting calendar year and excludes all students who cancelled during the cancellation period.
- "Students Available for Graduation" is the number of students who began the program minus the number of students who have died, been incarcerated, or been called to active military duty.
- "Number of On-time Graduates" is the number of students who completed the program within 100% of the published program length within the reporting calendar year.
- "On-time Completion Rate" is the number of on-time graduates divided by the number of students available for graduation.
- "150% Graduates" is the number of students who completed the program within 150% of the program length (includes on-time graduates).
- "150% Completion Rate" is the number of students who completed the program in the reported calendar year within 150% of the published program length, including on-time graduates, divided by the number of students available for graduation.
- "Graduates Available for Employment" means the number of graduates minus the number of graduates unavailable for employment.
- "Graduates Unavailable for Employment" means the graduates who, after graduation, die, become
  incarcerated, are called to active military duty, are international students that leave the United States or
  do not have a visa allowing employment in the United States, or are continuing their education in an
  accredited or bureau-approved postsecondary institution.
- "Graduates Employed in the Field" means graduates who beginning within six months after a student
  completes the applicable educational program are gainfully employed, whose employment has been
  reported, and for whom the institution has documented verification of employment. For occupations for
  which the state requires passing an examination, the six months period begins after the announcement of
  the examination results for the first examination available after a student completes an applicable
  educational program.
- "Placement Rate Employed in the Field" is calculated by dividing the number of graduates gainfully employed in the field by the number of graduates available for employment.
- "Number of Graduates Taking Exam" is the number of graduates who took the first available exam in the reported calendar year.
- "First Available Exam Date" is the date for the first available exam after a student completed a program.
- "Passage Rate" is calculated by dividing the number of graduates who passed the exam by the number of graduates who took the reported licensing exam.
- "Number Who Passed First Available Exam" is the number of graduates who took and passed the first available licensing exam after completing the program.
- "Salary" is as reported by graduate or graduate's employer.
- "No Salary Information Reported" is the number of graduates for whom, after making reasonable attempts, the school was not able to obtain salary information.



**Branch of Fremont Main Campus** 

#### STUDENT'S RIGHT TO CANCEL

- 1. The student has the right to cancel and obtain a refund of charges paid through attendance at the first class session, or the seventh (7th) day after enrollment, whichever is later.
- 2. "Enrollment" as stated in No. 1 above is defined as the execution of an enrollment agreement signed by all required parties.
- 3. To provide all students in the same class with equal time to cancel after beginning the educational program and to comply with the California Bureau for Private Postsecondary Education (BPPE) requirement in No. 1 above, the College extends the cancellation period and requires that students exercise the right to cancel by the seventh (7th) calendar day after their scheduled program start date.
- 4. Students may withdraw from the School at any time after the cancellation period & receive a pro rata refund if they have completed 60 percent or less of the scheduled days in their program's current payment period through the last day of attendance. The refund will be less a registration or administration fee not to exceed \$150.00. If a Student has completed more than 60 percent of the period of attendance for which the Student was charged, the tuition is considered earned & the Student will not receive a refund.
- 5. Cancellation shall occur when the student provides notice of cancellation at the address of their respective campus. This can be communicated by mail, email or hand delivery.
- 6. A cancellation notice, if sent by mail, is effective when deposited in the mail properly addressed with proper postage.
- 7. A cancellation notice need not take any particular form and, however expressed, it is effective if it shows that the student no longer wishes to be bound by the Enrollment Agreement.
- 8. If an enrollment is cancelled, the school will refund any money paid by the student, less a registration/administration fee not to exceed \$150.00, & less deductions for equipment not returned in good condition, within 45 days after the notice of cancellation is received. Textbooks and Chromebooks which have been opened (e.g. shrink wrap removed, or removed from their original packaging) are not returnable and cannot be refunded, regardless of condition.
- 9. Any registration fee is non-refundable if the cancellation request is received more than 3 days after signing the enrollment agreement.
- 10. Upon cancellation, if the student has received Federal Student Financial Aid funds, the student is entitled to a refund of monies not paid from Federal Student Financial Aid program funds.



School Performance Fact Sheet Calendar Years 2018 & 2019

**Educational Program:** Information Technology **Program Length:** 9 months

## **On-Time Completion Rates (Graduation Rates)**

Includes data for the two calendar years prior to reporting.

Calendar Year	Number of Students Who Began the Program	Students Available for Graduation	Number of On- Time Graduates	On-Time Completion Rate
2018	20	20	9	45%
2019	12	12	6	50%

Student's Initials:	Date:
Initial only after you have had suf	ficient time to read and understand the information.

## **Students Completing Within 150% of the Published Program Length**

Calendar	Number of Students	Students Available	150% Graduates	150% Completion	
Year	Who Began the Program	for Graduation		Rate	
2018	20	20	13	65%	
2019	12	12	7	58%	

Student's Initials:	Date:	<del></del>	
Initial only after you have had so	ufficient time t	o read and understand the information.	

# Job Placement Rates (includes data for the two calendar years prior to reporting)

Calendar Year	Number of Students Who Began the Program	Number of Graduates	Graduates Available for Employment	Graduates Employed in the Field	Placement Rate % Employed in the Field
2018	20	13	12	8	67%
2019	12	7	7	7	100%

The following information is available upon request from the Career Services Department or Campus Director: a list of the employment positions determined to be within this program's field of study, and used to calculate job placement rates.



## Gainfully Employed Categories (includes data for the two calendar years prior to reporting)

## Part-Time vs. Full-Time Employment

Calendar Year	Graduate Employed in the Field 20-29 Hours Per Week	Graduates Employed in the Field at Least 30 Hours Per Week	Total Graduates Employed in the Field
2018	0	8	8
2019	2	5	7

# **Single Position vs. Concurrent Aggregated Position**

Calendar Year	Graduates Employed in the Field in a Single Position	Graduates Employed in the Field in Concurrent Aggregated Positions	Total Graduates Employed in the Field
2018	8	0	8
2019	7	0	7

# **Self-Employed / Freelance Position**


Calendar	Graduates Employed who are Self Employed	Total Graduates Employed in the
Year	or Working Freelance	Field
2018	0	8
2019	0	7

# **Institution Employment**

Calendar	Graduates Employed in the Field who are Employed by the	<b>Total Graduates</b>
Year	Institution, an Employer Owned by the Institution, or an Employer who Shares Ownership with the Institution	Employed in the Field
2018	0	8
2019	0	7

Student's Initials:	Date:

Initial only after you have had sufficient time to read and understand the information





# License Examination Pass Rates (includes data for the two calendar year prior to reporting)

Calendar Year	Number of Graduates in Calendar Year	Number of Graduates Taking Exam	Number Who Passed First Available Exam	Number Who Failed First Available Exam	Pass Rate
2018	**	**	**	**	**
2019	**	**	**	**	**

2019	**	**		**		**	**
**This progr	am does not lead	d to employmer	nt requirin	g licensure.			<del></del>
Student's Ini	itials:	Date: _					
Initial only a	fter you have ha	nd sufficient tim	e to read	and unders	stand the i	nformation	1.
,	•						
. 1		· · · / · · · / · · · / · · · / · · · ·					
alary and v	vage informat	tion (includes	aata joi	tne two	<u>caienaar</u>	years pri	or to reporting)
Calendar	Graduates	Graduates	\$30,001	\$35,001	\$40,001	\$45,001	No Salary
Year	Available for	Employed in	-	-	-	-	Information
rear	Employment	Field	\$35,000	\$40,000	\$45,000	\$55,000	Reported
2018	12	8	2	3	1	1	1
2019	7	7	1	5	1	0	0
nitial only a	fter you have ha	nd sufficient tim	e to read	and unders	tand the i	nformatior	<b>1.</b>
		Cost of	Education	n Progra	<u>m</u>		
_	s for the progran f the program is			on-time in	2019: \$16	,560.00. A	dditional charges
	for the program e program is not			n-time in 20	18: \$16,140	D.00. Additio	onal charges may b
Student's Ini	itials:	Date: _					
Initial only a	fter you have ha	nd sufficient tim	e to read	and unders	stand the i	nformation	1.



**Unitek**COLLEGE

#### **Federal Student Loan Debt**

Calendar	Most recent three	The average amount	The percentage of	The percentage of
Year	year cohort default	of federal student	graduates in	enrolled students in
	rate, as reported by	loan debt of	2018/2019 who	2018/2019 receiving
	the United State	2018/2019 graduates took out federal		federal student loans
	Department of	who took out federal student loans to		to pay for this
	Education <sup>1</sup>	student loans at this	pay for this	program
		institution	program	
2018	10.4%	\$8,981	92%	90%
2019	10%	\$6,524	71%	67%

<sup>1</sup>The percentage of students who defaulted on their federal student loans is called the Cohort Default Rate (CDR). It shows the percentage of this school's students who were more than 270 days (9 months) behind on their federal student loans within three years of when the first payment was due. This is the most recent CDR reported by the U.S. Department of Education for the OPEID of this institution.

This fact sheet is filed with the Bureau for Private Postsecondary Education. Regardless of any information you may have relating to completion rates, placement rates, starting salaries, or license exam passage rates, this fact sheet contains the information as calculated pursuant to state law.

Any questions a student may have regarding this fact sheet that have not been satisfactorily answered by the institution may be directed to the Bureau for Private Postsecondary Education at 1747 N. Market Blvd. Ste 225 Sacramento, CA 95834 or P.O. Box 980818, West Sacramento, CA 95798-0818, www.bppe.ca.gov, toll-free phone number (888) 370-7589 or fax (916) 263-1897.

Student Name – Print	-	
Student Signature	 Date	
School Official	 Date	



**Branch of Fremont Main Campus** 

#### **Definitions:**

- "Number of Students Who Began the Program" means the number of students who began a program who were scheduled to complete the program within 100% of the published program length within the reporting calendar year and excludes all students who cancelled during the cancellation period.
- "Students Available for Graduation" is the number of students who began the program minus the number of students who have died, been incarcerated, or been called to active military duty.
- "Number of On-time Graduates" is the number of students who completed the program within 100% of the published program length within the reporting calendar year.
- "On-time Completion Rate" is the number of on-time graduates divided by the number of students available for graduation.
- "150% Graduates" is the number of students who completed the program within 150% of the program length (includes on-time graduates).
- "150% Completion Rate" is the number of students who completed the program in the reported calendar year within 150% of the published program length, including on-time graduates, divided by the number of students available for graduation.
- "Graduates Available for Employment" means the number of graduates minus the number of graduates unavailable for employment.
- "Graduates Unavailable for Employment" means the graduates who, after graduation, die, become incarcerated, are called to active military duty, are international students that leave the United States or do not have a visa allowing employment in the United States, or are continuing their education in an accredited or bureau-approved postsecondary institution.
- "Graduates Employed in the Field" means graduates who beginning within six months after a student completes the applicable educational program are gainfully employed, whose employment has been reported, and for whom the institution has documented verification of employment. For occupations for which the state requires passing an examination, the six months period begins after the announcement of the examination results for the first examination available after a student completes an applicable educational program.
- "Placement Rate Employed in the Field" is calculated by dividing the number of graduates gainfully employed in the field by the number of graduates available for employment.
- "Number of Graduates Taking Exam" is the number of graduates who took the first available exam in the reported calendar year.
- "First Available Exam Date" is the date for the first available exam after a student completed a program.
- "Passage Rate" is calculated by dividing the number of graduates who passed the exam by the number of graduates who took the reported licensing exam.
- "Number Who Passed First Available Exam" is the number of graduates who took and passed the first available licensing exam after completing the program.
- "Salary" is as reported by graduate or graduate's employer.
- "No Salary Information Reported" is the number of graduates for whom, after making reasonable attempts, the school was not able to obtain salary information.





#### STUDENT'S RIGHT TO CANCEL

- 1. The student has the right to cancel and obtain a refund of charges paid through attendance at the first class session, or the seventh (7th) day after enrollment, whichever is later.
- 2. "Enrollment" as stated in No. 1 above is defined as the execution of an enrollment agreement signed by all required parties.
- 3. To provide all students in the same class with equal time to cancel after beginning the educational program and to comply with the California Bureau for Private Postsecondary Education (BPPE) requirement in No. 1 above, the College extends the cancellation period and requires that students exercise the right to cancel by the seventh (7th) calendar day after their scheduled program start date.
- 4. Students may withdraw from the School at any time after the cancellation period & receive a pro rata refund if they have completed 60 percent or less of the scheduled days in their program's current payment period through the last day of attendance. The refund will be less a registration or administration fee not to exceed \$150.00. If a Student has completed more than 60 percent of the period of attendance for which the Student was charged, the tuition is considered earned & the Student will not receive a refund.
- 5. Cancellation shall occur when the student provides notice of cancellation at the address of their respective campus. This can be communicated by mail, email or hand delivery.
- 6. A cancellation notice, if sent by mail, is effective when deposited in the mail properly addressed with proper postage.
- 7. A cancellation notice need not take any particular form and, however expressed, it is effective if it shows that the student no longer wishes to be bound by the Enrollment Agreement.
- 8. If an enrollment is cancelled, the school will refund any money paid by the student, less a registration/administration fee not to exceed \$150.00, & less deductions for equipment not returned in good condition, within 45 days after the notice of cancellation is received. Textbooks and Chromebooks which have been opened (e.g. shrink wrap removed, or removed from their original packaging) are not returnable and cannot be refunded, regardless of condition.
- 9. Any registration fee is non-refundable if the cancellation request is received more than 3 days after signing the enrollment agreement.
- 10. Upon cancellation, if the student has received Federal Student Financial Aid funds, the student is entitled to a refund of monies not paid from Federal Student Financial Aid program funds.



# School Performance Fact Sheet Calendar Years 2018 & 2019

**Educational Program:** Medical Assisting **Program Length:** 9 months

## **On-Time Completion Rates (Graduation Rates)**

Includes data for the two calendar years prior to reporting.

Calendar Year	Number of Students Who Began the Program	Students Available for Graduation	Number of On- Time Graduates	On-Time Completion Rate
2018	72	72	54	75%
2019	95	95	72	76%

2019	95	95	72	76%
Student's la	nitials:	Date:		

Initial only after you have had sufficient time to read and understand the information.

#### **Students Completing Within 150% of the Published Program Length**

Calendar	Number of Students	Students Available	150% Graduates	150% Completion
Year	Who Began the Program	for Graduation		Rate
2018	74	74	55	74%
2019	95	95	76	80%

Student's Initials	: Date:	
Initial only after	you have had sufficient time t	o read and understand the information.

#### Job Placement Rates (includes data for the two calendar years prior to reporting)

Calendar Year	Number of Students Who Began the Program	Number of Graduates	Graduates Available for Employment	Graduates Employed in the Field	Placement Rate % Employed in the Field
2018	74	57	57	32	56%
2019	95	78	77	64	83%

The following information is available upon request from the Career Services Department or Campus Director: a list of the employment positions determined to be within this program's field of study, and used to calculate job placement rates.



# Gainfully Employed Categories (includes data for the two calendar years prior to reporting)

## **Part-Time vs. Full-Time Employment**

Calendar Year	Graduate Employed in the Field 20-29 Hours Per Week	Graduates Employed in the Field at Least 30 Hours Per Week	Total Graduates Employed in the Field
2018	0	32	32
2019	3	61	64

# **Single Position vs. Concurrent Aggregated Position**

Calendar Year	Graduates Employed in the Field in a Single Position	Graduates Employed in the Field in Concurrent Aggregated Positions	Total Graduates Employed in the Field
2018	32	0	32
2019	64	0	64

# **Self-Employed / Freelance Position**

Calendar Year	Graduates Employed who are Self Employed or Working Freelance	Total Graduates Employed in the Field
rear	or working rieerance	rielu
2018	0	32
2019	0	64

# **Institution Employment**

Calendar Year	Graduates Employed in the Field who are Employed by the Institution, an Employer Owned by the Institution, or an Employer who Shares Ownership with the Institution	Total Graduates Employed in the Field
2018	0	32
2019	0	64

Student's Initials	: Date	2:	<del></del>	
Initial only after	you have had sufficient	time to read and	understand the	information



# <u>License Examination Pass Rates (includes data for the two calendar year prior to reporting)</u>

Calendar Year	Number of Graduates in Calendar Year	Number of Graduates Taking Exam	Number Who Passed First Available Exam	Number Who Failed First Available Exam	Pass Rate
2018	**	**	**	**	**
2019	**	**	**	**	**

<sup>\*\*</sup>This program does not lead to employment requiring licensure.

Student's Initials:	Date:
Initial only after you have had suffi	cient time to read and understand the information.

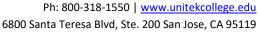
# Salary and Wage Information (includes data for the two calendar years prior to reporting)

Calendar	Graduates Available for	Graduates Employed in	\$20,001	\$25,001 -	\$30,001	\$35,001 -	\$40,001 -
Year	Employment	Field	\$25,000	\$30,000	\$35,000	\$40,000	\$45,000
2018	57	32	3	6	9	4	1
2019	77	64	1	0	25	23	6

Calendar Year	Graduates Available for Employment	Graduates Employed in Field	\$45,001 - \$50,000	\$50,001 - \$55,000	\$55,001 - \$60,000	\$60,001 - \$65,000	No Salary Information Reported
2018	57	32	0	1	1	0	7
2019	77	64	3	1	0	1	4

A list of sources used to substantiate salary disclosures is available from the school. This information can be obtained upon request from the Career Services Department or Campus Director.

Student's Initials:	Date:	
Initial only after you have ha	d sufficient time to read	d and understand the information.



**Branch of Fremont Main Campus** 




## **Cost of Education Program**

Total charges for the program for students completing on-time in 2019: \$12,870.00. Additional charges may be incurred if the program is not completed on-time.

Total charges for the program for students completing on-time in 2018: \$13,645.00. Additional charges may be incurred if the program is not completed on-time.

Student's Initials:	Date:	
Initial only after you	have had sufficient time to read and	understand the information.





#### **Federal Student Loan Debt**

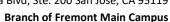
Calendar	Most recent three	The average amount	The percentage of	The percentage of
Year	year cohort default	of federal student loan	graduates in	enrolled students
	rate, as reported by	debt of 2018/2019	2018/2019 who took	in 2018/2019
	the United State	graduates who took	out federal student	receiving federal
	Department of	out federal student	loans to pay for this	student loans to
	Education <sup>1</sup>	loans at this institution	program	pay for this
				program
2018	10.4%	\$9,000	86%	79%
2019	10%	\$6,758	77%	75%

<sup>1</sup>The percentage of students who defaulted on their federal student loans is called the Cohort Default Rate (CDR). It shows the percentage of this school's students who were more than 270 days (9 months) behind on their federal student loans within three years of when the first payment was due. This is the most recent CDR reported by the U.S. Department of Education for the OPEID of this institution.

This fact sheet is filed with the Bureau for Private Postsecondary Education. Regardless of any information you may have relating to completion rates, placement rates, starting salaries, or license exam passage rates, this fact sheet contains the information as calculated pursuant to state law.

Any questions a student may have regarding this fact sheet that have not been satisfactorily answered by the institution may be directed to the Bureau for Private Postsecondary Education at 1747 N. Market Blvd. Ste 225 Sacramento, CA 95834 or P.O. Box 980818, West Sacramento, CA 95798-0818, www.bppe.ca.gov, toll-free phone number (888) 370-7589 or fax (916) 263-1897.

Student Name – Print	<del>-</del>	
Student Signature	Date	
School Official	 Date	





#### **Definitions:**

- "Number of Students Who Began the Program" means the number of students who began a program
  who were scheduled to complete the program within 100% of the published program length within the
  reporting calendar year and excludes all students who cancelled during the cancellation period.
- "Students Available for Graduation" is the number of students who began the program minus the number of students who have died, been incarcerated, or been called to active military duty.
- "Number of On-time Graduates" is the number of students who completed the program within 100% of the published program length within the reporting calendar year.
- "On-time Completion Rate" is the number of on-time graduates divided by the number of students available for graduation.
- "150% Graduates" is the number of students who completed the program within 150% of the program length (includes on-time graduates).
- "150% Completion Rate" is the number of students who completed the program in the reported calendar year within 150% of the published program length, including on-time graduates, divided by the number of students available for graduation.
- "Graduates Available for Employment" means the number of graduates minus the number of graduates unavailable for employment.
- "Graduates Unavailable for Employment" means the graduates who, after graduation, die, become
  incarcerated, are called to active military duty, are international students that leave the United States or
  do not have a visa allowing employment in the United States, or are continuing their education in an
  accredited or bureau-approved postsecondary institution.
- "Graduates Employed in the Field" means graduates who beginning within six months after a student
  completes the applicable educational program are gainfully employed, whose employment has been
  reported, and for whom the institution has documented verification of employment. For occupations for
  which the state requires passing an examination, the six months period begins after the announcement of
  the examination results for the first examination available after a student completes an applicable
  educational program.
- "Placement Rate Employed in the Field" is calculated by dividing the number of graduates gainfully employed in the field by the number of graduates available for employment.
- "Number of Graduates Taking Exam" is the number of graduates who took the first available exam in the reported calendar year.
- "First Available Exam Date" is the date for the first available exam after a student completed a program.
- "Passage Rate" is calculated by dividing the number of graduates who passed the exam by the number of graduates who took the reported licensing exam.
- "Number Who Passed First Available Exam" is the number of graduates who took and passed the first available licensing exam after completing the program.
- "Salary" is as reported by graduate or graduate's employer.
- "No Salary Information Reported" is the number of graduates for whom, after making reasonable attempts, the school was not able to obtain salary information.



**Branch of Fremont Main Campus** 

#### **STUDENT'S RIGHT TO CANCEL**

- 1. The student has the right to cancel and obtain a refund of charges paid through attendance at the first class session, or the seventh (7th) day after enrollment, whichever is later.
- 2. "Enrollment" as stated in No. 1 above is defined as the execution of an enrollment agreement signed by all required parties.
- 3. To provide all students in the same class with equal time to cancel after beginning the educational program and to comply with the California Bureau for Private Postsecondary Education (BPPE) requirement in No. 1 above, the College extends the cancellation period and requires that students exercise the right to cancel by the seventh (7th) calendar day after their scheduled program start date.
- 4. Students may withdraw from the School at any time after the cancellation period & receive a pro rata refund if they have completed 60 percent or less of the scheduled days in their program's current payment period through the last day of attendance. The refund will be less a registration or administration fee not to exceed \$150.00. If a Student has completed more than 60 percent of the period of attendance for which the Student was charged, the tuition is considered earned & the Student will not receive a refund.
- 5. Cancellation shall occur when the student provides notice of cancellation at the address of their respective campus. This can be communicated by mail, email or hand delivery.
- 6. A cancellation notice, if sent by mail, is effective when deposited in the mail properly addressed with proper postage.
- 7. A cancellation notice need not take any particular form and, however expressed, it is effective if it shows that the student no longer wishes to be bound by the Enrollment Agreement.
- 8. If an enrollment is cancelled, the school will refund any money paid by the student, less a registration/administration fee not to exceed \$150.00, & less deductions for equipment not returned in good condition, within 45 days after the notice of cancellation is received. Textbooks and Chromebooks which have been opened (e.g. shrink wrap removed, or removed from their original packaging) are not returnable and cannot be refunded, regardless of condition.
- 9. Any registration fee is non-refundable if the cancellation request is received more than 3 days after signing the enrollment agreement.
- 10. Upon cancellation, if the student has received Federal Student Financial Aid funds, the student is entitled to a refund of monies not paid from Federal Student Financial Aid program funds.



# School Performance Fact Sheet Calendar Years 2018 & 2019

**Educational Program:** Medical Office Administration **Program Length:** 9 months

## **On-Time Completion Rates (Graduation Rates)**

Includes data for the two calendar years prior to reporting.

Calendar	Number of Students	Students Available	Number of On-	On-Time
Year	Who Began the Program	for Graduation	Time Graduates	Completion Rate
2018	7	7	6	86%
2019	9	9	5	56%

Student's Initials:	Date:
Initial only after y	ou have had sufficient time to read and understand the information.

#### Students Completing Within 150% of the Published Program Length

Calendar	Number of Students	Students Available	150% Graduates	150% Completion
Year	Who Began the Program	for Graduation		Rate
2018	7	7	6	86%
2019	9	9	5	56%

Student's Initials:	Date:	
Initial only after you have	had sufficient time to read and	d understand the information.

# Job Placement Rates (includes data for the two calendar years prior to reporting)

Calendar Year	Number of Students Who Began the Program	Number of Graduates	Graduates Available for Employment	Graduates Employed in the Field	Placement Rate % Employed in the Field
2018	7	6	6	5	83%
2019	9	5	5	3	60%

The following information is available upon request from the Career Services Department or Campus Director: a list of the employment positions determined to be within this program's field of study, and used to calculate job placement rates.



# Gainfully Employed Categories (includes data for the two calendar years prior to reporting)

# **Part-Time vs. Full-Time Employment**

Calendar Year	Graduate Employed in the Field 20-29 Hours Per Week	Graduates Employed in the Field at Least 30 Hours Per Week	Total Graduates Employed in the Field
2018	0	5	5
2019	0	3	3

## **Single Position vs. Concurrent Aggregated Position**

Calendar Year	Graduates Employed in the Field in a Single Position	Graduates Employed in the Field in Concurrent Aggregated Positions	Total Graduates Employed in the Field
2018	5	0	5
2019	3	0	3

# **Self-Employed / Freelance Position**

Calendar	Graduates Employed who are Self Employed	Total Graduates Employed in the
Year	or Working Freelance	Field
2018	0	5
2019	0	3

# **Institution Employment**

Calendar	Graduates Employed in the Field who are Employed by the	Total Graduates
Year	Institution, an Employer Owned by the Institution, or an	Employed in the
	Employer who Shares Ownership with the Institution	Field
2018	0	5
2019	0	3


Student's initials: _	Date:	
Initial only after vo	ou have had sufficient time to rea	nd and understand the information



## <u>License Examination Pass Rates (includes data for the two calendar year prior to reporting)</u>

Calendar Year	Number of Graduates in Calendar Year	Number of Graduates Taking Exam	Number Who Passed First Available Exam	Number Who Failed First Available Exam	Pass Rate
2018	**	**	**	**	**
2019	**	**	**	**	**

<sup>\*\*</sup>This program does not lead to employment requiring licensure. Student's Initials: Date: \_\_\_\_\_ Initial only after you have had sufficient time to read and understand the information. Salary and Wage Information (includes data for the two calendar years prior to reporting) Graduates Graduates \$20,001 \$25,001 \$30,001 \$35,001 No Salary Calendar Available for **Employed** in Information Year Field \$30,000 \$35.000 \$40,000 **Employment** \$25.000 Reported 2018 5 2 0 6 0 0 3 5 3 0 3 0 0 0 2019 A list of sources used to substantiate salary disclosures is available from the school. This information can be obtained upon request from the Career Services Department or Campus Director. Student's Initials: \_\_\_\_\_ Date: \_\_\_\_ Initial only after you have had sufficient time to read and understand the information. **Cost of Education Program** Total charges for the program for students completing on-time in 2019: \$13,225.00. Additional charges may be incurred if the program is not completed on-time. Total charges for the program for students completing on-time in 2018: \$13,000.00. Additional charges may be incurred if the program is not completed on-time. Student's Initials: \_\_\_\_\_ Date: \_\_\_\_ Initial only after you have had sufficient time to read and understand the information.





#### **Federal Student Loan Debt**

Calendar	Most recent three	The average	The percentage	The percentage of
Year	year cohort default	amount of federal	of graduates in	enrolled students
	rate, as reported by	student loan debt	2018/2019 who	in 2018/2019
	the United State	of 2018/2019	took out federal	receiving federal
	Department of	graduates who	student loans to	student loans to
	Education <sup>1</sup>	took out federal	pay for this	pay for this
		student loans at	program	program
		this institution		
2018	10.4%	\$10,807	100%	100%
2019	10%	\$9,381	100%	89%

<sup>1</sup>The percentage of students who defaulted on their federal student loans is called the Cohort Default Rate (CDR). It shows the percentage of this school's students who were more than 270 days (9 months) behind on their federal student loans within three years of when the first payment was due. This is the most recent CDR reported by the U.S. Department of Education for the OPEID of this institution.

This fact sheet is filed with the Bureau for Private Postsecondary Education. Regardless of any information you may have relating to completion rates, placement rates, starting salaries, or license exam passage rates, this fact sheet contains the information as calculated pursuant to state law.

Any questions a student may have regarding this fact sheet that have not been satisfactorily answered by the institution may be directed to the Bureau for Private Postsecondary Education at 1747 N. Market Blvd. Ste 225 Sacramento, CA 95834 or P.O. Box 980818, West Sacramento, CA 95798-0818, www.bppe.ca.gov, toll-free phone number (888) 370-7589 or fax (916) 263-1897.

Student Name – Print	_	
Student Signature		
School Official		





#### **Definitions:**

- "Number of Students Who Began the Program" means the number of students who began a program
  who were scheduled to complete the program within 100% of the published program length within the
  reporting calendar year and excludes all students who cancelled during the cancellation period.
- "Students Available for Graduation" is the number of students who began the program minus the number of students who have died, been incarcerated, or been called to active military duty.
- "Number of On-time Graduates" is the number of students who completed the program within 100% of the published program length within the reporting calendar year.
- "On-time Completion Rate" is the number of on-time graduates divided by the number of students available for graduation.
- "150% Graduates" is the number of students who completed the program within 150% of the program length (includes on-time graduates).
- "150% Completion Rate" is the number of students who completed the program in the reported calendar year within 150% of the published program length, including on-time graduates, divided by the number of students available for graduation.
- "Graduates Available for Employment" means the number of graduates minus the number of graduates unavailable for employment.
- "Graduates Unavailable for Employment" means the graduates who, after graduation, die, become
  incarcerated, are called to active military duty, are international students that leave the United States or
  do not have a visa allowing employment in the United States, or are continuing their education in an
  accredited or bureau-approved postsecondary institution.
- "Graduates Employed in the Field" means graduates who beginning within six months after a student
  completes the applicable educational program are gainfully employed, whose employment has been
  reported, and for whom the institution has documented verification of employment. For occupations for
  which the state requires passing an examination, the six months period begins after the announcement of
  the examination results for the first examination available after a student completes an applicable
  educational program.
- "Placement Rate Employed in the Field" is calculated by dividing the number of graduates gainfully employed in the field by the number of graduates available for employment.
- "Number of Graduates Taking Exam" is the number of graduates who took the first available exam in the reported calendar year.
- "First Available Exam Date" is the date for the first available exam after a student completed a program.
- "Passage Rate" is calculated by dividing the number of graduates who passed the exam by the number of graduates who took the reported licensing exam.
- "Number Who Passed First Available Exam" is the number of graduates who took and passed the first available licensing exam after completing the program.
- "Salary" is as reported by graduate or graduate's employer.
- "No Salary Information Reported" is the number of graduates for whom, after making reasonable attempts, the school was not able to obtain salary information.





#### STUDENT'S RIGHT TO CANCEL

- 1. The student has the right to cancel and obtain a refund of charges paid through attendance at the first class session, or the seventh (7th) day after enrollment, whichever is later.
- 2. "Enrollment" as stated in No. 1 above is defined as the execution of an enrollment agreement signed by all required parties.
- 3. To provide all students in the same class with equal time to cancel after beginning the educational program and to comply with the California Bureau for Private Postsecondary Education (BPPE) requirement in No. 1 above, the College extends the cancellation period and requires that students exercise the right to cancel by the seventh (7th) calendar day after their scheduled program start date.
- 4. Students may withdraw from the School at any time after the cancellation period & receive a pro rata refund if they have completed 60 percent or less of the scheduled days in their program's current payment period through the last day of attendance. The refund will be less a registration or administration fee not to exceed \$150.00. If a Student has completed more than 60 percent of the period of attendance for which the Student was charged, the tuition is considered earned & the Student will not receive a refund.
- 5. Cancellation shall occur when the student provides notice of cancellation at the address of their respective campus. This can be communicated by mail, email or hand delivery.
- 6. A cancellation notice, if sent by mail, is effective when deposited in the mail properly addressed with proper postage.
- 7. A cancellation notice need not take any particular form and, however expressed, it is effective if it shows that the student no longer wishes to be bound by the Enrollment Agreement.
- 8. If an enrollment is cancelled, the school will refund any money paid by the student, less a registration/administration fee not to exceed \$150.00, & less deductions for equipment not returned in good condition, within 45 days after the notice of cancellation is received. Textbooks and Chromebooks which have been opened (e.g. shrink wrap removed, or removed from their original packaging) are not returnable and cannot be refunded, regardless of condition.
- 9. Any registration fee is non-refundable if the cancellation request is received more than 3 days after signing the enrollment agreement.
- 10. Upon cancellation, if the student has received Federal Student Financial Aid funds, the student is entitled to a refund of monies not paid from Federal Student Financial Aid program funds.



School Performance Fact Sheet Calendar Years 2018 & 2019

**Educational Program:** Pharmacy Technician **Program Length:** 9 months

## **On-Time Completion Rates (Graduation Rates)**

Includes data for the two calendar years prior to reporting.

Calendar Year	Number of Students Who Began the Program	Students Available for Graduation	Number of On- Time Graduates	On-Time Completion Rate
2018	17	17	11	65%
2019	1	1	1	100%

Student's Initials:	: Date:	
Initial only after y	you have had sufficient time to read and understand the information.	

#### Students Completing Within 150% of the Published Program Length

Calendar	Number of Students	Students Available	150% Graduates	150% Completion
Year	Who Began the Program	for Graduation		Rate
2018	17	17	12	71%
2019	1	1	1	100%

Student's Initials:	Date:
Initial only after you have had su	fficient time to read and understand the information.

# Job Placement Rates (includes data for the two calendar years prior to reporting)

Calendar Year	Number of Students Who Began the Program	Number of Graduates	Graduates Available for Employment	Graduates Employed in the Field	Placement Rate % Employed in the Field
2018	17	13	13	4	31%
2019	1	1	1	0	0%

The following information is available upon request from the Career Services Department or Campus Director: a list of the employment positions determined to be within this program's field of study, and used to calculate job placement rates.



## Gainfully Employed Categories (includes data for the two calendar years prior to reporting)

## Part-Time vs. Full-Time Employment

Calendar Year	Graduate Employed in the Field 20-29 Hours Per Week	Graduates Employed in the Field at Least 30 Hours Per Week	Total Graduates Employed in the Field
2018	0	4	4
2019	0	0	0

# **Single Position vs. Concurrent Aggregated Position**

Calendar Year	Graduates Employed in the Field in a Single Position	Graduates Employed in the Field in Concurrent Aggregated Positions	Total Graduates Employed in the Field
2018	4	0	4
2019	0	0	0

# **Self-Employed / Freelance Position**

Calendar Year	Graduates Employed who are Self Employed or Working Freelance	Total Graduates Employed in the Field
2018	0	4
2019	0	0

# **Institution Employment**

Calendar	Graduates Employed in the Field who are Employed by the	<b>Total Graduates</b>
Year	Institution, an Employer Owned by the Institution, or an Employer who Shares Ownership with the Institution	Employed in the Field
2018	0	4
2019	0	0

Student's Initials:	Date:	<del></del>
Initial and after you have b	ad aufficient time to read	and understand the infe

Initial only after you have had sufficient time to read and understand the information

**Branch of Fremont Main Campus** 



#### <u>License Examination Pass Rates (includes data for the two calendar year prior to reporting)</u>

Calendar Year	Number of Graduates in Calendar Year	Number of Graduates Taking Exam	Number Who Passed First Available Exam	Number Who Failed First Available Exam	Pass Rate
2018	**	**	**	**	**
2019	**	**	**	**	**

\*\*This program does not lead to employment requiring licensure.

Student's Initials: Date: Initial only after you have had sufficient time to read and understand the information. Salary and Wage Information (includes data for the two calendar years prior to reporting) Graduates Graduates \$20,001 \$25,001 \$30,001 No Salary Calendar Available for **Employed** in Information Year **Employment** Field \$25,000 \$30,000 \$35,000 Reported 2018 13 4 0 1 3 0 0 2019 1 0 0 0 0 A list of sources used to substantiate salary disclosures is available from the school. This information can be obtained upon request from the Career Services Department or Campus Director. Student's Initials: Date: Initial only after you have had sufficient time to read and understand the information. **Cost of Education Program** Total charges for the program for students completing on-time in 2019: \$15,180.00. Additional charges may be incurred if the program is not completed on-time. Total charges for the program for students completing on-time in 2018: \$15,180.00. Additional charges may be incurred if the program is not completed on-time. Date: \_\_\_\_ Student's Initials: Initial only after you have had sufficient time to read and understand the information.





#### **Federal Student Loan Debt**

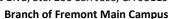
Calendar	Most recent three	The average amount	The percentage of	The percentage of
Year	year cohort default	of federal student loan	graduates in	enrolled students in
	rate, as reported by	debt of 2018/2019	2018/2019 who took	2018/2019 receiving
	the United State	graduates who took	out federal student	federal student
	Department of	out federal student	loans to pay for this	loans to pay for this
	Education <sup>1</sup>	loans at this institution	program	program
2018	10.4%	\$6,016	69%	77%
2019	10%	\$9,444	100%	100%

<sup>1</sup>The percentage of students who defaulted on their federal student loans is called the Cohort Default Rate (CDR). It shows the percentage of this school's students who were more than 270 days (9 months) behind on their federal student loans within three years of when the first payment was due. This is the most recent CDR reported by the U.S. Department of Education for the OPEID of this institution.

This fact sheet is filed with the Bureau for Private Postsecondary Education. Regardless of any information you may have relating to completion rates, placement rates, starting salaries, or license exam passage rates, this fact sheet contains the information as calculated pursuant to state law.

Any questions a student may have regarding this fact sheet that have not been satisfactorily answered by the institution may be directed to the Bureau for Private Postsecondary Education at 1747 N. Market Blvd. Ste 225 Sacramento, CA 95834 or P.O. Box 980818, West Sacramento, CA 95798-0818, www.bppe.ca.gov, toll-free phone number (888) 370-7589 or fax (916) 263-1897.

Student Name – Print	-	
Student Signature	Date	
School Official	 Date	





#### **Definitions:**

- "Number of Students Who Began the Program" means the number of students who began a program who were scheduled to complete the program within 100% of the published program length within the reporting calendar year and excludes all students who cancelled during the cancellation period.
- "Students Available for Graduation" is the number of students who began the program minus the number of students who have died, been incarcerated, or been called to active military duty.
- "Number of On-time Graduates" is the number of students who completed the program within 100% of the published program length within the reporting calendar year.
- "On-time Completion Rate" is the number of on-time graduates divided by the number of students available for graduation.
- "150% Graduates" is the number of students who completed the program within 150% of the program length (includes on-time graduates).
- "150% Completion Rate" is the number of students who completed the program in the reported calendar year within 150% of the published program length, including on-time graduates, divided by the number of students available for graduation.
- "Graduates Available for Employment" means the number of graduates minus the number of graduates unavailable for employment.
- "Graduates Unavailable for Employment" means the graduates who, after graduation, die, become
  incarcerated, are called to active military duty, are international students that leave the United States or
  do not have a visa allowing employment in the United States, or are continuing their education in an
  accredited or bureau-approved postsecondary institution.
- "Graduates Employed in the Field" means graduates who beginning within six months after a student
  completes the applicable educational program are gainfully employed, whose employment has been
  reported, and for whom the institution has documented verification of employment. For occupations for
  which the state requires passing an examination, the six months period begins after the announcement of
  the examination results for the first examination available after a student completes an applicable
  educational program.
- "Placement Rate Employed in the Field" is calculated by dividing the number of graduates gainfully employed in the field by the number of graduates available for employment.
- "Number of Graduates Taking Exam" is the number of graduates who took the first available exam in the reported calendar year.
- "First Available Exam Date" is the date for the first available exam after a student completed a program.
- "Passage Rate" is calculated by dividing the number of graduates who passed the exam by the number of graduates who took the reported licensing exam.
- "Number Who Passed First Available Exam" is the number of graduates who took and passed the first available licensing exam after completing the program.
- "Salary" is as reported by graduate or graduate's employer.
- "No Salary Information Reported" is the number of graduates for whom, after making reasonable attempts, the school was not able to obtain salary information.



**Branch of Fremont Main Campus** 

#### STUDENT'S RIGHT TO CANCEL

- 1. The student has the right to cancel and obtain a refund of charges paid through attendance at the first class session, or the seventh (7th) day after enrollment, whichever is later.
- 2. "Enrollment" as stated in No. 1 above is defined as the execution of an enrollment agreement signed by all required parties.
- 3. To provide all students in the same class with equal time to cancel after beginning the educational program and to comply with the California Bureau for Private Postsecondary Education (BPPE) requirement in No. 1 above, the College extends the cancellation period and requires that students exercise the right to cancel by the seventh (7th) calendar day after their scheduled program start date.
- 4. Students may withdraw from the School at any time after the cancellation period & receive a pro rata refund if they have completed 60 percent or less of the scheduled days in their program's current payment period through the last day of attendance. The refund will be less a registration or administration fee not to exceed \$150.00. If a Student has completed more than 60 percent of the period of attendance for which the Student was charged, the tuition is considered earned & the Student will not receive a refund.
- 5. Cancellation shall occur when the student provides notice of cancellation at the address of their respective campus. This can be communicated by mail, email or hand delivery.
- 6. A cancellation notice, if sent by mail, is effective when deposited in the mail properly addressed with proper postage.
- 7. A cancellation notice need not take any particular form and, however expressed, it is effective if it shows that the student no longer wishes to be bound by the Enrollment Agreement.
- 8. If an enrollment is cancelled, the school will refund any money paid by the student, less a registration/administration fee not to exceed \$150.00, & less deductions for equipment not returned in good condition, within 45 days after the notice of cancellation is received. Textbooks and Chromebooks which have been opened (e.g. shrink wrap removed, or removed from their original packaging) are not returnable and cannot be refunded, regardless of condition.
- 9. Any registration fee is non-refundable if the cancellation request is received more than 3 days after signing the enrollment agreement.
- 10. Upon cancellation, if the student has received Federal Student Financial Aid funds, the student is entitled to a refund of monies not paid from Federal Student Financial Aid program funds.



School Performance Fact Sheet

Calendar Years 2018 & 2019
Educational Program: Vocational Nursing Program Lengths: 1620 Hours

## **On-Time Completion Rates (Graduation Rates)**

Includes data for the two calendar years prior to reporting.

Calendar Year	Number of Students Who Began the Program	Students Available for Graduation	Number of On- Time Graduates	On-Time Completion Rate
2018	204	204	113	55%
2019	216	216	147	68%

Student's Initials:	Date:	
Initial only after you have	had sufficient time to read:	and understand the information

# Students Completing Within 150% of the Published Program Length

Calendar	Number of Students	Students Available	150% Graduates	150% Completion
Year	Who Began the Program	for Graduation		Rate
2018	204	204	159	78%
2019	216	216	147	81%

Student's Initials:	Date:	
Initial only after you have had	ufficient time to read and understand t	he information.

# Job Placement Rates (includes data for the two calendar years prior to reporting)

Calendar Year	Number of Students Who Began the Program	Number of Graduates	Graduates Available for Employment	Graduates Employed in the Field	Placement Rate % Employed in the Field
2018	204	172	162	127	78%
2019	216	180	174	115	66%

The following information is available upon request from the Career Services Department or Campus Director: a list of the employment positions determined to be within this program's field of study, and used to calculate job placement rates.



# Gainfully Employed Categories (includes data for the two calendar years prior to reporting)

## Part-Time vs. Full-Time Employment

Calendar Year	Graduate Employed in the Field 20-29 Hours Per Week	Graduates Employed in the Field at Least 30 Hours Per Week	Total Graduates Employed in the Field
2018	1	126	127
2019	0	115	115

# **Single Position vs. Concurrent Aggregated Position**

Calendar Year	Graduates Employed in the Field in a Single Position	Graduates Employed in the Field in Concurrent Aggregated Positions	Total Graduates Employed in the Field
2018	137	0	127
2019	115	0	115

# **Self-Employed / Freelance Position**

Calendar Year	Graduates Employed who are Self Employed or Working Freelance	Total Graduates Employed in the Field
2018	0	127
2019	0	115

# **Institution Employment**

Calendar Year	Graduates Employed in the Field who are Employed by the Institution, an Employer Owned by the Institution, or an Employer who Shares Ownership with the Institution	Total Graduates Employed in the Field
2018	0	127
2019	0	115

Student's Initials	:	Date:		
Initial only after	you have had sufficion	ent time to read an	d understand th	e information



# License Examination Pass Rates (includes data for the two calendar year prior to reporting)

Calendar Year	Number of Graduates in Calendar Year	Number of Graduates Taking Exam	Number Who Passed First Available Exam	Number Who Failed First Available Exam	Pass Rate
2018	172	157	132	25	84%
2019	180	152	125	27	82%

Licensure examination passage data is not available from the state agency administering the examination. We are unable to collect data from 43 graduates.

Student's Initials:	Date:	
Initial only after you hav	e had sufficient time to r	ead and understand the information.

# Salary and Wage Information (includes data for the two calendar years prior to reporting)

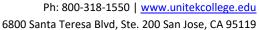
Calendar Year	Graduates Available for Employment	Graduates Employed in Field	\$45,001 - \$50,000	\$50,001 - \$55,000	\$55,001 - \$60,000	\$60,001 - \$65,000
2018	162	127	6	12	30	23
2019	174	115	3	1	17	28

Calendar Year	Graduates Available for Employment	Graduates Employed in Field	\$65,001 - \$70,000	\$70,001 - \$75,000	\$75,001 - \$80,000	\$80,001 - \$85,000
2018	162	127	5	3	0	3
2019	174	115	4	8	2	3

Calendar Year	Graduates Available for Employment	Graduates Employed in Field	\$85,001 - \$90,000	\$90,001 - \$95,000	No Salary Information Reported
2018	162	127	1	0	44
2019	174	115	0	0	49

A list of sources used to substantiate salary disclosures is available from the school. This information can be obtained upon request from the Career Services Department or Campus Director.

Student's Initials:	Date:	
Initial only after you have	had sufficient time to read	and understand the information.









# **Cost of Education Program**

Total charges for the program for students completing on-time in 2019: \$36,254.00. Additional charges may be incurred if the program is not completed on-time.

Total charges for the program for students completing on-time in 2018: \$34,485.00. Additional charges may be incurred if the program is not completed on-time.

Student's Initials:	Date:	
Initial only after you have	had sufficient time to read ar	nd understand the information.

**Branch of Fremont Main Campus** 



#### **Federal Student Loan Debt**


Calendar	Most recent three	The average amount	The percentage of	The percentage of
Year	year cohort default	of federal student loan	graduates in	enrolled students in
	rate, as reported by	debt of 2018/2019	2018/2019 who took	2018/2019 receiving
	the United State	graduates who took	out federal student	federal student
	Department of	out federal student	loans to pay for this	loans to pay for this
	Education <sup>1</sup>	loans at this institution	program	program
2018	10.4%	\$16,342	82%	81%
2019	10%	\$16,733	83%	81%

<sup>1</sup>The percentage of students who defaulted on their federal student loans is called the Cohort Default Rate (CDR). It shows the percentage of this school's students who were more than 270 days (9 months) behind on their federal student loans within three years of when the first payment was due. This is the most recent CDR reported by the U.S. Department of Education for the OPEID of this institution.

This fact sheet is filed with the Bureau for Private Postsecondary Education. Regardless of any information you may have relating to completion rates, placement rates, starting salaries, or license exam passage rates, this fact sheet contains the information as calculated pursuant to state law.

Any questions a student may have regarding this fact sheet that have not been satisfactorily answered by the institution may be directed to the Bureau for Private Postsecondary Education at 1747 N. Market Blvd. Ste 225 Sacramento, CA 95834 or P.O. Box 980818, West Sacramento, CA 95798-0818, www.bppe.ca.gov, toll-free phone number (888) 370-7589 or fax (916) 263-1897.

Student Name – Print		
Student Signature	Date	
School Official	 Date	





#### **Definitions:**

- "Number of Students Who Began the Program" means the number of students who began a program who were scheduled to complete the program within 100% of the published program length within the reporting calendar year and excludes all students who cancelled during the cancellation period.
- "Students Available for Graduation" is the number of students who began the program minus the number of students who have died, been incarcerated, or been called to active military duty.
- "Number of On-time Graduates" is the number of students who completed the program within 100% of the published program length within the reporting calendar year.
- "On-time Completion Rate" is the number of on-time graduates divided by the number of students available for graduation.
- "150% Graduates" is the number of students who completed the program within 150% of the program length (includes on-time graduates).
- "150% Completion Rate" is the number of students who completed the program in the reported calendar year within 150% of the published program length, including on-time graduates, divided by the number of students available for graduation.
- "Graduates Available for Employment" means the number of graduates minus the number of graduates unavailable for employment.
- "Graduates Unavailable for Employment" means the graduates who, after graduation, die, become
  incarcerated, are called to active military duty, are international students that leave the United States or
  do not have a visa allowing employment in the United States, or are continuing their education in an
  accredited or bureau-approved postsecondary institution.
- "Graduates Employed in the Field" means graduates who beginning within six months after a student
  completes the applicable educational program are gainfully employed, whose employment has been
  reported, and for whom the institution has documented verification of employment. For occupations for
  which the state requires passing an examination, the six months period begins after the announcement of
  the examination results for the first examination available after a student completes an applicable
  educational program.
- "Placement Rate Employed in the Field" is calculated by dividing the number of graduates gainfully employed in the field by the number of graduates available for employment.
- "Number of Graduates Taking Exam" is the number of graduates who took the first available exam in the reported calendar year.
- "First Available Exam Date" is the date for the first available exam after a student completed a program.
- "Passage Rate" is calculated by dividing the number of graduates who passed the exam by the number of graduates who took the reported licensing exam.
- "Number Who Passed First Available Exam" is the number of graduates who took and passed the first available licensing exam after completing the program.
- "Salary" is as reported by graduate or graduate's employer.
- "No Salary Information Reported" is the number of graduates for whom, after making reasonable attempts, the school was not able to obtain salary information.



**Branch of Fremont Main Campus** 

#### STUDENT'S RIGHT TO CANCEL

- 1. The student has the right to cancel and obtain a refund of charges paid through attendance at the first class session, or the seventh (7th) day after enrollment, whichever is later.
- 2. "Enrollment" as stated in No. 1 above is defined as the execution of an enrollment agreement signed by all required parties.
- 3. To provide all students in the same class with equal time to cancel after beginning the educational program and to comply with the California Bureau for Private Postsecondary Education (BPPE) requirement in No. 1 above, the College extends the cancellation period and requires that students exercise the right to cancel by the seventh (7th) calendar day after their scheduled program start date.
- 4. Students may withdraw from the School at any time after the cancellation period & receive a pro rata refund if they have completed 60 percent or less of the scheduled days in their program's current payment period through the last day of attendance. The refund will be less a registration or administration fee not to exceed \$150.00. If a Student has completed more than 60 percent of the period of attendance for which the Student was charged, the tuition is considered earned & the Student will not receive a refund.
- 5. Cancellation shall occur when the student provides notice of cancellation at the address of their respective campus. This can be communicated by mail, email or hand delivery.
- 6. A cancellation notice, if sent by mail, is effective when deposited in the mail properly addressed with proper postage.
- 7. A cancellation notice need not take any particular form and, however expressed, it is effective if it shows that the student no longer wishes to be bound by the Enrollment Agreement.
- 8. If an enrollment is cancelled, the school will refund any money paid by the student, less a registration/administration fee not to exceed \$150.00, & less deductions for equipment not returned in good condition, within 45 days after the notice of cancellation is received. Textbooks and Chromebooks which have been opened (e.g. shrink wrap removed, or removed from their original packaging) are not returnable and cannot be refunded, regardless of condition.
- 9. Any registration fee is non-refundable if the cancellation request is received more than 3 days after signing the enrollment agreement.
- 10. Upon cancellation, if the student has received Federal Student Financial Aid funds, the student is entitled to a refund of monies not paid from Federal Student Financial Aid program funds.





# School Performance Fact Sheet Calendar Years 2018 & 2019

Educational Program: Vocational Nursing Prerequisite Course Program Length: 1 month

## **On-Time Completion Rates (Graduation Rates)**

Includes data for the two calendar years prior to reporting.

Calendar Year	Number of Students Who Began the Program	Students Available for Graduation	Number of On- Time Graduates	On-Time Completion Rate
2018	244	244	216	89%
2019	317	317	280	88%

Student's Initials:	Date:
Initial only after you have had suffici	ent time to read and understand the information.

#### **Students Completing Within 150% of the Published Program Length**

Calendar Year	Number of Students Who Began the Program	Students Available for Graduation	150% Graduates	150% Completion Rate
2018	244	244	216	89%
2019	317	317	280	88%

Student's Initials:	Date:	
Initial only after you have had suff	ficient time to read and understand the information.	

# Job Placement Rates (includes data for the two calendar years prior to reporting)

Calendar Year	Number of Students Who Began the Program	Number of Graduates	Graduates Available for Employment	Graduates Employed in the Field	Placement Rate % Employed in the Field
2018	244	244	216	0	0
2019	317	280	280	0	0

As an avocational course required for admission to the Vocational Nursing program, this course does not lead to employment. The following information is available upon request from the Career Services Department or Campus Director: a list of the employment positions determined to be within this program's field of study, and used to calculate job placement rates.



# Gainfully Employed Categories (includes data for the two calendar years prior to reporting)

## **Part-Time vs. Full-Time Employment**

Calendar Year	Graduate Employed in the Field 20-29 Hours Per Week	Graduates Employed in the Field at Least 30 Hours Per Week	Total Graduates Employed in the Field
2018	0	0	0
2019	0	0	0

## **Single Position vs. Concurrent Aggregated Position**

Calendar Year	Graduates Employed in the Field in a Single Position	Graduates Employed in the Field in Concurrent Aggregated Positions	Total Graduates Employed in the Field
2018	0	0	0
2019	0	0	0

# **Self-Employed / Freelance Position**

Calendar Year	Graduates Employed who are Self Employed or Working Freelance	Total Graduates Employed in the Field	
2018	0	0	
2019	0	0	

# **Institution Employment**

Calendar Year	Graduates Employed in the Field who are Employed by the Institution, an Employer Owned by the Institution, or an Employer who Shares Ownership with the Institution	Total Graduates Employed in the Field
2018	0	0
2019	0	0

Student's Initials	: Date:	
Initial only after	you have had sufficient time to read	and understand the information



Student's Initials: \_\_\_\_\_

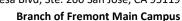
#### License Examination Pass Rates (includes data for the two calendar year prior to reporting)

Calendar Year	Number of Graduates in Calendar Year	Number of Graduates Taking Exam	Number Who Passed First Available Exam	Number Who Failed First Available Exam	Pass Rate
2018	**	**	**	**	**
2019	**	**	**	**	**

<sup>\*\*</sup>This program does not lead to employment requiring licensure. Student's Initials: Date: \_\_\_\_ Initial only after you have had sufficient time to read and understand the information. Salary and Wage Information (includes data for the two calendar years prior to reporting) Graduates Graduates \$20,001 \$25,001 \$30,001 \$35,001 No Salary Calendar Available for Information **Employed** in Year \$40,000 **Employment** Field \$25,000 \$30,000 \$35,000 Reported 2018 182 0 0 0 0 2019 280 0 0 0 0 0 0 A list of sources used to substantiate salary disclosures is available from the school. This information can be obtained upon request from the Career Services Department or Campus Director. Student's Initials: Date: Initial only after you have had sufficient time to read and understand the information. **Cost of Education Program** Total charges for the program for students completing on-time in 2019: \$1,655.00. Additional charges may be incurred if the program is not completed on-time. Total charges for the program for students completing on-time in 2018: \$3,150.00. Additional charges may be incurred if the program is not completed on-time.

Date: \_\_\_\_\_

Initial only after you have had sufficient time to read and understand the information.





#### **Federal Student Loan Debt**

Calendar	Most recent three	The average amount	The percentage of	The percentage of
Year	year cohort default	of federal student loan	graduates in	enrolled students in
	rate, as reported by	debt of 2018/2019	2018/2019 who took	2018/2019 receiving
	the United State	graduates who took	out federal student	federal student
	Department of	out federal student	loans to pay for this	loans to pay for this
	Education <sup>1</sup>	loans at this institution	program	program
2018	10.4%	\$0	0%	0%
2019	10%	\$0	0%	0%

<sup>1</sup>The percentage of students who defaulted on their federal student loans is called the Cohort Default Rate (CDR). It shows the percentage of this school's students who were more than 270 days (9 months) behind on their federal student loans within three years of when the first payment was due. This is the most recent CDR reported by the U.S. Department of Education for the OPEID of this institution.

This fact sheet is filed with the Bureau for Private Postsecondary Education. Regardless of any information you may have relating to completion rates, placement rates, starting salaries, or license exam passage rates, this fact sheet contains the information as calculated pursuant to state law.

Any questions a student may have regarding this fact sheet that have not been satisfactorily answered by the institution may be directed to the Bureau for Private Postsecondary Education at 1747 N. Market Blvd. Ste 225 Sacramento, CA 95834 or P.O. Box 980818, West Sacramento, CA 95798-0818, www.bppe.ca.gov, toll-free phone number (888) 370-7589 or fax (916) 263-1897.

Student Name – Print		
Student Signature	Date	
 School Official	 Date	





#### **Definitions:**

- "Number of Students Who Began the Program" means the number of students who began a program who were scheduled to complete the program within 100% of the published program length within the reporting calendar year and excludes all students who cancelled during the cancellation period.
- "Students Available for Graduation" is the number of students who began the program minus the number of students who have died, been incarcerated, or been called to active military duty.
- "Number of On-time Graduates" is the number of students who completed the program within 100% of the published program length within the reporting calendar year.
- "On-time Completion Rate" is the number of on-time graduates divided by the number of students available for graduation.
- "150% Graduates" is the number of students who completed the program within 150% of the program length (includes on-time graduates).
- "150% Completion Rate" is the number of students who completed the program in the reported calendar year within 150% of the published program length, including on-time graduates, divided by the number of students available for graduation.
- "Graduates Available for Employment" means the number of graduates minus the number of graduates unavailable for employment.
- "Graduates Unavailable for Employment" means the graduates who, after graduation, die, become
  incarcerated, are called to active military duty, are international students that leave the United States or
  do not have a visa allowing employment in the United States, or are continuing their education in an
  accredited or bureau-approved postsecondary institution.
- "Graduates Employed in the Field" means graduates who beginning within six months after a student
  completes the applicable educational program are gainfully employed, whose employment has been
  reported, and for whom the institution has documented verification of employment. For occupations for
  which the state requires passing an examination, the six months period begins after the announcement of
  the examination results for the first examination available after a student completes an applicable
  educational program.
- "Placement Rate Employed in the Field" is calculated by dividing the number of graduates gainfully employed in the field by the number of graduates available for employment.
- "Number of Graduates Taking Exam" is the number of graduates who took the first available exam in the reported calendar year.
- "First Available Exam Date" is the date for the first available exam after a student completed a program.
- "Passage Rate" is calculated by dividing the number of graduates who passed the exam by the number of graduates who took the reported licensing exam.
- "Number Who Passed First Available Exam" is the number of graduates who took and passed the first available licensing exam after completing the program.
- "Salary" is as reported by graduate or graduate's employer.
- "No Salary Information Reported" is the number of graduates for whom, after making reasonable attempts, the school was not able to obtain salary information.





#### STUDENT'S RIGHT TO CANCEL

- 1. The student has the right to cancel and obtain a refund of charges paid through attendance at the first class session, or the seventh (7th) day after enrollment, whichever is later.
- 2. "Enrollment" as stated in No. 1 above is defined as the execution of an enrollment agreement signed by all required parties.
- 3. To provide all students in the same class with equal time to cancel after beginning the educational program and to comply with the California Bureau for Private Postsecondary Education (BPPE) requirement in No. 1 above, the College extends the cancellation period and requires that students exercise the right to cancel by the seventh (7th) calendar day after their scheduled program start date.
- 4. Students may withdraw from the School at any time after the cancellation period & receive a pro rata refund if they have completed 60 percent or less of the scheduled days in their program's current payment period through the last day of attendance. The refund will be less a registration or administration fee not to exceed \$150.00. If a Student has completed more than 60 percent of the period of attendance for which the Student was charged, the tuition is considered earned & the Student will not receive a refund.
- 5. Cancellation shall occur when the student provides notice of cancellation at the address of their respective campus. This can be communicated by mail, email or hand delivery.
- 6. A cancellation notice, if sent by mail, is effective when deposited in the mail properly addressed with proper postage.
- 7. A cancellation notice need not take any particular form and, however expressed, it is effective if it shows that the student no longer wishes to be bound by the Enrollment Agreement.
- 8. If an enrollment is cancelled, the school will refund any money paid by the student, less a registration/administration fee not to exceed \$150.00, & less deductions for equipment not returned in good condition, within 45 days after the notice of cancellation is received. Textbooks and Chromebooks which have been opened (e.g. shrink wrap removed, or removed from their original packaging) are not returnable and cannot be refunded, regardless of condition.
- 9. Any registration fee is non-refundable if the cancellation request is received more than 3 days after signing the enrollment agreement.
- 10. Upon cancellation, if the student has received Federal Student Financial Aid funds, the student is entitled to a refund of monies not paid from Federal Student Financial Aid program funds.