

SCHOOL PERFORMANCE FACT SHEET CALENDAR YEARS 2018 & 2019

Los Angeles Extension Program 10 Month Program

On-Time Completion Rates (Graduation Rates)

Includes data for the two calendar years prior to reporting.

Calendar Year	Number of Students Who Began the Program	Students Available for Graduation	Number of On- Time Graduates	On-Time Completion Rate
2018	16	16	16	100
2019	10	10	10	100

Student's Initials:	Date:		
Initial only after you	have had sufficient tin	ne to read and underst	and the information.

150% TABLE OPTIONAL ↓**NOT APPLICABLE**

Students Completing Within 150% of the Published Program Length

Calendar	Number of Students	Students	150%	150%
Year	Who Began the	Available for	Graduates	Completion Rate
	Program	Graduation		
2018	N/A	N/A	N/A	N/A
2019	N/A	N/A	N/A	N/A
**20XX				
**20XY				

^{**}Included if the program is more than one year in length.

Student's Initials	::Date:	
Initial only after	you have had sufficient time to	read and understand the information.

Published: December 1, 2020

Page 1 of 45



Job Placement Rates (includes data for the two calendar years prior to reporting): Not Applicable. This Program Does Not Lead To Employment.

Calendar	Number of	Number of	Graduates	Graduates	Placement Rate %
Year	Students	Graduates	Available for	Employed in the	Employed in the
	Who		Employment	Field	Field
	Began				
	Program				
2018	N/A	N/A	N/A	N/A	N/A
2019	N/A	N/A	N/A	N/A	N/A

You may obtain from the institution a list of the employment positions determined to be in the field for which a student received education and training. (Insert how student can obtain this information.)

Gainfully Employed Categories (includes data for the two calendar years prior to reporting): Not Applicable. This Program Does Not Lead To Employment.

Part-Time vs. Full-Time Employment

Calendar Year	Graduate Employed in the Field 20-29 Hours Per Week	Graduates Employed in the Field at Least 30 Hours Per Week	Total Graduates Employed in the Field
2018	N/A	N/A	N/A
2019	N/A	N/A	N/A

Single Position vs. Concurrent Aggregated Position Not Applicable. This Program Does Not Lead To Employment.

Calendar Year	Graduates Employed in the Field in a Single	Graduates Employed in the Field in Concurrent Aggregated Positions	Total Graduates Employed in the Field
2018	N/A	N/A	N/A
2019	N/A	N/A	N/A

Published : December 1, 2020

Page 2 of 45



Self-Employed / Freelance Positions

Not Applicable. This Program Does Not Lead To Employment.

Calendar Year	Graduates Employed who are Self-	Total Graduates	
	Employed or Working Freelance	Employed in the Field	
2018	N/A	N/A	
2019	N/A	N/A	

Institutional Employment

Not Applicable. This Program Does Not Lead To Employment.

Calendar Year	Graduates Employed in the Field who are Employed by the Institution, an Employer Owned by the Institution, or an Employer who Shares Ownership with the Institution.	Total Graduates Employed in the Field
2018	N/A	N/A
2019	N/A	N/A

Student's	Initials	:Date:		
Initial only	after y	ou have had sufficient ti	me to read and	understand the information.

IF the majority of graduates from this program obtain jobs in self-employment or freelance work add:

This program may result in freelance or self-employment.

- The work available to graduates of this program is usually for freelance or self-employment.
- This type of work may not be consistent.
- The period of employment can range from one day to weeks to several months.
- Hours worked in a day or week may be more or less than the traditional 8 hour work day or 40 hour work week.
- You can expect to spend unpaid time expanding your networks, advertising, promoting your services, or honing your skills.
- Once graduates begin to work freelance or are self-employed, they will be asked to provide documentation that they
 are employed as such so that they may be counted as placed for our job placement records.
- Students initialing this disclosure understand that either a majority or all of this school's graduates are employed in this manner and understand what comprises this work style.

Student's Initials:	_Date:
Only initial after you have	had sufficient time to read and understand the information.

Published : December 1, 2020

Page 3 of 45



<u>License Examination Passage Rates (includes data for the two calendar years prior to reporting)</u>: Not Applicable. This Program Does Not Require State Licenure.

First Available Exam Date	Date Exam Results Announced	Number of Graduates in Calendar Year	Number of Graduates Taking Exam	Number Who Passed Exam	Number Who Failed Exam	Passage Rate
mm/dd/yyyy						
mm/dd/yyyy						
mm/dd/yyyy		N/A	N/A	N/A	N/A	N/A
mm/dd/yyyy						
mm/dd/yyyy						
mm/dd/yyyy						
mm/dd/yyyy		N/A	N/A	N/A	N/A	N/A
mm/dd/yyyy						

Licensure examination passage data is not available from the state agency administering the examination. We are unable to collect data from # graduates.

Student's Initials:	Date:
Initial only after you have h	ad sufficient time to read and understand the information.

This Program Does Not Require State Licensure.

Calendar	Number of	Number of	Number Who	Number Who	Passage
Year	Graduates in Calendar Year	Graduates Taking Exam	Passed First Available Exam	Failed First Available	Rate
			Exam	Exam	
2018	N/A	N/A	N/A	N/A	N/A
2019					

Licensure examination passage data is not available from the state agency administering the examination. We are unable to collect data from # graduates.

Student's Initials:	_Date:
Initial only after you have h	nad sufficient time to read and understand the information.

Published: December 1, 2020

Page 4 of 45



Salary and Wage Information (includes data for the two calendar years prior to reporting) – Not Applicable. This Program Does Not Lead To Employment.

Annual salary and wages reported for graduates employed in the field.

Calendar Year	Graduates Available for Employment	Graduates Employed in Field	-	\$35,001 - \$40,000	-	•	No Salary Information Reported
2018	N/A	N/A	N/A	N/A	N/A	N/A	N/A
2019	N/A	N/A	N/A	N/A	N/A	N/A	N/A

A list of sources used to substantiate salary disclosures is available from the school. (Insert how student can obtain this information.)

Student's Initials:	_Date:
Initial only after you have h	nad sufficient time to read and understand the information.

Cost of Educational Program

Total charges for the program for students completing on time in 2018: Licensed \$600, Pre-Licensed \$500 Total charges may be higher for students that do not complete on time.

Total charges for the program for students completing on time in 2019: Licensed \$600, Pre-Licensed \$500 charges may be higher for students that do not complete on time.

Student's Initials:	:Date:		
Initial only after y	ou have had sufficient tin	ne to read and understand the inforn	nation.

Federal Student Loan Debt - N/A

Calendar Year(s)	Most recent three year cohort default rate, as reported by the United State Department of Education.1	The percentage of enrolled students in 20XX/XY receiving federal student loans to pay for this program.	The percentage of graduates in 20XX/XY who took out federal student loans to pay for this program.	The average amount of federal student loan debt of 20XX/XY graduates who tookout federal student loans at this institution.
2018	N/A	N/A	N/A	N/A
2019	N/A	N/A	N/A	N/A

¹The percentage of students who defaulted on their federal student loans is called the Cohort Default Rate (CDR). It shows the percentage of this school's students who were more than 270 days (9 months) behind on their federal student loans within three years of when the first payment was due. This is the most recent CDR reported by the U.S. Department of Education.

Published: December 1, 2020

Page 5 of 45



Student's Initials:Date: Initial only after you have had sufficient time to read and understan	d the information.
Students at ICP are not eligible for federal student loans. The U.S. Depinstitution does not meet the criteria that would allow its students to particular.	
Student's Initials:Date: Initial only after you have had sufficient time to read and understan	d the information.
This fact sheet is filed with the Bureau for Private Postsecondary Educated relating to completion rates, placement rates, starting salaries, or licens information as calculated pursuant to state law.	
Any questions a student may have regarding this fact sheet that have may be directed to the Bureau for Private Postsecondary Education a CA 95834, www.bppe.ca.gov, Toll Free (888) 370-7589, Fax (916) 263-	t 1747 North Market Blvd., Suite 225, Sacramento,
Student Name - Print	
Student Signature	Date
School Official	Date

Published : December 1, 2020

Page 6 of 45



Definitions

- "Number of Students Who Began the Program" means the number of students who began a program who were scheduled to complete the program within 100% of the published program length within the reporting calendar year and excludes all students who cancelled during the cancellation period.
- "Students Available for Graduation" is the number of students who began the program minus the number of students who have died, been incarcerated, or been called to active military duty.
- "Number of On-time Graduates" is the number of students who completed the program within 100% of the published program length within the reporting calendar year.
- "On-time Completion Rate" is the number of on-time graduates divided by the number of students available for graduation.
- "150% Graduates" is the number of students who completed the program within 150% of the program length (includes on-time graduates).
- "150% Completion Rate" is the number of students who completed the program in the reported calendar year within 150% of the published program length, including on-time graduates, divided by the number of students available for graduation.
- "Graduates Available for Employment" means the number of graduates minus the number of graduates unavailable for employment.
- "Graduates Unavailable for Employment" means the graduates who, after graduation, die, become incarcerated, are
 called to active military duty, are international students that leave the United States or do not have a visa allowing
 employment in the United States, or are continuing their education in an accredited or bureau-approved
 postsecondary institution.
- "Graduates Employed in the Field" means graduates who beginning within six months after a student completes the applicable educational program are gainfully employed, whose employment has been reported, and for whom the institution has documented verification of employment. For occupations for which the state requires passing an examination, the six months period begins after the announcement of the examination results for the first examination available after a student completes an applicable educational program.
- "Placement Rate Employed in the Field" is calculated by dividing the number of graduates gainfully employed in the field by the number of graduates available for employment.
- "Number of Graduates Taking Exam" is the number of graduates who took the first available exam in the reported calendar year.

Published: December 1, 2020

Page 7 of 45



- "First Available Exam Date" is the date for the first available exam after a student completed a program.
- "Passage Rate" is calculated by dividing the number of graduates who passed the exam by the number of graduates who took the reported licensing exam.
- "Number Who Passed First Available Exam" is the number of graduates who took and passed the first available licensing exam after completing the program.
- "Salary" is as reported by graduate or graduate's employer.
- "No Salary Information Reported" is the number of graduates for whom, after making reasonable attempts, the school was not able to obtain salary information.

Published: December 1, 2020

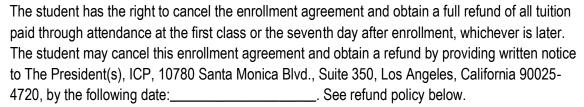
Page 8 of 45



STUDENT'S RIGHT TO CANCEL

- Cancellation disclosure from Enrollment Agreement shall be provided on a separate document in 12point type and 1.15 spacing.
 - Caption shall state "STUDENT'S RIGHT TO CANCEL" in bolded 14 point type

A. STUDENT'S RIGHT TO CANCEL



Published: December 1, 2020

Page 9 of 45



SCHOOL PERFORMANCE FACT SHEET CALENDAR YEARS 2018 & 2019

Saturday Series Program Pasadena

On-Time Completion Rates (Graduation Rates)

Includes data for the two calendar years prior to reporting.

Calendar Year	Number of Students Who Began the Program	Students Available for Graduation	Number of On- Time Graduates	On-Time Completion Rate
2018	5	5	5	100
2019	9	9	9	100

Student's Initials:	Date:		
Initial only after you	have had sufficient tin	ne to read and underst	and the information.

150% TABLE OPTIONAL ↓N/A

Students Completing Within 150% of the Published Program Length

Calendar Year	Number of Students Who Began the Program	Students Available for Graduation	150% Graduates	150% Completion Rate
2018	N/A	N/A	N/A	N/A
2019	N/A	N/A	N/A	N/A
**20XX				7 4/7 4
**20XY				

	,	9

**Included if the program is more than one year in length.

Student's Initials:_	Date:		
Initial only after yo	u have had sufficient tim	ne to read and understand	d the information.

Published: December 1, 2020

Page 10 of 45



Job Placement Rates (includes data for the two calendar years prior to reporting) Not Applicable. This Program Does Not Lead To Employment.

Calendar	Number of	Number of	Graduates	Graduates	Placement Rate %
Year	Students	Graduates	Available for	Employed in the	Employed in the
	Who		Employment	Field	Field
	Began				
	Program				
2018	N/A	N/A	N/A	N/A	N/A
2019	N/A	N/A	N/A	N/A	N/A

You may obtain from the institution a list of the employment positions determined to be in the field for which a student received education and training. (Insert how student can obtain this information.)

Gainfully Employed Categories (includes data for the two calendar years prior to reporting): Not Applicable. This Program Does Not Lead To Employment.

Part-Time vs. Full-Time Employment

Calendar Year	Graduate Employed in the Field 20-29 Hours Per Week	Graduates Employed in the Field at Least 30 Hours Per Week	Total Graduates Employed in the Field
2018	N/A	N/A	N/A
2019	N/A	N/A	N/A

Single Position vs. Concurrent Aggregated Position

Not Applicable. This Program Does Not Lead To Employment.

Calendar Year	Graduates Employed in the Field in a Single Position	Graduates Employed in the Field in Concurrent Aggregated Positions	Total Graduates Employed in the Field
2018	N/A	N/A	N/A
2019	N/A	N/A	N/A

Published : December 1, 2020

Page 11 of 45



Self-Employed / Freelance Positions Not Applicable. This Program Does Not Lead To Employment.

Calendar Year	Graduates Employed who are Self- Employed or Working Freelance	Total Graduates Employed in the Field
2018	N/A	N/A
2019	N/A	N/A

Institutional Employment Not Applicable. This Program Does Not Lead To Employment.

Calendar Year	Graduates Employed in the Field who are Employed by the Institution, an Employer Owned by the Institution, or an Employer who Shares Ownership with the Institution.	Total Graduates Employed in the Field
2018	N/A	N/A
2019	N/A	N/A

Student's	Initials	:Date:		
Initial only	after y	ou have had sufficient ti	me to read and	understand the information.

IF the majority of graduates from this program obtain jobs in self-employment or freelance work add:

This program may result in freelance or self-employment.

- The work available to graduates of this program is usually for freelance or self-employment.
- This type of work may not be consistent.
- The period of employment can range from one day to weeks to several months.
- Hours worked in a day or week may be more or less than the traditional 8 hour work day or 40 hour work week.
- You can expect to spend unpaid time expanding your networks, advertising, promoting your services, or honing your skills.
- Once graduates begin to work freelance or are self-employed, they will be asked to provide documentation that they
 are employed as such so that they may be counted as placed for our job placement records.
- Students initialing this disclosure understand that either a majority or all of this school's graduates are employed in this manner and understand what comprises this work style.

Student's Initials:	_Date:
Only initial after you have	had sufficient time to read and understand the information.

Published: December 1, 2020



<u>License Examination Passage Rates (includes data for the two calendar years prior to reporting)</u>
Not Applicable. This Program Does Not prepare Students For Licensure.

First Available Exam Date	Date Exam Results Announced	Number of Graduates in Calendar Year	Number of Graduates Taking Exam	Number Who Passed Exam	Number Who Failed Exam	Passage Rate
mm/dd/yyyy						
mm/dd/yyyy						
mm/dd/yyyy		N/A	N/A	N/A	N/A	N/A
mm/dd/yyyy					14/7 (14// \
mm/dd/yyyy						
mm/dd/yyyy						
mm/dd/yyyy		N/A	N/A	N/A	N/A	N/A
mm/dd/yyyy						-

Licensure examination passage data is not available from the state agency administering the examination. We are unable to collect data from # graduates.

Student's	Initials	:	_Date:					
Initial only	y after y	you have l	nad sufficie	nt time to	read and	understand	the inforr	nation.

Not Applicable. This Program Does Not Prepare Students For Licensure

Calendar	Number of	Number of	Number Who	Number Who	Passage
Year	Graduates in Calendar Year	Graduates Taking Exam	Passed First Available Exam Exam	Failed First Available Exam	Rate
2018	N/A	N/A	N/A	N/A	N/A
2019	N/A	N/A	N/A	N/A	N/A

Licensure examination passage data is not available from the state agency administering the examination. We are unable to collect data from # graduates.

Student's Initials:	_Date:
Initial only after you have h	and sufficient time to read and understand the information

Published : December 1, 2020

Page 13 of 45



Salary and Wage Information (includes data for the two calendar years prior to reporting) – Not Applicable. This Program Does Not Lead to Employment.

Annual salary and wages reported for graduates employed in the field.

Calendar	Graduates	Graduates	\$20,001	\$35,001	\$40,001	\$45,001	No Salary
Year	Available for	Employed in	-	-	-	-	Information
	Employment	Field	\$25,000	\$40,000	\$45,000	\$50,000	Reported
2018	N/A	N/A	N/A	N/A	N/A	N/A	N/A
2019	N/A	N/A	N/A	N/A	N/A	N/A	N/A

A list of sources used to substantiate salary disclosures is available from the school. (Insert how student can obtain this information.)

	<u> </u>
Student's Initials:	Date:
Initial only after you have	had sufficient time to read and understand the information.

Cost of Educational Program

Total charges for the program for students completing on time in 2018: Licensed \$605, Pre-Licensed \$515 Total charges may be higher for students that do not complete on time.

Total charges for the program for students completing on time in 2019: Licensed \$605, Pre-Licensed \$515 charges may be higher for students that do not complete on time.

Student's Initials:	Date:
Initial only after you have h	nad sufficient time to read and understand the information.

Federal Student Loan Debt – N/A

Calendar Year(s)	Most recent three year cohort default rate, as reported by the United State Department of Education. ¹	The percentage of enrolled students in 20XX/XY receiving federal student loans to pay for this program.	The percentage of graduates in 20XX/XY who took out federal student loans to pay for this program.	The average amount of federal student loan debt of 20XX/XY graduates who tookout federal student loans at this institution.
2018	N/A	N/A	N/A	N/A
2019	N/A	N/A	N/A	N/A

¹The percentage of students who defaulted on their federal student loans is called the Cohort Default Rate (CDR). It shows the percentage of this school's students who were more than 270 days (9 months) behind on their federal student loans within three years of when the first payment was due. This is the most recent CDR reported by the U.S. Department of Education.

Published: December 1, 2020

Page 14 of 45



Student's Initials:Date: Initial only after you have had sufficient time to read and understan	d the information.
Students at ICP are not eligible for federal student loans. The U.S. Departmental particular and the criteria that would allow its students to particular that would be allowed the particular that we wo	
Student's Initials:Date:	d the information.
This fact sheet is filed with the Bureau for Private Postsecondary Educated relating to completion rates, placement rates, starting salaries, or licens information as calculated pursuant to state law.	
Any questions a student may have regarding this fact sheet that institution may be directed to the Bureau for Private Postsecond 225, Sacramento, CA 95834, www.bppe.ca.gov, Toll Free (888) 370-75	ary Education at 1747 North Market Blvd., Suite
Student Name - Print	
Student Signature	Date
School Official	Date

Published: December 1, 2020

Page 15 of 45



Definitions

- "Number of Students Who Began the Program" means the number of students who began a program who were scheduled to complete the program within 100% of the published program length within the reporting calendar year and excludes all students who cancelled during the cancellation period.
- "Students Available for Graduation" is the number of students who began the program minus the number of students who have died, been incarcerated, or been called to active military duty.
- "Number of On-time Graduates" is the number of students who completed the program within 100% of the published program length within the reporting calendar year.
- "On-time Completion Rate" is the number of on-time graduates divided by the number of students available for graduation.
- "150% Graduates" is the number of students who completed the program within 150% of the program length (includes on-time graduates).
- "150% Completion Rate" is the number of students who completed the program in the reported calendar year within 150% of the published program length, including on-time graduates, divided by the number of students available for graduation.
- "Graduates Available for Employment" means the number of graduates minus the number of graduates unavailable for employment.
- "Graduates Unavailable for Employment" means the graduates who, after graduation, die, become incarcerated, are
 called to active military duty, are international students that leave the United States or do not have a visa allowing
 employment in the United States, or are continuing their education in an accredited or bureau-approved
 postsecondary institution.
- "Graduates Employed in the Field" means graduates who beginning within six months after a student completes the applicable educational program are gainfully employed, whose employment has been reported, and for whom the institution has documented verification of employment. For occupations for which the state requires passing an examination, the six months period begins after the announcement of the examination results for the first examination available after a student completes an applicable educational program.
- "Placement Rate Employed in the Field" is calculated by dividing the number of graduates gainfully employed in the field by the number of graduates available for employment.
- "Number of Graduates Taking Exam" is the number of graduates who took the first available exam in the reported calendar year.

Published: December 1, 2020

Page 16 of 45



- "First Available Exam Date" is the date for the first available exam after a student completed a program.
- "Passage Rate" is calculated by dividing the number of graduates who passed the exam by the number of graduates who took the reported licensing exam.
- "Number Who Passed First Available Exam" is the number of graduates who took and passed the first available licensing exam after completing the program.
- "Salary" is as reported by graduate or graduate's employer.
- "No Salary Information Reported" is the number of graduates for whom, after making reasonable attempts, the school was not able to obtain salary information.

Published: December 1, 2020

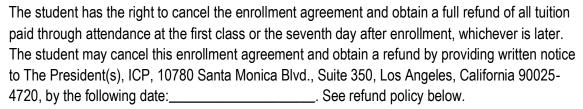
Page 17 of 45



STUDENT'S RIGHT TO CANCEL

- Cancellation disclosure from Enrollment Agreement shall be provided on a separate document in 12point type and 1.15 spacing.
 - Caption shall state "STUDENT'S RIGHT TO CANCEL" in bolded 14 point type

A. STUDENT'S RIGHT TO CANCEL



Published : December 1, 2020 Page 18 of 45



SCHOOL PERFORMANCE FACT SHEET CALENDAR YEARS 2018 & 2019

Saturday Series Program
San Diego – 10 Month Program

On-Time Completion Rates (Graduation Rates)

Includes data for the two calendar years prior to reporting.

Calendar Year	Number of Students Who Began the Program	Students Available for Graduation	Number of On- Time Graduates	On-Time Completion Rate
2018	12	12	12	100
2019	9	9	9	100

Student's Initials:	:Date:	<u></u>
Initial only after y	ou have had sufficient time to re	ead and understand the information.

150% TABLE OPTIONAL ↓N/A

Students Completing Within 150% of the Published Program Length

Calendar	Number of Students	Students	150%	150%
Year	Who Began the	Available for	Graduates	Completion Rate
	Program	Graduation		
2018	N/A	N/A	N/A	N/A
2019	N/A	N/A	N/A	N/A
**20XX			14/71	
**20XY				

^{**}Included if the program is more than one year in length.

Student's Initials	::Date:	
Initial only after	you have had sufficient time to	read and understand the information.

Published: December 1, 20120

Page 19 of 45



Job Placement Rates (includes data for the two calendar years prior to reporting) Not Applicable. This Program Does Not Lead To Employment.

Calendar	Number of	Number of	Graduates	Graduates	Placement Rate %
Year	Students	Graduates	Available for	Employed in the	Employed in the
	Who		Employment	Field	Field
	Began				
	Program				
2018	N/A	N/A	N/A	N/A	N/A
2019	N/A	N/A	N/A	N/A	N/A

You may obtain from the institution a list of the employment positions determined to be in the field for which a student received education and training. (Insert how student can obtain this information.)

Gainfully Employed Categories (includes data for the two calendar years prior to reporting): Not Applicable. This Program Does Not Lead To Employment.

Part-Time vs. Full-Time Employment

Calendar Year	Graduate Employed in the Field 20-29 Hours Per Week	Graduates Employed in the Field at Least 30 Hours Per Week	Total Graduates Employed in the Field
2018	N/A	N/A	N/A
2019	N/A	N/A	N/A

Single Position vs. Concurrent Aggregated Position – N/A

Not Applicable. This Program Does Not Lead To Employment.

Calendar Year	Graduates Employed in the Field in a Single Position	Graduates Employed in the Field in Concurrent Aggregated Positions	Total Graduates Employed in the Field
2018	N/A	N/A	N/A
2019	N/A	N/A	N/A

Published : December 1, 2020

Page 20 of 45



Self-Employed / Freelance Positions Not Applicable. This Program Does Not Lead To Employment.

Calendar Year	Graduates Employed who are Self- Employed or Working Freelance	Total Graduates Employed in the Field	
2018	N/A	N/A	
2019	N/A	N/A	

Institutional Employment Not Applicable. This Program Does Not Lead To Employment.

Calendar Year	Graduates Employed in the Field who are Employed by the Institution, an Employer Owned by the Institution, or an Employer who Shares Ownership with the Institution.	Total Graduates Employed in the Field
2018	N/A	N/A
2019	N/A	N/A

Student's	Initials	:Date:		
Initial only	after y	ou have had sufficient ti	me to read and	understand the information.

IF the majority of graduates from this program obtain jobs in self-employment or freelance work add:

This program may result in freelance or self-employment.

- The work available to graduates of this program is usually for freelance or self-employment.
- This type of work may not be consistent.
- The period of employment can range from one day to weeks to several months.
- Hours worked in a day or week may be more or less than the traditional 8 hour work day or 40 hour work week.
- You can expect to spend unpaid time expanding your networks, advertising, promoting your services, or honing your skills.
- Once graduates begin to work freelance or are self-employed, they will be asked to provide documentation that they are employed as such so that they may be counted as placed for our job placement records.
- Students initialing this disclosure understand that either a majority or all of this school's graduates are employed in this manner and understand what comprises this work style.

Student's Initials:	_Date:
Only initial after you have	had sufficient time to read and understand the information.

Published : December 1, 2020

Page 21 of 45



License Examination Passage Rates (includes data for the two calendar years prior to reporting): NOT APPLICABLE. This Program Does Not Prepare Students For Licensure.

First Available Exam Date	Date Exam Results Announced	Number of Graduates in Calendar Year	Number of Graduates Taking Exam	Number Who Passed Exam		Passage Rate
mm/dd/yyyy						
mm/dd/yyyy						
mm/dd/yyyy		N/A	N/A	N/A	N/A	
mm/dd/yyyy						
mm/dd/yyyy						
mm/dd/yyyy				N./.A		
mm/dd/yyyy		N/A	N/A	N/A	N/A	
mm/dd/yyyy						

Licensure examination passage data is not available from the state agency administering the examination. We are unable to collect data from # graduates.

Student's Initials:	Date:
Initial only after you have	had sufficient time to read and understand the information.

Not Applicable. This Program Does Not Prepare Students For Licensure.

Calendar	Number of	Number of	Number Who	Number Who	Passage
Year	Graduates in Calendar Year	Graduates Taking Exam	Passed First Available Exam Exam	Failed First Available Exam	Rate
2018	N/A	N/A	N/A	N/A	N/A
2019	N/A	N/A	N/A	N/A	

Licensure examination passage data is not available from the state agency administering the examination. We are unable to collect data from # graduates.

Student's Initials:	_Date:
Initial only after you have h	ad sufficient time to read and understand the information

Published: December 1, 2020



Salary and Wage Information (includes data for the two calendar years prior to reporting): Not Applicable. This Program Does Not Lead To Employment.

Annual salary and wages reported for graduates employed in the field.

Calendar Year	Graduates Available for Employment	Graduates Employed in Field	\$20,001 - \$25,000	•	-		No Salary Information Reported
2018	N/A	N/A	N/A	N/A	N/A	N/A	N/A
2019	N/A	N/A	N/A	N/A	N/A	N/A	N/A

A list of sources used to substantiate salary disclosures is available from the school. (Insert how student can obtain this information.)

Student's Initials:	_Date:
Initial only after you have h	nad sufficient time to read and understand the information.

Cost of Educational Program

Total charges for the program for students completing on time in 2018: Licensed \$605, Pre-Licensed \$515 Total charges may be higher for students that do not complete on time.

Total charges for the program for students completing on time in 2019: Licensed \$605, Pre-Licensed \$515 charges may be higher for students that do not complete on time.

Student's Initials:	Date:		
Initial only after y	ou have had sufficient til	me to read and understa	nd the information.

Federal Student Loan Debt - N/A

Calendar Year(s)	Most recent three year cohort default rate, as reported by the United State Department of Education. ¹	The percentage of enrolled students in 20XX/XY receiving federal student loans to pay for this program.	The percentage of graduates in 20XX/XY who took out federal student loans to pay for this program.	The average amount of federal student loan debt of 20XX/XY graduates who tookout federal student loans at this institution.
2018	N/A	N/A	N/A	N/A
2019	N/A	N/A	N/A	N/A

¹The percentage of students who defaulted on their federal student loans is called the Cohort Default Rate (CDR). It shows the percentage of this school's students who were more than 270 days (9 months) behind on their federal student loans within three years of when the first payment was due. This is the most recent CDR reported by the U.S. Department of Education.

Published : December 1, 2027

Page 23 of 45



Student's Initials:Date: Initial only after you have had sufficient time to read and understan	d the information.
Students at ICP are not eligible for federal student loans. The U.S. Depainstitution does not met the criteria that would allow its students to partic	
Student's Initials:Date: Initial only after you have had sufficient time to read and understan	d the information.
This fact sheet is filed with the Bureau for Private Postsecondary Educarelating to completion rates, placement rates, starting salaries, or licens information as calculated pursuant to state law.	
Any questions a student may have regarding this fact sheet that have may be directed to the Bureau for Private Postsecondary Educa Sacramento, CA 95833, www.bppe.ca.gov, toll-free telephone number (ation at 2535 Capitol Oaks Drive, Suite 400,
Student Name - Print	
Student Signature	Date
School Official	Date

Published : December 1, 2020

Page 24 of 45



Definitions

- "Number of Students Who Began the Program" means the number of students who began a program who were scheduled to complete the program within 100% of the published program length within the reporting calendar year and excludes all students who cancelled during the cancellation period.
- "Students Available for Graduation" is the number of students who began the program minus the number of students who have died, been incarcerated, or been called to active military duty.
- "Number of On-time Graduates" is the number of students who completed the program within 100% of the published program length within the reporting calendar year.
- "On-time Completion Rate" is the number of on-time graduates divided by the number of students available for graduation.
- "150% Graduates" is the number of students who completed the program within 150% of the program length (includes on-time graduates).
- "150% Completion Rate" is the number of students who completed the program in the reported calendar year within 150% of the published program length, including on-time graduates, divided by the number of students available for graduation.
- "Graduates Available for Employment" means the number of graduates minus the number of graduates unavailable for employment.
- "Graduates Unavailable for Employment" means the graduates who, after graduation, die, become incarcerated, are
 called to active military duty, are international students that leave the United States or do not have a visa allowing
 employment in the United States, or are continuing their education in an accredited or bureau-approved
 postsecondary institution.
- "Graduates Employed in the Field" means graduates who beginning within six months after a student completes the
 applicable educational program are gainfully employed, whose employment has been reported, and for whom the
 institution has documented verification of employment. For occupations for which the state requires passing an
 examination, the six months period begins after the announcement of the examination results for the first examination
 available after a student completes an applicable educational program.
- "Placement Rate Employed in the Field" is calculated by dividing the number of graduates gainfully employed in the field by the number of graduates available for employment.
- "Number of Graduates Taking Exam" is the number of graduates who took the first available exam in the reported calendar year.

Published: December 1, 2020

Page 25 of 45



- "First Available Exam Date" is the date for the first available exam after a student completed a program.
- "Passage Rate" is calculated by dividing the number of graduates who passed the exam by the number of graduates who took the reported licensing exam.
- "Number Who Passed First Available Exam" is the number of graduates who took and passed the first available licensing exam after completing the program.
- "Salary" is as reported by graduate or graduate's employer.
- "No Salary Information Reported" is the number of graduates for whom, after making reasonable attempts, the school was not able to obtain salary information.

Published: December 1, 2020

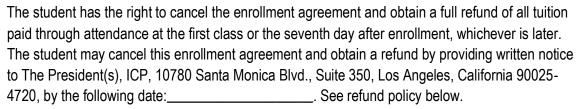
Page 26 of 45



STUDENT'S RIGHT TO CANCEL

- Cancellation disclosure from Enrollment Agreement shall be provided on a separate document in 12point type and 1.15 spacing.
 - Caption shall state "STUDENT'S RIGHT TO CANCEL" in bolded 14 point type

A. STUDENT'S RIGHT TO CANCEL



Published: December 1, 2020

Page 27 of 45



SCHOOL PERFORMANCE FACT SHEET CALENDAR YEARS 2018 & 2019

Doctor of Psychoanalysis (PhD) Four-YearTraining Program

On-Time Completion Rates (Graduation Rates)

Includes data for the two calendar years prior to reporting.

Calendar Year	Number of Students Who Began the Program	Students Available for Graduation	Number of On- Time Graduates	On-Time Completion Rate
2018	3	3	3	100
2018	0	0	0	100

Student's Initials	:Date:		
Initial only after y	ou have had sufficient t	time to read and understan	d the information.

150% TABLE OPTIONAL ↓N/A

Students Completing Within 150% of the Published Program Length

Calendar	Number of Students	Students	150%	150%
Year	Who Began the	Available for	Graduates	Completion Rate
	Program	Graduation		
2018	N/A	N/A	N/A	N/A
2019	N/A	N/A	N/A	N/A
**20XX				·
**20XY				

^{**}Included if the program is more than one year in length.

Student's Initials	::Date:	
Initial only after	you have had sufficient time to	read and understand the information.

Published: December 1, 2020

Page 28 of 45



Job Placement Rates (includes data for the two calendar years prior to reporting): Not Applicable. This Program Does Not Lead To Employment.

Calendar	Number of	Number of	Graduates	Graduates	Placement Rate %
Year	Students	Graduates	Available for	Employed in the	Employed in the
	Who		Employment	Field	Field
	Began				
	Program				
2018	N/A	N/A	N/A	N/A	N/A
2019	N/A	N/A	N/A	N/A	N/A

You may obtain from the institution a list of the employment positions determined to be in the field for which a student received education and training. (Insert how student can obtain this information.)

Gainfully Employed Categories (includes data for the two calendar years prior to reporting): Not Applicable. This Program Does Not Lead To Employment.

Part-Time vs. Full-Time Employment

Calendar Year	• •	Graduates Employed in the Field at Least 30 Hours Per Week	Total Graduates Employed in the Field
2018	N/A	N/A	N/A
2019	N/A	N/A	N/A

Single Position vs. Concurrent Aggregated Position – N/A Not Applicable. This Program Does Not Lead To Employment.

Calendar Year	Graduates Employed in the Field in a Single Position	Graduates Employed in the Field in Concurrent Aggregated Positions	Total Graduates Employed in the Field
2018	N/A	N/A	N/A
2019	N/A	N/A	N/A

Published: December 1, 2020

Page 29 of 45



Self-Employed / Freelance Positions

Not Applicable. This Program Does Not Lead To Employment.

Calendar Year	Graduates Employed who are Self- Employed or Working Freelance	Total Graduates Employed in the Field
2018	N/A	N/A
2019	N/A	N/A

Institutional Employment – N/A

Not Applicable. This Program Does Not Lead To Employment.

Calendar Year	Graduates Employed in the Field who are Employed by the Institution, an Employer Owned by the Institution, or an Employer who Shares Ownership with the Institution.	Total Graduates Employed in the Field
2017		
2018		

Student's	Initials	:Date:		
Initial only	after y	ou have had sufficient ti	me to read and	understand the information.

IF the majority of graduates from this program obtain jobs in self-employment or freelance work add:

This program may result in freelance or self-employment.

- The work available to graduates of this program is usually for freelance or self-employment.
- This type of work may not be consistent.
- The period of employment can range from one day to weeks to several months.
- Hours worked in a day or week may be more or less than the traditional 8 hour work day or 40 hour work week.
- You can expect to spend unpaid time expanding your networks, advertising, promoting your services, or honing your skills.
- Once graduates begin to work freelance or are self-employed, they will be asked to provide documentation that they
 are employed as such so that they may be counted as placed for our job placement records.
- Students initialing this disclosure understand that either a majority or all of this school's graduates are employed in this manner and understand what comprises this work style.

Student's Initials:	Date:	
Only initial after y	ou have had sufficient time to re	ad and understand the information.

Published : December 1, 2020

Page 30 of 45



License Examination Passage Rates (includes data for the two calendar years prior to reporting): Not Applicable. This Program Des Not Require State Licensure

First Available Exam Date	Date Exam Results Announced	Number of Graduates in Calendar Year	Number of Graduates Taking Exam	Number Who Passed Exam		Passage Rate
mm/dd/yyyy						
mm/dd/yyyy						
mm/dd/yyyy		N/A	N/A	N/A	N/A	N/A
mm/dd/yyyy						
mm/dd/yyyy						
mm/dd/yyyy						
mm/dd/yyyy		N/A	N/A	N/A	N/A	N/A
mm/dd/yyyy						

Licensure examination passage data is not available from the state agency administering the examination. We are unable to collect data from # graduates.

Student's Initials:	
Initial only after you have h	nad sufficient time to read and understand the information.

This Program Does Not Require State Licensure.

Calendar Year	Number of Graduates in Calendar Year	Number of Graduates Taking Exam	Number Who Passed First Available Exam Exam	Number Who Failed First Available Exam	Passage Rate
2018	N/A	N/A	N/A	N/A	N/A
2019	N/A	N/A	N/A	N/A	N/A

Licensure examination passage data is not available from the state agency administering the examination. We are unable to collect data from # graduates.

Student's Initials:	Date:
Initial only after you have h	ad sufficient time to read and understand the information.

Published: December 1, 2020

Page 31 of 45



Salary and Wage Information (includes data for the two calendar years prior to reporting): Not Applicable. This Program Does Not Lead To Employment.

Annual salary and wages reported for graduates employed in the field.

Calendar	Graduates	Graduates	\$20,001	\$35,001	\$40,001	\$45,001	No Salary
Year	Available for	Employed in	-	-	-	-	Information
	Employment	Field	\$25,000	\$40,000	\$45,000	\$50,000	Reported
2018	N/A	N/A	N/A	N/A	N/A	N/A	N/A
2019	N/A	N/A	N/A	N/A	N/A	N/A	N/A

A list of sources used to substantiate salary disclosures is available from the school. (Insert how student can obtain this information.)

Student's Initials:	Date:		
Initial only after you	have had sufficient t	ime to read and under	stand the information

Cost of Educational Program

Total charges for the program for students completing on time in 2018: \$111,680. Total charges may be higher for students that do not complete on time.

Total charges for the program for students completing on time in 2019: \$111,680. Total charges may be higher for students that do not complete on time.

Student's Initials:	Date:
Initial only after you have	had sufficient time to read and understand the information.

Federal Student Loan Debt - N/A

Calendar Year(s)	Most recent three year cohort default rate, as reported by the United State Department of Education.1	The percentage of enrolled students in 20XX/XY receiving federal student loans to pay for this program.	The percentage of graduates in 20XX/XY who took out federal student loans to pay for this program.	The average amount of federal student loan debt of 20XX/XY graduates who tookout federal student loans at this institution.
20XX				
20XY				

¹The percentage of students who defaulted on their federal student loans is called the Cohort Default Rate (CDR). It shows the percentage of this school's students who were more than 270 days (9 months) behind on their federal student loans within three years of when the first payment was due. This is the most recent CDR reported by the U.S. Department of Education.

Published: December 1, 2020

Page 32 of 45



Student's Initials:Date: Initial only after you have had sufficient time to read and understand	d the information.					
Students at ICP are not eligible for federal student loans. The U.S. Department of Education has determined that this institution does not meet the criteria that would allow its students to participate in federal student aid programs						
Student's Initials:Date: Initial only after you have had sufficient time to read and understand	d the information.					
This fact sheet is filed with the Bureau for Private Postsecondary Educar relating to completion rates, placement rates, starting salaries, or license information as calculated pursuant to state law.						
Any questions a student may have regarding this fact sheet that have a may be directed to the Bureau for Private Postsecondary Educa Sacramento, CA 95833, www.bppe.ca.gov, toll-free telephone number (8	ation at 2535 Capitol Oaks Drive, Suite 400,					
Student Name - Print						
Student Signature	Date					
School Official	Date					

Published : December 1, 2020

Page 33 of 45



Definitions

- "Number of Students Who Began the Program" means the number of students who began a program who were scheduled to complete the program within 100% of the published program length within the reporting calendar year and excludes all students who cancelled during the cancellation period.
- "Students Available for Graduation" is the number of students who began the program minus the number of students who have died, been incarcerated, or been called to active military duty.
- "Number of On-time Graduates" is the number of students who completed the program within 100% of the published program length within the reporting calendar year.
- "On-time Completion Rate" is the number of on-time graduates divided by the number of students available for graduation.
- "150% Graduates" is the number of students who completed the program within 150% of the program length (includes on-time graduates).
- "150% Completion Rate" is the number of students who completed the program in the reported calendar year within 150% of the published program length, including on-time graduates, divided by the number of students available for graduation.
- "Graduates Available for Employment" means the number of graduates minus the number of graduates unavailable for employment.
- "Graduates Unavailable for Employment" means the graduates who, after graduation, die, become incarcerated, are
 called to active military duty, are international students that leave the United States or do not have a visa allowing
 employment in the United States, or are continuing their education in an accredited or bureau-approved
 postsecondary institution.
- "Graduates Employed in the Field" means graduates who beginning within six months after a student completes the applicable educational program are gainfully employed, whose employment has been reported, and for whom the institution has documented verification of employment. For occupations for which the state requires passing an examination, the six months period begins after the announcement of the examination results for the first examination available after a student completes an applicable educational program.
- "Placement Rate Employed in the Field" is calculated by dividing the number of graduates gainfully employed in the field by the number of graduates available for employment.
- "Number of Graduates Taking Exam" is the number of graduates who took the first available exam in the reported calendar year.

Published: December 1, 2020



- "First Available Exam Date" is the date for the first available exam after a student completed a program.
- "Passage Rate" is calculated by dividing the number of graduates who passed the exam by the number of graduates who took the reported licensing exam.
- "Number Who Passed First Available Exam" is the number of graduates who took and passed the first available licensing exam after completing the program.
- "Salary" is as reported by graduate or graduate's employer.
- "No Salary Information Reported" is the number of graduates for whom, after making reasonable attempts, the school was not able to obtain salary information.

Published: December 1, 2020

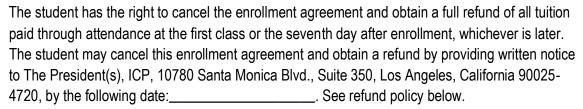
Page 35 of 45



STUDENT'S RIGHT TO CANCEL

- Cancellation disclosure from Enrollment Agreement shall be provided on a separate document in 12point type and 1.15 spacing.
 - Caption shall state "STUDENT'S RIGHT TO CANCEL" in bolded 14 point type

A. STUDENT'S RIGHT TO CANCEL



Published: December 1, 2020

Page 36 of 45



SCHOOL PERFORMANCE FACT SHEET CALENDAR YEARS 2018 & 2019

Doctor of Psychoanalysis (PsyD) Four-YearTraining Program

On-Time Completion Rates (Graduation Rates)

Includes data for the two calendar years prior to reporting.

Calendar Year	Number of Students Who Began the Program	Students Available for Graduation	Number of On- Time Graduates	On-Time Completion Rate
2018	2	2	2	100
2019	8	8	8	100

Student's Initials	:Date:	
Initial only after y	ou have had sufficient time	e to read and understand the information.

150% TABLE OPTIONAL ↓N/A

Students Completing Within 150% of the Published Program Length

Calendar	Number of Students	Students	150%	150%
Year	Who Began the	Available for	Graduates	Completion Rate
	Program	Graduation		
2018	N/A	N/A	N/A	N/A
2019	N/A	N/A	N/A	N/A
**20XX			1 310 0	
**20XY				

'*Included if the program is more than one year i	in length.
---	------------

Student's Initials:	_Date:
Initial only after you have h	nad sufficient time to read and understand the information.

Published: December 1, 2020

Page 37 of 45



Job Placement Rates (includes data for the two calendar years prior to reporting): Not Applicable. This Program Does Not Lead To Employment.

Calendar	Number of	Number of	Graduates	Graduates	Placement Rate %
Year	Students	Graduates	Available for	Employed in the	Employed in the
	Who		Employment	Field	Field
	Began				
	Program				
2018	N/A	N/A	N/A	N/A	N/A
2019	N/A	N/A	N/A	N/A	N/A

You may obtain from the institution a list of the employment positions determined to be in the field for which a student received education and training. (Insert how student can obtain this information.)

Gainfully Employed Categories (includes data for the two calendar years prior to reporting): Not Applicable. This Program Does Not Lead To Employment.

Part-Time vs. Full-Time Employment

Calendar Year	• •	Graduates Employed in the Field at Least 30 Hours Per Week	Total Graduates Employed in the Field
2018	N/A	N/A	N/A
2019	N/A	N/A	N/A

Single Position vs. Concurrent Aggregated Position – N/A

Not Applicable. This Program Does Not Lead To Employment.

Calendar Year	Graduates Employed in the Field in a Single Position	Graduates Employed in the Field in Concurrent Aggregated Positions	Total Graduates Employed in the Field
2018	N/A	N/A	N/A
2019	N/A	N/A	N/A

Published : December 1, 2020

Page 38 of 45



Self-Employed / Freelance Positions

Not Applicable. This Program Does Not Lead To Employment.

	Calendar Year	Graduates Employed who are Self- Employed or Working Freelance	Total Graduates Employed in the Field
	2018	N/A	N/A
ĺ	2019	N/A	N/A

<u>Institutional Employment – N/A</u> Not Applicable. This Program Does Not Lead To Employment.

Calendar Year	Graduates Employed in the Field who are Employed by the Institution, an Employer Owned by the Institution, or an Employer who Shares Ownership with the Institution.	Total Graduates Employed in the Field
2018	N/A	N/A
2019	N/A	N/A

Student's	Initials	:Date:		
Initial only	after y	ou have had sufficient ti	me to read and	understand the information.

IF the majority of graduates from this program obtain jobs in self-employment or freelance work add:

This program may result in freelance or self-employment.

- The work available to graduates of this program is usually for freelance or self-employment.
- This type of work may not be consistent.
- The period of employment can range from one day to weeks to several months.
- Hours worked in a day or week may be more or less than the traditional 8 hour work day or 40 hour work week.
- You can expect to spend unpaid time expanding your networks, advertising, promoting your services, or honing your skills.
- Once graduates begin to work freelance or are self-employed, they will be asked to provide documentation that they
 are employed as such so that they may be counted as placed for our job placement records.
- Students initialing this disclosure understand that either a majority or all of this school's graduates are employed in this manner and understand what comprises this work style.

Student's Initials:	_Date:
Only initial after you have I	had sufficient time to read and understand the information.

Published: December 1, 2020

Page 39 of 45



License Examination Passage Rates (includes data for the two calendar years prior to reporting): Not Applicable. This Program Does Not Require State Licenure.

First Available Exam Date	Date Exam Results Announced	Number of Graduates in Calendar Year	Number of Graduates Taking Exam	Number Who Passed Exam		Passage Rate
mm/dd/yyyy						
mm/dd/yyyy						
mm/dd/yyyy		N/A	N/A	N/A	N/A	N/A
mm/dd/yyyy						
mm/dd/yyyy						
mm/dd/yyyy						
mm/dd/yyyy		N/A	N/A	N/A	N/A	N/A
mm/dd/yyyy					1 4/7 1	14// 1

Licensure examination passage data is not available from the state agency administering the examination. We are unable to collect data from # graduates.

Student's Initials:	
Initial only after you have h	nad sufficient time to read and understand the information.

Not Applicable. This Program Does Not Require State Licensure.

Calendar	Number of	Number of	Number Who	Number Who	Passage
Year	Graduates in Calendar Year	Graduates Taking Exam	Passed First Available Exam Exam	Failed First Available Exam	Rate
2018	N/A	N/A	N/A	N/A	N/A
2019	N/A	N/A	N/A	N/A	N/A

Licensure examination passage data is not available from the state agency administering the examination. We are unable to collect data from # graduates.

Student's Initials:	_Date:
Initial only after you have h	nad sufficient time to read and understand the information.

Published : December 1, 2020



Institute of Contemporary Psychoanalysis 10780 Santa Monica Blvd., Suite 350

| 310-207-8441| www.icpla.edu

Salary and Wage Information (includes data for the two calendar years prior to reporting): Not Applicable. This Program Does Not Lead To Employment.

Annual salary and wages reported for graduates employed in the field.

Calendar	Graduates	Graduates	\$20,001	\$35,001	\$40,001	\$45,001	No Salary
Year	Available for	Employed in	-	-	-	-	Information
	Employment	Field	\$25,000	\$40,000	\$45,000	\$50,000	Reported
2018	N/A	N/A	N/A	N/A	N/A	N/A	N/A
2019	N/A	N/A	N/A	N/A,	N/A	N/A	N/A

A list of sources used to substantiate salary disclosures is available from the school. (Insert how student can obtain this information.)

Student's Initials:	Date:
Initial only after you have	had sufficient time to read and understand the information.

Cost of Educational Program

Total charges for the program for students completing on time in 2018: \$111,680 Total charges may be higher for students that do not complete on time.

Total charges for the program for students completing on time in 2018: \$111,680 charges may be higher for students that do not complete on time.

Student's Initials:	:Date:		
Initial only after y	ou have had sufficient tim	ne to read and understand the infor	rmation.

Federal Student Loan Debt - N/A

Calendar Year(s)	Most recent three year cohort default rate, as reported by the United State Department of Education.1	The percentage of enrolled students in 20XX/XY receiving federal student loans to pay for this program.	The percentage of graduates in 20XX/XY who took out federal student loans to pay for this program.	The average amount of federal student loan debt of 20XX/XY graduates who tookout federal student loans at this institution.
2018	N/A	N/A	N/A	N/A
2019	N/A	N/A	N/A	N/A

¹The percentage of students who defaulted on their federal student loans is called the Cohort Default Rate (CDR). It shows the percentage of this school's students who were more than 270 days (9 months) behind on their federal student loans within three years of when the first payment was due. This is the most recent CDR reported by the U.S. Department of Education.

Published: December 1, 2020

Page 41 of 45



Student's Initials:Date: Initial only after you have had sufficient time to read and understar	nd the information.		
Students at ICP are not eligible for federal student loans. The U.S. Department of Education has determined that this institution does not meet the criteria that would allow its students to participate in federal student aid programs.			
Student's Initials:Date: Initial only after you have had sufficient time to read and understand the information.			
This fact sheet is filed with the Bureau for Private Postsecondary Educated relating to completion rates, placement rates, starting salaries, or licens information as calculated pursuant to state law.			
Any questions a student may have regarding this fact sheet that have not been satisfactorily answered by the institution may be directed to the Bureau for Private Postsecondary Education at 2535 Capitol Oaks Drive, Suite 400, Sacramento, CA 95833, www.bppe.ca.gov, toll-free telephone number (888) 370-7589 or by fax (916) 263-1897.			
Student Name - Print			
Student Signature	Date		
School Official	Date		

Published : December 1, 2020

Page 42 of 45



Definitions

- "Number of Students Who Began the Program" means the number of students who began a program who were scheduled to complete the program within 100% of the published program length within the reporting calendar year and excludes all students who cancelled during the cancellation period.
- "Students Available for Graduation" is the number of students who began the program minus the number of students who have died, been incarcerated, or been called to active military duty.
- "Number of On-time Graduates" is the number of students who completed the program within 100% of the published program length within the reporting calendar year.
- "On-time Completion Rate" is the number of on-time graduates divided by the number of students available for graduation.
- "150% Graduates" is the number of students who completed the program within 150% of the program length (includes on-time graduates).
- "150% Completion Rate" is the number of students who completed the program in the reported calendar year within 150% of the published program length, including on-time graduates, divided by the number of students available for graduation.
- "Graduates Available for Employment" means the number of graduates minus the number of graduates unavailable for employment.
- "Graduates Unavailable for Employment" means the graduates who, after graduation, die, become incarcerated, are
 called to active military duty, are international students that leave the United States or do not have a visa allowing
 employment in the United States, or are continuing their education in an accredited or bureau-approved
 postsecondary institution.
- "Graduates Employed in the Field" means graduates who beginning within six months after a student completes the applicable educational program are gainfully employed, whose employment has been reported, and for whom the institution has documented verification of employment. For occupations for which the state requires passing an examination, the six months period begins after the announcement of the examination results for the first examination available after a student completes an applicable educational program.
- "Placement Rate Employed in the Field" is calculated by dividing the number of graduates gainfully employed in the field by the number of graduates available for employment.
- "Number of Graduates Taking Exam" is the number of graduates who took the first available exam in the reported calendar year.

Published: December 1, 2020

Page 43 of 45



- "First Available Exam Date" is the date for the first available exam after a student completed a program.
- "Passage Rate" is calculated by dividing the number of graduates who passed the exam by the number of graduates who took the reported licensing exam.
- "Number Who Passed First Available Exam" is the number of graduates who took and passed the first available licensing exam after completing the program.
- "Salary" is as reported by graduate or graduate's employer.
- "No Salary Information Reported" is the number of graduates for whom, after making reasonable attempts, the school was not able to obtain salary information.

Published: December 1, 2020

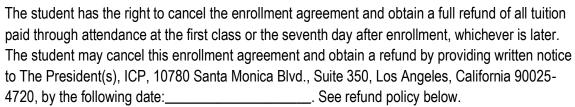
Page 44 of 45



STUDENT'S RIGHT TO CANCEL

- Cancellation disclosure from Enrollment Agreement shall be provided on a separate document in 12point type and 1.15 spacing.
 - Caption shall state "STUDENT'S RIGHT TO CANCEL" in bolded 14 point type

A. STUDENT'S RIGHT TO CANCEL



Published: December 1, 2020

Page 45 of 45