

SCHOOL PERFORMANCE FACT SHEET CALENDAR YEARS 2019 & 2020

Phlebotomy Technician 1–64 Hours

On-Time Completion Rates (Graduation Rates)

Includes data for the two calendar years prior to reporting.

Calendar Year	Number of Students Who Began the Program	Students Available for Graduation	Number of On-Time Graduates	On-Time Completion Rate
2019	85	85	45	53
2020	79	64	36	57

Student's Initials: _____ Date: _____

Initial only after you have had sufficient time to read and understand the information.

Job Placement Rates (includes data for 2019 – 2020 prior to reporting)

Calendar Year	Number of Students Who Began the Program	Number of Graduates	Graduates Available for Employment	Graduates Employed in the Field	Placement Rate % Employed in the Field
2019	85	45	21	15	71%
2020	79	36	13	10	77%

You may obtain from the institution a list of the employment positions determined to be in the field for which a student received education and training. Upon request from Admission rep.

Gainfully Employed Categories (includes data for 2019-2020 prior to reporting)

Part-Time vs. Full-Time Employment

Calendar Year	Graduate Employed in the Field 20-29 Hours Per Week	Graduates Employed in the Field at Least 30 Hours Per Week	Total Graduates Employed in the Field
2019	0	15	15
2020	0	10	10

Calendar Year	Graduate Employed in the Field in a Single Position	Graduates Employed in the Field in Concurrent Aggregated Positions	Total Graduates Employed in the Field	
2019	15	0	15	
2020	10	0	10	



Calendar Year	Graduate Employed who are Self-Employed or Working Freelance	Total Graduates Employed in the Field
2019	0	0
2020	0	0

Institutional Employment

Calendar Year	Graduate Employed in the Field who are Employed by the Institute, and Employer Owned by the Institution, or an Employer who Shares Ownership with the Institution	Total Graduates Employed in the Field
2019	0	0
2020	0	0

Student's Initials: _____ Date: _____

Initial only after you have had sufficient time to read and understand the information.

License Examination Passage Rates (includes data for 2019- 2020 prior to reporting)

Calendar Year	Number of Graduates in Calendar Year	Number of Graduates Taking Exam	Number Who Passed First Available Exam	Number Who Failed First Available Exam	Passage Rate
2019	45	31	28	3	90
2020	36	23	20	3	87

Licensure examination passage data is not available from the state agency administering the examination. We are unable to collect data from 0 graduates.

Student's Initials: _____ Date: _____

Initial only after you have had sufficient time to read and understand the information.

Salary and Wage Information (includes data for 2019 – 2020 prior to reporting)

Annual salary and wages reported for graduates employed in the field

Calendar Year	Graduates Available for Employment	Graduates Employed in Field	\$20,001 - \$25,000	\$35,001 - \$40,000	\$40,001 -\$45,000	\$45,001 - \$50,000	No Salary Information Reported
2019	21	15	11	3	1	0	0
2020	13	10	7	3	0	0	0

A list of sources used to substantiate salary disclosures is available from the school upon request from Admission rep.

Student's Initials: _____ Date: _____



Total charges for the program for students completing on-time in 2019: \$2141. Total charges may be higher for students that do not complete on time.

Total charges for the program for students completing on-time in 2020: \$2141. Total charges may be higher for students that do not complete on time.

Student's Initials: _____ Date: _____ Initial only after you have had sufficient time to read and understand the information.

Federal Student Loan Debt

Students at Clinical Training Institute are not eligible for federal student loans. This institution does not meet the U.S. Department of Education criteria that would allow its students to participate in federal student aid programs.

Student's Initials: _____ Date: ____ Initial only after you have had sufficient time to read and understand the information

This fact sheet is filed with the Bureau for Private Postsecondary Education. Regardless of any information you may have relating to completion rates, placement rates, starting salaries, or license exam passage rates, this fact sheet contains the information as calculated pursuant to state law.

Any questions a student may have regarding this fact sheet that have not been satisfactorily answered by the institution may be directed to the Bureau for Private Postsecondary Education at 1747 North Market, Suite 225 Sacramento, CA 95833, www.bppe.ca.gov, toll-free telephone number (888) 370-7589 or by fax (916) 263-1897.

Student Name - Print

Student Signature

Date

School Official



- Number of Students Who Began the Program" means the number of students who began a program who were scheduled to complete the program within 100% of the published program length within the reporting calendar year and excludes all students who cancelled during the cancellation period.
- Students Available for Graduation" is the number of students who began the program minus the number of students who have died, been incarcerated, or been called to active military duty.
- Number of On-time Graduates" is the number of students who completed the program within 100% of the published program length within the reporting calendar year.
- On-time Completion Rate" is the number of on-time graduates divided by the number of students available for graduation150% Graduates" is the number of students who completed the program within 150% of the program length (includes on-time graduates).
- 150% Completion Rate" is the number of students who completed the program in the reported calendar year within 150% of the published program length, including on-time graduates, divided by the number of students available for graduation.
- Graduates Available for Employment" means the number of graduates minus the number of graduates unavailable for employment.
- "Graduates Unavailable for Employment" means the graduates who, after graduation, die, become incarcerated, are
 called to active military duty, are international students that leave the United States or do not have a visa allowing
 employment in the United States, or are continuing their education in an accredited or bureau-approved postsecondary
 institution.
- Graduates Employed in the Field" means graduates who beginning within six months after a student completes the
 applicable educational program are gainfully employed, whose employment has been reported, and for whom the
 institution has documented verification of employment. For occupations for which the state requires passing an
 examination, the six months period begins after the announcement of the examination results for the first examination
 available after a student completes an applicable educational program.
- "Placement Rate Employed in the Field" is calculated by dividing the number of graduates gainfully employed in the field by the number of graduates available for employment.
- Number of Graduates Taking Exam" is the number of graduates who took the first available exam in the reported calendar year.
- "First Available Exam Date" is the date for the first available exam after a student completed a program.
- "Passage Rate" is calculated by dividing the number of graduates who passed the exam by the number of graduates who took the reported licensing exam.
- "Number Who Passed First Available Exam" is the number of graduates who took and passed the first available licensing exam after completing the program.
- "Salary" is as reported by graduate or graduate's employer.
- "No Salary Information Reported" is the number of graduates for whom, after making reasonable attempts, the school was not able to obtain salary information.



- CTI, Inc has been granted approval from the Bureau for Private Postsecondary Education for an alternative refund calculation under CEC title 3 Division 10 Part 59 Chapter 8 section 9492, because of the unique way in which the program is structured.
- <u>Cancellation</u>: If cancellation occurs prior of the start of the first class/program in which the student has enrolled, the institution will provide a 100 percent refund of all institutional charges paid by the student to the institution, Less any materials fees, if applicable, not to exceed \$98.
- <u>Late Cancellation</u>: If cancellation occurs prior to the start of the second day of the class/program in which the student has enrolled, the institution will provide a full refund of all institutional charges paid by the student to the institution, less a \$75 administrative fee and materials fees, if applicable, material fees not to exceed \$75. The institution will credit the \$75 administrative fee if the student re-schedules the program within one year. In the event the student does not attend upon being re-scheduled, each re-schedule thereafter, will incur an additional \$25 admin fee.
- <u>Withdraw and Credit:</u> If a student cancels an enrollment agreement or withdraws from class during the period of attendance, the institution shall allow the student to reschedule the program within one year at no additional cost to the student. In the event the student does not attend upon being re-scheduled, each re-schedule thereafter, will incur an additional \$25 admin fee



SCHOOL PERFORMANCE FACT SHEET CALENDAR YEARS 2019 & 2020

Phlebotomy Technician 1– 64 Hours

On-Time Completion Rates (Graduation Rates)

Includes data for the two calendar years prior to reporting.

Calendar Year	Number of Students Who Began the Program	Students Available for Graduation	Number of On-Time Graduates	On-Time Completion Rate
2019	0	0	0	0
2020	54	42	36	86

Student's Initials: _____ Date: _____

Initial only after you have had sufficient time to read and understand the information.

Job Placement Rates (includes data for 2019 – 2020 prior to reporting)

Calendar Year	Number of Students Who Began the Program	Number of Graduates	Graduates Available for Employment	Graduates Employed in the Field	Placement Rate % Employed in the Field
2019	0	0	0	0	0
2020	54	36	22	17	77

You may obtain from the institution a list of the employment positions determined to be in the field for which a student received education and training. Upon request from Admission rep.

Gainfully Employed Categories (includes data for 2019-2020 prior to reporting)

Part-Time vs. Full-Time Employment

Calendar Year	Graduate Employed in the Field 20-29 Hours Per Week	Graduates Employed in the Field at Least 30 Hours Per Week	Total Graduates Employed in the Field
2019	0	0	0
2020	0	17	17

Calendar Year	Graduate Employed in the Field in a Single Position	Graduates Employed in the Field in Concurrent Aggregated Positions	Total Graduates Employed in the Field	
2019	0	0	0	
2020	17	0	17	



Calendar Year	Graduate Employed who are Self-Employed or Working Freelance	Total Graduates Employed in the Field
2019	0	0
2020	0	0

Institutional Employment

Calendar Year	Graduate Employed in the Field who are Employed by the Institute, and Employer Owned by the Institution, or an Employer who Shares Ownership with the Institution	Total Graduates Employed in the Field	
2019	0	0	
2020	0	0	

Student's Initials: _____ Date: _____

Initial only after you have had sufficient time to read and understand the information.

License Examination Passage Rates (includes data for 2019- 2020 prior to reporting)

Calendar Year	Number of Graduates in Calendar Year	Number of Graduates Taking Exam	Number Who Passed First Available Exam	Number Who Failed First Available Exam	Passage Rate
2019	0	0	0	0	0
2020	36	33	30	3	91

Licensure examination passage data is not available from the state agency administering the examination. We are unable to collect data from 0 graduates.

Student's Initials: _____ Date: _____

Initial only after you have had sufficient time to read and understand the information.

Salary and Wage Information (includes data for 2019 – 2020 prior to reporting)

Annual salary and wages reported for graduates employed in the field

Calendar Year	Graduates Available for Employment	Graduates Employed in Field	\$20,001 - \$25,000	\$35,001 - \$40,000	\$40,001 -\$45,000	\$45,001 - \$50,000	No Salary Information Reported
2019	0	0	0	0	0	0	0
2020	22	17	9	2	0	0	6

A list of sources used to substantiate salary disclosures is available from the school upon request from Admission rep.

Student's Initials: _____ Date: _____



Total charges for the program for students completing on-time in 2019: \$0. Total charges may be higher for students that do not complete on time.

Total charges for the program for students completing on-time in 2020: \$2141. Total charges may be higher for students that do not complete on time.

Student's Initials: _____ Date: _____ Initial only after you have had sufficient time to read and understand the information.

Federal Student Loan Debt

Students at Clinical Training Institute are not eligible for federal student loans. This institution does not meet the U.S. Department of Education criteria that would allow its students to participate in federal student aid programs.

Student's Initials: _____ Date: ____ Initial only after you have had sufficient time to read and understand the information

This fact sheet is filed with the Bureau for Private Postsecondary Education. Regardless of any information you may have relating to completion rates, placement rates, starting salaries, or license exam passage rates, this fact sheet contains the information as calculated pursuant to state law.

Any questions a student may have regarding this fact sheet that have not been satisfactorily answered by the institution may be directed to the Bureau for Private Postsecondary Education at 1747 North Market, Suite 225 Sacramento, CA 95833, www.bppe.ca.gov, toll-free telephone number (888) 370-7589 or by fax (916) 263-1897.

Student Name - Print

Student Signature

Date

School Official



- Number of Students Who Began the Program" means the number of students who began a program who were scheduled to complete the program within 100% of the published program length within the reporting calendar year and excludes all students who cancelled during the cancellation period.
- Students Available for Graduation" is the number of students who began the program minus the number of students who have died, been incarcerated, or been called to active military duty.
- Number of On-time Graduates" is the number of students who completed the program within 100% of the published program length within the reporting calendar year.
- On-time Completion Rate" is the number of on-time graduates divided by the number of students available for graduation150% Graduates" is the number of students who completed the program within 150% of the program length (includes on-time graduates).
- 150% Completion Rate" is the number of students who completed the program in the reported calendar year within 150% of the published program length, including on-time graduates, divided by the number of students available for graduation.
- Graduates Available for Employment" means the number of graduates minus the number of graduates unavailable for employment.
- "Graduates Unavailable for Employment" means the graduates who, after graduation, die, become incarcerated, are
 called to active military duty, are international students that leave the United States or do not have a visa allowing
 employment in the United States, or are continuing their education in an accredited or bureau-approved postsecondary
 institution.
- Graduates Employed in the Field" means graduates who beginning within six months after a student completes the
 applicable educational program are gainfully employed, whose employment has been reported, and for whom the
 institution has documented verification of employment. For occupations for which the state requires passing an
 examination, the six months period begins after the announcement of the examination results for the first examination
 available after a student completes an applicable educational program.
- "Placement Rate Employed in the Field" is calculated by dividing the number of graduates gainfully employed in the field by the number of graduates available for employment.
- Number of Graduates Taking Exam" is the number of graduates who took the first available exam in the reported calendar year.
- "First Available Exam Date" is the date for the first available exam after a student completed a program.
- "Passage Rate" is calculated by dividing the number of graduates who passed the exam by the number of graduates who took the reported licensing exam.
- "Number Who Passed First Available Exam" is the number of graduates who took and passed the first available licensing exam after completing the program.
- "Salary" is as reported by graduate or graduate's employer.
- "No Salary Information Reported" is the number of graduates for whom, after making reasonable attempts, the school was not able to obtain salary information.



- CTI, Inc has been granted approval from the Bureau for Private Postsecondary Education for an alternative refund calculation under CEC title 3 Division 10 Part 59 Chapter 8 section 9492, because of the unique way in which the program is structured.
- <u>Cancellation</u>: If cancellation occurs prior of the start of the first class/program in which the student has enrolled, the institution will provide a 100 percent refund of all institutional charges paid by the student to the institution, Less any materials fees, if applicable, not to exceed \$98.
- <u>Late Cancellation</u>: If cancellation occurs prior to the start of the second day of the class/program in which the student has enrolled, the institution will provide a full refund of all institutional charges paid by the student to the institution, less a \$75 administrative fee and materials fees, if applicable, material fees not to exceed \$75. The institution will credit the \$75 administrative fee if the student re-schedules the program within one year. In the event the student does not attend upon being re-scheduled, each re-schedule thereafter, will incur an additional \$25 admin fee.
- <u>Withdraw and Credit:</u> If a student cancels an enrollment agreement or withdraws from class during the period of attendance, the institution shall allow the student to reschedule the program within one year at no additional cost to the student. In the event the student does not attend upon being re-scheduled, each re-schedule thereafter, will incur an additional \$25 admin fee



SCHOOL PERFORMANCE FACT SHEET

CALENDAR YEARS 2019 & 2020

Phlebotomy Technician 1– 64 Hours

On-Time Completion Rates (Graduation Rates)

Includes data for the two calendar years prior to reporting.

Calendar Year	Number of Students Who Began the Program	Students Available for Graduation	Number of On-Time Graduates	On-Time Completion Rate
2019	119	119	73	61
2020	111	94	70	74

Student's Initials: _____ Date: _____

Initial only after you have had sufficient time to read and understand the information.

Job Placement Rates (includes data for 2019 – 2020 prior to reporting)

Calendar Year	Number of Students Who Began the Program	Number of Graduates	Graduates Available for Employment	Graduates Employed in the Field	Placement Rate % Employed in the Field
2019	119	73	50	41	82
2020	111	70	34	25	74


You may obtain from the institution a list of the employment positions determined to be in the field for which a student received education and training. Upon request from Admission rep.

Gainfully Employed Categories (includes data for 2019-2020 prior to reporting)

Part-Time vs. Full-Time Employment

Calendar Year	Graduate Employed in the Field 20-29 Hours Per Week	Graduates Employed in the Field at Least 30 Hours Per Week	Total Graduates Employed in the Field
2019	0	41	41
2020	0	25	25

Calendar Year	Graduate Employed in the Field in a Single Position	Graduates Employed in the Field in Concurrent Aggregated Positions	Total Graduates Employed in the Field	
2019	41	0	41	
2020	25	0	25	



Calendar Year	Graduate Employed who are Self-Employed or Working Freelance	Total Graduates Employed in the Field
2019	0	0
2020	0	0

Institutional Employment

Calendar Year	Graduate Employed in the Field who are Employed by the Institute, and Employer Owned by the Institution, or an Employer who Shares Ownership with the Institution	Total Graduates Employed in the Field
2019	0	0
2020	0	0

Student's Initials: _____ Date: _____

Initial only after you have had sufficient time to read and understand the information.

License Examination Passage Rates (includes data for 2019- 2020 prior to reporting)

Calendar Year	Number of Graduates in Calendar Year	Number of Graduates Taking Exam	Number Who Passed First Available Exam	Number Who Failed First Available Exam	Passage Rate
2019	73	63	63	0	100
2020	70	53	37	16	70

Licensure examination passage data is not available from the state agency administering the examination. We are unable to collect data from 0 graduates.

Student's Initials: _____ Date: _____

Initial only after you have had sufficient time to read and understand the information.


Salary and Wage Information (includes data for 2019 – 2020 prior to reporting)

Annual salary and wages reported for graduates employed in the field

Calendar Year	Graduates Available for Employment	Graduates Employed in Field	\$20,001 - \$25,000	\$35,001 - \$40,000	\$40,001 -\$45,000	\$45,001 - \$50,000	No Salary Information Reported
2019	50	41	38	3	0	0	0
2020	34	25	12	3	1	0	9

A list of sources used to substantiate salary disclosures is available from the school upon request from Admission rep.

Student's Initials: _____ Date: _____



Total charges for the program for students completing on-time in 2019: \$1599. Total charges may be higher for students that do not complete on time.

Total charges for the program for students completing on-time in 2020: \$1599. Total charges may be higher for students that do not complete on time.

Student's Initials: _____ Date: _____ Initial only after you have had sufficient time to read and understand the information.

Federal Student Loan Debt

Students at Clinical Training Institute are not eligible for federal student loans. This institution does not meet the U.S. Department of Education criteria that would allow its students to participate in federal student aid programs.

Student's Initials: _____ Date: ____ Initial only after you have had sufficient time to read and understand the information

This fact sheet is filed with the Bureau for Private Postsecondary Education. Regardless of any information you may have relating to completion rates, placement rates, starting salaries, or license exam passage rates, this fact sheet contains the information as calculated pursuant to state law.

Any questions a student may have regarding this fact sheet that have not been satisfactorily answered by the institution may be directed to the Bureau for Private Postsecondary Education at 1747 North Market, Suite 225 Sacramento, CA 95833, www.bppe.ca.gov, toll-free telephone number (888) 370-7589 or by fax (916) 263-1897.

Student Name - Print

Student Signature

Date

School Official



- Number of Students Who Began the Program" means the number of students who began a program who were scheduled to complete the program within 100% of the published program length within the reporting calendar year and excludes all students who cancelled during the cancellation period.
- Students Available for Graduation" is the number of students who began the program minus the number of students who have died, been incarcerated, or been called to active military duty.
- Number of On-time Graduates" is the number of students who completed the program within 100% of the published program length within the reporting calendar year.
- On-time Completion Rate" is the number of on-time graduates divided by the number of students available for graduation150% Graduates" is the number of students who completed the program within 150% of the program length (includes on-time graduates).
- 150% Completion Rate" is the number of students who completed the program in the reported calendar year within 150% of the published program length, including on-time graduates, divided by the number of students available for graduation.
- Graduates Available for Employment" means the number of graduates minus the number of graduates unavailable for employment.
- "Graduates Unavailable for Employment" means the graduates who, after graduation, die, become incarcerated, are called to active military duty, are international students that leave the United States or do not have a visa allowing employment in the United States, or are continuing their education in an accredited or bureau-approved postsecondary institution.
- Graduates Employed in the Field" means graduates who beginning within six months after a student completes the
 applicable educational program are gainfully employed, whose employment has been reported, and for whom the
 institution has documented verification of employment. For occupations for which the state requires passing an
 examination, the six months period begins after the announcement of the examination results for the first examination
 available after a student completes an applicable educational program.
- "Placement Rate Employed in the Field" is calculated by dividing the number of graduates gainfully employed in the field by the number of graduates available for employment.
- Number of Graduates Taking Exam" is the number of graduates who took the first available exam in the reported calendar year.
- "First Available Exam Date" is the date for the first available exam after a student completed a program.
- "Passage Rate" is calculated by dividing the number of graduates who passed the exam by the number of graduates who took the reported licensing exam.
- "Number Who Passed First Available Exam" is the number of graduates who took and passed the first available licensing exam after completing the program.
- "Salary" is as reported by graduate or graduate's employer.
- "No Salary Information Reported" is the number of graduates for whom, after making reasonable attempts, the school was not able to obtain salary information.



- CTI, Inc has been granted approval from the Bureau for Private Postsecondary Education for an alternative refund calculation under CEC title 3 Division 10 Part 59 Chapter 8 section 9492, because of the unique way in which the program is structured.
- <u>Cancellation</u>: If cancellation occurs prior of the start of the first class/program in which the student has enrolled, the institution will provide a 100 percent refund of all institutional charges paid by the student to the institution, Less any materials fees, if applicable, not to exceed \$98.
- <u>Late Cancellation</u>: If cancellation occurs prior to the start of the second day of the class/program in which the student has enrolled, the institution will provide a full refund of all institutional charges paid by the student to the institution, less a \$75 administrative fee and materials fees, if applicable, material fees not to exceed \$75. The institution will credit the \$75 administrative fee if the student re-schedules the program within one year. In the event the student does not attend upon being re-scheduled, each re-schedule thereafter, will incur an additional \$25 admin fee.
- <u>Withdraw and Credit:</u> If a student cancels an enrollment agreement or withdraws from class during the period of attendance, the institution shall allow the student to reschedule the program within one year at no additional cost to the student. In the event the student does not attend upon being re-scheduled, each re-schedule thereafter, will incur an additional \$25 admin fee



SCHOOL PERFORMANCE FACT SHEET CALENDAR YEARS 2019 & 2020

Phlebotomy Technician 1– 64 Hours

On-Time Completion Rates (Graduation Rates)

Includes data for the two calendar years prior to reporting.

Calendar Year	Number of Students Who Began the Program	Students Available for Graduation	Number of On-Time Graduates	On-Time Completion Rate
2019	154	126	114	90%
2020	145	134	82	61%

Student's Initials: _____ Date: _____

Initial only after you have had sufficient time to read and understand the information.

Job Placement Rates (includes data for 2019 – 2020 prior to reporting)

Calendar Year	Number of Students Who Began the Program	Number of Graduates	Graduates Available for Employment	Graduates Employed in the Field	Placement Rate % Employed in the Field
2019	154	114	49	36	73%
2020	145	82	48	34	71%

You may obtain from the institution a list of the employment positions determined to be in the field for which a student received education and training. Upon request from Admission rep.

Gainfully Employed Categories (includes data for 2019-2020 prior to reporting)

Part-Time vs. Full-Time Employment

Calendar Year	Graduate Employed in the Field 20-29 Hours Per Week	Graduates Employed in the Field at Least 30 Hours Per Week	Total Graduates Employed in the Field
2019	0	0	0
2020	0	0	0

Calendar Year	Graduate Employed in the Field in a Single Position	Graduates Employed in the Field in Concurrent Aggregated Positions	Total Graduates Employed in the Field
2019	0	0	0
2020	0	0	0



Calendar Year	Graduate Employed who are Self-Employed or Working Freelance	Total Graduates Employed in the Field
2019	0	0
2020	0	0

Institutional Employment

Calendar Year	Graduate Employed in the Field who are Employed by the Institute, and Employer Owned by the Institution, or an Employer who Shares Ownership with the Institution	Total Graduates Employed in the Field
2019	0	0
2020	0	0

Student's Initials: _____ Date: _____

Initial only after you have had sufficient time to read and understand the information.

License Examination Passage Rates (includes data for 2019 - 2020 prior to reporting)

Calendar Year	Number of Graduates in Calendar Year	Number of Graduates Taking Exam	Number Who Passed First Available Exam	Number Who Failed First Available Exam	Passage Rate
2019	114	94	90	4	96%
2020	82	63	56	7	89%

Licensure examination passage data is not available from the state agency administering the examination. We are unable to collect data from 0 graduates.

Student's Initials: _____ Date: _____

Initial only after you have had sufficient time to read and understand the information.

Salary and Wage Information (includes data for 2019 – 2020 prior to reporting)

Annual salary and wages reported for graduates employed in the field

Calendar Year	Graduates Available for Employment	Graduates Employed in Field	\$20,001 - \$25,000	\$35,001 - \$40,000	\$40,001 -\$45,000	\$45,001 - \$50,000	No Salary Information Reported
2019	49	36	19	8	4	1	4
2020	56	34	24	1	0	0	9

A list of sources used to substantiate salary disclosures is available from the school upon request from Admission rep.

Student's Initials: _____ Date: _____



Total charges for the program for students completing on-time in 2019: \$2141. Total charges may be higher for students that do not complete on time.

Total charges for the program for students completing on-time in 2020: \$2141. Total charges may be higher for students that do not complete on time.

Student's Initials: _____ Date: _____ Initial only after you have had sufficient time to read and understand the information.

Federal Student Loan Debt

Students at Clinical Training Institute are not eligible for federal student loans. This institution does not meet the U.S. Department of Education criteria that would allow its students to participate in federal student aid programs.

Student's Initials: _____ Date: ____ Initial only after you have had sufficient time to read and understand the information

This fact sheet is filed with the Bureau for Private Postsecondary Education. Regardless of any information you may have relating to completion rates, placement rates, starting salaries, or license exam passage rates, this fact sheet contains the information as calculated pursuant to state law.

Any questions a student may have regarding this fact sheet that have not been satisfactorily answered by the institution may be directed to the Bureau for Private Postsecondary Education at 1747 North Market, Suite 225 Sacramento, CA 95833, www.bppe.ca.gov, toll-free telephone number (888) 370-7589 or by fax (916) 263-1897.

Student Name - Print

Student Signature

Date

School Official



- Number of Students Who Began the Program" means the number of students who began a program who were scheduled to complete the program within 100% of the published program length within the reporting calendar year and excludes all students who cancelled during the cancellation period.
- Students Available for Graduation" is the number of students who began the program minus the number of students who have died, been incarcerated, or been called to active military duty.
- Number of On-time Graduates" is the number of students who completed the program within 100% of the published program length within the reporting calendar year.
- On-time Completion Rate" is the number of on-time graduates divided by the number of students available for graduation150% Graduates" is the number of students who completed the program within 150% of the program length (includes on-time graduates).
- 150% Completion Rate" is the number of students who completed the program in the reported calendar year within 150% of the published program length, including on-time graduates, divided by the number of students available for graduation.
- Graduates Available for Employment" means the number of graduates minus the number of graduates unavailable for employment.
- "Graduates Unavailable for Employment" means the graduates who, after graduation, die, become incarcerated, are
 called to active military duty, are international students that leave the United States or do not have a visa allowing
 employment in the United States, or are continuing their education in an accredited or bureau-approved postsecondary
 institution.
- Graduates Employed in the Field" means graduates who beginning within six months after a student completes the
 applicable educational program are gainfully employed, whose employment has been reported, and for whom the
 institution has documented verification of employment. For occupations for which the state requires passing an
 examination, the six months period begins after the announcement of the examination results for the first examination
 available after a student completes an applicable educational program.
- "Placement Rate Employed in the Field" is calculated by dividing the number of graduates gainfully employed in the field by the number of graduates available for employment.
- Number of Graduates Taking Exam" is the number of graduates who took the first available exam in the reported calendar year.
- "First Available Exam Date" is the date for the first available exam after a student completed a program.
- "Passage Rate" is calculated by dividing the number of graduates who passed the exam by the number of graduates who took the reported licensing exam.
- "Number Who Passed First Available Exam" is the number of graduates who took and passed the first available licensing exam after completing the program.
- "Salary" is as reported by graduate or graduate's employer.
- "No Salary Information Reported" is the number of graduates for whom, after making reasonable attempts, the school
 was not able to obtain salary information.



- CTI, Inc has been granted approval from the Bureau for Private Postsecondary Education for an alternative refund calculation under CEC title 3 Division 10 Part 59 Chapter 8 section 9492, because of the unique way in which the program is structured.
- <u>Cancellation</u>: If cancellation occurs prior of the start of the first class/program in which the student has enrolled, the institution will provide a 100 percent refund of all institutional charges paid by the student to the institution, Less any materials fees, if applicable, not to exceed \$98.
- <u>Late Cancellation</u>: If cancellation occurs prior to the start of the second day of the class/program in which the student has enrolled, the institution will provide a full refund of all institutional charges paid by the student to the institution, less a \$75 administrative fee and materials fees, if applicable, material fees not to exceed \$75. The institution will credit the \$75 administrative fee if the student re-schedules the program within one year. In the event the student does not attend upon being re-scheduled, each re-schedule thereafter, will incur an additional \$25 admin fee.
- <u>Withdraw and Credit</u>: If a student cancels an enrollment agreement or withdraws from class during the period of attendance, the institution shall allow the student to reschedule the program within one year at no additional cost to the student. In the event the student does not attend upon being re-scheduled, each re-schedule thereafter, will incur an additional \$25 admin fee



SCHOOL PERFORMANCE FACT SHEET CALENDAR YEARS 2019 & 2020

CALENDAR TEARS 2019 & 2020

Phlebotomy Technician 1– 64 Hours

On-Time Completion Rates (Graduation Rates)

Includes data for the two calendar years prior to reporting.

Calendar Year	Number of Students Who Began the Program	Students Available for Graduation	Number of On-Time Graduates	On-Time Completion Rate
2019	61	61	37	60%
2020	80	67	52	77%

Student's Initials: _____ Date: _____

Initial only after you have had sufficient time to read and understand the information.

Job Placement Rates (includes data for 2019 – 2020 prior to reporting)

Calendar Year	Number of Students Who Began the Program	Number of Graduates	Graduates Available for Employment	Graduates Employed in the Field	Placement Rate % Employed in the Field
2019	61	37	18	14	74
2020	80	52	25	19	76


You may obtain from the institution a list of the employment positions determined to be in the field for which a student received education and training. Upon request from Admission rep.

Gainfully Employed Categories (includes data for 2019-2020 prior to reporting)

Part-Time vs. Full-Time Employment

Calendar Year	Graduate Employed in the Field 20-29 Hours Per Week	Graduates Employed in the Field at Least 30 Hours Per Week	Total Graduates Employed in the Field
2019	0	14	14
2020	0	19	19

Calendar Year	Graduate Employed in the Field in a Single Position	Graduates Employed in the Field in Concurrent Aggregated Positions	Total Graduates Employed in the Field
2019	14	0	14
2020	19	0	19



Calendar Year	Graduate Employed who are Self-Employed or Working Freelance	Total Graduates Employed in the Field
2019	0	0
2020	0	0

Institutional Employment

Calendar Year	Graduate Employed in the Field who are Employed by the Institute, and Employer Owned by the Institution, or an Employer who Shares Ownership with the Institution	Total Graduates Employed in the Field
2019	0	0
2020	0	0

Student's Initials: _____ Date: _____

Initial only after you have had sufficient time to read and understand the information.

License Examination Passage Rates (includes data for 2019- 2020 prior to reporting)

Calendar Year	Number of Graduates in Calendar Year	Number of Graduates Taking Exam	Number Who Passed First Available Exam	Number Who Failed First Available Exam	Passage Rate
2019	37	27	24	3	89%
2020	52	42	39	2	93%

Licensure examination passage data is not available from the state agency administering the examination. We are unable to collect data from11 (2019) & 7 (2020) graduates.

Student's Initials: _____ Date: _____

Initial only after you have had sufficient time to read and understand the information.


Salary and Wage Information (includes data for 2019 – 2020 prior to reporting)

Annual salary and wages reported for graduates employed in the field

Calendar Year	Graduates Available for Employment	Graduates Employed in Field	\$20,001 - \$25,000	\$35,001 - \$40,000	\$40,001 -\$45,000	\$45,001 - \$50,000	No Salary Information Reported
2019	18	14	7	4	0	0	3
2020	25	20	11	1	1	0	7

A list of sources used to substantiate salary disclosures is available from the school upon request from Admission rep.

Student's Initials: _____ Date: _____



Total charges for the program for students completing on-time in 2019: \$2141. Total charges may be higher for students that do not complete on time.

Total charges for the program for students completing on-time in 2020: \$2141. Total charges may be higher for students that do not complete on time.

Student's Initials: _____ Date: _____ Initial only after you have had sufficient time to read and understand the information.

Federal Student Loan Debt

Students at Clinical Training Institute are not eligible for federal student loans. This institution does not meet the U.S. Department of Education criteria that would allow its students to participate in federal student aid programs.

Student's Initials: _____ Date: _____ Initial only after you have had sufficient time to read and understand the information

This fact sheet is filed with the Bureau for Private Postsecondary Education. Regardless of any information you may have relating to completion rates, placement rates, starting salaries, or license exam passage rates, this fact sheet contains the information as calculated pursuant to state law.

Any questions a student may have regarding this fact sheet that have not been satisfactorily answered by the institution may be directed to the Bureau for Private Postsecondary Education at 1747 North Market, Suite 225 Sacramento, CA 95833, www.bppe.ca.gov, toll-free telephone number (888) 370-7589 or by fax (916) 263-1897.

Student Name - Print

Student Signature

Date

School Official



- Number of Students Who Began the Program" means the number of students who began a program who were scheduled to complete the program within 100% of the published program length within the reporting calendar year and excludes all students who cancelled during the cancellation period.
- Students Available for Graduation" is the number of students who began the program minus the number of students who have died, been incarcerated, or been called to active military duty.
- Number of On-time Graduates" is the number of students who completed the program within 100% of the published program length within the reporting calendar year.
- On-time Completion Rate" is the number of on-time graduates divided by the number of students available for graduation150% Graduates" is the number of students who completed the program within 150% of the program length (includes on-time graduates).
- 150% Completion Rate" is the number of students who completed the program in the reported calendar year within 150% of the published program length, including on-time graduates, divided by the number of students available for graduation.
- Graduates Available for Employment" means the number of graduates minus the number of graduates unavailable for employment.
- "Graduates Unavailable for Employment" means the graduates who, after graduation, die, become incarcerated, are called to active military duty, are international students that leave the United States or do not have a visa allowing employment in the United States, or are continuing their education in an accredited or bureau-approved postsecondary institution.
- Graduates Employed in the Field" means graduates who beginning within six months after a student completes the
 applicable educational program are gainfully employed, whose employment has been reported, and for whom the
 institution has documented verification of employment. For occupations for which the state requires passing an
 examination, the six months period begins after the announcement of the examination results for the first examination
 available after a student completes an applicable educational program.
- "Placement Rate Employed in the Field" is calculated by dividing the number of graduates gainfully employed in the field by the number of graduates available for employment.
- Number of Graduates Taking Exam" is the number of graduates who took the first available exam in the reported calendar year.
- "First Available Exam Date" is the date for the first available exam after a student completed a program.
- "Passage Rate" is calculated by dividing the number of graduates who passed the exam by the number of graduates who took the reported licensing exam.
- "Number Who Passed First Available Exam" is the number of graduates who took and passed the first available licensing exam after completing the program.
- "Salary" is as reported by graduate or graduate's employer.
- "No Salary Information Reported" is the number of graduates for whom, after making reasonable attempts, the school
 was not able to obtain salary information.



- CTI, Inc has been granted approval from the Bureau for Private Postsecondary Education for an alternative refund calculation under CEC title 3 Division 10 Part 59 Chapter 8 section 9492, because of the unique way in which the program is structured.
- **Cancellation:** If cancellation occurs prior of the start of the first class/program in which the student has enrolled, the institution will provide a 100 percent refund of all institutional charges paid by the student to the institution, Less any materials fees, if applicable, not to exceed \$98.
- <u>Late Cancellation</u>: If cancellation occurs prior to the start of the second day of the class/program in which the student has enrolled, the institution will provide a full refund of all institutional charges paid by the student to the institution, less a \$75 administrative fee and materials fees, if applicable, material fees not to exceed \$75. The institution will credit the \$75 administrative fee if the student re-schedules the program within one year. In the event the student does not attend upon being re-scheduled, each re-schedule thereafter, will incur an additional \$25 admin fee.
- <u>Withdraw and Credit:</u> If a student cancels an enrollment agreement or withdraws from class during the period of attendance, the institution shall allow the student to reschedule the program within one year at no additional cost to the student. In the event the student does not attend upon being re-scheduled, each re-schedule thereafter, will incur an additional \$25 admin fee



SCHOOL PERFORMANCE FACT SHEET

CALENDAR YEARS 2019 & 2020

Phlebotomy Technician 1– 64 Hours

On-Time Completion Rates (Graduation Rates)

Includes data for the two calendar years prior to reporting.

Calendar Year	Number of Students Who Began the Program	Students Available for Graduation	Number of On-Time Graduates	On-Time Completion Rate
2019	125	125	76	61
2020	128	128	79	64

Student's Initials: _____ Date: _____

Initial only after you have had sufficient time to read and understand the information.

Job Placement Rates (includes data for 2019 – 2020 prior to reporting)

Calendar Year	Number of Students Who Began the Program	Number of Graduates	Graduates Available for Employment	Graduates Employed in the Field	Placement Rate % Employed in the Field
2019	125	76	56	46	82%
2020	128	79	48	34	71%


You may obtain from the institution a list of the employment positions determined to be in the field for which a student received education and training. Upon request from Admission rep.

Gainfully Employed Categories (includes data for 2019-2020 prior to reporting)

Part-Time vs. Full-Time Employment

Calendar Year	Graduate Employed in the Field 20-29 Hours Per Week	Graduates Employed in the Field at Least 30 Hours Per Week	Total Graduates Employed in the Field		
2019	0	46	46		
2020	0	34	34		

Calendar Year	Graduate Employed in the Field in a Single Position	Graduates Employed in the Field in Concurrent Aggregated Positions	Total Graduates Employed in the Field	
2019	46	0	46	
2020	34	0	34	



Calendar Year	Graduate Employed who are Self-Employed or Working Freelance	Total Graduates Employed in the Field
2019	0	0
2020	0	0

Institutional Employment

Calendar Year	Graduate Employed in the Field who are Employed by the Institute, and Employer Owned by the Institution, or an Employer who Shares Ownership with the Institution	Total Graduates Employed in the Field
2019	0	0
2020	0	0

Student's Initials: _____ Date: _____

Initial only after you have had sufficient time to read and understand the information.

License Examination Passage Rates (includes data for 2019- 2020 prior to reporting)

Calendar Year	Number of Graduates in Calendar Year	Number of Graduates Taking Exam	Number Who Passed First Available Exam	Number Who Failed First Available Exam	Passage Rate
2019	76	71	67	4	94
2020	79	62	48	14	77

Licensure examination passage data is not available from the state agency administering the examination. We are unable to collect data from 0 graduates.

Student's Initials: _____ Date: _____

Initial only after you have had sufficient time to read and understand the information.


Salary and Wage Information (includes data for 2019 – 2020 prior to reporting)

Annual salary and wages reported for graduates employed in the field

Calendar Year	Graduates Available for Employment	Graduates Employed in Field	\$20,001 - \$25,000	\$35,001 - \$40,000	\$40,001 -\$45,000	\$45,001 - \$50,000	No Salary Information Reported
2019	56	46	28	15	3	0	0
2020	47	34	17	6	0	0	11

A list of sources used to substantiate salary disclosures is available from the school upon request from Admission rep.

Student's Initials: _____ Date: _____



Total charges for the program for students completing on-time in 2019: \$2141. Total charges may be higher for students that do not complete on time.

Total charges for the program for students completing on-time in 2020: \$2141. Total charges may be higher for students that do not complete on time.

Student's Initials: _____ Date: _____ Initial only after you have had sufficient time to read and understand the information.

Federal Student Loan Debt

Students at Clinical Training Institute are not eligible for federal student loans. This institution does not meet the U.S. Department of Education criteria that would allow its students to participate in federal student aid programs.

Student's Initials: _____ Date: ____ Initial only after you have had sufficient time to read and understand the information

This fact sheet is filed with the Bureau for Private Postsecondary Education. Regardless of any information you may have relating to completion rates, placement rates, starting salaries, or license exam passage rates, this fact sheet contains the information as calculated pursuant to state law.

Any questions a student may have regarding this fact sheet that have not been satisfactorily answered by the institution may be directed to the Bureau for Private Postsecondary Education at 1747 North Market, Suite 225 Sacramento, CA 95833, www.bppe.ca.gov, toll-free telephone number (888) 370-7589 or by fax (916) 263-1897.

Student Name - Print

Student Signature

Date

School Official



- Number of Students Who Began the Program" means the number of students who began a program who were scheduled to complete the program within 100% of the published program length within the reporting calendar year and excludes all students who cancelled during the cancellation period.
- Students Available for Graduation" is the number of students who began the program minus the number of students who have died, been incarcerated, or been called to active military duty.
- Number of On-time Graduates" is the number of students who completed the program within 100% of the published program length within the reporting calendar year.
- On-time Completion Rate" is the number of on-time graduates divided by the number of students available for graduation150% Graduates" is the number of students who completed the program within 150% of the program length (includes on-time graduates).
- 150% Completion Rate" is the number of students who completed the program in the reported calendar year within 150% of the published program length, including on-time graduates, divided by the number of students available for graduation.
- Graduates Available for Employment" means the number of graduates minus the number of graduates unavailable for employment.
- "Graduates Unavailable for Employment" means the graduates who, after graduation, die, become incarcerated, are called to active military duty, are international students that leave the United States or do not have a visa allowing employment in the United States, or are continuing their education in an accredited or bureau-approved postsecondary institution.
- Graduates Employed in the Field" means graduates who beginning within six months after a student completes the
 applicable educational program are gainfully employed, whose employment has been reported, and for whom the
 institution has documented verification of employment. For occupations for which the state requires passing an
 examination, the six months period begins after the announcement of the examination results for the first examination
 available after a student completes an applicable educational program.
- "Placement Rate Employed in the Field" is calculated by dividing the number of graduates gainfully employed in the field by the number of graduates available for employment.
- Number of Graduates Taking Exam" is the number of graduates who took the first available exam in the reported calendar year.
- "First Available Exam Date" is the date for the first available exam after a student completed a program.
- "Passage Rate" is calculated by dividing the number of graduates who passed the exam by the number of graduates who took the reported licensing exam.
- "Number Who Passed First Available Exam" is the number of graduates who took and passed the first available licensing exam after completing the program.
- "Salary" is as reported by graduate or graduate's employer.
- "No Salary Information Reported" is the number of graduates for whom, after making reasonable attempts, the school was not able to obtain salary information.



- CTI, Inc has been granted approval from the Bureau for Private Postsecondary Education for an alternative refund calculation under CEC title 3 Division 10 Part 59 Chapter 8 section 9492, because of the unique way in which the program is structured.
- <u>Cancellation</u>: If cancellation occurs prior of the start of the first class/program in which the student has enrolled, the institution will provide a 100 percent refund of all institutional charges paid by the student to the institution, Less any materials fees, if applicable, not to exceed \$98.
- <u>Late Cancellation</u>: If cancellation occurs prior to the start of the second day of the class/program in which the student has enrolled, the institution will provide a full refund of all institutional charges paid by the student to the institution, less a \$75 administrative fee and materials fees, if applicable, material fees not to exceed \$75. The institution will credit the \$75 administrative fee if the student re-schedules the program within one year. In the event the student does not attend upon being re-scheduled, each re-schedule thereafter, will incur an additional \$25 admin fee.
- <u>Withdraw and Credit:</u> If a student cancels an enrollment agreement or withdraws from class during the period of attendance, the institution shall allow the student to reschedule the program within one year at no additional cost to the student. In the event the student does not attend upon being re-scheduled, each re-schedule thereafter, will incur an additional \$25 admin fee