

Clinical Training Institute 2775 N. Ventura Rd Ste. 213 Oxnard, Ca 93036

| Phone: 805-850-1530 | www.clinicaltraininginst.com

SCHOOL PERFORMANCE FACT SHEET CALENDAR YEARS 2021 & 2022

Medical Coding and Billing 445-Hours

On-Time Completion Rates (Graduation Rates)

Includes data for the two calendar years prior to reporting.

Calendar Year	Number of Students Who Began the Program	Students Available for Graduation	Number of On-Time Graduates	On-Time Completion Rate
2021	27	27	1	1%
2022	10	10	1	1%

Student's Initials:_	Date:
----------------------	-------

Initial only after you have had sufficient time to read and understand the information.

Job Placement Rates (includes data for 2021 – 2022 prior to reporting)

Calendar Year	Number of Students Who Began the Program	Number of Graduates	Graduates Available for Employment	Graduates Employed in the Field	Placement Rate % Employed in the Field
2021	27	1	0	0	0%
2022	10	1	0	0	0%

You may obtain from the institution a list of the employment positions determined to be in the field for which a student received education and training. Upon request from the Admission rep.

Gainfully Employed Categories (includes data for 2021-2022 prior to reporting)

Part-Time vs. Full-Time Employment

Calendar Year	Graduate Employed in the Field 20-29 Hours Per Week	Graduates Employed in the Field at Least 30 Hours Per Week	Total Graduates Employed in the Field
2021	0	0	0
2022	0	0	0

Calendar Year	Graduate Employed in the Field in a Single Position	Graduates Employed in the Field in Concurrent Aggregated Positions	Total Graduates Employed in the Field
2021	0	0	0
2022	0	0	0



Clinical Training Institute 2775 N. Ventura Rd Ste. 213 Oxnard, Ca 93036

| Phone: 805-850-1530 | www.clinicaltraininginst.com

Self-Employed / Freelance Positions

Calendar Year	Graduate Employed who are Self-Employed or Working Freelance	Total Graduates Employed in the Field
2021	0	0
2022	0	0

Institutional Employment

Calendar Year	Graduate Employed in the Field who are Employed by the Institute, and Employer Owned by the Institution, or an Employer who Shares Ownership with the Institution	Total Graduates Employed in the Field
2021	0	0
2022	0	0

Student's Initials:	Date:	
Initial only after you ha	ave had sufficient time to rea	ad and understand the information.

License Examination Passage Rates (includes data for 2021 - 2022 prior to reporting)

Calendar Year	Number of Graduates in Calendar Year	Number of Graduates Taking Exam	Number Who Passed First Available Exam	Number Who Failed First Available Exam	Passage Rate
2021	1	0	0	0	0%
2022	1	1	1	0	100%

Licensure examination passage data is not available from the state agency administering the examination. We are unable to collect data from 0 graduates.

Student's Initials:	Date:		_	
Initial only after vo	ou have had sufficient t	me to read and	understand the inf	formation.

Salary and Wage Information (includes data for 2021 – 2022 prior to reporting)

Annual salary and wages reported for graduates employed in the field

Calendar Year	Graduates Available for Employment	Graduates Employed in Field	\$20,001 - \$25,000	\$35,001 - \$40,000	\$40,001 -\$45,000	\$45,001 - \$50,000	No Salary Information Reported
2021	1	0	0	0	0	0	0
2022	1	0	0	0	0	0	0

A list of sources used to substantiate sala	y disclosures is available from the	school upon request from Admission rep.
---	-------------------------------------	---

Student's Initials:	Date:

Initial only after you have had sufficient time to read and understand the information.



Clinical Training Institute 2775 N. Ventura Rd Ste. 213 Oxnard, Ca 93036 | Phone: 805-850-1530 | www.clinicaltraininginst.com

Total charges for the program for students completing on-time Total charges may be higher for students who do not complete	
Total charges for the program for students completing on-time Total charges may be higher for students who do not complete	
Student's Initials:Date: Initial only after you have had sufficient time to read and u	inderstand the information.
<u>Federal Studen</u>	t Loan Debt
Students at Clinical Training Institute are not eligible for federa Department of Education criteria that would allow its students t	
Student's Initials:Date: Initial only after you have had sufficient time to read and u	inderstand the information
This fact sheet is filed with the Bureau for Private Postseconda have relating to completion rates, placement rates, starting salcontains the information as calculated pursuant to state law.	
Any questions a student may have regarding this fact sheet the may be directed to the Bureau for Private Postsecondary Educ 95833, www.bppe.ca.gov, toll-free telephone number (888) 379	cation at 1747 North Market, Suite 225 Sacramento, CA
Student Name – Print	
Student Signature	Date
School Official	Date



Clinical Training Institute 2775 N. Ventura Rd Ste. 213 Oxnard, Ca 93036

| Phone: 805-850-1530 | www.clinicaltraininginst.com

- Number of Students Who Began the Program" means the number of students who began a program who were scheduled to complete the program within 100% of the published program length within the reporting calendar year and excludes all students who cancelled during the cancellation period.
- Students Available for Graduation" is the number of students who began the program minus the number of students who have died, been incarcerated, or been called to active military duty.
- Number of On-time Graduates" is the number of students who completed the program within 100% of the published program length within the reporting calendar year.
- On-time Completion Rate" is the number of on-time graduates divided by the number of students available for graduation150% Graduates" is the number of students who completed the program within 150% of the program length (includes on-time graduates).
- 150% Completion Rate" is the number of students who completed the program in the reported calendar year within 150% of the published program length, including on-time graduates, divided by the number of students available for graduation.
- Graduates Available for Employment" means the number of graduates minus the number of graduates unavailable for employment.
- "Graduates Unavailable for Employment" means the graduates who, after graduation, die, become incarcerated, are
 called to active military duty, are international students that leave the United States or do not have a visa allowing
 employment in the United States, or are continuing their education in an accredited or bureau-approved postsecondary
 institution.
- Graduates Employed in the Field" means graduates who beginning within six months after a student completes the
 applicable educational program are gainfully employed, whose employment has been reported, and for whom the
 institution has documented verification of employment. For occupations for which the state requires passing an
 examination, the six months period begins after the announcement of the examination results for the first examination
 available after a student completes an applicable educational program.
- "Placement Rate Employed in the Field" is calculated by dividing the number of graduates gainfully employed in the field by the number of graduates available for employment.
- Number of Graduates Taking Exam" is the number of graduates who took the first available exam in the reported calendar year.
- "First Available Exam Date" is the date for the first available exam after a student completed a program.
- "Passage Rate" is calculated by dividing the number of graduates who passed the exam by the number of graduates who took the reported licensing exam.
- "Number Who Passed First Available Exam" is the number of graduates who took and passed the first available licensing exam after completing the program.
- "Salary" is as reported by graduate or graduate's employer.
- "No Salary Information Reported" is the number of graduates for whom, after making reasonable attempts, the school
 was not able to obtain salary information.



Clinical Training Institute 2775 N. Ventura Rd Ste. 213 Oxnard, Ca 93036

| Phone: 805-850-1530 | www.clinicaltraininginst.com

- CTI, Inc has been granted approval from the Bureau for Private Postsecondary Education for an alternative refund
 calculation under CEC title 3 Division 10 Part 59 Chapter 8 section 9492, because of the unique way in which the
 program is structured.
- <u>Cancellation:</u> If cancellation occurs prior of the start of the first class/program in which the student has enrolled, the institution will provide a 100 percent refund of all institutional charges paid by the student to the institution, Less any materials fees, if applicable, not to exceed \$98.
- <u>Late Cancellation</u>: If cancellation occurs prior to the start of the second day of the class/program in which the student has enrolled, the institution will provide a full refund of all institutional charges paid by the student to the institution, less a \$75 administrative fee and materials fees, if applicable, material fees not to exceed \$75. The institution will credit the \$75 administrative fee if the student re-schedules the program within one year. In the event the student does not attend upon being re-scheduled, each re-schedule thereafter, will incur an additional \$25 admin fee.
- Withdraw and Credit: If a student cancels an enrollment agreement or withdraws from class during the period of attendance, the institution shall allow the student to reschedule the program within one year at no additional cost to the student. In the event the student does not attend upon being re-scheduled, each re-schedule thereafter, will incur an additional \$25 admin fee



Clinical Training Institute 1731 Hasti Acres Rd, Ste B-4 Bakersfield, Ca 93309

| Phone: 661-644-2300 | www.clinicaltraininginst.com

SCHOOL PERFORMANCE FACT SHEET CALENDAR YEARS 2021 & 2022

Phlebotomy Technician 1-64 Hours

On-Time Completion Rates (Graduation Rates)

Includes data for the two calendar years prior to reporting.

Calendar Year	Number of Students Who Began the Program	Students Available for Graduation	Number of On-Time Graduates	On-Time Completion Rate
2021	74	67	47	70%
2022	64	60	40	67%

Student 5 miliais. Date.	Student's Initials:	Date:
--------------------------	---------------------	-------

Initial only after you have had sufficient time to read and understand the information.

Job Placement Rates (includes data for 2021 – 2022 prior to reporting)

Calendar Year	Number of Students Who Began the Program	Number of Graduates	Graduates Available for Employment	Graduates Employed in the Field	Placement Rate % Employed in the Field
2021	74	47	22	18	82%
2022	64	40	19	14	74%

You may obtain from the institution a list of the employment positions determined to be in the field for which a student received education and training. Upon request from Admission rep.

Gainfully Employed Categories (includes data for 2021-2022 prior to reporting)

Part-Time vs. Full-Time Employment

Calendar Year	Graduate Employed in the Field 20-29 Hours Per Week	Graduates Employed in the Field at Least 30 Hours Per Week	Total Graduates Employed in the Field
2021	0	0	0
2022	0	0	0

Calendar Year	Graduate Employed in the Field in a Single Position	Graduates Employed in the Field in Concurrent Aggregated Positions	Total Graduates Employed in the Field
2021	0	0	0
2022	0	0	0



Clinical Training Institute

377 West Fallbrook Ave. Suite 102 Fresno, Ca 93711

| Phone: 559-369-9088 | www.clinicaltraininginst.com

SCHOOL PERFORMANCE FACT SHEET CALENDAR YEARS 2021 & 2022

Phlebotomy Technician 1-64 Hours

On-Time Completion Rates (Graduation Rates)

Includes data for the two calendar years prior to reporting.

Calendar Year	Number of Students Who Began the Program	Students Available for Graduation	Number of On-Time Graduates	On-Time Completion Rate
2021	82	74	46	62%
2022	56	49	31	79%

otadent 3 miliais. Date.	Student's Initials:	Date:
--------------------------	---------------------	-------

Initial only after you have had sufficient time to read and understand the information.

Job Placement Rates (includes data for 2021 – 2022 prior to reporting)

Calendar Year	Number of Students Who Began the Program	Number of Graduates	Graduates Available for Employment	Graduates Employed in the Field	Placement Rate % Employed in the Field
2021	82	46	28	21	75%
2022	56	31	18	13	72%

You may obtain from the institution a list of the employment positions determined to be in the field for which a student received education and training. Upon request from Admission rep.

Gainfully Employed Categories (includes data for 2021-2022 prior to reporting)

Part-Time vs. Full-Time Employment

Calendar Year	Graduate Employed in the Field 20-29 Hours Per Week	Graduates Employed in the Field at Least 30 Hours Per Week	Total Graduates Employed in the Field
2021	0	0	0
2022	0	0	0

Calendar Year	Graduate Employed in the Field in a Single Position	Graduates Employed in the Field in Concurrent Aggregated Positions	Total Graduates Employed in the Field
2021	0	0	0
2022	0	0	0



Clinical Training Institute 377 West Fallbrook Ave. Suite 102 Fresno, Ca 93711

| Phone: 559-369-9088 | www.clinicaltraininginst.com

Self-Employed / Freelance Positions

Calendar Year	Graduate Employed who are Self-Employed or Working Freelance	Total Graduates Employed in the Field
2021	0	0
2022	0	0

Institutional Employment

Calendar Year	Graduate Employed in the Field who are Employed by the Institute, and Employer Owned by the Institution, or an Employer who Shares Ownership with the Institution	Total Graduates Employed in the Field
2021	0	0
2022	0	0

Student's Initials: _	Date:	
Initial only after vo	have had sufficient time to read and understand the i	nformation.

License Examination Passage Rates (includes data for 2021- 2022 prior to reporting)

Calendar Year	Number of Graduates in Calendar Year	Number of Graduates Taking Exam	Number Who Passed First Available Exam	Number Who Failed First Available Exam	Passage Rate
2021	46	40	36	4	90%
2022	31	28	27	1	96%

Licensure examination passage data is not available from the state agency administering the examination. We are unable to collect data from 0 graduates.

Student's Initials:	Date:
Initial only after you have had suffi	cient time to read and understand the information.

Salary and Wage Information (includes data for 2021 – 2022 prior to reporting)

Annual salary and wages reported for graduates employed in the field

Calendar Year	Graduates Available for Employment	Graduates Employed in Field	\$20,001 - \$25,000	\$35,001 - \$40,000	\$40,001 -\$45,000	\$45,001 - \$50,000	No Salary Information Reported
2021	28	21	13	3	0	0	5
2022	18	13	8	1	0	0	4

	A	list	: ot	sources	used	to su	bstan	tıate	e sala	ary c	lisc	losures	IS a	avaıla	ble	trom	the	: scr	าดดไ	upon	reque	st from	ı A	dmissic	on re	p.
--	---	------	------	---------	------	-------	-------	-------	--------	-------	------	---------	------	--------	-----	------	-----	-------	------	------	-------	---------	-----	---------	-------	----

Initial only after you have had sufficient time to read and understand the information.



Clinical Training Institute 377 West Fallbrook Ave. Suite 102 Fresno, Ca 93711 | Phone: 559-369-9088 | www.clinicaltraininginst.com

Total charges for the program for students completing on-time in 202 Total charges may be higher for students that do not complete on times.	
Total charges for the program for students completing on-time in 202 Total charges may be higher for students that do not complete on times.	
Student's Initials: Date: Initial only after you have had sufficient time to read and unders	stand the information.
Federal Student Loa	an Debt
Students at Clinical Training Institute are not eligible for federal stude Department of Education criteria that would allow its students to part	
Student's Initials: Date: Date: Initial only after you have had sufficient time to read and unders	stand the information
This fact sheet is filed with the Bureau for Private Postsecondary Eduhave relating to completion rates, placement rates, starting salaries, contains the information as calculated pursuant to state law.	
Any questions a student may have regarding this fact sheet that have may be directed to the Bureau for Private Postsecondary Education a 95833, www.bppe.ca.gov, toll-free telephone number (888) 370-7589	at 1747 North Market, Suite 225 Sacramento, CA
Student Name - Print	
Student Signature	Date
School Official	 Date



Clinical Training Institute 377 West Fallbrook Ave. Suite 102 Fresno, Ca 93711

| Phone: 559-369-9088 | www.clinicaltraininginst.com

- Number of Students Who Began the Program" means the number of students who began a program who were scheduled to complete the program within 100% of the published program length within the reporting calendar year and excludes all students who cancelled during the cancellation period.
- Students Available for Graduation" is the number of students who began the program minus the number of students who have died, been incarcerated, or been called to active military duty.
- Number of On-time Graduates" is the number of students who completed the program within 100% of the published program length within the reporting calendar year.
- On-time Completion Rate" is the number of on-time graduates divided by the number of students available for graduation150% Graduates" is the number of students who completed the program within 150% of the program length (includes on-time graduates).
- 150% Completion Rate" is the number of students who completed the program in the reported calendar year within 150% of the published program length, including on-time graduates, divided by the number of students available for graduation.
- Graduates Available for Employment" means the number of graduates minus the number of graduates unavailable for employment.
- "Graduates Unavailable for Employment" means the graduates who, after graduation, die, become incarcerated, are
 called to active military duty, are international students that leave the United States or do not have a visa allowing
 employment in the United States, or are continuing their education in an accredited or bureau-approved postsecondary
 institution.
- Graduates Employed in the Field" means graduates who beginning within six months after a student completes the
 applicable educational program are gainfully employed, whose employment has been reported, and for whom the
 institution has documented verification of employment. For occupations for which the state requires passing an
 examination, the six months period begins after the announcement of the examination results for the first examination
 available after a student completes an applicable educational program.
- "Placement Rate Employed in the Field" is calculated by dividing the number of graduates gainfully employed in the field by the number of graduates available for employment.
- Number of Graduates Taking Exam" is the number of graduates who took the first available exam in the reported calendar year.
- "First Available Exam Date" is the date for the first available exam after a student completed a program.
- "Passage Rate" is calculated by dividing the number of graduates who passed the exam by the number of graduates who took the reported licensing exam.
- "Number Who Passed First Available Exam" is the number of graduates who took and passed the first available licensing exam after completing the program.
- "Salary" is as reported by graduate or graduate's employer.
- "No Salary Information Reported" is the number of graduates for whom, after making reasonable attempts, the school
 was not able to obtain salary information.



Clinical Training Institute 377 West Fallbrook Ave. Suite 102 Fresno, Ca 93711

| Phone: 559-369-9088 | www.clinicaltraininginst.com

- CTI, Inc has been granted approval from the Bureau for Private Postsecondary Education for an alternative refund
 calculation under CEC title 3 Division 10 Part 59 Chapter 8 section 9492, because of the unique way in which the
 program is structured.
- <u>Cancellation:</u> If cancellation occurs prior of the start of the first class/program in which the student has enrolled, the institution will provide a 100 percent refund of all institutional charges paid by the student to the institution, Less any materials fees, if applicable, not to exceed \$98.
- <u>Late Cancellation</u>: If cancellation occurs prior to the start of the second day of the class/program in which the student has enrolled, the institution will provide a full refund of all institutional charges paid by the student to the institution, less a \$75 administrative fee and materials fees, if applicable, material fees not to exceed \$75. The institution will credit the \$75 administrative fee if the student re-schedules the program within one year. In the event the student does not attend upon being re-scheduled, each re-schedule thereafter, will incur an additional \$25 admin fee.
- Withdraw and Credit: If a student cancels an enrollment agreement or withdraws from class during the period of attendance, the institution shall allow the student to reschedule the program within one year at no additional cost to the student. In the event the student does not attend upon being re-scheduled, each re-schedule thereafter, will incur an additional \$25 admin fee



Clinical Training Institute 43801 15th Street West, Lancaster Ca 93536

| Phone: 661.889.7171 | www.clinicaltraininginst.com

SCHOOL PERFORMANCE FACT SHEET CALENDAR YEARS 2021 & 2022

Phlebotomy Technician 1-64 Hours

On-Time Completion Rates (Graduation Rates)

Includes data for the two calendar years prior to reporting.

Calendar Year	Number of Students Who Began the Program	Students Available for Graduation	Number of On-Time Graduates	On-Time Completion Rate		
2021	139	129	96	74%		
2022	119	116	81	70%		

Student 5 miliais. Date.	Student's Initials:	Date:
--------------------------	---------------------	-------

Initial only after you have had sufficient time to read and understand the information.

Job Placement Rates (includes data for 2021 – 2022 prior to reporting)

Calendar Year	Number of Students Who Began the Program	Number of Graduates	Graduates Available for Employment	Graduates Employed in the Field	Placement Rate % Employed in the Field
2021	139	96	54	41	76%
2022	119	81	43	32	74%

You may obtain from the institution a list of the employment positions determined to be in the field for which a student received education and training. Upon request from Admission rep.

Gainfully Employed Categories (includes data for 2021-2022 prior to reporting)

Part-Time vs. Full-Time Employment

Calendar Year	Graduate Employed in the Field 20-29 Hours Per Week	Graduates Employed in the Field at Least 30 Hours Per Week	Total Graduates Employed in the Field
2021	0	0	0
2022	0	0	0

Calendar Year	Graduate Employed in the Field in a Single Position	Graduates Employed in the Field in Concurrent Aggregated Positions	Total Graduates Employed in the Field
2021	0	0	0
2022	0	0	0



Clinical Training Institute 43801 15th Street West, Lancaster Ca 93536

| Phone: 661.889.7171 | www.clinicaltraininginst.com

Self-Employed / Freelance Positions

Calendar Year	Graduate Employed who are Self-Employed or Working Freelance	Total Graduates Employed in the Field
2021	0	0
2022	0	0

Institutional Employment

Calendar Year	Graduate Employed in the Field who are Employed by the Institute, and Employer Owned by the Institution, or an Employer who Shares Ownership with the Institution	Total Graduates Employed in the Field
2021	0	0
2022	0	0

Student's initials:	Date:		
Initial only after vo	u have had sufficient time	to read and understa	nd the information.

License Examination Passage Rates (includes data for 2021- 2022 prior to reporting)

Calendar Year	Number of Graduates in Calendar Year	Number of Graduates Taking Exam	Number Who Passed First Available Exam	Number Who Failed First Available Exam	Passage Rate
2021	96	78	63	15	81%
2022	81	68	67	1	99%

Licensure examination passage data is not available from the state agency administering the examination. We are unable to collect data from 0 graduates.

Student's Initials:	Date:
Initial only after you have had suffi	cient time to read and understand the information.

Initial only after you have had sufficient time to read and understand the information.

Salary and Wage Information (includes data for 2021 – 2022 prior to reporting)

Annual salary and wages reported for graduates employed in the field

Calendar Year	Graduates Available for Employment	Graduates Employed in Field	\$20,001 - \$25,000	\$35,001 - \$40,000	\$40,001 -\$45,000	\$45,001 - \$50,000	No Salary Information Reported
2021	54	41	22	6	0	0	13
2022	43	32	18	1	1	0	12

A list of sources used to substantiate salary disclosures is available from the school upon request from Admission r	۱ISt ،	IS'	st	01	. 8	SC)U	r	C	99	S	u	S	е	d	1	tC) :	Sl	JĽ)(St	а	n	tı	a	te	: 5	36	lla	aı	ry	C	115	S	Cl	0	S	ŝι	ır	е	S	;	IS	ć	Ì٧	/2	llf	la	lD	١E	9	tr	10	η	t	h	е	S	C	10	0	П	J۲	0	n	re	eq.	u	es	st	tr	0	m	1	4(dr	n	IS	SI	or	۱ (re	;p	
--	--------	-----	----	----	-----	----	----	---	---	----	---	---	---	---	---	---	----	-----	----	----	----	----	---	---	----	---	----	-----	----	-----	----	----	---	-----	---	----	---	---	----	----	---	---	---	----	---	----	----	-----	----	----	----	---	----	----	---	---	---	---	---	---	----	---	---	----	---	---	----	-----	---	----	----	----	---	---	---	----	----	---	----	----	----	-----	----	----	--

Student's Initials:	Date:	



Clinical Training Institute 43801 15th Street West, Lancaster Ca 93536 | Phone: 661.889.7171 | www.clinicaltraininginst.com

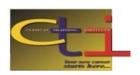
Total charges for the program for students completing on-time in 2021: \$1599. Total charges may be higher for students that do not complete on time.	9.
Total charges for the program for students completing on-time in 2022: \$1599. Total charges may be higher for students that do not complete on time.	9.
Student's Initials: Date: Initial only after you have had sufficient time to read and understand the	e information.
Federal Student Loan Deb	<u>t</u>
Students at Clinical Training Institute are not eligible for federal student loans Department of Education criteria that would allow its students to participate in	
Student's Initials: Date: Initial only after you have had sufficient time to read and understand the	e information
This fact sheet is filed with the Bureau for Private Postsecondary Education. have relating to completion rates, placement rates, starting salaries, or licens contains the information as calculated pursuant to state law.	
Any questions a student may have regarding this fact sheet that have not been may be directed to the Bureau for Private Postsecondary Education at 1747 I 95833, www.bppe.ca.gov, toll-free telephone number (888) 370-7589 or by face	North Market, Suite 225 Sacramento, CA
Student Name - Print	
Student Signature	Date
School Official	Date



Clinical Training Institute 43801 15th Street West, Lancaster Ca 93536

| Phone: 661.889.7171 | www.clinicaltraininginst.com

- Number of Students Who Began the Program" means the number of students who began a program who were scheduled to complete the program within 100% of the published program length within the reporting calendar year and excludes all students who cancelled during the cancellation period.
- Students Available for Graduation" is the number of students who began the program minus the number of students who have died, been incarcerated, or been called to active military duty.
- Number of On-time Graduates" is the number of students who completed the program within 100% of the published program length within the reporting calendar year.
- On-time Completion Rate" is the number of on-time graduates divided by the number of students available for graduation150% Graduates" is the number of students who completed the program within 150% of the program length (includes on-time graduates).
- 150% Completion Rate" is the number of students who completed the program in the reported calendar year within 150% of the published program length, including on-time graduates, divided by the number of students available for graduation.
- Graduates Available for Employment" means the number of graduates minus the number of graduates unavailable for employment.
- "Graduates Unavailable for Employment" means the graduates who, after graduation, die, become incarcerated, are
 called to active military duty, are international students that leave the United States or do not have a visa allowing
 employment in the United States, or are continuing their education in an accredited or bureau-approved postsecondary
 institution.
- Graduates Employed in the Field" means graduates who beginning within six months after a student completes the
 applicable educational program are gainfully employed, whose employment has been reported, and for whom the
 institution has documented verification of employment. For occupations for which the state requires passing an
 examination, the six months period begins after the announcement of the examination results for the first examination
 available after a student completes an applicable educational program.
- "Placement Rate Employed in the Field" is calculated by dividing the number of graduates gainfully employed in the field by the number of graduates available for employment.
- Number of Graduates Taking Exam" is the number of graduates who took the first available exam in the reported calendar year.
- "First Available Exam Date" is the date for the first available exam after a student completed a program.
- "Passage Rate" is calculated by dividing the number of graduates who passed the exam by the number of graduates who took the reported licensing exam.
- "Number Who Passed First Available Exam" is the number of graduates who took and passed the first available licensing exam after completing the program.
- "Salary" is as reported by graduate or graduate's employer.
- "No Salary Information Reported" is the number of graduates for whom, after making reasonable attempts, the school
 was not able to obtain salary information.



Clinical Training Institute 43801 15th Street West, Lancaster Ca 93536

| Phone: 661.889.7171 | www.clinicaltraininginst.com

- CTI, Inc has been granted approval from the Bureau for Private Postsecondary Education for an alternative refund
 calculation under CEC title 3 Division 10 Part 59 Chapter 8 section 9492, because of the unique way in which the
 program is structured.
- <u>Cancellation:</u> If cancellation occurs prior of the start of the first class/program in which the student has enrolled, the institution will provide a 100 percent refund of all institutional charges paid by the student to the institution, Less any materials fees, if applicable, not to exceed \$98.
- <u>Late Cancellation</u>: If cancellation occurs prior to the start of the second day of the class/program in which the student has enrolled, the institution will provide a full refund of all institutional charges paid by the student to the institution, less a \$75 administrative fee and materials fees, if applicable, material fees not to exceed \$75. The institution will credit the \$75 administrative fee if the student re-schedules the program within one year. In the event the student does not attend upon being re-scheduled, each re-schedule thereafter, will incur an additional \$25 admin fee.
- Withdraw and Credit: If a student cancels an enrollment agreement or withdraws from class during the period of
 attendance, the institution shall allow the student to reschedule the program within one year at no additional cost
 to the student. In the event the student does not attend upon being re-scheduled, each re-schedule thereafter,
 will incur an additional \$25 admin fee



Clinical Training Institute 2775 N. Ventura Rd Ste. 213 Oxnard, Ca 93036

| Phone: 805-850-1530 | www.clinicaltraininginst.com

SCHOOL PERFORMANCE FACT SHEET CALENDAR YEARS 2021 & 2022

Phlebotomy Technician 1-64 Hours

On-Time Completion Rates (Graduation Rates)

Includes data for the two calendar years prior to reporting.

Calendar Year	Number of Students Who Began the Program	Students Available for Graduation	Number of On-Time Graduates	On-Time Completion Rate
2021	159	142	103	72%
2022	105	103	70	68%

Student's Initials: Date:

Initial only after you have had sufficient time to read and understand the information.

Job Placement Rates (includes data for 2021 – 2022 prior to reporting)

Calendar Year	Number of Students Who Began the Program	Number of Graduates	Graduates Available for Employment	Graduates Employed in the Field	Placement Rate % Employed in the Field
2021	159	103	56	41	73%
2022	105	70	38	28	74%

You may obtain from the institution a list of the employment positions determined to be in the field for which a student received education and training. Upon request from Admission rep.

Gainfully Employed Categories (includes data for 2021-2022 prior to reporting)

Part-Time vs. Full-Time Employment

Calendar Year	Graduate Employed in the Field 20-29 Hours Per Week	Graduates Employed in the Field at Least 30 Hours Per Week	Total Graduates Employed in the Field
2021	0	0	0
2022	0	0	0

Calendar Year	Graduate Employed in the Field in a Single Position	Graduates Employed in the Field in Concurrent Aggregated Positions	Total Graduates Employed in the Field
2021	0	0	0
2022	0	0	0



Clinical Training Institute 2775 N. Ventura Rd Ste. 213 Oxnard, Ca 93036

| Phone: 805-850-1530 | www.clinicaltraininginst.com

Self-Employed / Freelance Positions

Calendar Year	Graduate Employed who are Self-Employed or Working Freelance	Total Graduates Employed in the Field
2021	0	0
2022	0	0

Institutional Employment

Calendar Year	Graduate Employed in the Field who are Employed by the Institute, and Employer Owned by the Institution, or an Employer who Shares Ownership with the Institution	Total Graduates Employed in the Field
2021	0	0
2022	0	0

Student's Initials:	Date:	
Initial only after you	have had sufficient time to read	and understand the information.

License Examination Passage Rates (includes data for 2021 - 2022 prior to reporting)

Calendar Year	Number of Graduates in Calendar Year	Number of Graduates Taking Exam	Number Who Passed First Available Exam	Number Who Failed First Available Exam	Passage Rate
2021	103	76	66	10	86%
2022	70	49	47	2	96%

Licensure examination passage data is not available from the state agency administering the examination. We are unable to collect data from 0 graduates.

Student's Initials	::Date:	
Initial only after y	you have had sufficient time to read a	nd understand the information.

Salary and Wage Information (includes data for 2021 - 2022 prior to reporting)

Annual salary and wages reported for graduates employed in the field

Calendar Year	Graduates Available for Employment	Graduates Employed in Field	\$20,001 - \$25,000	\$35,001 - \$40,000	\$40,001 -\$45,000	\$45,001 - \$50,000	No Salary Information Reported
2021	56	41	20	4	2	0	15
2022	38	28	19	3	0	0	6

A list of sources used to substantiate salary disclosures is available from the school upon request from	Admission rep.
--	----------------

Student's Initials:	Date:

Initial only after you have had sufficient time to read and understand the information.



Clinical Training Institute 2775 N. Ventura Rd Ste. 213 Oxnard, Ca 93036 | Phone: 805-850-1530 | www.clinicaltraininginst.com

Total charges for the program for students completing on-time in 2021: \$214 Total charges may be higher for students that do not complete on time.	1.
Total charges for the program for students completing on-time in 2022: \$214 Total charges may be higher for students that do not complete on time.	1.
Student's Initials:Date: Initial only after you have had sufficient time to read and understand the	e information.
Federal Student Loan Deb	<u>t</u>
Students at Clinical Training Institute are not eligible for federal student loans Department of Education criteria that would allow its students to participate in	
Student's Initials:Date: Initial only after you have had sufficient time to read and understand the	e information
This fact sheet is filed with the Bureau for Private Postsecondary Education. have relating to completion rates, placement rates, starting salaries, or licens contains the information as calculated pursuant to state law.	
Any questions a student may have regarding this fact sheet that have not be may be directed to the Bureau for Private Postsecondary Education at 1747 95833, www.bppe.ca.gov, toll-free telephone number (888) 370-7589 or by face	North Market, Suite 225 Sacramento, CA
Student Name – Print	
Student Signature	Date
School Official	Date



Clinical Training Institute 2775 N. Ventura Rd Ste. 213 Oxnard, Ca 93036

| Phone: 805-850-1530 | www.clinicaltraininginst.com

- Number of Students Who Began the Program" means the number of students who began a program who were scheduled to complete the program within 100% of the published program length within the reporting calendar year and excludes all students who cancelled during the cancellation period.
- Students Available for Graduation" is the number of students who began the program minus the number of students who have died, been incarcerated, or been called to active military duty.
- Number of On-time Graduates" is the number of students who completed the program within 100% of the published program length within the reporting calendar year.
- On-time Completion Rate" is the number of on-time graduates divided by the number of students available for graduation150% Graduates" is the number of students who completed the program within 150% of the program length (includes on-time graduates).
- 150% Completion Rate" is the number of students who completed the program in the reported calendar year within 150% of the published program length, including on-time graduates, divided by the number of students available for graduation.
- Graduates Available for Employment" means the number of graduates minus the number of graduates unavailable for employment.
- "Graduates Unavailable for Employment" means the graduates who, after graduation, die, become incarcerated, are
 called to active military duty, are international students that leave the United States or do not have a visa allowing
 employment in the United States, or are continuing their education in an accredited or bureau-approved postsecondary
 institution.
- Graduates Employed in the Field" means graduates who beginning within six months after a student completes the
 applicable educational program are gainfully employed, whose employment has been reported, and for whom the
 institution has documented verification of employment. For occupations for which the state requires passing an
 examination, the six months period begins after the announcement of the examination results for the first examination
 available after a student completes an applicable educational program.
- "Placement Rate Employed in the Field" is calculated by dividing the number of graduates gainfully employed in the field by the number of graduates available for employment.
- Number of Graduates Taking Exam" is the number of graduates who took the first available exam in the reported calendar year.
- "First Available Exam Date" is the date for the first available exam after a student completed a program.
- "Passage Rate" is calculated by dividing the number of graduates who passed the exam by the number of graduates who took the reported licensing exam.
- "Number Who Passed First Available Exam" is the number of graduates who took and passed the first available licensing exam after completing the program.
- "Salary" is as reported by graduate or graduate's employer.
- "No Salary Information Reported" is the number of graduates for whom, after making reasonable attempts, the school was not able to obtain salary information.



Clinical Training Institute 2775 N. Ventura Rd Ste. 213 Oxnard, Ca 93036

| Phone: 805-850-1530 | www.clinicaltraininginst.com

- CTI, Inc has been granted approval from the Bureau for Private Postsecondary Education for an alternative refund
 calculation under CEC title 3 Division 10 Part 59 Chapter 8 section 9492, because of the unique way in which the
 program is structured.
- <u>Cancellation:</u> If cancellation occurs prior of the start of the first class/program in which the student has enrolled, the institution will provide a 100 percent refund of all institutional charges paid by the student to the institution, Less any materials fees, if applicable, not to exceed \$98.
- <u>Late Cancellation</u>: If cancellation occurs prior to the start of the second day of the class/program in which the student has enrolled, the institution will provide a full refund of all institutional charges paid by the student to the institution, less a \$75 administrative fee and materials fees, if applicable, material fees not to exceed \$75. The institution will credit the \$75 administrative fee if the student re-schedules the program within one year. In the event the student does not attend upon being re-scheduled, each re-schedule thereafter, will incur an additional \$25 admin fee.
- Withdraw and Credit: If a student cancels an enrollment agreement or withdraws from class during the period of attendance, the institution shall allow the student to reschedule the program within one year at no additional cost to the student. In the event the student does not attend upon being re-scheduled, each re-schedule thereafter, will incur an additional \$25 admin fee



Clinical Training Institute 521 E. Chapel Ste. B Santa Maria, Ca 93454

| Phone: 805-720-9094 | www.clinicaltraininginst.com

SCHOOL PERFORMANCE FACT SHEET CALENDAR YEARS 2021 & 2022

Phlebotomy Technician 1-64 Hours

On-Time Completion Rates (Graduation Rates)

Includes data for the two calendar years prior to reporting.

Calendar Year	Number of Students Who Began the Program	Students Available for Graduation	Number of On-Time Graduates	On-Time Completion Rate
2021	97	82	61	74%
2022	98	86	55	64%

oluuciil 3 iiillais.	Student's Initials:	Date:	
----------------------	---------------------	-------	--

Initial only after you have had sufficient time to read and understand the information.

Job Placement Rates (includes data for 2021 – 2022 prior to reporting)

Calendar Year	Number of Students Who Began the Program	Number of Graduates	Graduates Available for Employment	Graduates Employed in the Field	Placement Rate % Employed in the Field
2021	94	61	85	20	76%
2022	98	55	24	18	75%

You may obtain from the institution a list of the employment positions determined to be in the field for which a student received education and training. Upon request from Admission rep.

Gainfully Employed Categories (includes data for 2021-2022 prior to reporting)

Part-Time vs. Full-Time Employment

Calendar Year	Graduate Employed in the Field 20-29 Hours Per Week	Graduates Employed in the Field at Least 30 Hours Per Week	Total Graduates Employed in the Field	
2021	0	0	0	
2022	0	0	0	

Calendar Year Graduate Employed in the Field in a Single Position		•	Graduates Employed in the Field in Concurrent Aggregated Positions	Total Graduates Employed in the Field	
	2021 0		0	0	
	2022	0	0	0	



Clinical Training Institute 521 E. Chapel Ste. B Santa Maria, Ca 93454

| Phone: 805-720-9094 | www.clinicaltraininginst.com

Self-Employed / Freelance Positions

Calendar Year	Graduate Employed who are Self-Employed or Working Freelance	Total Graduates Employed in the Field
2021	0	0
2022	0	0

Institutional Employment

Calendar Year	Graduate Employed in the Field who are Employed by the Institute, and Employer Owned by the Institution, or an Employer who Shares Ownership with the Institution	Total Graduates Employed in the Field
2021	0	0
2022	0	0

Student's initials:	Date:		
Initial only after you have	e had sufficient time to	read and understand the inf	ormation.

License Examination Passage Rates (includes data for 2021- 2022 prior to reporting)

Calendar Year	Number of Graduates in Calendar Year	Number of Graduates Taking Exam	Number Who Passed First Available Exam	Number Who Failed First Available Exam	Passage Rate
2021	79	44	34	10	77%
2022	55	38	34	4	89%

Licensure examination passage data is not available from the state agency administering the examination. We are unable to collect data from11 (2021) & 7 (2022) graduates.

Student's Initial	s: Date:
Initial only after	you have had sufficient time to read and understand the information.

Initial only after you have had sufficient time to read and understand the information.

Salary and Wage Information (includes data for 2021 – 2022 prior to reporting)

Annual salary and wages reported for graduates employed in the field

Calendar Year	Graduates Available for Employment	Graduates Employed in Field	\$20,001 - \$25,000	\$35,001 - \$40,000	\$40,001 -\$45,000	\$45,001 - \$50,000	No Salary Information Reported
2021	25	20	11	1	1	0	7
2022	24	18	12	0	0	0	6

Ρ	١IS	t o	t sol	ırce	s us	sed	to s	subs	star	itiai	te s	sala	ary	dis	SCIO	วรเ	ıre	S IS	a'	vaı	lab)le	troi	m t	the	SC	no	Ol	upo	n I	req	ues	it te	rom	١A	dm	ISSI	on	rer	ρ

Student's Initials:	Date:	



Clinical Training Institute 521 E. Chapel Ste. B Santa Maria, Ca 93454 | Phone: 805-720-9094 | www.clinicaltraininginst.com


Total charges for the program for students completing on-tin Total charges may be higher for students that do not complete	
Total charges for the program for students completing on-tin Total charges may be higher for students that do not complete.	
Student's Initials: Date: Initial only after you have had sufficient time to read an	
Federal Stud	lent Loan Debt
Students at Clinical Training Institute are not eligible for fedo Department of Education criteria that would allow its studen	
Student's Initials: Date: Initial only after you have had sufficient time to read an	d understand the information
This fact sheet is filed with the Bureau for Private Postsecon have relating to completion rates, placement rates, starting contains the information as calculated pursuant to state law	salaries, or license exam passage rates, this fact sheet
Any questions a student may have regarding this fact sheet may be directed to the Bureau for Private Postsecondary Ed 95833, www.bppe.ca.gov, toll-free telephone number (888)	
Student Name - Print	_
Student Signature	Date
School Official	 Date



Clinical Training Institute 521 E. Chapel Ste. B Santa Maria, Ca 93454

| Phone: 805-720-9094 | www.clinicaltraininginst.com

- Number of Students Who Began the Program" means the number of students who began a program who were scheduled to complete the program within 100% of the published program length within the reporting calendar year and excludes all students who cancelled during the cancellation period.
- Students Available for Graduation" is the number of students who began the program minus the number of students who have died, been incarcerated, or been called to active military duty.
- Number of On-time Graduates" is the number of students who completed the program within 100% of the published program length within the reporting calendar year.
- On-time Completion Rate" is the number of on-time graduates divided by the number of students available for graduation150% Graduates" is the number of students who completed the program within 150% of the program length (includes on-time graduates).
- 150% Completion Rate" is the number of students who completed the program in the reported calendar year within 150% of the published program length, including on-time graduates, divided by the number of students available for graduation.
- Graduates Available for Employment" means the number of graduates minus the number of graduates unavailable for employment.
- "Graduates Unavailable for Employment" means the graduates who, after graduation, die, become incarcerated, are
 called to active military duty, are international students that leave the United States or do not have a visa allowing
 employment in the United States, or are continuing their education in an accredited or bureau-approved postsecondary
 institution.
- Graduates Employed in the Field" means graduates who beginning within six months after a student completes the
 applicable educational program are gainfully employed, whose employment has been reported, and for whom the
 institution has documented verification of employment. For occupations for which the state requires passing an
 examination, the six months period begins after the announcement of the examination results for the first examination
 available after a student completes an applicable educational program.
- "Placement Rate Employed in the Field" is calculated by dividing the number of graduates gainfully employed in the field by the number of graduates available for employment.
- Number of Graduates Taking Exam" is the number of graduates who took the first available exam in the reported calendar year.
- "First Available Exam Date" is the date for the first available exam after a student completed a program.
- "Passage Rate" is calculated by dividing the number of graduates who passed the exam by the number of graduates who took the reported licensing exam.
- "Number Who Passed First Available Exam" is the number of graduates who took and passed the first available licensing exam after completing the program.
- "Salary" is as reported by graduate or graduate's employer.
- "No Salary Information Reported" is the number of graduates for whom, after making reasonable attempts, the school
 was not able to obtain salary information.



Clinical Training Institute 521 E. Chapel Ste. B Santa Maria, Ca 93454

| Phone: 805-720-9094 | www.clinicaltraininginst.com

- CTI, Inc has been granted approval from the Bureau for Private Postsecondary Education for an alternative refund
 calculation under CEC title 3 Division 10 Part 59 Chapter 8 section 9492, because of the unique way in which the
 program is structured.
- <u>Cancellation:</u> If cancellation occurs prior of the start of the first class/program in which the student has enrolled, the institution will provide a 100 percent refund of all institutional charges paid by the student to the institution, Less any materials fees, if applicable, not to exceed \$98.
- <u>Late Cancellation</u>: If cancellation occurs prior to the start of the second day of the class/program in which the student has enrolled, the institution will provide a full refund of all institutional charges paid by the student to the institution, less a \$75 administrative fee and materials fees, if applicable, material fees not to exceed \$75. The institution will credit the \$75 administrative fee if the student re-schedules the program within one year. In the event the student does not attend upon being re-scheduled, each re-schedule thereafter, will incur an additional \$25 admin fee.
- Withdraw and Credit: If a student cancels an enrollment agreement or withdraws from class during the period of
 attendance, the institution shall allow the student to reschedule the program within one year at no additional cost
 to the student. In the event the student does not attend upon being re-scheduled, each re-schedule thereafter,
 will incur an additional \$25 admin fee



Clinical Training Institute 732 W. Oak Avenue Visalia, Ca 93291

| Phone: 661-644-2300 | www.clinicaltraininginst.com

SCHOOL PERFORMANCE FACT SHEET CALENDAR YEARS 2021 & 2022

Phlebotomy Technician 1-64 Hours

On-Time Completion Rates (Graduation Rates)

Includes data for the two calendar years prior to reporting.

Calendar Year	Number of Students Who Began the Program	Students Available for Graduation	Number of On-Time Graduates	On-Time Completion Rate
2021	144	141	78	55%
2022	134	134	90	67%

Initial only after you have had sufficient time to read and understand the information.

Job Placement Rates (includes data for 2021 – 2022 prior to reporting)

Calendar Year	Number of Students Who Began the Program	Number of Graduates	Graduates Available for Employment	Graduates Employed in the Field	Placement Rate % Employed in the Field
2021	144	78	33	24	73%
2022	134	90	64	47	73%

You may obtain from the institution a list of the employment positions determined to be in the field for which a student received education and training. Upon request from Admission rep.

Gainfully Employed Categories (includes data for 2021-2022 prior to reporting)

Part-Time vs. Full-Time Employment

Calendar Year	Graduate Employed in the Field 20-29 Hours Per Week	Graduates Employed in the Field at Least 30 Hours Per Week	Total Graduates Employed in the Field
2021	0	0	0
2022	0	0	0

Calendar Year	Graduate Employed in the Field in a Single Position	Graduates Employed in the Field in Concurrent Aggregated Positions	Total Graduates Employed in the Field
2021	0	0	0
2022	0	0	0



Clinical Training Institute 732 W. Oak Avenue Visalia, Ca 93291

| Phone: 661-644-2300 | www.clinicaltraininginst.com

Self-Employed / Freelance Positions

Calendar Year	Graduate Employed who are Self-Employed or Working Freelance	Total Graduates Employed in the Field
2021	0	0
2022	0	0

Institutional Employment

Calendar Year	Graduate Employed in the Field who are Employed by the Institute, and Employer Owned by the Institution, or an Employer who Shares Ownership with the Institution	Total Graduates Employed in the Field
2021	0	0
2022	0	0

Student's Initials:	Date:	_
Initial only after you	have had sufficient time to read an	d understand the information.

License Examination Passage Rates (includes data for 2021- 2022 prior to reporting)

Calendar Year	Number of Graduates in Calendar Year	Number of Graduates Taking Exam	Number Who Passed First Available Exam	Number Who Failed First Available Exam	Passage Rate
2021	78	57	48	9	84%
2022	90	85	82	3	98%

Licensure examination passage data is not available from the state agency administering the examination. We are unable to collect data from 0 graduates.

Student's Initials:	::	Date:		
Initial only after y	ou have had suffic	ient time to read a	and understand th	ne information.


Salary and Wage Information (includes data for 2021 – 2022 prior to reporting)

Annual salary and wages reported for graduates employed in the field

Calendar Year	Graduates Available for Employment	Graduates Employed in Field	\$20,001 - \$25,000	\$35,001 - \$40,000	\$40,001 -\$45,000	\$45,001 - \$50,000	No Salary Information Reported
2021	33	24	12	3	0	0	9
2022	64	47	33	2	0	0	12


	A	list	: of	sources	s used	to	sub	star	ıtia	e sal	ary d	lisc	losures	is av	ailal	ole	from :	the	sch	nool	upon	request	from .	Admiss	sion i	rep
--	---	------	------	---------	--------	----	-----	------	------	-------	-------	------	---------	-------	-------	-----	--------	-----	-----	------	------	---------	--------	--------	--------	-----

Initial only after you have had sufficient time to read and understand the information.



Clinical Training Institute 732 W. Oak Avenue Visalia, Ca 93291 | Phone: 661-644-2300 | www.clinicaltraininginst.com

Total charges for the program for students completing on-time Total charges may be higher for students that do not complete	
Total charges for the program for students completing on-time Total charges may be higher for students that do not complete	
Student's Initials: Date: Initial only after you have had sufficient time to read and	understand the information.
Federal Stude	nt Loan Debt
Students at Clinical Training Institute are not eligible for federal Department of Education criteria that would allow its students	
Student's Initials: Date: Date: Initial only after you have had sufficient time to read and	understand the information
This fact sheet is filed with the Bureau for Private Postsecond have relating to completion rates, placement rates, starting sa contains the information as calculated pursuant to state law.	
Any questions a student may have regarding this fact sheet the may be directed to the Bureau for Private Postsecondary Edu 95833, www.bppe.ca.gov, toll-free telephone number (888) 37	cation at 1747 North Market, Suite 225 Sacramento, CA
Student Name - Print	
Student Signature	Date
School Official	 Date



Clinical Training Institute 732 W. Oak Avenue Visalia, Ca 93291

| Phone: 661-644-2300 | www.clinicaltraininginst.com

- Number of Students Who Began the Program" means the number of students who began a program who were scheduled to complete the program within 100% of the published program length within the reporting calendar year and excludes all students who cancelled during the cancellation period.
- Students Available for Graduation" is the number of students who began the program minus the number of students who have died, been incarcerated, or been called to active military duty.
- Number of On-time Graduates" is the number of students who completed the program within 100% of the published program length within the reporting calendar year.
- On-time Completion Rate" is the number of on-time graduates divided by the number of students available for graduation150% Graduates" is the number of students who completed the program within 150% of the program length (includes on-time graduates).
- 150% Completion Rate" is the number of students who completed the program in the reported calendar year within 150% of the published program length, including on-time graduates, divided by the number of students available for graduation.
- Graduates Available for Employment" means the number of graduates minus the number of graduates unavailable for employment.
- "Graduates Unavailable for Employment" means the graduates who, after graduation, die, become incarcerated, are
 called to active military duty, are international students that leave the United States or do not have a visa allowing
 employment in the United States, or are continuing their education in an accredited or bureau-approved postsecondary
 institution.
- Graduates Employed in the Field" means graduates who beginning within six months after a student completes the
 applicable educational program are gainfully employed, whose employment has been reported, and for whom the
 institution has documented verification of employment. For occupations for which the state requires passing an
 examination, the six months period begins after the announcement of the examination results for the first examination
 available after a student completes an applicable educational program.
- "Placement Rate Employed in the Field" is calculated by dividing the number of graduates gainfully employed in the field by the number of graduates available for employment.
- Number of Graduates Taking Exam" is the number of graduates who took the first available exam in the reported calendar year.
- "First Available Exam Date" is the date for the first available exam after a student completed a program.
- "Passage Rate" is calculated by dividing the number of graduates who passed the exam by the number of graduates who took the reported licensing exam.
- "Number Who Passed First Available Exam" is the number of graduates who took and passed the first available licensing exam after completing the program.
- "Salary" is as reported by graduate or graduate's employer.
- "No Salary Information Reported" is the number of graduates for whom, after making reasonable attempts, the school
 was not able to obtain salary information.



Clinical Training Institute 732 W. Oak Avenue Visalia, Ca 93291

| Phone: 661-644-2300 | www.clinicaltraininginst.com

- CTI, Inc has been granted approval from the Bureau for Private Postsecondary Education for an alternative refund
 calculation under CEC title 3 Division 10 Part 59 Chapter 8 section 9492, because of the unique way in which the
 program is structured.
- <u>Cancellation:</u> If cancellation occurs prior of the start of the first class/program in which the student has enrolled, the institution will provide a 100 percent refund of all institutional charges paid by the student to the institution, Less any materials fees, if applicable, not to exceed \$98.
- <u>Late Cancellation</u>: If cancellation occurs prior to the start of the second day of the class/program in which the student has enrolled, the institution will provide a full refund of all institutional charges paid by the student to the institution, less a \$75 administrative fee and materials fees, if applicable, material fees not to exceed \$75. The institution will credit the \$75 administrative fee if the student re-schedules the program within one year. In the event the student does not attend upon being re-scheduled, each re-schedule thereafter, will incur an additional \$25 admin fee.
- Withdraw and Credit: If a student cancels an enrollment agreement or withdraws from class during the period of
 attendance, the institution shall allow the student to reschedule the program within one year at no additional cost
 to the student. In the event the student does not attend upon being re-scheduled, each re-schedule thereafter,
 will incur an additional \$25 admin fee



Clinical Training Institute 1731 Hasti Acres Rd, Ste B-4 Bakersfield, Ca 93309

| Phone: 661-644-2300 | www.clinicaltraininginst.com

Self-Employed / Freelance Positions

Calendar Year	Graduate Employed who are Self-Employed or Working Freelance	Total Graduates Employed in the Field
2021	0	0
2022	0	0

Institutional Employment

Calendar Year	Graduate Employed in the Field who are Employed by the Institute, and Employer Owned by the Institution, or an Employer who Shares Ownership with the Institution	Total Graduates Employed in the Field
2021	0	0
2022	0	0

Student's Initials: _	Date:	
Initial only after vo	have had sufficient time to read and understand the i	nformation.

License Examination Passage Rates (includes data for 2021- 2022 prior to reporting)

Calendar Year	Number of Graduates in Calendar Year	Number of Graduates Taking Exam	Number Who Passed First Available Exam	Number Who Failed First Available Exam	Passage Rate
2021	43	33	27	6	82%
2022	40	30	24	6	80%

Licensure examination passage data is not available from the state agency administering the examination. We are unable to collect data from 0 graduates.

Student's Initi	ials:	Date:	
Initial only aft	er you have had suffi	cient time to read and	understand the information.

Initial only after you have had sufficient time to read and understand the information.

Salary and Wage Information (includes data for 2021 – 2022 prior to reporting)

Annual salary and wages reported for graduates employed in the field

Calendar Year	Graduates Available for Employment	Graduates Employed in Field	\$20,001 - \$25,000	\$35,001 - \$40,000	\$40,001 -\$45,000	\$45,001 - \$50,000	No Salary Information Reported
2021	22	18	14	3	1	0	0
2022	19	14	11	0	0	0	3

A list of sources used to substantiate salary disclosures is available from the school upon request from Admission r	۱ISt ،	IS'	st	01	. 8	SC)U	r	C	99	S	u	S	е	d	1	tC) :	Sl	JĽ)(St	а	n	tı	a	te	: 5	36	lla	aı	ry	C	115	S	Cl	0	S	ŝι	ır	е	S	;	IS	ć	Ì٧	/2	llf	la	lb	١E	9	tr	10	η	t	h	е	S	C	10	0	П	J۲	0	n	re	eq.	u	es	st	tr	0	m	1	4(dr	n	IS	SI	or	۱ (re	;p	
--	--------	-----	----	----	-----	----	----	---	---	----	---	---	---	---	---	---	----	-----	----	----	----	----	---	---	----	---	----	-----	----	-----	----	----	---	-----	---	----	---	---	----	----	---	---	---	----	---	----	----	-----	----	----	----	---	----	----	---	---	---	---	---	---	----	---	---	----	---	---	----	-----	---	----	----	----	---	---	---	----	----	---	----	----	----	-----	----	----	--

Student's Initials:	Date:		
_			



Clinical Training Institute 1731 Hasti Acres Rd, Ste B-4 Bakersfield, Ca 93309 | Phone: 661-644-2300 | www.clinicaltraininginst.com

Total charges for the program for students completing on-time in 20 Total charges may be higher for students that do not complete on ti	
Total charges for the program for students completing on-time in 20 Total charges may be higher for students that do not complete on ti	
Student's Initials: Date: Initial only after you have had sufficient time to read and under	rstand the information.
Federal Student Lo	oan Debt
Students at Clinical Training Institute are not eligible for federal students at Clinical Training Institute are not eligible for federal students to partment of Education criteria that would allow its students to partme	
Student's Initials: Date: Initial only after you have had sufficient time to read and under	rstand the information
This fact sheet is filed with the Bureau for Private Postsecondary Enhancement rates, starting salaries contains the information as calculated pursuant to state law.	
Any questions a student may have regarding this fact sheet that ha may be directed to the Bureau for Private Postsecondary Education 95833, www.bppe.ca.gov, toll-free telephone number (888) 370-756	n at 1747 North Market, Suite 225 Sacramento, CA
Student Name - Print	
Student Signature	Date
School Official	 Date



Clinical Training Institute 1731 Hasti Acres Rd, Ste B-4 Bakersfield, Ca 93309

| Phone: 661-644-2300 | www.clinicaltraininginst.com

- Number of Students Who Began the Program" means the number of students who began a program who were scheduled to complete the program within 100% of the published program length within the reporting calendar year and excludes all students who cancelled during the cancellation period.
- Students Available for Graduation" is the number of students who began the program minus the number of students who have died, been incarcerated, or been called to active military duty.
- Number of On-time Graduates" is the number of students who completed the program within 100% of the published program length within the reporting calendar year.
- On-time Completion Rate" is the number of on-time graduates divided by the number of students available for graduation150% Graduates" is the number of students who completed the program within 150% of the program length (includes on-time graduates).
- 150% Completion Rate" is the number of students who completed the program in the reported calendar year within 150% of the published program length, including on-time graduates, divided by the number of students available for graduation.
- Graduates Available for Employment" means the number of graduates minus the number of graduates unavailable for employment.
- "Graduates Unavailable for Employment" means the graduates who, after graduation, die, become incarcerated, are
 called to active military duty, are international students that leave the United States or do not have a visa allowing
 employment in the United States, or are continuing their education in an accredited or bureau-approved postsecondary
 institution.
- Graduates Employed in the Field" means graduates who beginning within six months after a student completes the
 applicable educational program are gainfully employed, whose employment has been reported, and for whom the
 institution has documented verification of employment. For occupations for which the state requires passing an
 examination, the six months period begins after the announcement of the examination results for the first examination
 available after a student completes an applicable educational program.
- "Placement Rate Employed in the Field" is calculated by dividing the number of graduates gainfully employed in the field by the number of graduates available for employment.
- Number of Graduates Taking Exam" is the number of graduates who took the first available exam in the reported calendar year.
- "First Available Exam Date" is the date for the first available exam after a student completed a program.
- "Passage Rate" is calculated by dividing the number of graduates who passed the exam by the number of graduates who took the reported licensing exam.
- "Number Who Passed First Available Exam" is the number of graduates who took and passed the first available licensing exam after completing the program.
- "Salary" is as reported by graduate or graduate's employer.
- "No Salary Information Reported" is the number of graduates for whom, after making reasonable attempts, the school
 was not able to obtain salary information.



Clinical Training Institute 1731 Hasti Acres Rd, Ste B-4 Bakersfield, Ca 93309

| Phone: 661-644-2300 | www.clinicaltraininginst.com

- CTI, Inc has been granted approval from the Bureau for Private Postsecondary Education for an alternative refund
 calculation under CEC title 3 Division 10 Part 59 Chapter 8 section 9492, because of the unique way in which the
 program is structured.
- <u>Cancellation:</u> If cancellation occurs prior of the start of the first class/program in which the student has enrolled, the institution will provide a 100 percent refund of all institutional charges paid by the student to the institution, Less any materials fees, if applicable, not to exceed \$98.
- <u>Late Cancellation</u>: If cancellation occurs prior to the start of the second day of the class/program in which the student has enrolled, the institution will provide a full refund of all institutional charges paid by the student to the institution, less a \$75 administrative fee and materials fees, if applicable, material fees not to exceed \$75. The institution will credit the \$75 administrative fee if the student re-schedules the program within one year. In the event the student does not attend upon being re-scheduled, each re-schedule thereafter, will incur an additional \$25 admin fee.
- Withdraw and Credit: If a student cancels an enrollment agreement or withdraws from class during the period of attendance, the institution shall allow the student to reschedule the program within one year at no additional cost to the student. In the event the student does not attend upon being re-scheduled, each re-schedule thereafter, will incur an additional \$25 admin fee