

#### SCHOOL PERFORMANCE FACT SHEET CALENDAR YEARS 2022 & 2023

AAS in Diagnostic Medical Sonography - 120 Quarter Credits, 77 weeks

# On-Time Completion Rates (Graduation Rates) Includes data for the two calendar years prior to reporting

Calendar	Number of Students Students Number		Number of	On-time
Year	Who Began the	Available for	On-Time	Completion
rear	Program	Graduation	Graduates	Rate
2023	154	154	82	53%
2022	136	136	58	43%

Student's Initials: \_\_\_\_\_ Date: \_\_\_\_\_ Initial only after you have had sufficient time to read and understand the information.

#### Students Completing Within 150% of the Published Program Length

Calendar Year	Number of Students Who Began the Program	Students Available for Graduation	150% Graduates	150% Completion Rate
2023	154	154	133	86%
2022	136	136	135	99%
2021	141	141	138	98%
2020	121	121	119	98%

	Student's Initials:	Date: _	
Initial only after you have had suf	ficient time to read and	understand	the information

Published: December 1, 2024 www.cbd.edu Page 1 of 9



#### **Job Placement Rates**

#### Includes data for the two calendar years prior to reporting

Calendar Year	Number of Students Who Began Program	Number of Graduates	Graduates Available for Employment	Graduates Employed in the Field	Placement Rate % Employed in the Field
2023	154	133	133	105	79%
2022	136	135	135	108	80%

You may obtain from the institution a list of the employment positions determined to be in the field for which a student received education and training. You can obtain this information from Career Services Department.

#### **Gainfully Employed Categories**

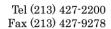
#### Includes data for the two calendar years prior to reporting

#### Part-Time vs. Full-Time Employment

Calendar Year	Graduate Employed in the Field 20-29 Hours Per Week	Graduates Employed in the Field at Least 30 Hours Per Week	Total Graduates Employed in the Field
2023	33	72	105
2022	33	75	108

#### Single Position vs. Concurrent Aggregated Position

Calendar Year		Graduates Employed in the Field in Concurrent Aggregated Positions	Total Graduates Employed in the Field
2023	105	0	105
2022	108	0	108





#### **Self-Employed / Freelance Positions**

Calendar Year	Graduates Employed who are Self- Employed or Working Freelance	Total Graduates Employed in the Field
2023	0	105
2022	0	108

#### **Institutional Employment**

Calendar Year	Graduates Employed in the Field who are Employed by the Institution, an Employer Owned by the Institution, or an Employer who Shares Ownership with the Institution.	Total Graduates Employed in the Field
2023	0	105
2022	0	108

Student's Initials:	Date:	

Initial only after you have had sufficient time to read and understand the information.

#### <u>License Examination Passage Rates - Not Applicable</u>

#### (includes data for the two calendar years prior to reporting)

It is not currently mandatory in state of California that graduates take any licensing or credentialing examination upon successful program completion.

Calendar Year	Number of Graduates in Calendar Year	Number of Graduates Taking Exam	Number Who Passed First Available Exam	Number Who Failed First Available Exam	Passage Rate
2023	N/A	N/A	N/A	N/A	N/A
2022	N/A	N/A	N/A	N/A	N/A

Initial only after you have had sufficient time to read and understand the information.

Published: December 1, 2024 www.cbd.edu Page 3 of 9



#### **Salary and Wage Information**

#### (includes data for the two calendar years prior to reporting)

#### Annual salary and wages reported for graduates employed in the field.

Calendar Year	Graduates Available for Employment	Employed	\$15,001 - \$20,000	\$20,001 - \$25,000	\$25,001 - \$30,000	\$30,001 - \$35,000	\$35,001 - \$40,000
2023	132	105	0	0	0	0	0
2022	135	108	0	0	6	4	4

Calendar Year	\$40,001 - \$45,000	\$45,001 - \$50,000	\$50,001 - \$55,000	\$55,001 - \$60,000	-	-	-	-
2023	0	0	1	2	3	1	8	2
2022	4	22	18	5	10	3	3	1

Calendar Year	\$80,001 - \$85,000	\$85,001 - \$90,000	\$90,001 - \$95,000	\$95,001 - \$100,000	Over \$100,000	No Salary Information Reported
2023	2	1	0	0	0	85
2022	1	1	0	0	0	26

A list of sources used to substantiate salary disclosures is available from the school. You can obtain this information from the Career Services Department.

Student's Initials:	Date:	

Initial only after you have had sufficient time to read and understand the information.

Published: December 1, 2024 www.cbd.edu Page 4 of 9





#### **Cost of Educational Program**

Total	charges	for th	e program i	for stud	lents comp	leting	on-time in	2023:	\$56,700.61.
Total	charges	may l	e higher fo	r stude:	nts that do	not co	mplete on	-time.	

Total charges for the program for students completing on-time in 2022: \$54,999.00. Total charges may be higher for students that do not complete on-time

Student's Initials:	Date:	

Initial only after you have had sufficient time to read and understand the information.

#### Federal Student Loan Debt

Calendar	Most recent	The percentage	The percentage	The average
Year	three year	of enrolled	of graduates in	amount of
	cohort default	students in	2022/23	federal student
	rate, as reported	2022/23	who took out	loan debt of
	by the United	receiving	federal student	2022/23
	State	federal student	loans to pay for	graduates who
	Department of	loans to pay for	this program.	took out federal
	Education. <sup>1</sup>	this program.		student loans at
				this institution.
2023	0.0	92%	91%	\$33,341.97
2022	0.0	88%	83%	\$31,180.02

<sup>1</sup>The percentage of students who defaulted on their federal student loans is called the Cohort Default Rate (CDR). It shows the percentage of this school's students who were more than 270 days (9 months) behind on their federal student loans within three years of when the first payment was due. This is the most recent CDR reported by the U.S. Department of Education.

			Stude	ent's Initial	s:	Date: _		
Initial only	y after y	ou have had	l sufficient	time to rea	nd and	understand	the info	rmation.

Published: December 1, 2024 www.cbd.edu Page 5 of 9



This fact sheet is filed with the Bureau for Private Postsecondary Education. Regardless of any information you may have relating to completion rates, placement rates, starting salaries, or license exam passage rates, this fact sheet contains the information as calculated pursuant to state law.

Any questions a student may have regarding this fact sheet that have not been satisfactorily answered by the institution may be directed to the Bureau for Private Postsecondary Education at 1747 N. Market Blvd., Suite 225, Sacramento, CA 95834, www.bppe.ca.gov, toll-free telephone number (888) 370-7589 or by fax (916) 263-1897.

Student Name - Print	
Student Signature	 Date
School Official	 Date

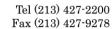
#### **Definitions**

- "Number of Students Who Began the Program" means the number of students who began a program who were scheduled to complete the program within 100% of the published program length within the reporting calendar year and excludes all students who cancelled during the cancellation period.
- "Students Available for Graduation" is the number of students who began the program minus the number of students who have died, been incarcerated, or been called to active military duty.
- "Number of On-time Graduates" is the number of students who completed the program within 100% of the published program length within the reporting calendar year.
- "On-time Completion Rate" is the number of on-time graduates divided by the number of students available for graduation.
- "150% Graduates" is the number of students who completed the program within 150% of the program length (includes on-time graduates).
- "150% Completion Rate" is the number of students who completed the program in the reported calendar year within 150% of the published program length, including on-time graduates, divided by the number of students available for graduation.
- "Graduates Available for Employment" means the number of graduates minus the number of graduates unavailable for employment.
- "Graduates Unavailable for Employment" means the graduates who, after graduation, die, become incarcerated, are called to active military duty, are international students that leave the United States or do not have a visa allowing employment in the United States, or are continuing their education in an accredited or bureau-approved postsecondary institution.
- "Graduates Employed in the Field" means graduates who beginning within six months after a student completes the applicable educational program are gainfully employed, whose employment has been reported, and for whom the institution has documented verification of employment. For occupations for which the state requires passing an examination, the six months period begins after the announcement of the examination results for the first examination available after a student completes an applicable educational program.
- "Placement Rate Employed in the Field" is calculated by dividing the number of graduates gainfully employed in the field by the number of graduates available for employment.
- "Number of Graduates Taking Exam" is the number of graduates who took the first available exam in the reported calendar year.
- "First Available Exam Date" is the date for the first available exam after a student completed a program.

Published: December 1, 2024 www.cbd.edu Page 7 of 9



- "Passage Rate" is calculated by dividing the number of graduates who passed the exam by the number of graduates who took the reported licensing exam.
- "Number Who Passed First Available Exam" is the number of graduates who took and passed the first available licensing exam after completing the program.
- "Salary" is as reported by graduate or graduate's employer.
- "No Salary Information Reported" is the number of graduates for whom, after making reasonable attempts, the school was not able to obtain salary information.





#### STUDENT'S RIGHT TO CANCEL

You have the right to cancel your program of instruction, without any penalty or obligations, through attendance at the first session or the seventh (7) calendar day after enrollment, whichever is later. After the end of the cancellation period, you also have the right to stop school at any time; and you have the right to receive a pro rata refund if you have completed 60 percent or less of the hours scheduled in the current payment period in your program through the last day of attendance.

Cancellation of this agreement can occur up to:	
	Date

- 1) Cancellation may occur when the student provides a written notice of cancellation at the following address: CBD College, 3699 Wilshire Blvd., Fourth Floor, Los Angeles, CA 90010. This can be done by mail or by hand delivery.
- 2) The written notice of cancellation, if sent by mail, is effective when deposited in the mail properly addressed with proper postage.
- 3) The written notice of cancellation need not take any particular form and, however expressed, it is effective if it shows that the student no longer wishes to be bound by the Enrollment Agreement.
- 4) If the Enrollment Agreement is cancelled the school will refund the student any money he/she paid, less a registration or administration fee not to exceed \$75.00, and less any deduction for equipment not returned in good condition, within 45 days after the notice of cancellation is received.
- 5) Cancellations due to denial of an applicant: If an applicant is denied enrollment by the institution, or if a prospective international student has his/her visa application denied, a full refund of all tuition and fees paid will be made to the applicant.
- 6) Cancellations due to program cancellation: If the institution cancels a program subsequent to a student's enrollment, the institution will refund all monies paid by the student.
- 7) Cancellation Prior to the Start of Class or No Show: If an applicant accepted by the institution cancels prior to the start of scheduled classes or never attends class (no-show), the institution will refund all monies paid, less a registration or administration fee not to exceed \$75.00.
- 8) Cancellation after the start of class: The policy for students who cancel after the start of the class are stated in the foregoing No. 1 of this section.



## SCHOOL PERFORMANCE FACT SHEET CALENDAR YEARS 2022 & 2023

A.S. in Health Information Technology - 91 Quarter Credits, 77 weeks

# On-Time Completion Rates (Graduation Rates) Includes data for the two calendar years prior to reporting

Calendar	Number of Students	Students	Number of	On-time
Year	Who Began the	Available for	On-Time	Completion
rear	Program	Graduation	Graduates	Rate
2023	43	43	22	51%
2022	18	18	14	78%

Student's Initials: \_\_\_\_\_ Date: \_\_\_\_\_ Initial only after you have had sufficient time to read and understand the information.

#### Students Completing Within 150% of the Published Program Length

Calendar Year	Number of Students Who Began the Program	Students Available for Graduation	150% Graduates	150% Completion Rate
2023	43	43	26	60%
2022	18	18	100%	100%
2021	*	*	*	*
2020	*	*	*	*

Student's Initials:	Date:	
Initial only after you have had sufficient time to read an	nd understand the infor	rmation.

Published: December 1, 2024 www.cbd.edu Page 1 of 9



#### **Job Placement Rates**

#### Includes data for the two calendar years prior to reporting

Calendar Year	Number of Students Who Began Program	Number of Graduates	Graduates Available for Employment	Graduates Employed in the Field	Placement Rate % Employed in the Field
2023	43	26	26	6	23%
2022	18	18	18	11	61%

You may obtain from the institution a list of the employment positions determined to be in the field for which a student received education and training. You can obtain this information from Career Services Department.

#### **Gainfully Employed Categories**

#### Includes data for the two calendar years prior to reporting

#### Part-Time vs. Full-Time Employment

Calendar Year	Graduate Employed in the Field 20-29 Hours Per Week	Graduates Employed in the Field at Least 30 Hours Per Week	Total Graduates Employed in the Field
2023	0	6	6
2022	0	9	11

#### Single Position vs. Concurrent Aggregated Position

Calendar Year		Graduates Employed in the Field in Concurrent Aggregated Positions	Total Graduates Employed in the Field
2023	6	0	6
2022	9	0	11

#### **Self-Employed / Freelance Positions**

Calendar Year	Graduates Employed who are Self- Employed or Working Freelance	Total Graduates Employed in the Field
2023	0	6
2022	0	11

#### **Institutional Employment**

Calendar Year	Graduates Employed in the Field who are Employed by the Institution, an Employer Owned by the Institution, or an Employer who Shares Ownership with the Institution.	Total Graduates Employed in the Field
2023	0	6
2022	0	11

Student's Initials:	Date:	
Student 5 minus.	Date.	

Initial only after you have had sufficient time to read and understand the information.

#### <u>License Examination Passage Rates - Not Applicable</u>

(includes data for the two calendar years prior to reporting)

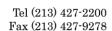
It is not currently mandatory in state of California that graduates take any licensing or credentialing examination upon successful program completion.

Calendar Year	Number of Graduates in Calendar Year	Number of Graduates Taking Exam	Number Who Passed First Available Exam	Number Who Failed First Available Exam	Passage Rate
2023	N/A	N/A	N/A	N/A	N/A
2022	N/A	N/A	N/A	N/A	N/A

Student's Initials: Date:
---------------------------

Initial only after you have had sufficient time to read and understand the information.

Published: December 1, 2024 www.cbd.edu Page 3 of 9





#### **Salary and Wage Information**

#### (includes data for the two calendar years prior to reporting)

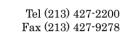
#### Annual salary and wages reported for graduates employed in the field.

		_				
Calendar	Graduates	Graduates	\$25,001	\$30,001	\$35,001	\$40,001
	Available for	Employed	-	-	-	-
Year	Employment	in Field	\$30,000	\$35,000	\$40,000	\$45,000
2023	25	6	1	0	0	2
2022	18	11	0	0	0	0

Calendar	\$45,001	\$50,001	\$55,001	\$60,001	\$85,001	No Salary
	-	-	-	-	-	Information
Year	\$50,000	\$55,000	\$60,000	\$65,000	\$90,000	Reported
2023	1	0	0	0	0	2
2022	0	0	1	1	1	8

A list of sources used to substantiate salary disclosures is available from the school. You can obtain this information from the Career Services Department.

	Student's Initials:	Date:	
Initial only after you have had su	fficient time to read and	d understand th	e information.





#### **Cost of Educational Program**

Total	charges	tor the	e program i	tor stud	ents co	ompleting	on-ti	me in	2023:	\$23,80	)0.09.
Total	charges	may b	e higher fo	r stude	nts tha	t do not c	ompl	ete on	-time.		

Total charges for the program for students completing on-time in 2022: \$22,995.00. Total charges may be higher for students that do not complete on-time

Student's Initials:	Date:	
		:

Initial only after you have had sufficient time to read and understand the information.

#### Federal Student Loan Debt

Calendar	Most recent	The percentage	The percentage	The average
Year	three year	of enrolled	of graduates in	amount of
	cohort default	students in	2022/23	federal student
	rate, as reported	2022/23	who took out	loan debt of
	by the United	receiving	federal student	2022/23
	State	federal student	loans to pay for	graduates who
	Department of	loans to pay for	this program.	took out federal
	Education. <sup>1</sup>	this program.		student loans at
				this institution.
2023	0.0	96%	96%	\$15,898.17
2022	0.0	96%	100%	\$15,589.22

<sup>1</sup>The percentage of students who defaulted on their federal student loans is called the Cohort Default Rate (CDR). It shows the percentage of this school's students who were more than 270 days (9 months) behind on their federal student loans within three years of when the first payment was due. This is the most recent CDR reported by the U.S. Department of Education.

	Student's Initials:	Date:	
Initial only after you have had su	fficient time to read and	understand the	information.

Published: December 1, 2024 www.cbd.edu Page 5 of 9



This fact sheet is filed with the Bureau for Private Postsecondary Education. Regardless of any information you may have relating to completion rates, placement rates, starting salaries, or license exam passage rates, this fact sheet contains the information as calculated pursuant to state law.

Any questions a student may have regarding this fact sheet that have not been satisfactorily answered by the institution may be directed to the Bureau for Private Postsecondary Education at 1747 N. Market Blvd., Suite 225, Sacramento, CA 95834, www.bppe.ca.gov, toll-free telephone number (888) 370-7589 or by fax (916) 263-1897.

Student Name - Print	
Student Signature	Date
School Official	Date

\* = This program is new. Therefore, the number of students who graduate, the number of students who are placed, or the starting salary you can earn after finishing the educational program are unknown at this time. Information regarding general salary and placement statistics may be available from government sources or from the institution, but is not equivalent to actual performance data. This program began on 10/5/2020. As of 10/5/2024, two full years of data for this program will be available.

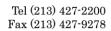
#### **Definitions**

- "Number of Students Who Began the Program" means the number of students who began a program who were scheduled to complete the program within 100% of the published program length within the reporting calendar year and excludes all students who cancelled during the cancellation period.
- "Students Available for Graduation" is the number of students who began the program minus the number of students who have died, been incarcerated, or been called to active military duty.
- "Number of On-time Graduates" is the number of students who completed the program within 100% of the published program length within the reporting calendar year.
- "On-time Completion Rate" is the number of on-time graduates divided by the number of students available for graduation.
- "150% Graduates" is the number of students who completed the program within 150% of the program length (includes on-time graduates).
- "150% Completion Rate" is the number of students who completed the program in the reported calendar year within 150% of the published program length, including on-time graduates, divided by the number of students available for graduation.
- "Graduates Available for Employment" means the number of graduates minus the number of graduates unavailable for employment.
- "Graduates Unavailable for Employment" means the graduates who, after graduation, die, become incarcerated, are called to active military duty, are international students that leave the United States or do not have a visa allowing employment in the United States, or are continuing their education in an accredited or bureau-approved postsecondary institution.
- "Graduates Employed in the Field" means graduates who beginning within six months after a
  student completes the applicable educational program are gainfully employed, whose employment
  has been reported, and for whom the institution has documented verification of employment. For
  occupations for which the state requires passing an examination, the six months period begins after



the announcement of the examination results for the first examination available after a student completes an applicable educational program.

- "Placement Rate Employed in the Field" is calculated by dividing the number of graduates gainfully employed in the field by the number of graduates available for employment.
- "Number of Graduates Taking Exam" is the number of graduates who took the first available exam in the reported calendar year.
- "First Available Exam Date" is the date for the first available exam after a student completed a program.
- "Passage Rate" is calculated by dividing the number of graduates who passed the exam by the number of graduates who took the reported licensing exam.
- "Number Who Passed First Available Exam" is the number of graduates who took and passed the first available licensing exam after completing the program.
- "Salary" is as reported by graduate or graduate's employer.
- "No Salary Information Reported" is the number of graduates for whom, after making reasonable attempts, the school was not able to obtain salary information.



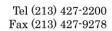


#### STUDENT'S RIGHT TO CANCEL

You have the right to cancel your program of instruction, without any penalty or obligations, through attendance at the first session or the seventh (7) calendar day after enrollment, whichever is later. After the end of the cancellation period, you also have the right to stop school at any time; and you have the right to receive a pro rata refund if you have completed 60 percent or less of the hours scheduled in the current payment period in your program through the last day of attendance.

Cancellation of this agreement can occur up to:	
, , , , , , , , , , , , , , , , , , ,	Date

- 1) Cancellation may occur when the student provides a written notice of cancellation at the following address: CBD College, 3699 Wilshire Blvd., Fourth Floor, Los Angeles, CA 90010. This can be done by mail or by hand delivery.
- 2) The written notice of cancellation, if sent by mail, is effective when deposited in the mail properly addressed with proper postage.
- 3) The written notice of cancellation need not take any particular form and, however expressed, it is effective if it shows that the student no longer wishes to be bound by the Enrollment Agreement.
- 4) If the Enrollment Agreement is cancelled the school will refund the student any money he/she paid, less a registration or administration fee not to exceed \$75.00, and less any deduction for equipment not returned in good condition, within 45 days after the notice of cancellation is received.
- 5) Cancellations due to denial of an applicant: If an applicant is denied enrollment by the institution, or if a prospective international student has his/her visa application denied, a full refund of all tuition and fees paid will be made to the applicant.
- 6) Cancellations due to program cancellation: If the institution cancels a program subsequent to a student's enrollment, the institution will refund all monies paid by the student.
- 7) Cancellation Prior to the Start of Class or No Show: If an applicant accepted by the institution cancels prior to the start of scheduled classes or never attends class (no-show), the institution will refund all monies paid, less a registration or administration fee not to exceed \$75.00.
- 8) Cancellation after the start of class: The policy for students who cancel after the start of the class are stated in the foregoing No. 1 of this section.





## SCHOOL PERFORMANCE FACT SHEET CALENDAR YEARS 2022 & 2023

AAS in Magnetic Resonance Imaging - 90 Quarter Credits, 66 weeks

# On-Time Completion Rates (Graduation Rates) Includes data for the two calendar years prior to reporting

Calendar Year	Number of Students Who Began the Program	Students Available for Graduation	Number of On-Time Graduates	On-time Completion Rate
2023	103	103	68	66%
2022	62	62	9	15%

Student's Initials: \_\_\_\_\_ Date: \_\_\_\_\_ Initial only after you have had sufficient time to read and understand the information.

#### Students Completing Within 150% of the Published Program Length

Calendar Year	Number of Students Who Began the Program	Students Available for Graduation	150% Graduates	150% Completion Rate
2023	103	103	86	83%
2022	62	62	56	90%
2021	81	81	69	85%
2020	72	72	61	85%

	Student's Initials:	Date:	
Initial only after	you have had sufficient time to read and	understand the	information.

Published: December 1, 2024 www.cbd.edu Page 1 of 9



#### **Job Placement Rates**

#### Includes data for the two calendar years prior to reporting

Calendar Year	Number of Students Who Began Program	Number of Graduates	Graduates Available for Employment	Graduates Employed in the Field	Placement Rate % Employed in the Field
2023	103	86	86	55	64%
2022	62	56	56	36	64%

You may obtain from the institution a list of the employment positions determined to be in the field for which a student received education and training. You can obtain this information from Career Services Department.

#### **Gainfully Employed Categories**

#### Includes data for the two calendar years prior to reporting

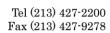
#### Part-Time vs. Full-Time Employment

Calendar Year	Graduate Employed in the Field 20-29 Hours Per Week	Graduates Employed in the Field at Least 30 Hours Per Week	Total Graduates Employed in the Field
2023	12	43	55
2022	10	26	36

#### Single Position vs. Concurrent Aggregated Position

Calendar Year		Graduates Employed in the Field in Concurrent Aggregated Positions	Total Graduates Employed in the Field
2023	55	0	55
2022	36	0	36

Published: December 1, 2024 www.cbd.edu Page 2 of 9





#### **Self-Employed / Freelance Positions**

Calendar Year	Graduates Employed who are Self- Employed or Working Freelance	Total Graduates Employed in the Field
2023	0	55
2022	0	36

#### **Institutional Employment**

Calendar Year	Graduates Employed in the Field who are Employed by the Institution, an Employer Owned by the Institution, or an Employer who Shares Ownership with the Institution.	Total Graduates Employed in the Field
2023	0	55
2022	0	36

	Student's Initials:	Date:
Initial only after you have had	sufficient time to read and	understand the information.



#### <u>License Examination Passage Rates - Not Applicable</u>

#### (includes data for the two calendar years prior to reporting)

It is not currently mandatory in state of California that graduates take any licensing or credentialing examination upon successful program completion.

Calendar Year	Number of Graduates in Calendar Year	Number of Graduates Taking Exam	Number Who Passed First Available Exam	Number Who Failed First Available Exam	Passage Rate
2023	N/A	N/A	N/A	N/A	N/A
2022	N/A	N/A	N/A	N/A	N/A

Student's Initials: Date	•
--------------------------	---

Initial only after you have had sufficient time to read and understand the information.

#### **Salary and Wage Information**

(includes data for the two calendar years prior to reporting)

#### Annual salary and wages reported for graduates employed in the field.

Calendar	Graduates	Graduates	\$15,001	\$20,001	\$25,001	\$30,001	\$35,001	\$40,001	\$45,001	\$50,001
	Available for	Employed	-	-	-	-	-	-	-	-
Year	Employment	in Field	\$20,000	\$25,000	\$30,000	\$35,000	\$40,000	\$45,000	\$50,000	\$55,000
2023	86	55	0	0	0	0	1	1	0	2
2022	56	36	0	1	0	0	1	0	2	2

	Calendar	\$55,001	\$60,001	\$65,001	\$70,001	\$75,001	\$80,001	\$85,001	\$90,001	\$95,001	No Salary
		-	-	-	-	-	-	-	-	-	Information
	Year	\$60,000	\$65,000	\$70,000	\$75,000	\$80,000	\$85,000	\$90,000	\$95,000	\$100,000	Reported
Ī	2023	1	1	0	0	0	0	1	0	0	48
	2022	1	1	0	0	1	1	0	0	1	25

A list of sources used to substantiate salary disclosures is available from the school. You can obtain this information from the Career Services Department.

Student's Initials: Date:	
---------------------------	--

Initial only after you have had sufficient time to read and understand the information.

Published: December 1, 2024 www.cbd.edu Page 4 of 9



#### **Cost of Educational Program**

Total charges for the program for students completing on-time in 2023: \$37,985.9	4.
Total charges may be higher for students that do not completed on-time.	

Total charges for the program for students completing on-time in 2022: \$32,117.00
Total charges may be higher for students that do not completed on-time

Student's Initials:	Date:	

Initial only after you have had sufficient time to read and understand the information.

#### Federal Student Loan Debt

Calendar	Most recent	The percentage	The percentage	The average
Year	three year	of enrolled	of graduates in	amount of
	cohort default	students in	2022/23	federal student
	rate, as reported	2022/23	who took out	loan debt of
	by the United	receiving	federal student	2022/23
	State	federal student	loans to pay for	graduates who
	Department of	loans to pay for	this program.	took out federal
	Education. <sup>1</sup>	this program.		student loans at
				this institution.
2023	0.0	96%	97%	\$21,294.32
2022	0.0	92%	91%	\$23,128.55

<sup>1</sup>The percentage of students who defaulted on their federal student loans is called the Cohort Default Rate (CDR). It shows the percentage of this school's students who were more than 270 days (9 months) behind on their federal student loans within three years of when the first payment was due. This is the most recent CDR reported by the U.S. Department of Education.

Student's Initials:	Date:

Initial only after you have had sufficient time to read and understand the information.

Published: December 1, 2024 www.cbd.edu Page 5 of 9



This fact sheet is filed with the Bureau for Private Postsecondary Education. Regardless of any information you may have relating to completion rates, placement rates, starting salaries, or license exam passage rates, this fact sheet contains the information as calculated pursuant to state law.

Any questions a student may have regarding this fact sheet that have not been satisfactorily answered by the institution may be directed to the Bureau for Private Postsecondary Education at 1747 N. Market Blvd., Suite 225, Sacramento, CA 95834, www.bppe.ca.gov, toll-free telephone number (888) 370-7589 or by fax (916) 263-1897.

Student Name - Print		
Student Signature	Date	
School Official	Date	

#### **Definitions**

- "Number of Students Who Began the Program" means the number of students who began a program who were scheduled to complete the program within 100% of the published program length within the reporting calendar year and excludes all students who cancelled during the cancellation period.
- "Students Available for Graduation" is the number of students who began the program minus the number of students who have died, been incarcerated, or been called to active military duty.
- "Number of On-time Graduates" is the number of students who completed the program within 100% of the published program length within the reporting calendar year.
- "On-time Completion Rate" is the number of on-time graduates divided by the number of students available for graduation.
- "150% Graduates" is the number of students who completed the program within 150% of the program length (includes on-time graduates).
- "150% Completion Rate" is the number of students who completed the program in the reported calendar year within 150% of the published program length, including on-time graduates, divided by the number of students available for graduation.
- "Graduates Available for Employment" means the number of graduates minus the number of graduates unavailable for employment.
- "Graduates Unavailable for Employment" means the graduates who, after graduation, die, become incarcerated, are called to active military duty, are international students that leave the United States or do not have a visa allowing employment in the United States, or are continuing their education in an accredited or bureau-approved postsecondary institution.
- "Graduates Employed in the Field" means graduates who beginning within six months after a student completes the applicable educational program are gainfully employed, whose employment has been reported, and for whom the institution has documented verification of employment. For occupations for which the state requires passing an examination, the six months period begins after the announcement of the examination results for the first examination available after a student completes an applicable educational program.
- "Placement Rate Employed in the Field" is calculated by dividing the number of graduates gainfully employed in the field by the number of graduates available for employment.
- "Number of Graduates Taking Exam" is the number of graduates who took the first available exam in the reported calendar year.
- "First Available Exam Date" is the date for the first available exam after a student completed a program.



- "Passage Rate" is calculated by dividing the number of graduates who passed the exam by the number of graduates who took the reported licensing exam.
- "Number Who Passed First Available Exam" is the number of graduates who took and passed the first available licensing exam after completing the program.
- "Salary" is as reported by graduate or graduate's employer.
- "No Salary Information Reported" is the number of graduates for whom, after making reasonable attempts, the school was not able to obtain salary information.

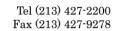


#### STUDENT'S RIGHT TO CANCEL

You have the right to cancel your program of instruction, without any penalty or obligations, through attendance at the first session or the seventh (7) calendar day after enrollment, whichever is later. After the end of the cancellation period, you also have the right to stop school at any time; and you have the right to receive a pro rata refund if you have completed 60 percent or less of the hours scheduled in the current payment period in your program through the last day of attendance.

Cancellation of this agreement c	an occur up to:
	Date

- 1) Cancellation may occur when the student provides a written notice of cancellation at the following address: CBD College, 3699 Wilshire Blvd., Fourth Floor, Los Angeles, CA 90010. This can be done by mail or by hand delivery.
- 2) The written notice of cancellation, if sent by mail, is effective when deposited in the mail properly addressed with proper postage.
- 3) The written notice of cancellation need not take any particular form and, however expressed, it is effective if it shows that the student no longer wishes to be bound by the Enrollment Agreement.
- 4) If the Enrollment Agreement is cancelled the school will refund the student any money he/she paid, less a registration or administration fee not to exceed \$75.00, and less any deduction for equipment not returned in good condition, within 45 days after the notice of cancellation is received.
- 5) Cancellations due to denial of an applicant: If an applicant is denied enrollment by the institution, or if a prospective international student has his/her visa application denied, a full refund of all tuition and fees paid will be made to the applicant.
- 6) Cancellations due to program cancellation: If the institution cancels a program subsequent to a student's enrollment, the institution will refund all monies paid by the student.
- 7) Cancellation Prior to the Start of Class or No Show: If an applicant accepted by the institution cancels prior to the start of scheduled classes or never attends class (no-show), the institution will refund all monies paid, less a registration or administration fee not to exceed \$75.00.
- 8) Cancellation after the start of class: The policy for students who cancel after the start of the class are stated in the foregoing No. 1 of this section.





## SCHOOL PERFORMANCE FACT SHEET CALENDAR YEARS 2022 & 2023

AAS in Occupational Therapy Assistant - 113 Quarter Credits, 77 weeks

### On-Time Completion Rates (Graduation Rates)

Includes data for the two calendar years prior to reporting

Calandar	Number of Students	Number of Students Students Number		On-time
Calendar Who Began the Av		Available for	On-Time	Completion
rear	Program	Graduation	Graduates	Rate
2023	96	96	52	54%
2022	77	77	20	26%

Student's Initials: \_\_\_\_\_ Date: \_\_\_\_\_ Initial only after you have had sufficient time to read and understand the information.

#### Students Completing Within 150% of the Published Program Length

Calendar Year	Number of Students Who Began the Program	Students Available for Graduation	150% Graduates	150% Completion Rate
2023	96	96	74	77%
2022	77	77	77	100%
2021	47	47	47	100%
2020	49	49	49	100%

	Stı	ıdent's Initials:	Date: _	
Initial only afte	r you have had sufficie	ent time to read and	d understand t	the information.

Published: December 1, 2024 www.cbd.edu Page 1 of 9



#### **Job Placement Rates**

#### Includes data for the two calendar years prior to reporting

Calendar Year	Number of Students Who Began Program	Number of Graduates	Graduates Available for Employment	Graduates Employed in the Field	Placement Rate % Employed in the Field
2023	96	74	74	45	61%
2022	77	77	77	58	75%

You may obtain from the institution a list of the employment positions determined to be in the field for which a student received education and training. You can obtain this information from Career Services Department.

#### **Gainfully Employed Categories**

#### Includes data for the two calendar years prior to reporting

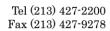
#### Part-Time vs. Full-Time Employment

Calendar Year	Graduate Employed in the Field 20-29 Hours Per Week	Graduates Employed in the Field at Least 30 Hours Per Week	Total Graduates Employed in the Field
2023	10	30	45
2022	15	42	58

#### Single Position vs. Concurrent Aggregated Position

Calendar Year		Graduates Employed in the Field in Concurrent Aggregated Positions	Total Graduates Employed in the Field
2023	45	0	45
2022	58	0	58

Published: December 1, 2024 www.cbd.edu Page 2 of 9





#### **Self-Employed / Freelance Positions**

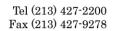
Calendar Year	Graduates Employed who are Self- Employed or Working Freelance	Total Graduates Employed in the Field
2023	0	45
2022	0	58

#### **Institutional Employment**

Calendar Year	Graduates Employed in the Field who are Employed by the Institution, an Employer Owned by the Institution, or an Employer who Shares Ownership with the Institution.	Total Graduates Employed in the Field
2023	0	45
2022	0	58

Studen	t's Initials:	_ Date:
Initial only after you have had sufficient to	me to read and un	derstand the information.

Published: December 1, 2024 www.cbd.edu Page 3 of 9





### License Examination Passage Rates - Not Applicable

(includes data for the two calendar years prior to reporting)

Calendar Year	Number of Graduates in Calendar Year	Number of Graduates Taking Exam	Number Who Passed First Available Exam	Number Who Failed First Available Exam	Passage Rate
2023	74	69	55	14	80%
2022	77	71	53	18	75%

Initial only after you have had sufficient time to read and understand the information.

#### **Salary and Wage Information**

(includes data for the two calendar years prior to reporting)

Annual salary and wages reported for graduates employed in the field.

Calondan	Graduates	Graduates	\$20,000	\$25,001	\$30,001	\$35,001	\$40,001	\$45,001
Calendar Year	Available for	Employed	-	-	-	-	-	-
1 eai	<b>Employment</b>	in Field	\$25,000	\$30,000	\$35,000	\$40,000	\$45,000	\$50,000
2023	74	45	0	2	0	0	0	0
2022	77	58	2	0	0	1	1	0

Calendar	\$50,001	\$55,001	\$60,001	\$65,001	\$70,001	\$75,001	\$80,001	\$85,001	No Salary
Year	-	-	-	-	-	-	-	-	Information
Tear	\$55,000	\$60,000	\$65,000	\$70,000	\$75,000	\$80,000	\$85,000	\$90,000	Reported
2023	0	2	1	3	2	1	0	1	33
2022	1	3	2	4	1	1	2		40

A list of sources used to substantiate salary disclosures is available from the school. You can obtain this information from the Career Services Department.

Student's Initials:	Date:	

Initial only after you have had sufficient time to read and understand the information.

Published: December 1, 2024 www.cbd.edu Page 4 of 9



#### **Cost of Educational Program**

Total charges for the program for students completing on-time in 2023: \$52,398.32.
Total charges may be higher for students that do not complete on-time.

Total charges for the program for students completing on-time in 2022: \$49,994.00. Total charges may be higher for students that do not complete on-time

Student's Initials:	Date:	
_		:

Initial only after you have had sufficient time to read and understand the information.

#### Federal Student Loan Debt

Calendar	Most recent	The percentage	The percentage	The average
Year	three year	of enrolled	of graduates in	amount of
	cohort default	students in	2022/23	federal student
	rate, as reported	2022/23	who took out	loan debt of
	by the United	receiving	federal student	2022/23
	State	federal student	loans to pay for	graduates who
	Department of	loans to pay for	this program.	took out federal
	Education. <sup>1</sup>	this program.		student loans at
				this institution.
2023	0.0	95%	95%	\$34,766.91
2022	0.0	93%	92%	\$37,449.20

<sup>1</sup>The percentage of students who defaulted on their federal student loans is called the Cohort Default Rate (CDR). It shows the percentage of this school's students who were more than 270 days (9 months) behind on their federal student loans within three years of when the first payment was due. This is the most recent CDR reported by the U.S. Department of Education.

				Student's Initials:		]	Date	e:				
	4.			44				-	_			

Initial only after you have had sufficient time to read and understand the information.

Published: December 1, 2024 www.cbd.edu Page 5 of 9



This fact sheet is filed with the Bureau for Private Postsecondary Education. Regardless of any information you may have relating to completion rates, placement rates, starting salaries, or license exam passage rates, this fact sheet contains the information as calculated pursuant to state law.

Any questions a student may have regarding this fact sheet that have not been satisfactorily answered by the institution may be directed to the Bureau for Private Postsecondary Education at 1747 N. Market Blvd., Suite 225, Sacramento, CA 95834, www.bppe.ca.gov, toll-free telephone number (888) 370-7589 or by fax (916) 263-1897.

Student Name - Print		
Student Signature	Date	
School Official	Date	

#### **Definitions**

- "Number of Students Who Began the Program" means the number of students who began a program who were scheduled to complete the program within 100% of the published program length within the reporting calendar year and excludes all students who cancelled during the cancellation period.
- "Students Available for Graduation" is the number of students who began the program minus the number of students who have died, been incarcerated, or been called to active military duty.
- "Number of On-time Graduates" is the number of students who completed the program within 100% of the published program length within the reporting calendar year.
- "On-time Completion Rate" is the number of on-time graduates divided by the number of students available for graduation.
- "150% Graduates" is the number of students who completed the program within 150% of the program length (includes on-time graduates).
- "150% Completion Rate" is the number of students who completed the program in the reported calendar year within 150% of the published program length, including on-time graduates, divided by the number of students available for graduation.
- "Graduates Available for Employment" means the number of graduates minus the number of graduates unavailable for employment.
- "Graduates Unavailable for Employment" means the graduates who, after graduation, die, become incarcerated, are called to active military duty, are international students that leave the United States or do not have a visa allowing employment in the United States, or are continuing their education in an accredited or bureau-approved postsecondary institution.
- "Graduates Employed in the Field" means graduates who beginning within six months after a student completes the applicable educational program are gainfully employed, whose employment has been reported, and for whom the institution has documented verification of employment. For occupations for which the state requires passing an examination, the six months period begins after the announcement of the examination results for the first examination available after a student completes an applicable educational program.
- "Placement Rate Employed in the Field" is calculated by dividing the number of graduates gainfully employed in the field by the number of graduates available for employment.
- "Number of Graduates Taking Exam" is the number of graduates who took the first available exam in the reported calendar year.
- "First Available Exam Date" is the date for the first available exam after a student completed a program.



- "Passage Rate" is calculated by dividing the number of graduates who passed the exam by the number of graduates who took the reported licensing exam.
- "Number Who Passed First Available Exam" is the number of graduates who took and passed the first available licensing exam after completing the program.
- "Salary" is as reported by graduate or graduate's employer.
- "No Salary Information Reported" is the number of graduates for whom, after making reasonable attempts, the school was not able to obtain salary information.

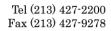


#### STUDENT'S RIGHT TO CANCEL

You have the right to cancel your program of instruction, without any penalty or obligations, through attendance at the first session or the seventh (7) calendar day after enrollment, whichever is later. After the end of the cancellation period, you also have the right to stop school at any time; and you have the right to receive a pro rata refund if you have completed 60 percent or less of the hours scheduled in the current payment period in your program through the last day of attendance.

Cancellation of this agreement can occur up to:	
, , , , , , , , , , , , , , , , , , ,	Date

- 1) Cancellation may occur when the student provides a written notice of cancellation at the following address: CBD College, 3699 Wilshire Blvd., Fourth Floor, Los Angeles, CA 90010. This can be done by mail or by hand delivery.
- 2) The written notice of cancellation, if sent by mail, is effective when deposited in the mail properly addressed with proper postage.
- 3) The written notice of cancellation need not take any particular form and, however expressed, it is effective if it shows that the student no longer wishes to be bound by the Enrollment Agreement.
- 4) If the Enrollment Agreement is cancelled the school will refund the student any money he/she paid, less a registration or administration fee not to exceed \$75.00, and less any deduction for equipment not returned in good condition, within 45 days after the notice of cancellation is received.
- 5) Cancellations due to denial of an applicant: If an applicant is denied enrollment by the institution, or if a prospective international student has his/her visa application denied, a full refund of all tuition and fees paid will be made to the applicant.
- 6) Cancellations due to program cancellation: If the institution cancels a program subsequent to a student's enrollment, the institution will refund all monies paid by the student.
- 7) Cancellation Prior to the Start of Class or No Show: If an applicant accepted by the institution cancels prior to the start of scheduled classes or never attends class (no-show), the institution will refund all monies paid, less a registration or administration fee not to exceed \$75.00.
- 8) Cancellation after the start of class: The policy for students who cancel after the start of the class are stated in the foregoing No. 1 of this section.





# SCHOOL PERFORMANCE FACT SHEET CALENDAR YEARS 2022 & 2023

AAS in Physical Therapist Assistant - 101.5 Quarter Credits, 77 weeks

# On-Time Completion Rates (Graduation Rates)

Includes data for the two calendar years prior to reporting

Calendar	Number of Students	Students	Number of	On-time
Year	Who Began the	Available for	On-Time	Completion
rear	Program	Graduation	Graduates	Rate
2023	88	88	44	50%
2022	42	42	22	52%

Student's Initials: \_\_\_\_\_ Date: \_\_\_\_\_ Initial only after you have had sufficient time to read and understand the information.

# Students Completing Within 150% of the Published Program Length

Calendar Year	Number of Students Who Began the Program	Students Available for Graduation	Available for   150%   Graduates	
2023	88	88	68	77%
2022	42	42	41	98%
2021	58	58	57	98%
2020	48	48	47	98%

Student's Initials:	Date:	
Initial only after you have had sufficient time to read and	understand the info	ormation.

Published: December 1, 2024 www.cbd.edu Page 1 of 9



#### **Job Placement Rates**

# Includes data for the two calendar years prior to reporting

Calendar Year	Number of Students Who Began Program	Number of Graduates	Graduates Available for Employment	Graduates Employed in the Field	Placement Rate % Employed in the Field
2023	88	68	68	44	65%
2022	42	41	41	29	71%

You may obtain from the institution a list of the employment positions determined to be in the field for which a student received education and training. You can obtain this information from Career Services Department.

#### **Gainfully Employed Categories**

# Includes data for the two calendar years prior to reporting

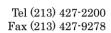
# Part-Time vs. Full-Time Employment

Calendar Year	Graduates Employed in the Field 20-29 Hours Per Week	Graduates Employed in the Field at Least 30 Hours Per Week	Total Graduates Employed in the Field
2023	9	35	44
2022	8	20	29

# Single Position vs. Concurrent Aggregated Position

( alandar		Graduates Employed in the Field in Concurrent Aggregated Positions	Total Graduates Employed in the Field
2023	44	0	44
2022	29	0	29

Published: December 1, 2024 www.cbd.edu Page 2 of 9





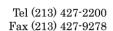
# **Self-Employed / Freelance Positions**

Calendar Year	Graduates Employed who are Self- Employed or Working Freelance	Total Graduates Employed in the Field
2023	0	44
2022	0	29

# **Institutional Employment**

Calendar Year	Graduates Employed in the Field who are Employed by the Institution, an Employer Owned by the Institution, or an Employer who Shares Ownership with the Institution.	Total Graduates Employed in the Field
2023	0	44
2022	0	29

	Student's Initials:	Date:
Initial only after you have had	sufficient time to read and	understand the information.





# <u>License Examination Passage Rates - Not Applicable</u>

(includes data for the two calendar years prior to reporting)

Calendar Year	Number of Graduates in Calendar Year	Number of Graduates Taking Exam	Number Who Passed First Available Exam	Number Who Failed First Available Exam	Passage Rate
2023	68	66	49	17	74%
2022	41	33	30	3	91%

Initial only after you have had sufficient time to read and understand the information.

# **Salary and Wage Information**

(includes data for the two calendar years prior to reporting)

Annual salary and wages reported for graduates employed in the field.

Calendar	Graduates	Graduates	\$20,001	\$35,001	\$40,001	\$45,001	\$50,001
	Available for	Employed	-	-	-	-	-
Year	Employment	in Field	\$25,000	\$40,000	\$45,000	\$50,000	\$55,000
2023	68	44	0	1	0	0	1
2022	41	29	1	0	0	2	0

Calendar	\$55,001	\$60,001	\$65,001	\$70,001	\$75,001	\$80,001	No Salary
	-	-	-	-	-	-	Information
Year	\$60,000	\$65,000	\$70,000	\$75,000	\$80,000	\$85,000	Reported
2023	1	3	5	0	2	1	24
2022	0	2	2	1	0	0	21

A list of sources used to substantiate salary disclosures is available from the school. You can obtain this information from the Career Services Department.

Student's Initials:	Date:	

Initial only after you have had sufficient time to read and understand the information.

Published: December 1, 2024 www.cbd.edu Page 4 of 9



# **Cost of Educational Program**

Total charges for the program for students completing on-time in 2023: \$52,969.60	
Total charges may be higher for students that do not complete on-time.	

Total charges for the program for students completing on-time in 2022: \$49,995.00. Total charges may be higher for students that do not complete on-time

Student's Initials:	Date:	
		:

Initial only after you have had sufficient time to read and understand the information.

#### Federal Student Loan Debt

Calendar	Most recent	The percentage	The percentage	The average
Year	three year	of enrolled	of graduates in	amount of
	cohort default	students in	2022/23	federal student
	rate, as reported	2022/23	who took out	loan debt of
	by the United	receiving	federal student	2022/23
	State	federal student	loans to pay for	graduates who
	Department of	loans to pay for	this program.	took out federal
	Education. <sup>1</sup>	this program.		student loans at
				this institution.
2023	0.0	93%	93%	\$38,982.51
2022	0.0	90%	85%	\$34,267.77

<sup>1</sup>The percentage of students who defaulted on their federal student loans is called the Cohort Default Rate (CDR). It shows the percentage of this school's students who were more than 270 days (9 months) behind on their federal student loans within three years of when the first payment was due. This is the most recent CDR reported by the U.S. Department of Education.

Student's Initials:	Date:

Initial only after you have had sufficient time to read and understand the information.

Published: December 1, 2024 www.cbd.edu Page 5 of 9



This fact sheet is filed with the Bureau for Private Postsecondary Education. Regardless of any information you may have relating to completion rates, placement rates, starting salaries, or license exam passage rates, this fact sheet contains the information as calculated pursuant to state law.

Any questions a student may have regarding this fact sheet that have not been satisfactorily answered by the institution may be directed to the Bureau for Private Postsecondary Education at 1747 N. Market Blvd., Suite 225, Sacramento, CA 95834, www.bppe.ca.gov, toll-free telephone number (888) 370-7589 or by fax (916) 263-1897.

Student Name - Print	-
Student Signature	Date
School Official	 Date

#### **Definitions**

- "Number of Students Who Began the Program" means the number of students who began a program who were scheduled to complete the program within 100% of the published program length within the reporting calendar year and excludes all students who cancelled during the cancellation period.
- "Students Available for Graduation" is the number of students who began the program minus the number of students who have died, been incarcerated, or been called to active military duty.
- "Number of On-time Graduates" is the number of students who completed the program within 100% of the published program length within the reporting calendar year.
- "On-time Completion Rate" is the number of on-time graduates divided by the number of students available for graduation.
- "150% Graduates" is the number of students who completed the program within 150% of the program length (includes on-time graduates).
- "150% Completion Rate" is the number of students who completed the program in the reported calendar year within 150% of the published program length, including on-time graduates, divided by the number of students available for graduation.
- "Graduates Available for Employment" means the number of graduates minus the number of graduates unavailable for employment.
- "Graduates Unavailable for Employment" means the graduates who, after graduation, die, become incarcerated, are called to active military duty, are international students that leave the United States or do not have a visa allowing employment in the United States, or are continuing their education in an accredited or bureau-approved postsecondary institution.
- "Graduates Employed in the Field" means graduates who beginning within six months after a student completes the applicable educational program are gainfully employed, whose employment has been reported, and for whom the institution has documented verification of employment. For occupations for which the state requires passing an examination, the six months period begins after the announcement of the examination results for the first examination available after a student completes an applicable educational program.
- "Placement Rate Employed in the Field" is calculated by dividing the number of graduates gainfully employed in the field by the number of graduates available for employment.
- "Number of Graduates Taking Exam" is the number of graduates who took the first available exam in the reported calendar year.
- "First Available Exam Date" is the date for the first available exam after a student completed a program.



- "Passage Rate" is calculated by dividing the number of graduates who passed the exam by the number of graduates who took the reported licensing exam.
- "Number Who Passed First Available Exam" is the number of graduates who took and passed the first available licensing exam after completing the program.
- "Salary" is as reported by graduate or graduate's employer.
- "No Salary Information Reported" is the number of graduates for whom, after making reasonable attempts, the school was not able to obtain salary information.

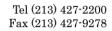


#### STUDENT'S RIGHT TO CANCEL

You have the right to cancel your program of instruction, without any penalty or obligations, through attendance at the first session or the seventh (7) calendar day after enrollment, whichever is later. After the end of the cancellation period, you also have the right to stop school at any time; and you have the right to receive a pro rata refund if you have completed 60 percent or less of the hours scheduled in the current payment period in your program through the last day of attendance.

Cancellation of this agreement can occur up to: _	
	Date

- 1) Cancellation may occur when the student provides a written notice of cancellation at the following address: CBD College, 3699 Wilshire Blvd., Fourth Floor, Los Angeles, CA 90010. This can be done by mail or by hand delivery.
- 2) The written notice of cancellation, if sent by mail, is effective when deposited in the mail properly addressed with proper postage.
- 3) The written notice of cancellation need not take any particular form and, however expressed, it is effective if it shows that the student no longer wishes to be bound by the Enrollment Agreement.
- 4) If the Enrollment Agreement is cancelled the school will refund the student any money he/she paid, less a registration or administration fee not to exceed \$75.00, and less any deduction for equipment not returned in good condition, within 45 days after the notice of cancellation is received.
- 5) Cancellations due to denial of an applicant: If an applicant is denied enrollment by the institution, or if a prospective international student has his/her visa application denied, a full refund of all tuition and fees paid will be made to the applicant.
- 6) Cancellations due to program cancellation: If the institution cancels a program subsequent to a student's enrollment, the institution will refund all monies paid by the student.
- 7) Cancellation Prior to the Start of Class or No Show: If an applicant accepted by the institution cancels prior to the start of scheduled classes or never attends class (no-show), the institution will refund all monies paid, less a registration or administration fee not to exceed \$75.00.
- 8) Cancellation after the start of class: The policy for students who cancel after the start of the class are stated in the foregoing No. 1 of this section.





# SCHOOL PERFORMANCE FACT SHEET CALENDAR YEARS 2022 & 2023

AAS in Surgical Technology - 91 Quarter Credits, 77 weeks

# On-Time Completion Rates (Graduation Rates) Includes data for the two calendar years prior to reporting

Calendar	Number of Students	Students	Number of	On-time	
Year	Who Began the	Available for	On-Time	Completion	
Year	Program	Graduation	Graduates	Rate	
2023	44	44	11	25%	
2022	8	8	0	0%	

Student's Initials: \_\_\_\_\_ Date: \_\_\_\_\_ Initial only after you have had sufficient time to read and understand the information.

# Students Completing Within 150% of the Published Program Length

Calendar Year	Number of Students Who Began the Program	Students Available for Graduation	150% Graduates	150% Completion Rate
2023	44	44	20	45%
2022	8	8	0	0%
2021	*	*	*	*
2020	*	*	*	*

		Student's Initials:	Date: _	
Initial only a	fter you have had	d sufficient time to read and	d understand	the information.

Published: December 1, 2024 www.cbd.edu

Page 1 of 9



#### **Job Placement Rates**

# Includes data for the two calendar years prior to reporting

Calendar Year		Number of Graduates	A ailala fau	Graduates Employed in the Field	Placement Rate % Employed in the Field
2023	44	20	20	12	60%
2022	8	6	6	4	67%

You may obtain from the institution a list of the employment positions determined to be in the field for which a student received education and training. You can obtain this information from Career Services Department.

# **Gainfully Employed Categories**

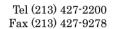
# Includes data for the two calendar years prior to reporting

#### Part-Time vs. Full-Time Employment

Calendar Year	Graduate Employed in the Field 20-29 Hours Per Week	Graduates Employed in the Field at Least 30 Hours Per Week	Total Graduates Employed in the Field
2023	2	8	12
2022	0	4	4

# Single Position vs. Concurrent Aggregated Position

Calendar Year	Graduates Employed in the Field in a Single Position	Graduates Employed in the Field in Concurrent Aggregated Positions	Total Graduates Employed in the Field
2023	12	0	12
2022	4	0	4





# **Self-Employed / Freelance Positions**

Calendar Year	Graduates Employed who are Self- Employed or Working Freelance	Total Graduates Employed in the Field
2023	0	12
2022	0	4

# **Institutional Employment**

Calendar Year	Graduates Employed in the Field who are Employed by the Institution, an Employer Owned by the Institution, or an Employer who Shares Ownership with the Institution.	Total Graduates Employed in the Field
2023	0	12
2022	0	4

	Student's Initials:	Date:
Initial only after	you have had sufficient time to read and	understand the information.



# <u>License Examination Passage Rates - Not Applicable</u>

# (includes data for the two calendar years prior to reporting)

It is not currently mandatory in state of California that graduates take any licensing or credentialing examination upon successful program completion.

Calendar Year	Number of Graduates in Calendar Year	Number of Graduates Taking Exam	Number Who Passed First Available Exam	Number Who Failed First Available Exam	Passage Rate
2023	N/A	N/A	N/A	N/A	N/A
2022	N/A	N/A	N/A	N/A	N/A

Student's Initials: Date:	Student's Initials:	Date:	
---------------------------	---------------------	-------	--

Initial only after you have had sufficient time to read and understand the information.

#### Salary and Wage Information

(includes data for the two calendar years prior to reporting)

Annual salary and wages reported for graduates employed in the field.

Calendar	Graduates			\$25,001	\$30,001	\$35,001
	Available for	Employed	-	-	-	-
Year	<b>Employment</b>	in Field	\$25,000	\$30,000	\$35,000	\$40,000
2023	20	12	0	0	0	0
2022	6	4	0	0	0	0

Calendar	\$40,001	\$45,001	\$50,001	\$55,001	\$60,001	No Salary
Year	- \$45,000	- \$50,000	- \$55,000	- \$60,000	- \$65,000	Information Reported
2023	0	0	0	2	1	9
2022	0	0	1	0	0	3

A list of sources used to substantiate salary disclosures is available from the school. You can obtain this information from the Career Services Department.

Initial only after you have had sufficient time to read and understand the information.

Published: December 1, 2024

www.cbd.edu

Page 4 of 9

# **Cost of Educational Program**

Total charges for the program for students completing on-time in 2023: \$35,000.10. Total charges may be higher for students that do not completed on-time.

Total charges for the program for students completing on-time in 2022: \$32,984.00. Total charges may be higher for students that do not completed on-time

			Stude	ent's Initials	:	Date: _		
Initial only	y after you	have had	sufficient	time to read	l and	understand	the informati	on.

#### Federal Student Loan Debt

Calendar	Most recent	The percentage	The percentage	The average
Year	three year	of enrolled	of graduates in	amount of
	cohort default	students in	2022/23	federal student
	rate, as reported	2022/23	who took out	loan debt of
	by the United	receiving	federal student	2022/23
	State	federal student	loans to pay for	graduates who
	Department of	loans to pay for	this program.	took out federal
	Education. <sup>1</sup>	this program.		student loans at
				this institution.
2023	0.0	86%	85%	\$22,412.71
2022	0.0	92%	100%	\$16,613.00

<sup>1</sup>The percentage of students who defaulted on their federal student loans is called the Cohort Default Rate (CDR). It shows the percentage of this school's students who were more than 270 days (9 months) behind on their federal student loans within three years of when the first payment was due. This is the most recent CDR reported by the U.S. Department of Education.

Student's	Initials:	Date:
Initial only after you have had sufficient time	e to read and unde	erstand the information.

Published: December 1, 2024

www.cbd.edu

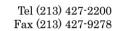
Page 5 of 9



This fact sheet is filed with the Bureau for Private Postsecondary Education. Regardless of any information you may have relating to completion rates, placement rates, starting salaries, or license exam passage rates, this fact sheet contains the information as calculated pursuant to state law.

Any questions a student may have regarding this fact sheet that have not been satisfactorily answered by the institution may be directed to the Bureau for Private Postsecondary Education at 1747 N. Market Blvd., Suite 225, Sacramento, CA 95834, www.bppe.ca.gov, toll-free telephone number (888) 370-7589 or by fax (916) 263-1897.

Student Name - Print		
Student Signature	Date	
School Official	 Date	





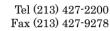
\* = This program is new. Therefore, the number of students who graduate, the number of students who are placed, or the starting salary you can earn after finishing the educational program are unknown at this time. Information regarding general salary and placement statistics may be available from government sources or from the institution, but is not equivalent to actual performance data. This program began on 4/5/2021. As of 4/5/2025, two full years of data for this program will be available.

#### **Definitions**

- "Number of Students Who Began the Program" means the number of students who began a program who were scheduled to complete the program within 100% of the published program length within the reporting calendar year and excludes all students who cancelled during the cancellation period.
- "Students Available for Graduation" is the number of students who began the program minus the number of students who have died, been incarcerated, or been called to active military duty.
- "Number of On-time Graduates" is the number of students who completed the program within 100% of the published program length within the reporting calendar year.
- "On-time Completion Rate" is the number of on-time graduates divided by the number of students available for graduation.
- "150% Graduates" is the number of students who completed the program within 150% of the program length (includes on-time graduates).
- "150% Completion Rate" is the number of students who completed the program in the reported calendar year within 150% of the published program length, including on-time graduates, divided by the number of students available for graduation.
- "Graduates Available for Employment" means the number of graduates minus the number of graduates unavailable for employment.
- "Graduates Unavailable for Employment" means the graduates who, after graduation, die, become
  incarcerated, are called to active military duty, are international students that leave the United
  States or do not have a visa allowing employment in the United States, or are continuing their
  education in an accredited or bureau-approved postsecondary institution.
- "Graduates Employed in the Field" means graduates who beginning within six months after a student completes the applicable educational program are gainfully employed, whose employment has been reported, and for whom the institution has documented verification of employment. For occupations for which the state requires passing an examination, the six months period begins after the announcement of the examination results for the first examination available after a student completes an applicable educational program.



- "Placement Rate Employed in the Field" is calculated by dividing the number of graduates gainfully employed in the field by the number of graduates available for employment.
- "Number of Graduates Taking Exam" is the number of graduates who took the first available exam in the reported calendar year.
- "First Available Exam Date" is the date for the first available exam after a student completed a program.
- "Passage Rate" is calculated by dividing the number of graduates who passed the exam by the number of graduates who took the reported licensing exam.
- "Number Who Passed First Available Exam" is the number of graduates who took and passed the first available licensing exam after completing the program.
- "Salary" is as reported by graduate or graduate's employer.
- "No Salary Information Reported" is the number of graduates for whom, after making reasonable attempts, the school was not able to obtain salary information.






#### STUDENT'S RIGHT TO CANCEL

You have the right to cancel your program of instruction, without any penalty or obligations, through attendance at the first session or the seventh (7) calendar day after enrollment, whichever is later. After the end of the cancellation period, you also have the right to stop school at any time; and you have the right to receive a pro rata refund if you have completed 60 percent or less of the hours scheduled in the current payment period in your program through the last day of attendance.

Cancellation of this agreement can occur up to:	
,	Date

- 1) Cancellation may occur when the student provides a written notice of cancellation at the following address: CBD College, 3699 Wilshire Blvd., Fourth Floor, Los Angeles, CA 90010. This can be done by mail or by hand delivery.
- 2) The written notice of cancellation, if sent by mail, is effective when deposited in the mail properly addressed with proper postage.
- 3) The written notice of cancellation need not take any particular form and, however expressed, it is effective if it shows that the student no longer wishes to be bound by the Enrollment Agreement.
- 4) If the Enrollment Agreement is cancelled the school will refund the student any money he/she paid, less a registration or administration fee not to exceed \$75.00, and less any deduction for equipment not returned in good condition, within 45 days after the notice of cancellation is received.
- 5) Cancellations due to denial of an applicant: If an applicant is denied enrollment by the institution, or if a prospective international student has his/her visa application denied, a full refund of all tuition and fees paid will be made to the applicant.
- 6) Cancellations due to program cancellation: If the institution cancels a program subsequent to a student's enrollment, the institution will refund all monies paid by the student.
- 7) Cancellation Prior to the Start of Class or No Show: If an applicant accepted by the institution cancels prior to the start of scheduled classes or never attends class (no-show), the institution will refund all monies paid, less a registration or administration fee not to exceed \$75.00.
- 8) Cancellation after the start of class: The policy for students who cancel after the start of the class are stated in the foregoing No. 1 of this section.





# SCHOOL PERFORMANCE FACT SHEET CALENDAR YEARS 2022 & 2023

B.S. in Health Science - 90 Quarter Credits, 77 weeks

# On-Time Completion Rates (Graduation Rates) Includes data for the two calendar years prior to reporting

Calendar	Number of Students	Students	Number of	On-time
Year	Who Began the	Available for	On-Time	Completion
rear	Program	Graduation	Graduates	Rate
2023	31	31	15	48%
2022	38	38	30	79%

Student's Initials: \_\_\_\_\_ Date: \_\_\_\_\_ Initial only after you have had sufficient time to read and understand the information.

# Students Completing Within 150% of the Published Program Length

Calendar Year	Number of Students Who Began the Program	Students Available for Graduation	150% Graduates	150% Completion Rate
2023	31	31	19	61%
2022	38	38	38	100%
2021	*	*	*	*
2020	*	*	*	*

	Student's Initials:	Date:	
Initial only after you have had suf	ficient time to read and	understand the	information

Published: December 1, 2024 www.cbd.edu Page 1 of 9



#### **Job Placement Rates**

# Includes data for the two calendar years prior to reporting

Calendar Year	Number of Students Who Began Program	Number of Graduates	Graduates Available for Employment	Graduates Employed in the Field	Placement Rate % Employed in the Field
2023	31	19	19	17	89%
2022	38	38	38	25	66%

You may obtain from the institution a list of the employment positions determined to be in the field for which a student received education and training. You can obtain this information from Career Services Department.

#### **Gainfully Employed Categories**

# Includes data for the two calendar years prior to reporting

# Part-Time vs. Full-Time Employment

Calendar Year	Graduate Employed in the Field 20-29 Hours Per Week	Graduates Employed in the Field at Least 30 Hours Per Week	Total Graduates Employed in the Field
2023	2	15	17
2022	4	18	25

# Single Position vs. Concurrent Aggregated Position

Calendar Year		Graduates Employed in the Field in Concurrent Aggregated Positions	Total Graduates Employed in the Field
2023	17	0	17
2022	25	0	25

Published: December 1, 2024 www.cbd.edu Page 2 of 9



# **Self-Employed / Freelance Positions**

Calendar Year	Graduates Employed who are Self- Employed or Working Freelance	Total Graduates Employed in the Field
2023	0	17
2022	0	25

# **Institutional Employment**

Calendar Year	Graduates Employed in the Field who are Employed by the Institution, an Employer Owned by the Institution, or an Employer who Shares Ownership with the Institution.	Total Graduates Employed in the Field
2023	0	17
2022	0	25

Student's Initials:	Date:	
otuacit o illitiais.	Date.	

Initial only after you have had sufficient time to read and understand the information.

# <u>License Examination Passage Rates - Not Applicable</u>

# (includes data for the two calendar years prior to reporting)

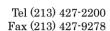
It is not currently mandatory in the state of California that graduates take any licensing or credentialing examination upon successful program completion.

Calendar Year	Number of Graduates in Calendar Year	Number of Graduates Taking Exam	Number Who Passed First Available Exam	Number Who Failed First Available Exam	Passage Rate
2023	N/A	N/A	N/A	N/A	N/A
2022	N/A	N/A	N/A	N/A	N/A

Student's Initials:	Date:	
Student 3 militars.	Datc	

Initial only after you have had sufficient time to read and understand the information.

Published: December 1, 2024 www.cbd.edu Page 3 of 9





# **Salary and Wage Information**

# (includes data for the two calendar years prior to reporting)

# Annual salary and wages reported for graduates employed in the field.

Calendar	Graduates	Graduates	\$35,001	\$40,001	\$45,001	\$50,001	\$55,001	\$60,001
Year	Available for	Employed	-	-	-	-	-	-
Tear	Employment	in Field	\$40,000	\$45,000	\$50,000	\$55,000	\$60,000	\$65,000
2023	19	17	0	1	0	2	0	1
2022	38	25	1	0	1	2	0	2

Calendar	\$65,001	\$70,001	\$75,001	\$80,001	\$85,001	\$90,001	\$95,001	Over	No Salary
Year	-	-	-	-	-	-	-	-	Information
1 ear	\$70,000	\$75,000	\$80,000	\$85,000	\$90,000	\$95,000	\$100,000	\$100,000	Reported
2023	3	2	0	1	0	0	0	0	7
2022	1	1	1	0	0	1	0	0	15

A list of sources used to substantiate salary disclosures is available from the school	l. You can obtain
this information from the Career Services Department.	

Student's	Initials:	_ Date:
Initial only after you have had sufficient time	to read and und	erstand the information.

Published: December 1, 2024 www.cbd.edu Page 4 of 9



Page 5 of 9

# **Cost of Educational Program**

Total charges for the program for students completing on-time in 2023: \$17,411.31. Total charges may be higher for students that do not complete on-time.

Total charges for the program for students completing on-time in 2022: \$16,995.00. Total charges may be higher for students that do not complete on-time.

Student's Initials:	Date:	

Initial only after you have had sufficient time to read and understand the information.

#### Federal Student Loan Debt

Calendar	Most recent	The percentage	The percentage	The average
Year	three year	of enrolled	of graduates in	amount of
	cohort default	students in	2022/23	federal student
	rate, as reported	2022/23	who took out	loan debt of
	by the United	receiving	federal student	2022/23
	State	federal student	loans to pay for	graduates who
	Department of	loans to pay for	this program.	took out federal
	Education. <sup>1</sup>	this program.		student loans at
				this institution.
2023	0.0	95%	89%	\$16,034.12
2022	0.0	90%	92%	\$15,386.71

<sup>1</sup>The percentage of students who defaulted on their federal student loans is called the Cohort Default Rate (CDR). It shows the percentage of this school's students who were more than 270 days (9 months) behind on their federal student loans within three years of when the first payment was due. This is the most recent CDR reported by the U.S. Department of Education.

			Stude	nt's Initials:		_ Date: _		
<b>Initial</b> only	after you	have had	sufficient	time to read	and und	lerstand	the inform	iation.

www.cbd.edu

Published: December 1, 2024



This fact sheet is filed with the Bureau for Private Postsecondary Education. Regardless of any information you may have relating to completion rates, placement rates, starting salaries, or license exam passage rates, this fact sheet contains the information as calculated pursuant to state law.

Any questions a student may have regarding this fact sheet that have not been satisfactorily answered by the institution may be directed to the Bureau for Private Postsecondary Education at 1747 N. Market Blvd., Suite 225, Sacramento, CA 95834, <a href="https://www.bppe.ca.gov">www.bppe.ca.gov</a>, toll-free telephone number (888) 370-7589 or by fax (916) 263-1897.

Student Name - Print	
Student Signature	Date
School Official	Date

\* = This program is new. Therefore, the number of students who graduate, the number of students who are placed, or the starting salary you can earn after finishing the educational program are unknown at this time. Information regarding general salary and placement statistics may be available from government sources or from the institution, but is not equivalent to actual performance data. This program began on 7/6/2020. As of 7/6/2024, two full years of data for this program will be available.

#### **Definitions**

- "Number of Students Who Began the Program" means the number of students who began a program who were scheduled to complete the program within 100% of the published program length within the reporting calendar year and excludes all students who cancelled during the cancellation period.
- "Students Available for Graduation" is the number of students who began the program minus the number of students who have died, been incarcerated, or been called to active military duty.
- "Number of On-time Graduates" is the number of students who completed the program within 100% of the published program length within the reporting calendar year.
- "On-time Completion Rate" is the number of on-time graduates divided by the number of students available for graduation.
- "150% Graduates" is the number of students who completed the program within 150% of the program length (includes on-time graduates).
- "150% Completion Rate" is the number of students who completed the program in the reported calendar year within 150% of the published program length, including on-time graduates, divided by the number of students available for graduation.
- "Graduates Available for Employment" means the number of graduates minus the number of graduates unavailable for employment.
- "Graduates Unavailable for Employment" means the graduates who, after graduation, die, become incarcerated, are called to active military duty, are international students that leave the United States or do not have a visa allowing employment in the United States, or are continuing their education in an accredited or bureau-approved postsecondary institution.
- "Graduates Employed in the Field" means graduates who beginning within six months after a student completes the applicable educational program are gainfully employed, whose employment has been reported, and for whom the institution has documented verification of employment. For occupations for which the state requires passing an examination, the six months period begins after



the announcement of the examination results for the first examination available after a student completes an applicable educational program.

- "Placement Rate Employed in the Field" is calculated by dividing the number of graduates gainfully employed in the field by the number of graduates available for employment.
- "Number of Graduates Taking Exam" is the number of graduates who took the first available exam in the reported calendar year.
- "First Available Exam Date" is the date for the first available exam after a student completed a program.
- "Passage Rate" is calculated by dividing the number of graduates who passed the exam by the number of graduates who took the reported licensing exam.
- "Number Who Passed First Available Exam" is the number of graduates who took and passed the first available licensing exam after completing the program.
- "Salary" is as reported by graduate or graduate's employer.
- "No Salary Information Reported" is the number of graduates for whom, after making reasonable attempts, the school was not able to obtain salary information.



# STUDENT'S RIGHT TO CANCEL

You have the right to cancel your program of instruction, without any penalty or obligations, through attendance at the first session or the seventh (7) calendar day after enrollment, whichever is later. After the end of the cancellation period, you also have the right to stop school at any time; and you have the right to receive a pro rata refund if you have completed 60 percent or less of the hours scheduled in the current payment period in your program through the last day of attendance.

Cancellation of this agreement can occur up to	) <b>:</b>
, c	Date

- Cancellation may occur when the student provides a written notice of cancellation at the following address: CBD College, 3699 Wilshire Blvd., Fourth Floor, Los Angeles, CA 90010. This can be done by mail or by hand delivery.
- 2) The written notice of cancellation, if sent by mail, is effective when deposited in the mail properly addressed with proper postage.
- 3) The written notice of cancellation need not take any particular form and, however expressed, it is effective if it shows that the student no longer wishes to be bound by the Enrollment Agreement.
- 4) If the Enrollment Agreement is cancelled the school will refund the student any money he/she paid, less a registration or administration fee not to exceed \$75.00, and less any deduction for equipment not returned in good condition, within 45 days after the notice of cancellation is received.
- 5) Cancellations due to denial of an applicant: If an applicant is denied enrollment by the institution, or if a prospective international student has his/her visa application denied, a full refund of all tuition and fees paid will be made to the applicant.
- 6) Cancellations due to program cancellation: If the institution cancels a program subsequent to a student's enrollment, the institution will refund all monies paid by the student.
- 7) Cancellation Prior to the Start of Class or No Show: If an applicant accepted by the institution cancels prior to the start of scheduled classes or never attends class (no-show), the institution will refund all monies paid, less a registration or administration fee not to exceed \$75.00.
- 8) Cancellation after the start of class: The policy for students who cancel after the start of the class are stated in the foregoing No. 1 of this section.