



SCHOOL PERFORMANCE FACT SHEET CALENDAR YEARS 2019 & 2020

Dental Assistant - 900 hours, 40 weeks

On-Time Completion Rates (Graduation Rates) Includes data for the two calendar years prior to reporting

Calendar	Number of Students	Students	Number of	On-time
Year	Who Began the	Available for	On-Time	Completion
rear	Program	Graduation	Graduates	Rate
2020	15	15	0	0%
2019	17	17	2	12%

Student's Initials: _____ Date: _____ Initial only after you have had sufficient time to read and understand the information.

Students Completing Within 150% of the Published Program Length

Calendar Year	Number of Students Who Began the Program	Students Available for Graduation	150% Graduates	150% Completion Rate
2020	15	15	10	67%
2019	17	17	13	77%

	Student's Initials:	Date: _	
Initial only after you have had suf	ficient time to read and	d understand	the information

Published: December 1, 2021 www.cbd.edu Page 1 of 9



Job Placement Rates

Includes data for the two calendar years prior to reporting

Calendar Year	Number of Students Who Began Program	Number of Graduates	Graduates Available for Employment	Graduates Employed in the Field	Placement Rate % Employed in the Field
2020	15	10	10	8	82%
2019	17	13	13	10	77%

You may obtain from the institution a list of the employment positions determined to be in the field for which a student received education and training. You can obtain this information from Career Services Department.

Gainfully Employed Categories

Includes data for the two calendar years prior to reporting

Part-Time vs. Full-Time Employment

Calendar Year	Graduate Employed in the Field 20-29 Hours Per Week	Graduates Employed in the Field at Least 30 Hours Per Week	Total Graduates Employed in the Field
2020	2	6	8
2019	0	10	10

Single Position vs. Concurrent Aggregated Position

Calendar Year		Graduates Employed in the Field in Concurrent Aggregated Positions	0+01 / 40 / 11 0+00
2020	8	0	8
2019	10	0	10

Published: December 1, 2021 www.cbd.edu Page 2 of 9



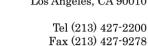
Self-Employed / Freelance Positions

Calendar Year	Graduates Employed who are Self-	Total Graduates
Carcindar Tear	Employed or Working Freelance	Employed in the Field
2020	0	8
2019	0	10

Institutional Employment

Calendar Year	Graduates Employed in the Field who are Employed by the Institution, an Employer Owned by the Institution, or an Employer who Shares Ownership with the Institution.	Total Graduates Employed in the Field
2020	0	8
2019	0	10

	Student's Initials:	Date:
Initial only after you have had suff	icient time to read and un	derstand the information.





<u>License Examination Passage Rates - Not Applicable</u>

(includes data for the two calendar years prior to reporting)

It is not currently mandatory in state of California that graduates take any licensing or credentialing examination upon successful program completion.

Calendar Year	Number of Graduates in Calendar Year	Number of Graduates Taking Exam	Number Who Passed First Available Exam	Number Who Failed First Available Exam	Passage Rate
2020	N/A	N/A	N/A	N/A	N/A
2019	N/A	N/A	N/A	N/A	N/A

Student's Initials:	Date:	

Initial only after you have had sufficient time to read and understand the information.

Salary and Wage Information

(includes data for the two calendar years prior to reporting)

Annual salary and wages reported for graduates employed in the field.

Calendar	Graduates		•	\$20,001	\$25,001	\$30,001	\$35,001	No Salary
Year	Available for	Employed	-	-	-	-	-	Information
rear	Employment	in Field	\$20,000	\$25,000	\$30,000	\$35,000	\$40,000	Reported
2020	10	8	0	1	2	3	0	2
2019	13	10	0	1	5	0	2	2

A list of sources used to substantiate salary disclosures is available from the school. You can obtain this information from the Career Services Department.

			Stude	ent's Initials	:	Date: _		
Initial onl	y after you	have had	sufficient	time to read	d and	understand	the inform	nation.

Published: December 1, 2021 www.cbd.edu Page 4 of 9



Cost of Educational Program

Total charges for the program for students completing on-time in 2020:	\$15,597.00
Total charges may be higher for students that do not complete on-time.	

Total charges for the program for students completing on-time in 2019: \$15,497.00. Total charges may be higher for students that do not complete on-time

Student's Initials:	Date:	

Initial only after you have had sufficient time to read and understand the information.

Federal Student Loan Debt

Calendar	Most recent	The percentage	The percentage	The average
Year	three year	of enrolled	of graduates in	amount of
	cohort default	students in	2019/20 who took	federal student
	rate, as reported	2019/20	out federal	loan debt of
	by the United	receiving	student loans to	2019/20
	State	federal student	pay for this	graduates who
	Department of	loans, in the	program.	took out federal
	Education. ¹	program.		student loans at
				this institution.
2020	4.5	81%	100%	\$9,923.00
2019	1.3	92%	89%	\$9,512.00

¹The percentage of students who defaulted on their federal student loans is called the Cohort Default Rate (CDR). It shows the percentage of this school's students who were more than 270 days (9 months) behind on their federal student loans within three years of when the first payment was due. This is the most recent CDR reported by the U.S. Department of Education.

Student's Initials:	Date:

Initial only after you have had sufficient time to read and understand the information.

Published: December 1, 2021 www.cbd.edu Page 5 of 9



This fact sheet is filed with the Bureau for Private Postsecondary Education. Regardless of any information you may have relating to completion rates, placement rates, starting salaries, or license exam passage rates, this fact sheet contains the information as calculated pursuant to state law.

Any questions a student may have regarding this fact sheet that have not been satisfactorily answered by the institution may be directed to the Bureau for Private Postsecondary Education at 1747 N. Market Blvd., Suite 225, Sacramento, CA 95834, www.bppe.ca.gov, toll-free telephone number (888) 370-7589 or by fax (916) 263-1897.

Student Name - Print	_
Student Signature	Date
School Official	Date

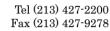
Definitions

- "Number of Students Who Began the Program" means the number of students who began a program who were scheduled to complete the program within 100% of the published program length within the reporting calendar year and excludes all students who cancelled during the cancellation period.
- "Students Available for Graduation" is the number of students who began the program minus the number of students who have died, been incarcerated, or been called to active military duty.
- "Number of On-time Graduates" is the number of students who completed the program within 100% of the published program length within the reporting calendar year.
- "On-time Completion Rate" is the number of on-time graduates divided by the number of students available for graduation.
- "150% Graduates" is the number of students who completed the program within 150% of the program length (includes on-time graduates).
- "150% Completion Rate" is the number of students who completed the program in the reported calendar year within 150% of the published program length, including on-time graduates, divided by the number of students available for graduation.
- "Graduates Available for Employment" means the number of graduates minus the number of graduates unavailable for employment.
- "Graduates Unavailable for Employment" means the graduates who, after graduation, die, become incarcerated, are called to active military duty, are international students that leave the United States or do not have a visa allowing employment in the United States, or are continuing their education in an accredited or bureau-approved postsecondary institution.
- "Graduates Employed in the Field" means graduates who beginning within six months after a student completes the applicable educational program are gainfully employed, whose employment has been reported, and for whom the institution has documented verification of employment. For occupations for which the state requires passing an examination, the six months period begins after the announcement of the examination results for the first examination available after a student completes an applicable educational program.
- "Placement Rate Employed in the Field" is calculated by dividing the number of graduates gainfully employed in the field by the number of graduates available for employment.
- "Number of Graduates Taking Exam" is the number of graduates who took the first available exam in the reported calendar year.
- "First Available Exam Date" is the date for the first available exam after a student completed a program.

Published: December 1, 2021 www.cbd.edu Page 7 of 9



- "Passage Rate" is calculated by dividing the number of graduates who passed the exam by the number of graduates who took the reported licensing exam.
- "Number Who Passed First Available Exam" is the number of graduates who took and passed the first available licensing exam after completing the program.
- "Salary" is as reported by graduate or graduate's employer.
- "No Salary Information Reported" is the number of graduates for whom, after making reasonable attempts, the school was not able to obtain salary information.



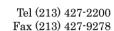


STUDENT'S RIGHT TO CANCEL

You have the right to cancel your program of instruction, without any penalty or obligations, through attendance at the first session or the seventh (7) calendar day after enrollment, whichever is later. After the end of the cancellation period, you also have the right to stop school at any time; and you have the right to receive a pro rata refund if you have completed 60 percent or less of the hours scheduled in the current payment period in your program through the last day of attendance.

Cancellation of this agreement can occur up to:	
,	Date

- 1) Cancellation may occur when the student provides a written notice of cancellation at the following address: CBD College, 3699 Wilshire Blvd., Fourth Floor, Los Angeles, CA 90010. This can be done by mail or by hand delivery.
- 2) The written notice of cancellation, if sent by mail, is effective when deposited in the mail properly addressed with proper postage.
- 3) The written notice of cancellation need not take any particular form and, however expressed, it is effective if it shows that the student no longer wishes to be bound by the Enrollment Agreement.
- 4) If the Enrollment Agreement is cancelled the school will refund the student any money he/she paid, less a registration or administration fee not to exceed \$75.00, and less any deduction for equipment not returned in good condition, within 45 days after the notice of cancellation is received.
- 5) Cancellations due to denial of an applicant: If an applicant is denied enrollment by the institution, or if a prospective international student has his/her visa application denied, a full refund of all tuition and fees paid will be made to the applicant.
- 6) Cancellations due to program cancellation: If the institution cancels a program subsequent to a student's enrollment, the institution will refund all monies paid by the student.
- 7) Cancellation Prior to the Start of Class or No Show: If an applicant accepted by the institution cancels prior to the start of scheduled classes or never attends class (no-show), the institution will refund all monies paid, less a registration or administration fee not to exceed \$75.00.
- 8) Cancellation after the start of class: The policy for students who cancel after the start of the class are stated in the foregoing No. 1 of this section.





SCHOOL PERFORMANCE FACT SHEET CALENDAR YEARS 2019 & 2020

Medical Assistant - 920 hours, 41 weeks

On-Time Completion Rates (Graduation Rates) Includes data for the two calendar years prior to reporting

Calendar	Number of Students	Students	Number of	On-time
Year	Who Began the	Available for	On-Time	Completion
rear	Program	Graduation	Graduates	Rate
2020	35	35	1	3%
2019	44	44	0	0%

Student's Initials: _____ Date: _____ Initial only after you have had sufficient time to read and understand the information.

Students Completing Within 150% of the Published Program Length

Calendar Year	Number of Students Who Began the Program	Students Available for Graduation	150% Graduates	150% Completion Rate
2020	35	35	29	83%
2019	44	44	37	84%

	Student's Initials:	Date:
Initial only after you have had su	fficient time to read and	understand the information

Published: December 1, 2021 www.cbd.edu Page 1 of 9



Job Placement Rates

Includes data for the two calendar years prior to reporting

Calendar Year	Number of Students Who Began Program	Number of Graduates	Graduates Available for Employment	Graduates Employed in the Field	Placement Rate % Employed in the Field
2020	35	29	29	18	62%
2019	44	37	37	27	73%

You may obtain from the institution a list of the employment positions determined to be in the field for which a student received education and training. You can obtain this information from Career Services Department.

Gainfully Employed Categories

Includes data for the two calendar years prior to reporting

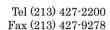
Part-Time vs. Full-Time Employment

Calendar Year	Graduate Employed in the Field 20-29 Hours Per Week	Graduates Employed in the Field at Least 30 Hours Per Week	Total Graduates Employed in the Field
2020	9	9	18
2019	3	24	27

Single Position vs. Concurrent Aggregated Position

Calendar Year		Graduates Employed in the Field in Concurrent Aggregated Positions	Total Graduates Employed in the Field
2020	18	0	18
2019	27	0	27

Published: December 1, 2021 www.cbd.edu Page 2 of 9





Self-Employed / Freelance Positions

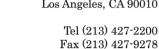
Calendar Year	Graduates Employed who are Self-	Total Graduates	
Carcildar Tear	Employed or Working Freelance	Employed in the Field	
2020	0	18	
2019	0	27	

Institutional Employment

Calendar Year	Graduates Employed in the Field who are Employed by the Institution, an Employer Owned by the Institution, or an Employer who Shares Ownership with the Institution.	Total Graduates Employed in the Field
2020	0	18
2019	0	27

	Student's Initials:	Date:
Initial only after you have had suf-	ficient time to read and un	derstand the information.

Published: December 1, 2021 www.cbd.edu





License Examination Passage Rates - Not Applicable

(includes data for the two calendar years prior to reporting)

It is not currently mandatory in state of California that graduates take any licensing or credentialing examination upon successful program completion.

Calendar Year	Number of Graduates in Calendar Year	Number of Graduates Taking Exam	Number Who Passed First Available Exam	Number Who Failed First Available Exam	Passage Rate
2020	N/A	N/A	N/A	N/A	N/A
2019	N/A	N/A	N/A	N/A	N/A

Student's Initials:	Date:	

Initial only after you have had sufficient time to read and understand the information.

Salary and Wage Information

(includes data for the two calendar years prior to reporting)

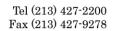
Annual salary and wages reported for graduates employed in the field.

	Graduates	Graduates	20,001	\$25,001	\$30,001	\$35,001	\$40,001	No Salary
Calendar	Available for	Employed	-	-	-	-	-	Information
Year	Employment	in Field	\$25,000	\$30,000	\$35,000	\$40,000	\$45,000	Reported
2020	29	18	9	4	4	0	1	0
2019	37	27	5	10	7	1	0	4

A list of sources used to substantiate salary disclosures is available from the school. You can obtain this information from the Career Services Department.

	Student's Initials:	Date:	
Initial only after you have had	d sufficient time to read and	understand the info	rmation.

Published: December 1, 2021 www.cbd.edu Page 4 of 9





Cost of Educational Program

Total charges for the program for students completing on-time in 2020: \$15,59	7.00.
Total charges may be higher for students that do not complete on-time.	
Total charges for the program for students completing on-time in 2019: \$15,49 Total charges may be higher for students that do not complete on-time	7.00.
Student's Initials:	Date:

Federal Student Loan Debt

Initial only after you have had sufficient time to read and understand the information.

Calendar	Most recent	The percentage	The percentage	The average
Year	three year	of enrolled	of graduates in	amount of
	cohort default	students in	2019/20 who took	federal student
	rate, as reported	2019/20	out federal	loan debt of
	by the United	receiving	student loans to	2019/20
	State	federal student	pay for this	graduates who
	Department of	loans, in the	program.	took out federal
	Education. ¹	program.		student loans at
				this institution.
2020	4.5	88%	93%	\$9,441.00
2019	1.3	96%	88%	\$9,546.00

¹The percentage of students who defaulted on their federal student loans is called the Cohort Default Rate (CDR). It shows the percentage of this school's students who were more than 270 days (9 months) behind on their federal student loans within three years of when the first payment was due. This is the most recent CDR reported by the U.S. Department of Education.

	Student's Initials:	Date: _	
Initial only after you have had su	fficient time to read and	understand	the information.

Published: December 1, 2021 www.cbd.edu Page 5 of 9



This fact sheet is filed with the Bureau for Private Postsecondary Education. Regardless of any information you may have relating to completion rates, placement rates, starting salaries, or license exam passage rates, this fact sheet contains the information as calculated pursuant to state law.

Any questions a student may have regarding this fact sheet that have not been satisfactorily answered by the institution may be directed to the Bureau for Private Postsecondary Education at 1747 N. Market Blvd., Suite 225, Sacramento, CA 95834, www.bppe.ca.gov, toll-free telephone number (888) 370-7589 or by fax (916) 263-1897.

Student Name - Print	
Student Signature	Date
School Official	Date

Definitions

- "Number of Students Who Began the Program" means the number of students who began a program who were scheduled to complete the program within 100% of the published program length within the reporting calendar year and excludes all students who cancelled during the cancellation period.
- "Students Available for Graduation" is the number of students who began the program minus the number of students who have died, been incarcerated, or been called to active military duty.
- "Number of On-time Graduates" is the number of students who completed the program within 100% of the published program length within the reporting calendar year.
- "On-time Completion Rate" is the number of on-time graduates divided by the number of students available for graduation.
- "150% Graduates" is the number of students who completed the program within 150% of the program length (includes on-time graduates).
- "150% Completion Rate" is the number of students who completed the program in the reported calendar year within 150% of the published program length, including on-time graduates, divided by the number of students available for graduation.
- "Graduates Available for Employment" means the number of graduates minus the number of graduates unavailable for employment.
- "Graduates Unavailable for Employment" means the graduates who, after graduation, die, become incarcerated, are called to active military duty, are international students that leave the United States or do not have a visa allowing employment in the United States, or are continuing their education in an accredited or bureau-approved postsecondary institution.
- "Graduates Employed in the Field" means graduates who beginning within six months after a student completes the applicable educational program are gainfully employed, whose employment has been reported, and for whom the institution has documented verification of employment. For occupations for which the state requires passing an examination, the six months period begins after the announcement of the examination results for the first examination available after a student completes an applicable educational program.
- "Placement Rate Employed in the Field" is calculated by dividing the number of graduates gainfully employed in the field by the number of graduates available for employment.
- "Number of Graduates Taking Exam" is the number of graduates who took the first available exam in the reported calendar year.
- "First Available Exam Date" is the date for the first available exam after a student completed a program.



- "Passage Rate" is calculated by dividing the number of graduates who passed the exam by the number of graduates who took the reported licensing exam.
- "Number Who Passed First Available Exam" is the number of graduates who took and passed the first available licensing exam after completing the program.
- "Salary" is as reported by graduate or graduate's employer.
- "No Salary Information Reported" is the number of graduates for whom, after making reasonable attempts, the school was not able to obtain salary information.

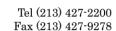


STUDENT'S RIGHT TO CANCEL

You have the right to cancel your program of instruction, without any penalty or obligations, through attendance at the first session or the seventh (7) calendar day after enrollment, whichever is later. After the end of the cancellation period, you also have the right to stop school at any time; and you have the right to receive a pro rata refund if you have completed 60 percent or less of the hours scheduled in the current payment period in your program through the last day of attendance.

Cancellation of this agreement can	occur up to:
	Date

- 1) Cancellation may occur when the student provides a written notice of cancellation at the following address: CBD College, 3699 Wilshire Blvd., Fourth Floor, Los Angeles, CA 90010. This can be done by mail or by hand delivery.
- 2) The written notice of cancellation, if sent by mail, is effective when deposited in the mail properly addressed with proper postage.
- 3) The written notice of cancellation need not take any particular form and, however expressed, it is effective if it shows that the student no longer wishes to be bound by the Enrollment Agreement.
- 4) If the Enrollment Agreement is cancelled the school will refund the student any money he/she paid, less a registration or administration fee not to exceed \$75.00, and less any deduction for equipment not returned in good condition, within 45 days after the notice of cancellation is received.
- 5) Cancellations due to denial of an applicant: If an applicant is denied enrollment by the institution, or if a prospective international student has his/her visa application denied, a full refund of all tuition and fees paid will be made to the applicant.
- 6) Cancellations due to program cancellation: If the institution cancels a program subsequent to a student's enrollment, the institution will refund all monies paid by the student.
- 7) Cancellation Prior to the Start of Class or No Show: If an applicant accepted by the institution cancels prior to the start of scheduled classes or never attends class (no-show), the institution will refund all monies paid, less a registration or administration fee not to exceed \$75.00.
- 8) Cancellation after the start of class: The policy for students who cancel after the start of the class are stated in the foregoing No. 1 of this section.





SCHOOL PERFORMANCE FACT SHEET CALENDAR YEARS 2019 & 2020

Pharmacy Technician - 720 hours, 36 weeks

On-Time Completion Rates (Graduation Rates) Includes data for the two calendar years prior to reporting

Calendar	Number of Students	Students	Number of	On-time
Year	Who Began the	Available for	On-Time	Completion
Tear	Program	Graduation	Graduates	Rate
2020	17	17	1	6%
2019	25	25	5	20%

Student's Initials: _____ Date: _____ Initial only after you have had sufficient time to read and understand the information.

Students Completing Within 150% of the Published Program Length

Calendar Year	Number of Students Who Began the Program	Students Available for Graduation	150% Graduates	150% Completion Rate
2020	17	17	11	65%
2019	25	25	20	80%

	Student's Initials:	Date:	
Initial only after you have had suff	iciont timo to road an	nd understand	the information

Published: December 1, 2021 www.cbd.edu Page 1 of 9



Job Placement Rates

Includes data for the two calendar years prior to reporting

Calendar Year	Number of Students Who Began Program	Number of Graduates	Graduates Available for Employment	Graduates Employed in the Field	Placement Rate % Employed in the Field
2020	17	11	11	8	73%
2019	25	20	20	12	60%

You may obtain from the institution a list of the employment positions determined to be in the field for which a student received education and training. You can obtain this information from Career Services Department.

Gainfully Employed Categories

Includes data for the two calendar years prior to reporting

Part-Time vs. Full-Time Employment

Calendar Year	Graduate Employed in the Field 20-29 Hours Per Week	Graduates Employed in the Field at Least 30 Hours Per Week	Total Graduates Employed in the Field
2020	3	5	8
2019	5	7	12

Single Position vs. Concurrent Aggregated Position

Calendar Year		Graduates Employed in the Field in Concurrent Aggregated Positions	Total Graduates Employed in the Field
2020	8	0	8
2019	12	0	12

Published: December 1, 2021 www.cbd.edu Page 2 of 9



Self-Employed / Freelance Positions

Calendar Year	Graduates Employed who are Self-	Total Graduates
Calendar Tear	Employed or Working Freelance	Employed in the Field
2020	0	8
2019	0	12

Institutional Employment

Calendar Year	Graduates Employed in the Field who are Employed by the Institution, an Employer Owned by the Institution, or an Employer who Shares Ownership with the Institution.	Total Graduates Employed in the Field
2020	0	8
2019	0	12

	Student's Initials:	Date:
Initial only after you have had suff	icient time to read and un	derstand the information.





<u>License Examination Passage Rates - Not Applicable</u> (includes data for the two calendar years prior to reporting)

It is not currently mandatory in state of California that graduates take any licensing or credentialing examination upon successful program completion.

Calendar Year	Number of Graduates in Calendar Year	Number of Graduates Taking Exam	Number Who Passed First Available Exam	Number Who Failed First Available Exam	Passage Rate
2020	N/A	N/A	N/A	N/A	N/A
2019	N/A	N/A	N/A	N/A	N/A

Student's Initials:	Date:	

Initial only after you have had sufficient time to read and understand the information.

Salary and Wage Information

(includes data for the two calendar years prior to reporting)

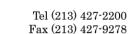
Annual salary and wages reported for graduates employed in the field.

Calendar	Graduates	Graduates	\$15,001	\$20,001	\$25,001	\$30,001	\$35,001	No Salary
	Available for	Employed	-	-	-	-	-	Information
Year	Employment	in Field	\$20,000	\$25,000	\$30,000	\$35,000	\$40,000	Reported
2020	11	8	0	2	1	2	0	3
2019	20	12	1	1	2	3	1	4

A list of sources used to substantiate salary disclosures is available from the school. You can obtain this information from the Career Services Department.

			Stude	nt's Initials	:	_ Date: _		
Initial only	after you	have had	sufficient	time to read	l and und	derstand	the inform	nation.

Published: December 1, 2021 www.cbd.edu Page 4 of 9





Cost of Educational Program

Total	charges :	for the	e program	for stud	lents (compl	eting	on-time	e in 2	2020:	\$12,47	78.00.
Total	charges:	may b	e higher fo	or stude	nts th	at do	not co	mplete	on-	time.		

Total charges for the program for students completing on-time in 2019: \$12,398.00. Total charges may be higher for students that do not complete on-time

Student's Initials:	Date:	

Initial only after you have had sufficient time to read and understand the information.

Federal Student Loan Debt

Calendar	Most recent	The percentage	The percentage	The average
Year	three year	of enrolled	of graduates in	amount of
	cohort default	students in	2019/20 who took	federal student
	rate, as reported	2019/20	out federal	loan debt of
	by the United	receiving	student loans to	2019/20
	State	federal student	pay for this	graduates who
	Department of	loans, in the	program.	took out federal
	Education. ¹	program.		student loans at
				this institution.
2020	4.5	82%	80%	\$7,921.00
2019	1.3	98%	95%	\$7,992.00

¹The percentage of students who defaulted on their federal student loans is called the Cohort Default Rate (CDR). It shows the percentage of this school's students who were more than 270 days (9 months) behind on their federal student loans within three years of when the first payment was due. This is the most recent CDR reported by the U.S. Department of Education.

Student's Initials:	Date:

Initial only after you have had sufficient time to read and understand the information.

Published: December 1, 2021 www.cbd.edu Page 5 of 9



This fact sheet is filed with the Bureau for Private Postsecondary Education. Regardless of any information you may have relating to completion rates, placement rates, starting salaries, or license exam passage rates, this fact sheet contains the information as calculated pursuant to state law.

Any questions a student may have regarding this fact sheet that have not been satisfactorily answered by the institution may be directed to the Bureau for Private Postsecondary Education at 1747 N. Market Blvd., Suite 225, Sacramento, CA 95834, www.bppe.ca.gov, toll-free telephone number (888) 370-7589 or by fax (916) 263-1897.

Student Name - Print	_
Student Signature	Date
School Official	Date

Definitions

- "Number of Students Who Began the Program" means the number of students who began a program who were scheduled to complete the program within 100% of the published program length within the reporting calendar year and excludes all students who cancelled during the cancellation period.
- "Students Available for Graduation" is the number of students who began the program minus the number of students who have died, been incarcerated, or been called to active military duty.
- "Number of On-time Graduates" is the number of students who completed the program within 100% of the published program length within the reporting calendar year.
- "On-time Completion Rate" is the number of on-time graduates divided by the number of students available for graduation.
- "150% Graduates" is the number of students who completed the program within 150% of the program length (includes on-time graduates).
- "150% Completion Rate" is the number of students who completed the program in the reported calendar year within 150% of the published program length, including on-time graduates, divided by the number of students available for graduation.
- "Graduates Available for Employment" means the number of graduates minus the number of graduates unavailable for employment.
- "Graduates Unavailable for Employment" means the graduates who, after graduation, die, become incarcerated, are called to active military duty, are international students that leave the United States or do not have a visa allowing employment in the United States, or are continuing their education in an accredited or bureau-approved postsecondary institution.
- "Graduates Employed in the Field" means graduates who beginning within six months after a student completes the applicable educational program are gainfully employed, whose employment has been reported, and for whom the institution has documented verification of employment. For occupations for which the state requires passing an examination, the six months period begins after the announcement of the examination results for the first examination available after a student completes an applicable educational program.
- "Placement Rate Employed in the Field" is calculated by dividing the number of graduates gainfully employed in the field by the number of graduates available for employment.
- "Number of Graduates Taking Exam" is the number of graduates who took the first available exam in the reported calendar year.
- "First Available Exam Date" is the date for the first available exam after a student completed a program.

Published: December 1, 2021 www.cbd.edu Page 7 of 9



- "Passage Rate" is calculated by dividing the number of graduates who passed the exam by the number of graduates who took the reported licensing exam.
- "Number Who Passed First Available Exam" is the number of graduates who took and passed the first available licensing exam after completing the program.
- "Salary" is as reported by graduate or graduate's employer.
- "No Salary Information Reported" is the number of graduates for whom, after making reasonable attempts, the school was not able to obtain salary information.



STUDENT'S RIGHT TO CANCEL

You have the right to cancel your program of instruction, without any penalty or obligations, through attendance at the first session or the seventh (7) calendar day after enrollment, whichever is later. After the end of the cancellation period, you also have the right to stop school at any time; and you have the right to receive a pro rata refund if you have completed 60 percent or less of the hours scheduled in the current payment period in your program through the last day of attendance.

Cancellation of this agreement can occur up to:	
, , , , , , , , , , , , , , , , , , ,	Date

- 1) Cancellation may occur when the student provides a written notice of cancellation at the following address: CBD College, 3699 Wilshire Blvd., Fourth Floor, Los Angeles, CA 90010. This can be done by mail or by hand delivery.
- 2) The written notice of cancellation, if sent by mail, is effective when deposited in the mail properly addressed with proper postage.
- 3) The written notice of cancellation need not take any particular form and, however expressed, it is effective if it shows that the student no longer wishes to be bound by the Enrollment Agreement.
- 4) If the Enrollment Agreement is cancelled the school will refund the student any money he/she paid, less a registration or administration fee not to exceed \$75.00, and less any deduction for equipment not returned in good condition, within 45 days after the notice of cancellation is received.
- 5) Cancellations due to denial of an applicant: If an applicant is denied enrollment by the institution, or if a prospective international student has his/her visa application denied, a full refund of all tuition and fees paid will be made to the applicant.
- 6) Cancellations due to program cancellation: If the institution cancels a program subsequent to a student's enrollment, the institution will refund all monies paid by the student.
- 7) Cancellation Prior to the Start of Class or No Show: If an applicant accepted by the institution cancels prior to the start of scheduled classes or never attends class (no-show), the institution will refund all monies paid, less a registration or administration fee not to exceed \$75.00.
- 8) Cancellation after the start of class: The policy for students who cancel after the start of the class are stated in the foregoing No. 1 of this section.



SCHOOL PERFORMANCE FACT SHEET CALENDAR YEARS 2019 & 2020

Surgical Technology - 1520 hours, 61 weeks

On-Time Completion Rates (Graduation Rates) Includes data for the two calendar years prior to reporting

Calendar	Number of Students	Students	Number of	On-time
	Who Began the	Available for	On-Time	Completion
Year	Program	Graduation	Graduates	Rate
2020	55	55	0	0%
2019	48	48	0	0%

Student's Initials: _____ Date: _____ Initial only after you have had sufficient time to read and understand the information.

Students Completing Within 150% of the Published Program Length

Calendar Year	Number of Students Who Began the Program	Students Available for Graduation	150% Graduates	150% Completion Rate
2020	55	55	26	47%
2019	48	48	26	54%
2018	78	78	46	59%
2017	70	70	46	69%

Student's Initials:	Date:
Initial only after you have had sufficient time to read and	understand the information.

Published: December 1, 2021 www.cbd.edu Page 1 of 9



Job Placement Rates

Includes data for the two calendar years prior to reporting

Calendar Year	Number of Students Who Began Program	Number of Graduates	Graduates Available for Employment	Graduates Employed in the Field	Placement Rate % Employed in the Field
2020	55	26	26	18	69%
2019	48	26	26	18	69%

You may obtain from the institution a list of the employment positions determined to be in the field for which a student received education and training. You can obtain this information from Career Services Department.

Gainfully Employed Categories

Includes data for the two calendar years prior to reporting

Part-Time vs. Full-Time Employment

Calendar Year	Graduate Employed in the Field 20-29 Hours Per Week	Graduates Employed in the Field at Least 30 Hours Per Week	Total Graduates Employed in the Field
2020	5	13	18
2019	3	15	18

Single Position vs. Concurrent Aggregated Position

Calendar Year		Graduates Employed in the Field in Concurrent Aggregated Positions	Total Graduates Employed in the Field
2020	17	0	18
2019	18	0	18

Published: December 1, 2021 www.cbd.edu Page 2 of 9



Self-Employed / Freelance Positions

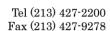
Calendar Year	Graduates Employed who are Self-	Total Graduates	
Carcindar Tear	Employed or Working Freelance	Employed in the Field	
2020	0	18	
2019	0	18	

Institutional Employment

Calendar Year	Graduates Employed in the Field who are Employed by the Institution, an Employer Owned by the Institution, or an Employer who Shares Ownership with the Institution.	Total Graduates Employed in the Field
2020	0	18
2019	0	18

	Student's Initials:	Date:
Initial only after you have had suf-	ficient time to read and un	derstand the information.

Published: December 1, 2021 www.cbd.edu Page 3 of 9





<u>License Examination Passage Rates - Not Applicable</u>

(includes data for the two calendar years prior to reporting)

It is not currently mandatory in state of California that graduates take any licensing or credentialing examination upon successful program completion.

Calendar Year	Number of Graduates in Calendar Year	Number of Graduates Taking Exam	Number Who Passed First Available Exam	Number Who Failed First Available Exam	Passage Rate
2020	N/A	N/A	N/A	N/A	N/A
2019	N/A	N/A	N/A	N/A	N/A

Student's Initials: Date:

Initial only after you have had sufficient time to read and understand the information.

Salary and Wage Information

(includes data for the two calendar years prior to reporting)

Annual salary and wages reported for graduates employed in the field.

Calondar	Graduates	Graduates	\$15,001	\$20,001	\$25,001	\$30,001
Year	Available for	Employed	-	-	-	-
rear	Employment	in Field	\$20,000	\$25,000	\$30,000	\$35,000
2020	28	18	0	1	0	1
2019	26	18	0	1	1	2

Calendar	\$35,001	\$40,001	\$45,001	\$50,001	\$60,001	No Salary
	-	-	-	-	-	Information
Year	\$40,000	\$45,000	\$50,000	\$55,000	\$65,000	Reported
2020	1	3	3	0	0	9
2019	4	3	4	0	0	3

A list of sources used to substantiate salary disclosures is available from the school. You can obtain this information from the Career Services Department.

Student's Initials:	Date:	
_		

Initial only after you have had sufficient time to read and understand the information.

Published: December 1, 2021 www.cbd.edu Page 4 of 9





Cost of Educational Program

Student's Initials:	Date: _	
Total charges for the program for students completing on-time in 2019: Total charges may be higher for students that do not complete on-time.		
Total charges may be higher for students that do not complete on-time.		
Total charges for the program for students completing on-time in 2020:	\$25,789.00.	

Federal Student Loan Debt

Initial only after you have had sufficient time to read and understand the information.

Calendar	Most recent	The percentage	The percentage	The average
Year	three year	of enrolled	of graduates in	amount of
	cohort default	students in	2019/20 who took	federal student
	rate, as reported	2019/20	out federal	loan debt of
	by the United	receiving	student loans to	2019/20
	State	federal student	pay for this	graduates who
	Department of	loans, in the	program.	took out federal
	Education. ¹	program.		student loans at
				this institution.
2020	4.5	86%	89%	\$12,674.00
2019	1.3	95%	81%	\$15,261.00

¹The percentage of students who defaulted on their federal student loans is called the Cohort Default Rate (CDR). It shows the percentage of this school's students who were more than 270 days (9 months) behind on their federal student loans within three years of when the first payment was due. This is the most recent CDR reported by the U.S. Department of Education.

	Student's Initials:	Date:	
Initial only after you have had su	fficient time to read and 1	anderstand the	information.

Published: December 1, 2021 www.cbd.edu Page 5 of 9



This fact sheet is filed with the Bureau for Private Postsecondary Education. Regardless of any information you may have relating to completion rates, placement rates, starting salaries, or license exam passage rates, this fact sheet contains the information as calculated pursuant to state law.

Any questions a student may have regarding this fact sheet that have not been satisfactorily answered by the institution may be directed to the Bureau for Private Postsecondary Education at 1747 N. Market Blvd., Suite 225, Sacramento, CA 95834, www.bppe.ca.gov, toll-free telephone number (888) 370-7589 or by fax (916) 263-1897.

Student Name - Print	
Student Signature	Date
School Official	Date

Definitions

- "Number of Students Who Began the Program" means the number of students who began a program who were scheduled to complete the program within 100% of the published program length within the reporting calendar year and excludes all students who cancelled during the cancellation period.
- "Students Available for Graduation" is the number of students who began the program minus the number of students who have died, been incarcerated, or been called to active military duty.
- "Number of On-time Graduates" is the number of students who completed the program within 100% of the published program length within the reporting calendar year.
- "On-time Completion Rate" is the number of on-time graduates divided by the number of students available for graduation.
- "150% Graduates" is the number of students who completed the program within 150% of the program length (includes on-time graduates).
- "150% Completion Rate" is the number of students who completed the program in the reported calendar year within 150% of the published program length, including on-time graduates, divided by the number of students available for graduation.
- "Graduates Available for Employment" means the number of graduates minus the number of graduates unavailable for employment.
- "Graduates Unavailable for Employment" means the graduates who, after graduation, die, become incarcerated, are called to active military duty, are international students that leave the United States or do not have a visa allowing employment in the United States, or are continuing their education in an accredited or bureau-approved postsecondary institution.
- "Graduates Employed in the Field" means graduates who beginning within six months after a student completes the applicable educational program are gainfully employed, whose employment has been reported, and for whom the institution has documented verification of employment. For occupations for which the state requires passing an examination, the six months period begins after the announcement of the examination results for the first examination available after a student completes an applicable educational program.
- "Placement Rate Employed in the Field" is calculated by dividing the number of graduates gainfully employed in the field by the number of graduates available for employment.
- "Number of Graduates Taking Exam" is the number of graduates who took the first available exam in the reported calendar year.
- "First Available Exam Date" is the date for the first available exam after a student completed a program.



- "Passage Rate" is calculated by dividing the number of graduates who passed the exam by the number of graduates who took the reported licensing exam.
- "Number Who Passed First Available Exam" is the number of graduates who took and passed the first available licensing exam after completing the program.
- "Salary" is as reported by graduate or graduate's employer.
- "No Salary Information Reported" is the number of graduates for whom, after making reasonable attempts, the school was not able to obtain salary information.



STUDENT'S RIGHT TO CANCEL

You have the right to cancel your program of instruction, without any penalty or obligations, through attendance at the first session or the seventh (7) calendar day after enrollment, whichever is later. After the end of the cancellation period, you also have the right to stop school at any time; and you have the right to receive a pro rata refund if you have completed 60 percent or less of the hours scheduled in the current payment period in your program through the last day of attendance.

Cancellation of this agreement can occur up to:	
	Date

- 1) Cancellation may occur when the student provides a written notice of cancellation at the following address: CBD College, 3699 Wilshire Blvd., Fourth Floor, Los Angeles, CA 90010. This can be done by mail or by hand delivery.
- 2) The written notice of cancellation, if sent by mail, is effective when deposited in the mail properly addressed with proper postage.
- 3) The written notice of cancellation need not take any particular form and, however expressed, it is effective if it shows that the student no longer wishes to be bound by the Enrollment Agreement.
- 4) If the Enrollment Agreement is cancelled the school will refund the student any money he/she paid, less a registration or administration fee not to exceed \$75.00, and less any deduction for equipment not returned in good condition, within 45 days after the notice of cancellation is received.
- 5) Cancellations due to denial of an applicant: If an applicant is denied enrollment by the institution, or if a prospective international student has his/her visa application denied, a full refund of all tuition and fees paid will be made to the applicant.
- 6) Cancellations due to program cancellation: If the institution cancels a program subsequent to a student's enrollment, the institution will refund all monies paid by the student.
- 7) Cancellation Prior to the Start of Class or No Show: If an applicant accepted by the institution cancels prior to the start of scheduled classes or never attends class (no-show), the institution will refund all monies paid, less a registration or administration fee not to exceed \$75.00.
- 8) Cancellation after the start of class: The policy for students who cancel after the start of the class are stated in the foregoing No. 1 of this section.



SCHOOL PERFORMANCE FACT SHEET CALENDAR YEARS 2019 & 2020

AAS in Diagnostic Medical Sonography - 2250 hours, 86 weeks

On-Time Completion Rates (Graduation Rates) Includes data for the two calendar years prior to reporting

Calendar	Number of Students	Students	Number of	On-time
Year	Who Began the	Available for	On-Time	Completion
Tear	Program	Graduation	Graduates	Rate
2020	121	121	78	64%
2019	93	93	73	79%

Student's Initials: _____ Date: _____ Initial only after you have had sufficient time to read and understand the information.

Students Completing Within 150% of the Published Program Length

Calendar Year	Number of Students Who Began the Program	Students Available for Graduation	150% Graduates	150% Completion Rate
2020	121	121	119	98%
2019	93	93	92	99%
2018	125	125	122	98%
2017	77	77	61	79%

Student's Initials:	Date:	
Initial only after you have had sufficient time to read and	understand the inf	formation.

Published: December 1, 2021 www.cbd.edu Page 1 of 9



Job Placement Rates

Includes data for the two calendar years prior to reporting

Calendar Year	Number of Students Who Began Program	Number of Graduates	Graduates Available for Employment	Graduates Employed in the Field	Placement Rate % Employed in the Field
2020	121	119	119	66	55%
2019	93	92	92	61	66%

You may obtain from the institution a list of the employment positions determined to be in the field for which a student received education and training. You can obtain this information from Career Services Department.

Gainfully Employed Categories

Includes data for the two calendar years prior to reporting

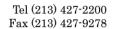
Part-Time vs. Full-Time Employment

Calendar Year	Graduate Employed in the Field 20-29 Hours Per Week	Graduates Employed in the Field at Least 30 Hours Per Week	Total Graduates Employed in the Field
2020	26	40	66
2019	22	39	61

Single Position vs. Concurrent Aggregated Position

Calendar Year		Graduates Employed in the Field in Concurrent Aggregated Positions	0401 / 40 / 41 0400
2020	66	0	66
2019	61	0	61

Published: December 1, 2021 www.cbd.edu Page 2 of 9






Self-Employed / Freelance Positions

Calendar Year	Graduates Employed who are Self- Employed or Working Freelance	Total Graduates Employed in the Field
2020	0	66
2019	0	61

Institutional Employment

Calendar Year	Graduates Employed in the Field who are Employed by the Institution, an Employer Owned by the Institution, or an Employer who Shares Ownership with the Institution.	Total Graduates Employed in the Field
2020	0	66
2019	0	61

	Student's Initials:	Date:
Initial only after you have had suff	ficient time to read and un	derstand the information.





License Examination Passage Rates - Not Applicable

(includes data for the two calendar years prior to reporting)

It is not currently mandatory in state of California that graduates take any licensing or credentialing examination upon successful program completion.

Calendar Year	Number of Graduates in Calendar Year	Number of Graduates Taking Exam	Number Who Passed First Available Exam	Number Who Failed First Available Exam	Passage Rate
2020	N/A	N/A	N/A	N/A	N/A
2019	N/A	N/A	N/A	N/A	N/A

Student's Initials: Date:

Initial only after you have had sufficient time to read and understand the information.

Salary and Wage Information

(includes data for the two calendar years prior to reporting)

Annual salary and wages reported for graduates employed in the field.

Calendar	Graduates			\$20,001	\$25,001	\$30,001	\$35,001	\$40,001	\$45,001
Year	Available for	Employed	-	-	-	-	-	-	-
Tear	Employment	in Field	\$20,000	\$25,000	\$30,000	\$35,000	\$40,000	\$45,000	\$50,000
2020	119	66	1	15	4	4	1	8	7
2019	92	61	3	10	2	3	3	5	2

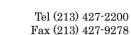
Calendar	-	-	-	-	-	-	-	-	No Salary Information Reported
2020	7	2	2	3	7	2	0	1	5
2019	18	5	2	3	3	1	1	0	0

A list of sources used to substantiate salary disclosures is available from the school. You can obtain this information from the Career Services Department.

Student's Initials:	Date:	

Initial only after you have had sufficient time to read and understand the information.

Published: December 1, 2021 www.cbd.edu Page 4 of 9





Cost of Educational Program

Initial only after you have had sufficient time to read a	and understand	l the information
Student's Initials:	Date:	
Total charges for the program for students completing on-time in 201 Total charges may be higher for students that do not complete on-time		
Total charges may be higher for students that do not complete on-tin	ne.	
Total charges for the program for students completing on-time in 202	20: \$42,160.00.	

Federal Student Loan Debt

Calendar	Most recent	The percentage	The percentage	The average
Year	three year	of enrolled	of graduates in	amount of
	cohort default	students in	2019/20 who took	federal student
	rate, as reported	2019/20	out federal	loan debt of
	by the United	receiving	student loans to	2019/20
	State	federal student	pay for this	graduates who
	Department of	loans, in the	program.	took out federal
	Education. ¹	program.		student loans at
				this institution.
2020	4.5	78%	89%	\$29,186.00
2019	1.3	93%	91%	\$19,482.00

¹The percentage of students who defaulted on their federal student loans is called the Cohort Default Rate (CDR). It shows the percentage of this school's students who were more than 270 days (9 months) behind on their federal student loans within three years of when the first payment was due. This is the most recent CDR reported by the U.S. Department of Education.

	Student's Initials:	Date:	
Initial only after you have had suf	ficient time to read and	understand the inform	mation.

Published: December 1, 2021 www.cbd.edu Page 5 of 9



This fact sheet is filed with the Bureau for Private Postsecondary Education. Regardless of any information you may have relating to completion rates, placement rates, starting salaries, or license exam passage rates, this fact sheet contains the information as calculated pursuant to state law.

Any questions a student may have regarding this fact sheet that have not been satisfactorily answered by the institution may be directed to the Bureau for Private Postsecondary Education at 1747 N. Market Blvd., Suite 225, Sacramento, CA 95834, www.bppe.ca.gov, toll-free telephone number (888) 370-7589 or by fax (916) 263-1897.

Student Name - Print	
Student Signature	 Date
School Official	 Date

Definitions

- "Number of Students Who Began the Program" means the number of students who began a program who were scheduled to complete the program within 100% of the published program length within the reporting calendar year and excludes all students who cancelled during the cancellation period.
- "Students Available for Graduation" is the number of students who began the program minus the number of students who have died, been incarcerated, or been called to active military duty.
- "Number of On-time Graduates" is the number of students who completed the program within 100% of the published program length within the reporting calendar year.
- "On-time Completion Rate" is the number of on-time graduates divided by the number of students available for graduation.
- "150% Graduates" is the number of students who completed the program within 150% of the program length (includes on-time graduates).
- "150% Completion Rate" is the number of students who completed the program in the reported calendar year within 150% of the published program length, including on-time graduates, divided by the number of students available for graduation.
- "Graduates Available for Employment" means the number of graduates minus the number of graduates unavailable for employment.
- "Graduates Unavailable for Employment" means the graduates who, after graduation, die, become incarcerated, are called to active military duty, are international students that leave the United States or do not have a visa allowing employment in the United States, or are continuing their education in an accredited or bureau-approved postsecondary institution.
- "Graduates Employed in the Field" means graduates who beginning within six months after a student completes the applicable educational program are gainfully employed, whose employment has been reported, and for whom the institution has documented verification of employment. For occupations for which the state requires passing an examination, the six months period begins after the announcement of the examination results for the first examination available after a student completes an applicable educational program.
- "Placement Rate Employed in the Field" is calculated by dividing the number of graduates gainfully employed in the field by the number of graduates available for employment.
- "Number of Graduates Taking Exam" is the number of graduates who took the first available exam in the reported calendar year.
- "First Available Exam Date" is the date for the first available exam after a student completed a program.

Published: December 1, 2021 www.cbd.edu Page 7 of 9



- "Passage Rate" is calculated by dividing the number of graduates who passed the exam by the number of graduates who took the reported licensing exam.
- "Number Who Passed First Available Exam" is the number of graduates who took and passed the first available licensing exam after completing the program.
- "Salary" is as reported by graduate or graduate's employer.
- "No Salary Information Reported" is the number of graduates for whom, after making reasonable attempts, the school was not able to obtain salary information.

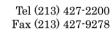


STUDENT'S RIGHT TO CANCEL

You have the right to cancel your program of instruction, without any penalty or obligations, through attendance at the first session or the seventh (7) calendar day after enrollment, whichever is later. After the end of the cancellation period, you also have the right to stop school at any time; and you have the right to receive a pro rata refund if you have completed 60 percent or less of the hours scheduled in the current payment period in your program through the last day of attendance.

Cancellation of this agreement can occur up to:	
	Date

- 1) Cancellation may occur when the student provides a written notice of cancellation at the following address: CBD College, 3699 Wilshire Blvd., Fourth Floor, Los Angeles, CA 90010. This can be done by mail or by hand delivery.
- 2) The written notice of cancellation, if sent by mail, is effective when deposited in the mail properly addressed with proper postage.
- 3) The written notice of cancellation need not take any particular form and, however expressed, it is effective if it shows that the student no longer wishes to be bound by the Enrollment Agreement.
- 4) If the Enrollment Agreement is cancelled the school will refund the student any money he/she paid, less a registration or administration fee not to exceed \$75.00, and less any deduction for equipment not returned in good condition, within 45 days after the notice of cancellation is received.
- 5) Cancellations due to denial of an applicant: If an applicant is denied enrollment by the institution, or if a prospective international student has his/her visa application denied, a full refund of all tuition and fees paid will be made to the applicant.
- 6) Cancellations due to program cancellation: If the institution cancels a program subsequent to a student's enrollment, the institution will refund all monies paid by the student.
- 7) Cancellation Prior to the Start of Class or No Show: If an applicant accepted by the institution cancels prior to the start of scheduled classes or never attends class (no-show), the institution will refund all monies paid, less a registration or administration fee not to exceed \$75.00.
- 8) Cancellation after the start of class: The policy for students who cancel after the start of the class are stated in the foregoing No. 1 of this section.





SCHOOL PERFORMANCE FACT SHEET CALENDAR YEARS 2019 & 2020

A.S. in Health Information Technology - 91 Quarter Credits, 77 weeks

On-Time Completion Rates (Graduation Rates) Includes data for the two calendar years prior to reporting

Calandar	Number of Students	Students	Number of	On-time	
Calendar Year	Who Began the Program	Available for Graduation	On-Time Graduates	Completion Rate	
2020	*	*	*	*	
2019	*	*	*	*	

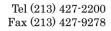
		Studer	nt's Initials: _		Date: _	
Initial only	y after you hav	e had sufficient t	ime to read a	nd und	erstand	the information.

Students Completing Within 150% of the Published Program Length

Calendar Year	Number of Students Who Began the Program	Students Available for Graduation	150% Graduates	150% Completion Rate
2020	*	*	*	*
2019	*	*	*	*
2018	*	*	*	*
2017	*	*	*	*

Student's Initials:	Date:	
Initial only after you have had sufficient time to read and	understand the inf	formation.

Published: December 1, 2021 www.cbd.edu Page 1 of 9





Job Placement Rates

Includes data for the two calendar years prior to reporting

Calendar Year	Number of Students Who Began Program	Number of Graduates	Graduates Available for Employment	Graduates Employed in the Field	Placement Rate % Employed in the Field
2020	*	*	*	*	*
2019	*	*	*	*	*

You may obtain from the institution a list of the employment positions determined to be in the field for which a student received education and training. You can obtain this information from Career Services Department.

Gainfully Employed Categories

Includes data for the two calendar years prior to reporting

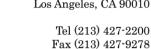
Part-Time vs. Full-Time Employment

Calendar Year	Graduate Employed in the Field 20-29 Hours Per Week	Graduates Employed in the Field at Least 30 Hours Per Week	Total Graduates Employed in the Field
2020	*	*	*
2019	*	*	*

Single Position vs. Concurrent Aggregated Position

Calendar Year		Graduates Employed in the Field in Concurrent Aggregated Positions	Total Graduates Employed in the Field
2020	*	*	*
2019	*	*	*

Published: December 1, 2021 www.cbd.edu Page 2 of 9





Self-Employed / Freelance Positions

Calendar Year	Graduates Employed who are Self- Employed or Working Freelance	Total Graduates Employed in the Field
2020	*	*
2019	*	*

Institutional Employment

Calendar Year	Graduates Employed in the Field who are Employed by the Institution, an Employer Owned by the Institution, or an Employer who Shares Ownership with the Institution.	Total Graduates Employed in the Field
2020	*	*
2019	*	*

	Student's Initials:	Date:
Initial only after yo	u have had sufficient time to read and	understand the information.

Published: December 1, 2021 www.cbd.edu Page 3 of 9



<u>License Examination Passage Rates - Not Applicable</u> (includes data for the two calendar years prior to reporting)

It is not currently mandatory in state of California that graduates take any licensing or credentialing examination upon successful program completion.

Calendar Year	Number of Graduates in Calendar Year	Number of Graduates Taking Exam	Number Who Passed First Available Exam	Number Who Failed First Available Exam	Passage Rate
2020	*	*	*	*	*

	Student's Initials:	Date:
Initial only after you have had suf	ficient time to read and un	derstand the information.

Salary and Wage Information

(includes data for the two calendar years prior to reporting)

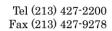
Annual salary and wages reported for graduates employed in the field.

Calendar	Graduates	Graduates	\$15,001	\$20,001	\$25,001	\$30,001	\$35,001	No Salary
	Available for	Employed	-	-	-	-	-	Information
Year	Employment	in Field	\$20,000	\$25,000	\$30,000	\$35,000	\$40,000	Reported
2020	*	*	*	*	*	*	*	*
2019	*	*	*	*	*	*	*	*

A list of sources used to substantiate salary disclosures is available from the school. You can obtain this information from the Career Services Department.

	Student's Initials:	Date:
Initial only after you	ı have had sufficient time to read an	d understand the information.

Published: December 1, 2021 www.cbd.edu Page 4 of 9





Cost of Educational Program

Total charges may be higher for students that do not complete on-time			
Student's Initials:	_ Date: _		
Initial only after you have had sufficient time to read and und	oucton d	the infe	rmation

Federal Student Loan Debt

Calendar	Most recent	The percentage	The percentage	The average
Year	three year	of enrolled	of graduates in	amount of
	cohort default	students in	2019/20 who took	federal student
	rate, as reported	2019/20	out federal	loan debt of
	by the United	receiving	student loans to	2019/20
	State	federal student	pay for this	graduates who
	Department of	loans, in the	program.	took out federal
	Education. ¹	program.		student loans at
				this institution.
2020	4.5	*	*	*
2019	1.3	*	*	*

¹The percentage of students who defaulted on their federal student loans is called the Cohort Default Rate (CDR). It shows the percentage of this school's students who were more than 270 days (9 months) behind on their federal student loans within three years of when the first payment was due. This is the most recent CDR reported by the U.S. Department of Education.

	Student's Initials:	Date:	
Initial only after you have had suf	ficient time to read and	understand the inform	mation.

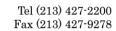
Published: December 1, 2021 www.cbd.edu Page 5 of 9



This fact sheet is filed with the Bureau for Private Postsecondary Education. Regardless of any information you may have relating to completion rates, placement rates, starting salaries, or license exam passage rates, this fact sheet contains the information as calculated pursuant to state law.

Any questions a student may have regarding this fact sheet that have not been satisfactorily answered by the institution may be directed to the Bureau for Private Postsecondary Education at 1747 N. Market Blvd., Suite 225, Sacramento, CA 95834, www.bppe.ca.gov, toll-free telephone number (888) 370-7589 or by fax (916) 263-1897.

Student Name - Print	_
	_
Student Signature	Date
School Official	Date

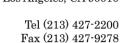




* = This program is new. Therefore, the number of students who graduate, the number of students who are placed, or the starting salary you can earn after finishing the educational program are unknown at this time. Information regarding general salary and placement statistics may be available from government sources or from the institution, but is not equivalent to actual performance data. This program began on 10/5/2020. As of 10/5/2023, two full years of data for this program will be available.

Definitions

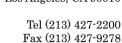
- "Number of Students Who Began the Program" means the number of students who began a program who were scheduled to complete the program within 100% of the published program length within the reporting calendar year and excludes all students who cancelled during the cancellation period.
- "Students Available for Graduation" is the number of students who began the program minus the number of students who have died, been incarcerated, or been called to active military duty.
- "Number of On-time Graduates" is the number of students who completed the program within 100% of the published program length within the reporting calendar year.
- "On-time Completion Rate" is the number of on-time graduates divided by the number of students available for graduation.
- "150% Graduates" is the number of students who completed the program within 150% of the program length (includes on-time graduates).
- "150% Completion Rate" is the number of students who completed the program in the reported calendar year within 150% of the published program length, including on-time graduates, divided by the number of students available for graduation.
- "Graduates Available for Employment" means the number of graduates minus the number of graduates unavailable for employment.
- "Graduates Unavailable for Employment" means the graduates who, after graduation, die, become incarcerated, are called to active military duty, are international students that leave the United States or do not have a visa allowing employment in the United States, or are continuing their education in an accredited or bureau-approved postsecondary institution.
- "Graduates Employed in the Field" means graduates who beginning within six months after a
 student completes the applicable educational program are gainfully employed, whose employment
 has been reported, and for whom the institution has documented verification of employment. For
 occupations for which the state requires passing an examination, the six months period begins after





the announcement of the examination results for the first examination available after a student completes an applicable educational program.

- "Placement Rate Employed in the Field" is calculated by dividing the number of graduates gainfully employed in the field by the number of graduates available for employment.
- "Number of Graduates Taking Exam" is the number of graduates who took the first available exam in the reported calendar year.
- "First Available Exam Date" is the date for the first available exam after a student completed a program.
- "Passage Rate" is calculated by dividing the number of graduates who passed the exam by the number of graduates who took the reported licensing exam.
- "Number Who Passed First Available Exam" is the number of graduates who took and passed the first available licensing exam after completing the program.
- "Salary" is as reported by graduate or graduate's employer.
- "No Salary Information Reported" is the number of graduates for whom, after making reasonable attempts, the school was not able to obtain salary information.





STUDENT'S RIGHT TO CANCEL

You have the right to cancel your program of instruction, without any penalty or obligations, through attendance at the first session or the seventh (7) calendar day after enrollment, whichever is later. After the end of the cancellation period, you also have the right to stop school at any time; and you have the right to receive a pro rata refund if you have completed 60 percent or less of the hours scheduled in the current payment period in your program through the last day of attendance.

Cancellation of this agreement can occur up to: _	
, -	Date

- 1) Cancellation may occur when the student provides a written notice of cancellation at the following address: CBD College, 3699 Wilshire Blvd., Fourth Floor, Los Angeles, CA 90010. This can be done by mail or by hand delivery.
- 2) The written notice of cancellation, if sent by mail, is effective when deposited in the mail properly addressed with proper postage.
- 3) The written notice of cancellation need not take any particular form and, however expressed, it is effective if it shows that the student no longer wishes to be bound by the Enrollment Agreement.
- 4) If the Enrollment Agreement is cancelled the school will refund the student any money he/she paid, less a registration or administration fee not to exceed \$75.00, and less any deduction for equipment not returned in good condition, within 45 days after the notice of cancellation is received.
- 5) Cancellations due to denial of an applicant: If an applicant is denied enrollment by the institution, or if a prospective international student has his/her visa application denied, a full refund of all tuition and fees paid will be made to the applicant.
- 6) Cancellations due to program cancellation: If the institution cancels a program subsequent to a student's enrollment, the institution will refund all monies paid by the student.
- 7) Cancellation Prior to the Start of Class or No Show: If an applicant accepted by the institution cancels prior to the start of scheduled classes or never attends class (no-show), the institution will refund all monies paid, less a registration or administration fee not to exceed \$75.00.
- 8) Cancellation after the start of class: The policy for students who cancel after the start of the class are stated in the foregoing No. 1 of this section.



SCHOOL PERFORMANCE FACT SHEET CALENDAR YEARS 2019 & 2020

AAS in Magnetic Resonance Imaging - 1816 hours, 64 weeks

On-Time Completion Rates (Graduation Rates) Includes data for the two calendar years prior to reporting

Calendar	Number of Students	Students	Number of	On-time
Year	Who Began the	Available for	On-Time	Completion
1 Cai	Program	Graduation	Graduates	Rate
2020	72	72	22	31%
2019	18	18	17	94%

Student's Initials: _____ Date: _____ Initial only after you have had sufficient time to read and understand the information.

Students Completing Within 150% of the Published Program Length

Calendar Year	Number of Students Who Began the Program	Students Available for Graduation	150% Graduates	150% Completion Rate
2020	72	72	61	85%
2019	18	18	17	94%
2018	*	*	*	*
2017	*	*	*	*

Student's Initials:	Date:
Initial only after you have had sufficient time to read and unde	erstand the information.

Published: December 1, 2021 www.cbd.edu Page 1 of 9



Job Placement Rates

Includes data for the two calendar years prior to reporting

Calendar Year	Number of Students Who Began Program	Number of Graduates	Graduates Available for Employment	Graduates Employed in the Field	Placement Rate % Employed in the Field
2020	72	61	61	24	39%
2019	18	17	17	9	53%

You may obtain from the institution a list of the employment positions determined to be in the field for which a student received education and training. You can obtain this information from Career Services Department.

Gainfully Employed Categories

Includes data for the two calendar years prior to reporting

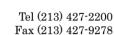
Part-Time vs. Full-Time Employment

Calendar Year	Graduate Employed in the Field 20-29 Hours Per Week	Graduates Employed in the Field at Least 30 Hours Per Week	Total Graduates Employed in the Field
2020	3	21	24
2019	3	6	9

Single Position vs. Concurrent Aggregated Position

Calendar Year		Graduates Employed in the Field in Concurrent Aggregated Positions	0401 / 40 / 41 0400
2020	24	0	24
2019	9	0	9

Published: December 1, 2021 www.cbd.edu Page 2 of 9





Self-Employed / Freelance Positions


Calendar Year	Graduates Employed who are Self-	Total Graduates
Curcilian Tear	Employed or Working Freelance	Employed in the Field
2020	0	24
2019	0	9

Institutional Employment

Calendar Year	Graduates Employed in the Field who are Employed by the Institution, an Employer Owned by the Institution, or an Employer who Shares Ownership with the Institution.	Total Graduates Employed in the Field
2020	0	24
2019	0	9

	Student's Initials:	Date:
Initial only after you have had suf-	ficient time to read and un	derstand the information.

Published: December 1, 2021 www.cbd.edu Page 3 of 9





<u>License Examination Passage Rates - Not Applicable</u>

(includes data for the two calendar years prior to reporting)

It is not currently mandatory in state of California that graduates take any licensing or credentialing examination upon successful program completion.

Calendar Year	Number of Graduates in Calendar Year	Number of Graduates Taking Exam	Number Who Passed First Available Exam	Number Who Failed First Available Exam	Passage Rate
2020	N/A	N/A	N/A	N/A	N/A
2019	N/A	N/A	N/A	N/A	N/A

Student's Initials:	Date:	

Initial only after you have had sufficient time to read and understand the information.

Salary and Wage Information

(includes data for the two calendar years prior to reporting)

Annual salary and wages reported for graduates employed in the field.

Calendar	Graduates			\$20,001	\$25,001	\$30,001	\$35,001	\$40,001	\$45,001
	Available for	Employed	-	-	-	-	-	-	-
Year	Employment	in Field	\$20,000	\$25,000	\$30,000	\$35,000	\$40,000	\$45,000	\$50,000
2020	61	24	0	2	0	0	1	1	7
2019	17	9	0	1	0	0	0	0	0

Calendar	-	-	-	-	-	-	-	-	No Salary Information
	\$55,000	\$60,000	\$65,000	\$70,000	\$75,000	\$80,000	\$85,000	\$90,000	Reported
2020	0	3	0	0	0	0	0	0	10
2019	0	0	0	0	0	0	0	0	8

A list of sources used to substantiate salary disclosures is available from the school. You can obtain this information from the Career Services Department.

Student's Initials:	Date:	
•		

Initial only after you have had sufficient time to read and understand the information.

Published: December 1, 2021 www.cbd.edu Page 4 of 9





Cost of Educational Program

Total charges for the program for students completing on-time in 2020: \$32,117.00. Total charges may be higher for students that do not completed on-time.

Total charges for the program for students completing on-time in 2019: \$31,329.00. Total charges may be higher for students that do not completed on-time

Student's Initials:	Date:	

Initial only after you have had sufficient time to read and understand the information.

Federal Student Loan Debt

Calendar	Most recent	The percentage	The percentage	The average
Year	three year	of enrolled	of graduates in	amount of
	cohort default	students in	2019/20 who took	federal student
	rate, as reported	2019/20	out federal	loan debt of
	by the United	receiving	student loans to	2019/20
	State	federal student	pay for this	graduates who
	Department of	loans, in the	program.	took out federal
	Education. ¹	program.		student loans at
				this institution.
2020	4.5	89%	93%	\$19,709.00
2019	1.3	94%	88%	\$18,926.00

¹The percentage of students who defaulted on their federal student loans is called the Cohort Default Rate (CDR). It shows the percentage of this school's students who were more than 270 days (9 months) behind on their federal student loans within three years of when the first payment was due. This is the most recent CDR reported by the U.S. Department of Education.

Student's Initials:	_ Date:

Initial only after you have had sufficient time to read and understand the information.

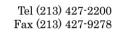
Published: December 1, 2021 www.cbd.edu Page 5 of 9



This fact sheet is filed with the Bureau for Private Postsecondary Education. Regardless of any information you may have relating to completion rates, placement rates, starting salaries, or license exam passage rates, this fact sheet contains the information as calculated pursuant to state law.

Any questions a student may have regarding this fact sheet that have not been satisfactorily answered by the institution may be directed to the Bureau for Private Postsecondary Education at 1747 N. Market Blvd., Suite 225, Sacramento, CA 95834, www.bppe.ca.gov, toll-free telephone number (888) 370-7589 or by fax (916) 263-1897.

Student Name - Print	
Student Signature	Date
School Official	Date





* = This program is new. Therefore, the number of students who graduate, the number of students who are placed, or the starting salary you can earn after finishing the educational program are unknown at this time. Information regarding general salary and placement statistics may be available from government sources or from the institution, but is not equivalent to actual performance data. This program was approved by the Bureau on 03/12/2018. As of 12/01/2021, two full years of data for this program will be available.

Definitions

- "Number of Students Who Began the Program" means the number of students who began a program who were scheduled to complete the program within 100% of the published program length within the reporting calendar year and excludes all students who cancelled during the cancellation period.
- "Students Available for Graduation" is the number of students who began the program minus the number of students who have died, been incarcerated, or been called to active military duty.
- "Number of On-time Graduates" is the number of students who completed the program within 100% of the published program length within the reporting calendar year.
- "On-time Completion Rate" is the number of on-time graduates divided by the number of students available for graduation.
- "150% Graduates" is the number of students who completed the program within 150% of the program length (includes on-time graduates).
- "150% Completion Rate" is the number of students who completed the program in the reported calendar year within 150% of the published program length, including on-time graduates, divided by the number of students available for graduation.
- "Graduates Available for Employment" means the number of graduates minus the number of graduates unavailable for employment.
- "Graduates Unavailable for Employment" means the graduates who, after graduation, die, become incarcerated, are called to active military duty, are international students that leave the United States or do not have a visa allowing employment in the United States, or are continuing their education in an accredited or bureau-approved postsecondary institution.
- "Graduates Employed in the Field" means graduates who beginning within six months after a
 student completes the applicable educational program are gainfully employed, whose employment
 has been reported, and for whom the institution has documented verification of employment. For
 occupations for which the state requires passing an examination, the six months period begins after



the announcement of the examination results for the first examination available after a student completes an applicable educational program.

- "Placement Rate Employed in the Field" is calculated by dividing the number of graduates gainfully employed in the field by the number of graduates available for employment.
- "Number of Graduates Taking Exam" is the number of graduates who took the first available exam in the reported calendar year.
- "First Available Exam Date" is the date for the first available exam after a student completed a program.
- "Passage Rate" is calculated by dividing the number of graduates who passed the exam by the number of graduates who took the reported licensing exam.
- "Number Who Passed First Available Exam" is the number of graduates who took and passed the first available licensing exam after completing the program.
- "Salary" is as reported by graduate or graduate's employer.
- "No Salary Information Reported" is the number of graduates for whom, after making reasonable attempts, the school was not able to obtain salary information.

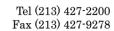


STUDENT'S RIGHT TO CANCEL

You have the right to cancel your program of instruction, without any penalty or obligations, through attendance at the first session or the seventh (7) calendar day after enrollment, whichever is later. After the end of the cancellation period, you also have the right to stop school at any time; and you have the right to receive a pro rata refund if you have completed 60 percent or less of the hours scheduled in the current payment period in your program through the last day of attendance.

Cancellation of this agreement can occur up to:	
,	Date

- 1) Cancellation may occur when the student provides a written notice of cancellation at the following address: CBD College, 3699 Wilshire Blvd., Fourth Floor, Los Angeles, CA 90010. This can be done by mail or by hand delivery.
- 2) The written notice of cancellation, if sent by mail, is effective when deposited in the mail properly addressed with proper postage.
- 3) The written notice of cancellation need not take any particular form and, however expressed, it is effective if it shows that the student no longer wishes to be bound by the Enrollment Agreement.
- 4) If the Enrollment Agreement is cancelled the school will refund the student any money he/she paid, less a registration or administration fee not to exceed \$75.00, and less any deduction for equipment not returned in good condition, within 45 days after the notice of cancellation is received.
- 5) Cancellations due to denial of an applicant: If an applicant is denied enrollment by the institution, or if a prospective international student has his/her visa application denied, a full refund of all tuition and fees paid will be made to the applicant.
- 6) Cancellations due to program cancellation: If the institution cancels a program subsequent to a student's enrollment, the institution will refund all monies paid by the student.
- 7) Cancellation Prior to the Start of Class or No Show: If an applicant accepted by the institution cancels prior to the start of scheduled classes or never attends class (no-show), the institution will refund all monies paid, less a registration or administration fee not to exceed \$75.00.
- 8) Cancellation after the start of class: The policy for students who cancel after the start of the class are stated in the foregoing No. 1 of this section.





SCHOOL PERFORMANCE FACT SHEET CALENDAR YEARS 2019 & 2020

AAS in Occupational Therapy Assistant - 1874 hours, 82 weeks

On-Time Completion Rates (Graduation Rates) Includes data for the two calendar years prior to reporting

Calendar	Number of Students	Students	Number of	On-time	
Year	Who Began the	Available for	On-Time	Completion	
Tear	Program	Graduation	Graduates	Rate	
2020	49	49	4	8%	
2019	45	45	26	58%	

Student's Initials: _____ Date: _____ Initial only after you have had sufficient time to read and understand the information.

Students Completing Within 150% of the Published Program Length

Calendar Year	Number of Students Who Began the Program	Students Available for Graduation	150% Graduates	150% Completion Rate
2020	49	49	49	100%
2019	45	45	45	100%
2018	53	53	51	96%
2017	58	58	51	88%

	Student's Initials:	Date:	
Initial only after you have had suf	ficient time to read and 11	nderstand the	information

Published: December 1, 2021 www.cbd.edu Page 1 of 9



<u>Job Placement Rates</u> *Includes data for the two calendar years prior to reporting*

Calendar Year	Number of Students Who Began Program	Number of Graduate s	Graduates Available for Employment	Graduates Employed in the Field	Placement Rate % Employed in the Field
2020	49	49	49	14	29%
2019	45	45	45	21	47%

You may obtain from the institution a list of the employment positions determined to be in the field for which a student received education and training. You can obtain this information from Career Services Department.

Gainfully Employed Categories

Includes data for the two calendar years prior to reporting

Part-Time vs. Full-Time Employment

Calendar Year	Graduate Employed in the Field 20-29 Hours Per Week	Graduates Employed in the Field at Least 30 Hours Per Week	Total Graduates Employed in the Field
2020	8	6	14
2019	9	12	21

Single Position vs. Concurrent Aggregated Position

Calendar Year	Graduates Employed in the Field in a Single Position	Graduates Employed in the Field in Concurrent Aggregated Positions	Total Graduates Employed in the Field
2020	14	0	14
2019	21	0	21

Published: December 1, 2021 www.cbd.edu Page 2 of 9



Self-Employed / Freelance Positions

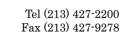
Calendar Year	Graduates Employed who are Self- Employed or Working Freelance	Total Graduates Employed in the Field
2020	0	14
2019	0	21

Institutional Employment

Calendar Year	Graduates Employed in the Field who are Employed by the Institution, an Employer Owned by the Institution, or an Employer who Shares Ownership with the Institution.	Total Graduates Employed in the Field
2020	0	14
2019	0	21

Student's Initials:	Date	2:
Initial only after you have had sufficient time to read	and understa	nd the information.

Published: December 1, 2021 www.cbd.edu Page 3 of 9



Page 4 of 9



<u>License Examination Passage Rates - Not Applicable</u> (includes data for the two calendar years prior to reporting)

It is not currently mandatory in state of California that graduates take any licensing or credentialing examination upon successful program completion.

Calendar Year	Number of Graduates in Calendar Year	Number of Graduates Taking Exam	Number Who Passed First Available	Number Who Failed First Available Exam	Passage Rate
			Exam		
2020	49	39	Exam 38	1	97%

Student's Initials: Date:	Student's Initials:	Date:	
---------------------------	----------------------------	-------	--

Initial only after you have had sufficient time to read and understand the information.

Salary and Wage Information

(includes data for the two calendar years prior to reporting)

Annual salary and wages reported for graduates employed in the field.

Calendar	Graduates	Graduates	\$20,000	\$25,001	\$30,001	\$35,001	\$40,001	\$45,001
Year	Available for	Employed	-	-	-	-	-	-
1 ear	Employment	in Field	\$25,000	\$30,000	\$35,000	\$40,000	\$45,000	\$50,000
2020	49	14	1	2	0	1	1	0
2019	45	21	1	0	0	2	1	0

Calendar Voor	-	\$55,001 - \$60,000	-	-	-	-	-	S100 000	No Salary Information Reported
2020	0	1	0	1	0	0	0	0	7
2019	0	1	4	2	1	0	0	0	9

A list of sources used to substantiate salary disclosures is available from the school. You can obtain this information from the Career Services Department.

www.cbd.edu

BS in Health Science | AS in Health Information Technology

Published: December 1, 2021

Initial only after you have had sufficient time to read and understand the information.



Cost of Educational Program

Total charges for the program for students completing on-time in 2020: \$49,994.00. Total charges may be higher for students that do not complete on-time.	
Total charges for the program for students completing on-time in 2019: \$49,994.00. Total charges may be higher for students that do not complete on-time	
Student's Initials: Date: Initial only after you have had sufficient time to read and understand the inform	ation

Federal Student Loan Debt

Calendar	Most recent	The percentage	The percentage	The average
Year	three year	of enrolled	of graduates in	amount of
	cohort default	students in	2019/20 who	federal student
	rate, as reported	2019/20	took out	loan debt of
	by the United	receiving	federal student	2019/20
	State	federal student	loans to pay for	graduates who
	Department of	loans, in the	this program.	took out federal
	Education. ¹	program.		student loans at
				this institution.
2020	4.5	85%	94%	\$36,791.00
2019	1.3	94%	92%	\$19,528.00

¹The percentage of students who defaulted on their federal student loans is called the Cohort Default Rate (CDR). It shows the percentage of this school's students who were more than 270 days (9 months) behind on their federal student loans within three years of when the first payment was due. This is the most recent CDR reported by the U.S. Department of Education.

Studen	's Initials:	Date: _	
Initial only after you have had sufficient ti	me to read and ur	derstand	the information

Published: December 1, 2021 www.cbd.edu Page 5 of 9



This fact sheet is filed with the Bureau for Private Postsecondary Education. Regardless of any information you may have relating to completion rates, placement rates, starting salaries, or license exam passage rates, this fact sheet contains the information as calculated pursuant to state law.

Any questions a student may have regarding this fact sheet that have not been satisfactorily answered by the institution may be directed to the Bureau for Private Postsecondary Education at 1747 N. Market Blvd., Suite 225, Sacramento, CA 95834, www.bppe.ca.gov, toll-free telephone number (888) 370-7589 or by fax (916) 263-1897.

Student Name - Print	
Student Signature	 Date
School Official	 Date





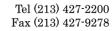
* = This program is new. Therefore, the number of students who graduate, the number of students who are placed, or the starting salary you can earn after finishing the educational program are unknown at this time. Information regarding general salary and placement statistics may be available from government sources or from the institution, but is not equivalent to actual performance data.

Definitions

- "Number of Students Who Began the Program" means the number of students who began a
 program who were scheduled to complete the program within 100% of the published program
 length within the reporting calendar year and excludes all students who cancelled during the
 cancellation period.
- "Students Available for Graduation" is the number of students who began the program minus the number of students who have died, been incarcerated, or been called to active military duty.
- "Number of On-time Graduates" is the number of students who completed the program within 100% of the published program length within the reporting calendar year.
- "On-time Completion Rate" is the number of on-time graduates divided by the number of students available for graduation.
- "150% Graduates" is the number of students who completed the program within 150% of the program length (includes on-time graduates).
- "150% Completion Rate" is the number of students who completed the program in the reported calendar year within 150% of the published program length, including on-time graduates, divided by the number of students available for graduation.
- "Graduates Available for Employment" means the number of graduates minus the number of graduates unavailable for employment.
- "Graduates Unavailable for Employment" means the graduates who, after graduation, die, become incarcerated, are called to active military duty, are international students that leave the United States or do not have a visa allowing employment in the United States, or are continuing their education in an accredited or bureau-approved postsecondary institution.
- "Graduates Employed in the Field" means graduates who beginning within six months after a student completes the applicable educational program are gainfully employed, whose employment has been reported, and for whom the institution has documented verification of employment. For occupations for which the state requires passing an examination, the six months period begins after the announcement of the examination results for the first examination available after a student completes an applicable educational program.
- "Placement Rate Employed in the Field" is calculated by dividing the number of graduates gainfully employed in the field by the number of graduates available for employment.



- "Number of Graduates Taking Exam" is the number of graduates who took the first available exam in the reported calendar year.
- "First Available Exam Date" is the date for the first available exam after a student completed a program.
- "Passage Rate" is calculated by dividing the number of graduates who passed the exam by the number of graduates who took the reported licensing exam.
- "Number Who Passed First Available Exam" is the number of graduates who took and passed the first available licensing exam after completing the program.
- "Salary" is as reported by graduate or graduate's employer.
- "No Salary Information Reported" is the number of graduates for whom, after making reasonable attempts, the school was not able to obtain salary information.





STUDENT'S RIGHT TO CANCEL

You have the right to cancel your program of instruction, without any penalty or obligations, through attendance at the first session or the seventh (7) calendar day after enrollment, whichever is later. After the end of the cancellation period, you also have the right to stop school at any time; and you have the right to receive a pro rata refund if you have completed 60 percent or less of the hours scheduled in the current payment period in your program through the last day of attendance.

Cancellation of this agreement can occur up to:		
, ,	Date	

- 1) Cancellation may occur when the student provides a written notice of cancellation at the following address: CBD College, 3699 Wilshire Blvd., Fourth Floor, Los Angeles, CA 90010. This can be done by mail or by hand delivery.
- 2) The written notice of cancellation, if sent by mail, is effective when deposited in the mail properly addressed with proper postage.
- 3) The written notice of cancellation need not take any particular form and, however expressed, it is effective if it shows that the student no longer wishes to be bound by the Enrollment Agreement.
- 4) If the Enrollment Agreement is cancelled the school will refund the student any money he/she paid, less a registration or administration fee not to exceed \$75.00, and less any deduction for equipment not returned in good condition, within 45 days after the notice of cancellation is received.
- 5) Cancellations due to denial of an applicant: If an applicant is denied enrollment by the institution, or if a prospective international student has his/her visa application denied, a full refund of all tuition and fees paid will be made to the applicant.
- 6) Cancellations due to program cancellation: If the institution cancels a program subsequent to a student's enrollment, the institution will refund all monies paid by the student.
- 7) Cancellation Prior to the Start of Class or No Show: If an applicant accepted by the institution cancels prior to the start of scheduled classes or never attends class (no-show), the institution will refund all monies paid, less a registration or administration fee not to exceed \$75.00.
- 8) Cancellation after the start of class: The policy for students who cancel after the start of the class are stated in the foregoing No. 1 of this section.



SCHOOL PERFORMANCE FACT SHEET CALENDAR YEARS 2019 & 2020

AAS in Physical Therapist Assistant - 1820 hours, 81 weeks

On-Time Completion Rates (Graduation Rates) Includes data for the two calendar years prior to reporting

Calendar	Number of Students Students		Number of	On-time	
Year	Who Began the	Available for	On-Time	Completion	
rear	Program	Graduation	Graduates	Rate	
2020	48	48	7	15%	
2019	23	23	17	74%	

Student's Initials: _____ Date: _____ Initial only after you have had sufficient time to read and understand the information.

Students Completing Within 150% of the Published Program Length

Calendar Year	Number of Students Who Began the Program	Students Available for Graduation	150% Graduates	150% Completion Rate
2020	48	48	47	98%
2019	23	23	19	83%
2018	47	47	45	96%
2017	58	58	39	67%

Student's Initials:	Date:
Initial only after you have had sufficient time to read and unde	rstand the information.

Published: December 1, 2021 www.cbd.edu Page 1 of 9



Job Placement Rates

Includes data for the two calendar years prior to reporting

Calendar Year	Number of Students Who Began Program	Number of Graduates	Graduates Available for Employment	Graduates Employed in the Field	Placement Rate % Employed in the Field
2020	48	47	47	22	47%
2019	23	19	19	9	47%

You may obtain from the institution a list of the employment positions determined to be in the field for which a student received education and training. You can obtain this information from Career Services Department.

Gainfully Employed Categories

Includes data for the two calendar years prior to reporting

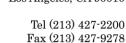
Part-Time vs. Full-Time Employment

Calendar Year	Graduate Employed in the Field 20-29 Hours Per Week	Graduates Employed in the Field at Least 30 Hours Per Week	Total Graduates Employed in the Field	
2020	7	15	22	
2019	3	6	9	

Single Position vs. Concurrent Aggregated Position

Calendar Year		Graduates Employed in the Field in Concurrent Aggregated Positions	0401 / 40 / 41 0400
2020	22	0	22
2019	9	0	9

Published: December 1, 2021 www.cbd.edu Page 2 of 9






Self-Employed / Freelance Positions

Calendar Year	Graduates Employed who are Self- Employed or Working Freelance	Total Graduates Employed in the Field
2020	0	22
2019	0	9

Institutional Employment

Calendar Year	Graduates Employed in the Field who are Employed by the Institution, an Employer Owned by the Institution, or an Employer who Shares Ownership with the Institution.	Total Graduates Employed in the Field
2020	0	22
2019	0	9

	Student's Initials:	Date:
Initial only after you	a have had sufficient time to read and	understand the information.





<u>License Examination Passage Rates - Not Applicable</u>

(includes data for the two calendar years prior to reporting)

It is not currently mandatory in state of California that graduates take any licensing or credentialing examination upon successful program completion.

Calendar Year	Number of Graduates in Calendar Year	Number of Graduates Taking Exam	Number Who Passed First Available Exam	Number Who Failed First Available Exam	Passage Rate
2020	47	45	42	3	93%
2019	19	19	17	2	89%

Student's Initials: Date:

Initial only after you have had sufficient time to read and understand the information.

Salary and Wage Information

(includes data for the two calendar years prior to reporting)

Annual salary and wages reported for graduates employed in the field.

(Calendar	Graduates	Graduates	\$20,001	\$30,001	\$35,001	\$40,001	\$45,001
	Year	Available for	Employed	-	-	-	-	-
	rear	Employment	in Field	\$25,000	\$35,000	\$40,000	\$45,000	\$50,000
	2020	47	22	1	0	0	1	1
	2019	19	9	0	0	1	0	0

Calenda	\$50,001	\$55,001	\$60,001	\$65,001	\$70,001	\$75,001	No Salary
	-	-	-	-	-	-	Information
r Year	\$55,000	\$60,000	\$65,000	\$70,000	\$75,000	\$80,000	Reported
2020	2	1	2	1	1	0	12
2019	0	0	2	0	1	0	5

A list of sources used to substantiate salary disclosures is available from the school. You can obtain this information from the Career Services Department.

Student's Initials:	Date:

Initial only after you have had sufficient time to read and understand the information.

Published: December 1, 2021 www.cbd.edu Page 4 of 9



Cost of Educational Program

Initial only after you have had su	fficient time to read and	d understand the inforr	nation
	Student's Initials:	Date:	
Total charges for the program for students com Total charges may be higher for students that d	1 0	\$49,995.00.	
Total charges may be higher for students that d	1 0		
Total charges for the program for students com	pleting on-time in 2020:	\$49,995.00.	

Federal Student Loan Debt

Calendar	Most recent	The percentage	The percentage	The average
Year	three year	of enrolled	of graduates in	amount of
	cohort default	students in	2019/20 who took	federal student
	rate, as reported	2019/20	out federal	loan debt of
	by the United	receiving	student loans to	2019/20
	State	federal student	pay for this	graduates who
	Department of	loans, in the	program.	took out federal
	Education. ¹	program.		student loans at
				this institution.
2020	4.5	83%	95%	\$37,763.00
2019	1.3	85%	82%	\$19,336.00

¹The percentage of students who defaulted on their federal student loans is called the Cohort Default Rate (CDR). It shows the percentage of this school's students who were more than 270 days (9 months) behind on their federal student loans within three years of when the first payment was due. This is the most recent CDR reported by the U.S. Department of Education.

	Student's Initials:	Date:	
Initial only after you have had suf	ficient time to read and	understand the inform	mation.

Published: December 1, 2021 www.cbd.edu Page 5 of 9



This fact sheet is filed with the Bureau for Private Postsecondary Education. Regardless of any information you may have relating to completion rates, placement rates, starting salaries, or license exam passage rates, this fact sheet contains the information as calculated pursuant to state law.

Any questions a student may have regarding this fact sheet that have not been satisfactorily answered by the institution may be directed to the Bureau for Private Postsecondary Education at 1747 N. Market Blvd., Suite 225, Sacramento, CA 95834, www.bppe.ca.gov, toll-free telephone number (888) 370-7589 or by fax (916) 263-1897.

Student Name - Print	
Student Signature	Date
School Official	 Date

Definitions

- "Number of Students Who Began the Program" means the number of students who began a program who were scheduled to complete the program within 100% of the published program length within the reporting calendar year and excludes all students who cancelled during the cancellation period.
- "Students Available for Graduation" is the number of students who began the program minus the number of students who have died, been incarcerated, or been called to active military duty.
- "Number of On-time Graduates" is the number of students who completed the program within 100% of the published program length within the reporting calendar year.
- "On-time Completion Rate" is the number of on-time graduates divided by the number of students available for graduation.
- "150% Graduates" is the number of students who completed the program within 150% of the program length (includes on-time graduates).
- "150% Completion Rate" is the number of students who completed the program in the reported calendar year within 150% of the published program length, including on-time graduates, divided by the number of students available for graduation.
- "Graduates Available for Employment" means the number of graduates minus the number of graduates unavailable for employment.
- "Graduates Unavailable for Employment" means the graduates who, after graduation, die, become incarcerated, are called to active military duty, are international students that leave the United States or do not have a visa allowing employment in the United States, or are continuing their education in an accredited or bureau-approved postsecondary institution.
- "Graduates Employed in the Field" means graduates who beginning within six months after a student completes the applicable educational program are gainfully employed, whose employment has been reported, and for whom the institution has documented verification of employment. For occupations for which the state requires passing an examination, the six months period begins after the announcement of the examination results for the first examination available after a student completes an applicable educational program.
- "Placement Rate Employed in the Field" is calculated by dividing the number of graduates gainfully employed in the field by the number of graduates available for employment.
- "Number of Graduates Taking Exam" is the number of graduates who took the first available exam in the reported calendar year.
- "First Available Exam Date" is the date for the first available exam after a student completed a program.



- "Passage Rate" is calculated by dividing the number of graduates who passed the exam by the number of graduates who took the reported licensing exam.
- "Number Who Passed First Available Exam" is the number of graduates who took and passed the first available licensing exam after completing the program.
- "Salary" is as reported by graduate or graduate's employer.
- "No Salary Information Reported" is the number of graduates for whom, after making reasonable attempts, the school was not able to obtain salary information.

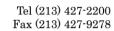


STUDENT'S RIGHT TO CANCEL

You have the right to cancel your program of instruction, without any penalty or obligations, through attendance at the first session or the seventh (7) calendar day after enrollment, whichever is later. After the end of the cancellation period, you also have the right to stop school at any time; and you have the right to receive a pro rata refund if you have completed 60 percent or less of the hours scheduled in the current payment period in your program through the last day of attendance.

Cancellation of this agreement can occur up to: _	
, and the second	Date

- 1) Cancellation may occur when the student provides a written notice of cancellation at the following address: CBD College, 3699 Wilshire Blvd., Fourth Floor, Los Angeles, CA 90010. This can be done by mail or by hand delivery.
- 2) The written notice of cancellation, if sent by mail, is effective when deposited in the mail properly addressed with proper postage.
- 3) The written notice of cancellation need not take any particular form and, however expressed, it is effective if it shows that the student no longer wishes to be bound by the Enrollment Agreement.
- 4) If the Enrollment Agreement is cancelled the school will refund the student any money he/she paid, less a registration or administration fee not to exceed \$75.00, and less any deduction for equipment not returned in good condition, within 45 days after the notice of cancellation is received.
- 5) Cancellations due to denial of an applicant: If an applicant is denied enrollment by the institution, or if a prospective international student has his/her visa application denied, a full refund of all tuition and fees paid will be made to the applicant.
- 6) Cancellations due to program cancellation: If the institution cancels a program subsequent to a student's enrollment, the institution will refund all monies paid by the student.
- 7) Cancellation Prior to the Start of Class or No Show: If an applicant accepted by the institution cancels prior to the start of scheduled classes or never attends class (no-show), the institution will refund all monies paid, less a registration or administration fee not to exceed \$75.00.
- 8) Cancellation after the start of class: The policy for students who cancel after the start of the class are stated in the foregoing No. 1 of this section.





SCHOOL PERFORMANCE FACT SHEET CALENDAR YEARS 2019 & 2020

B.S. in Health Science - 90 Quarter Credits, 77 weeks

On-Time Completion Rates (Graduation Rates) Includes data for the two calendar years prior to reporting

Calendar Year	Number of Students	Students	Number of	On-time
	Who Began the Program	Available for Graduation	On-Time Graduates	Completion Rate
2020	*	*	*	*
2019	*	*	*	*

		Student's Initials:	Date:	
Initial only a	after you have ha	d sufficient time to read and	understand the	e information.

Students Completing Within 150% of the Published Program Length

Calendar Year	Number of Students Who Began the Program	Students Available for Graduation	150% Graduates	150% Completion Rate
2020	*	*	*	*
2019	*	*	*	*
2018	*	*	*	*
2017	*	*	*	*

Student's Initials: Date:	
Initial only after you have had sufficient time to read and understand th	e information

Published: December 1, 2021 www.cbd.edu Page 1 of 9



Job Placement Rates

Includes data for the two calendar years prior to reporting

Calendar Year	Number of Students Who Began Program	Number of Graduates	Graduates Available for Employment	Graduates Employed in the Field	Placement Rate % Employed in the Field
2020	*	*	*	*	*
2019	*	*	*	*	*

You may obtain from the institution a list of the employment positions determined to be in the field for which a student received education and training. You can obtain this information from Career Services Department.

Gainfully Employed Categories

Includes data for the two calendar years prior to reporting

Part-Time vs. Full-Time Employment

Calendar Year	Graduate Employed in the Field 20-29 Hours Per Week	Graduates Employed in the Field at Least 30 Hours Per Week	Total Graduates Employed in the Field
2020	*	*	*
2019	*	*	*

Single Position vs. Concurrent Aggregated Position

Calendar Year		Graduates Employed in the Field in Concurrent Aggregated Positions	
2020	*	*	*
2019	*	*	*

Published: December 1, 2021 www.cbd.edu Page 2 of 9



Self-Employed/Freelance Positions

Calendar Year	Graduates Employed who are Self-	Total Graduates		
	Employed or Working Freelance	Employed in the Field		
2020	*	*		
2019	*	*		

Institutional Employment

Calendar Year	Graduates Employed in the Field who are Employed by the Institution, an Employer Owned by the Institution, or an Employer who Shares Ownership with the Institution.	Total Graduates Employed in the Field
2020	*	*
2019	*	*

	Student's Initials:	Date:
Initial only after you have had suff	icient time to read and un	derstand the information.



<u>License Examination Passage Rates - Not Applicable</u> (includes data for the two calendar years prior to reporting)

It is not currently mandatory in state of California that graduates take any licensing or credentialing examination upon successful program completion.

Calendar Year	Number of Graduates in Calendar Year	Number of Graduates Taking Exam	Number Who Passed First Available Exam	Number Who Failed First Available Exam	Passage Rate
2020	*	*	*	*	*
2019	*	*	*	*	*

	Student's Initials:	Date:	
Initial only after you have had suf	fficient time to read and	l understand the inform	ation

Salary and Wage Information (includes data for the two calendar years prior to reporting)

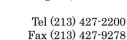
Annual salary and wages reported for graduates employed in the field.

Calendar	Graduates	Graduates	\$15,001	\$20,001	\$25,001	\$30,001	\$35,001	No Salary
	Available for	Employed	-	-	-	-	-	Information
Year	Employment	in Field	\$20,000	\$25,000	\$30,000	\$35,000	\$40,000	Reported
2020	*	*	*	*	*	*	*	*
2019	*	*	*	*	*	*	*	*

A list of sources used to substantiate salary disclosures is available from the school. You can obtain this information from the Career Services Department.

	Student's Initials:	Date:
Initial only after you	ı have had sufficient time to read an	d understand the information.

Published: December 1, 2021 www.cbd.edu Page 4 of 9





Cost of Educational Program

Total charges for the program for students completing on-time in 2020: *. Total charges may be higher for students that do not complete on-time.	
Total charges for the program for students completing on-time in 2019: *. Total charges may be higher for students that do not complete on-time	
Student's Initials: Date: Initial only after you have had sufficient time to read and understand the information	on.

Federal Student Loan Debt

Calendar	Most recent	The percentage	The percentage	The average
Year	three year	of enrolled	of graduates in	amount of
	cohort default	students in	2019/20 who took	federal student
	rate, as reported	2019/20	out federal	loan debt of
	by the United	receiving	student loans to	2019/20
	State	federal student	pay for this	graduates who
	Department of	loans, in the	program.	took out federal
	Education. ¹	program.		student loans at
				this institution.
2020	4.5	*	*	*
2019	1.3	*	*	*

¹The percentage of students who defaulted on their federal student loans is called the Cohort Default Rate (CDR). It shows the percentage of this school's students who were more than 270 days (9 months) behind on their federal student loans within three years of when the first payment was due. This is the most recent CDR reported by the U.S. Department of Education.

				Stude	nt's Ini	tials: _		D	ate: _			
Initial only	y after y	ou have	had su	ufficient	time to	read a	ınd uı	nder	stand	the in	nforma	ation.

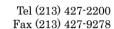
Published: December 1, 2021 www.cbd.edu Page 5 of 9



This fact sheet is filed with the Bureau for Private Postsecondary Education. Regardless of any information you may have relating to completion rates, placement rates, starting salaries, or license exam passage rates, this fact sheet contains the information as calculated pursuant to state law.

Any questions a student may have regarding this fact sheet that have not been satisfactorily answered by the institution may be directed to the Bureau for Private Postsecondary Education at 1747 N. Market Blvd., Suite 225, Sacramento, CA 95834, www.bppe.ca.gov, toll-free telephone number (888) 370-7589 or by fax (916) 263-1897.

Student Name - Print	
Student Signature	Date
School Official	Date





* = This program is new. Therefore, the number of students who graduate, the number of students who are placed, or the starting salary you can earn after finishing the educational program are unknown at this time. Information regarding general salary and placement statistics may be available from government sources or from the institution, but is not equivalent to actual performance data. This program began on 7/6/2020. As of 7/6/2023, two full years of data for this program will be available.

Definitions

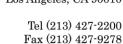
- "Number of Students Who Began the Program" means the number of students who began a program who were scheduled to complete the program within 100% of the published program length within the reporting calendar year and excludes all students who cancelled during the cancellation period.
- "Students Available for Graduation" is the number of students who began the program minus the number of students who have died, been incarcerated, or been called to active military duty.
- "Number of On-time Graduates" is the number of students who completed the program within 100% of the published program length within the reporting calendar year.
- "On-time Completion Rate" is the number of on-time graduates divided by the number of students available for graduation.
- "150% Graduates" is the number of students who completed the program within 150% of the program length (includes on-time graduates).
- "150% Completion Rate" is the number of students who completed the program in the reported calendar year within 150% of the published program length, including on-time graduates, divided by the number of students available for graduation.
- "Graduates Available for Employment" means the number of graduates minus the number of graduates unavailable for employment.
- "Graduates Unavailable for Employment" means the graduates who, after graduation, die, become
 incarcerated, are called to active military duty, are international students that leave the United
 States or do not have a visa allowing employment in the United States, or are continuing their
 education in an accredited or bureau-approved postsecondary institution.
- "Graduates Employed in the Field" means graduates who beginning within six months after a student completes the applicable educational program are gainfully employed, whose employment has been reported, and for whom the institution has documented verification of employment. For occupations for which the state requires passing an examination, the six months period begins after

Published: December 1, 2021 www.cbd.edu Page 7 of 9



the announcement of the examination results for the first examination available after a student completes an applicable educational program.

- "Placement Rate Employed in the Field" is calculated by dividing the number of graduates gainfully employed in the field by the number of graduates available for employment.
- "Number of Graduates Taking Exam" is the number of graduates who took the first available exam in the reported calendar year.
- "First Available Exam Date" is the date for the first available exam after a student completed a program.
- "Passage Rate" is calculated by dividing the number of graduates who passed the exam by the number of graduates who took the reported licensing exam.
- "Number Who Passed First Available Exam" is the number of graduates who took and passed the first available licensing exam after completing the program.
- "Salary" is as reported by graduate or graduate's employer.
- "No Salary Information Reported" is the number of graduates for whom, after making reasonable attempts, the school was not able to obtain salary information.





STUDENT'S RIGHT TO CANCEL

You have the right to cancel your program of instruction, without any penalty or obligations, through attendance at the first session or the seventh (7) calendar day after enrollment, whichever is later. After the end of the cancellation period, you also have the right to stop school at any time; and you have the right to receive a pro rata refund if you have completed 60 percent or less of the hours scheduled in the current payment period in your program through the last day of attendance.

Cancellation of this agreement can occur up to	
, c	Date

- 1) Cancellation may occur when the student provides a written notice of cancellation at the following address: CBD College, 3699 Wilshire Blvd., Fourth Floor, Los Angeles, CA 90010. This can be done by mail or by hand delivery.
- 2) The written notice of cancellation, if sent by mail, is effective when deposited in the mail properly addressed with proper postage.
- 3) The written notice of cancellation need not take any particular form and, however expressed, it is effective if it shows that the student no longer wishes to be bound by the Enrollment Agreement.
- 4) If the Enrollment Agreement is cancelled the school will refund the student any money he/she paid, less a registration or administration fee not to exceed \$75.00, and less any deduction for equipment not returned in good condition, within 45 days after the notice of cancellation is received.
- 5) Cancellations due to denial of an applicant: If an applicant is denied enrollment by the institution, or if a prospective international student has his/her visa application denied, a full refund of all tuition and fees paid will be made to the applicant.
- 6) Cancellations due to program cancellation: If the institution cancels a program subsequent to a student's enrollment, the institution will refund all monies paid by the student.
- 7) Cancellation Prior to the Start of Class or No Show: If an applicant accepted by the institution cancels prior to the start of scheduled classes or never attends class (no-show), the institution will refund all monies paid, less a registration or administration fee not to exceed \$75.00.
- 8) Cancellation after the start of class: The policy for students who cancel after the start of the class are stated in the foregoing No. 1 of this section.