

Website: www.carrington.edu

SCHOOL PERFORMANCE FACT SHEET

CALENDAR YEARS 2021 & 2022

Veterinary Technology, Associate of Science - (80 Weeks)

On-time Completion Rates (Graduation Rates)

Calendar Year	Number of Students Who Began the Program	Students Available for Graduation	Number of On- Time Graduates	On-Time Completion Rate
2021	48	48	16	33%
2022	67	67	18	27%

Student's Initials:	Date:			
Initial only after yo	ou have had sufficien	t time to read and	d understand	the information.

Students Completing Within 150% of Published Program Length

Calendar Year	Number of Students Who Began the Program	Students Available for Graduation	150% Graduates	150% Completion Rate
2019	79	79	32	41%
2020	42	42	18	43%
2021	48	48	20	42%
2022	67	67	21	31%

Student's Initials	s: Date:			
Initial only after	you have had sufficient	time to read and ur	nderstand the info	rmation.



Job Placement Rates

Calendar Year	Number of Students Who Began the Program	Number of Graduates	Graduates Available for Employment	Graduates Employed in the Field	Placement Rate % Employed in the Field
2021	48	19	19	15	79%
2022	67	23	23	22	96%

You may obtain from the institution a list of the employment positions determined to be in the field for which a student received education and training. Please refer to college catalog or program brochure. The number of 2022 Graduate(s) Employed in Field in includes 8 Graduate(s) that began their employment with that employer more than six months prior to their graduation date. The number of 2021 Graduate(s) Employed in Field in includes 8 Graduate(s) that began their employment with that employer more than six months prior to their graduation date. In each case the graduate attested a material benefit as a result of the completion of the program.

Gainfully Employed Categories

Part-time vs. Full-Time Employment

Calendar Year	Graduate Employed in the Field 20-29 Hours Per Week	Graduates Employed in the Field at Least 30 Hours Per Week	Total Graduates Employed in the Field
2021	6	9	15
2022	0	22	22

Single Position vs. Concurrent Aggregated Position

Calendar Year	Graduate Employed in the Field in a Single Position	Graduates Employed in the Field in Concurrent Aggregated Positions	Total Graduates Employed in the Field
2021	15	0	15
2022	21	1	22



Self-Employed/Freelance Positions

Calendar Year	Graduates Employed who are Self-Employed or Working Freelance	Total Graduates Employed in the Field
2021	0	15
2022	0	22

Institutional Employment

Calendar Year	Graduates Employed in the Field who are Employed by the Institution, an Employer Owned by the Institution, or an Employer who Shares Ownership with the Institution	Total Graduates Employed in the Field
2021	0	15
2022	0	22

Student's Initials	: Date:			
Initial only after y	ou have had sufficien	t time to read an	d understand	the information.

License Examination Passage Rates

Calendar Year	Number of Graduates Taking Exam	Number Who Passed First Available Exam	Number who Failed First Available Exam	Passage Rate
2021	N/A	N/A	N/A	N/A
2022	N/A	N/A	N/A	N/A

Licensure examination passage data is not available from the state agency administering the examination. We are unable to collect data from 23 graduates.

Student's	Initials	: Date:	
Initial only	after y	ou have had suf	ficient time to read and understand the information.



Salary and Wage Information

Annual Salary and Wages Reported for graduates employed in the field

Calendar Year	2021	2022
Graduates Available for Employment	19	23
Graduates Employed in Field	15	22
\$10,001 - \$15,000	2	0
\$15,001 - \$20,000	2	0
\$20,001 - \$25,000	0	0
\$25,001 - \$30,000	5	2
\$30,001 - \$35,000	2	6
\$35,001 - \$40,000	0	2
\$40,001 - \$45,000	0	1
\$45,001 - \$50,000	0	0
\$50,001 - \$55,000	0	1
\$55,001 - \$60,000	0	0
\$60,001 - \$65,000	0	0
\$65,001 - \$70,000	0	0
\$70,001 - \$75,000	0	0
\$75,001 or More	0	0
Salary Not Reported	4	10

A list of sources used to substantiate salary disclosures is available from the school. To obtain this list, please ask an institutional representative.

Student's Initials:	Date:	
Initial only after you	have had sufficient f	time to read and understand the information.



Website: www.carrington.edu

Cost of Educational Program

Student's Initials: Initial only after you have	_ Date:had sufficient time to read and understand the information.
Total charges may be highe	r for students that do not complete on time.
Total Charges for the progra	am for students completing on time in 2022: \$39,950
Total charges may be highe	r for students that do not complete on time.
Total Charges for the progra	am for students completing on time in 2021: \$36,919



Website: www.carrington.edu

Federal Student Loan Debt

<u>rederal Student Loan Debt</u>						
Calendar Year	Most recent three year cohort default rate, as reported by the United States Department of Education. 1	The percentage of enrolled students in 2022 and 2021 receiving federal student loans to pay for this program.		The average amount of federal student loan debt of 2022 and 2021 graduates who took out federal student loans at this institution.		
2021	3.3%	48%	79%	\$14,680		
2022	0%	52%	87%	\$14,504		
The percentage of students who defaulted on their federal student loans is called the Cohort Default Rate (CDR). It shows the percentage of this school's students who were more than 270 days (9 months) behind on their federal student loans within three years of when the first payment was due. This is the most recent CDR reported by the U.S. Department of Education.						
Student's	Student's Initials: Date:					

Student's Initials: _____ Date: _____ Initial only after you have had sufficient time to read and understand the information.

This fact sheet is filed with the Bureau for Private Postsecondary Education. Regardless of any information you may have relating to completion rates, placement rates, starting salaries, or license exam passage rates, this fact sheet contains the information as calculated pursuant to state law.

Any questions a student may have regarding this fact sheet that have not been satisfactorily answered by the institution may be directed to the Bureau for Private Postsecondary Education at 1747 N. Market Blvd, Suite 225, Sacramento, CA 95834, www.bppe.ca.gov, toll-free telephone number (888) 370-7589 or by fax (916) 263-1897.

My signature below certifies that I have read and understand this School Performance Fact Sheet. The School Performance Fact Sheet was reviewed and discussed with a school official prior to signing an enrollment agreement.

Student Name - Print		
Student Signature	Date	
School Official	Date	



Definitions

- "Number of Students Who Began the Program" means the number of students who began a program who were scheduled to complete the program within 100% of the published program length within the reporting calendar year and excludes all students who cancelled during the cancellation period.
- "Students Available for Graduation" is the number of students who began the program minus the number of students who have died, been incarcerated, or been called to active military duty.
- "Number of On-time Graduates" is the number of students who completed the program within 100% of the published program length within the reporting calendar year.
- "On-time Completion Rate" is the number of on-time graduates divided by the number of students available for graduation.
- "150% Graduates" is the number of students who completed the program within 150% of the program length (includes on-time graduates).
- "150% Completion Rate" is the number of students who completed the program in the reported calendar year within 150% of the published program length, including on-time graduates, divided by the number of students available for graduation.
- "Graduates Available for Employment" means the number of graduates minus the number of graduates unavailable for employment.
- "Graduates Unavailable for Employment" means the graduates who, after graduation, die, become incarcerated, are called to active military duty, are international students that leave the United States or do not have a visa allowing employment in the United States, or are continuing their education in an accredited or bureau-approved postsecondary institution.
- "Graduates Employed in the Field" means graduates who beginning within six months after a student completes the applicable educational program are gainfully employed, whose employment has been reported, and for whom the institution has documented verification of employment. For occupations for which the state requires passing an examination, the six months period begins after the announcement of the examination results for the first examination available after a student completes an applicable educational program.
- "Placement Rate Employed in the Field" is calculated by dividing the number of graduates gainfully employed in the field by the number of graduates available for employment.
- "Number of Graduates Taking Exam" is the number of graduates who took the first available exam
 in the reported calendar year.
- "First Available Exam Date" is the date for the first available exam after a student completed a program.
- "Passage Rate" is calculated by dividing the number of graduates who passed the exam by the number of graduates who took the reported licensing exam.
- "Number Who Passed First Available Exam" is the number of graduates who took and passed the first available licensing exam after completing the program.
- "Salary" is as reported by graduate or graduate's employer.

Effective: 11/30/2023



Website: www.carrington.edu

 "No Salary Information Reported" is the number of graduates for whom, after making reasonable attempts, the school was not able to obtain salary information.



STUDENT'S RIGHT TO CANCEL

Students have the right to cancel the enrollment agreement and obtain a refund of charges paid through attendance at the first class session, or the seventh day after enrollment, whichever is later. If the student has received federal student financial aid funds, the student is entitled to a refund of monies not paid from federal student financial aid program funds.

Cancellation requests must be addressed to the Registrar and presented to Enrollment Services. The notice need not take a particular form but must be signed and dated, show that the applicant no longer wishes to enroll and include the student's contact information (name, address, phone number, email address). Cancellation requests may be hand delivered or submitted by U.S. Mail, email, or fax. If submitted by U.S. Mail, the cancellation is effective on the date postmarked.

Student Name - Print		
Student Signature	 Date	
School Official	 	



SCHOOL PERFORMANCE FACT SHEET

CALENDAR YEARS 2021 & 2022

Criminal Justice: Corrections, Associate of Science - (66 Weeks)

On-time Completion Rates (Graduation Rates)

Calendar Year	Number of Students Who Began the Program	Students Available for Graduation	Number of On- Time Graduates	On-Time Completion Rate
2021	22	22	7	32%
2022	7	7	2	29%

Student's Initials:	_ Date:
Initial only after you have h	and sufficient time to read and understand the information.

Students Completing Within 150% of Published Program Length

Calendar Year	Number of Students Who Began the Program	Students Available for Graduation	150% Graduates	150% Completion Rate
2019	0	N/A	N/A	N/A
2020	1	1	0	0%
2021	22	22	11	50%
2022	7	7	3	43%

Student's	Initials	s: D)ate:		_		
Initial only	after y	you have had	d sufficient	time to read	and unde	rstand the	e information.



Job Placement Rates

Calendar Year	Number of Students Who Began the Program	Number of Graduates	Graduates Available for Employment	Graduates Employed in the Field	Placement Rate % Employed in the Field
2021	22	12	11	5	45%
2022	7	3	3	1	33%

You may obtain from the institution a list of the employment positions determined to be in the field for which a student received education and training. Please refer to college catalog or program brochure. The number of 2021 Graduate(s) Employed in Field in includes 2 Graduate(s) that began their employment with that employer more than six months prior to their graduation date. In each case the graduate attested a material benefit as a result of the completion of the program.

Gainfully Employed Categories

Part-time vs. Full-Time Employment

Calendar Year	Graduate Employed in the Field 20-29 Hours Per Week	Graduates Employed in the Field at Least 30 Hours Per Week	Total Graduates Employed in the Field
2021	0	5	5
2022	0	1	1

Single Position vs. Concurrent Aggregated Position

Calendar Year	Graduate Employed in the Field in a Single Position	Graduates Employed in the Field in Concurrent Aggregated Positions	Total Graduates Employed in the Field
2021	5	0	5
2022	1	0	1



Self-Employed/Freelance Positions

Calendar Year	Graduates Employed who are Self-Employed or Working Freelance	Total Graduates Employed in the Field
2021	0	5
2022	0	1

Institutional Employment

Calendar Year	Graduates Employed in the Field who are Employed by the Institution, an Employer Owned by the Institution, or an Employer who Shares Ownership with the Institution	Total Graduates Employed in the Field
2021	0	5
2022	0	1

Student's Initials	: Date:			
Initial only after y	ou have had sufficien	t time to read an	d understand	the information.

License Examination Passage Rates

Calendar Year	Number of Graduates Taking Exam	Number Who Passed First Available Exam	Number who Failed First Available Exam	Passage Rate
2021	N/A	N/A	N/A	N/A
2022	N/A	N/A	N/A	N/A

Licensure examination passage data is not available from the state agency administering the examination. We are unable to collect data from 3 graduates.

Student's	Initials	: Date:	
Initial only	after y	ou have had suf	ficient time to read and understand the information.



Salary and Wage Information

Annual Salary and Wages Reported for graduates employed in the field

Calendar Year	2021	2022
Graduates Available for Employment	11	3
Graduates Employed in Field	5	1
\$10,001 - \$15,000	0	0
\$15,001 - \$20,000	0	0
\$20,001 - \$25,000	0	0
\$25,001 - \$30,000	0	0
\$30,001 - \$35,000	0	0
\$35,001 - \$40,000	0	0
\$40,001 - \$45,000	0	0
\$45,001 - \$50,000	0	0
\$50,001 - \$55,000	0	0
\$55,001 - \$60,000	0	0
\$60,001 - \$65,000	0	0
\$65,001 - \$70,000	0	0
\$70,001 - \$75,000	0	0
\$75,001 or More	0	0
Salary Not Reported	5	1

A list of sources used to substantiate salary disclosures is available from the school. To obtain this list, please ask an institutional representative.

Student's Initials:	Date:	
Initial only after you	have had sufficient f	time to read and understand the information.



Cost of Educational Program

Student's Initials: Date: Initial only after you have had sufficient time to read and understand the information.	
Total charges may be higher for students that do not complete on time.	
Total Charges for the program for students completing on time in 2022: \$37,670	
Total charges may be higher for students that do not complete on time.	
Total Charges for the program for students completing on time in 2021: \$37,594	



Student's Initials:

Federal Student Loan Debt

Calendar Year	Most recent three year cohort default rate, as reported by the United States Department of Education. 1	The percentage of enrolled students in 2022 and 2021 receiving federal student loans to pay for this program.		The average amount of federal student loan debt of 2022 and 2021 graduates who took out federal student loans at this institution.
2021	3.3%	63%	100%	\$14,680
2022	0%	63%	67%	\$14,504

¹The percentage of students who defaulted on their federal student loans is called the Cohort Default Rate (CDR). It shows the percentage of this school's students who were more than 270 days (9 months) behind on their federal student loans within three years of when the first payment was due. This is the most recent CDR reported by the U.S. Department of Education.

Initial only after you have had sufficient time to read and	understand the information.
This fact sheet is filed with the Bureau for Private Postsecond information you may have relating to completion rates, place passage rates, this fact sheet contains the information as call	ment rates, starting salaries, or license exam
Any questions a student may have regarding this fact sheet the institution may be directed to the Bureau for Private Post Suite 225, Sacramento, CA 95834, www.bppe.ca.gov, toll-fre (916) 263-1897.	secondary Education at 1747 N. Market Blvd
My signature below certifies that I have read and understand School Performance Fact Sheet was reviewed and discusse enrollment agreement.	
Student Name - Print	
Student Signature	Date
School Official	Date
	Effective: 11/30/202

Effective: 11/30/2023 ©2023 Carrington College. All rights reserved

Date:



Definitions

- "Number of Students Who Began the Program" means the number of students who began a program
 who were scheduled to complete the program within 100% of the published program length within
 the reporting calendar year and excludes all students who cancelled during the cancellation period.
- "Students Available for Graduation" is the number of students who began the program minus the number of students who have died, been incarcerated, or been called to active military duty.
- "Number of On-time Graduates" is the number of students who completed the program within 100% of the published program length within the reporting calendar year.
- "On-time Completion Rate" is the number of on-time graduates divided by the number of students available for graduation.
- "150% Graduates" is the number of students who completed the program within 150% of the program length (includes on-time graduates).
- "150% Completion Rate" is the number of students who completed the program in the reported calendar year within 150% of the published program length, including on-time graduates, divided by the number of students available for graduation.
- "Graduates Available for Employment" means the number of graduates minus the number of graduates unavailable for employment.
- "Graduates Unavailable for Employment" means the graduates who, after graduation, die, become incarcerated, are called to active military duty, are international students that leave the United States or do not have a visa allowing employment in the United States, or are continuing their education in an accredited or bureau-approved postsecondary institution.
- "Graduates Employed in the Field" means graduates who beginning within six months after a student completes the applicable educational program are gainfully employed, whose employment has been reported, and for whom the institution has documented verification of employment. For occupations for which the state requires passing an examination, the six months period begins after the announcement of the examination results for the first examination available after a student completes an applicable educational program.
- "Placement Rate Employed in the Field" is calculated by dividing the number of graduates gainfully employed in the field by the number of graduates available for employment.
- "Number of Graduates Taking Exam" is the number of graduates who took the first available exam
 in the reported calendar year.
- "First Available Exam Date" is the date for the first available exam after a student completed a program.
- "Passage Rate" is calculated by dividing the number of graduates who passed the exam by the number of graduates who took the reported licensing exam.
- "Number Who Passed First Available Exam" is the number of graduates who took and passed the first available licensing exam after completing the program.
- "Salary" is as reported by graduate or graduate's employer.

Effective: 11/30/2023



• "No Salary Information Reported" is the number of graduates for whom, after making reasonable attempts, the school was not able to obtain salary information.



STUDENT'S RIGHT TO CANCEL

Students have the right to cancel the enrollment agreement and obtain a refund of charges paid through attendance at the first class session, or the seventh day after enrollment, whichever is later. If the student has received federal student financial aid funds, the student is entitled to a refund of monies not paid from federal student financial aid program funds.

Cancellation requests must be addressed to the Registrar and presented to Enrollment Services. The notice need not take a particular form but must be signed and dated, show that the applicant no longer wishes to enroll and include the student's contact information (name, address, phone number, email address). Cancellation requests may be hand delivered or submitted by U.S. Mail, email, or fax. If submitted by U.S. Mail, the cancellation is effective on the date postmarked.

Student Name - Print		
Student Signature	Date	
School Official		



SCHOOL PERFORMANCE FACT SHEET

CALENDAR YEARS 2021 & 2022

Dental Assisting, Certificate - (36 Weeks)

On-time Completion Rates (Graduation Rates)

Calendar Year	Number of Students Who Began the Program	Students Available for Graduation	Number of On- Time Graduates	On-Time Completion Rate
2021	79	79	41	52%
2022	135	135	48	36%

Student's Initials:	Date:			
Initial only after vo	ou have had sufficient t	ime to read and	understand the	information.

Students Completing Within 150% of Published Program Length

Calendar Year	Number of Students Who Began the Program	Students Available for Graduation	150% Graduates	150% Completion Rate
2021	79	79	49	62%
2022	135	135	74	55%

Student's Init	tials:	Date:		
Initial only af	ter you have ha	ad sufficient time to re	ad and understand t	he information.



Job Placement Rates

Calendar Year	Number of Students Who Began the Program	Number of Graduates	Graduates Available for Employment	Graduates Employed in the Field	Placement Rate % Employed in the Field
2021	79	51	50	39	78%
2022	135	74	64	53	83%

You may obtain from the institution a list of the employment positions determined to be in the field for which a student received education and training. Please refer to college catalog or program brochure. The number of 2022 Graduate(s) Employed in Field in includes 9 Graduate(s) that began their employment with that employer more than six months prior to their graduation date. The number of 2021 Graduate(s) Employed in Field in includes 1 Graduate(s) that began their employment with that employer more than six months prior to their graduation date. In each case the graduate attested a material benefit as a result of the completion of the program.

Gainfully Employed Categories

Part-time vs. Full-Time Employment

Calendar Year	Graduate Employed in the Field 20-29 Hours Per Week	Graduates Employed in the Field at Least 30 Hours Per Week	Total Graduates Employed in the Field
2021	3	36	39
2022	8	45	53

Single Position vs. Concurrent Aggregated Position

Calendar Year	Graduate Employed in the Field in a Single Position	Graduates Employed in the Field in Concurrent Aggregated Positions	Total Graduates Employed in the Field
2021	37	2	39
2022	51	2	53



Self-Employed/Freelance Positions

Calendar Year	Graduates Employed who are Self-Employed or Working Freelance	Total Graduates Employed in the Field
2021	0	39
2022	0	53

Institutional Employment

Calendar Year	Graduates Employed in the Field who are Employed by the Institution, an Employer Owned by the Institution, or an Employer who Shares Ownership with the Institution	Total Graduates Employed in the Field
2021	0	39
2022	0	53

Student's Initials	: Date:			
Initial only after y	ou have had sufficien	t time to read an	d understand	the information.

License Examination Passage Rates

Calendar Year	Number of Graduates Taking Exam	Number Who Passed First Available Exam	Number who Failed First Available Exam	Passage Rate
2021	N/A	N/A	N/A	N/A
2022	N/A	N/A	N/A	N/A

Licensure examination passage data is not available from the state agency administering the examination. We are unable to collect data from 74 graduates.

Student's	Initials	: Date:	
Initial only	after y	ou have had suf	ficient time to read and understand the information.



Salary and Wage Information

Annual Salary and Wages Reported for graduates employed in the field

Calendar Year	2021	2022
Graduates Available for Employment	50	64
Graduates Employed in Field	39	53
\$10,001 - \$15,000	0	0
\$15,001 - \$20,000	0	1
\$20,001 - \$25,000	0	2
\$25,001 - \$30,000	0	2
\$30,001 - \$35,000	0	6
\$35,001 - \$40,000	1	2
\$40,001 - \$45,000	1	7
\$45,001 - \$50,000	0	3
\$50,001 - \$55,000	0	1
\$55,001 - \$60,000	0	0
\$60,001 - \$65,000	0	0
\$65,001 - \$70,000	0	0
\$70,001 - \$75,000	0	0
\$75,001 or More	0	0
Salary Not Reported	37	29

A list of sources used to substantiate salary disclosures is available from the school. To obtain this list, please ask an institutional representative.

Student's Initials	: Date:	
Initial only after y	ou have had sufficient time	to read and understand the information.



Cost of Educational Program

Total Charges for the program for students completing on time in 2021: \$20,831
Total charges may be higher for students that do not complete on time.
Total Charges for the program for students completing on time in 2022: \$22,477
Total charges may be higher for students that do not complete on time.

Student's Initials:	Date:		
Initial only after yo	u have had sufficient tin	ne to read and understand t	the information.



Student's Initials:

Federal Student Loan Debt

Calendar Year	Most recent three year cohort default rate, as reported by the United States Department of Education. 1	The percentage of enrolled students in 2022 and 2021 receiving federal student loans to pay for this program.		The average amount of federal student loan debt of 2022 and 2021 graduates who took out federal student loans at this institution.
2021	3.3%	48%	82%	\$14,680
2022	0%	61%	76%	\$14,504

¹The percentage of students who defaulted on their federal student loans is called the Cohort Default Rate (CDR). It shows the percentage of this school's students who were more than 270 days (9 months) behind on their federal student loans within three years of when the first payment was due. This is the most recent CDR reported by the U.S. Department of Education.

Initial only after you have had sufficient time to read and	understand the information.
This fact sheet is filed with the Bureau for Private Postsecond information you may have relating to completion rates, place passage rates, this fact sheet contains the information as call	ment rates, starting salaries, or license exam
Any questions a student may have regarding this fact sheet the institution may be directed to the Bureau for Private Post Suite 225, Sacramento, CA 95834, www.bppe.ca.gov, toll-fre (916) 263-1897.	secondary Education at 1747 N. Market Blvd
My signature below certifies that I have read and understand School Performance Fact Sheet was reviewed and discusse enrollment agreement.	
Student Name - Print	
Student Signature	Date
School Official	Date
	Effective: 11/30/202

Effective: 11/30/2023 ©2023 Carrington College. All rights reserved

Date:



Definitions

- "Number of Students Who Began the Program" means the number of students who began a program who were scheduled to complete the program within 100% of the published program length within the reporting calendar year and excludes all students who cancelled during the cancellation period.
- "Students Available for Graduation" is the number of students who began the program minus the number of students who have died, been incarcerated, or been called to active military duty.
- "Number of On-time Graduates" is the number of students who completed the program within 100% of the published program length within the reporting calendar year.
- "On-time Completion Rate" is the number of on-time graduates divided by the number of students available for graduation.
- "150% Graduates" is the number of students who completed the program within 150% of the program length (includes on-time graduates).
- "150% Completion Rate" is the number of students who completed the program in the reported calendar year within 150% of the published program length, including on-time graduates, divided by the number of students available for graduation.
- "Graduates Available for Employment" means the number of graduates minus the number of graduates unavailable for employment.
- "Graduates Unavailable for Employment" means the graduates who, after graduation, die, become incarcerated, are called to active military duty, are international students that leave the United States or do not have a visa allowing employment in the United States, or are continuing their education in an accredited or bureau-approved postsecondary institution.
- "Graduates Employed in the Field" means graduates who beginning within six months after a student completes the applicable educational program are gainfully employed, whose employment has been reported, and for whom the institution has documented verification of employment. For occupations for which the state requires passing an examination, the six months period begins after the announcement of the examination results for the first examination available after a student completes an applicable educational program.
- "Placement Rate Employed in the Field" is calculated by dividing the number of graduates gainfully employed in the field by the number of graduates available for employment.
- "Number of Graduates Taking Exam" is the number of graduates who took the first available exam
 in the reported calendar year.
- "First Available Exam Date" is the date for the first available exam after a student completed a program.
- "Passage Rate" is calculated by dividing the number of graduates who passed the exam by the number of graduates who took the reported licensing exam.
- "Number Who Passed First Available Exam" is the number of graduates who took and passed the first available licensing exam after completing the program.
- "Salary" is as reported by graduate or graduate's employer.

Effective: 11/30/2023



 "No Salary Information Reported" is the number of graduates for whom, after making reasonable attempts, the school was not able to obtain salary information.



STUDENT'S RIGHT TO CANCEL

Students have the right to cancel the enrollment agreement and obtain a refund of charges paid through attendance at the first class session, or the seventh day after enrollment, whichever is later. If the student has received federal student financial aid funds, the student is entitled to a refund of monies not paid from federal student financial aid program funds.

Cancellation requests must be addressed to the Registrar and presented to Enrollment Services. The notice need not take a particular form but must be signed and dated, show that the applicant no longer wishes to enroll and include the student's contact information (name, address, phone number, email address). Cancellation requests may be hand delivered or submitted by U.S. Mail, email, or fax. If submitted by U.S. Mail, the cancellation is effective on the date postmarked.

Student Name - Print	
Student Signature	Date
School Official	



SCHOOL PERFORMANCE FACT SHEET

CALENDAR YEARS 2021 & 2022

Dental Assisting (Science Emphasis), Associate of Science with Science Emphasis - (100 Weeks)

On-time Completion Rates (Graduation Rates)

Calendar Year	Number of Students Who Began the Program	Students Available for Graduation	Number of On- Time Graduates	On-Time Completion Rate
2021	51	51	26	51%
2022	75	75	28	37%

Student's Initials: _	Date:		
Initial only after vo	u have had sufficient tin	ne to read and under	rstand the information.

Students Completing Within 150% of Published Program Length

Calendar Year	Number of Students Who Began the Program	Students Available for Graduation	150% Graduates	150% Completion Rate
2019	57	57	40	70%
2020	53	53	45	85%
2021	51	51	32	63%
2022	75	75	43	57%

Student's Initials:	Dat	te:			
Initial only after vo	u have had s	sufficient time to	read and und	derstand the i	nformation.

CC JOS DA SE AS Page 1 of 9 ©2023 Carrington College. All rights reserved



Job Placement Rates

Calendar Year	Number of Students Who Began the Program	Number of Graduates	Graduates Available for Employment	Graduates Employed in the Field	Placement Rate % Employed in the Field
2021	51	29	22	20	91%
2022	75	42	28	21	75%

You may obtain from the institution a list of the employment positions determined to be in the field for which a student received education and training. Please refer to college catalog or program brochure. The number of 2022 Graduate(s) Employed in Field in includes 12 Graduate(s) that began their employment with that employer more than six months prior to their graduation date. The number of 2021 Graduate(s) Employed in Field in includes 18 Graduate(s) that began their employment with that employer more than six months prior to their graduation date. In each case the graduate attested a material benefit as a result of the completion of the program.

Gainfully Employed Categories

Part-time vs. Full-Time Employment

Calendar Year	Graduate Employed in the Field 20-29 Hours Per Week	Graduates Employed in the Field at Least 30 Hours Per Week	Total Graduates Employed in the Field
2021	1	19	20
2022	3	18	21

Single Position vs. Concurrent Aggregated Position

Calendar Year	Graduate Employed in the Field in a Single Position	Graduates Employed in the Field in Concurrent Aggregated Positions	Total Graduates Employed in the Field
2021	20	0	20
2022	21	0	21



Self-Employed/Freelance Positions

Calendar Year	Graduates Employed who are Self-Employed or Working Freelance	Total Graduates Employed in the Field
2021	0	20
2022	0	21

Institutional Employment

Calendar Year	Graduates Employed in the Field who are Employed by the Institution, an Employer Owned by the Institution, or an Employer who Shares Ownership with the Institution	Total Graduates Employed in the Field
2021	0	20
2022	0	21

Student's Initials	: Dat	e:		
Initial only after y	ou have had s	ufficient time to read	and understand	the information.

License Examination Passage Rates

Calendar Year	Number of Graduates Taking Exam	Number Who Passed First Available Exam	Number who Failed First Available Exam	Passage Rate
2021	N/A	N/A	N/A	N/A
2022	N/A	N/A	N/A	N/A

Licensure examination passage data is not available from the state agency administering the examination. We are unable to collect data from 42 graduates.

Student's	Initials	: Date:	
Initial only	after y	ou have had suf	ficient time to read and understand the information.



Salary and Wage Information

Annual Salary and Wages Reported for graduates employed in the field

Calendar Year	2021	2022
Graduates Available for Employment	22	28
Graduates Employed in Field	20	21
\$10,001 - \$15,000	0	0
\$15,001 - \$20,000	0	0
\$20,001 - \$25,000	0	0
\$25,001 - \$30,000	0	0
\$30,001 - \$35,000	0	0
\$35,001 - \$40,000	0	0
\$40,001 - \$45,000	1	0
\$45,001 - \$50,000	0	0
\$50,001 - \$55,000	0	1
\$55,001 - \$60,000	0	0
\$60,001 - \$65,000	0	0
\$65,001 - \$70,000	0	0
\$70,001 - \$75,000	0	0
\$75,001 or More	0	0
Salary Not Reported	19	20

A list of sources used to substantiate salary disclosures is available from the school. To obtain this list, please ask an institutional representative.

Student's Initials:	Date:	
Initial only after you	have had sufficient f	time to read and understand the information.



Cost of Educational Program

	e had sufficient time to read and understand the information.	
Student's Initials:	Date:	
Total charges may be high	ner for students that do not complete on time.	
Total Charges for the prog	gram for students completing on time in 2022: \$25,565	
Total charges may be high	ner for students that do not complete on time.	
Total Charges for the prog	gram for students completing on time in 2021: \$25,513	



Federal Student Loan Debt

Calendar Year	Most recent three year cohort default rate, as reported by the United States Department of Education. 1	The percentage of enrolled students in 2022 and 2021 receiving federal student loans to pay for this program.		The average amount of federal student loan debt of 2022 and 2021 graduates who took out federal student loans at this institution.
2021	3.3%	74%	86%	\$14,680
2022	0%	57%	90%	\$14,504

¹The percentage of students who defaulted on their federal student loans is called the Cohort Default Rate (CDR). It shows the percentage of this school's students who were more than 270 days (9 months) behind on their federal student loans within three years of when the first payment was due. This is the most recent CDR reported by the U.S. Department of Education.

Initial only after you have had sufficient time to read and	understand the information.
This fact sheet is filed with the Bureau for Private Postsecon information you may have relating to completion rates, place passage rates, this fact sheet contains the information as ca	ment rates, starting salaries, or license exam
Any questions a student may have regarding this fact sheet the institution may be directed to the Bureau for Private Pos Suite 225, Sacramento, CA 95834, www.bppe.ca.gov, toll-fre (916) 263-1897.	tsecondary Education at 1747 N. Market Blvd
My signature below certifies that I have read and understand School Performance Fact Sheet was reviewed and discusse enrollment agreement.	
Student Name - Print	
Student Signature	Date
School Official	Date
	Effective: 11/30/202

Effective: 11/30/2023 ©2023 Carrington College. All rights reserved

Student's Initials: _____ Date: ____



Definitions

- "Number of Students Who Began the Program" means the number of students who began a program who were scheduled to complete the program within 100% of the published program length within the reporting calendar year and excludes all students who cancelled during the cancellation period.
- "Students Available for Graduation" is the number of students who began the program minus the number of students who have died, been incarcerated, or been called to active military duty.
- "Number of On-time Graduates" is the number of students who completed the program within 100% of the published program length within the reporting calendar year.
- "On-time Completion Rate" is the number of on-time graduates divided by the number of students available for graduation.
- "150% Graduates" is the number of students who completed the program within 150% of the program length (includes on-time graduates).
- "150% Completion Rate" is the number of students who completed the program in the reported calendar year within 150% of the published program length, including on-time graduates, divided by the number of students available for graduation.
- "Graduates Available for Employment" means the number of graduates minus the number of graduates unavailable for employment.
- "Graduates Unavailable for Employment" means the graduates who, after graduation, die, become incarcerated, are called to active military duty, are international students that leave the United States or do not have a visa allowing employment in the United States, or are continuing their education in an accredited or bureau-approved postsecondary institution.
- "Graduates Employed in the Field" means graduates who beginning within six months after a student completes the applicable educational program are gainfully employed, whose employment has been reported, and for whom the institution has documented verification of employment. For occupations for which the state requires passing an examination, the six months period begins after the announcement of the examination results for the first examination available after a student completes an applicable educational program.
- "Placement Rate Employed in the Field" is calculated by dividing the number of graduates gainfully employed in the field by the number of graduates available for employment.
- "Number of Graduates Taking Exam" is the number of graduates who took the first available exam
 in the reported calendar year.
- "First Available Exam Date" is the date for the first available exam after a student completed a program.
- "Passage Rate" is calculated by dividing the number of graduates who passed the exam by the number of graduates who took the reported licensing exam.
- "Number Who Passed First Available Exam" is the number of graduates who took and passed the first available licensing exam after completing the program.
- "Salary" is as reported by graduate or graduate's employer.

Effective: 11/30/2023



• "No Salary Information Reported" is the number of graduates for whom, after making reasonable attempts, the school was not able to obtain salary information.



STUDENT'S RIGHT TO CANCEL

Students have the right to cancel the enrollment agreement and obtain a refund of charges paid through attendance at the first class session, or the seventh day after enrollment, whichever is later. If the student has received federal student financial aid funds, the student is entitled to a refund of monies not paid from federal student financial aid program funds.

Cancellation requests must be addressed to the Registrar and presented to Enrollment Services. The notice need not take a particular form but must be signed and dated, show that the applicant no longer wishes to enroll and include the student's contact information (name, address, phone number, email address). Cancellation requests may be hand delivered or submitted by U.S. Mail, email, or fax. If submitted by U.S. Mail, the cancellation is effective on the date postmarked.

Student Name - Print	
Student Signature	Date
School Official	



SCHOOL PERFORMANCE FACT SHEET

CALENDAR YEARS 2021 & 2022

Dental Hygiene, Associate of Science - (64 Weeks)

On-time Completion Rates (Graduation Rates)

Calendar Year	Number of Students Who Began the Program	Students Available for Graduation	Number of On- Time Graduates	On-Time Completion Rate
2021	60	60	0	0%
2022	29	29	27	93%

Student's Initials: _	Date:		
Initial only after vo	u have had sufficient tin	ne to read and under	rstand the information.

Students Completing Within 150% of Published Program Length

Calendar Year	Number of Students Who Began the Program	Students Available for Graduation	150% Graduates	150% Completion Rate
2019	61	61	53	87%
2020	30	30	29	97%
2021	60	60	53	88%
2022	29	29	27	93%

Student's	Initials	s: D)ate:		_		
Initial only	after y	you have had	d sufficient	time to read	and unde	rstand the	e information.



Job Placement Rates

Calendar Year	Number of Students Who Began the Program	Number of Graduates	Graduates Available for Employment	Graduates Employed in the Field	Placement Rate % Employed in the Field
2021	60	28	26	11	42%
2022	29	55	52	36	69%

You may obtain from the institution a list of the employment positions determined to be in the field for which a student received education and training. Please refer to college catalog or program brochure.

Gainfully Employed Categories

Part-time vs. Full-Time Employment

Calendar Year	Graduate Employed in the Field 20-29 Hours Per Week	Graduates Employed in the Field at Least 30 Hours Per Week	Total Graduates Employed in the Field
2021	6	5	11
2022	19	17	36

Single Position vs. Concurrent Aggregated Position

Calendar Year	Graduate Employed in the Field in a Single Position	Graduates Employed in the Field in Concurrent Aggregated Positions	Total Graduates Employed in the Field
2021	8	3	11
2022	28	8	36



Self-Employed/Freelance Positions

Calendar Year	Graduates Employed who are Self-Employed or Working Freelance	Total Graduates Employed in the Field
2021	0	11
2022	0	36

Institutional Employment

Calendar Year	Graduates Employed in the Field who are Employed by the Institution, an Employer Owned by the Institution, or an Employer who Shares Ownership with the Institution	Total Graduates Employed in the Field
2021	0	11
2022	0	36

Student's Initials	: Date:			
Initial only after y	ou have had sufficien	t time to read an	d understand	the information.

License Examination Passage Rates

Calendar Year	Number of Graduates Taking Exam	Number Who Passed First Available Exam	Number who Failed First Available Exam	Passage Rate
2021	28	15	13	54%
2022	52	44	8	85%

Student's	Initials	:	_ Date:						
Initial only	after y	ou have h	ad sufficien	t time to	read and	understand	the i	nformation	



Salary and Wage Information

Annual Salary and Wages Reported for graduates employed in the field

Calendar Year	2021	2022
Graduates Available for Employment	26	52
Graduates Employed in Field	11	36
\$10,001 - \$15,000	0	0
\$15,001 - \$20,000	0	0
\$20,001 - \$25,000	0	0
\$25,001 - \$30,000	0	0
\$30,001 - \$35,000	0	0
\$35,001 - \$40,000	0	0
\$40,001 - \$45,000	0	0
\$45,001 - \$50,000	0	0
\$50,001 - \$55,000	0	0
\$55,001 - \$60,000	0	2
\$60,001 - \$65,000	1	0
\$65,001 - \$70,000	1	0
\$70,001 - \$75,000	0	0
\$75,001 or More	0	4
Salary Not Reported	9	30

A list of sources used to substantiate salary disclosures is available from the school. To obtain this list, please ask an institutional representative.

Student's Initials:	Date:	
Initial only after you	have had sufficient f	time to read and understand the information.



Cost of Educational Program

	Date: d sufficient time to read and understand the information.
Total charges may be higher for	or students that do not complete on time.
Total Charges for the program	for students completing on time in 2022: \$68,282
Total charges may be higher for	or students that do not complete on time.
Total Charges for the program	for students completing on time in 2021: \$64,288



Student's Initials: _____ Date: _____

Federal Student Loan Debt

Calendar Year	Most recent three year cohort default rate, as reported by the United States Department of Education. ¹	The percentage of enrolled students in 2022 and 2021 receiving federal student loans to pay for this program.		The average amount of federal student loan debt of 2022 and 2021 graduates who took out federal student loans at this institution.
2021	3.3%	79%	86%	\$14,680
2022	0%	66%	91%	\$14,504

¹The percentage of students who defaulted on their federal student loans is called the Cohort Default Rate (CDR). It shows the percentage of this school's students who were more than 270 days (9 months) behind on their federal student loans within three years of when the first payment was due. This is the most recent CDR reported by the U.S. Department of Education.

Initial only after you have had sufficient time to read and	l understand the information.
This fact sheet is filed with the Bureau for Private Postsecon information you may have relating to completion rates, place passage rates, this fact sheet contains the information as ca	ment rates, starting salaries, or license exam
Any questions a student may have regarding this fact sheet the institution may be directed to the Bureau for Private Pos Suite 225, Sacramento, CA 95834, www.bppe.ca.gov, toll-fre (916) 263-1897.	tsecondary Education at 1747 N. Market Blvd
My signature below certifies that I have read and understand School Performance Fact Sheet was reviewed and discusse enrollment agreement.	
Student Name - Print	
Student Signature	Date
School Official	Date
	Effective: 11/30/202



Definitions

- "Number of Students Who Began the Program" means the number of students who began a program who were scheduled to complete the program within 100% of the published program length within the reporting calendar year and excludes all students who cancelled during the cancellation period.
- "Students Available for Graduation" is the number of students who began the program minus the number of students who have died, been incarcerated, or been called to active military duty.
- "Number of On-time Graduates" is the number of students who completed the program within 100% of the published program length within the reporting calendar year.
- "On-time Completion Rate" is the number of on-time graduates divided by the number of students available for graduation.
- "150% Graduates" is the number of students who completed the program within 150% of the program length (includes on-time graduates).
- "150% Completion Rate" is the number of students who completed the program in the reported calendar year within 150% of the published program length, including on-time graduates, divided by the number of students available for graduation.
- "Graduates Available for Employment" means the number of graduates minus the number of graduates unavailable for employment.
- "Graduates Unavailable for Employment" means the graduates who, after graduation, die, become incarcerated, are called to active military duty, are international students that leave the United States or do not have a visa allowing employment in the United States, or are continuing their education in an accredited or bureau-approved postsecondary institution.
- "Graduates Employed in the Field" means graduates who beginning within six months after a student completes the applicable educational program are gainfully employed, whose employment has been reported, and for whom the institution has documented verification of employment. For occupations for which the state requires passing an examination, the six months period begins after the announcement of the examination results for the first examination available after a student completes an applicable educational program.
- "Placement Rate Employed in the Field" is calculated by dividing the number of graduates gainfully employed in the field by the number of graduates available for employment.
- "Number of Graduates Taking Exam" is the number of graduates who took the first available exam
 in the reported calendar year.
- "First Available Exam Date" is the date for the first available exam after a student completed a program.
- "Passage Rate" is calculated by dividing the number of graduates who passed the exam by the number of graduates who took the reported licensing exam.
- "Number Who Passed First Available Exam" is the number of graduates who took and passed the first available licensing exam after completing the program.
- "Salary" is as reported by graduate or graduate's employer.

Effective: 11/30/2023



• "No Salary Information Reported" is the number of graduates for whom, after making reasonable attempts, the school was not able to obtain salary information.



STUDENT'S RIGHT TO CANCEL

Students have the right to cancel the enrollment agreement and obtain a refund of charges paid through attendance at the first class session, or the seventh day after enrollment, whichever is later. If the student has received federal student financial aid funds, the student is entitled to a refund of monies not paid from federal student financial aid program funds.

Cancellation requests must be addressed to the Registrar and presented to Enrollment Services. The notice need not take a particular form but must be signed and dated, show that the applicant no longer wishes to enroll and include the student's contact information (name, address, phone number, email address). Cancellation requests may be hand delivered or submitted by U.S. Mail, email, or fax. If submitted by U.S. Mail, the cancellation is effective on the date postmarked.

Student Name - Print		
Student Signature	Date	
School Official		



SCHOOL PERFORMANCE FACT SHEET

CALENDAR YEARS 2021 & 2022

Medical Assisting, Certificate - (36 Weeks)

On-time Completion Rates (Graduation Rates)

Calendar Year	Number of Students Who Began the Program	Students Available for Graduation	Number of On- Time Graduates	On-Time Completion Rate
2021	131	131	69	53%
2022	156	156	86	55%

Student's Initials:	Date:		_	
Initial only after vo	ou have had suffic	ient time to read	and understand	the information.

Students Completing Within 150% of Published Program Length

Calendar Year	Number of Students Who Began the Program	Students Available for Graduation	150% Graduates	150% Completion Rate
2021	131	131	76	58%
2022	156	156	112	72%

Student's Init	tials:	Date:		
Initial only af	ter you have ha	ad sufficient time to re	ad and understand t	he information.



Job Placement Rates

Calendar Year	Number of Students Who Began the Program	Number of Graduates	Graduates Available for Employment	Graduates Employed in the Field	Placement Rate % Employed in the Field
2021	131	87	86	65	76%
2022	156	111	106	73	69%

You may obtain from the institution a list of the employment positions determined to be in the field for which a student received education and training. Please refer to college catalog or program brochure. The number of 2022 Graduate(s) Employed in Field in includes 1 Graduate(s) that began their employment with that employer more than six months prior to their graduation date. The number of 2021 Graduate(s) Employed in Field in includes 1 Graduate(s) that began their employment with that employer more than six months prior to their graduation date. In each case the graduate attested a material benefit as a result of the completion of the program.

Gainfully Employed Categories

Part-time vs. Full-Time Employment

Calendar Year	Graduate Employed in the Field 20-29 Hours Per Week	Graduates Employed in the Field at Least 30 Hours Per Week	Total Graduates Employed in the Field
2021	7	58	65
2022	8	65	73

Single Position vs. Concurrent Aggregated Position

Calendar Year	Graduate Employed in the Field in a Single Position	Graduates Employed in the Field in Concurrent Aggregated Positions	Total Graduates Employed in the Field
2021	63	2	65
2022	70	3	73



Self-Employed/Freelance Positions

Calendar Year	Graduates Employed who are Self-Employed or Working Freelance	Total Graduates Employed in the Field
2021	0	65
2022	0	73

Institutional Employment

Calendar Year	Graduates Employed in the Field who are Employed by the Institution, an Employer Owned by the Institution, or an Employer who Shares Ownership with the Institution	Total Graduates Employed in the Field
2021	0	65
2022	0	73

Student's Initials	: Dat	e:		
Initial only after y	ou have had s	ufficient time to read	and understand	the information.

License Examination Passage Rates

Calendar Year	Number of Graduates Taking Exam	Number Who Passed First Available Exam	Number who Failed First Available Exam	Passage Rate
2021	N/A	N/A	N/A	N/A
2022	N/A	N/A	N/A	N/A

Licensure examination passage data is not available from the state agency administering the examination. We are unable to collect data from 111 graduates.

Student's	Initials	: Date:	
Initial only	after y	ou have had suf	ficient time to read and understand the information.



Salary and Wage Information

Annual Salary and Wages Reported for graduates employed in the field

Calendar Year	2021	2022
Graduates Available for Employment	86	106
Graduates Employed in Field	65	73
\$10,001 - \$15,000	0	0
\$15,001 - \$20,000	1	0
\$20,001 - \$25,000	1	0
\$25,001 - \$30,000	5	1
\$30,001 - \$35,000	7	2
\$35,001 - \$40,000	5	5
\$40,001 - \$45,000	1	2
\$45,001 - \$50,000	1	0
\$50,001 - \$55,000	0	0
\$55,001 - \$60,000	0	0
\$60,001 - \$65,000	0	0
\$65,001 - \$70,000	0	0
\$70,001 - \$75,000	0	0
\$75,001 or More	0	0
Salary Not Reported	44	63

A list of sources used to substantiate salary disclosures is available from the school. To obtain this list, please ask an institutional representative.

Student's	Initials	:: Date:	
Initial only	, after y	ou have had suff	ficient time to read and understand the information.



Cost of Educational Program

Total Charges for the program for students completing on time in 2021: \$19,918 Total charges may be higher for students that do not complete on time. Total Charges for the program for students completing on time in 2022: \$20,759 Total charges may be higher for students that do not complete on time.

Student's Initials:	Date:
Initial only after you have ha	ad sufficient time to read and understand the information.



Federal Student Loan Debt

Calendar Year	Most recent three year cohort default rate, as reported by the United States Department of Education. 1	The percentage of enrolled students in 2022 and 2021 receiving federal student loans to pay for this program.		The average amount of federal student loan debt of 2022 and 2021 graduates who took out federal student loans at this institution.
2021	3.3%	66%	85%	\$14,680
2022	0%	54%	78%	\$14,504

¹The percentage of students who defaulted on their federal student loans is called the Cohort Default Rate (CDR). It shows the percentage of this school's students who were more than 270 days (9 months) behind on their federal student loans within three years of when the first payment was due. This is the most recent CDR reported by the U.S. Department of Education.

Initial only after you have had sufficient time to read and	I understand the information.
This fact sheet is filed with the Bureau for Private Postsecon information you may have relating to completion rates, place passage rates, this fact sheet contains the information as car	ement rates, starting salaries, or license exam
Any questions a student may have regarding this fact sheet the institution may be directed to the Bureau for Private Pos Suite 225, Sacramento, CA 95834, www.bppe.ca.gov, toll-fre (916) 263-1897.	tsecondary Education at 1747 N. Market Blvc
My signature below certifies that I have read and understand School Performance Fact Sheet was reviewed and discusse enrollment agreement.	
Student Name - Print	
Student Signature	Date
School Official	Date
	Effective: 11/30/202

©2023 Carrington College. All rights reserved

Student's Initials: _____ Date: ____



Definitions

- "Number of Students Who Began the Program" means the number of students who began a program
 who were scheduled to complete the program within 100% of the published program length within
 the reporting calendar year and excludes all students who cancelled during the cancellation period.
- "Students Available for Graduation" is the number of students who began the program minus the number of students who have died, been incarcerated, or been called to active military duty.
- "Number of On-time Graduates" is the number of students who completed the program within 100% of the published program length within the reporting calendar year.
- "On-time Completion Rate" is the number of on-time graduates divided by the number of students available for graduation.
- "150% Graduates" is the number of students who completed the program within 150% of the program length (includes on-time graduates).
- "150% Completion Rate" is the number of students who completed the program in the reported calendar year within 150% of the published program length, including on-time graduates, divided by the number of students available for graduation.
- "Graduates Available for Employment" means the number of graduates minus the number of graduates unavailable for employment.
- "Graduates Unavailable for Employment" means the graduates who, after graduation, die, become incarcerated, are called to active military duty, are international students that leave the United States or do not have a visa allowing employment in the United States, or are continuing their education in an accredited or bureau-approved postsecondary institution.
- "Graduates Employed in the Field" means graduates who beginning within six months after a student completes the applicable educational program are gainfully employed, whose employment has been reported, and for whom the institution has documented verification of employment. For occupations for which the state requires passing an examination, the six months period begins after the announcement of the examination results for the first examination available after a student completes an applicable educational program.
- "Placement Rate Employed in the Field" is calculated by dividing the number of graduates gainfully employed in the field by the number of graduates available for employment.
- "Number of Graduates Taking Exam" is the number of graduates who took the first available exam
 in the reported calendar year.
- "First Available Exam Date" is the date for the first available exam after a student completed a program.
- "Passage Rate" is calculated by dividing the number of graduates who passed the exam by the number of graduates who took the reported licensing exam.
- "Number Who Passed First Available Exam" is the number of graduates who took and passed the first available licensing exam after completing the program.
- "Salary" is as reported by graduate or graduate's employer.

Effective: 11/30/2023



Website: www.carrington.edu

• "No Salary Information Reported" is the number of graduates for whom, after making reasonable attempts, the school was not able to obtain salary information.



STUDENT'S RIGHT TO CANCEL

Students have the right to cancel the enrollment agreement and obtain a refund of charges paid through attendance at the first class session, or the seventh day after enrollment, whichever is later. If the student has received federal student financial aid funds, the student is entitled to a refund of monies not paid from federal student financial aid program funds.

Cancellation requests must be addressed to the Registrar and presented to Enrollment Services. The notice need not take a particular form but must be signed and dated, show that the applicant no longer wishes to enroll and include the student's contact information (name, address, phone number, email address). Cancellation requests may be hand delivered or submitted by U.S. Mail, email, or fax. If submitted by U.S. Mail, the cancellation is effective on the date postmarked.

Student Name - Print		
Student Signature	Date	
School Official		



SCHOOL PERFORMANCE FACT SHEET

CALENDAR YEARS 2021 & 2022

Pharmacy Technology, Certificate - (36 Weeks)

On-time Completion Rates (Graduation Rates)

Calendar Year	Number of Students Who Began the Program	Students Available for Graduation	Number of On- Time Graduates	On-Time Completion Rate
2021	20	20	6	30%
2022	21	21	5	24%

Student's Initials:	Date:		_	
Initial only after vo	ou have had suffic	ient time to read	and understand	the information.

Students Completing Within 150% of Published Program Length

Calendar Year	Number of Students Who Began the Program	Students Available for Graduation	150% Graduates	150% Completion Rate
2021	20	20	7	35%
2022	21	21	7	33%

Student's Init	tials:	Date:		
Initial only af	ter you have ha	ad sufficient time to re	ad and understand t	he information.



Job Placement Rates

Calendar Year	Number of Students Who Began the Program	Number of Graduates	Graduates Available for Employment	Graduates Employed in the Field	Placement Rate % Employed in the Field
2021	20	8	7	4	57%
2022	21	9	8	3	38%

You may obtain from the institution a list of the employment positions determined to be in the field for which a student received education and training. Please refer to college catalog or program brochure.

Gainfully Employed Categories

Part-time vs. Full-Time Employment

Calendar Year	Graduate Employed in the Field 20-29 Hours Per Week	Graduates Employed in the Field at Least 30 Hours Per Week	Total Graduates Employed in the Field
2021	0	4	4
2022	0	3	3

Single Position vs. Concurrent Aggregated Position

Calendar Year	Graduate Employed in the Field in a Single Position	Graduates Employed in the Field in Concurrent Aggregated Positions	Total Graduates Employed in the Field
2021	4	0	4
2022	3	0	3



Self-Employed/Freelance Positions

Calendar Year	Graduates Employed who are Self-Employed or Working Freelance	Total Graduates Employed in the Field
2021	0	4
2022	0	3

Institutional Employment

Calendar Year	Graduates Employed in the Field who are Employed by the Institution, an Employer Owned by the Institution, or an Employer who Shares Ownership with the Institution	Total Graduates Employed in the Field
2021	0	4
2022	0	3

Student's Initials	: Date:			
Initial only after y	ou have had sufficien	t time to read an	d understand	the information.

License Examination Passage Rates

Calendar Year	Number of Graduates Taking Exam	Number Who Passed First Available Exam	Number who Failed First Available Exam	Passage Rate
2021	N/A	N/A	N/A	N/A
2022	N/A	N/A	N/A	N/A

Licensure examination passage data is not available from the state agency administering the examination. We are unable to collect data from 9 graduates.

Student's	Initials	: Date:	
Initial only	after y	ou have had suf	ficient time to read and understand the information.



Salary and Wage Information

Annual Salary and Wages Reported for graduates employed in the field

Calendar Year	2021	2022
Graduates Available for Employment	7	8
Graduates Employed in Field	4	3
\$10,001 - \$15,000	0	0
\$15,001 - \$20,000	0	0
\$20,001 - \$25,000	0	0
\$25,001 - \$30,000	0	0
\$30,001 - \$35,000	0	0
\$35,001 - \$40,000	0	0
\$40,001 - \$45,000	0	0
\$45,001 - \$50,000	0	0
\$50,001 - \$55,000	0	0
\$55,001 - \$60,000	0	0
\$60,001 - \$65,000	0	0
\$65,001 - \$70,000	0	0
\$70,001 - \$75,000	0	0
\$75,001 or More	0	0
Salary Not Reported	4	3

A list of sources used to substantiate salary disclosures is available from the school. To obtain this list, please ask an institutional representative.

Student's Initials	: Date:	
Initial only after y	ou have had sufficient time	to read and understand the information.



Cost of Educational Program

Total Charges for the program for students completing on time in 2021: \$19,918 Total charges may be higher for students that do not complete on time. Total Charges for the program for students completing on time in 2022: \$20,561 Total charges may be higher for students that do not complete on time.

Student's Initials:	Date:
Initial only after you have ha	ad sufficient time to read and understand the information.



Student's Initials:

Federal Student Loan Debt

Calendar Year	Most recent three year cohort default rate, as reported by the United States Department of Education. 1	The percentage of enrolled students in 2022 and 2021 receiving federal student loans to pay for this program.		The average amount of federal student loan debt of 2022 and 2021 graduates who took out federal student loans at this institution.
2021	3.3%	63%	75%	\$14,680
2022	0%	60%	89%	\$14,504

¹The percentage of students who defaulted on their federal student loans is called the Cohort Default Rate (CDR). It shows the percentage of this school's students who were more than 270 days (9 months) behind on their federal student loans within three years of when the first payment was due. This is the most recent CDR reported by the U.S. Department of Education.

Initial only after you have had sufficient time to read and	understand the information.
This fact sheet is filed with the Bureau for Private Postsecon information you may have relating to completion rates, place passage rates, this fact sheet contains the information as ca	ment rates, starting salaries, or license exam
Any questions a student may have regarding this fact sheet the institution may be directed to the Bureau for Private Pos Suite 225, Sacramento, CA 95834, www.bppe.ca.gov, toll-fre (916) 263-1897.	tsecondary Education at 1747 N. Market Blvd
My signature below certifies that I have read and understand School Performance Fact Sheet was reviewed and discusse enrollment agreement.	
Student Name - Print	
Student Signature	Date
School Official	Date
	Effective: 11/30/202

©2023 Carrington College. All rights reserved

Date:



Definitions

- "Number of Students Who Began the Program" means the number of students who began a program
 who were scheduled to complete the program within 100% of the published program length within
 the reporting calendar year and excludes all students who cancelled during the cancellation period.
- "Students Available for Graduation" is the number of students who began the program minus the number of students who have died, been incarcerated, or been called to active military duty.
- "Number of On-time Graduates" is the number of students who completed the program within 100% of the published program length within the reporting calendar year.
- "On-time Completion Rate" is the number of on-time graduates divided by the number of students available for graduation.
- "150% Graduates" is the number of students who completed the program within 150% of the program length (includes on-time graduates).
- "150% Completion Rate" is the number of students who completed the program in the reported calendar year within 150% of the published program length, including on-time graduates, divided by the number of students available for graduation.
- "Graduates Available for Employment" means the number of graduates minus the number of graduates unavailable for employment.
- "Graduates Unavailable for Employment" means the graduates who, after graduation, die, become incarcerated, are called to active military duty, are international students that leave the United States or do not have a visa allowing employment in the United States, or are continuing their education in an accredited or bureau-approved postsecondary institution.
- "Graduates Employed in the Field" means graduates who beginning within six months after a student completes the applicable educational program are gainfully employed, whose employment has been reported, and for whom the institution has documented verification of employment. For occupations for which the state requires passing an examination, the six months period begins after the announcement of the examination results for the first examination available after a student completes an applicable educational program.
- "Placement Rate Employed in the Field" is calculated by dividing the number of graduates gainfully employed in the field by the number of graduates available for employment.
- "Number of Graduates Taking Exam" is the number of graduates who took the first available exam
 in the reported calendar year.
- "First Available Exam Date" is the date for the first available exam after a student completed a program.
- "Passage Rate" is calculated by dividing the number of graduates who passed the exam by the number of graduates who took the reported licensing exam.
- "Number Who Passed First Available Exam" is the number of graduates who took and passed the first available licensing exam after completing the program.
- "Salary" is as reported by graduate or graduate's employer.

Effective: 11/30/2023



• "No Salary Information Reported" is the number of graduates for whom, after making reasonable attempts, the school was not able to obtain salary information.



STUDENT'S RIGHT TO CANCEL

Students have the right to cancel the enrollment agreement and obtain a refund of charges paid through attendance at the first class session, or the seventh day after enrollment, whichever is later. If the student has received federal student financial aid funds, the student is entitled to a refund of monies not paid from federal student financial aid program funds.

Cancellation requests must be addressed to the Registrar and presented to Enrollment Services. The notice need not take a particular form but must be signed and dated, show that the applicant no longer wishes to enroll and include the student's contact information (name, address, phone number, email address). Cancellation requests may be hand delivered or submitted by U.S. Mail, email, or fax. If submitted by U.S. Mail, the cancellation is effective on the date postmarked.

Student Name - Print		
Student Signature	Date	
School Official		



SCHOOL PERFORMANCE FACT SHEET

CALENDAR YEARS 2021 & 2022

Surgical Technology, Associate of Science - (64 Weeks)

On-time Completion Rates (Graduation Rates)

Calendar Year	Number of Students Who Began the Program	Students Available for Graduation	Number of On- Time Graduates	On-Time Completion Rate
2021	3	3	2	67%
2022	14	14	11	79%

Student's Initials: _	Date:		
Initial only after you	u have had sufficient ti	ime to read and und	derstand the information.

Students Completing Within 150% of Published Program Length

Calendar Year	Number of Students Who Began the Program	Students Available for Graduation	150% Graduates	150% Completion Rate
2019	7	7	5	71%
2020	2	2	2	100%
2021	3	3	2	67%
2022	14	14	13	93%

Student's Initials	s: Date:			
Initial only after	you have had sufficient	time to read and ur	nderstand the info	rmation.



Job Placement Rates

Calendar Year	Number of Students Who Began the Program	Number of Graduates	Graduates Available for Employment	Graduates Employed in the Field	Placement Rate % Employed in the Field
2021	3	0	N/A	N/A	N/A
2022	14	12	12	8	67%

You may obtain from the institution a list of the employment positions determined to be in the field for which a student received education and training. Please refer to college catalog or program brochure.

Gainfully Employed Categories

Part-time vs. Full-Time Employment

Calendar Year	Graduate Employed in the Field 20-29 Hours Per Week	Graduates Employed in the Field at Least 30 Hours Per Week	Total Graduates Employed in the Field
2021	N/A	N/A	N/A
2022	0	8	8

Single Position vs. Concurrent Aggregated Position

Calendar Year	Graduate Employed in the Field in a Single Position	Graduates Employed in the Field in Concurrent Aggregated Positions	Total Graduates Employed in the Field
2021	N/A	N/A	N/A
2022	8	0	8



Self-Employed/Freelance Positions

Calendar Year	Graduates Employed who are Self-Employed or Working Freelance	Total Graduates Employed in the Field
2021	N/A	N/A
2022	0	8

Institutional Employment

Calendar Year	Graduates Employed in the Field who are Employed by the Institution, an Employer Owned by the Institution, or an Employer who Shares Ownership with the Institution	Total Graduates Employed in the Field
2021	N/A	N/A
2022	0	8

Student's Initials	: Date:			
Initial only after y	ou have had sufficien	t time to read an	d understand	the information.

License Examination Passage Rates

Calendar Year	Number of Graduates Taking Exam	Number Who Passed First Available Exam	Number who Failed First Available Exam	Passage Rate
2021	N/A	N/A	N/A	N/A
2022	N/A	N/A	N/A	N/A

Licensure examination passage data is not available from the state agency administering the examination. We are unable to collect data from 12 graduates.

Student's	Initials	: Date:	
Initial only	after y	ou have had suf	ficient time to read and understand the information.



Salary and Wage Information

Annual Salary and Wages Reported for graduates employed in the field

Calendar Year	2021	2022
Graduates Available for Employment	N/A	12
Graduates Employed in Field	N/A	8
\$10,001 - \$15,000	N/A	0
\$15,001 - \$20,000	N/A	0
\$20,001 - \$25,000	N/A	0
\$25,001 - \$30,000	N/A	0
\$30,001 - \$35,000	N/A	0
\$35,001 - \$40,000	N/A	0
\$40,001 - \$45,000	N/A	0
\$45,001 - \$50,000	N/A	0
\$50,001 - \$55,000	N/A	0
\$55,001 - \$60,000	N/A	0
\$60,001 - \$65,000	N/A	0
\$65,001 - \$70,000	N/A	0
\$70,001 - \$75,000	N/A	1
\$75,001 or More	N/A	0
Salary Not Reported	N/A	7

A list of sources used to substantiate salary disclosures is available from the school. To obtain this list, please ask an institutional representative.

Student's Initials:	Date:			
Initial only after yo	ou have had sufficier	nt time to read and	understand	the information.

Effective: 11/30/2023 ©2023 Carrington College. All rights reserved

CC JOS ST AS Page 4 of 9



Cost of Educational Program

Student's Initials: Date: Initial only after you have had sufficient time to read and understand the information.	
Total charges may be higher for students that do not complete on time.	
Total Charges for the program for students completing on time in 2022: \$44,210	
Total charges may be higher for students that do not complete on time.	
Total Charges for the program for students completing on time in 2021: \$42,021	



Student's Initials:

Federal Student Loan Debt

Calendar Year	Most recent three year cohort default rate, as reported by the United States Department of Education. 1	The percentage of enrolled students in 2022 and 2021 receiving federal student loans to pay for this program.		The average amount of federal student loan debt of 2022 and 2021 graduates who took out federal student loans at this institution.
2021	3.3%	58%	N/A	\$14,680
2022	0%	68%	92%	\$14,504

¹The percentage of students who defaulted on their federal student loans is called the Cohort Default Rate (CDR). It shows the percentage of this school's students who were more than 270 days (9 months) behind on their federal student loans within three years of when the first payment was due. This is the most recent CDR reported by the U.S. Department of Education.

Initial only after you have had sufficient time to read and	understand the information.
This fact sheet is filed with the Bureau for Private Postsecon information you may have relating to completion rates, place passage rates, this fact sheet contains the information as ca	ment rates, starting salaries, or license exam
Any questions a student may have regarding this fact sheet the institution may be directed to the Bureau for Private Pos Suite 225, Sacramento, CA 95834, www.bppe.ca.gov, toll-fre (916) 263-1897.	tsecondary Education at 1747 N. Market Blvd
My signature below certifies that I have read and understand School Performance Fact Sheet was reviewed and discusse enrollment agreement.	
Student Name - Print	
Student Signature	Date
School Official	Date
	Effective: 11/30/202

©2023 Carrington College. All rights reserved

Date:



Definitions

- "Number of Students Who Began the Program" means the number of students who began a program
 who were scheduled to complete the program within 100% of the published program length within
 the reporting calendar year and excludes all students who cancelled during the cancellation period.
- "Students Available for Graduation" is the number of students who began the program minus the number of students who have died, been incarcerated, or been called to active military duty.
- "Number of On-time Graduates" is the number of students who completed the program within 100% of the published program length within the reporting calendar year.
- "On-time Completion Rate" is the number of on-time graduates divided by the number of students available for graduation.
- "150% Graduates" is the number of students who completed the program within 150% of the program length (includes on-time graduates).
- "150% Completion Rate" is the number of students who completed the program in the reported calendar year within 150% of the published program length, including on-time graduates, divided by the number of students available for graduation.
- "Graduates Available for Employment" means the number of graduates minus the number of graduates unavailable for employment.
- "Graduates Unavailable for Employment" means the graduates who, after graduation, die, become
 incarcerated, are called to active military duty, are international students that leave the United States
 or do not have a visa allowing employment in the United States, or are continuing their education in
 an accredited or bureau-approved postsecondary institution.
- "Graduates Employed in the Field" means graduates who beginning within six months after a student completes the applicable educational program are gainfully employed, whose employment has been reported, and for whom the institution has documented verification of employment. For occupations for which the state requires passing an examination, the six months period begins after the announcement of the examination results for the first examination available after a student completes an applicable educational program.
- "Placement Rate Employed in the Field" is calculated by dividing the number of graduates gainfully employed in the field by the number of graduates available for employment.
- "Number of Graduates Taking Exam" is the number of graduates who took the first available exam
 in the reported calendar year.
- "First Available Exam Date" is the date for the first available exam after a student completed a program.
- "Passage Rate" is calculated by dividing the number of graduates who passed the exam by the number of graduates who took the reported licensing exam.
- "Number Who Passed First Available Exam" is the number of graduates who took and passed the first available licensing exam after completing the program.
- "Salary" is as reported by graduate or graduate's employer.

Effective: 11/30/2023



Website: www.carrington.edu

• "No Salary Information Reported" is the number of graduates for whom, after making reasonable attempts, the school was not able to obtain salary information.



STUDENT'S RIGHT TO CANCEL

Students have the right to cancel the enrollment agreement and obtain a refund of charges paid through attendance at the first class session, or the seventh day after enrollment, whichever is later. If the student has received federal student financial aid funds, the student is entitled to a refund of monies not paid from federal student financial aid program funds.

Cancellation requests must be addressed to the Registrar and presented to Enrollment Services. The notice need not take a particular form but must be signed and dated, show that the applicant no longer wishes to enroll and include the student's contact information (name, address, phone number, email address). Cancellation requests may be hand delivered or submitted by U.S. Mail, email, or fax. If submitted by U.S. Mail, the cancellation is effective on the date postmarked.

Student Name - Print	
Student Signature	Date
School Official	



SCHOOL PERFORMANCE FACT SHEET

CALENDAR YEARS 2021 & 2022

Vocational Nursing, Certificate - (48 Weeks)

On-time Completion Rates (Graduation Rates)

Calendar Year	Number of Students Who Began the Program	Students Available for Graduation	Number of On- Time Graduates	On-Time Completion Rate
2021	19	19	6	32%
2022	38	38	26	68%

Student's Initials: _	Date:		
Initial only after vo	u have had sufficient tin	ne to read and under	rstand the information.

Students Completing Within 150% of Published Program Length

Calendar Year	Number of Students Who Began the Program	Students Available for Graduation	150% Graduates	150% Completion Rate
2019	43	43	34	79%
2020	47	47	35	74%
2021	19	19	14	74%
2022	38	38	32	84%

Student's Initials	s: Date:			
Initial only after	you have had sufficient	time to read and ur	nderstand the info	rmation.



Job Placement Rates

Calendar Year	Number of Students Who Began the Program	Number of Graduates	Graduates Available for Employment	Graduates Employed in the Field	Placement Rate % Employed in the Field
2021	19	26	26	13	50%
2022	38	34	33	13	39%

You may obtain from the institution a list of the employment positions determined to be in the field for which a student received education and training. Please refer to college catalog or program brochure. The number of 2021 Graduate(s) Employed in Field in includes 2 Graduate(s) that began their employment with that employer more than six months prior to their graduation date. In each case the graduate attested a material benefit as a result of the completion of the program.

Gainfully Employed Categories

Part-time vs. Full-Time Employment

Calendar Year	Graduate Employed in the Field 20-29 Hours Per Week	Graduates Employed in the Field at Least 30 Hours Per Week	Total Graduates Employed in the Field
2021	0	13	13
2022	1	12	13

Single Position vs. Concurrent Aggregated Position

Calen Yea		Graduate Employed in the Field in a Single Position	Graduates Employed in the Field in Concurrent Aggregated Positions	Total Graduates Employed in the Field
202	1	13	0	13
202	2	13	0	13



Self-Employed/Freelance Positions

Calendar Year	Graduates Employed who are Self-Employed or Working Freelance	Total Graduates Employed in the Field
2021	0	13
2022	0	13

Institutional Employment

Calendar Year	Graduates Employed in the Field who are Employed by the Institution, an Employer Owned by the Institution, or an Employer who Shares Ownership with the Institution	Total Graduates Employed in the Field
2021	0	13
2022	0	13

Student's Initials:	: Date:			
Initial only after v	ou have had sufficient	time to read and	understand th	ne information.

License Examination Passage Rates

Calendar Year	Number of Graduates Taking Exam	Number Who Passed First Available Exam	Number who Failed First Available Exam	Passage Rate
2021	31	25	6	81%
2022	25	17	8	68%

Student's Initia	IS: L)ate:			
Initial only after	r you have had	d sufficient time to	o read and u	inderstand th	e information.



Salary and Wage Information

Annual Salary and Wages Reported for graduates employed in the field

Calendar Year	2021	2022
Graduates Available for Employment	26	33
Graduates Employed in Field	13	13
\$10,001 - \$15,000	0	0
\$15,001 - \$20,000	0	0
\$20,001 - \$25,000	0	0
\$25,001 - \$30,000	0	0
\$30,001 - \$35,000	0	1
\$35,001 - \$40,000	0	0
\$40,001 - \$45,000	0	0
\$45,001 - \$50,000	0	0
\$50,001 - \$55,000	0	0
\$55,001 - \$60,000	1	0
\$60,001 - \$65,000	0	2
\$65,001 - \$70,000	0	1
\$70,001 - \$75,000	0	0
\$75,001 or More	0	0
Salary Not Reported	12	9

A list of sources used to substantiate salary disclosures is available from the school. To obtain this list, please ask an institutional representative.

Student's Initials:	Date:	
Initial only after you	have had sufficient f	time to read and understand the information.



Cost of Educational Program

Student's Initials: Initial only after you have	Date:e had sufficient time to read and understand the information.	
	ner for students that do not complete on time.	
Total Charges for the programme	ram for students completing on time in 2022: \$41,011	
Total charges may be high	ner for students that do not complete on time.	
0 1 0	ram for students completing on time in 2021: \$38,251	
Total Charges for the progr	ram for students completing on time in 2021: \$38,251	



Student's Initials: _____ Date: ____

Federal Student Loan Debt

Calendar Year	Most recent three year cohort default rate, as reported by the United States Department of Education. 1	The percentage of enrolled students in 2022 and 2021 receiving federal student loans to pay for this program.		The average amount of federal student loan debt of 2022 and 2021 graduates who took out federal student loans at this institution.
2021	3.3%	60%	88%	\$14,680
2022	0%	66%	79%	\$14,504

¹The percentage of students who defaulted on their federal student loans is called the Cohort Default Rate (CDR). It shows the percentage of this school's students who were more than 270 days (9 months) behind on their federal student loans within three years of when the first payment was due. This is the most recent CDR reported by the U.S. Department of Education.

Initial only after you have had sufficient time to read and	understand the information.
This fact sheet is filed with the Bureau for Private Postsecon information you may have relating to completion rates, place passage rates, this fact sheet contains the information as call	ment rates, starting salaries, or license exam
Any questions a student may have regarding this fact sheet the institution may be directed to the Bureau for Private Pos Suite 225, Sacramento, CA 95834, www.bppe.ca.gov, toll-fre (916) 263-1897.	tsecondary Education at 1747 N. Market Blvd
My signature below certifies that I have read and understand School Performance Fact Sheet was reviewed and discusse enrollment agreement.	
Student Name - Print	
Student Signature	Date
School Official	Date
	Effective: 11/30/202

©2023 Carrington College. All rights reserved



Definitions

- "Number of Students Who Began the Program" means the number of students who began a program
 who were scheduled to complete the program within 100% of the published program length within
 the reporting calendar year and excludes all students who cancelled during the cancellation period.
- "Students Available for Graduation" is the number of students who began the program minus the number of students who have died, been incarcerated, or been called to active military duty.
- "Number of On-time Graduates" is the number of students who completed the program within 100% of the published program length within the reporting calendar year.
- "On-time Completion Rate" is the number of on-time graduates divided by the number of students available for graduation.
- "150% Graduates" is the number of students who completed the program within 150% of the program length (includes on-time graduates).
- "150% Completion Rate" is the number of students who completed the program in the reported calendar year within 150% of the published program length, including on-time graduates, divided by the number of students available for graduation.
- "Graduates Available for Employment" means the number of graduates minus the number of graduates unavailable for employment.
- "Graduates Unavailable for Employment" means the graduates who, after graduation, die, become incarcerated, are called to active military duty, are international students that leave the United States or do not have a visa allowing employment in the United States, or are continuing their education in an accredited or bureau-approved postsecondary institution.
- "Graduates Employed in the Field" means graduates who beginning within six months after a student completes the applicable educational program are gainfully employed, whose employment has been reported, and for whom the institution has documented verification of employment. For occupations for which the state requires passing an examination, the six months period begins after the announcement of the examination results for the first examination available after a student completes an applicable educational program.
- "Placement Rate Employed in the Field" is calculated by dividing the number of graduates gainfully employed in the field by the number of graduates available for employment.
- "Number of Graduates Taking Exam" is the number of graduates who took the first available exam
 in the reported calendar year.
- "First Available Exam Date" is the date for the first available exam after a student completed a program.
- "Passage Rate" is calculated by dividing the number of graduates who passed the exam by the number of graduates who took the reported licensing exam.
- "Number Who Passed First Available Exam" is the number of graduates who took and passed the first available licensing exam after completing the program.
- "Salary" is as reported by graduate or graduate's employer.

Effective: 11/30/2023



• "No Salary Information Reported" is the number of graduates for whom, after making reasonable attempts, the school was not able to obtain salary information.



STUDENT'S RIGHT TO CANCEL

Students have the right to cancel the enrollment agreement and obtain a refund of charges paid through attendance at the first class session, or the seventh day after enrollment, whichever is later. If the student has received federal student financial aid funds, the student is entitled to a refund of monies not paid from federal student financial aid program funds.

Cancellation requests must be addressed to the Registrar and presented to Enrollment Services. The notice need not take a particular form but must be signed and dated, show that the applicant no longer wishes to enroll and include the student's contact information (name, address, phone number, email address). Cancellation requests may be hand delivered or submitted by U.S. Mail, email, or fax. If submitted by U.S. Mail, the cancellation is effective on the date postmarked.

Student Name - Print	
Student Signature	Date
School Official	



SCHOOL PERFORMANCE FACT SHEET

CALENDAR YEARS 2021 & 2022

Vocational Nursing (Science Emphasis), Associate of Science with Science Emphasis - (64 Weeks)

On-time Completion Rates (Graduation Rates)

Calendar Year	Number of Students Who Began the Program	Students Available for Graduation	Number of On- Time Graduates	On-Time Completion Rate
2021	9	9	4	44%
2022	3	3	2	67%

Student's Initials: _	Date:		
Initial only after vo	u have had sufficient tin	ne to read and under	rstand the information.

Students Completing Within 150% of Published Program Length

Calendar Year	Number of Students Who Began the Program	Students Available for Graduation	150% Graduates	150% Completion Rate
2019	12	12	8	67%
2020	14	14	9	64%
2021	9	9	4	44%
2022	3	3	2	67%

Student's	Initials	s: D)ate:		_		
Initial only	after y	you have had	d sufficient	time to read	and unde	rstand the	e information.



Job Placement Rates

Calendar Year	Number of Students Who Began the Program	Number of Graduates	Graduates Available for Employment	Graduates Employed in the Field	Placement Rate % Employed in the Field
2021	9	3	3	3	100%
2022	3	3	3	1	33%

You may obtain from the institution a list of the employment positions determined to be in the field for which a student received education and training. Please refer to college catalog or program brochure. The number of 2022 Graduate(s) Employed in Field in includes 1 Graduate(s) that began their employment with that employer more than six months prior to their graduation date. The number of 2021 Graduate(s) Employed in Field in includes 3 Graduate(s) that began their employment with that employer more than six months prior to their graduation date. In each case the graduate attested a material benefit as a result of the completion of the program.

Gainfully Employed Categories

Part-time vs. Full-Time Employment

Calendar Year	Graduate Employed in the Field 20-29 Hours Per Week	Graduates Employed in the Field at Least 30 Hours Per Week	Total Graduates Employed in the Field
2021	0	3	3
2022	0	1	1

Single Position vs. Concurrent Aggregated Position

Calendar Year	Graduate Employed in the Field in a Single Position	Graduates Employed in the Field in Concurrent Aggregated Positions	Total Graduates Employed in the Field
2021	3	0	3
2022	1	0	1



Self-Employed/Freelance Positions

Calendar Year	Graduates Employed who are Self-Employed or Working Freelance	Total Graduates Employed in the Field
2021	0	3
2022	0	1

Institutional Employment

Calendar Year	Graduates Employed in the Field who are Employed by the Institution, an Employer Owned by the Institution, or an Employer who Shares Ownership with the Institution	Total Graduates Employed in the Field
2021	0	3
2022	0	1

Student's Initials	: Date:			
Initial only after y	ou have had sufficien	t time to read an	d understand	the information.

License Examination Passage Rates

Calendar Year	Number of Graduates Taking Exam	Number Who Passed First Available Exam	Number who Failed First Available Exam	Passage Rate
2021	N/A	N/A	N/A	N/A
2022	N/A	N/A	N/A	N/A

Licensure examination passage data is not available from the state agency administering the examination. We are unable to collect data from 3 graduates.

Student's Ir	nitials:	Date	ı •				
Initial only a	after y	ou have had su	fficient time to rea	ad and u	inderstand t	the inforr	nation.



Salary and Wage Information

Annual Salary and Wages Reported for graduates employed in the field

Calendar Year	2021	2022
Graduates Available for Employment	3	3
Graduates Employed in Field	3	1
\$10,001 - \$15,000	0	0
\$15,001 - \$20,000	0	0
\$20,001 - \$25,000	0	0
\$25,001 - \$30,000	0	0
\$30,001 - \$35,000	0	0
\$35,001 - \$40,000	0	0
\$40,001 - \$45,000	0	0
\$45,001 - \$50,000	0	0
\$50,001 - \$55,000	0	0
\$55,001 - \$60,000	0	0
\$60,001 - \$65,000	0	0
\$65,001 - \$70,000	0	0
\$70,001 - \$75,000	0	0
\$75,001 or More	0	0
Salary Not Reported	3	1

A list of sources used to substantiate salary disclosures is available from the school. To obtain this list, please ask an institutional representative.

Student's Initials:	Date:	
Initial only after you	have had sufficient f	time to read and understand the information.



Cost of Educational Program



Student's Initials:

Federal Student Loan Debt

Calendar Year	Most recent three year cohort default rate, as reported by the United States Department of Education. 1	The percentage of enrolled students in 2022 and 2021 receiving federal student loans to pay for this program.		The average amount of federal student loan debt of 2022 and 2021 graduates who took out federal student loans at this institution.
2021	3.3%	89%	100%	\$14,680
2022	0%	64%	67%	\$14,504

¹The percentage of students who defaulted on their federal student loans is called the Cohort Default Rate (CDR). It shows the percentage of this school's students who were more than 270 days (9 months) behind on their federal student loans within three years of when the first payment was due. This is the most recent CDR reported by the U.S. Department of Education.

Initial only after you have had sufficient time to read and	understand the information.
This fact sheet is filed with the Bureau for Private Postsecond information you may have relating to completion rates, place passage rates, this fact sheet contains the information as call	ment rates, starting salaries, or license exam
Any questions a student may have regarding this fact sheet the institution may be directed to the Bureau for Private Post Suite 225, Sacramento, CA 95834, www.bppe.ca.gov, toll-fre (916) 263-1897.	secondary Education at 1747 N. Market Blvd
My signature below certifies that I have read and understand School Performance Fact Sheet was reviewed and discusse enrollment agreement.	
Student Name - Print	
Student Signature	Date
School Official	Date
	Effective: 11/30/202

Effective: 11/30/2023 ©2023 Carrington College. All rights reserved

Date:



Definitions

- "Number of Students Who Began the Program" means the number of students who began a program who were scheduled to complete the program within 100% of the published program length within the reporting calendar year and excludes all students who cancelled during the cancellation period.
- "Students Available for Graduation" is the number of students who began the program minus the number of students who have died, been incarcerated, or been called to active military duty.
- "Number of On-time Graduates" is the number of students who completed the program within 100% of the published program length within the reporting calendar year.
- "On-time Completion Rate" is the number of on-time graduates divided by the number of students available for graduation.
- "150% Graduates" is the number of students who completed the program within 150% of the program length (includes on-time graduates).
- "150% Completion Rate" is the number of students who completed the program in the reported calendar year within 150% of the published program length, including on-time graduates, divided by the number of students available for graduation.
- "Graduates Available for Employment" means the number of graduates minus the number of graduates unavailable for employment.
- "Graduates Unavailable for Employment" means the graduates who, after graduation, die, become incarcerated, are called to active military duty, are international students that leave the United States or do not have a visa allowing employment in the United States, or are continuing their education in an accredited or bureau-approved postsecondary institution.
- "Graduates Employed in the Field" means graduates who beginning within six months after a student completes the applicable educational program are gainfully employed, whose employment has been reported, and for whom the institution has documented verification of employment. For occupations for which the state requires passing an examination, the six months period begins after the announcement of the examination results for the first examination available after a student completes an applicable educational program.
- "Placement Rate Employed in the Field" is calculated by dividing the number of graduates gainfully employed in the field by the number of graduates available for employment.
- "Number of Graduates Taking Exam" is the number of graduates who took the first available exam
 in the reported calendar year.
- "First Available Exam Date" is the date for the first available exam after a student completed a program.
- "Passage Rate" is calculated by dividing the number of graduates who passed the exam by the number of graduates who took the reported licensing exam.
- "Number Who Passed First Available Exam" is the number of graduates who took and passed the first available licensing exam after completing the program.
- "Salary" is as reported by graduate or graduate's employer.

Effective: 11/30/2023



Website: www.carrington.edu

• "No Salary Information Reported" is the number of graduates for whom, after making reasonable attempts, the school was not able to obtain salary information.



STUDENT'S RIGHT TO CANCEL

Students have the right to cancel the enrollment agreement and obtain a refund of charges paid through attendance at the first class session, or the seventh day after enrollment, whichever is later. If the student has received federal student financial aid funds, the student is entitled to a refund of monies not paid from federal student financial aid program funds.

Cancellation requests must be addressed to the Registrar and presented to Enrollment Services. The notice need not take a particular form but must be signed and dated, show that the applicant no longer wishes to enroll and include the student's contact information (name, address, phone number, email address). Cancellation requests may be hand delivered or submitted by U.S. Mail, email, or fax. If submitted by U.S. Mail, the cancellation is effective on the date postmarked.

Student Name - Print	
Student Signature	Date
School Official	



SCHOOL PERFORMANCE FACT SHEET

CALENDAR YEARS 2021 & 2022

Veterinary Technology, Associate of Science - (80 Weeks)

On-time Completion Rates (Graduation Rates)

Calendar Year	Number of Students Who Began the Program	Students Available for Graduation	Number of On- Time Graduates	On-Time Completion Rate
2021	71	71	20	28%
2022	52	52	14	27%

Student's Initials:	Date:			
Initial only after yo	ou have had sufficien	t time to read and	d understand	the information.

Students Completing Within 150% of Published Program Length

Calendar Year	Number of Students Who Began the Program	Students Available for Graduation	150% Graduates	150% Completion Rate
2019	79	79	31	39%
2020	54	54	14	26%
2021	71	71	28	39%
2022	52	52	19	37%

Student's Initia	ıls: [Date:			
Initial only afte	r you have had	d sufficient time to r	ead and under	stand the inf	formation.



Job Placement Rates

alendar Year	Number of Students Who Began the Program	Number of Graduates	Graduates Available for Employment	Graduates Employed in the Field	Placement Rate % Employed in the Field
2021	71	25	25	22	88%
2022	52	29	29	25	86%

You may obtain from the institution a list of the employment positions determined to be in the field for which a student received education and training. Please refer to college catalog or program brochure. The number of 2022 Graduate(s) Employed in Field in includes 14 Graduate(s) that began their employment with that employer more than six months prior to their graduation date. The number of 2021 Graduate(s) Employed in Field in includes 11 Graduate(s) that began their employment with that employer more than six months prior to their graduation date. In each case the graduate attested a material benefit as a result of the completion of the program.

Gainfully Employed Categories

Part-time vs. Full-Time Employment

Calendar Year	Graduate Employed in the Field 20-29 Hours Per Week	Graduates Employed in the Field at Least 30 Hours Per Week	Total Graduates Employed in the Field
2021	0	22	22
2022	7	18	25

Single Position vs. Concurrent Aggregated Position

Calendar Year	Graduate Employed in the Field in a Single Position	Graduates Employed in the Field in Concurrent Aggregated Positions	Total Graduates Employed in the Field
2021	22	0	22
2022	25	0	25



Self-Employed/Freelance Positions

Calendar Year	Graduates Employed who are Self-Employed or Working Freelance	Total Graduates Employed in the Field
2021	0	22
2022	0	25

Institutional Employment

Calendar Year	Graduates Employed in the Field who are Employed by the Institution, an Employer Owned by the Institution, or an Employer who Shares Ownership with the Institution	Total Graduates Employed in the Field
2021	0	22
2022	0	25

Student's Initials	: Date:			
Initial only after y	ou have had sufficien	t time to read an	d understand	the information.

License Examination Passage Rates

Calendar Year	Number of Graduates Taking Exam	Number Who Passed First Available Exam	Number who Failed First Available Exam	Passage Rate
2021	N/A	N/A	N/A	N/A
2022	N/A	N/A	N/A	N/A

Licensure examination passage data is not available from the state agency administering the examination. We are unable to collect data from 29 graduates.

Student's	Initials	: Date:	
Initial only	after y	ou have had suf	ficient time to read and understand the information.

Page 3 of 9



Salary and Wage Information

Annual Salary and Wages Reported for graduates employed in the field

Calendar Year	2021	2022
Graduates Available for Employment	25	29
Graduates Employed in Field	22	25
\$10,001 - \$15,000	0	0
\$15,001 - \$20,000	0	0
\$20,001 - \$25,000	0	2
\$25,001 - \$30,000	0	0
\$30,001 - \$35,000	1	0
\$35,001 - \$40,000	0	1
\$40,001 - \$45,000	0	1
\$45,001 - \$50,000	0	0
\$50,001 - \$55,000	0	0
\$55,001 - \$60,000	0	0
\$60,001 - \$65,000	0	0
\$65,001 - \$70,000	0	0
\$70,001 - \$75,000	0	0
\$75,001 or More	0	0
Salary Not Reported	21	21

A list of sources used to substantiate salary disclosures is available from the school. To obtain this list, please ask an institutional representative.

Student's Initials:	Date:	
Initial only after you	have had sufficient f	time to read and understand the information.



Cost of Educational Program

Student's Initials: Da Initial only after you have had s	te:sufficient time to read and understand the information.
Total charges may be higher for s	students that do not complete on time.
Total Charges for the program for	r students completing on time in 2022: \$39,950
Total charges may be higher for s	students that do not complete on time.
Total Charges for the program for	r students completing on time in 2021: \$36,919



Federal Student Loan Debt

Calendar Year	Most recent three year cohort default rate, as reported by the United States Department of Education. 1	The percentage of enrolled students in 2022 and 2021 receiving federal student loans to pay for this program.		The average amount of federal student loan debt of 2022 and 2021 graduates who took out federal student loans at this institution.
2021	3.3%	51%	84%	\$14,680
2022	0%	55%	83%	\$14,504

¹The percentage of students who defaulted on their federal student loans is called the Cohort Default Rate (CDR). It shows the percentage of this school's students who were more than 270 days (9 months) behind on their federal student loans within three years of when the first payment was due. This is the most recent CDR reported by the U.S. Department of Education.

Date:

Initial only after you have had sufficient time to read and	understand the information.
This fact sheet is filed with the Bureau for Private Postsecon information you may have relating to completion rates, place passage rates, this fact sheet contains the information as ca	ment rates, starting salaries, or license exam
Any questions a student may have regarding this fact sheet the institution may be directed to the Bureau for Private Pos Suite 225, Sacramento, CA 95834, www.bppe.ca.gov, toll-fre (916) 263-1897.	tsecondary Education at 1747 N. Market Blvd
My signature below certifies that I have read and understand School Performance Fact Sheet was reviewed and discusse enrollment agreement.	
Student Name - Print	
Student Signature	Date
School Official	Date
	Effective: 11/30/202

©2023 Carrington College. All rights reserved

Student's Initials:



Definitions

- "Number of Students Who Began the Program" means the number of students who began a program
 who were scheduled to complete the program within 100% of the published program length within
 the reporting calendar year and excludes all students who cancelled during the cancellation period.
- "Students Available for Graduation" is the number of students who began the program minus the number of students who have died, been incarcerated, or been called to active military duty.
- "Number of On-time Graduates" is the number of students who completed the program within 100% of the published program length within the reporting calendar year.
- "On-time Completion Rate" is the number of on-time graduates divided by the number of students available for graduation.
- "150% Graduates" is the number of students who completed the program within 150% of the program length (includes on-time graduates).
- "150% Completion Rate" is the number of students who completed the program in the reported calendar year within 150% of the published program length, including on-time graduates, divided by the number of students available for graduation.
- "Graduates Available for Employment" means the number of graduates minus the number of graduates unavailable for employment.
- "Graduates Unavailable for Employment" means the graduates who, after graduation, die, become incarcerated, are called to active military duty, are international students that leave the United States or do not have a visa allowing employment in the United States, or are continuing their education in an accredited or bureau-approved postsecondary institution.
- "Graduates Employed in the Field" means graduates who beginning within six months after a student completes the applicable educational program are gainfully employed, whose employment has been reported, and for whom the institution has documented verification of employment. For occupations for which the state requires passing an examination, the six months period begins after the announcement of the examination results for the first examination available after a student completes an applicable educational program.
- "Placement Rate Employed in the Field" is calculated by dividing the number of graduates gainfully employed in the field by the number of graduates available for employment.
- "Number of Graduates Taking Exam" is the number of graduates who took the first available exam
 in the reported calendar year.
- "First Available Exam Date" is the date for the first available exam after a student completed a program.
- "Passage Rate" is calculated by dividing the number of graduates who passed the exam by the number of graduates who took the reported licensing exam.
- "Number Who Passed First Available Exam" is the number of graduates who took and passed the first available licensing exam after completing the program.
- "Salary" is as reported by graduate or graduate's employer.

Effective: 11/30/2023



• "No Salary Information Reported" is the number of graduates for whom, after making reasonable attempts, the school was not able to obtain salary information.



STUDENT'S RIGHT TO CANCEL

Students have the right to cancel the enrollment agreement and obtain a refund of charges paid through attendance at the first class session, or the seventh day after enrollment, whichever is later. If the student has received federal student financial aid funds, the student is entitled to a refund of monies not paid from federal student financial aid program funds.

Cancellation requests must be addressed to the Registrar and presented to Enrollment Services. The notice need not take a particular form but must be signed and dated, show that the applicant no longer wishes to enroll and include the student's contact information (name, address, phone number, email address). Cancellation requests may be hand delivered or submitted by U.S. Mail, email, or fax. If submitted by U.S. Mail, the cancellation is effective on the date postmarked.

Student Name - Print	
Student Signature	Date
School Official	



SCHOOL PERFORMANCE FACT SHEET

CALENDAR YEARS 2021 & 2022

Dental Assisting, Certificate - (36 Weeks)

On-time Completion Rates (Graduation Rates)

Calendar Year	Number of Students Who Began the Program	Students Available for Graduation	Number of On- Time Graduates	On-Time Completion Rate
2021	58	58	38	66%
2022	86	86	55	64%

Student's Initials: _	Date: _			
Initial only after vo	u have had suff	cient time to read	d and understand	the information.

Students Completing Within 150% of Published Program Length

Calendar Year	Number of Students Who Began the Program	Students Available for Graduation	150% Graduates	150% Completion Rate
2021	58	58	47	81%
2022	86	86	74	86%

Student's Initials	s: Date:	
Initial only after v	you have had sufficient	time to read and understand the information.



Job Placement Rates

Calendar Year	Number of Students Who Began the Program	Number of Graduates	Graduates Available for Employment	Graduates Employed in the Field	Placement Rate % Employed in the Field
2021	58	47	46	39	85%
2022	86	71	69	59	86%

You may obtain from the institution a list of the employment positions determined to be in the field for which a student received education and training. Please refer to college catalog or program brochure. The number of 2022 Graduate(s) Employed in Field in includes 2 Graduate(s) that began their employment with that employer more than six months prior to their graduation date. In each case the graduate attested a material benefit as a result of the completion of the program.

Gainfully Employed Categories

Part-time vs. Full-Time Employment

Calendar Year	Graduate Employed in the Field 20-29 Hours Per Week	Graduates Employed in the Field at Least 30 Hours Per Week	Total Graduates Employed in the Field
2021	4	35	39
2022	5	54	59

Single Position vs. Concurrent Aggregated Position

Calendar Year	Graduate Employed in the Field in a Single Position	Graduates Employed in the Field in Concurrent Aggregated Positions	Total Graduates Employed in the Field
2021	37	2	39
2022	58	1	59



Website: www.carrington.edu

Self-Employed/Freelance Positions

Calendar Year	Graduates Employed who are Self-Employed or Working Freelance	Total Graduates Employed in the Field
2021	0	39
2022	0	59

Institutional Employment

Calendar Year	Graduates Employed in the Field who are Employed by the Institution, an Employer Owned by the Institution, or an Employer who Shares Ownership with the Institution	Total Graduates Employed in the Field
2021	0	39
2022	0	59

Student's Initials	: Date:			
Initial only after y	ou have had sufficien	t time to read an	d understand	the information.

License Examination Passage Rates

Calendar Year	Number of Graduates Taking Exam	Number Who Passed First Available Exam	Number who Failed First Available Exam	Passage Rate
2021	N/A	N/A	N/A	N/A
2022	N/A	N/A	N/A	N/A

Licensure examination passage data is not available from the state agency administering the examination. We are unable to collect data from 71 graduates.

Student's	Initials	: Date:	
Initial only	after y	ou have had suf	ficient time to read and understand the information.



Salary and Wage Information

Annual Salary and Wages Reported for graduates employed in the field

Calendar Year	2021	2022
Graduates Available for Employment	46	69
Graduates Employed in Field	39	59
\$10,001 - \$15,000	0	0
\$15,001 - \$20,000	1	0
\$20,001 - \$25,000	0	1
\$25,001 - \$30,000	0	0
\$30,001 - \$35,000	6	10
\$35,001 - \$40,000	3	14
\$40,001 - \$45,000	2	7
\$45,001 - \$50,000	0	5
\$50,001 - \$55,000	0	0
\$55,001 - \$60,000	0	0
\$60,001 - \$65,000	0	0
\$65,001 - \$70,000	0	0
\$70,001 - \$75,000	0	0
\$75,001 or More	0	0
Salary Not Reported	27	22

A list of sources used to substantiate salary disclosures is available from the school. To obtain this list, please ask an institutional representative.

Student's	Initials	:: Date:	
Initial only	after y	ou have had suff	ficient time to read and understand the information.



Website: www.carrington.edu

Cost of Educational Program

Total Charges for the program for students completing on time in 2021: \$20,831 Total charges may be higher for students that do not complete on time. Total Charges for the program for students completing on time in 2022: \$22,477 Total charges may be higher for students that do not complete on time.

Student's Initials:	Date:
Initial only after you have h	ad sufficient time to read and understand the information.



Student's Initials:

Federal Student Loan Debt

Calendar Year	Most recent three year cohort default rate, as reported by the United States Department of Education. 1	The percentage of enrolled students in 2022 and 2021 receiving federal student loans to pay for this program.		The average amount of federal student loan debt of 2022 and 2021 graduates who took out federal student loans at this institution.
2021	3.3%	74%	89%	\$14,680
2022	0%	70%	85%	\$14,504

¹The percentage of students who defaulted on their federal student loans is called the Cohort Default Rate (CDR). It shows the percentage of this school's students who were more than 270 days (9 months) behind on their federal student loans within three years of when the first payment was due. This is the most recent CDR reported by the U.S. Department of Education.

Initial only after you have had sufficient time to read and	understand the information.
This fact sheet is filed with the Bureau for Private Postsecon information you may have relating to completion rates, place passage rates, this fact sheet contains the information as ca	ment rates, starting salaries, or license exam
Any questions a student may have regarding this fact sheet the institution may be directed to the Bureau for Private Pos Suite 225, Sacramento, CA 95834, www.bppe.ca.gov, toll-fre (916) 263-1897.	tsecondary Education at 1747 N. Market Blvd
My signature below certifies that I have read and understand School Performance Fact Sheet was reviewed and discusse enrollment agreement.	
Student Name - Print	
Student Signature	Date
School Official	Date
	Effective: 11/30/202

Effective: 11/30/2023 ©2023 Carrington College. All rights reserved

Date:

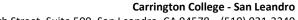


Definitions

- "Number of Students Who Began the Program" means the number of students who began a program
 who were scheduled to complete the program within 100% of the published program length within
 the reporting calendar year and excludes all students who cancelled during the cancellation period.
- "Students Available for Graduation" is the number of students who began the program minus the number of students who have died, been incarcerated, or been called to active military duty.
- "Number of On-time Graduates" is the number of students who completed the program within 100% of the published program length within the reporting calendar year.
- "On-time Completion Rate" is the number of on-time graduates divided by the number of students available for graduation.
- "150% Graduates" is the number of students who completed the program within 150% of the program length (includes on-time graduates).
- "150% Completion Rate" is the number of students who completed the program in the reported calendar year within 150% of the published program length, including on-time graduates, divided by the number of students available for graduation.
- "Graduates Available for Employment" means the number of graduates minus the number of graduates unavailable for employment.
- "Graduates Unavailable for Employment" means the graduates who, after graduation, die, become incarcerated, are called to active military duty, are international students that leave the United States or do not have a visa allowing employment in the United States, or are continuing their education in an accredited or bureau-approved postsecondary institution.
- "Graduates Employed in the Field" means graduates who beginning within six months after a student completes the applicable educational program are gainfully employed, whose employment has been reported, and for whom the institution has documented verification of employment. For occupations for which the state requires passing an examination, the six months period begins after the announcement of the examination results for the first examination available after a student completes an applicable educational program.
- "Placement Rate Employed in the Field" is calculated by dividing the number of graduates gainfully employed in the field by the number of graduates available for employment.
- "Number of Graduates Taking Exam" is the number of graduates who took the first available exam
 in the reported calendar year.
- "First Available Exam Date" is the date for the first available exam after a student completed a program.
- "Passage Rate" is calculated by dividing the number of graduates who passed the exam by the number of graduates who took the reported licensing exam.
- "Number Who Passed First Available Exam" is the number of graduates who took and passed the first available licensing exam after completing the program.
- "Salary" is as reported by graduate or graduate's employer.

Effective: 11/30/2023

©2023 Carrington College. All rights reserved





15555 E 14th Street, Suite 500, San Leandro, CA 94578 (510) 921-3240 Website: www.carrington.edu

 "No Salary Information Reported" is the number of graduates for whom, after making reasonable attempts, the school was not able to obtain salary information.



STUDENT'S RIGHT TO CANCEL

Students have the right to cancel the enrollment agreement and obtain a refund of charges paid through attendance at the first class session, or the seventh day after enrollment, whichever is later. If the student has received federal student financial aid funds, the student is entitled to a refund of monies not paid from federal student financial aid program funds.

Cancellation requests must be addressed to the Registrar and presented to Enrollment Services. The notice need not take a particular form but must be signed and dated, show that the applicant no longer wishes to enroll and include the student's contact information (name, address, phone number, email address). Cancellation requests may be hand delivered or submitted by U.S. Mail, email, or fax. If submitted by U.S. Mail, the cancellation is effective on the date postmarked.

Student Name - Print		
Student Signature	Date	
School Official		



SCHOOL PERFORMANCE FACT SHEET

CALENDAR YEARS 2021 & 2022

Medical Assisting, Certificate - (36 Weeks)

On-time Completion Rates (Graduation Rates)

Calendar Year	Number of Students Who Began the Program	Students Available for Graduation	Number of On- Time Graduates	On-Time Completion Rate
2021	137	137	49	36%
2022	205	205	94	46%

Student's Initials: _	Date: _			
Initial only after vo	u have had suff	cient time to read	d and understand	the information.

Students Completing Within 150% of Published Program Length

Calendar Year	Number of Students Who Began the Program	Students Available for Graduation	150% Graduates	150% Completion Rate
2021	137	137	69	50%
2022	205	205	116	57%

Student's Init	tials:	Date:		
Initial only af	ter you have ha	ad sufficient time to re	ad and understand t	he information.



Job Placement Rates

Calendar Year	Number of Students Who Began the Program	Number of Graduates	Graduates Available for Employment	Graduates Employed in the Field	Placement Rate % Employed in the Field
2021	137	84	79	50	63%
2022	205	123	120	83	69%

You may obtain from the institution a list of the employment positions determined to be in the field for which a student received education and training. Please refer to college catalog or program brochure. The number of 2022 Graduate(s) Employed in Field in includes 3 Graduate(s) that began their employment with that employer more than six months prior to their graduation date. The number of 2021 Graduate(s) Employed in Field in includes 1 Graduate(s) that began their employment with that employer more than six months prior to their graduation date. In each case the graduate attested a material benefit as a result of the completion of the program.

Gainfully Employed Categories

Part-time vs. Full-Time Employment

Calendar Year	Graduate Employed in the Field 20-29 Hours Per Week	Graduates Employed in the Field at Least 30 Hours Per Week	Total Graduates Employed in the Field
2021	2	48	50
2022	8	75	83

Single Position vs. Concurrent Aggregated Position

Calendar Year	Graduate Employed in the Field in a Single Position	Graduates Employed in the Field in Concurrent Aggregated Positions	Total Graduates Employed in the Field
2021	49	1	50
2022	79	4	83





Self-Employed/Freelance Positions

Calendar Year	Graduates Employed who are Self-Employed or Working Freelance	Total Graduates Employed in the Field
2021	0	50
2022	0	83

Institutional Employment

Calendar Year	Graduates Employed in the Field who are Employed by the Institution, an Employer Owned by the Institution, or an Employer who Shares Ownership with the Institution	Total Graduates Employed in the Field
2021	0	50
2022	0	83

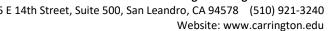
Student's Initials	: Date:			
Initial only after y	ou have had sufficien	t time to read an	d understand	the information.

License Examination Passage Rates

Calendar Year	Number of Graduates Taking Exam	Number Who Passed First Available Exam	Number who Failed First Available Exam	Passage Rate
2021	N/A	N/A	N/A	N/A
2022	N/A	N/A	N/A	N/A

Licensure examination passage data is not available from the state agency administering the examination. We are unable to collect data from 123 graduates.

Student's	Initials	: Date:	
Initial only	after y	ou have had suf	ficient time to read and understand the information.





Salary and Wage Information

Annual Salary and Wages Reported for graduates employed in the field

Calendar Year	2021	2022
Graduates Available for Employment	79	120
Graduates Employed in Field	50	83
\$10,001 - \$15,000	0	0
\$15,001 - \$20,000	0	2
\$20,001 - \$25,000	0	2
\$25,001 - \$30,000	2	2
\$30,001 - \$35,000	3	7
\$35,001 - \$40,000	5	3
\$40,001 - \$45,000	1	10
\$45,001 - \$50,000	1	9
\$50,001 - \$55,000	2	9
\$55,001 - \$60,000	0	0
\$60,001 - \$65,000	0	0
\$65,001 - \$70,000	0	0
\$70,001 - \$75,000	0	0
\$75,001 or More	0	0
Salary Not Reported	36	39

A list of sources used to substantiate salary disclosures is available from the school. To obtain this list, please ask an institutional representative.

Student's Initials	: Date:	
Initial only after y	ou have had sufficient time	to read and understand the information.



Cost of Educational Program

Total Charges for the program for students completing on time in 2021: \$19,918 Total charges may be higher for students that do not complete on time. Total Charges for the program for students completing on time in 2022: \$20,759 Total charges may be higher for students that do not complete on time.

Student's Initials:	Date:
Initial only after you have ha	ad sufficient time to read and understand the information.



Federal Student Loan Debt

Calendar Year	Most recent three year cohort default rate, as reported by the United States Department of Education. 1	The percentage of enrolled students in 2022 and 2021 receiving federal student loans to pay for this program.		The average amount of federal student loan debt of 2022 and 2021 graduates who took out federal student loans at this institution.
2021	3.3%	59%	88%	\$14,680
2022	0%	62%	83%	\$14,504

¹The percentage of students who defaulted on their federal student loans is called the Cohort Default Rate (CDR). It shows the percentage of this school's students who were more than 270 days (9 months) behind on their federal student loans within three years of when the first payment was due. This is the most recent CDR reported by the U.S. Department of Education.

Initial only after you have had sufficient time to read and	I understand the information.
This fact sheet is filed with the Bureau for Private Postsecon information you may have relating to completion rates, place passage rates, this fact sheet contains the information as car	ement rates, starting salaries, or license exam
Any questions a student may have regarding this fact sheet the institution may be directed to the Bureau for Private Pos Suite 225, Sacramento, CA 95834, www.bppe.ca.gov, toll-fre (916) 263-1897.	tsecondary Education at 1747 N. Market Blvc
My signature below certifies that I have read and understand School Performance Fact Sheet was reviewed and discusse enrollment agreement.	
Student Name - Print	
Student Signature	Date
School Official	Date
	Effective: 11/30/202

©2023 Carrington College. All rights reserved

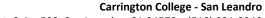
Student's Initials: _____ Date: ____



Definitions

- "Number of Students Who Began the Program" means the number of students who began a program
 who were scheduled to complete the program within 100% of the published program length within
 the reporting calendar year and excludes all students who cancelled during the cancellation period.
- "Students Available for Graduation" is the number of students who began the program minus the number of students who have died, been incarcerated, or been called to active military duty.
- "Number of On-time Graduates" is the number of students who completed the program within 100% of the published program length within the reporting calendar year.
- "On-time Completion Rate" is the number of on-time graduates divided by the number of students available for graduation.
- "150% Graduates" is the number of students who completed the program within 150% of the program length (includes on-time graduates).
- "150% Completion Rate" is the number of students who completed the program in the reported calendar year within 150% of the published program length, including on-time graduates, divided by the number of students available for graduation.
- "Graduates Available for Employment" means the number of graduates minus the number of graduates unavailable for employment.
- "Graduates Unavailable for Employment" means the graduates who, after graduation, die, become incarcerated, are called to active military duty, are international students that leave the United States or do not have a visa allowing employment in the United States, or are continuing their education in an accredited or bureau-approved postsecondary institution.
- "Graduates Employed in the Field" means graduates who beginning within six months after a student completes the applicable educational program are gainfully employed, whose employment has been reported, and for whom the institution has documented verification of employment. For occupations for which the state requires passing an examination, the six months period begins after the announcement of the examination results for the first examination available after a student completes an applicable educational program.
- "Placement Rate Employed in the Field" is calculated by dividing the number of graduates gainfully employed in the field by the number of graduates available for employment.
- "Number of Graduates Taking Exam" is the number of graduates who took the first available exam
 in the reported calendar year.
- "First Available Exam Date" is the date for the first available exam after a student completed a program.
- "Passage Rate" is calculated by dividing the number of graduates who passed the exam by the number of graduates who took the reported licensing exam.
- "Number Who Passed First Available Exam" is the number of graduates who took and passed the first available licensing exam after completing the program.
- "Salary" is as reported by graduate or graduate's employer.

Effective: 11/30/2023





15555 E 14th Street, Suite 500, San Leandro, CA 94578 (510) 921-3240 Website: www.carrington.edu

• "No Salary Information Reported" is the number of graduates for whom, after making reasonable attempts, the school was not able to obtain salary information.

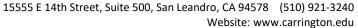


STUDENT'S RIGHT TO CANCEL

Students have the right to cancel the enrollment agreement and obtain a refund of charges paid through attendance at the first class session, or the seventh day after enrollment, whichever is later. If the student has received federal student financial aid funds, the student is entitled to a refund of monies not paid from federal student financial aid program funds.

Cancellation requests must be addressed to the Registrar and presented to Enrollment Services. The notice need not take a particular form but must be signed and dated, show that the applicant no longer wishes to enroll and include the student's contact information (name, address, phone number, email address). Cancellation requests may be hand delivered or submitted by U.S. Mail, email, or fax. If submitted by U.S. Mail, the cancellation is effective on the date postmarked.

Student Name - Print		
Student Signature	 Date	
School Official	 	





SCHOOL PERFORMANCE FACT SHEET

CALENDAR YEARS 2021 & 2022

Pharmacy Technology, Certificate - (36 Weeks)

On-time Completion Rates (Graduation Rates)

Calendar Year	Number of Students Who Began the Program	Students Available for Graduation	Number of On- Time Graduates	On-Time Completion Rate
2021	17	17	1	6%
2022	20	20	9	45%

Student's Initials:	Date:			
Initial only after vo	ou have had sufficient t	ime to read and	understand the	information.

Students Completing Within 150% of Published Program Length

Calendar Year	Number of Students Who Began the Program	Students Available for Graduation	150% Graduates	150% Completion Rate
2021	17	17	6	35%
2022	20	20	10	50%

Student's Initials	s: Date:	
Initial only after v	you have had sufficient	time to read and understand the information.



Job Placement Rates

Calendar Year	Number of Students Who Began the Program	Number of Graduates	Graduates Available for Employment	Graduates Employed in the Field	Placement Rate % Employed in the Field
2021	17	6	5	3	60%
2022	20	12	12	5	42%

You may obtain from the institution a list of the employment positions determined to be in the field for which a student received education and training. Please refer to college catalog or program brochure.

Gainfully Employed Categories

Part-time vs. Full-Time Employment

Calendar Year	Graduate Employed in the Field 20-29 Hours Per Week	Graduates Employed in the Field at Least 30 Hours Per Week	Total Graduates Employed in the Field
2021	0	3	3
2022	0	5	5

Single Position vs. Concurrent Aggregated Position

Calendar Year	Graduate Employed in the Field in a Single Position	Graduates Employed in the Field in Concurrent Aggregated Positions	Total Graduates Employed in the Field
2021	3	0	3
2022	5	0	5

Self-Employed/Freelance Positions

Calendar Year	Graduates Employed who are Self-Employed or Working Freelance	Total Graduates Employed in the Field
2021	0	3
2022	0	5

Institutional Employment

Calendar Year	Graduates Employed in the Field who are Employed by the Institution, an Employer Owned by the Institution, or an Employer who Shares Ownership with the Institution	Total Graduates Employed in the Field
2021	0	3
2022	0	5

Student's Initials	: Date:			
Initial only after y	ou have had sufficien	t time to read an	d understand	the information.

License Examination Passage Rates

Calendar Year	Number of Graduates Taking Exam	Number Who Passed First Available Exam	Number who Failed First Available Exam	Passage Rate
2021	N/A	N/A	N/A	N/A
2022	N/A	N/A	N/A	N/A

Licensure examination passage data is not available from the state agency administering the examination. We are unable to collect data from 12 graduates.

Student's	Initials	: Date:	
Initial only	after y	ou have had suf	ficient time to read and understand the information.



Salary and Wage Information

Annual Salary and Wages Reported for graduates employed in the field

Calendar Year	2021	2022
Graduates Available for Employment	5	12
Graduates Employed in Field	3	5
\$10,001 - \$15,000	0	0
\$15,001 - \$20,000	0	0
\$20,001 - \$25,000	0	0
\$25,001 - \$30,000	0	0
\$30,001 - \$35,000	0	0
\$35,001 - \$40,000	1	0
\$40,001 - \$45,000	0	0
\$45,001 - \$50,000	0	0
\$50,001 - \$55,000	0	0
\$55,001 - \$60,000	0	0
\$60,001 - \$65,000	0	0
\$65,001 - \$70,000	0	0
\$70,001 - \$75,000	0	0
\$75,001 or More	0	0
Salary Not Reported	2	5

A list of sources used to substantiate salary disclosures is available from the school. To obtain this list, please ask an institutional representative.

Student's Initials:	: Date:	
Initial only after y	ou have had sufficient time t	o read and understand the information.



15555 E 14th Street, Suite 500, San Leandro, CA 94578 (510) 921-3240 Website: www.carrington.edu

Cost of Educational Program

Total Charges for the program for students completing on time in 2021: \$19,918 Total charges may be higher for students that do not complete on time. Total Charges for the program for students completing on time in 2022: \$20,561 Total charges may be higher for students that do not complete on time.

Student's Initials:	Date:
Initial only after you have ha	ad sufficient time to read and understand the information.



Student's Initials:

Federal Student Loan Debt

Calendar Year	Most recent three year cohort default rate, as reported by the United States Department of Education. 1	The percentage of enrolled students in 2022 and 2021 receiving federal student loans to pay for this program.		The average amount of federal student loan debt of 2022 and 2021 graduates who took out federal student loans at this institution.
2021	3.3%	72%	100%	\$14,680
2022	0%	73%	83%	\$14,504

¹The percentage of students who defaulted on their federal student loans is called the Cohort Default Rate (CDR). It shows the percentage of this school's students who were more than 270 days (9 months) behind on their federal student loans within three years of when the first payment was due. This is the most recent CDR reported by the U.S. Department of Education.

Initial only after you have had sufficient time to read and	understand the information.
This fact sheet is filed with the Bureau for Private Postsecon information you may have relating to completion rates, place passage rates, this fact sheet contains the information as ca	ment rates, starting salaries, or license exam
Any questions a student may have regarding this fact sheet the institution may be directed to the Bureau for Private Pos Suite 225, Sacramento, CA 95834, www.bppe.ca.gov, toll-fre (916) 263-1897.	tsecondary Education at 1747 N. Market Blvd
My signature below certifies that I have read and understand School Performance Fact Sheet was reviewed and discusse enrollment agreement.	
Student Name - Print	
Student Signature	Date
School Official	Date
	Effective: 11/30/202

Effective: 11/30/2023 ©2023 Carrington College. All rights reserved

Date:

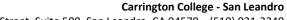


Definitions

- "Number of Students Who Began the Program" means the number of students who began a program who were scheduled to complete the program within 100% of the published program length within the reporting calendar year and excludes all students who cancelled during the cancellation period.
- "Students Available for Graduation" is the number of students who began the program minus the number of students who have died, been incarcerated, or been called to active military duty.
- "Number of On-time Graduates" is the number of students who completed the program within 100% of the published program length within the reporting calendar year.
- "On-time Completion Rate" is the number of on-time graduates divided by the number of students available for graduation.
- "150% Graduates" is the number of students who completed the program within 150% of the program length (includes on-time graduates).
- "150% Completion Rate" is the number of students who completed the program in the reported calendar year within 150% of the published program length, including on-time graduates, divided by the number of students available for graduation.
- "Graduates Available for Employment" means the number of graduates minus the number of graduates unavailable for employment.
- "Graduates Unavailable for Employment" means the graduates who, after graduation, die, become incarcerated, are called to active military duty, are international students that leave the United States or do not have a visa allowing employment in the United States, or are continuing their education in an accredited or bureau-approved postsecondary institution.
- "Graduates Employed in the Field" means graduates who beginning within six months after a student completes the applicable educational program are gainfully employed, whose employment has been reported, and for whom the institution has documented verification of employment. For occupations for which the state requires passing an examination, the six months period begins after the announcement of the examination results for the first examination available after a student completes an applicable educational program.
- "Placement Rate Employed in the Field" is calculated by dividing the number of graduates gainfully employed in the field by the number of graduates available for employment.
- "Number of Graduates Taking Exam" is the number of graduates who took the first available exam
 in the reported calendar year.
- "First Available Exam Date" is the date for the first available exam after a student completed a program.
- "Passage Rate" is calculated by dividing the number of graduates who passed the exam by the number of graduates who took the reported licensing exam.
- "Number Who Passed First Available Exam" is the number of graduates who took and passed the first available licensing exam after completing the program.
- "Salary" is as reported by graduate or graduate's employer.

Effective: 11/30/2023

©2023 Carrington College. All rights reserved





15555 E 14th Street, Suite 500, San Leandro, CA 94578 (510) 921-3240 Website: www.carrington.edu

 "No Salary Information Reported" is the number of graduates for whom, after making reasonable attempts, the school was not able to obtain salary information.



STUDENT'S RIGHT TO CANCEL

Students have the right to cancel the enrollment agreement and obtain a refund of charges paid through attendance at the first class session, or the seventh day after enrollment, whichever is later. If the student has received federal student financial aid funds, the student is entitled to a refund of monies not paid from federal student financial aid program funds.

Cancellation requests must be addressed to the Registrar and presented to Enrollment Services. The notice need not take a particular form but must be signed and dated, show that the applicant no longer wishes to enroll and include the student's contact information (name, address, phone number, email address). Cancellation requests may be hand delivered or submitted by U.S. Mail, email, or fax. If submitted by U.S. Mail, the cancellation is effective on the date postmarked.

Student Name - Print		
Student Signature	Date	
School Official		



SCHOOL PERFORMANCE FACT SHEET

CALENDAR YEARS 2021 & 2022

Veterinary Technology, Associate of Science - (80 Weeks)

On-time Completion Rates (Graduation Rates)

Calendar Year	Number of Students Who Began the Program	Students Available for Graduation	Number of On- Time Graduates	On-Time Completion Rate
2021	61	61	11	18%
2022	27	27	7	26%

Student's Initials:	Date:			
Initial only after yo	ou have had sufficien	t time to read and	d understand	the information.

Students Completing Within 150% of Published Program Length

Calendar Year	Number of Students Who Began the Program	Students Available for Graduation	150% Graduates	150% Completion Rate
2019	51	51	22	43%
2020	30	29	18	62%
2021	61	61	17	28%
2022	27	27	12	44%

Student's Initials	s: Date:			
Initial only after	you have had sufficient	time to read and ur	nderstand the info	rmation.



Job Placement Rates

Calendar Year	Number of Students Who Began the Program	Number of Graduates	Graduates Available for Employment	Graduates Employed in the Field	Placement Rate % Employed in the Field
2021	61	19	19	16	84%
2022	27	17	17	16	94%

You may obtain from the institution a list of the employment positions determined to be in the field for which a student received education and training. Please refer to college catalog or program brochure. The number of 2022 Graduate(s) Employed in Field in includes 4 Graduate(s) that began their employment with that employer more than six months prior to their graduation date. The number of 2021 Graduate(s) Employed in Field in includes 6 Graduate(s) that began their employment with that employer more than six months prior to their graduation date. In each case the graduate attested a material benefit as a result of the completion of the program.

Gainfully Employed Categories

Part-time vs. Full-Time Employment

Calendar Year	Graduate Employed in the Field 20-29 Hours Per Week	Graduates Employed in the Field at Least 30 Hours Per Week	Total Graduates Employed in the Field
2021	2	14	16
2022	1	15	16

Single Position vs. Concurrent Aggregated Position

Calendar Year	Graduate Employed in the Field in a Single Position	Graduates Employed in the Field in Concurrent Aggregated Positions	Total Graduates Employed in the Field
2021	16	0	16
2022	15	1	16



Self-Employed/Freelance Positions

Calendar Year	Graduates Employed who are Self-Employed or Working Freelance	Total Graduates Employed in the Field
2021	0	16
2022	0	16

Institutional Employment

Calendar Year	Graduates Employed in the Field who are Employed by the Institution, an Employer Owned by the Institution, or an Employer who Shares Ownership with the Institution	Total Graduates Employed in the Field
2021	0	16
2022	0	16

Student's Initials	: Date:			
Initial only after y	ou have had sufficien	t time to read an	d understand	the information.

License Examination Passage Rates

Calendar Year	Number of Graduates Taking Exam	Number Who Passed First Available Exam	Number who Failed First Available Exam	Passage Rate
2021	N/A	N/A	N/A	N/A
2022	N/A	N/A	N/A	N/A

Licensure examination passage data is not available from the state agency administering the examination. We are unable to collect data from 17 graduates.

Student's	Initials	: Date:	
Initial only	after y	ou have had suff	icient time to read and understand the information.



Salary and Wage Information

Annual Salary and Wages Reported for graduates employed in the field

Calendar Year	2021	2022
Graduates Available for Employment	19	17
Graduates Employed in Field	16	16
\$10,001 - \$15,000	1	0
\$15,001 - \$20,000	1	0
\$20,001 - \$25,000	0	0
\$25,001 - \$30,000	1	1
\$30,001 - \$35,000	4	1
\$35,001 - \$40,000	2	1
\$40,001 - \$45,000	0	0
\$45,001 - \$50,000	0	0
\$50,001 - \$55,000	0	0
\$55,001 - \$60,000	0	0
\$60,001 - \$65,000	0	0
\$65,001 - \$70,000	0	0
\$70,001 - \$75,000	0	0
\$75,001 or More	0	0
Salary Not Reported	7	13

A list of sources used to substantiate salary disclosures is available from the school. To obtain this list, please ask an institutional representative.

Student's Initials:	: Date:	
Initial only after y	ou have had suff	cient time to read and understand the information.



15555 E 14th Street, Suite 500, San Leandro, CA 94578 (510) 921-3240 Website: www.carrington.edu

Cost of Educational Program

Student's Initials: Initial only after you have	Date: had sufficient time to read and understand the information.	
	am for students completing on time in 2022: \$39,950 or for students that do not complete on time.	
0 , 0	· ·	
Total charges may be highe	r for students that do not complete on time.	
Total Charges for the progra	am for students completing on time in 2021: \$36,919	



Student's Initials:

Website: www.carrington.edu

Federal Student Loan Debt

Calendar Year	Most recent three year cohort default rate, as reported by the United States Department of Education. 1	The percentage of enrolled students in 2022 and 2021 receiving federal student loans to pay for this program.		The average amount of federal student loan debt of 2022 and 2021 graduates who took out federal student loans at this institution.
2021	3.3%	65%	74%	\$14,680
2022	0%	65%	82%	\$14,504

¹The percentage of students who defaulted on their federal student loans is called the Cohort Default Rate (CDR). It shows the percentage of this school's students who were more than 270 days (9 months) behind on their federal student loans within three years of when the first payment was due. This is the most recent CDR reported by the U.S. Department of Education.

Date:

Initial only after you have had sufficient time to read and	understand the information.
This fact sheet is filed with the Bureau for Private Postsecon information you may have relating to completion rates, place passage rates, this fact sheet contains the information as ca	ment rates, starting salaries, or license exam
Any questions a student may have regarding this fact sheet the institution may be directed to the Bureau for Private Pos Suite 225, Sacramento, CA 95834, www.bppe.ca.gov, toll-fre (916) 263-1897.	tsecondary Education at 1747 N. Market Blvd
My signature below certifies that I have read and understand School Performance Fact Sheet was reviewed and discusse enrollment agreement.	
Student Name - Print	
Student Signature	Date
School Official	Date
	Effective: 11/30/202



Definitions

- "Number of Students Who Began the Program" means the number of students who began a program who were scheduled to complete the program within 100% of the published program length within the reporting calendar year and excludes all students who cancelled during the cancellation period.
- "Students Available for Graduation" is the number of students who began the program minus the number of students who have died, been incarcerated, or been called to active military duty.
- "Number of On-time Graduates" is the number of students who completed the program within 100% of the published program length within the reporting calendar year.
- "On-time Completion Rate" is the number of on-time graduates divided by the number of students available for graduation.
- "150% Graduates" is the number of students who completed the program within 150% of the program length (includes on-time graduates).
- "150% Completion Rate" is the number of students who completed the program in the reported calendar year within 150% of the published program length, including on-time graduates, divided by the number of students available for graduation.
- "Graduates Available for Employment" means the number of graduates minus the number of graduates unavailable for employment.
- "Graduates Unavailable for Employment" means the graduates who, after graduation, die, become incarcerated, are called to active military duty, are international students that leave the United States or do not have a visa allowing employment in the United States, or are continuing their education in an accredited or bureau-approved postsecondary institution.
- "Graduates Employed in the Field" means graduates who beginning within six months after a student completes the applicable educational program are gainfully employed, whose employment has been reported, and for whom the institution has documented verification of employment. For occupations for which the state requires passing an examination, the six months period begins after the announcement of the examination results for the first examination available after a student completes an applicable educational program.
- "Placement Rate Employed in the Field" is calculated by dividing the number of graduates gainfully employed in the field by the number of graduates available for employment.
- "Number of Graduates Taking Exam" is the number of graduates who took the first available exam
 in the reported calendar year.
- "First Available Exam Date" is the date for the first available exam after a student completed a program.
- "Passage Rate" is calculated by dividing the number of graduates who passed the exam by the number of graduates who took the reported licensing exam.
- "Number Who Passed First Available Exam" is the number of graduates who took and passed the first available licensing exam after completing the program.
- "Salary" is as reported by graduate or graduate's employer.

Effective: 11/30/2023



15555 E 14th Street, Suite 500, San Leandro, CA 94578 (510) 921-3240 Website: www.carrington.edu

• "No Salary Information Reported" is the number of graduates for whom, after making reasonable attempts, the school was not able to obtain salary information.



STUDENT'S RIGHT TO CANCEL

Students have the right to cancel the enrollment agreement and obtain a refund of charges paid through attendance at the first class session, or the seventh day after enrollment, whichever is later. If the student has received federal student financial aid funds, the student is entitled to a refund of monies not paid from federal student financial aid program funds.

Cancellation requests must be addressed to the Registrar and presented to Enrollment Services. The notice need not take a particular form but must be signed and dated, show that the applicant no longer wishes to enroll and include the student's contact information (name, address, phone number, email address). Cancellation requests may be hand delivered or submitted by U.S. Mail, email, or fax. If submitted by U.S. Mail, the cancellation is effective on the date postmarked.

Student Name - Print		
Student Signature	Date	
School Official		



SCHOOL PERFORMANCE FACT SHEET

CALENDAR YEARS 2021 & 2022

Veterinary Technology, Associate of Science - (80 Weeks)

On-time Completion Rates (Graduation Rates)

Calendar Year	Number of Students Who Began the Program	Students Available for Graduation	Number of On- Time Graduates	On-Time Completion Rate
2021	96	96	15	16%
2022	101	101	22	22%

Student's Initials:	Date:			
Initial only after yo	ou have had sufficien	t time to read and	d understand	the information.

Students Completing Within 150% of Published Program Length

Calendar Year	Number of Students Who Began the Program	Students Available for Graduation	150% Graduates	150% Completion Rate
2019	142	142	49	35%
2020	58	58	20	34%
2021	96	96	32	33%
2022	101	101	31	31%

Student's	Initials	s: D)ate:		_		
Initial only	after y	you have had	d sufficient	time to read	and unde	rstand the	e information.



Job Placement Rates

Calendai Year	Number of Students Who Began the Program	Number of Graduates	Graduates Available for Employment	Graduates Employed in the Field	Placement Rate % Employed in the Field
2021	96	37	37	33	89%
2022	101	43	43	29	67%

You may obtain from the institution a list of the employment positions determined to be in the field for which a student received education and training. Please refer to college catalog or program brochure. The number of 2022 Graduate(s) Employed in Field in includes 9 Graduate(s) that began their employment with that employer more than six months prior to their graduation date. The number of 2021 Graduate(s) Employed in Field in includes 16 Graduate(s) that began their employment with that employer more than six months prior to their graduation date. In each case the graduate attested a material benefit as a result of the completion of the program.

Gainfully Employed Categories

Part-time vs. Full-Time Employment

Calendar Year	Graduate Employed in the Field 20-29 Hours Per Week	Graduates Employed in the Field at Least 30 Hours Per Week	Total Graduates Employed in the Field
2021	4	29	33
2022	5	24	29

Single Position vs. Concurrent Aggregated Position

Calendar Year	Graduate Employed in the Field in a Single Position	Graduates Employed in the Field in Concurrent Aggregated Positions	Total Graduates Employed in the Field
2021	33	0	33
2022	28	1	29



Self-Employed/Freelance Positions

Calendar Year	Graduates Employed who are Self-Employed or Working Freelance	Total Graduates Employed in the Field
2021	0	33
2022	0	29

Institutional Employment

Calendar Year	Graduates Employed in the Field who are Employed by the Institution, an Employer Owned by the Institution, or an Employer who Shares Ownership with the Institution	Total Graduates Employed in the Field
2021	0	33
2022	0	29

Student's Initials	: Date:			
Initial only after y	ou have had sufficien	t time to read an	d understand	the information.

License Examination Passage Rates

Calendar Year	Number of Graduates Taking Exam	Number Who Passed First Available Exam	Number who Failed First Available Exam	Passage Rate
2021	N/A	N/A	N/A	N/A
2022	N/A	N/A	N/A	N/A

Licensure examination passage data is not available from the state agency administering the examination. We are unable to collect data from 43 graduates.

Student's Initials	: Date:	
Initial only after y	ou have had sufficient time to	o read and understand the information.



Salary and Wage Information

Annual Salary and Wages Reported for graduates employed in the field

Calendar Year	2021	2022
Graduates Available for Employment	37	43
Graduates Employed in Field	33	29
\$10,001 - \$15,000	0	1
\$15,001 - \$20,000	1	3
\$20,001 - \$25,000	3	0
\$25,001 - \$30,000	10	9
\$30,001 - \$35,000	11	8
\$35,001 - \$40,000	0	2
\$40,001 - \$45,000	0	0
\$45,001 - \$50,000	1	0
\$50,001 - \$55,000	0	0
\$55,001 - \$60,000	0	0
\$60,001 - \$65,000	0	0
\$65,001 - \$70,000	0	0
\$70,001 - \$75,000	0	0
\$75,001 or More	0	0
Salary Not Reported	7	6

A list of sources used to substantiate salary disclosures is available from the school. To obtain this list, please ask an institutional representative.

Student's Initials:	Date:	
Initial only after you	have had sufficient f	time to read and understand the information.



Cost of Educational Program

Student's Initials: Initial only after you have	Date: had sufficient time to read and understand the information.
	er for students that do not complete on time.
Total Charges for the progra	am for students completing on time in 2022: \$39,950
Total charges may be higher	er for students that do not complete on time.
	am for students completing on time in 2021: \$36,919



Federal Student Loan Debt

Calendar Year	Most recent three year cohort default rate, as reported by the United States Department of Education. 1	The percentage of enrolled students in 2022 and 2021 receiving federal student loans to pay for this program.		The average amount of federal student loan debt of 2022 and 2021 graduates who took out federal student loans at this institution.
2021	3.3%	60%	92%	\$14,680
2022	0%	65%	84%	\$14,504

¹The percentage of students who defaulted on their federal student loans is called the Cohort Default Rate (CDR). It shows the percentage of this school's students who were more than 270 days (9 months) behind on their federal student loans within three years of when the first payment was due. This is the most recent CDR reported by the U.S. Department of Education.

Initial only after you have had sufficient time to read and	d understand the information.
This fact sheet is filed with the Bureau for Private Postsecon information you may have relating to completion rates, place passage rates, this fact sheet contains the information as care	ement rates, starting salaries, or license exam
Any questions a student may have regarding this fact sheet the institution may be directed to the Bureau for Private Pos Suite 225, Sacramento, CA 95834, www.bppe.ca.gov, toll-fre (916) 263-1897.	stsecondary Education at 1747 N. Market Blvd
My signature below certifies that I have read and understand School Performance Fact Sheet was reviewed and discusse enrollment agreement.	
Student Name - Print	_
Student Signature	Date
School Official	Date Effective: 11/30/202

Effective: 11/30/2023 ©2023 Carrington College. All rights reserved

Student's Initials: _____ Date: ____



Definitions

- "Number of Students Who Began the Program" means the number of students who began a program who were scheduled to complete the program within 100% of the published program length within the reporting calendar year and excludes all students who cancelled during the cancellation period.
- "Students Available for Graduation" is the number of students who began the program minus the number of students who have died, been incarcerated, or been called to active military duty.
- "Number of On-time Graduates" is the number of students who completed the program within 100% of the published program length within the reporting calendar year.
- "On-time Completion Rate" is the number of on-time graduates divided by the number of students available for graduation.
- "150% Graduates" is the number of students who completed the program within 150% of the program length (includes on-time graduates).
- "150% Completion Rate" is the number of students who completed the program in the reported calendar year within 150% of the published program length, including on-time graduates, divided by the number of students available for graduation.
- "Graduates Available for Employment" means the number of graduates minus the number of graduates unavailable for employment.
- "Graduates Unavailable for Employment" means the graduates who, after graduation, die, become incarcerated, are called to active military duty, are international students that leave the United States or do not have a visa allowing employment in the United States, or are continuing their education in an accredited or bureau-approved postsecondary institution.
- "Graduates Employed in the Field" means graduates who beginning within six months after a student completes the applicable educational program are gainfully employed, whose employment has been reported, and for whom the institution has documented verification of employment. For occupations for which the state requires passing an examination, the six months period begins after the announcement of the examination results for the first examination available after a student completes an applicable educational program.
- "Placement Rate Employed in the Field" is calculated by dividing the number of graduates gainfully employed in the field by the number of graduates available for employment.
- "Number of Graduates Taking Exam" is the number of graduates who took the first available exam
 in the reported calendar year.
- "First Available Exam Date" is the date for the first available exam after a student completed a program.
- "Passage Rate" is calculated by dividing the number of graduates who passed the exam by the number of graduates who took the reported licensing exam.
- "Number Who Passed First Available Exam" is the number of graduates who took and passed the first available licensing exam after completing the program.
- "Salary" is as reported by graduate or graduate's employer.

Effective: 11/30/2023



• "No Salary Information Reported" is the number of graduates for whom, after making reasonable attempts, the school was not able to obtain salary information.



STUDENT'S RIGHT TO CANCEL

Students have the right to cancel the enrollment agreement and obtain a refund of charges paid through attendance at the first class session, or the seventh day after enrollment, whichever is later. If the student has received federal student financial aid funds, the student is entitled to a refund of monies not paid from federal student financial aid program funds.

Cancellation requests must be addressed to the Registrar and presented to Enrollment Services. The notice need not take a particular form but must be signed and dated, show that the applicant no longer wishes to enroll and include the student's contact information (name, address, phone number, email address). Cancellation requests may be hand delivered or submitted by U.S. Mail, email, or fax. If submitted by U.S. Mail, the cancellation is effective on the date postmarked.

Student Name - Print		
Student Signature	Date	
School Official		



SCHOOL PERFORMANCE FACT SHEET

CALENDAR YEARS 2021 & 2022

Dental Assisting, Certificate - (36 Weeks)

On-time Completion Rates (Graduation Rates)

Calendar Year	Number of Students Who Began the Program	Students Available for Graduation	Number of On- Time Graduates	On-Time Completion Rate
2021	45	45	21	47%
2022	65	65	29	45%

Student's Initials: _	Date: _			
Initial only after vo	u have had suff	cient time to read	d and understand	the information.

Students Completing Within 150% of Published Program Length

Calendar Year	Number of Students Who Began the Program	Students Available for Graduation	150% Graduates	150% Completion Rate
2021	45	45	26	58%
2022	65	65	33	51%

Student's Initials	s: Date:	
Initial only after v	you have had sufficient	time to read and understand the information.



Job Placement Rates

Calendar Year	Number of Students Who Began the Program	Number of Graduates	Graduates Available for Employment	Graduates Employed in the Field	Placement Rate % Employed in the Field
2021	45	23	23	17	74%
2022	65	40	38	29	76%

You may obtain from the institution a list of the employment positions determined to be in the field for which a student received education and training. Please refer to college catalog or program brochure. The number of 2022 Graduate(s) Employed in Field in includes 2 Graduate(s) that began their employment with that employer more than six months prior to their graduation date. The number of 2021 Graduate(s) Employed in Field in includes 1 Graduate(s) that began their employment with that employer more than six months prior to their graduation date. In each case the graduate attested a material benefit as a result of the completion of the program.

Gainfully Employed Categories

Part-time vs. Full-Time Employment

Calendar Year	Graduate Employed in the Field 20-29 Hours Per Week	Graduates Employed in the Field at Least 30 Hours Per Week	Total Graduates Employed in the Field
2021	4	13	17
2022	3	26	29

Single Position vs. Concurrent Aggregated Position

Calendar Year	Graduate Employed in the Field in a Single Position	Graduates Employed in the Field in Concurrent Aggregated Positions	Total Graduates Employed in the Field
2021	17	0	17
2022	29	0	29



Self-Employed/Freelance Positions

Calendar Year	Graduates Employed who are Self-Employed or Working Freelance	Total Graduates Employed in the Field
2021	0	17
2022	0	29

Institutional Employment

Calendar Year	Graduates Employed in the Field who are Employed by the Institution, an Employer Owned by the Institution, or an Employer who Shares Ownership with the Institution	Total Graduates Employed in the Field
2021	0	17
2022	0	29

Student's Initials	: Date:			
Initial only after y	ou have had sufficien	t time to read an	d understand	the information.

License Examination Passage Rates

Calendar Year	Number of Graduates Taking Exam	Number Who Passed First Available Exam	Number who Failed First Available Exam	Passage Rate
2021	N/A	N/A	N/A	N/A
2022	N/A	N/A	N/A	N/A

Licensure examination passage data is not available from the state agency administering the examination. We are unable to collect data from 40 graduates.

Student's	Initials	: Date:	
Initial only	after y	ou have had suf	ficient time to read and understand the information.



Salary and Wage Information

Annual Salary and Wages Reported for graduates employed in the field

Calendar Year	2021	2022
Graduates Available for Employment	23	38
Graduates Employed in Field	17	29
\$10,001 - \$15,000	0	0
\$15,001 - \$20,000	0	0
\$20,001 - \$25,000	1	0
\$25,001 - \$30,000	1	0
\$30,001 - \$35,000	3	1
\$35,001 - \$40,000	2	0
\$40,001 - \$45,000	0	0
\$45,001 - \$50,000	0	0
\$50,001 - \$55,000	0	0
\$55,001 - \$60,000	0	0
\$60,001 - \$65,000	0	0
\$65,001 - \$70,000	0	0
\$70,001 - \$75,000	0	0
\$75,001 or More	0	0
Salary Not Reported	10	28

A list of sources used to substantiate salary disclosures is available from the school. To obtain this list, please ask an institutional representative.

Student's Initials	: Date:	
Initial only after y	ou have had sufficient time	to read and understand the information.



Cost of Educational Program

Total Charges for the program for students completing on time in 2021: \$20,831 Total charges may be higher for students that do not complete on time. Total Charges for the program for students completing on time in 2022: \$22,477 Total charges may be higher for students that do not complete on time.

Student's Initials:	Date:
Initial only after you have ha	ad sufficient time to read and understand the information.



Federal Student Loan Debt

Calendar Year	Most recent three year cohort default rate, as reported by the United States Department of Education. 1	The percentage of enrolled students in 2022 and 2021 receiving federal student loans to pay for this program.		The average amount of federal student loan debt of 2022 and 2021 graduates who took out federal student loans at this institution.
2021	3.3%	61%	83%	\$14,680
2021 2022	3.3% 0%	61% 59%	83% 78%	\$14,680 \$14,504

¹The percentage of students who defaulted on their federal student loans is called the Cohort Default Rate (CDR). It shows the percentage of this school's students who were more than 270 days (9 months) behind on their federal student loans within three years of when the first payment was due. This is the most recent CDR reported by the U.S. Department of Education.

Date:

Initial only after you have had sufficient time to read and	understand the information.
This fact sheet is filed with the Bureau for Private Postsecon information you may have relating to completion rates, place passage rates, this fact sheet contains the information as ca	ment rates, starting salaries, or license exam
Any questions a student may have regarding this fact sheet the institution may be directed to the Bureau for Private Pos Suite 225, Sacramento, CA 95834, www.bppe.ca.gov, toll-fre (916) 263-1897.	tsecondary Education at 1747 N. Market Blvd
My signature below certifies that I have read and understand School Performance Fact Sheet was reviewed and discusse enrollment agreement.	
Student Name - Print	
Student Signature	Date
School Official	Date
	Effective: 11/30/202

Effective: 11/30/2023 ©2023 Carrington College. All rights reserved

Student's Initials:



Definitions

- "Number of Students Who Began the Program" means the number of students who began a program who were scheduled to complete the program within 100% of the published program length within the reporting calendar year and excludes all students who cancelled during the cancellation period.
- "Students Available for Graduation" is the number of students who began the program minus the number of students who have died, been incarcerated, or been called to active military duty.
- "Number of On-time Graduates" is the number of students who completed the program within 100% of the published program length within the reporting calendar year.
- "On-time Completion Rate" is the number of on-time graduates divided by the number of students available for graduation.
- "150% Graduates" is the number of students who completed the program within 150% of the program length (includes on-time graduates).
- "150% Completion Rate" is the number of students who completed the program in the reported calendar year within 150% of the published program length, including on-time graduates, divided by the number of students available for graduation.
- "Graduates Available for Employment" means the number of graduates minus the number of graduates unavailable for employment.
- "Graduates Unavailable for Employment" means the graduates who, after graduation, die, become incarcerated, are called to active military duty, are international students that leave the United States or do not have a visa allowing employment in the United States, or are continuing their education in an accredited or bureau-approved postsecondary institution.
- "Graduates Employed in the Field" means graduates who beginning within six months after a student completes the applicable educational program are gainfully employed, whose employment has been reported, and for whom the institution has documented verification of employment. For occupations for which the state requires passing an examination, the six months period begins after the announcement of the examination results for the first examination available after a student completes an applicable educational program.
- "Placement Rate Employed in the Field" is calculated by dividing the number of graduates gainfully employed in the field by the number of graduates available for employment.
- "Number of Graduates Taking Exam" is the number of graduates who took the first available exam
 in the reported calendar year.
- "First Available Exam Date" is the date for the first available exam after a student completed a program.
- "Passage Rate" is calculated by dividing the number of graduates who passed the exam by the number of graduates who took the reported licensing exam.
- "Number Who Passed First Available Exam" is the number of graduates who took and passed the first available licensing exam after completing the program.
- "Salary" is as reported by graduate or graduate's employer.

Effective: 11/30/2023



• "No Salary Information Reported" is the number of graduates for whom, after making reasonable attempts, the school was not able to obtain salary information.



STUDENT'S RIGHT TO CANCEL

Students have the right to cancel the enrollment agreement and obtain a refund of charges paid through attendance at the first class session, or the seventh day after enrollment, whichever is later. If the student has received federal student financial aid funds, the student is entitled to a refund of monies not paid from federal student financial aid program funds.

Cancellation requests must be addressed to the Registrar and presented to Enrollment Services. The notice need not take a particular form but must be signed and dated, show that the applicant no longer wishes to enroll and include the student's contact information (name, address, phone number, email address). Cancellation requests may be hand delivered or submitted by U.S. Mail, email, or fax. If submitted by U.S. Mail, the cancellation is effective on the date postmarked.

Student Name - Print		
Student Signature	Date	
School Official		



SCHOOL PERFORMANCE FACT SHEET

CALENDAR YEARS 2021 & 2022

Medical Assisting, Certificate - (36 Weeks)

On-time Completion Rates (Graduation Rates)

Calendar Year	Number of Students Who Began the Program	Students Available for Graduation	Number of On- Time Graduates	On-Time Completion Rate
2021	94	94	47	50%
2022	152	152	83	55%

Student's Initials: _	Date: _			
Initial only after vo	u have had suff	cient time to read	d and understand	the information.

Students Completing Within 150% of Published Program Length

Calendar Year	Number of Students Who Began the Program	Students Available for Graduation	150% Graduates	150% Completion Rate
2021	94	94	58	62%
2022	152	152	104	68%

Student's Init	tials:	Date:		
Initial only af	ter you have ha	ad sufficient time to re	ad and understand t	he information.



Job Placement Rates

Calendar Year	Number of Students Who Began the Program	Number of Graduates	Graduates Available for Employment	Graduates Employed in the Field	Placement Rate % Employed in the Field
2021	94	60	59	37	63%
2022	152	106	101	44	44%

You may obtain from the institution a list of the employment positions determined to be in the field for which a student received education and training. Please refer to college catalog or program brochure. The number of 2022 Graduate(s) Employed in Field in includes 1 Graduate(s) that began their employment with that employer more than six months prior to their graduation date. In each case the graduate attested a material benefit as a result of the completion of the program.

Gainfully Employed Categories

Part-time vs. Full-Time Employment

Calendar Year	Graduate Employed in the Field 20-29 Hours Per Week	Graduates Employed in the Field at Least 30 Hours Per Week	Total Graduates Employed in the Field
2021	3	34	37
2022	3	41	44

Single Position vs. Concurrent Aggregated Position

	endar 'ear	Graduate Employed in the Field in a Single Position	Graduates Employed in the Field in Concurrent Aggregated Positions	Total Graduates Employed in the Field
2	021	36	1	37
2	022	42	2	44



Self-Employed/Freelance Positions

Calendar Year	Graduates Employed who are Self-Employed or Working Freelance	Total Graduates Employed in the Field
2021	0	37
2022	0	44

Institutional Employment

Calendar Year	Graduates Employed in the Field who are Employed by the Institution, an Employer Owned by the Institution, or an Employer who Shares Ownership with the Institution	Total Graduates Employed in the Field
2021	0	37
2022	0	44

Student's Initials	: Date:			
Initial only after y	ou have had sufficien	t time to read an	d understand	the information.

License Examination Passage Rates

Calendar Year	Number of Graduates Taking Exam	Number Who Passed First Available Exam	Number who Failed First Available Exam	Passage Rate
2021	N/A	N/A	N/A	N/A
2022	N/A	N/A	N/A	N/A

Licensure examination passage data is not available from the state agency administering the examination. We are unable to collect data from 106 graduates.

Student's	Initials	: Date:	
Initial only	after y	ou have had suf	ficient time to read and understand the information.



Salary and Wage Information

Annual Salary and Wages Reported for graduates employed in the field

Calendar Year	2021	2022
Graduates Available for Employment	59	101
Graduates Employed in Field	37	44
\$10,001 - \$15,000	0	0
\$15,001 - \$20,000	1	0
\$20,001 - \$25,000	1	0
\$25,001 - \$30,000	2	0
\$30,001 - \$35,000	5	0
\$35,001 - \$40,000	3	2
\$40,001 - \$45,000	2	2
\$45,001 - \$50,000	0	1
\$50,001 - \$55,000	0	0
\$55,001 - \$60,000	0	1
\$60,001 - \$65,000	0	0
\$65,001 - \$70,000	0	0
\$70,001 - \$75,000	0	0
\$75,001 or More	0	0
Salary Not Reported	23	38

A list of sources used to substantiate salary disclosures is available from the school. To obtain this list, please ask an institutional representative.

Student's	Initials	:: Date:	
Initial only	, after y	ou have had suff	ficient time to read and understand the information.



Cost of Educational Program

Total Charges for the program for students completing on time in 2021: \$19,918 Total charges may be higher for students that do not complete on time. Total Charges for the program for students completing on time in 2022: \$20,759 Total charges may be higher for students that do not complete on time.

Student's Initials:	Date:
Initial only after you have ha	ad sufficient time to read and understand the information.



Student's Initials:

Federal Student Loan Debt

Calendar Year	Most recent three year cohort default rate, as reported by the United States Department of Education. 1	The percentage of enrolled students in 2022 and 2021 receiving federal student loans to pay for this program.		The average amount of federal student loan debt of 2022 and 2021 graduates who took out federal student loans at this institution.
2021	3.3%	59%	93%	\$14,680
2022	0%	53%	73%	\$14,504

¹The percentage of students who defaulted on their federal student loans is called the Cohort Default Rate (CDR). It shows the percentage of this school's students who were more than 270 days (9 months) behind on their federal student loans within three years of when the first payment was due. This is the most recent CDR reported by the U.S. Department of Education.

Date:

Initial only after you have had sufficient time to read and	understand the information.
This fact sheet is filed with the Bureau for Private Postsecond information you may have relating to completion rates, place passage rates, this fact sheet contains the information as cal	ment rates, starting salaries, or license exam
Any questions a student may have regarding this fact sheet the institution may be directed to the Bureau for Private Post Suite 225, Sacramento, CA 95834, www.bppe.ca.gov, toll-fre (916) 263-1897.	tsecondary Education at 1747 N. Market Blvd,
My signature below certifies that I have read and understand School Performance Fact Sheet was reviewed and discussed enrollment agreement.	
Student Name - Print	
Student Signature	Date
School Official	Date
	Effective: 11/30/2023



Definitions

- "Number of Students Who Began the Program" means the number of students who began a program who were scheduled to complete the program within 100% of the published program length within the reporting calendar year and excludes all students who cancelled during the cancellation period.
- "Students Available for Graduation" is the number of students who began the program minus the number of students who have died, been incarcerated, or been called to active military duty.
- "Number of On-time Graduates" is the number of students who completed the program within 100% of the published program length within the reporting calendar year.
- "On-time Completion Rate" is the number of on-time graduates divided by the number of students available for graduation.
- "150% Graduates" is the number of students who completed the program within 150% of the program length (includes on-time graduates).
- "150% Completion Rate" is the number of students who completed the program in the reported calendar year within 150% of the published program length, including on-time graduates, divided by the number of students available for graduation.
- "Graduates Available for Employment" means the number of graduates minus the number of graduates unavailable for employment.
- "Graduates Unavailable for Employment" means the graduates who, after graduation, die, become incarcerated, are called to active military duty, are international students that leave the United States or do not have a visa allowing employment in the United States, or are continuing their education in an accredited or bureau-approved postsecondary institution.
- "Graduates Employed in the Field" means graduates who beginning within six months after a student completes the applicable educational program are gainfully employed, whose employment has been reported, and for whom the institution has documented verification of employment. For occupations for which the state requires passing an examination, the six months period begins after the announcement of the examination results for the first examination available after a student completes an applicable educational program.
- "Placement Rate Employed in the Field" is calculated by dividing the number of graduates gainfully employed in the field by the number of graduates available for employment.
- "Number of Graduates Taking Exam" is the number of graduates who took the first available exam
 in the reported calendar year.
- "First Available Exam Date" is the date for the first available exam after a student completed a program.
- "Passage Rate" is calculated by dividing the number of graduates who passed the exam by the number of graduates who took the reported licensing exam.
- "Number Who Passed First Available Exam" is the number of graduates who took and passed the first available licensing exam after completing the program.
- "Salary" is as reported by graduate or graduate's employer.

Effective: 11/30/2023



• "No Salary Information Reported" is the number of graduates for whom, after making reasonable attempts, the school was not able to obtain salary information.



STUDENT'S RIGHT TO CANCEL

Students have the right to cancel the enrollment agreement and obtain a refund of charges paid through attendance at the first class session, or the seventh day after enrollment, whichever is later. If the student has received federal student financial aid funds, the student is entitled to a refund of monies not paid from federal student financial aid program funds.

Cancellation requests must be addressed to the Registrar and presented to Enrollment Services. The notice need not take a particular form but must be signed and dated, show that the applicant no longer wishes to enroll and include the student's contact information (name, address, phone number, email address). Cancellation requests may be hand delivered or submitted by U.S. Mail, email, or fax. If submitted by U.S. Mail, the cancellation is effective on the date postmarked.

Student Name - Print		
Student Signature	 Date	
School Official	 	





SCHOOL PERFORMANCE FACT SHEET

CALENDAR YEARS 2021 & 2022

Pharmacy Technology, Certificate - (36 Weeks)

On-time Completion Rates (Graduation Rates)

Calendar Year	Number of Students Who Began the Program	Students Available for Graduation	Number of On- Time Graduates	On-Time Completion Rate
2021	14	14	8	57%
2022	22	22	7	32%

Student's Initials:	Date:		_	
Initial only after vo	ou have had suffic	ient time to read	and understand	the information.

Students Completing Within 150% of Published Program Length

Calendar Year	Number of Students Who Began the Program	Students Available for Graduation	150% Graduates	150% Completion Rate
2021	14	14	9	64%
2022	22	22	10	45%

Student's Initials	s: Date:	
Initial only after v	you have had sufficient	time to read and understand the information.

Job Placement Rates

Calendar Year	Number of Students Who Began the Program	Number of Graduates	Graduates Available for Employment	Graduates Employed in the Field	Placement Rate % Employed in the Field
2021	14	10	10	6	60%
2022	22	9	9	5	56%

You may obtain from the institution a list of the employment positions determined to be in the field for which a student received education and training. Please refer to college catalog or program brochure.

Gainfully Employed Categories

Part-time vs. Full-Time Employment

Calendar Year	Graduate Employed in the Field 20-29 Hours Per Week	Graduates Employed in the Field at Least 30 Hours Per Week	Total Graduates Employed in the Field
2021	1	5	6
2022	0	5	5

Single Position vs. Concurrent Aggregated Position

Calendar Year	Graduate Employed in the Field in a Single Position	Graduates Employed in the Field in Concurrent Aggregated Positions	Total Graduates Employed in the Field
2021	6	0	6
2022	5	0	5



Self-Employed/Freelance Positions

Calendar Year	Graduates Employed who are Self-Employed or Working Freelance	Total Graduates Employed in the Field
2021	0	6
2022	0	5

Institutional Employment

Calendar Year	Graduates Employed in the Field who are Employed by the Institution, an Employer Owned by the Institution, or an Employer who Shares Ownership with the Institution	Total Graduates Employed in the Field
2021	0	6
2022	0	5

Student's Initials	: Date:			
Initial only after y	ou have had sufficien	t time to read an	d understand	the information.

License Examination Passage Rates

Calendar Year	Number of Graduates Taking Exam	Number Who Passed First Available Exam	Number who Failed First Available Exam	Passage Rate
2021	N/A	N/A	N/A	N/A
2022	N/A	N/A	N/A	N/A

Licensure examination passage data is not available from the state agency administering the examination. We are unable to collect data from 9 graduates.

Student's	Initials	: Date:	
Initial only	after y	ou have had suf	ficient time to read and understand the information.



Salary and Wage Information

Annual Salary and Wages Reported for graduates employed in the field

Calendar Year	2021	2022
Graduates Available for Employment	10	9
Graduates Employed in Field	6	5
\$10,001 - \$15,000	0	0
\$15,001 - \$20,000	1	0
\$20,001 - \$25,000	0	0
\$25,001 - \$30,000	2	0
\$30,001 - \$35,000	1	0
\$35,001 - \$40,000	0	0
\$40,001 - \$45,000	0	0
\$45,001 - \$50,000	0	0
\$50,001 - \$55,000	0	0
\$55,001 - \$60,000	0	0
\$60,001 - \$65,000	0	0
\$65,001 - \$70,000	0	0
\$70,001 - \$75,000	0	0
\$75,001 or More	0	0
Salary Not Reported	2	5

A list of sources used to substantiate salary disclosures is available from the school. To obtain this list, please ask an institutional representative.

Student's	Initials	:: Date:	
Initial only	after y	ou have had suff	ficient time to read and understand the information.



Cost of Educational Program

Total Charges for the program for students completing on time in 2021: \$19,918 Total charges may be higher for students that do not complete on time. Total Charges for the program for students completing on time in 2022: \$20,561 Total charges may be higher for students that do not complete on time.

Student's Initials:	Date:
Initial only after you have ha	ad sufficient time to read and understand the information.



Federal Student Loan Debt

Calendar Year	Most recent three year cohort default rate, as reported by the United States Department of Education. 1	The percentage of enrolled students in 2022 and 2021 receiving federal student loans to pay for this program.		The average amount of federal student loan debt of 2022 and 2021 graduates who took out federal student loans at this institution.
2021	3.3%	54%	80%	\$14,680
2022	0%	48%	67%	\$14,504

¹The percentage of students who defaulted on their federal student loans is called the Cohort Default Rate (CDR). It shows the percentage of this school's students who were more than 270 days (9 months) behind on their federal student loans within three years of when the first payment was due. This is the most recent CDR reported by the U.S. Department of Education.

Initial only after you have had sufficient time to read and	understand the information.
This fact sheet is filed with the Bureau for Private Postsecon- information you may have relating to completion rates, place passage rates, this fact sheet contains the information as cal	ment rates, starting salaries, or license exam
Any questions a student may have regarding this fact sheet the institution may be directed to the Bureau for Private Post Suite 225, Sacramento, CA 95834, www.bppe.ca.gov, toll-fre (916) 263-1897.	tsecondary Education at 1747 N. Market Blvd
My signature below certifies that I have read and understand School Performance Fact Sheet was reviewed and discusse enrollment agreement.	
Student Name - Print	
Student Signature	Date
School Official	Date
	Effective: 11/30/202

Effective: 11/30/2023 ©2023 Carrington College. All rights reserved

Student's Initials: _____ Date: ____



Definitions

- "Number of Students Who Began the Program" means the number of students who began a program who were scheduled to complete the program within 100% of the published program length within the reporting calendar year and excludes all students who cancelled during the cancellation period.
- "Students Available for Graduation" is the number of students who began the program minus the number of students who have died, been incarcerated, or been called to active military duty.
- "Number of On-time Graduates" is the number of students who completed the program within 100% of the published program length within the reporting calendar year.
- "On-time Completion Rate" is the number of on-time graduates divided by the number of students available for graduation.
- "150% Graduates" is the number of students who completed the program within 150% of the program length (includes on-time graduates).
- "150% Completion Rate" is the number of students who completed the program in the reported calendar year within 150% of the published program length, including on-time graduates, divided by the number of students available for graduation.
- "Graduates Available for Employment" means the number of graduates minus the number of graduates unavailable for employment.
- "Graduates Unavailable for Employment" means the graduates who, after graduation, die, become incarcerated, are called to active military duty, are international students that leave the United States or do not have a visa allowing employment in the United States, or are continuing their education in an accredited or bureau-approved postsecondary institution.
- "Graduates Employed in the Field" means graduates who beginning within six months after a student completes the applicable educational program are gainfully employed, whose employment has been reported, and for whom the institution has documented verification of employment. For occupations for which the state requires passing an examination, the six months period begins after the announcement of the examination results for the first examination available after a student completes an applicable educational program.
- "Placement Rate Employed in the Field" is calculated by dividing the number of graduates gainfully employed in the field by the number of graduates available for employment.
- "Number of Graduates Taking Exam" is the number of graduates who took the first available exam
 in the reported calendar year.
- "First Available Exam Date" is the date for the first available exam after a student completed a program.
- "Passage Rate" is calculated by dividing the number of graduates who passed the exam by the number of graduates who took the reported licensing exam.
- "Number Who Passed First Available Exam" is the number of graduates who took and passed the first available licensing exam after completing the program.
- "Salary" is as reported by graduate or graduate's employer.

Effective: 11/30/2023



• "No Salary Information Reported" is the number of graduates for whom, after making reasonable attempts, the school was not able to obtain salary information.



STUDENT'S RIGHT TO CANCEL

Students have the right to cancel the enrollment agreement and obtain a refund of charges paid through attendance at the first class session, or the seventh day after enrollment, whichever is later. If the student has received federal student financial aid funds, the student is entitled to a refund of monies not paid from federal student financial aid program funds.

Cancellation requests must be addressed to the Registrar and presented to Enrollment Services. The notice need not take a particular form but must be signed and dated, show that the applicant no longer wishes to enroll and include the student's contact information (name, address, phone number, email address). Cancellation requests may be hand delivered or submitted by U.S. Mail, email, or fax. If submitted by U.S. Mail, the cancellation is effective on the date postmarked.

Student Name - Print		
Student Signature	 Date	
School Official	 	



SCHOOL PERFORMANCE FACT SHEET

CALENDAR YEARS 2021 & 2022

Physical Therapist Assistant, Associate of Science - (80 Weeks)

On-time Completion Rates (Graduation Rates)

Calendar Year	Number of Students Who Began the Program	Students Available for Graduation	Number of On- Time Graduates	On-Time Completion Rate
2021	24	24	19	79%
2022	25	25	22	88%

Student's Initials:	Date:			
Initial only after yo	ou have had sufficien	t time to read and	d understand	the information.

Students Completing Within 150% of Published Program Length

Calendar Year	Number of Students Who Began the Program	Students Available for Graduation	150% Graduates	150% Completion Rate
2019	24	24	22	92%
2020	24	24	20	83%
2021	24	24	20	83%
2022	25	25	22	88%

Student's	Initials	s: D)ate:		_		
Initial only	after y	you have had	d sufficient	time to read	and unde	rstand the	e information.

Job Placement Rates

Calendar Year	Number of Students Who Began the Program	Number of Graduates	Graduates Available for Employment	Graduates Employed in the Field	Placement Rate % Employed in the Field
2021	24	21	21	13	62%
2022	25	22	22	14	64%

You may obtain from the institution a list of the employment positions determined to be in the field for which a student received education and training. Please refer to college catalog or program brochure.

Gainfully Employed Categories

Part-time vs. Full-Time Employment

Calendar Year	Graduate Employed in the Field 20-29 Hours Per Week	Graduates Employed in the Field at Least 30 Hours Per Week	Total Graduates Employed in the Field
2021	0	13	13
2022	0	14	14

Single Position vs. Concurrent Aggregated Position

Calendar Year	Graduate Employed in the Field in a Single Position	Graduates Employed in the Field in Concurrent Aggregated Positions	Total Graduates Employed in the Field
2021	13	0	13
2022	14	0	14



Self-Employed/Freelance Positions

Calendar Year	Graduates Employed who are Self-Employed or Working Freelance	Total Graduates Employed in the Field
2021	0	13
2022	0	14

Institutional Employment

Calendar Year	Graduates Employed in the Field who are Employed by the Institution, an Employer Owned by the Institution, or an Employer who Shares Ownership with the Institution	Total Graduates Employed in the Field
2021	0	13
2022	0	14

Student's Initials	: Date:			
Initial only after y	ou have had sufficien	t time to read an	d understand	the information.

License Examination Passage Rates

Calendar Year	Number of Graduates Taking Exam	Number Who Passed First Available Exam	Number who Failed First Available Exam	Passage Rate
2021	20	19	1	95%
2022	22	18	4	82%

Student's	Initials): l	Date:					
Initial only	after y	you have ha	d sufficient	time to re	ad and ı	understan	d the i	nformation.



Salary and Wage Information

Annual Salary and Wages Reported for graduates employed in the field

Calendar Year	2021	2022
Graduates Available for Employment	21	22
Graduates Employed in Field	13	14
\$10,001 - \$15,000	0	0
\$15,001 - \$20,000	0	0
\$20,001 - \$25,000	0	0
\$25,001 - \$30,000	0	0
\$30,001 - \$35,000	0	0
\$35,001 - \$40,000	0	0
\$40,001 - \$45,000	0	0
\$45,001 - \$50,000	0	0
\$50,001 - \$55,000	1	0
\$55,001 - \$60,000	0	1
\$60,001 - \$65,000	2	0
\$65,001 - \$70,000	0	0
\$70,001 - \$75,000	0	0
\$75,001 or More	0	0
Salary Not Reported	10	13

A list of sources used to substantiate salary disclosures is available from the school. To obtain this list, please ask an institutional representative.

Student's Initials:	Date:	
Initial only after you	have had sufficient f	time to read and understand the information.



Cost of Educational Program

Student's Initials: Date: Initial only after you have had sufficient time to read and understand the information.	
Total charges may be higher for students that do not complete on time.	
Total Charges for the program for students completing on time in 2022: \$50,878	
Total charges may be higher for students that do not complete on time.	
Total Charges for the program for students completing on time in 2021: \$48,825	



Student's Initials:

Federal Student Loan Debt

Calendar Year	Most recent three year cohort default rate, as reported by the United States Department of Education. 1	The percentage of enrolled students in 2022 and 2021 receiving federal student loans to pay for this program.		The average amount of federal student loan debt of 2022 and 2021 graduates who took out federal student loans at this institution.
2021	3.3%	70%	86%	\$14,680
2021	3.3% 0%	70% 59%	86% 77%	\$14,680 \$14,504

¹The percentage of students who defaulted on their federal student loans is called the Cohort Default Rate (CDR). It shows the percentage of this school's students who were more than 270 days (9 months) behind on their federal student loans within three years of when the first payment was due. This is the most recent CDR reported by the U.S. Department of Education.

Initial only after you have had sufficient time to read and	understand the information.
This fact sheet is filed with the Bureau for Private Postsecon information you may have relating to completion rates, place passage rates, this fact sheet contains the information as ca	ment rates, starting salaries, or license exam
Any questions a student may have regarding this fact sheet the institution may be directed to the Bureau for Private Pos Suite 225, Sacramento, CA 95834, www.bppe.ca.gov, toll-fre (916) 263-1897.	tsecondary Education at 1747 N. Market Blvd
My signature below certifies that I have read and understand School Performance Fact Sheet was reviewed and discusse enrollment agreement.	
Student Name - Print	
Student Signature	Date
School Official	Date
	Effective: 11/30/202

Effective: 11/30/2023 ©2023 Carrington College. All rights reserved

Date:



Definitions

- "Number of Students Who Began the Program" means the number of students who began a program who were scheduled to complete the program within 100% of the published program length within the reporting calendar year and excludes all students who cancelled during the cancellation period.
- "Students Available for Graduation" is the number of students who began the program minus the number of students who have died, been incarcerated, or been called to active military duty.
- "Number of On-time Graduates" is the number of students who completed the program within 100% of the published program length within the reporting calendar year.
- "On-time Completion Rate" is the number of on-time graduates divided by the number of students available for graduation.
- "150% Graduates" is the number of students who completed the program within 150% of the program length (includes on-time graduates).
- "150% Completion Rate" is the number of students who completed the program in the reported calendar year within 150% of the published program length, including on-time graduates, divided by the number of students available for graduation.
- "Graduates Available for Employment" means the number of graduates minus the number of graduates unavailable for employment.
- "Graduates Unavailable for Employment" means the graduates who, after graduation, die, become incarcerated, are called to active military duty, are international students that leave the United States or do not have a visa allowing employment in the United States, or are continuing their education in an accredited or bureau-approved postsecondary institution.
- "Graduates Employed in the Field" means graduates who beginning within six months after a student completes the applicable educational program are gainfully employed, whose employment has been reported, and for whom the institution has documented verification of employment. For occupations for which the state requires passing an examination, the six months period begins after the announcement of the examination results for the first examination available after a student completes an applicable educational program.
- "Placement Rate Employed in the Field" is calculated by dividing the number of graduates gainfully employed in the field by the number of graduates available for employment.
- "Number of Graduates Taking Exam" is the number of graduates who took the first available exam
 in the reported calendar year.
- "First Available Exam Date" is the date for the first available exam after a student completed a program.
- "Passage Rate" is calculated by dividing the number of graduates who passed the exam by the number of graduates who took the reported licensing exam.
- "Number Who Passed First Available Exam" is the number of graduates who took and passed the first available licensing exam after completing the program.
- "Salary" is as reported by graduate or graduate's employer.

Effective: 11/30/2023



• "No Salary Information Reported" is the number of graduates for whom, after making reasonable attempts, the school was not able to obtain salary information.



STUDENT'S RIGHT TO CANCEL

Students have the right to cancel the enrollment agreement and obtain a refund of charges paid through attendance at the first class session, or the seventh day after enrollment, whichever is later. If the student has received federal student financial aid funds, the student is entitled to a refund of monies not paid from federal student financial aid program funds.

Cancellation requests must be addressed to the Registrar and presented to Enrollment Services. The notice need not take a particular form but must be signed and dated, show that the applicant no longer wishes to enroll and include the student's contact information (name, address, phone number, email address). Cancellation requests may be hand delivered or submitted by U.S. Mail, email, or fax. If submitted by U.S. Mail, the cancellation is effective on the date postmarked.

Student Name - Print		
Student Signature	Date	
School Official		





SCHOOL PERFORMANCE FACT SHEET

CALENDAR YEARS 2021 & 2022

Respiratory Care, Associate of Science - (80 Weeks)

On-time Completion Rates (Graduation Rates)

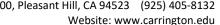
Calendar Year	Number of Students Who Began the Program	Students Available for Graduation	Number of On- Time Graduates	On-Time Completion Rate	
2021	47	47	38	81%	
2022	44	44	36	82%	

Student's Initials: _	Date:		
Initial only after vo	u have had sufficient tin	ne to read and under	rstand the information.

Students Completing Within 150% of Published Program Length

Calendar Year	Number of Students Who Began the Program	Students Available for Graduation	150% Graduates	150% Completion Rate
2019	35	35	25	71%
2020	47	47	41	87%
2021	47	47	44	94%
2022	44	44	36	82%

Student's Initials	s: Date:			
Initial only after	you have had sufficient	time to read and ur	nderstand the info	rmation.





Job Placement Rates

Calendar Year	Number of Students Who Began the Program	Number of Graduates	Graduates Available for Employment	Graduates Employed in the Field	Placement Rate % Employed in the Field	
2021	47	45	45	26	58%	
2022	44	38	38	14	37%	

You may obtain from the institution a list of the employment positions determined to be in the field for which a student received education and training. Please refer to college catalog or program brochure.

Gainfully Employed Categories

Part-time vs. Full-Time Employment

Calendar Year	Graduate Employed in the Field 20-29 Hours Per Week	Graduates Employed in the Field at Least 30 Hours Per Week	Total Graduates Employed in the Field	
2021	7	19	26	
2022	1	13	14	

Single Position vs. Concurrent Aggregated Position

Calendar Year	Graduate Employed in the Field in a Single Position	Graduates Employed in the Field in Concurrent Aggregated Positions	Total Graduates Employed in the Field
2021	26	0	26
2022	14	0	14



Self-Employed/Freelance Positions

Calendar Year	Graduates Employed who are Self-Employed or Working Freelance	Total Graduates Employed in the Field
2021	0	26
2022	0	14

Institutional Employment

Calendar Year	Graduates Employed in the Field who are Employed by the Institution, an Employer Owned by the Institution, or an Employer who Shares Ownership with the Institution	Total Graduates Employed in the Field
2021	0	26
2022	0	14

Student's Initials	: Date:			
Initial only after y	ou have had sufficien	t time to read an	d understand	the information.

License Examination Passage Rates

Calendar Year	Number of Graduates Taking Exam	Number Who Passed First Available Exam	Number who Failed First Available Exam	Passage Rate
2021	27	24	3	89%
2022	26	23	3	88%

Student's	Initials): l	Date:					
Initial only	after y	you have ha	d sufficient	time to re	ad and ı	understan	d the i	nformation.



Salary and Wage Information

Annual Salary and Wages Reported for graduates employed in the field

Calendar Year	2021	2022
Graduates Available for Employment	45	38
Graduates Employed in Field	26	14
\$10,001 - \$15,000	0	0
\$15,001 - \$20,000	0	0
\$20,001 - \$25,000	0	0
\$25,001 - \$30,000	0	0
\$30,001 - \$35,000	1	0
\$35,001 - \$40,000	0	0
\$40,001 - \$45,000	2	0
\$45,001 - \$50,000	0	0
\$50,001 - \$55,000	1	0
\$55,001 - \$60,000	2	0
\$60,001 - \$65,000	0	0
\$65,001 - \$70,000	0	0
\$70,001 - \$75,000	1	0
\$75,001 or More	7	0
Salary Not Reported	12	14

A list of sources used to substantiate salary disclosures is available from the school. To obtain this list, please ask an institutional representative.

Student's Initials:	Date:	
Initial only after you	have had sufficient f	time to read and understand the information.



Cost of Educational Program

Student's Initials: Initial only after you have	Date: had sufficient time to read and understand the information.	
	am for students completing on time in 2022: \$59,473 er for students that do not complete on time.	
Total charges may be highe	er for students that do not complete on time.	
Total Charges for the progra	am for students completing on time in 2021: \$56,529	



Federal Student Loan Debt

Calendar Year	Most recent three year cohort default rate, as reported by the United States Department of Education. 1	The percentage of enrolled students in 2022 and 2021 receiving federal student loans to pay for this program.		The average amount of federal student loan debt of 2022 and 2021 graduates who took out federal student loans at this institution.
2021	3.3%	81%	93%	\$14,680
0000	0%	70%	92%	\$14,504
2022	0 70	1 0 /0	0270	Ψ11,001

¹The percentage of students who defaulted on their federal student loans is called the Cohort Default Rate (CDR). It shows the percentage of this school's students who were more than 270 days (9 months) behind on their federal student loans within three years of when the first payment was due. This is the most recent CDR reported by the U.S. Department of Education.

Student's Initials: Date:	
Initial only after you have had sufficient time to read and	d understand the information.
This fact sheet is filed with the Bureau for Private Postsecor information you may have relating to completion rates, place passage rates, this fact sheet contains the information as care	ement rates, starting salaries, or license exam
Any questions a student may have regarding this fact sheet the institution may be directed to the Bureau for Private Pos Suite 225, Sacramento, CA 95834, www.bppe.ca.gov, toll-fre (916) 263-1897.	stsecondary Education at 1747 N. Market Blvd
My signature below certifies that I have read and understand School Performance Fact Sheet was reviewed and discusse enrollment agreement.	
Student Name - Print	-
Student Signature	Date
School Official	Date Effective: 11/30/202



Definitions

- "Number of Students Who Began the Program" means the number of students who began a program who were scheduled to complete the program within 100% of the published program length within the reporting calendar year and excludes all students who cancelled during the cancellation period.
- "Students Available for Graduation" is the number of students who began the program minus the number of students who have died, been incarcerated, or been called to active military duty.
- "Number of On-time Graduates" is the number of students who completed the program within 100% of the published program length within the reporting calendar year.
- "On-time Completion Rate" is the number of on-time graduates divided by the number of students available for graduation.
- "150% Graduates" is the number of students who completed the program within 150% of the program length (includes on-time graduates).
- "150% Completion Rate" is the number of students who completed the program in the reported calendar year within 150% of the published program length, including on-time graduates, divided by the number of students available for graduation.
- "Graduates Available for Employment" means the number of graduates minus the number of graduates unavailable for employment.
- "Graduates Unavailable for Employment" means the graduates who, after graduation, die, become incarcerated, are called to active military duty, are international students that leave the United States or do not have a visa allowing employment in the United States, or are continuing their education in an accredited or bureau-approved postsecondary institution.
- "Graduates Employed in the Field" means graduates who beginning within six months after a student completes the applicable educational program are gainfully employed, whose employment has been reported, and for whom the institution has documented verification of employment. For occupations for which the state requires passing an examination, the six months period begins after the announcement of the examination results for the first examination available after a student completes an applicable educational program.
- "Placement Rate Employed in the Field" is calculated by dividing the number of graduates gainfully employed in the field by the number of graduates available for employment.
- "Number of Graduates Taking Exam" is the number of graduates who took the first available exam
 in the reported calendar year.
- "First Available Exam Date" is the date for the first available exam after a student completed a program.
- "Passage Rate" is calculated by dividing the number of graduates who passed the exam by the number of graduates who took the reported licensing exam.
- "Number Who Passed First Available Exam" is the number of graduates who took and passed the first available licensing exam after completing the program.
- "Salary" is as reported by graduate or graduate's employer.

Effective: 11/30/2023



• "No Salary Information Reported" is the number of graduates for whom, after making reasonable attempts, the school was not able to obtain salary information.



STUDENT'S RIGHT TO CANCEL

Students have the right to cancel the enrollment agreement and obtain a refund of charges paid through attendance at the first class session, or the seventh day after enrollment, whichever is later. If the student has received federal student financial aid funds, the student is entitled to a refund of monies not paid from federal student financial aid program funds.

Cancellation requests must be addressed to the Registrar and presented to Enrollment Services. The notice need not take a particular form but must be signed and dated, show that the applicant no longer wishes to enroll and include the student's contact information (name, address, phone number, email address). Cancellation requests may be hand delivered or submitted by U.S. Mail, email, or fax. If submitted by U.S. Mail, the cancellation is effective on the date postmarked.

Student Name - Print		
Student Signature	Date	
School Official		



SCHOOL PERFORMANCE FACT SHEET

CALENDAR YEARS 2021 & 2022

Veterinary Technology, Associate of Science - (80 Weeks)

On-time Completion Rates (Graduation Rates)

Calendar Year	Number of Students Who Began the Program	Students Available for Graduation	Number of On- Time Graduates	On-Time Completion Rate
2021	37	37	15	41%
2022	56	56	31	55%

Student's Initials:	Date:			
Initial only after yo	ou have had sufficien	t time to read and	d understand	the information.

Students Completing Within 150% of Published Program Length

Calendar Year	Number of Students Who Began the Program	Students Available for Graduation	150% Graduates	150% Completion Rate
2019	54	54	27	50%
2020	58	58	21	36%
2021	37	37	19	51%
2022	56	56	34	61%

Student's Initials	s: Date:			
Initial only after	you have had sufficient	time to read and ur	nderstand the info	rmation.



Job Placement Rates

Calendar Year	Number of Students Who Began the Program	Number of Graduates	Graduates Available for Employment	Graduates Employed in the Field	Placement Rate % Employed in the Field
2021	37	28	28	23	82%
2022	56	27	27	25	93%

You may obtain from the institution a list of the employment positions determined to be in the field for which a student received education and training. Please refer to college catalog or program brochure. The number of 2022 Graduate(s) Employed in Field in includes 10 Graduate(s) that began their employment with that employer more than six months prior to their graduation date. The number of 2021 Graduate(s) Employed in Field in includes 14 Graduate(s) that began their employment with that employer more than six months prior to their graduation date. In each case the graduate attested a material benefit as a result of the completion of the program.

Gainfully Employed Categories

Part-time vs. Full-Time Employment

Calendar Year	Graduate Employed in the Field 20-29 Hours Per Week	Graduates Employed in the Field at Least 30 Hours Per Week	Total Graduates Employed in the Field
2021	1	22	23
2022	3	22	25

Single Position vs. Concurrent Aggregated Position

Calendar Year	Graduate Employed in the Field in a Single Position	Graduates Employed in the Field in Concurrent Aggregated Positions	Total Graduates Employed in the Field
2021	23	0	23
2022	25	0	25



Self-Employed/Freelance Positions

Calendar Year	Graduates Employed who are Self-Employed or Working Freelance	Total Graduates Employed in the Field	
2021	0	23	
2022	0	25	

Institutional Employment

Calendar Year	Graduates Employed in the Field who are Employed by the Institution, an Employer Owned by the Institution, or an Employer who Shares Ownership with the Institution	Total Graduates Employed in the Field
2021	0	23
2022	0	25

Student's Initials	: Date:			
Initial only after y	ou have had sufficien	t time to read an	d understand	the information.

License Examination Passage Rates

Calendar Year	Number of Graduates Taking Exam	Number Who Passed First Available Exam	Number who Failed First Available Exam	Passage Rate
2021	N/A	N/A	N/A	N/A
2022	N/A	N/A	N/A	N/A

Licensure examination passage data is not available from the state agency administering the examination. We are unable to collect data from 27 graduates.

Student's	Initials	: Date:	
Initial only	after y	ou have had suf	ficient time to read and understand the information.

Page 3 of 9



Salary and Wage Information

Annual Salary and Wages Reported for graduates employed in the field

Calendar Year	2021	2022
Graduates Available for Employment	28	27
Graduates Employed in Field	23	25
\$10,001 - \$15,000	0	0
\$15,001 - \$20,000	1	0
\$20,001 - \$25,000	0	0
\$25,001 - \$30,000	0	0
\$30,001 - \$35,000	2	1
\$35,001 - \$40,000	3	2
\$40,001 - \$45,000	0	1
\$45,001 - \$50,000	0	0
\$50,001 - \$55,000	0	0
\$55,001 - \$60,000	0	0
\$60,001 - \$65,000	0	0
\$65,001 - \$70,000	0	0
\$70,001 - \$75,000	0	0
\$75,001 or More	0	1
Salary Not Reported	17	20

A list of sources used to substantiate salary disclosures is available from the school. To obtain this list, please ask an institutional representative.

Student's Initials:	Date:	
Initial only after you	have had sufficient f	time to read and understand the information.



Cost of Educational Program

Student's Initials: Initial only after you have	Date: had sufficient time to read and understand the information.	
	am for students completing on time in 2022: \$39,950 er for students that do not complete on time.	
Total charges may be highe	er for students that do not complete on time.	
Total Charges for the progra	am for students completing on time in 2021: \$36,919	



Student's Initials:

Website: www.carrington.edu

Federal Student Loan Debt

Calendar Year	Most recent three year cohort default rate, as reported by the United States Department of Education. 1	The percentage of enrolled students in 2022 and 2021 receiving federal student loans to pay for this program.		The average amount of federal student loan debt of 2022 and 2021 graduates who took out federal student loans at this institution.	
2021	3.3%	60%	82%	\$14,680	
2022	0%	63%	78%	\$14,504	
1The nerce	¹ The percentage of students who defaulted on their federal student loans is called the Cohort Default Rate				

¹The percentage of students who defaulted on their federal student loans is called the Cohort Default Rate (CDR). It shows the percentage of this school's students who were more than 270 days (9 months) behind on their federal student loans within three years of when the first payment was due. This is the most recent CDR reported by the U.S. Department of Education.

Date:

Initial only after you have had sufficient time to read and	understand the information.
This fact sheet is filed with the Bureau for Private Postsecond information you may have relating to completion rates, place passage rates, this fact sheet contains the information as call	ment rates, starting salaries, or license exam
Any questions a student may have regarding this fact sheet the institution may be directed to the Bureau for Private Post Suite 225, Sacramento, CA 95834, www.bppe.ca.gov, toll-fre (916) 263-1897.	secondary Education at 1747 N. Market Blvd
My signature below certifies that I have read and understand School Performance Fact Sheet was reviewed and discussed enrollment agreement.	
Student Name - Print	
Student Signature	Date
School Official	Date
	Effective: 11/30/202

Page 6 of 9



Definitions

- "Number of Students Who Began the Program" means the number of students who began a program
 who were scheduled to complete the program within 100% of the published program length within
 the reporting calendar year and excludes all students who cancelled during the cancellation period.
- "Students Available for Graduation" is the number of students who began the program minus the number of students who have died, been incarcerated, or been called to active military duty.
- "Number of On-time Graduates" is the number of students who completed the program within 100% of the published program length within the reporting calendar year.
- "On-time Completion Rate" is the number of on-time graduates divided by the number of students available for graduation.
- "150% Graduates" is the number of students who completed the program within 150% of the program length (includes on-time graduates).
- "150% Completion Rate" is the number of students who completed the program in the reported calendar year within 150% of the published program length, including on-time graduates, divided by the number of students available for graduation.
- "Graduates Available for Employment" means the number of graduates minus the number of graduates unavailable for employment.
- "Graduates Unavailable for Employment" means the graduates who, after graduation, die, become incarcerated, are called to active military duty, are international students that leave the United States or do not have a visa allowing employment in the United States, or are continuing their education in an accredited or bureau-approved postsecondary institution.
- "Graduates Employed in the Field" means graduates who beginning within six months after a student completes the applicable educational program are gainfully employed, whose employment has been reported, and for whom the institution has documented verification of employment. For occupations for which the state requires passing an examination, the six months period begins after the announcement of the examination results for the first examination available after a student completes an applicable educational program.
- "Placement Rate Employed in the Field" is calculated by dividing the number of graduates gainfully employed in the field by the number of graduates available for employment.
- "Number of Graduates Taking Exam" is the number of graduates who took the first available exam
 in the reported calendar year.
- "First Available Exam Date" is the date for the first available exam after a student completed a program.
- "Passage Rate" is calculated by dividing the number of graduates who passed the exam by the number of graduates who took the reported licensing exam.
- "Number Who Passed First Available Exam" is the number of graduates who took and passed the first available licensing exam after completing the program.
- "Salary" is as reported by graduate or graduate's employer.

Effective: 11/30/2023



 "No Salary Information Reported" is the number of graduates for whom, after making reasonable attempts, the school was not able to obtain salary information.



STUDENT'S RIGHT TO CANCEL

Students have the right to cancel the enrollment agreement and obtain a refund of charges paid through attendance at the first class session, or the seventh day after enrollment, whichever is later. If the student has received federal student financial aid funds, the student is entitled to a refund of monies not paid from federal student financial aid program funds.

Cancellation requests must be addressed to the Registrar and presented to Enrollment Services. The notice need not take a particular form but must be signed and dated, show that the applicant no longer wishes to enroll and include the student's contact information (name, address, phone number, email address). Cancellation requests may be hand delivered or submitted by U.S. Mail, email, or fax. If submitted by U.S. Mail, the cancellation is effective on the date postmarked.

Student Name - Print	
Student Signature	Date
School Official	





SCHOOL PERFORMANCE FACT SHEET

CALENDAR YEARS 2021 & 2022

Bachelor of Science in Healthcare Administration Clinical Science Concentration (Online Completer) - (
60 Weeks)

*This program is new. Therefore, the number of students who graduate, the number of students who are placed, or the starting salary you can earn after finishing the educational program are unknown at this time. Information regarding general salary and placement statistics may be available fromgovernment sources or from the institution, but is not equivalent to actual performance data.

This program began on 7/31/2023. As of 12/1/2026, two full years of data for this program will be available.

On-time Completion Rates (Graduation Rates)

Calendar Year	Number of Students Who Began the Program	Students Available for Graduation	Number of On- Time Graduates	On-Time Completion Rate
2021	N/A	N/A	N/A	N/A
2022	N/A	N/A	N/A	N/A

Student's	Initials		Date:					
Initial only	after y	ou have ha	ad sufficie	nt time to	read and	understand	d the ir	nformation.

Students Completing Within 150% of Published Program Length

Calendar Year	Number of Students Who Began the Program	Students Available for Graduation	150% Graduates	150% Completion Rate
2019	N/A	N/A	N/A	N/A
2020	N/A	N/A	N/A	N/A
2021	N/A	N/A	N/A	N/A
2022	N/A	N/A	N/A	N/A

Student's	Initials	:l	Date:					
Initial only	y after y	ou have ha	d sufficient	time to	read and	understand	the info	ormation.



Job Placement Rates

Calendar Year	Number of Students Who Began the Program	Number of Graduates	Graduates Available for Employment	Graduates Employed in the Field	Placement Rate % Employed in the Field
2021	N/A	N/A	N/A	N/A	N/A
2022	N/A	N/A	N/A	N/A	N/A

You may obtain from the institution a list of the employment positions determined to be in the field for which a student received education and training. Please refer to college catalog or program brochure.

Gainfully Employed Categories

Part-time vs. Full-Time Employment

Calendar Year	Graduate Employed in the Field 20-29 Hours Per Week	Graduates Employed in the Field at Least 30 Hours Per Week	Total Graduates Employed in the Field
2021	N/A	N/A	N/A
2022	N/A	N/A	N/A

Single Position vs. Concurrent Aggregated Position

Calendar Year	Graduate Employed in the Field in a Single Position	Graduates Employed in the Field in Concurrent Aggregated Positions	Total Graduates Employed in the Field
2021	N/A	N/A	N/A
2022	N/A	N/A	N/A



Self-Employed/Freelance Positions

Calendar Year	Graduates Employed who are Self-Employed or Working Freelance	Total Graduates Employed in the Field
2021	N/A	N/A
2022	N/A	N/A

Institutional Employment

Calendar Year	Graduates Employed in the Field who are Employed by the Institution, an Employer Owned by the Institution, or an Employer who Shares Ownership with the Institution	Total Graduates Employed in the Field
2021	N/A	N/A
2022	N/A	N/A

Student's Initials	: Date:			
Initial only after y	ou have had sufficien	t time to read an	d understand	the information.

License Examination Passage Rates

Calendar Year	Number of Graduates Taking Exam	Number Who Passed First Available Exam	Number who Failed First Available Exam	Passage Rate
2021	N/A	N/A	N/A	N/A
2022	N/A	N/A	N/A	N/A

Licensure examination passage data is not available from the state agency administering the examination. We are unable to collect data from 0 graduates.

Student's	Initials	: Date:	
Initial only	after y	ou have had suf	ficient time to read and understand the information.



Salary and Wage Information

Annual Salary and Wages Reported for graduates employed in the field

Calendar Year	2021	2022
Graduates Available for Employment	N/A	N/A
Graduates Employed in Field	N/A	N/A
\$10,001 - \$15,000	N/A	N/A
\$15,001 - \$20,000	N/A	N/A
\$20,001 - \$25,000	N/A	N/A
\$25,001 - \$30,000	N/A	N/A
\$30,001 - \$35,000	N/A	N/A
\$35,001 - \$40,000	N/A	N/A
\$40,001 - \$45,000	N/A	N/A
\$45,001 - \$50,000	N/A	N/A
\$50,001 - \$55,000	N/A	N/A
\$55,001 - \$60,000	N/A	N/A
\$60,001 - \$65,000	N/A	N/A
\$65,001 - \$70,000	N/A	N/A
\$70,001 - \$75,000	N/A	N/A
\$75,001 or More	N/A	N/A
Salary Not Reported	N/A	N/A

A list of sources used to substantiate salary disclosures is available from the school. To obtain this list, please ask an institutional representative.

Student's Initials:	Date:			
Initial only after yo	ou have had sufficier	nt time to read and	understand	the information.



Cost of Educational Program

Student's Initials: Initial only after you have	Date: had sufficient time to read and understand the information.	
Total charges may be higher	er for students that do not complete on time.	
Total Charges for the progra	am for students completing on time in 2022: \$31,348	
Total charges may be higher	er for students that do not complete on time.	
Total Charges for the progra	am for students completing on time in 2021: \$31,348	



Student's Initials:

Federal Student Loan Debt

Calendar Year	Most recent three year cohort default rate, as reported by the United States Department of Education. 1	The percentage of enrolled students in 2022 and 2021 receiving federal student loans to pay for this program.		The average amount of federal student loan debt of 2022 and 2021 graduates who took out federal student loans at this institution.
2021	3.3%	N/A	N/A	\$14,680
2022	0%	N/A	N/A	\$14,504

¹The percentage of students who defaulted on their federal student loans is called the Cohort Default Rate (CDR). It shows the percentage of this school's students who were more than 270 days (9 months) behind on their federal student loans within three years of when the first payment was due. This is the most recent CDR reported by the U.S. Department of Education.

Initial only after you have had sufficient time to read and	understand the information.
This fact sheet is filed with the Bureau for Private Postsecond information you may have relating to completion rates, place passage rates, this fact sheet contains the information as call	ment rates, starting salaries, or license exam
Any questions a student may have regarding this fact sheet the institution may be directed to the Bureau for Private Post Suite 225, Sacramento, CA 95834, www.bppe.ca.gov, toll-fre (916) 263-1897.	secondary Education at 1747 N. Market Blvd
My signature below certifies that I have read and understand School Performance Fact Sheet was reviewed and discussed enrollment agreement.	
Student Name - Print	
Student Signature	Date
School Official	Date
	Effective: 11/30/202

Effective: 11/30/2023 ©2023 Carrington College. All rights reserved

Date:



Definitions

- "Number of Students Who Began the Program" means the number of students who began a program who were scheduled to complete the program within 100% of the published program length within the reporting calendar year and excludes all students who cancelled during the cancellation period.
- "Students Available for Graduation" is the number of students who began the program minus the number of students who have died, been incarcerated, or been called to active military duty.
- "Number of On-time Graduates" is the number of students who completed the program within 100% of the published program length within the reporting calendar year.
- "On-time Completion Rate" is the number of on-time graduates divided by the number of students available for graduation.
- "150% Graduates" is the number of students who completed the program within 150% of the program length (includes on-time graduates).
- "150% Completion Rate" is the number of students who completed the program in the reported calendar year within 150% of the published program length, including on-time graduates, divided by the number of students available for graduation.
- "Graduates Available for Employment" means the number of graduates minus the number of graduates unavailable for employment.
- "Graduates Unavailable for Employment" means the graduates who, after graduation, die, become incarcerated, are called to active military duty, are international students that leave the United States or do not have a visa allowing employment in the United States, or are continuing their education in an accredited or bureau-approved postsecondary institution.
- "Graduates Employed in the Field" means graduates who beginning within six months after a student completes the applicable educational program are gainfully employed, whose employment has been reported, and for whom the institution has documented verification of employment. For occupations for which the state requires passing an examination, the six months period begins after the announcement of the examination results for the first examination available after a student completes an applicable educational program.
- "Placement Rate Employed in the Field" is calculated by dividing the number of graduates gainfully employed in the field by the number of graduates available for employment.
- "Number of Graduates Taking Exam" is the number of graduates who took the first available exam
 in the reported calendar year.
- "First Available Exam Date" is the date for the first available exam after a student completed a program.
- "Passage Rate" is calculated by dividing the number of graduates who passed the exam by the number of graduates who took the reported licensing exam.
- "Number Who Passed First Available Exam" is the number of graduates who took and passed the first available licensing exam after completing the program.
- "Salary" is as reported by graduate or graduate's employer.

Effective: 11/30/2023



 "No Salary Information Reported" is the number of graduates for whom, after making reasonable attempts, the school was not able to obtain salary information.



STUDENT'S RIGHT TO CANCEL

Students have the right to cancel the enrollment agreement and obtain a refund of charges paid through attendance at the first class session, or the seventh day after enrollment, whichever is later. If the student has received federal student financial aid funds, the student is entitled to a refund of monies not paid from federal student financial aid program funds.

Cancellation requests must be addressed to the Registrar and presented to Enrollment Services. The notice need not take a particular form but must be signed and dated, show that the applicant no longer wishes to enroll and include the student's contact information (name, address, phone number, email address). Cancellation requests may be hand delivered or submitted by U.S. Mail, email, or fax. If submitted by U.S. Mail, the cancellation is effective on the date postmarked.

Student Name - Print	
Student Signature	Date
School Official	



SCHOOL PERFORMANCE FACT SHEET

CALENDAR YEARS 2021 & 2022

Bachelor of Science in Healthcare Administration Leadership Concentration - Associate Degree Entrance (Online Completer) - (60 Weeks)

*This program is new. Therefore, the number of students who graduate, the number of students who are placed, or the starting salary you can earn after finishing the educational program are unknown at this time. Information regarding general salary and placement statistics may be available fromgovernment sources or from the institution, but is not equivalent to actual performance data.

This program began on 7/31/2023. As of 12/1/2026, two full years of data for this program will be available.

On-time Completion Rates (Graduation Rates)

Calendar Year	Number of Students Who Began the Program	Students Available for Graduation	Number of On- Time Graduates	On-Time Completion Rate
2021	N/A	N/A	N/A	N/A
2022	N/A	N/A	N/A	N/A

Student's Initia	als:	Date:	
Initial only afte	r you have h	ad sufficient time to read and understand the informatio	n.

Students Completing Within 150% of Published Program Length

Calendar Year	Number of Students Who Began the Program	Students Available for Graduation	150% Graduates	150% Completion Rate
2019	N/A	N/A	N/A	N/A
2020	N/A	N/A	N/A	N/A
2021	N/A	N/A	N/A	N/A
2022	N/A	N/A	N/A	N/A

Student's	Initials	:l	Date:					
Initial only	y after y	ou have ha	d sufficient	time to	read and	understand	the info	ormation.



Job Placement Rates

Calendar Year	Number of Students Who Began the Program	Number of Graduates	Graduates Available for Employment	Graduates Employed in the Field	Placement Rate % Employed in the Field
2021	N/A	N/A	N/A	N/A	N/A
2022	N/A	N/A	N/A	N/A	N/A

You may obtain from the institution a list of the employment positions determined to be in the field for which a student received education and training. Please refer to college catalog or program brochure.

Gainfully Employed Categories

Part-time vs. Full-Time Employment

Calendar Year	Graduate Employed in the Field 20-29 Hours Per Week	Graduates Employed in the Field at Least 30 Hours Per Week	Total Graduates Employed in the Field
2021	N/A	N/A	N/A
2022	N/A	N/A	N/A

Single Position vs. Concurrent Aggregated Position

Calendar Year	Graduate Employed in the Field in a Single Position	Graduates Employed in the Field in Concurrent Aggregated Positions	Total Graduates Employed in the Field
2021	N/A	N/A	N/A
2022	N/A	N/A	N/A



Self-Employed/Freelance Positions

Calendar Year	Graduates Employed who are Self-Employed or Working Freelance	Total Graduates Employed in the Field	
2021	N/A	N/A	
2022	N/A	N/A	

Institutional Employment

Calendar Year	Graduates Employed in the Field who are Employed by the Institution, an Employer Owned by the Institution, or an Employer who Shares Ownership with the Institution	Total Graduates Employed in the Field
2021	N/A	N/A
2022	N/A	N/A

Student's Initials	: Date:			
Initial only after y	ou have had sufficien	t time to read an	d understand	the information.

License Examination Passage Rates

Calendar Year	Number of Graduates Taking Exam	Number Who Passed First Available Exam	Number who Failed First Available Exam	Passage Rate
2021	N/A	N/A	N/A	N/A
2022	N/A	N/A	N/A	N/A

Licensure examination passage data is not available from the state agency administering the examination. We are unable to collect data from 0 graduates.

Student's	Initials	: Date:	
Initial only	after y	ou have had suf	ficient time to read and understand the information.



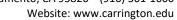
Salary and Wage Information

Annual Salary and Wages Reported for graduates employed in the field

Calendar Year	2021	2022
Graduates Available for Employment	N/A	N/A
Graduates Employed in Field	N/A	N/A
\$10,001 - \$15,000	N/A	N/A
\$15,001 - \$20,000	N/A	N/A
\$20,001 - \$25,000	N/A	N/A
\$25,001 - \$30,000	N/A	N/A
\$30,001 - \$35,000	N/A	N/A
\$35,001 - \$40,000	N/A	N/A
\$40,001 - \$45,000	N/A	N/A
\$45,001 - \$50,000	N/A	N/A
\$50,001 - \$55,000	N/A	N/A
\$55,001 - \$60,000	N/A	N/A
\$60,001 - \$65,000	N/A	N/A
\$65,001 - \$70,000	N/A	N/A
\$70,001 - \$75,000	N/A	N/A
\$75,001 or More	N/A	N/A
Salary Not Reported	N/A	N/A

A list of sources used to substantiate salary disclosures is available from the school. To obtain this list, please ask an institutional representative.

Student's Initials:	Date:	
Initial only after you	have had sufficient f	time to read and understand the information.





Cost of Educational Program

Student's Initials: Initial only after you have	Date: had sufficient time to read and understand the information.	
0 1 0	am for students completing on time in 2022: \$31,348 or for students that do not complete on time.	
0 ,	er for students that do not complete on time.	
	am for students completing on time in 2021: \$31,348	



Student's Initials: _____ Date: _____

Federal Student Loan Debt

Calendar Year	Most recent three year cohort default rate, as reported by the United States Department of Education. 1	The percentage of enrolled students in 2022 and 2021 receiving federal student loans to pay for this program.		The average amount of federal student loan debt of 2022 and 2021 graduates who took out federal student loans at this institution.
2021	3.3%	N/A	N/A	\$14,680
2022	0%	N/A	N/A	\$14,504

¹The percentage of students who defaulted on their federal student loans is called the Cohort Default Rate (CDR). It shows the percentage of this school's students who were more than 270 days (9 months) behind on their federal student loans within three years of when the first payment was due. This is the most recent CDR reported by the U.S. Department of Education.

Initial only after you have had sufficient time to read and	l understand the information.
This fact sheet is filed with the Bureau for Private Postsecon information you may have relating to completion rates, place passage rates, this fact sheet contains the information as ca	ment rates, starting salaries, or license exam
Any questions a student may have regarding this fact sheet the institution may be directed to the Bureau for Private Pos Suite 225, Sacramento, CA 95834, www.bppe.ca.gov, toll-fre (916) 263-1897.	tsecondary Education at 1747 N. Market Blvd
My signature below certifies that I have read and understand School Performance Fact Sheet was reviewed and discusse enrollment agreement.	
Student Name - Print	
Student Signature	Date
School Official	- Date
	Effective: 11/30/202



Definitions

- "Number of Students Who Began the Program" means the number of students who began a program who were scheduled to complete the program within 100% of the published program length within the reporting calendar year and excludes all students who cancelled during the cancellation period.
- "Students Available for Graduation" is the number of students who began the program minus the number of students who have died, been incarcerated, or been called to active military duty.
- "Number of On-time Graduates" is the number of students who completed the program within 100% of the published program length within the reporting calendar year.
- "On-time Completion Rate" is the number of on-time graduates divided by the number of students available for graduation.
- "150% Graduates" is the number of students who completed the program within 150% of the program length (includes on-time graduates).
- "150% Completion Rate" is the number of students who completed the program in the reported calendar year within 150% of the published program length, including on-time graduates, divided by the number of students available for graduation.
- "Graduates Available for Employment" means the number of graduates minus the number of graduates unavailable for employment.
- "Graduates Unavailable for Employment" means the graduates who, after graduation, die, become incarcerated, are called to active military duty, are international students that leave the United States or do not have a visa allowing employment in the United States, or are continuing their education in an accredited or bureau-approved postsecondary institution.
- "Graduates Employed in the Field" means graduates who beginning within six months after a student completes the applicable educational program are gainfully employed, whose employment has been reported, and for whom the institution has documented verification of employment. For occupations for which the state requires passing an examination, the six months period begins after the announcement of the examination results for the first examination available after a student completes an applicable educational program.
- "Placement Rate Employed in the Field" is calculated by dividing the number of graduates gainfully employed in the field by the number of graduates available for employment.
- "Number of Graduates Taking Exam" is the number of graduates who took the first available exam
 in the reported calendar year.
- "First Available Exam Date" is the date for the first available exam after a student completed a program.
- "Passage Rate" is calculated by dividing the number of graduates who passed the exam by the number of graduates who took the reported licensing exam.
- "Number Who Passed First Available Exam" is the number of graduates who took and passed the first available licensing exam after completing the program.
- "Salary" is as reported by graduate or graduate's employer.

Effective: 11/30/2023



 "No Salary Information Reported" is the number of graduates for whom, after making reasonable attempts, the school was not able to obtain salary information.



STUDENT'S RIGHT TO CANCEL

Students have the right to cancel the enrollment agreement and obtain a refund of charges paid through attendance at the first class session, or the seventh day after enrollment, whichever is later. If the student has received federal student financial aid funds, the student is entitled to a refund of monies not paid from federal student financial aid program funds.

Cancellation requests must be addressed to the Registrar and presented to Enrollment Services. The notice need not take a particular form but must be signed and dated, show that the applicant no longer wishes to enroll and include the student's contact information (name, address, phone number, email address). Cancellation requests may be hand delivered or submitted by U.S. Mail, email, or fax. If submitted by U.S. Mail, the cancellation is effective on the date postmarked.

Student Name - Print	
Student Signature	Date
School Official	



SCHOOL PERFORMANCE FACT SHEET

CALENDAR YEARS 2021 & 2022

Bachelor of Science in Healthcare Administration Leadership Concentration - Certificate Entrance (Online Completer) - (96 Weeks)

*This program is new. Therefore, the number of students who graduate, the number of students who are placed, or the starting salary you can earn after finishing the educational program are unknown at this time. Information regarding general salary and placement statistics may be available fromgovernment sources or from the institution, but is not equivalent to actual performance data.

This program began on 7/31/2023. As of 12/1/2027, two full years of data for this program will be available.

On-time Completion Rates (Graduation Rates)

Calendar Year	Number of Students Who Began the Program	Students Available for Graduation	Number of On- Time Graduates	On-Time Completion Rate
2021	N/A	N/A	N/A	N/A
2022	N/A	N/A	N/A	N/A

Student's Initia	als:	Date:	
Initial only afte	r you have h	ad sufficient time to read and understand the informatio	n.

Students Completing Within 150% of Published Program Length

Calendar Year	Number of Students Who Began the Program	Students Available for Graduation	150% Graduates	150% Completion Rate
2019	N/A	N/A	N/A	N/A
2020	N/A	N/A	N/A	N/A
2021	N/A	N/A	N/A	N/A
2022	N/A	N/A	N/A	N/A

Student's	Initials	:l	Date:					
Initial only	y after y	ou have ha	d sufficient	time to	read and	understand	the info	ormation.



Job Placement Rates

Calendar Year	Number of Students Who Began the Program	Number of Graduates	Graduates Available for Employment	Graduates Employed in the Field	Placement Rate % Employed in the Field
2021	N/A	N/A	N/A	N/A	N/A
2022	N/A	N/A	N/A	N/A	N/A

You may obtain from the institution a list of the employment positions determined to be in the field for which a student received education and training. Please refer to college catalog or program brochure.

Gainfully Employed Categories

Part-time vs. Full-Time Employment

Calendar Year	Graduate Employed in the Field 20-29 Hours Per Week	Graduates Employed in the Field at Least 30 Hours Per Week	Total Graduates Employed in the Field
2021	N/A	N/A	N/A
2022	N/A	N/A	N/A

Single Position vs. Concurrent Aggregated Position

Calendar Year	Graduate Employed in the Field in a Single Position	Graduates Employed in the Field in Concurrent Aggregated Positions	Total Graduates Employed in the Field
2021	N/A	N/A	N/A
2022	N/A	N/A	N/A



Self-Employed/Freelance Positions

Calendar Year	Graduates Employed who are Self-Employed or Working Freelance	Total Graduates Employed in the Field
2021	N/A	N/A
2022	N/A	N/A

Institutional Employment

Calendar Year	Graduates Employed in the Field who are Employed by the Institution, an Employer Owned by the Institution, or an Employer who Shares Ownership with the Institution	Total Graduates Employed in the Field
2021	N/A	N/A
2022	N/A	N/A

Student's Initials:	· ·	Date:		
Initial only after y	ou have ha	nd sufficient time to read	and understand	the information.

License Examination Passage Rates

Calendar Year	Number of Graduates Taking Exam	Number Who Passed First Available Exam	Number who Failed First Available Exam	Passage Rate
2021	N/A	N/A	N/A	N/A
2022	N/A	N/A	N/A	N/A

Licensure examination passage data is not available from the state agency administering the examination. We are unable to collect data from 0 graduates.

Student's	Initials	: Date:	
Initial only	after y	ou have had suf	ficient time to read and understand the information.



Salary and Wage Information

Annual Salary and Wages Reported for graduates employed in the field

Calendar Year	2021	2022
Graduates Available for Employment	N/A	N/A
Graduates Employed in Field	N/A	N/A
\$10,001 - \$15,000	N/A	N/A
\$15,001 - \$20,000	N/A	N/A
\$20,001 - \$25,000	N/A	N/A
\$25,001 - \$30,000	N/A	N/A
\$30,001 - \$35,000	N/A	N/A
\$35,001 - \$40,000	N/A	N/A
\$40,001 - \$45,000	N/A	N/A
\$45,001 - \$50,000	N/A	N/A
\$50,001 - \$55,000	N/A	N/A
\$55,001 - \$60,000	N/A	N/A
\$60,001 - \$65,000	N/A	N/A
\$65,001 - \$70,000	N/A	N/A
\$70,001 - \$75,000	N/A	N/A
\$75,001 or More	N/A	N/A
Salary Not Reported	N/A	N/A

A list of sources used to substantiate salary disclosures is available from the school. To obtain this list, please ask an institutional representative.

Student's Initials:	Date:	
Initial only after you	have had sufficient f	time to read and understand the information.



CARRINGTON COLLEGE®

909 Folsom Boulevard, Sacramento, CA 95826 (916) 361-1660 Website: www.carrington.edu

Cost of Educational Program

Student's Initials: Initial only after you have	Date:e had sufficient time to read and understand the information.	
0 1 0	ram for students completing on time in 2022: \$50,157 er for students that do not complete on time.	
3 , 3	er for students that do not complete on time.	
Total Charges for the progra	ram for students completing on time in 2021: \$50,157	



Student's Initials: _____ Date: ____

Federal Student Loan Debt

Calendar Year	Most recent three year cohort default rate, as reported by the United States Department of Education. 1	The percentage of enrolled students in 2022 and 2021 receiving federal student loans to pay for this program.		The average amount of federal student loan debt of 2022 and 2021 graduates who took out federal student loans at this institution.
2021	3.3%	N/A	N/A	\$14,680
2022	0%	N/A	N/A	\$14,504

¹The percentage of students who defaulted on their federal student loans is called the Cohort Default Rate (CDR). It shows the percentage of this school's students who were more than 270 days (9 months) behind on their federal student loans within three years of when the first payment was due. This is the most recent CDR reported by the U.S. Department of Education.

Initial only after you have had sufficient time to read and	understand the information.
This fact sheet is filed with the Bureau for Private Postsecond information you may have relating to completion rates, place passage rates, this fact sheet contains the information as cal	ment rates, starting salaries, or license exam
Any questions a student may have regarding this fact sheet the institution may be directed to the Bureau for Private Post Suite 225, Sacramento, CA 95834, www.bppe.ca.gov, toll-fre (916) 263-1897.	secondary Education at 1747 N. Market Blvd
My signature below certifies that I have read and understand School Performance Fact Sheet was reviewed and discussed enrollment agreement.	
Student Name - Print	
Student Signature	Date
School Official	Date
66 546 PSUALGOFOG	Effective: 11/30/202

©2023 Carrington College. All rights reserved



Definitions

- "Number of Students Who Began the Program" means the number of students who began a program who were scheduled to complete the program within 100% of the published program length within the reporting calendar year and excludes all students who cancelled during the cancellation period.
- "Students Available for Graduation" is the number of students who began the program minus the number of students who have died, been incarcerated, or been called to active military duty.
- "Number of On-time Graduates" is the number of students who completed the program within 100% of the published program length within the reporting calendar year.
- "On-time Completion Rate" is the number of on-time graduates divided by the number of students available for graduation.
- "150% Graduates" is the number of students who completed the program within 150% of the program length (includes on-time graduates).
- "150% Completion Rate" is the number of students who completed the program in the reported calendar year within 150% of the published program length, including on-time graduates, divided by the number of students available for graduation.
- "Graduates Available for Employment" means the number of graduates minus the number of graduates unavailable for employment.
- "Graduates Unavailable for Employment" means the graduates who, after graduation, die, become incarcerated, are called to active military duty, are international students that leave the United States or do not have a visa allowing employment in the United States, or are continuing their education in an accredited or bureau-approved postsecondary institution.
- "Graduates Employed in the Field" means graduates who beginning within six months after a student completes the applicable educational program are gainfully employed, whose employment has been reported, and for whom the institution has documented verification of employment. For occupations for which the state requires passing an examination, the six months period begins after the announcement of the examination results for the first examination available after a student completes an applicable educational program.
- "Placement Rate Employed in the Field" is calculated by dividing the number of graduates gainfully employed in the field by the number of graduates available for employment.
- "Number of Graduates Taking Exam" is the number of graduates who took the first available exam
 in the reported calendar year.
- "First Available Exam Date" is the date for the first available exam after a student completed a program.
- "Passage Rate" is calculated by dividing the number of graduates who passed the exam by the number of graduates who took the reported licensing exam.
- "Number Who Passed First Available Exam" is the number of graduates who took and passed the first available licensing exam after completing the program.
- "Salary" is as reported by graduate or graduate's employer.

Effective: 11/30/2023



Website: www.carrington.edu

 "No Salary Information Reported" is the number of graduates for whom, after making reasonable attempts, the school was not able to obtain salary information.



STUDENT'S RIGHT TO CANCEL

Students have the right to cancel the enrollment agreement and obtain a refund of charges paid through attendance at the first class session, or the seventh day after enrollment, whichever is later. If the student has received federal student financial aid funds, the student is entitled to a refund of monies not paid from federal student financial aid program funds.

Cancellation requests must be addressed to the Registrar and presented to Enrollment Services. The notice need not take a particular form but must be signed and dated, show that the applicant no longer wishes to enroll and include the student's contact information (name, address, phone number, email address). Cancellation requests may be hand delivered or submitted by U.S. Mail, email, or fax. If submitted by U.S. Mail, the cancellation is effective on the date postmarked.

Student Name - Print	
Student Signature	Date
School Official	



SCHOOL PERFORMANCE FACT SHEET

CALENDAR YEARS 2021 & 2022

Bachelor of Science in Healthcare Administration Leadership Concentration (Online) - (120 Weeks)

*This program is new. Therefore, the number of students who graduate, the number of students who are placed, or the starting salary you can earn after finishing the educational program are unknown at this time. Information regarding general salary and placement statistics may be available fromgovernment sources or from the institution, but is not equivalent to actual performance data.

This program began on 7/31/2023. As of 12/1/2027, two full years of data for this program will be available.

On-time Completion Rates (Graduation Rates)

Calendar Year	Number of Students Who Began the Program	Students Available for Graduation	Number of On- Time Graduates	On-Time Completion Rate
2021	N/A	N/A	N/A	N/A
2022	N/A	N/A	N/A	N/A

Student's	Initials	3 :	Date:						
Initial only	after y	you have ha	nd sufficien	t time to	read and	underst	and the	informa	ition.

Students Completing Within 150% of Published Program Length

Calendar Year	Number of Students Who Began the Program	Students Available for Graduation	150% Graduates	150% Completion Rate
2019	N/A	N/A	N/A	N/A
2020	N/A	N/A	N/A	N/A
2021	N/A	N/A	N/A	N/A
2022	N/A	N/A	N/A	N/A

Student's Initials: _	Date:		
Initial only after yo	u have had sufficient tin	ne to read and underst	and the information.



Job Placement Rates

Calendar Year	Number of Students Who Began the Program	Number of Graduates	Graduates Available for Employment	Graduates Employed in the Field	Placement Rate % Employed in the Field
2021	N/A	N/A	N/A	N/A	N/A
2022	N/A	N/A	N/A	N/A	N/A

You may obtain from the institution a list of the employment positions determined to be in the field for which a student received education and training. Please refer to college catalog or program brochure.

Gainfully Employed Categories

Part-time vs. Full-Time Employment

Calendar Year	Graduate Employed in the Field 20-29 Hours Per Week	Graduates Employed in the Field at Least 30 Hours Per Week	Total Graduates Employed in the Field
2021	N/A	N/A	N/A
2022	N/A	N/A	N/A

Single Position vs. Concurrent Aggregated Position

Calendar Year	Graduate Employed in the Field in a Single Position	Graduates Employed in the Field in Concurrent Aggregated Positions	Total Graduates Employed in the Field
2021	N/A	N/A	N/A
2022	N/A	N/A	N/A



Self-Employed/Freelance Positions

Calendar Year	Graduates Employed who are Self-Employed or Working Freelance	Total Graduates Employed in the Field
2021	N/A	N/A
2022	N/A	N/A

Institutional Employment

Calendar Year	Graduates Employed in the Field who are Employed by the Institution, an Employer Owned by the Institution, or an Employer who Shares Ownership with the Institution	Total Graduates Employed in the Field
2021	N/A	N/A
2022	N/A	N/A

Student's Initials	: Date:			
Initial only after y	ou have had sufficien	t time to read an	d understand	the information.

License Examination Passage Rates

Calendar Year	Number of Graduates Taking Exam	Number Who Passed First Available Exam	Number who Failed First Available Exam	Passage Rate
2021	N/A	N/A	N/A	N/A
2022	N/A	N/A	N/A	N/A

Licensure examination passage data is not available from the state agency administering the examination. We are unable to collect data from 0 graduates.

Student's	Initials	: Date:	
Initial only	after y	ou have had suf	ficient time to read and understand the information.



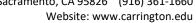
Salary and Wage Information

Annual Salary and Wages Reported for graduates employed in the field

Calendar Year	2021	2022
Graduates Available for Employment	N/A	N/A
Graduates Employed in Field	N/A	N/A
\$10,001 - \$15,000	N/A	N/A
\$15,001 - \$20,000	N/A	N/A
\$20,001 - \$25,000	N/A	N/A
\$25,001 - \$30,000	N/A	N/A
\$30,001 - \$35,000	N/A	N/A
\$35,001 - \$40,000	N/A	N/A
\$40,001 - \$45,000	N/A	N/A
\$45,001 - \$50,000	N/A	N/A
\$50,001 - \$55,000	N/A	N/A
\$55,001 - \$60,000	N/A	N/A
\$60,001 - \$65,000	N/A	N/A
\$65,001 - \$70,000	N/A	N/A
\$70,001 - \$75,000	N/A	N/A
\$75,001 or More	N/A	N/A
Salary Not Reported	N/A	N/A

A list of sources used to substantiate salary disclosures is available from the school. To obtain this list, please ask an institutional representative.

Student's Initials:	Date:	
Initial only after you	have had sufficient f	time to read and understand the information.





Cost of Educational Program

Student's Initials: Initial only after you have I	Date: had sufficient time to read and understand the information.	
0 1 0	am for students completing on time in 2022: \$62,698 r for students that do not complete on time.	
, ,	r for students that do not complete on time.	
0 1 0	am for students completing on time in 2021: \$62,698	



Student's Initials: _____ Date: _

Federal Student Loan Debt

Calendar Year	Most recent three year cohort default rate, as reported by the United States Department of Education. 1	The percentage of enrolled students in 2022 and 2021 receiving federal student loans to pay for this program.		The average amount of federal student loan debt of 2022 and 2021 graduates who took out federal student loans at this institution.
2021	3.3%	N/A	N/A	\$14,680
2022	0%	N/A	N/A	\$14,504

¹The percentage of students who defaulted on their federal student loans is called the Cohort Default Rate (CDR). It shows the percentage of this school's students who were more than 270 days (9 months) behind on their federal student loans within three years of when the first payment was due. This is the most recent CDR reported by the U.S. Department of Education.

Initial only after you have had sufficient time to read and	I understand the information.
This fact sheet is filed with the Bureau for Private Postsecon information you may have relating to completion rates, place passage rates, this fact sheet contains the information as ca	ment rates, starting salaries, or license exam
Any questions a student may have regarding this fact sheet the institution may be directed to the Bureau for Private Pos Suite 225, Sacramento, CA 95834, www.bppe.ca.gov, toll-fre (916) 263-1897.	tsecondary Education at 1747 N. Market Blvd
My signature below certifies that I have read and understand School Performance Fact Sheet was reviewed and discusse enrollment agreement.	
Student Name - Print	-
Student Signature	Date
School Official	Date Effective: 11/30/202



Definitions

- "Number of Students Who Began the Program" means the number of students who began a program who were scheduled to complete the program within 100% of the published program length within the reporting calendar year and excludes all students who cancelled during the cancellation period.
- "Students Available for Graduation" is the number of students who began the program minus the number of students who have died, been incarcerated, or been called to active military duty.
- "Number of On-time Graduates" is the number of students who completed the program within 100% of the published program length within the reporting calendar year.
- "On-time Completion Rate" is the number of on-time graduates divided by the number of students available for graduation.
- "150% Graduates" is the number of students who completed the program within 150% of the program length (includes on-time graduates).
- "150% Completion Rate" is the number of students who completed the program in the reported calendar year within 150% of the published program length, including on-time graduates, divided by the number of students available for graduation.
- "Graduates Available for Employment" means the number of graduates minus the number of graduates unavailable for employment.
- "Graduates Unavailable for Employment" means the graduates who, after graduation, die, become incarcerated, are called to active military duty, are international students that leave the United States or do not have a visa allowing employment in the United States, or are continuing their education in an accredited or bureau-approved postsecondary institution.
- "Graduates Employed in the Field" means graduates who beginning within six months after a student completes the applicable educational program are gainfully employed, whose employment has been reported, and for whom the institution has documented verification of employment. For occupations for which the state requires passing an examination, the six months period begins after the announcement of the examination results for the first examination available after a student completes an applicable educational program.
- "Placement Rate Employed in the Field" is calculated by dividing the number of graduates gainfully employed in the field by the number of graduates available for employment.
- "Number of Graduates Taking Exam" is the number of graduates who took the first available exam
 in the reported calendar year.
- "First Available Exam Date" is the date for the first available exam after a student completed a program.
- "Passage Rate" is calculated by dividing the number of graduates who passed the exam by the number of graduates who took the reported licensing exam.
- "Number Who Passed First Available Exam" is the number of graduates who took and passed the first available licensing exam after completing the program.
- "Salary" is as reported by graduate or graduate's employer.

Effective: 11/30/2023



• "No Salary Information Reported" is the number of graduates for whom, after making reasonable attempts, the school was not able to obtain salary information.



STUDENT'S RIGHT TO CANCEL

Students have the right to cancel the enrollment agreement and obtain a refund of charges paid through attendance at the first class session, or the seventh day after enrollment, whichever is later. If the student has received federal student financial aid funds, the student is entitled to a refund of monies not paid from federal student financial aid program funds.

Cancellation requests must be addressed to the Registrar and presented to Enrollment Services. The notice need not take a particular form but must be signed and dated, show that the applicant no longer wishes to enroll and include the student's contact information (name, address, phone number, email address). Cancellation requests may be hand delivered or submitted by U.S. Mail, email, or fax. If submitted by U.S. Mail, the cancellation is effective on the date postmarked.

Student Name - Print		
Student Signature	Date	
School Official		



SCHOOL PERFORMANCE FACT SHEET

CALENDAR YEARS 2021 & 2022

Criminal Justice: Corrections, Associate of Science - (66 Weeks)

On-time Completion Rates (Graduation Rates)

Calendar Year	Number of Students Who Began the Program	Students Available for Graduation	Number of On- Time Graduates	On-Time Completion Rate
2021	23	23	3	13%
2022	9	9	2	22%

Student's Initials:	Date:			
Initial only after yo	ou have had sufficien	t time to read and	d understand	the information.

Students Completing Within 150% of Published Program Length

Calendar Year	Number of Students Who Began the Program	Students Available for Graduation	150% Graduates	150% Completion Rate
2019	0	N/A	N/A	N/A
2020	0	N/A	N/A	N/A
2021	23	23	10	43%
2022	9	9	2	22%

Student's	Initials	s: D)ate:		_		
Initial only	after y	you have had	d sufficient	time to read	and unde	rstand the	e information.



Job Placement Rates

Calendar Year	Number of Students Who Began the Program	Number of Graduates	Graduates Available for Employment	Graduates Employed in the Field	Placement Rate % Employed in the Field
2021	23	10	9	0	0%
2022	9	2	2	0	0%

You may obtain from the institution a list of the employment positions determined to be in the field for which a student received education and training. Please refer to college catalog or program brochure.

Gainfully Employed Categories

Part-time vs. Full-Time Employment

Calendar Year	Graduate Employed in the Field 20-29 Hours Per Week	Graduates Employed in the Field at Least 30 Hours Per Week	Total Graduates Employed in the Field
2021	0	0	0
2022	0	0	0

Single Position vs. Concurrent Aggregated Position

Calendar Year	Graduate Employed in the Field in a Single Position	Graduates Employed in the Field in Concurrent Aggregated Positions	Total Graduates Employed in the Field
2021	0	0	0
2022	0	0	0



Self-Employed/Freelance Positions

Calendar Year	Graduates Employed who are Self-Employed or Working Freelance	Total Graduates Employed in the Field
2021	0	0
2022	0	0

Institutional Employment

Calendar Year	Graduates Employed in the Field who are Employed by the Institution, an Employer Owned by the Institution, or an Employer who Shares Ownership with the Institution	Total Graduates Employed in the Field
2021	0	0
2022	0	0

Student's Initials	: Date:			
Initial only after y	ou have had sufficien	t time to read an	d understand	the information.

License Examination Passage Rates

Calendar Year	Number of Graduates Taking Exam	Number Who Passed First Available Exam	Number who Failed First Available Exam	Passage Rate
2021	N/A	N/A	N/A	N/A
2022	N/A	N/A	N/A	N/A

Licensure examination passage data is not available from the state agency administering the examination. We are unable to collect data from 2 graduates.

Student's	Initials	: Date:	
Initial only	after y	ou have had suf	ficient time to read and understand the information.



Salary and Wage Information

Annual Salary and Wages Reported for graduates employed in the field

Calendar Year	2021	2022
Graduates Available for Employment	9	2
Graduates Employed in Field	0	0
\$10,001 - \$15,000	0	0
\$15,001 - \$20,000	0	0
\$20,001 - \$25,000	0	0
\$25,001 - \$30,000	0	0
\$30,001 - \$35,000	0	0
\$35,001 - \$40,000	0	0
\$40,001 - \$45,000	0	0
\$45,001 - \$50,000	0	0
\$50,001 - \$55,000	0	0
\$55,001 - \$60,000	0	0
\$60,001 - \$65,000	0	0
\$65,001 - \$70,000	0	0
\$70,001 - \$75,000	0	0
\$75,001 or More	0	0
Salary Not Reported	0	0

A list of sources used to substantiate salary disclosures is available from the school. To obtain this list, please ask an institutional representative.

Student's Initials:	Date:	
Initial only after you	have had sufficient f	time to read and understand the information.



Cost of Educational Program

Student's Initials: Initial only after you have I	_ Date: nad sufficient time to read and understand the information.
0 1 0	for students that do not complete on time.
Total Charges for the progra	m for students completing on time in 2022: \$37,670
Total charges may be higher	for students that do not complete on time.
	m for students completing on time in 2021: \$37,594



Student's Initials: _____ Date:

Federal Student Loan Debt

Calendar Year	Most recent three year cohort default rate, as reported by the United States Department of Education. 1	The percentage of enrolled students in 2022 and 2021 receiving federal student loans to pay for this program.		The average amount of federal student loan debt of 2022 and 2021 graduates who took out federal student loans at this institution.
2021	3.3%	63%	90%	\$14,680
2022	0%	44%	100%	\$14,504

¹The percentage of students who defaulted on their federal student loans is called the Cohort Default Rate (CDR). It shows the percentage of this school's students who were more than 270 days (9 months) behind on their federal student loans within three years of when the first payment was due. This is the most recent CDR reported by the U.S. Department of Education.

understand the information.
dary Education. Regardless of any ment rates, starting salaries, or license exam lculated pursuant to state law.
that have not been satisfactorily answered by tsecondary Education at 1747 N. Market Blvd see telephone number (888) 370-7589 or by fa
I this School Performance Fact Sheet. The d with a school official prior to signing an
Date
Date Fffortive: 11/20/202



Definitions

- "Number of Students Who Began the Program" means the number of students who began a program who were scheduled to complete the program within 100% of the published program length within the reporting calendar year and excludes all students who cancelled during the cancellation period.
- "Students Available for Graduation" is the number of students who began the program minus the number of students who have died, been incarcerated, or been called to active military duty.
- "Number of On-time Graduates" is the number of students who completed the program within 100% of the published program length within the reporting calendar year.
- "On-time Completion Rate" is the number of on-time graduates divided by the number of students available for graduation.
- "150% Graduates" is the number of students who completed the program within 150% of the program length (includes on-time graduates).
- "150% Completion Rate" is the number of students who completed the program in the reported calendar year within 150% of the published program length, including on-time graduates, divided by the number of students available for graduation.
- "Graduates Available for Employment" means the number of graduates minus the number of graduates unavailable for employment.
- "Graduates Unavailable for Employment" means the graduates who, after graduation, die, become incarcerated, are called to active military duty, are international students that leave the United States or do not have a visa allowing employment in the United States, or are continuing their education in an accredited or bureau-approved postsecondary institution.
- "Graduates Employed in the Field" means graduates who beginning within six months after a student completes the applicable educational program are gainfully employed, whose employment has been reported, and for whom the institution has documented verification of employment. For occupations for which the state requires passing an examination, the six months period begins after the announcement of the examination results for the first examination available after a student completes an applicable educational program.
- "Placement Rate Employed in the Field" is calculated by dividing the number of graduates gainfully employed in the field by the number of graduates available for employment.
- "Number of Graduates Taking Exam" is the number of graduates who took the first available exam
 in the reported calendar year.
- "First Available Exam Date" is the date for the first available exam after a student completed a program.
- "Passage Rate" is calculated by dividing the number of graduates who passed the exam by the number of graduates who took the reported licensing exam.
- "Number Who Passed First Available Exam" is the number of graduates who took and passed the first available licensing exam after completing the program.
- "Salary" is as reported by graduate or graduate's employer.

Effective: 11/30/2023



 "No Salary Information Reported" is the number of graduates for whom, after making reasonable attempts, the school was not able to obtain salary information.



STUDENT'S RIGHT TO CANCEL

Students have the right to cancel the enrollment agreement and obtain a refund of charges paid through attendance at the first class session, or the seventh day after enrollment, whichever is later. If the student has received federal student financial aid funds, the student is entitled to a refund of monies not paid from federal student financial aid program funds.

Cancellation requests must be addressed to the Registrar and presented to Enrollment Services. The notice need not take a particular form but must be signed and dated, show that the applicant no longer wishes to enroll and include the student's contact information (name, address, phone number, email address). Cancellation requests may be hand delivered or submitted by U.S. Mail, email, or fax. If submitted by U.S. Mail, the cancellation is effective on the date postmarked.

Student Name - Print		
Student Signature	Date	
School Official		



SCHOOL PERFORMANCE FACT SHEET

CALENDAR YEARS 2021 & 2022

Dental Assisting, Certificate - (36 Weeks)

On-time Completion Rates (Graduation Rates)

Calendar Year	Number of Students Who Began the Program	Students Available for Graduation	Number of On- Time Graduates	On-Time Completion Rate
2021	113	113	58	51%
2022	130	130	65	50%

Student's Initials:	Date:			
Initial only after vo	ou have had sufficient t	ime to read and	understand the	information.

Students Completing Within 150% of Published Program Length

Calendar Year	Number of Students Who Began the Program	Students Available for Graduation	150% Graduates	150% Completion Rate
2021	113	113	76	67%
2022	130	130	81	62%

Student's Initials	s: Date:	
Initial only after v	you have had sufficient	time to read and understand the information.



Job Placement Rates

Calendar Year	Number of Students Who Began the Program	Number of Graduates	Graduates Available for Employment	Graduates Employed in the Field	Placement Rate % Employed in the Field
2021	113	83	75	64	85%
2022	130	83	78	59	76%

You may obtain from the institution a list of the employment positions determined to be in the field for which a student received education and training. Please refer to college catalog or program brochure. The number of 2022 Graduate(s) Employed in Field in includes 5 Graduate(s) that began their employment with that employer more than six months prior to their graduation date. The number of 2021 Graduate(s) Employed in Field in includes 1 Graduate(s) that began their employment with that employer more than six months prior to their graduation date. In each case the graduate attested a material benefit as a result of the completion of the program.

Gainfully Employed Categories

Part-time vs. Full-Time Employment

Calendar Year	Graduate Employed in the Field 20-29 Hours Per Week	Graduates Employed in the Field at Least 30 Hours Per Week	Total Graduates Employed in the Field
2021	4	60	64
2022	4	55	59

Single Position vs. Concurrent Aggregated Position

Calendar Year	Graduate Employed in the Field in a Single Position	Graduates Employed in the Field in Concurrent Aggregated Positions	Total Graduates Employed in the Field
2021	63	1	64
2022	55	4	59



Self-Employed/Freelance Positions

Calendar Year	Graduates Employed who are Self-Employed or Working Freelance	Total Graduates Employed in the Field
2021	0	64
2022	0	59

Institutional Employment

Calendar Year	Graduates Employed in the Field who are Employed by the Institution, an Employer Owned by the Institution, or an Employer who Shares Ownership with the Institution	Total Graduates Employed in the Field
2021	0	64
2022	0	59

Student's Initials	: Date:			
Initial only after y	ou have had sufficien	t time to read an	d understand	the information.

License Examination Passage Rates

Calendar Year	Number of Graduates Taking Exam	Number Who Passed First Available Exam	Number who Failed First Available Exam	Passage Rate
2021	N/A	N/A	N/A	N/A
2022	N/A	N/A	N/A	N/A

Licensure examination passage data is not available from the state agency administering the examination. We are unable to collect data from 83 graduates.

Student's	Initials	: Date:	
Initial only	after y	ou have had suff	icient time to read and understand the information.

Page 3 of 9



Salary and Wage Information

Annual Salary and Wages Reported for graduates employed in the field

Calendar Year	2021	2022
Graduates Available for Employment	75	78
Graduates Employed in Field	64	59
\$10,001 - \$15,000	0	0
\$15,001 - \$20,000	3	2
\$20,001 - \$25,000	2	1
\$25,001 - \$30,000	29	0
\$30,001 - \$35,000	18	18
\$35,001 - \$40,000	6	22
\$40,001 - \$45,000	0	1
\$45,001 - \$50,000	0	0
\$50,001 - \$55,000	0	0
\$55,001 - \$60,000	0	0
\$60,001 - \$65,000	0	0
\$65,001 - \$70,000	0	0
\$70,001 - \$75,000	0	0
\$75,001 or More	0	0
Salary Not Reported	6	15

A list of sources used to substantiate salary disclosures is available from the school. To obtain this list, please ask an institutional representative.

Student's	Initials	:: Date:	
Initial only	after y	ou have had suff	ficient time to read and understand the information.





Cost of Educational Program

Total Charges for the program for students completing on time in 2021: \$20,831 Total charges may be higher for students that do not complete on time. Total Charges for the program for students completing on time in 2022: \$22,477 Total charges may be higher for students that do not complete on time.

Student's Initials:	Date:
Initial only after you have ha	ad sufficient time to read and understand the information.



Federal Student Loan Debt

Calendar Year	Most recent three year cohort default rate, as reported by the United States Department of Education. 1	The percentage of enrolled students in 2022 and 2021 receiving federal student loans to pay for this program.		The average amount of federal student loan debt of 2022 and 2021 graduates who took out federal student loans at this institution.
2021	3.3%	75%	83%	\$14,680
2022	0%	75%	80%	\$14,504

¹The percentage of students who defaulted on their federal student loans is called the Cohort Default Rate (CDR). It shows the percentage of this school's students who were more than 270 days (9 months) behind on their federal student loans within three years of when the first payment was due. This is the most recent CDR reported by the U.S. Department of Education.

Student's Initials: Date:	
Initial only after you have had sufficient time to read an	d understand the information.
This fact sheet is filed with the Bureau for Private Postsecon information you may have relating to completion rates, place passage rates, this fact sheet contains the information as call	ement rates, starting salaries, or license exam
Any questions a student may have regarding this fact shee the institution may be directed to the Bureau for Private Posuite 225, Sacramento, CA 95834, www.bppe.ca.gov, toll-fit (916) 263-1897.	stsecondary Education at 1747 N. Market Blvd
My signature below certifies that I have read and understant School Performance Fact Sheet was reviewed and discusse enrollment agreement.	
Student Name - Print	_
Student Signature	 Date
School Official	Date Effective: 11/30/202

Page 6 of 9



Definitions

- "Number of Students Who Began the Program" means the number of students who began a program who were scheduled to complete the program within 100% of the published program length within the reporting calendar year and excludes all students who cancelled during the cancellation period.
- "Students Available for Graduation" is the number of students who began the program minus the number of students who have died, been incarcerated, or been called to active military duty.
- "Number of On-time Graduates" is the number of students who completed the program within 100% of the published program length within the reporting calendar year.
- "On-time Completion Rate" is the number of on-time graduates divided by the number of students available for graduation.
- "150% Graduates" is the number of students who completed the program within 150% of the program length (includes on-time graduates).
- "150% Completion Rate" is the number of students who completed the program in the reported calendar year within 150% of the published program length, including on-time graduates, divided by the number of students available for graduation.
- "Graduates Available for Employment" means the number of graduates minus the number of graduates unavailable for employment.
- "Graduates Unavailable for Employment" means the graduates who, after graduation, die, become incarcerated, are called to active military duty, are international students that leave the United States or do not have a visa allowing employment in the United States, or are continuing their education in an accredited or bureau-approved postsecondary institution.
- "Graduates Employed in the Field" means graduates who beginning within six months after a student completes the applicable educational program are gainfully employed, whose employment has been reported, and for whom the institution has documented verification of employment. For occupations for which the state requires passing an examination, the six months period begins after the announcement of the examination results for the first examination available after a student completes an applicable educational program.
- "Placement Rate Employed in the Field" is calculated by dividing the number of graduates gainfully employed in the field by the number of graduates available for employment.
- "Number of Graduates Taking Exam" is the number of graduates who took the first available exam
 in the reported calendar year.
- "First Available Exam Date" is the date for the first available exam after a student completed a program.
- "Passage Rate" is calculated by dividing the number of graduates who passed the exam by the number of graduates who took the reported licensing exam.
- "Number Who Passed First Available Exam" is the number of graduates who took and passed the first available licensing exam after completing the program.
- "Salary" is as reported by graduate or graduate's employer.

Effective: 11/30/2023



Website: www.carrington.edu

 "No Salary Information Reported" is the number of graduates for whom, after making reasonable attempts, the school was not able to obtain salary information.



STUDENT'S RIGHT TO CANCEL

Students have the right to cancel the enrollment agreement and obtain a refund of charges paid through attendance at the first class session, or the seventh day after enrollment, whichever is later. If the student has received federal student financial aid funds, the student is entitled to a refund of monies not paid from federal student financial aid program funds.

Cancellation requests must be addressed to the Registrar and presented to Enrollment Services. The notice need not take a particular form but must be signed and dated, show that the applicant no longer wishes to enroll and include the student's contact information (name, address, phone number, email address). Cancellation requests may be hand delivered or submitted by U.S. Mail, email, or fax. If submitted by U.S. Mail, the cancellation is effective on the date postmarked.

Student Name - Print		
Student Signature	Date	
School Official		



SCHOOL PERFORMANCE FACT SHEET

CALENDAR YEARS 2021 & 2022

Dental Assisting (Science Emphasis), Associate of Science with Science Emphasis - (100 Weeks)

On-time Completion Rates (Graduation Rates)

Calendar Year	Number of Students Who Began the Program	Students Available for Graduation	Number of On- Time Graduates	On-Time Completion Rate
2021	82	82	42	51%
2022	89	89	39	44%

Student's Initials: _	Date:		
Initial only after vo	u have had sufficient tin	ne to read and under	rstand the information.

Students Completing Within 150% of Published Program Length

Calendar Year	Number of Students Who Began the Program	Students Available for Graduation	150% Graduates	150% Completion Rate
2019	84	84	39	46%
2020	78	78	52	67%
2021	82	82	50	61%
2022	89	89	55	62%

Student's Initials	s: Date:			
Initial only after	you have had sufficient	time to read and ur	nderstand the info	rmation.



Job Placement Rates

Calendar Year	Number of Students Who Began the Program	Number of Graduates	Graduates Available for Employment	Graduates Employed in the Field	Placement Rate % Employed in the Field
2021	82	59	54	39	72%
2022	89	57	48	35	73%

You may obtain from the institution a list of the employment positions determined to be in the field for which a student received education and training. Please refer to college catalog or program brochure. The number of 2022 Graduate(s) Employed in Field in includes 26 Graduate(s) that began their employment with that employer more than six months prior to their graduation date. The number of 2021 Graduate(s) Employed in Field in includes 25 Graduate(s) that began their employment with that employer more than six months prior to their graduation date. In each case the graduate attested a material benefit as a result of the completion of the program.

Gainfully Employed Categories

Part-time vs. Full-Time Employment

Calendar Year	Graduate Employed in the Field 20-29 Hours Per Week	Graduates Employed in the Field at Least 30 Hours Per Week	Total Graduates Employed in the Field
2021	8	31	39
2022	6	29	35

Single Position vs. Concurrent Aggregated Position

Calendar Year	Graduate Employed in the Field in a Single Position	Graduates Employed in the Field in Concurrent Aggregated Positions	Total Graduates Employed in the Field
2021	37	2	39
2022	35	0	35



Self-Employed/Freelance Positions

Calendar Year	Graduates Employed who are Self-Employed or Working Freelance	Total Graduates Employed in the Field
2021	0	39
2022	0	35

Institutional Employment

Calendar Year	Graduates Employed in the Field who are Employed by the Institution, an Employer Owned by the Institution, or an Employer who Shares Ownership with the Institution	Total Graduates Employed in the Field
2021	0	39
2022	0	35

Student's Initials	: Date:			
Initial only after y	ou have had sufficien	t time to read an	d understand	the information.

License Examination Passage Rates

Calendar Year	Number of Graduates Taking Exam	Number Who Passed First Available Exam	Number who Failed First Available Exam	Passage Rate
2021	N/A	N/A	N/A	N/A
2022	N/A	N/A	N/A	N/A

Licensure examination passage data is not available from the state agency administering the examination. We are unable to collect data from 57 graduates.

Student's	Initials	: Date:	
Initial only	after y	ou have had suf	ficient time to read and understand the information.



Salary and Wage Information

Annual Salary and Wages Reported for graduates employed in the field

Calendar Year	2021	2022
Graduates Available for Employment	54	48
Graduates Employed in Field	39	35
\$10,001 - \$15,000	0	0
\$15,001 - \$20,000	2	0
\$20,001 - \$25,000	1	0
\$25,001 - \$30,000	2	0
\$30,001 - \$35,000	1	1
\$35,001 - \$40,000	6	1
\$40,001 - \$45,000	2	0
\$45,001 - \$50,000	2	0
\$50,001 - \$55,000	2	0
\$55,001 - \$60,000	0	0
\$60,001 - \$65,000	0	0
\$65,001 - \$70,000	0	0
\$70,001 - \$75,000	0	0
\$75,001 or More	0	0
Salary Not Reported	21	33

A list of sources used to substantiate salary disclosures is available from the school. To obtain this list, please ask an institutional representative.

Student's Initials:	Date:	
Initial only after you	have had sufficient f	time to read and understand the information.



Website: www.carrington.edu

Cost of Educational Program

Student's Initials: Date: Initial only after you have had sufficient time to read and understand the information.	
Total charges may be higher for students that do not complete on time.	
Total Charges for the program for students completing on time in 2022: \$25,565	
Total charges may be higher for students that do not complete on time.	
Total Charges for the program for students completing on time in 2021: \$25,513	



Student's Initials:

Federal Student Loan Debt

Calendar Year	Most recent three year cohort default rate, as reported by the United States Department of Education. 1	The percentage of enrolled students in 2022 and 2021 receiving federal student loans to pay for this program.		The average amount of federal student loan debt of 2022 and 2021 graduates who took out federal student loans at this institution.
2021	3.3%	70%	85%	\$14,680
2022	0%	75%	93%	\$14,504

¹The percentage of students who defaulted on their federal student loans is called the Cohort Default Rate (CDR). It shows the percentage of this school's students who were more than 270 days (9 months) behind on their federal student loans within three years of when the first payment was due. This is the most recent CDR reported by the U.S. Department of Education.

Initial only after you have had sufficient time to read and	understand the information.
This fact sheet is filed with the Bureau for Private Postsecond information you may have relating to completion rates, place passage rates, this fact sheet contains the information as call	ment rates, starting salaries, or license exam
Any questions a student may have regarding this fact sheet the institution may be directed to the Bureau for Private Post Suite 225, Sacramento, CA 95834, www.bppe.ca.gov, toll-fre (916) 263-1897.	secondary Education at 1747 N. Market Blvd
My signature below certifies that I have read and understand School Performance Fact Sheet was reviewed and discusse enrollment agreement.	
Student Name - Print	
Student Signature	Date
School Official	Date
	Effective: 11/30/202

Effective: 11/30/2023 ©2023 Carrington College. All rights reserved

Date:



Definitions

- "Number of Students Who Began the Program" means the number of students who began a program who were scheduled to complete the program within 100% of the published program length within the reporting calendar year and excludes all students who cancelled during the cancellation period.
- "Students Available for Graduation" is the number of students who began the program minus the number of students who have died, been incarcerated, or been called to active military duty.
- "Number of On-time Graduates" is the number of students who completed the program within 100% of the published program length within the reporting calendar year.
- "On-time Completion Rate" is the number of on-time graduates divided by the number of students available for graduation.
- "150% Graduates" is the number of students who completed the program within 150% of the program length (includes on-time graduates).
- "150% Completion Rate" is the number of students who completed the program in the reported calendar year within 150% of the published program length, including on-time graduates, divided by the number of students available for graduation.
- "Graduates Available for Employment" means the number of graduates minus the number of graduates unavailable for employment.
- "Graduates Unavailable for Employment" means the graduates who, after graduation, die, become incarcerated, are called to active military duty, are international students that leave the United States or do not have a visa allowing employment in the United States, or are continuing their education in an accredited or bureau-approved postsecondary institution.
- "Graduates Employed in the Field" means graduates who beginning within six months after a student completes the applicable educational program are gainfully employed, whose employment has been reported, and for whom the institution has documented verification of employment. For occupations for which the state requires passing an examination, the six months period begins after the announcement of the examination results for the first examination available after a student completes an applicable educational program.
- "Placement Rate Employed in the Field" is calculated by dividing the number of graduates gainfully employed in the field by the number of graduates available for employment.
- "Number of Graduates Taking Exam" is the number of graduates who took the first available exam
 in the reported calendar year.
- "First Available Exam Date" is the date for the first available exam after a student completed a program.
- "Passage Rate" is calculated by dividing the number of graduates who passed the exam by the number of graduates who took the reported licensing exam.
- "Number Who Passed First Available Exam" is the number of graduates who took and passed the first available licensing exam after completing the program.
- "Salary" is as reported by graduate or graduate's employer.

Effective: 11/30/2023



Website: www.carrington.edu

 "No Salary Information Reported" is the number of graduates for whom, after making reasonable attempts, the school was not able to obtain salary information.



STUDENT'S RIGHT TO CANCEL

Students have the right to cancel the enrollment agreement and obtain a refund of charges paid through attendance at the first class session, or the seventh day after enrollment, whichever is later. If the student has received federal student financial aid funds, the student is entitled to a refund of monies not paid from federal student financial aid program funds.

Cancellation requests must be addressed to the Registrar and presented to Enrollment Services. The notice need not take a particular form but must be signed and dated, show that the applicant no longer wishes to enroll and include the student's contact information (name, address, phone number, email address). Cancellation requests may be hand delivered or submitted by U.S. Mail, email, or fax. If submitted by U.S. Mail, the cancellation is effective on the date postmarked.

Student Name - Print		
Student Signature	Date	
School Official		



SCHOOL PERFORMANCE FACT SHEET

CALENDAR YEARS 2021 & 2022

Dental Hygiene, Associate of Science - (64 Weeks)

On-time Completion Rates (Graduation Rates)

Calendar Year	Number of Students Who Began the Program	Students Available for Graduation	Number of On- Time Graduates	On-Time Completion Rate
2021	30	30	0	0%
2022	30	30	29	97%

Student's Initials: _	Date:		
Initial only after vo	u have had sufficient tin	ne to read and under	rstand the information.

Students Completing Within 150% of Published Program Length

Calendar Year	Number of Students Who Began the Program	Students Available for Graduation	150% Graduates	150% Completion Rate
2019	31	31	25	81%
2020	60	60	55	92%
2021	30	30	26	87%
2022	30	30	29	97%

Student's	Initials	s: D)ate:		_		
Initial only	after y	you have had	d sufficient	time to read	and unde	rstand the	e information.



Job Placement Rates

Calendar Year	Number of Students Who Began the Program	Number of Graduates	Graduates Available for Employment	Graduates Employed in the Field	Placement Rate % Employed in the Field
2021	30	54	53	31	58%
2022	30	29	29	20	69%

You may obtain from the institution a list of the employment positions determined to be in the field for which a student received education and training. Please refer to college catalog or program brochure.

Gainfully Employed Categories

Part-time vs. Full-Time Employment

Calendar Year	Graduate Employed in the Field 20-29 Hours Per Week	Graduates Employed in the Field at Least 30 Hours Per Week	Total Graduates Employed in the Field
2021	7	24	31
2022	0	20	20

Single Position vs. Concurrent Aggregated Position

Calendar Year	Graduate Employed in the Field in a Single Position	Graduates Employed in the Field in Concurrent Aggregated Positions	Total Graduates Employed in the Field
2021	30	1	31
2022	19	1	20



Self-Employed/Freelance Positions

Calendar Year	Graduates Employed who are Self-Employed or Working Freelance	Total Graduates Employed in the Field
2021	0	31
2022	0	20

Institutional Employment

Calendar Year	Graduates Employed in the Field who are Employed by the Institution, an Employer Owned by the Institution, or an Employer who Shares Ownership with the Institution	Total Graduates Employed in the Field
2021	0	31
2022	0	20

Student's Initials:	· ·	Date:		
Initial only after y	ou have ha	nd sufficient time to read	and understand	the information.

License Examination Passage Rates

Calendar Year	Number of Graduates Taking Exam	Number Who Passed First Available Exam	Number who Failed First Available Exam	Passage Rate
2021	42	38	4	90%
2022	48	42	8	88%

Student's	Initials	:	_ Date:						
Initial only	after y	ou have h	ad sufficien	t time to	read and	understand	the i	nformation	



Salary and Wage Information

Annual Salary and Wages Reported for graduates employed in the field

Calendar Year	2021	2022
Graduates Available for Employment	53	29
Graduates Employed in Field	31	20
\$10,001 - \$15,000	0	0
\$15,001 - \$20,000	0	0
\$20,001 - \$25,000	0	0
\$25,001 - \$30,000	0	0
\$30,001 - \$35,000	0	0
\$35,001 - \$40,000	0	2
\$40,001 - \$45,000	0	1
\$45,001 - \$50,000	0	0
\$50,001 - \$55,000	5	0
\$55,001 - \$60,000	2	0
\$60,001 - \$65,000	0	0
\$65,001 - \$70,000	0	0
\$70,001 - \$75,000	0	1
\$75,001 or More	19	11
Salary Not Reported	5	5

A list of sources used to substantiate salary disclosures is available from the school. To obtain this list, please ask an institutional representative.

Student's Initials:	Date:	
Initial only after you	have had sufficient f	time to read and understand the information.



Cost of Educational Program

Student's Initials: Initial only after you have	Date:e had sufficient time to read and understand the information.	
	ram for students completing on time in 2022: \$68,282 er for students that do not complete on time.	
0 , 0	er for students that do not complete on time.	
Total Charges for the progra	ram for students completing on time in 2021: \$64,288	

Effective: 11/30/2023 ©2023 Carrington College. All rights reserved

CC SAC DH AS Page 5 of 9



Student's Initials: _____ Date:

Federal Student Loan Debt

Calendar Year	Most recent three year cohort default rate, as reported by the United States Department of Education. 1	The percentage of enrolled students in 2022 and 2021 receiving federal student loans to pay for this program.		The average amount of federal student loan debt of 2022 and 2021 graduates who took out federal student loans at this institution.
2021	3.3%	53%	93%	\$14,680
2022	0%	86%	93%	\$14,504

The percentage of students who defaulted on their federal student loans is called the Cohort Default Rate (CDR). It shows the percentage of this school's students who were more than 270 days (9 months) behind on their federal student loans within three years of when the first payment was due. This is the most recent CDR reported by the U.S. Department of Education.

understand the information.
dary Education. Regardless of any ment rates, starting salaries, or license exam lculated pursuant to state law.
that have not been satisfactorily answered by tsecondary Education at 1747 N. Market Blvd see telephone number (888) 370-7589 or by fa
I this School Performance Fact Sheet. The d with a school official prior to signing an
Date
Date Fffortive: 11/20/202



Definitions

- "Number of Students Who Began the Program" means the number of students who began a program who were scheduled to complete the program within 100% of the published program length within the reporting calendar year and excludes all students who cancelled during the cancellation period.
- "Students Available for Graduation" is the number of students who began the program minus the number of students who have died, been incarcerated, or been called to active military duty.
- "Number of On-time Graduates" is the number of students who completed the program within 100% of the published program length within the reporting calendar year.
- "On-time Completion Rate" is the number of on-time graduates divided by the number of students available for graduation.
- "150% Graduates" is the number of students who completed the program within 150% of the program length (includes on-time graduates).
- "150% Completion Rate" is the number of students who completed the program in the reported calendar year within 150% of the published program length, including on-time graduates, divided by the number of students available for graduation.
- "Graduates Available for Employment" means the number of graduates minus the number of graduates unavailable for employment.
- "Graduates Unavailable for Employment" means the graduates who, after graduation, die, become incarcerated, are called to active military duty, are international students that leave the United States or do not have a visa allowing employment in the United States, or are continuing their education in an accredited or bureau-approved postsecondary institution.
- "Graduates Employed in the Field" means graduates who beginning within six months after a student completes the applicable educational program are gainfully employed, whose employment has been reported, and for whom the institution has documented verification of employment. For occupations for which the state requires passing an examination, the six months period begins after the announcement of the examination results for the first examination available after a student completes an applicable educational program.
- "Placement Rate Employed in the Field" is calculated by dividing the number of graduates gainfully employed in the field by the number of graduates available for employment.
- "Number of Graduates Taking Exam" is the number of graduates who took the first available exam
 in the reported calendar year.
- "First Available Exam Date" is the date for the first available exam after a student completed a program.
- "Passage Rate" is calculated by dividing the number of graduates who passed the exam by the number of graduates who took the reported licensing exam.
- "Number Who Passed First Available Exam" is the number of graduates who took and passed the first available licensing exam after completing the program.
- "Salary" is as reported by graduate or graduate's employer.

Effective: 11/30/2023



Website: www.carrington.edu

 "No Salary Information Reported" is the number of graduates for whom, after making reasonable attempts, the school was not able to obtain salary information.



STUDENT'S RIGHT TO CANCEL

Students have the right to cancel the enrollment agreement and obtain a refund of charges paid through attendance at the first class session, or the seventh day after enrollment, whichever is later. If the student has received federal student financial aid funds, the student is entitled to a refund of monies not paid from federal student financial aid program funds.

Cancellation requests must be addressed to the Registrar and presented to Enrollment Services. The notice need not take a particular form but must be signed and dated, show that the applicant no longer wishes to enroll and include the student's contact information (name, address, phone number, email address). Cancellation requests may be hand delivered or submitted by U.S. Mail, email, or fax. If submitted by U.S. Mail, the cancellation is effective on the date postmarked.

Student Name - Print		
Student Signature	Date	
School Official		



SCHOOL PERFORMANCE FACT SHEET

CALENDAR YEARS 2021 & 2022

Health Information Technology, Associate of Science - (36 Weeks)

On-time Completion Rates (Graduation Rates)

Calendar Year	Number of Students Who Began the Program	Students Available for Graduation	Number of On- Time Graduates	On-Time Completion Rate
2021	44	44	13	30%
2022	0	N/A	N/A	N/A

Student's Initials: _	Date: _			
Initial only after vo	u have had suff	cient time to read	d and understand	the information.

Students Completing Within 150% of Published Program Length

Calendar Year	Number of Students Who Began the Program	Students Available for Graduation	150% Graduates	150% Completion Rate
2021	44	44	16	36%
2022	0	N/A	N/A	N/A

Student's Initia	ls: Date:	
Initial only after	you have had sufficien	t time to read and understand the information.



Job Placement Rates

Calendar Year	Number of Students Who Began the Program	Number of Graduates	Graduates Available for Employment	Graduates Employed in the Field	Placement Rate % Employed in the Field
2021	44	17	17	10	59%
2022	0	0	N/A	N/A	N/A

You may obtain from the institution a list of the employment positions determined to be in the field for which a student received education and training. Please refer to college catalog or program brochure.

Gainfully Employed Categories

Part-time vs. Full-Time Employment

Calendar Year	Graduate Employed in the Field 20-29 Hours Per Week	Graduates Employed in the Field at Least 30 Hours Per Week	Total Graduates Employed in the Field
2021	0	10	10
2022	N/A	N/A	N/A

Single Position vs. Concurrent Aggregated Position

Calendar Year	Graduate Employed in the Field in a Single Position	Graduates Employed in the Field in Concurrent Aggregated Positions	Total Graduates Employed in the Field
2021	10	0	10
2022	N/A	N/A	N/A



Self-Employed/Freelance Positions

Calendar Year	Graduates Employed who are Self-Employed or Working Freelance	Total Graduates Employed in the Field
2021	0	10
2022	N/A	N/A

Institutional Employment

Calendar Year	Graduates Employed in the Field who are Employed by the Institution, an Employer Owned by the Institution, or an Employer who Shares Ownership with the Institution	Total Graduates Employed in the Field
2021	1	10
2022	N/A	N/A

Student's Initials	: Date:			
Initial only after y	ou have had sufficien	t time to read an	d understand	the information.

License Examination Passage Rates

Calendar Year	Number of Graduates Taking Exam	Number Who Passed First Available Exam	Number who Failed First Available Exam	Passage Rate
2021	N/A	N/A	N/A	N/A
2022	N/A	N/A	N/A	N/A

Licensure examination passage data is not available from the state agency administering the examination. We are unable to collect data from 0 graduates.

Student's	Initials	: Date:	
Initial only	after y	ou have had suff	icient time to read and understand the information.

Page 3 of 9



Salary and Wage Information

Annual Salary and Wages Reported for graduates employed in the field

Calendar Year	2021	2022
Graduates Available for Employment	17	N/A
Graduates Employed in Field	10	N/A
\$10,001 - \$15,000	0	N/A
\$15,001 - \$20,000	0	N/A
\$20,001 - \$25,000	0	N/A
\$25,001 - \$30,000	5	N/A
\$30,001 - \$35,000	5	N/A
\$35,001 - \$40,000	0	N/A
\$40,001 - \$45,000	0	N/A
\$45,001 - \$50,000	0	N/A
\$50,001 - \$55,000	0	N/A
\$55,001 - \$60,000	0	N/A
\$60,001 - \$65,000	0	N/A
\$65,001 - \$70,000	0	N/A
\$70,001 - \$75,000	0	N/A
\$75,001 or More	0	N/A
Salary Not Reported	0	N/A

A list of sources used to substantiate salary disclosures is available from the school. To obtain this list, please ask an institutional representative.

Student's Initials	: Date:		
Initial only after y	ou have had sufficient time	e to read and understand the infor	mation.



Cost of Educational Program

Total Charges for the program for students completing on time in 2021: \$26,909 Total charges may be higher for students that do not complete on time. Total Charges for the program for students completing on time in 2022: \$26,909 Total charges may be higher for students that do not complete on time.

Student's Initials:	Date:
Initial only after you have ha	ad sufficient time to read and understand the information.



Federal Student Loan Debt

Calendar Year	Most recent three year cohort default rate, as reported by the United States Department of Education. 1	The percentage of enrolled students in 2022 and 2021 receiving federal student loans to pay for this program.		The average amount of federal student loan debt of 2022 and 2021 graduates who took out federal student loans at this institution.
2021	3.3%	43%	94%	\$14,680
2022	0%	N/A	N/A	\$14,504

¹The percentage of students who defaulted on their federal student loans is called the Cohort Default Rate (CDR). It shows the percentage of this school's students who were more than 270 days (9 months) behind on their federal student loans within three years of when the first payment was due. This is the most recent CDR reported by the U.S. Department of Education.

Initial only after you have had sufficient time to read and	d understand the information.
This fact sheet is filed with the Bureau for Private Postsecon information you may have relating to completion rates, place passage rates, this fact sheet contains the information as care	ement rates, starting salaries, or license exam
Any questions a student may have regarding this fact sheet the institution may be directed to the Bureau for Private Pos Suite 225, Sacramento, CA 95834, www.bppe.ca.gov, toll-fre (916) 263-1897.	stsecondary Education at 1747 N. Market Blvd
My signature below certifies that I have read and understand School Performance Fact Sheet was reviewed and discusse enrollment agreement.	
Student Name - Print	_
Student Signature	Date
School Official	Date Effective: 11/30/202

Effective: 11/30/2023 ©2023 Carrington College. All rights reserved

Student's Initials: _____ Date: ____



Definitions

- "Number of Students Who Began the Program" means the number of students who began a program who were scheduled to complete the program within 100% of the published program length within the reporting calendar year and excludes all students who cancelled during the cancellation period.
- "Students Available for Graduation" is the number of students who began the program minus the number of students who have died, been incarcerated, or been called to active military duty.
- "Number of On-time Graduates" is the number of students who completed the program within 100% of the published program length within the reporting calendar year.
- "On-time Completion Rate" is the number of on-time graduates divided by the number of students available for graduation.
- "150% Graduates" is the number of students who completed the program within 150% of the program length (includes on-time graduates).
- "150% Completion Rate" is the number of students who completed the program in the reported calendar year within 150% of the published program length, including on-time graduates, divided by the number of students available for graduation.
- "Graduates Available for Employment" means the number of graduates minus the number of graduates unavailable for employment.
- "Graduates Unavailable for Employment" means the graduates who, after graduation, die, become incarcerated, are called to active military duty, are international students that leave the United States or do not have a visa allowing employment in the United States, or are continuing their education in an accredited or bureau-approved postsecondary institution.
- "Graduates Employed in the Field" means graduates who beginning within six months after a student completes the applicable educational program are gainfully employed, whose employment has been reported, and for whom the institution has documented verification of employment. For occupations for which the state requires passing an examination, the six months period begins after the announcement of the examination results for the first examination available after a student completes an applicable educational program.
- "Placement Rate Employed in the Field" is calculated by dividing the number of graduates gainfully employed in the field by the number of graduates available for employment.
- "Number of Graduates Taking Exam" is the number of graduates who took the first available exam
 in the reported calendar year.
- "First Available Exam Date" is the date for the first available exam after a student completed a program.
- "Passage Rate" is calculated by dividing the number of graduates who passed the exam by the number of graduates who took the reported licensing exam.
- "Number Who Passed First Available Exam" is the number of graduates who took and passed the first available licensing exam after completing the program.
- "Salary" is as reported by graduate or graduate's employer.

Effective: 11/30/2023



Website: www.carrington.edu

 "No Salary Information Reported" is the number of graduates for whom, after making reasonable attempts, the school was not able to obtain salary information.



STUDENT'S RIGHT TO CANCEL

Students have the right to cancel the enrollment agreement and obtain a refund of charges paid through attendance at the first class session, or the seventh day after enrollment, whichever is later. If the student has received federal student financial aid funds, the student is entitled to a refund of monies not paid from federal student financial aid program funds.

Cancellation requests must be addressed to the Registrar and presented to Enrollment Services. The notice need not take a particular form but must be signed and dated, show that the applicant no longer wishes to enroll and include the student's contact information (name, address, phone number, email address). Cancellation requests may be hand delivered or submitted by U.S. Mail, email, or fax. If submitted by U.S. Mail, the cancellation is effective on the date postmarked.

Student Name - Print		
Student Signature	Date	
School Official		



SCHOOL PERFORMANCE FACT SHEET

CALENDAR YEARS 2021 & 2022

Health Studies, Associate of Science - (42 Weeks)

On-time Completion Rates (Graduation Rates)

Calendar Year	Number of Students Who Began the Program	Students Available for Graduation	Number of On- Time Graduates	On-Time Completion Rate
2021	62	62	35	56%
2022	122	122	61	50%

Student's Initials:	Date:			
Initial only after vo	ou have had sufficient t	ime to read and	understand the	information.

Students Completing Within 150% of Published Program Length

Calendar Year	Number of Students Who Began the Program	Students Available for Graduation	150% Graduates	150% Completion Rate
2021	62	62	41	66%
2022	122	122	64	52%

Student's Initials	s: Date:	
Initial only after v	you have had sufficient	time to read and understand the information.



Job Placement Rates

Calendar Year	Number of Students Who Began the Program	Number of Graduates	Graduates Available for Employment	Graduates Employed in the Field	Placement Rate % Employed in the Field
2021	62	38	35	23	66%
2022	122	64	62	38	61%

You may obtain from the institution a list of the employment positions determined to be in the field for which a student received education and training. Please refer to college catalog or program brochure. The number of 2022 Graduate(s) Employed in Field in includes 24 Graduate(s) that began their employment with that employer more than six months prior to their graduation date. The number of 2021 Graduate(s) Employed in Field in includes 8 Graduate(s) that began their employment with that employer more than six months prior to their graduation date. In each case the graduate attested a material benefit as a result of the completion of the program.

Gainfully Employed Categories

Part-time vs. Full-Time Employment

Calendar Year	Graduate Employed in the Field 20-29 Hours Per Week	Graduates Employed in the Field at Least 30 Hours Per Week	Total Graduates Employed in the Field
2021	2	21	23
2022	0	38	38

Single Position vs. Concurrent Aggregated Position

Calendar Year	Graduate Employed in the Field in a Single Position	Graduates Employed in the Field in Concurrent Aggregated Positions	Total Graduates Employed in the Field
2021	21	2	23
2022	38	0	38



Self-Employed/Freelance Positions

Calendar Year	Graduates Employed who are Self-Employed or Working Freelance	Total Graduates Employed in the Field
2021	0	23
2022	0	38

Institutional Employment

Calendar Year	Graduates Employed in the Field who are Employed by the Institution, an Employer Owned by the Institution, or an Employer who Shares Ownership with the Institution	Total Graduates Employed in the Field
2021	0	23
2022	2	38

Student's Initials	: Date:			
Initial only after y	ou have had sufficien	t time to read an	d understand	the information.

License Examination Passage Rates

Calendar Year	Number of Graduates Taking Exam	Number Who Passed First Available Exam	Number who Failed First Available Exam	Passage Rate
2021	N/A	N/A	N/A	N/A
2022	N/A	N/A	N/A	N/A

Licensure examination passage data is not available from the state agency administering the examination. We are unable to collect data from 64 graduates.

Student's	Initials	: Date:	
Initial only	after y	ou have had suff	icient time to read and understand the information.



Salary and Wage Information

Annual Salary and Wages Reported for graduates employed in the field

Calendar Year	2021	2022
Graduates Available for Employment	35	62
Graduates Employed in Field	23	38
\$10,001 - \$15,000	0	0
\$15,001 - \$20,000	0	0
\$20,001 - \$25,000	0	0
\$25,001 - \$30,000	8	1
\$30,001 - \$35,000	4	5
\$35,001 - \$40,000	3	5
\$40,001 - \$45,000	1	1
\$45,001 - \$50,000	0	1
\$50,001 - \$55,000	0	0
\$55,001 - \$60,000	0	0
\$60,001 - \$65,000	2	0
\$65,001 - \$70,000	0	1
\$70,001 - \$75,000	0	1
\$75,001 or More	0	0
Salary Not Reported	5	23

A list of sources used to substantiate salary disclosures is available from the school. To obtain this list, please ask an institutional representative.

Student's	Initials	:: Date:	
Initial only	, after y	ou have had suff	ficient time to read and understand the information.



Cost of Educational Program

Total Charges for the program for students completing on time in 2021: \$14,813 Total charges may be higher for students that do not complete on time. Total Charges for the program for students completing on time in 2022: \$15,284 Total charges may be higher for students that do not complete on time.

Student's Initials:	Date:
Initial only after you have h	ad sufficient time to read and understand the information.



Federal Student Loan Debt

Calendar Year	Most recent three year cohort default rate, as reported by the United States Department of Education. 1	The percentage of enrolled students in 2022 and 2021 receiving federal student loans to pay for this program.		The average amount of federal student loan debt of 2022 and 2021 graduates who took out federal student loans at this institution.
2021	3.3%	63%	95%	\$14,680
2022	0%	68%	95%	\$14,504

¹The percentage of students who defaulted on their federal student loans is called the Cohort Default Rate (CDR). It shows the percentage of this school's students who were more than 270 days (9 months) behind on their federal student loans within three years of when the first payment was due. This is the most recent CDR reported by the U.S. Department of Education.

Student's Initials: Date:	
Initial only after you have had sufficient time to read an	d understand the information.
This fact sheet is filed with the Bureau for Private Postsecon information you may have relating to completion rates, place passage rates, this fact sheet contains the information as call	ement rates, starting salaries, or license exam
Any questions a student may have regarding this fact shee the institution may be directed to the Bureau for Private Posuite 225, Sacramento, CA 95834, www.bppe.ca.gov, toll-fit (916) 263-1897.	stsecondary Education at 1747 N. Market Blvd
My signature below certifies that I have read and understant School Performance Fact Sheet was reviewed and discusse enrollment agreement.	
Student Name - Print	_
Student Signature	 Date
School Official	Date Effective: 11/30/202



Definitions

- "Number of Students Who Began the Program" means the number of students who began a program
 who were scheduled to complete the program within 100% of the published program length within
 the reporting calendar year and excludes all students who cancelled during the cancellation period.
- "Students Available for Graduation" is the number of students who began the program minus the number of students who have died, been incarcerated, or been called to active military duty.
- "Number of On-time Graduates" is the number of students who completed the program within 100% of the published program length within the reporting calendar year.
- "On-time Completion Rate" is the number of on-time graduates divided by the number of students available for graduation.
- "150% Graduates" is the number of students who completed the program within 150% of the program length (includes on-time graduates).
- "150% Completion Rate" is the number of students who completed the program in the reported calendar year within 150% of the published program length, including on-time graduates, divided by the number of students available for graduation.
- "Graduates Available for Employment" means the number of graduates minus the number of graduates unavailable for employment.
- "Graduates Unavailable for Employment" means the graduates who, after graduation, die, become
 incarcerated, are called to active military duty, are international students that leave the United States
 or do not have a visa allowing employment in the United States, or are continuing their education in
 an accredited or bureau-approved postsecondary institution.
- "Graduates Employed in the Field" means graduates who beginning within six months after a student completes the applicable educational program are gainfully employed, whose employment has been reported, and for whom the institution has documented verification of employment. For occupations for which the state requires passing an examination, the six months period begins after the announcement of the examination results for the first examination available after a student completes an applicable educational program.
- "Placement Rate Employed in the Field" is calculated by dividing the number of graduates gainfully employed in the field by the number of graduates available for employment.
- "Number of Graduates Taking Exam" is the number of graduates who took the first available exam
 in the reported calendar year.
- "First Available Exam Date" is the date for the first available exam after a student completed a program.
- "Passage Rate" is calculated by dividing the number of graduates who passed the exam by the number of graduates who took the reported licensing exam.
- "Number Who Passed First Available Exam" is the number of graduates who took and passed the first available licensing exam after completing the program.
- "Salary" is as reported by graduate or graduate's employer.

Effective: 11/30/2023



Website: www.carrington.edu

 "No Salary Information Reported" is the number of graduates for whom, after making reasonable attempts, the school was not able to obtain salary information.



STUDENT'S RIGHT TO CANCEL

Students have the right to cancel the enrollment agreement and obtain a refund of charges paid through attendance at the first class session, or the seventh day after enrollment, whichever is later. If the student has received federal student financial aid funds, the student is entitled to a refund of monies not paid from federal student financial aid program funds.

Cancellation requests must be addressed to the Registrar and presented to Enrollment Services. The notice need not take a particular form but must be signed and dated, show that the applicant no longer wishes to enroll and include the student's contact information (name, address, phone number, email address). Cancellation requests may be hand delivered or submitted by U.S. Mail, email, or fax. If submitted by U.S. Mail, the cancellation is effective on the date postmarked.

Student Name - Print	
Student Signature	Date
School Official	



SCHOOL PERFORMANCE FACT SHEET

CALENDAR YEARS 2021 & 2022

LVN to ADN, Associate of Science - (32 Weeks)

On-time Completion Rates (Graduation Rates)

Calendar Year	Number of Students Who Began the Program	Students Available for Graduation	Number of On- Time Graduates	On-Time Completion Rate
2021	48	48	48	100%
2022	72	72	71	99%

Student's Initials:	Date:		_	
Initial only after vo	ou have had suffic	ient time to read	and understand	the information.

Students Completing Within 150% of Published Program Length

Calendar Year	Number of Students Who Began the Program	Students Available for Graduation	150% Graduates	150% Completion Rate
2021	48	48	48	100%
2022	72	72	71	99%

Student's Init	tials:	Date:		
Initial only af	ter you have ha	ad sufficient time to re	ad and understand t	he information.



Job Placement Rates

Calendar Year	Number of Students Who Began the Program	Number of Graduates	Graduates Available for Employment	Graduates Employed in the Field	Placement Rate % Employed in the Field
2021	48	48	47	35	74%
2022	72	71	71	48	68%

You may obtain from the institution a list of the employment positions determined to be in the field for which a student received education and training. Please refer to college catalog or program brochure. The number of 2022 Graduate(s) Employed in Field in includes 11 Graduate(s) that began their employment with that employer more than six months prior to their graduation date. The number of 2021 Graduate(s) Employed in Field in includes 9 Graduate(s) that began their employment with that employer more than six months prior to their graduation date. In each case the graduate attested a material benefit as a result of the completion of the program.

Gainfully Employed Categories

Part-time vs. Full-Time Employment

Calendar Year	Graduate Employed in the Field 20-29 Hours Per Week	Graduates Employed in the Field at Least 30 Hours Per Week	Total Graduates Employed in the Field
2021	4	31	35
2022	6	42	48

Single Position vs. Concurrent Aggregated Position

Calendar Year	Graduate Employed in the Field in a Single Position	Graduates Employed in the Field in Concurrent Aggregated Positions	Total Graduates Employed in the Field
2021	35	0	35
2022	46	2	48



Self-Employed/Freelance Positions

Calendar Year	Graduates Employed who are Self-Employed or Working Freelance	Total Graduates Employed in the Field
2021	0	35
2022	0	48

Institutional Employment

Calendar Year	Graduates Employed in the Field who are Employed by the Institution, an Employer Owned by the Institution, or an Employer who Shares Ownership with the Institution	Total Graduates Employed in the Field
2021	0	35
2022	0	48

Student's Initials	: Date:			
Initial only after y	ou have had sufficien	t time to read an	d understand	the information.

License Examination Passage Rates

Calendar Year	Number of Graduates Taking Exam	Number Who Passed First Available Exam	lumber Who Passed First	
2021	77	60	17	78%
2022	90	76	14	84%

Student's In	itials	: Da	ate:				
Initial only a	ıfter y	ou have had	sufficient time	to read a	and under	stand the	information



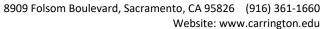
Salary and Wage Information

Annual Salary and Wages Reported for graduates employed in the field

Calendar Year	2021	2022
Graduates Available for Employment	47	71
Graduates Employed in Field	35	48
\$10,001 - \$15,000	0	0
\$15,001 - \$20,000	0	0
\$20,001 - \$25,000	0	0
\$25,001 - \$30,000	0	0
\$30,001 - \$35,000	0	0
\$35,001 - \$40,000	0	0
\$40,001 - \$45,000	0	1
\$45,001 - \$50,000	0	0
\$50,001 - \$55,000	0	0
\$55,001 - \$60,000	0	1
\$60,001 - \$65,000	0	2
\$65,001 - \$70,000	0	1
\$70,001 - \$75,000	2	1
\$75,001 or More	8	24
Salary Not Reported	25	18

A list of sources used to substantiate salary disclosures is available from the school. To obtain this list, please ask an institutional representative.

Student's Initials	: Date:		
Initial only after y	ou have had sufficient time	e to read and understand the infor	mation.





Cost of Educational Program

Total Charges for the program for students completing on time in 2021: \$41,733 Total charges may be higher for students that do not complete on time. Total Charges for the program for students completing on time in 2022: \$44,745 Total charges may be higher for students that do not complete on time.

Student's Initials:	Date:
Initial only after you have ha	ad sufficient time to read and understand the information.



Federal Student Loan Debt

Calendar Year	Most recent three year cohort default rate, as reported by the United States Department of Education. 1	The percentage of enrolled students in 2022 and 2021 receiving federal student loans to pay for this program.		The average amount of federal student loan debt of 2022 and 2021 graduates who took out federal student loans at this institution.
2021	3.3%	87%	90%	\$14,680
2022	0%	68%	93%	\$14,504

¹The percentage of students who defaulted on their federal student loans is called the Cohort Default Rate (CDR). It shows the percentage of this school's students who were more than 270 days (9 months) behind on their federal student loans within three years of when the first payment was due. This is the most recent CDR reported by the U.S. Department of Education.

Student's Initials: Date:	
Initial only after you have had sufficient time to read an	d understand the information.
This fact sheet is filed with the Bureau for Private Postsecon information you may have relating to completion rates, place passage rates, this fact sheet contains the information as call	ement rates, starting salaries, or license exam
Any questions a student may have regarding this fact shee the institution may be directed to the Bureau for Private Posuite 225, Sacramento, CA 95834, www.bppe.ca.gov, toll-fit (916) 263-1897.	stsecondary Education at 1747 N. Market Blvd
My signature below certifies that I have read and understant School Performance Fact Sheet was reviewed and discusse enrollment agreement.	
Student Name - Print	_
Student Signature	 Date
School Official	Date Effective: 11/30/202



Definitions

- "Number of Students Who Began the Program" means the number of students who began a program who were scheduled to complete the program within 100% of the published program length within the reporting calendar year and excludes all students who cancelled during the cancellation period.
- "Students Available for Graduation" is the number of students who began the program minus the number of students who have died, been incarcerated, or been called to active military duty.
- "Number of On-time Graduates" is the number of students who completed the program within 100% of the published program length within the reporting calendar year.
- "On-time Completion Rate" is the number of on-time graduates divided by the number of students available for graduation.
- "150% Graduates" is the number of students who completed the program within 150% of the program length (includes on-time graduates).
- "150% Completion Rate" is the number of students who completed the program in the reported calendar year within 150% of the published program length, including on-time graduates, divided by the number of students available for graduation.
- "Graduates Available for Employment" means the number of graduates minus the number of graduates unavailable for employment.
- "Graduates Unavailable for Employment" means the graduates who, after graduation, die, become incarcerated, are called to active military duty, are international students that leave the United States or do not have a visa allowing employment in the United States, or are continuing their education in an accredited or bureau-approved postsecondary institution.
- "Graduates Employed in the Field" means graduates who beginning within six months after a student completes the applicable educational program are gainfully employed, whose employment has been reported, and for whom the institution has documented verification of employment. For occupations for which the state requires passing an examination, the six months period begins after the announcement of the examination results for the first examination available after a student completes an applicable educational program.
- "Placement Rate Employed in the Field" is calculated by dividing the number of graduates gainfully employed in the field by the number of graduates available for employment.
- "Number of Graduates Taking Exam" is the number of graduates who took the first available exam
 in the reported calendar year.
- "First Available Exam Date" is the date for the first available exam after a student completed a program.
- "Passage Rate" is calculated by dividing the number of graduates who passed the exam by the number of graduates who took the reported licensing exam.
- "Number Who Passed First Available Exam" is the number of graduates who took and passed the first available licensing exam after completing the program.
- "Salary" is as reported by graduate or graduate's employer.

Effective: 11/30/2023



Website: www.carrington.edu

• "No Salary Information Reported" is the number of graduates for whom, after making reasonable attempts, the school was not able to obtain salary information.



STUDENT'S RIGHT TO CANCEL

Students have the right to cancel the enrollment agreement and obtain a refund of charges paid through attendance at the first class session, or the seventh day after enrollment, whichever is later. If the student has received federal student financial aid funds, the student is entitled to a refund of monies not paid from federal student financial aid program funds.

Cancellation requests must be addressed to the Registrar and presented to Enrollment Services. The notice need not take a particular form but must be signed and dated, show that the applicant no longer wishes to enroll and include the student's contact information (name, address, phone number, email address). Cancellation requests may be hand delivered or submitted by U.S. Mail, email, or fax. If submitted by U.S. Mail, the cancellation is effective on the date postmarked.

Student Name - Print		
Student Signature	Date	
School Official		



SCHOOL PERFORMANCE FACT SHEET

CALENDAR YEARS 2021 & 2022

LVN to ADN Certificate - (32 Weeks)

On-time Completion Rates (Graduation Rates)

Calendar Year	Number of Students Who Began the Program	Students Available for Graduation	Number of On- Time Graduates	On-Time Completion Rate
2021	0	N/A	N/A	N/A
2022	0	N/A	N/A	N/A

Student's Initials:	Date:			
Initial only after vo	ou have had sufficient	time to read a	nd understand t	the information.

Students Completing Within 150% of Published Program Length

Calendar Year	Number of Students Who Began the Program	Students Available for Graduation	150% Graduates	150% Completion Rate
2021	0	N/A	N/A	N/A
2022	0	N/A	N/A	N/A

Student's Initia	ls: Date:	
Initial only after	you have had sufficien	t time to read and understand the information.



Job Placement Rates

Calendar Year	Number of Students Who Began the Program	Number of Graduates	Graduates Available for Employment	Graduates Employed in the Field	Placement Rate % Employed in the Field
2021	0	0	N/A	N/A	N/A
2022	0	0	N/A	N/A	N/A

You may obtain from the institution a list of the employment positions determined to be in the field for which a student received education and training. Please refer to college catalog or program brochure.

Gainfully Employed Categories

Part-time vs. Full-Time Employment

Calendar Year	Graduate Employed in the Field 20-29 Hours Per Week	Graduates Employed in the Field at Least 30 Hours Per Week	Total Graduates Employed in the Field
2021	N/A	N/A	N/A
2022	N/A	N/A	N/A

Single Position vs. Concurrent Aggregated Position

Calendar Year	Graduate Employed in the Field in a Single Position	Graduates Employed in the Field in Concurrent Aggregated Positions	Total Graduates Employed in the Field
2021	N/A	N/A	N/A
2022	N/A	N/A	N/A



Self-Employed/Freelance Positions

Calendar Year	Graduates Employed who are Self-Employed or Working Freelance	Total Graduates Employed in the Field	
2021	N/A	N/A	
2022	N/A	N/A	

Institutional Employment

Calendar Year	Graduates Employed in the Field who are Employed by the Institution, an Employer Owned by the Institution, or an Employer who Shares Ownership with the Institution	Total Graduates Employed in the Field
2021	N/A	N/A
2022	N/A	N/A

Student's Initials	: Date:			
Initial only after y	ou have had sufficien	t time to read an	d understand	the information.

License Examination Passage Rates

Calendar Year	Number of Graduates Taking Exam	Number Who Passed First Available Exam	Number who Failed First Available Exam	Passage Rate
2021	N/A	N/A	N/A	N/A
2022	N/A	N/A	N/A	N/A

Licensure examination passage data is not available from the state agency administering the examination. We are unable to collect data from 0 graduates.

Student's	Initials	: Date:	
Initial only	after y	ou have had suf	ficient time to read and understand the information.



Salary and Wage Information

Annual Salary and Wages Reported for graduates employed in the field

Calendar Year	2021	2022
Graduates Available for Employment	N/A	N/A
Graduates Employed in Field	N/A	N/A
\$10,001 - \$15,000	N/A	N/A
\$15,001 - \$20,000	N/A	N/A
\$20,001 - \$25,000	N/A	N/A
\$25,001 - \$30,000	N/A	N/A
\$30,001 - \$35,000	N/A	N/A
\$35,001 - \$40,000	N/A	N/A
\$40,001 - \$45,000	N/A	N/A
\$45,001 - \$50,000	N/A	N/A
\$50,001 - \$55,000	N/A	N/A
\$55,001 - \$60,000	N/A	N/A
\$60,001 - \$65,000	N/A	N/A
\$65,001 - \$70,000	N/A	N/A
\$70,001 - \$75,000	N/A	N/A
\$75,001 or More	N/A	N/A
Salary Not Reported	N/A	N/A

A list of sources used to substantiate salary disclosures is available from the school. To obtain this list, please ask an institutional representative.

Student's Initials	s: Date:	
Initial only after	you have had sufficient time to re	ad and understand the information.



Cost of Educational Program

Total Charges for the program for students completing on time in 2021: \$41,733 Total charges may be higher for students that do not complete on time. Total Charges for the program for students completing on time in 2022: \$44,745 Total charges may be higher for students that do not complete on time.

Student's Initials:	Date:
Initial only after you have ha	ad sufficient time to read and understand the information.



Student's Initials: _____ Date: ____

Federal Student Loan Debt

Calendar Year	Most recent three year cohort default rate, as reported by the United States Department of Education. 1	The percentage of enrolled students in 2022 and 2021 receiving federal student loans to pay for this program.		The average amount of federal student loan debt of 2022 and 2021 graduates who took out federal student loans at this institution.
2021	3.3%	N/A	N/A	\$14,680
2022	0%	N/A	N/A	\$14,504

¹The percentage of students who defaulted on their federal student loans is called the Cohort Default Rate (CDR). It shows the percentage of this school's students who were more than 270 days (9 months) behind on their federal student loans within three years of when the first payment was due. This is the most recent CDR reported by the U.S. Department of Education.

Initial only after you have had sufficient time to read and	understand the information.
This fact sheet is filed with the Bureau for Private Postsecon information you may have relating to completion rates, place passage rates, this fact sheet contains the information as ca	ment rates, starting salaries, or license exam
Any questions a student may have regarding this fact sheet the institution may be directed to the Bureau for Private Pos Suite 225, Sacramento, CA 95834, www.bppe.ca.gov, toll-fre (916) 263-1897.	tsecondary Education at 1747 N. Market Blvd
My signature below certifies that I have read and understand School Performance Fact Sheet was reviewed and discusse enrollment agreement.	
Student Name - Print	
Student Signature	Date
School Official	Date
	Effective: 11/30/202

©2023 Carrington College. All rights reserved



Definitions

- "Number of Students Who Began the Program" means the number of students who began a program
 who were scheduled to complete the program within 100% of the published program length within
 the reporting calendar year and excludes all students who cancelled during the cancellation period.
- "Students Available for Graduation" is the number of students who began the program minus the number of students who have died, been incarcerated, or been called to active military duty.
- "Number of On-time Graduates" is the number of students who completed the program within 100% of the published program length within the reporting calendar year.
- "On-time Completion Rate" is the number of on-time graduates divided by the number of students available for graduation.
- "150% Graduates" is the number of students who completed the program within 150% of the program length (includes on-time graduates).
- "150% Completion Rate" is the number of students who completed the program in the reported calendar year within 150% of the published program length, including on-time graduates, divided by the number of students available for graduation.
- "Graduates Available for Employment" means the number of graduates minus the number of graduates unavailable for employment.
- "Graduates Unavailable for Employment" means the graduates who, after graduation, die, become incarcerated, are called to active military duty, are international students that leave the United States or do not have a visa allowing employment in the United States, or are continuing their education in an accredited or bureau-approved postsecondary institution.
- "Graduates Employed in the Field" means graduates who beginning within six months after a student completes the applicable educational program are gainfully employed, whose employment has been reported, and for whom the institution has documented verification of employment. For occupations for which the state requires passing an examination, the six months period begins after the announcement of the examination results for the first examination available after a student completes an applicable educational program.
- "Placement Rate Employed in the Field" is calculated by dividing the number of graduates gainfully employed in the field by the number of graduates available for employment.
- "Number of Graduates Taking Exam" is the number of graduates who took the first available exam
 in the reported calendar year.
- "First Available Exam Date" is the date for the first available exam after a student completed a program.
- "Passage Rate" is calculated by dividing the number of graduates who passed the exam by the number of graduates who took the reported licensing exam.
- "Number Who Passed First Available Exam" is the number of graduates who took and passed the first available licensing exam after completing the program.
- "Salary" is as reported by graduate or graduate's employer.

Effective: 11/30/2023



Website: www.carrington.edu

 "No Salary Information Reported" is the number of graduates for whom, after making reasonable attempts, the school was not able to obtain salary information.



STUDENT'S RIGHT TO CANCEL

Students have the right to cancel the enrollment agreement and obtain a refund of charges paid through attendance at the first class session, or the seventh day after enrollment, whichever is later. If the student has received federal student financial aid funds, the student is entitled to a refund of monies not paid from federal student financial aid program funds.

Cancellation requests must be addressed to the Registrar and presented to Enrollment Services. The notice need not take a particular form but must be signed and dated, show that the applicant no longer wishes to enroll and include the student's contact information (name, address, phone number, email address). Cancellation requests may be hand delivered or submitted by U.S. Mail, email, or fax. If submitted by U.S. Mail, the cancellation is effective on the date postmarked.

Student Name - Print	
Student Signature	Date
School Official	



SCHOOL PERFORMANCE FACT SHEET

CALENDAR YEARS 2021 & 2022

Medical Assisting, Certificate - (36 Weeks)

On-time Completion Rates (Graduation Rates)

Calendar Year	Number of Students Who Began the Program	Students Available for Graduation	Number of On- Time Graduates	On-Time Completion Rate
2021	176	176	75	43%
2022	209	209	100	48%

Student's Initials:	Date:		_	
Initial only after vo	ou have had suffic	ient time to read	and understand	the information.

Students Completing Within 150% of Published Program Length

Calendar Year	Number of Students Who Began the Program	Students Available for Graduation	150% Graduates	150% Completion Rate
2021	176	176	105	60%
2022	209	209	129	62%

Student's Initials	s: Date:	
Initial only after v	you have had sufficient	time to read and understand the information.



Job Placement Rates

Calendar Year	Number of Students Who Began the Program	Number of Graduates	Graduates Available for Employment	Graduates Employed in the Field	Placement Rate % Employed in the Field
2021	176	108	101	83	82%
2022	209	143	134	96	72%

You may obtain from the institution a list of the employment positions determined to be in the field for which a student received education and training. Please refer to college catalog or program brochure. The number of 2022 Graduate(s) Employed in Field in includes 2 Graduate(s) that began their employment with that employer more than six months prior to their graduation date. The number of 2021 Graduate(s) Employed in Field in includes 2 Graduate(s) that began their employment with that employer more than six months prior to their graduation date. In each case the graduate attested a material benefit as a result of the completion of the program.

Gainfully Employed Categories

Part-time vs. Full-Time Employment

Calendar Year	Graduate Employed in the Field 20-29 Hours Per Week	Graduates Employed in the Field at Least 30 Hours Per Week	Total Graduates Employed in the Field
2021	11	72	83
2022	5	91	96

Single Position vs. Concurrent Aggregated Position

Calendar Year	Graduate Employed in the Field in a Single Position	Graduates Employed in the Field in Concurrent Aggregated Positions	Total Graduates Employed in the Field
2021	81	2	83
2022	95	1	96



Self-Employed/Freelance Positions

Calendar Year	Graduates Employed who are Self-Employed or Working Freelance	Total Graduates Employed in the Field
2021	0	83
2022	0	96

Institutional Employment

Calendar Year	Graduates Employed in the Field who are Employed by the Institution, an Employer Owned by the Institution, or an Employer who Shares Ownership with the Institution	Total Graduates Employed in the Field
2021	0	83
2022	0	96

Student's Initials	: Date:			
Initial only after y	ou have had sufficien	t time to read an	d understand	the information.

License Examination Passage Rates

Calendar Year	Number of Graduates Taking Exam	Number Who Passed First Available Exam	Number who Failed First Available Exam	Passage Rate
2021	N/A	N/A	N/A	N/A
2022	N/A	N/A	N/A	N/A

Licensure examination passage data is not available from the state agency administering the examination. We are unable to collect data from 143 graduates.

Student's	Initials	: Date:	
Initial only	after y	ou have had suf	ficient time to read and understand the information.



Salary and Wage Information

Annual Salary and Wages Reported for graduates employed in the field

Calendar Year	2021	2022
Graduates Available for Employment	101	134
Graduates Employed in Field	83	96
\$10,001 - \$15,000	2	0
\$15,001 - \$20,000	5	3
\$20,001 - \$25,000	3	1
\$25,001 - \$30,000	31	10
\$30,001 - \$35,000	27	29
\$35,001 - \$40,000	9	20
\$40,001 - \$45,000	3	4
\$45,001 - \$50,000	0	3
\$50,001 - \$55,000	1	1
\$55,001 - \$60,000	1	1
\$60,001 - \$65,000	0	0
\$65,001 - \$70,000	0	0
\$70,001 - \$75,000	0	0
\$75,001 or More	0	0
Salary Not Reported	1	24

A list of sources used to substantiate salary disclosures is available from the school. To obtain this list, please ask an institutional representative.

Student's Initials	s: Date:	
Initial only after	you have had sufficient time to re	ad and understand the information.



Cost of Educational Program

Total Charges for the program for students completing on time in 2021: \$19,918 Total charges may be higher for students that do not complete on time. Total Charges for the program for students completing on time in 2022: \$20,759 Total charges may be higher for students that do not complete on time.

Student's Initials:	Date:
Initial only after you have h	ad sufficient time to read and understand the information.



Federal Student Loan Debt

Calendar Year	Most recent three year cohort default rate, as reported by the United States Department of Education. 1	The percentage of enrolled students in 2022 and 2021 receiving federal student loans to pay for this program.		The average amount of federal student loan debt of 2022 and 2021 graduates who took out federal student loans at this institution.
2021	3.3%	68%	90%	\$14,680
2022	0%	69%	80%	\$14,504

¹The percentage of students who defaulted on their federal student loans is called the Cohort Default Rate (CDR). It shows the percentage of this school's students who were more than 270 days (9 months) behind on their federal student loans within three years of when the first payment was due. This is the most recent CDR reported by the U.S. Department of Education.

Initial only after you have had sufficient time to read and	l understand the information.
This fact sheet is filed with the Bureau for Private Postsecon information you may have relating to completion rates, place passage rates, this fact sheet contains the information as ca	ment rates, starting salaries, or license exam
Any questions a student may have regarding this fact sheet the institution may be directed to the Bureau for Private Pos Suite 225, Sacramento, CA 95834, www.bppe.ca.gov, toll-fre (916) 263-1897.	tsecondary Education at 1747 N. Market Blvd
My signature below certifies that I have read and understand School Performance Fact Sheet was reviewed and discusse enrollment agreement.	
Student Name - Print	
Student Signature	Date
School Official	Date
	Effective: 11/30/202

Page 6 of 9

Effective: 11/30/2023 ©2023 Carrington College. All rights reserved

Student's Initials: _____ Date: _____



Definitions

- "Number of Students Who Began the Program" means the number of students who began a program
 who were scheduled to complete the program within 100% of the published program length within
 the reporting calendar year and excludes all students who cancelled during the cancellation period.
- "Students Available for Graduation" is the number of students who began the program minus the number of students who have died, been incarcerated, or been called to active military duty.
- "Number of On-time Graduates" is the number of students who completed the program within 100% of the published program length within the reporting calendar year.
- "On-time Completion Rate" is the number of on-time graduates divided by the number of students available for graduation.
- "150% Graduates" is the number of students who completed the program within 150% of the program length (includes on-time graduates).
- "150% Completion Rate" is the number of students who completed the program in the reported calendar year within 150% of the published program length, including on-time graduates, divided by the number of students available for graduation.
- "Graduates Available for Employment" means the number of graduates minus the number of graduates unavailable for employment.
- "Graduates Unavailable for Employment" means the graduates who, after graduation, die, become incarcerated, are called to active military duty, are international students that leave the United States or do not have a visa allowing employment in the United States, or are continuing their education in an accredited or bureau-approved postsecondary institution.
- "Graduates Employed in the Field" means graduates who beginning within six months after a student completes the applicable educational program are gainfully employed, whose employment has been reported, and for whom the institution has documented verification of employment. For occupations for which the state requires passing an examination, the six months period begins after the announcement of the examination results for the first examination available after a student completes an applicable educational program.
- "Placement Rate Employed in the Field" is calculated by dividing the number of graduates gainfully employed in the field by the number of graduates available for employment.
- "Number of Graduates Taking Exam" is the number of graduates who took the first available exam
 in the reported calendar year.
- "First Available Exam Date" is the date for the first available exam after a student completed a program.
- "Passage Rate" is calculated by dividing the number of graduates who passed the exam by the number of graduates who took the reported licensing exam.
- "Number Who Passed First Available Exam" is the number of graduates who took and passed the first available licensing exam after completing the program.
- "Salary" is as reported by graduate or graduate's employer.

Effective: 11/30/2023



Website: www.carrington.edu

• "No Salary Information Reported" is the number of graduates for whom, after making reasonable attempts, the school was not able to obtain salary information.



STUDENT'S RIGHT TO CANCEL

Students have the right to cancel the enrollment agreement and obtain a refund of charges paid through attendance at the first class session, or the seventh day after enrollment, whichever is later. If the student has received federal student financial aid funds, the student is entitled to a refund of monies not paid from federal student financial aid program funds.

Cancellation requests must be addressed to the Registrar and presented to Enrollment Services. The notice need not take a particular form but must be signed and dated, show that the applicant no longer wishes to enroll and include the student's contact information (name, address, phone number, email address). Cancellation requests may be hand delivered or submitted by U.S. Mail, email, or fax. If submitted by U.S. Mail, the cancellation is effective on the date postmarked.

Student Name - Print		
Student Signature	 Date	
School Official	 	



SCHOOL PERFORMANCE FACT SHEET

CALENDAR YEARS 2021 & 2022

Medical Administrative Assistant, Certificate - (36 Weeks)

On-time Completion Rates (Graduation Rates)

Calendar Year	Number of Students Who Began the Program	Students Available for Graduation	Number of On- Time Graduates	On-Time Completion Rate
2021	0	N/A	N/A	N/A
2022	0	N/A	N/A	N/A

Student's Initials:	Date:			
Initial only after vo	ou have had sufficient	time to read a	nd understand t	the information.

Students Completing Within 150% of Published Program Length

Calendar Year	Number of Students Who Began the Program	Students Available for Graduation	150% Graduates	150% Completion Rate
2021	0	N/A	N/A	N/A
2022	0	N/A	N/A	N/A

Student's Init	tials:	Date:		
Initial only af	ter you have ha	ad sufficient time to re	ad and understand t	he information.



Job Placement Rates

Calendar Year	Number of Students Who Began the Program	Number of Graduates	Graduates Available for Employment	Graduates Employed in the Field	Placement Rate % Employed in the Field
2021	0	0	N/A	N/A	N/A
2022	0	0	N/A	N/A	N/A

You may obtain from the institution a list of the employment positions determined to be in the field for which a student received education and training. Please refer to college catalog or program brochure.

Gainfully Employed Categories

Part-time vs. Full-Time Employment

Calendar Year	Graduate Employed in the Field 20-29 Hours Per Week	Graduates Employed in the Field at Least 30 Hours Per Week	Total Graduates Employed in the Field
2021	N/A	N/A	N/A
2022	N/A	N/A	N/A

Single Position vs. Concurrent Aggregated Position

Calendar Year	Graduate Employed in the Field in a Single Position	Graduates Employed in the Field in Concurrent Aggregated Positions	Total Graduates Employed in the Field
2021	N/A	N/A	N/A
2022	N/A	N/A	N/A



Self-Employed/Freelance Positions

Calendar Year	Graduates Employed who are Self-Employed or Working Freelance	Total Graduates Employed in the Field
2021	N/A	N/A
2022	N/A	N/A

Institutional Employment

Calendar Year	Graduates Employed in the Field who are Employed by the Institution, an Employer Owned by the Institution, or an Employer who Shares Ownership with the Institution	Total Graduates Employed in the Field
2021	N/A	N/A
2022	N/A	N/A

Student's Initials	: Date:			
Initial only after y	ou have had sufficien	t time to read an	d understand	the information.

License Examination Passage Rates

Calendar Year	Number of Graduates Taking Exam	Number Who Passed First Available Exam	Number who Failed First Available Exam	Passage Rate
2021	N/A	N/A	N/A	N/A
2022	N/A	N/A	N/A	N/A

Licensure examination passage data is not available from the state agency administering the examination. We are unable to collect data from 0 graduates.

Student's	Initials	: Date:	
Initial only	after y	ou have had suf	ficient time to read and understand the information.



Salary and Wage Information

Annual Salary and Wages Reported for graduates employed in the field

Calendar Year	2021	2022
Graduates Available for Employment	N/A	N/A
Graduates Employed in Field	N/A	N/A
\$10,001 - \$15,000	N/A	N/A
\$15,001 - \$20,000	N/A	N/A
\$20,001 - \$25,000	N/A	N/A
\$25,001 - \$30,000	N/A	N/A
\$30,001 - \$35,000	N/A	N/A
\$35,001 - \$40,000	N/A	N/A
\$40,001 - \$45,000	N/A	N/A
\$45,001 - \$50,000	N/A	N/A
\$50,001 - \$55,000	N/A	N/A
\$55,001 - \$60,000	N/A	N/A
\$60,001 - \$65,000	N/A	N/A
\$65,001 - \$70,000	N/A	N/A
\$70,001 - \$75,000	N/A	N/A
\$75,001 or More	N/A	N/A
Salary Not Reported	N/A	N/A

A list of sources used to substantiate salary disclosures is available from the school. To obtain this list, please ask an institutional representative.

Student's Initials	: Date:	
Initial only after y	ou have had sufficient time	to read and understand the information.



Website: www.carrington.edu

Cost of Educational Program

Total Charges for the program for students completing on time in 2021: \$18,841 Total charges may be higher for students that do not complete on time. Total Charges for the program for students completing on time in 2022: \$20,561 Total charges may be higher for students that do not complete on time.

Student's Initials:	Date:
Initial only after you have ha	ad sufficient time to read and understand the information.



Federal Student Loan Debt

Calendar Year	Most recent three year cohort default rate, as reported by the United States Department of Education. 1	The percentage of enrolled students in 2022 and 2021 receiving federal student loans to pay for this program.		The average amount of federal student loan debt of 2022 and 2021 graduates who took out federal student loans at this institution.
2021	3.3%	N/A	N/A	\$14,680
2022	0%	N/A	N/A	\$14,504

¹The percentage of students who defaulted on their federal student loans is called the Cohort Default Rate (CDR). It shows the percentage of this school's students who were more than 270 days (9 months) behind on their federal student loans within three years of when the first payment was due. This is the most recent CDR reported by the U.S. Department of Education.

Student's Initials: Date:	
Initial only after you have had sufficient time to read	and understand the information.
This fact sheet is filed with the Bureau for Private Postse information you may have relating to completion rates, plassage rates, this fact sheet contains the information as	acement rates, starting salaries, or license exam
Any questions a student may have regarding this fact shather institution may be directed to the Bureau for Private Suite 225, Sacramento, CA 95834, www.bppe.ca.gov, to (916) 263-1897.	Postsecondary Education at 1747 N. Market Blvd
My signature below certifies that I have read and underst School Performance Fact Sheet was reviewed and discu enrollment agreement.	
Student Name - Print	
Student Signature	Date
School Official	 Date
CC CACAMAN CERT	Effective: 11/30/202

©2023 Carrington College. All rights reserved



Definitions

- "Number of Students Who Began the Program" means the number of students who began a program who were scheduled to complete the program within 100% of the published program length within the reporting calendar year and excludes all students who cancelled during the cancellation period.
- "Students Available for Graduation" is the number of students who began the program minus the number of students who have died, been incarcerated, or been called to active military duty.
- "Number of On-time Graduates" is the number of students who completed the program within 100% of the published program length within the reporting calendar year.
- "On-time Completion Rate" is the number of on-time graduates divided by the number of students available for graduation.
- "150% Graduates" is the number of students who completed the program within 150% of the program length (includes on-time graduates).
- "150% Completion Rate" is the number of students who completed the program in the reported calendar year within 150% of the published program length, including on-time graduates, divided by the number of students available for graduation.
- "Graduates Available for Employment" means the number of graduates minus the number of graduates unavailable for employment.
- "Graduates Unavailable for Employment" means the graduates who, after graduation, die, become incarcerated, are called to active military duty, are international students that leave the United States or do not have a visa allowing employment in the United States, or are continuing their education in an accredited or bureau-approved postsecondary institution.
- "Graduates Employed in the Field" means graduates who beginning within six months after a student completes the applicable educational program are gainfully employed, whose employment has been reported, and for whom the institution has documented verification of employment. For occupations for which the state requires passing an examination, the six months period begins after the announcement of the examination results for the first examination available after a student completes an applicable educational program.
- "Placement Rate Employed in the Field" is calculated by dividing the number of graduates gainfully employed in the field by the number of graduates available for employment.
- "Number of Graduates Taking Exam" is the number of graduates who took the first available exam
 in the reported calendar year.
- "First Available Exam Date" is the date for the first available exam after a student completed a program.
- "Passage Rate" is calculated by dividing the number of graduates who passed the exam by the number of graduates who took the reported licensing exam.
- "Number Who Passed First Available Exam" is the number of graduates who took and passed the first available licensing exam after completing the program.
- "Salary" is as reported by graduate or graduate's employer.

Effective: 11/30/2023



Website: www.carrington.edu

 "No Salary Information Reported" is the number of graduates for whom, after making reasonable attempts, the school was not able to obtain salary information.



STUDENT'S RIGHT TO CANCEL

Students have the right to cancel the enrollment agreement and obtain a refund of charges paid through attendance at the first class session, or the seventh day after enrollment, whichever is later. If the student has received federal student financial aid funds, the student is entitled to a refund of monies not paid from federal student financial aid program funds.

Cancellation requests must be addressed to the Registrar and presented to Enrollment Services. The notice need not take a particular form but must be signed and dated, show that the applicant no longer wishes to enroll and include the student's contact information (name, address, phone number, email address). Cancellation requests may be hand delivered or submitted by U.S. Mail, email, or fax. If submitted by U.S. Mail, the cancellation is effective on the date postmarked.

Student Name - Print	
Student Signature	Date
School Official	



SCHOOL PERFORMANCE FACT SHEET

CALENDAR YEARS 2021 & 2022

Medical Administrative Assistant, Certificate (Online) - (36 Weeks)

On-time Completion Rates (Graduation Rates)

Calendar Year	Number of Students Who Began the Program	Students Available for Graduation	Number of On- Time Graduates	On-Time Completion Rate
2021	221	221	80	36%
2022	193	193	70	36%

Student's Initials:	Date:		_	
Initial only after vo	ou have had suffic	ient time to read	and understand	the information.

Students Completing Within 150% of Published Program Length

Calendar Year	Number of Students Who Began the Program	Students Available for Graduation	150% Graduates	150% Completion Rate
2021	221	221	108	49%
2022	193	193	82	42%

Student's Initials	s: Date:	
Initial only after v	you have had sufficient	time to read and understand the information.



Job Placement Rates

Calendar Year	Number of Students Who Began the Program	Number of Graduates	Graduates Available for Employment	Graduates Employed in the Field	Placement Rate % Employed in the Field
2021	221	111	93	45	48%
2022	193	93	79	26	33%

You may obtain from the institution a list of the employment positions determined to be in the field for which a student received education and training. Please refer to college catalog or program brochure. The number of 2022 Graduate(s) Employed in Field in includes 5 Graduate(s) that began their employment with that employer more than six months prior to their graduation date. The number of 2021 Graduate(s) Employed in Field in includes 4 Graduate(s) that began their employment with that employer more than six months prior to their graduation date. In each case the graduate attested a material benefit as a result of the completion of the program.

Gainfully Employed Categories

Part-time vs. Full-Time Employment

Calendar Year	Graduate Employed in the Field 20-29 Hours Per Week	Graduates Employed in the Field at Least 30 Hours Per Week	Total Graduates Employed in the Field
2021	1	44	45
2022	2	24	26

Single Position vs. Concurrent Aggregated Position

Calendar Year	Graduate Employed in the Field in a Single Position	Graduates Employed in the Field in Concurrent Aggregated Positions	Total Graduates Employed in the Field
2021	43	2	45
2022	26	0	26



Self-Employed/Freelance Positions

Calendar Year	Graduates Employed who are Self-Employed or Working Freelance	Total Graduates Employed in the Field
2021	0	45
2022	0	26

Institutional Employment

Calendar Year	Graduates Employed in the Field who are Employed by the Institution, an Employer Owned by the Institution, or an Employer who Shares Ownership with the Institution	Total Graduates Employed in the Field
2021	0	45
2022	0	26

Student's Initials	: Date:			
Initial only after y	ou have had sufficien	t time to read an	d understand	the information.

License Examination Passage Rates

Calendar Year	Number of Graduates Taking Exam	Number Who Passed First Available Exam	Number who Failed First Available Exam	Passage Rate
2021	N/A	N/A	N/A	N/A
2022	N/A	N/A	N/A	N/A

Licensure examination passage data is not available from the state agency administering the examination. We are unable to collect data from 93 graduates.

Student's	Initials	: Date:	
Initial only	after y	ou have had suf	ficient time to read and understand the information.



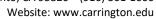
Salary and Wage Information

Annual Salary and Wages Reported for graduates employed in the field

Calendar Year	2021	2022
Graduates Available for Employment	93	79
Graduates Employed in Field	45	26
\$10,001 - \$15,000	0	0
\$15,001 - \$20,000	0	0
\$20,001 - \$25,000	0	0
\$25,001 - \$30,000	9	0
\$30,001 - \$35,000	10	2
\$35,001 - \$40,000	1	0
\$40,001 - \$45,000	0	0
\$45,001 - \$50,000	0	0
\$50,001 - \$55,000	0	0
\$55,001 - \$60,000	0	0
\$60,001 - \$65,000	1	0
\$65,001 - \$70,000	0	0
\$70,001 - \$75,000	0	0
\$75,001 or More	0	0
Salary Not Reported	24	24

A list of sources used to substantiate salary disclosures is available from the school. To obtain this list, please ask an institutional representative.

Student's Initials:	: Date:	
Initial only after y	ou have had sufficient time t	o read and understand the information.





Cost of Educational Program

Total Charges for the program for students completing on time in 2021: \$15,608 Total charges may be higher for students that do not complete on time. Total Charges for the program for students completing on time in 2022: \$16,108 Total charges may be higher for students that do not complete on time.

Student's Initials:	Date:
Initial only after you have h	ad sufficient time to read and understand the information.



Student's Initials: _____ Date: ____

Federal Student Loan Debt

Calendar Year	Most recent three year cohort default rate, as reported by the United States Department of Education. 1	The percentage of enrolled students in 2022 and 2021 receiving federal student loans to pay for this program.		The average amount of federal student loan debt of 2022 and 2021 graduates who took out federal student loans at this institution.
2021	3.3%	73%	97%	\$14,680
2022	0%	72%	91%	\$14,504

¹The percentage of students who defaulted on their federal student loans is called the Cohort Default Rate (CDR). It shows the percentage of this school's students who were more than 270 days (9 months) behind on their federal student loans within three years of when the first payment was due. This is the most recent CDR reported by the U.S. Department of Education.

Initial only after you have had sufficient time to read and	understand the information.
This fact sheet is filed with the Bureau for Private Postsecon information you may have relating to completion rates, place passage rates, this fact sheet contains the information as ca	ment rates, starting salaries, or license exam
Any questions a student may have regarding this fact sheet the institution may be directed to the Bureau for Private Pos Suite 225, Sacramento, CA 95834, www.bppe.ca.gov, toll-fre (916) 263-1897.	tsecondary Education at 1747 N. Market Blvd
My signature below certifies that I have read and understand School Performance Fact Sheet was reviewed and discusse enrollment agreement.	
Student Name - Print	
Student Signature	Date
School Official	Date
	Effective: 11/30/202

©2023 Carrington College. All rights reserved



Definitions

- "Number of Students Who Began the Program" means the number of students who began a program who were scheduled to complete the program within 100% of the published program length within the reporting calendar year and excludes all students who cancelled during the cancellation period.
- "Students Available for Graduation" is the number of students who began the program minus the number of students who have died, been incarcerated, or been called to active military duty.
- "Number of On-time Graduates" is the number of students who completed the program within 100% of the published program length within the reporting calendar year.
- "On-time Completion Rate" is the number of on-time graduates divided by the number of students available for graduation.
- "150% Graduates" is the number of students who completed the program within 150% of the program length (includes on-time graduates).
- "150% Completion Rate" is the number of students who completed the program in the reported calendar year within 150% of the published program length, including on-time graduates, divided by the number of students available for graduation.
- "Graduates Available for Employment" means the number of graduates minus the number of graduates unavailable for employment.
- "Graduates Unavailable for Employment" means the graduates who, after graduation, die, become incarcerated, are called to active military duty, are international students that leave the United States or do not have a visa allowing employment in the United States, or are continuing their education in an accredited or bureau-approved postsecondary institution.
- "Graduates Employed in the Field" means graduates who beginning within six months after a student completes the applicable educational program are gainfully employed, whose employment has been reported, and for whom the institution has documented verification of employment. For occupations for which the state requires passing an examination, the six months period begins after the announcement of the examination results for the first examination available after a student completes an applicable educational program.
- "Placement Rate Employed in the Field" is calculated by dividing the number of graduates gainfully employed in the field by the number of graduates available for employment.
- "Number of Graduates Taking Exam" is the number of graduates who took the first available exam
 in the reported calendar year.
- "First Available Exam Date" is the date for the first available exam after a student completed a program.
- "Passage Rate" is calculated by dividing the number of graduates who passed the exam by the number of graduates who took the reported licensing exam.
- "Number Who Passed First Available Exam" is the number of graduates who took and passed the first available licensing exam after completing the program.
- "Salary" is as reported by graduate or graduate's employer.

Effective: 11/30/2023



Website: www.carrington.edu

 "No Salary Information Reported" is the number of graduates for whom, after making reasonable attempts, the school was not able to obtain salary information.



STUDENT'S RIGHT TO CANCEL

Students have the right to cancel the enrollment agreement and obtain a refund of charges paid through attendance at the first class session, or the seventh day after enrollment, whichever is later. If the student has received federal student financial aid funds, the student is entitled to a refund of monies not paid from federal student financial aid program funds.

Cancellation requests must be addressed to the Registrar and presented to Enrollment Services. The notice need not take a particular form but must be signed and dated, show that the applicant no longer wishes to enroll and include the student's contact information (name, address, phone number, email address). Cancellation requests may be hand delivered or submitted by U.S. Mail, email, or fax. If submitted by U.S. Mail, the cancellation is effective on the date postmarked.

Student Name - Print		
Student Signature	Date	
School Official		



SCHOOL PERFORMANCE FACT SHEET

CALENDAR YEARS 2021 & 2022

Medical Assisting, Certificate (Online) - (36 Weeks)

*This program is new. Therefore, the number of students who graduate, the number of students who are placed, or the starting salary you can earn after finishing the educational program are unknown at this time. Information regarding general salary and placement statistics may be available fromgovernment sources or from the institution, but is not equivalent to actual performance data.

This program began on 10/12/2021. As of 12/1/2024, two full years of data for this program will be available.

On-time Completion Rates (Graduation Rates)

Calendar Year	Number of Students Who Began the Program	Students Available for Graduation	Number of On- Time Graduates	On-Time Completion Rate
2021	N/A	N/A	N/A	N/A
2022	50	50	12	24%

Student's Initials:	Date:
Initial only after you have ha	ad sufficient time to read and understand the information

Students Completing Within 150% of Published Program Length

Calendar Year	Number of Students Who Began the Program	Students Available for Graduation	150% Graduates	150% Completion Rate
2021	N/A	N/A	N/A	N/A
2022	50	50	15	30%

Student's Initials	s: Date:	
Initial only after y	you have had sufficient time to rea	ad and understand the information.



Job Placement Rates

Calendar Year	Number of Students Who Began the Program	Number of Graduates	Graduates Available for Employment	Graduates Employed in the Field	Placement Rate % Employed in the Field
2021	N/A	N/A	N/A	N/A	N/A
2022	50	14	13	13	100%

You may obtain from the institution a list of the employment positions determined to be in the field for which a student received education and training. Please refer to college catalog or program brochure.

Gainfully Employed Categories

Part-time vs. Full-Time Employment

Calendar Year	Graduate Employed in the Field 20-29 Hours Per Week	Graduates Employed in the Field at Least 30 Hours Per Week	Total Graduates Employed in the Field
2021	N/A	N/A	N/A
2022	0	13	13

Single Position vs. Concurrent Aggregated Position

Calendar Year	Graduate Employed in the Field in a Single Position	Graduates Employed in the Field in Concurrent Aggregated Positions	Total Graduates Employed in the Field
2021	N/A	N/A	N/A
2022	13	0	13



Self-Employed/Freelance Positions

Calendar Year	Graduates Employed who are Self-Employed or Working Freelance	Total Graduates Employed in the Field
2021	N/A	N/A
2022	0	13

Institutional Employment

Calendar Year	Graduates Employed in the Field who are Employed by the Institution, an Employer Owned by the Institution, or an Employer who Shares Ownership with the Institution	Total Graduates Employed in the Field
2021	N/A	N/A
2022	0	13

Student's Initials	: Date:			
Initial only after y	ou have had sufficien	t time to read an	d understand	the information.

License Examination Passage Rates

Calendar Year	Number of Graduates Taking Exam	Number Who Passed First Available Exam	Number who Failed First Available Exam	Passage Rate
2021	N/A	N/A	N/A	N/A
2022	N/A	N/A	N/A	N/A

Licensure examination passage data is not available from the state agency administering the examination. We are unable to collect data from 14 graduates.

Student's	Initials	: Date:	
Initial only	after y	ou have had suf	ficient time to read and understand the information.



Salary and Wage Information

Annual Salary and Wages Reported for graduates employed in the field

Calendar Year	2021	2022
Graduates Available for Employment	N/A	13
Graduates Employed in Field	N/A	13
\$10,001 - \$15,000	N/A	0
\$15,001 - \$20,000	N/A	0
\$20,001 - \$25,000	N/A	0
\$25,001 - \$30,000	N/A	1
\$30,001 - \$35,000	N/A	2
\$35,001 - \$40,000	N/A	1
\$40,001 - \$45,000	N/A	0
\$45,001 - \$50,000	N/A	1
\$50,001 - \$55,000	N/A	0
\$55,001 - \$60,000	N/A	0
\$60,001 - \$65,000	N/A	0
\$65,001 - \$70,000	N/A	0
\$70,001 - \$75,000	N/A	0
\$75,001 or More	N/A	0
Salary Not Reported	N/A	8

A list of sources used to substantiate salary disclosures is available from the school. To obtain this list, please ask an institutional representative.

Student's Initials	: Date:	
Initial only after y	ou have had sufficient time	to read and understand the information.



Website: www.carrington.edu

Cost of Educational Program

Total Charges for the program for students completing on time in 2021: \$19,918 Total charges may be higher for students that do not complete on time. Total Charges for the program for students completing on time in 2022: \$20,759 Total charges may be higher for students that do not complete on time.

Student's Initials:	Date:
Initial only after you have ha	ad sufficient time to read and understand the information.



Student's Initials: _____ Date: ____

Federal Student Loan Debt

Calendar Year	Most recent three year cohort default rate, as reported by the United States Department of Education. 1	The percentage of enrolled students in 2022 and 2021 receiving federal student loans to pay for this program.		The average amount of federal student loan debt of 2022 and 2021 graduates who took out federal student loans at this institution.
2021	3.3%	N/A	N/A	\$14,680
2022	0%	58%	93%	\$14,504

¹The percentage of students who defaulted on their federal student loans is called the Cohort Default Rate (CDR). It shows the percentage of this school's students who were more than 270 days (9 months) behind on their federal student loans within three years of when the first payment was due. This is the most recent CDR reported by the U.S. Department of Education.

Initial only after you have had sufficient time to read and	understand the information.
This fact sheet is filed with the Bureau for Private Postsecon- information you may have relating to completion rates, place passage rates, this fact sheet contains the information as cal	ment rates, starting salaries, or license exam
Any questions a student may have regarding this fact sheet the institution may be directed to the Bureau for Private Post Suite 225, Sacramento, CA 95834, www.bppe.ca.gov, toll-fre (916) 263-1897.	tsecondary Education at 1747 N. Market Blvd
My signature below certifies that I have read and understand School Performance Fact Sheet was reviewed and discusse enrollment agreement.	
Student Name - Print	
Student Signature	Date
School Official	Date
	Effective: 11/30/202



Definitions

- "Number of Students Who Began the Program" means the number of students who began a program
 who were scheduled to complete the program within 100% of the published program length within
 the reporting calendar year and excludes all students who cancelled during the cancellation period.
- "Students Available for Graduation" is the number of students who began the program minus the number of students who have died, been incarcerated, or been called to active military duty.
- "Number of On-time Graduates" is the number of students who completed the program within 100% of the published program length within the reporting calendar year.
- "On-time Completion Rate" is the number of on-time graduates divided by the number of students available for graduation.
- "150% Graduates" is the number of students who completed the program within 150% of the program length (includes on-time graduates).
- "150% Completion Rate" is the number of students who completed the program in the reported calendar year within 150% of the published program length, including on-time graduates, divided by the number of students available for graduation.
- "Graduates Available for Employment" means the number of graduates minus the number of graduates unavailable for employment.
- "Graduates Unavailable for Employment" means the graduates who, after graduation, die, become incarcerated, are called to active military duty, are international students that leave the United States or do not have a visa allowing employment in the United States, or are continuing their education in an accredited or bureau-approved postsecondary institution.
- "Graduates Employed in the Field" means graduates who beginning within six months after a student completes the applicable educational program are gainfully employed, whose employment has been reported, and for whom the institution has documented verification of employment. For occupations for which the state requires passing an examination, the six months period begins after the announcement of the examination results for the first examination available after a student completes an applicable educational program.
- "Placement Rate Employed in the Field" is calculated by dividing the number of graduates gainfully employed in the field by the number of graduates available for employment.
- "Number of Graduates Taking Exam" is the number of graduates who took the first available exam
 in the reported calendar year.
- "First Available Exam Date" is the date for the first available exam after a student completed a program.
- "Passage Rate" is calculated by dividing the number of graduates who passed the exam by the number of graduates who took the reported licensing exam.
- "Number Who Passed First Available Exam" is the number of graduates who took and passed the first available licensing exam after completing the program.
- "Salary" is as reported by graduate or graduate's employer.

Effective: 11/30/2023



Website: www.carrington.edu

 "No Salary Information Reported" is the number of graduates for whom, after making reasonable attempts, the school was not able to obtain salary information.



STUDENT'S RIGHT TO CANCEL

Students have the right to cancel the enrollment agreement and obtain a refund of charges paid through attendance at the first class session, or the seventh day after enrollment, whichever is later. If the student has received federal student financial aid funds, the student is entitled to a refund of monies not paid from federal student financial aid program funds.

Cancellation requests must be addressed to the Registrar and presented to Enrollment Services. The notice need not take a particular form but must be signed and dated, show that the applicant no longer wishes to enroll and include the student's contact information (name, address, phone number, email address). Cancellation requests may be hand delivered or submitted by U.S. Mail, email, or fax. If submitted by U.S. Mail, the cancellation is effective on the date postmarked.

Student Name - Print		
Student Signature	Date	
School Official		



SCHOOL PERFORMANCE FACT SHEET

CALENDAR YEARS 2021 & 2022

Medical Billing and Coding, Certificate (Blended Online) - (36 Weeks)

On-time Completion Rates (Graduation Rates)

Calendar Year	Number of Students Who Began the Program	Students Available for Graduation	Number of On- Time Graduates	On-Time Completion Rate
2021	550	550	269	49%
2022	662	662	304	46%

Student's Initials:	Date:			
Initial only after vo	ou have had sufficient	time to read and	understand t	he information.

Students Completing Within 150% of Published Program Length

Calendar Year	Number of Students Who Began the Program	Students Available for Graduation	150% Graduates	150% Completion Rate
2021	550	550	320	58%
2022	662	662	367	55%

Student's Initials	s: Date:	
Initial only after v	you have had sufficient	time to read and understand the information.



Job Placement Rates

Calendar Year	Number of Students Who Began the Program	Number of Graduates	Graduates Available for Employment	Graduates Employed in the Field	Placement Rate % Employed in the Field
2021	550	341	303	138	46%
2022	662	372	321	104	32%

You may obtain from the institution a list of the employment positions determined to be in the field for which a student received education and training. Please refer to college catalog or program brochure. The number of 2022 Graduate(s) Employed in Field in includes 47 Graduate(s) that began their employment with that employer more than six months prior to their graduation date. The number of 2021 Graduate(s) Employed in Field in includes 50 Graduate(s) that began their employment with that employer more than six months prior to their graduation date. In each case the graduate attested a material benefit as a result of the completion of the program.

Gainfully Employed Categories

Part-time vs. Full-Time Employment

Calendar Year	Graduate Employed in the Field 20-29 Hours Per Week	Graduates Employed in the Field at Least 30 Hours Per Week	Total Graduates Employed in the Field
2021	8	130	138
2022	6	98	104

Single Position vs. Concurrent Aggregated Position

Calendar Year	Graduate Employed in the Field in a Single Position	Graduates Employed in the Field in Concurrent Aggregated Positions	Total Graduates Employed in the Field
2021	136	2	138
2022	103	1	104



Self-Employed/Freelance Positions

Calendar Year	Graduates Employed who are Self-Employed or Working Freelance	Total Graduates Employed in the Field
2021	1	138
2022	0	104

Institutional Employment

Calendar Year	Graduates Employed in the Field who are Employed by the Institution, an Employer Owned by the Institution, or an Employer who Shares Ownership with the Institution	Total Graduates Employed in the Field
2021	0	138
2022	0	104

Student's Initials	: Date:			
Initial only after y	ou have had sufficien	t time to read an	d understand	the information.

License Examination Passage Rates

Calendar Year	Number of Graduates Taking Exam	Number Who Passed First Available Exam	Number who Failed First Available Exam	Passage Rate
2021	N/A	N/A	N/A	N/A
2022	N/A	N/A	N/A	N/A

Licensure examination passage data is not available from the state agency administering the examination. We are unable to collect data from 372 graduates.

Student's	Initials	: Date:	
Initial only	after y	ou have had suf	ficient time to read and understand the information.



Salary and Wage Information

Annual Salary and Wages Reported for graduates employed in the field

Calendar Year	2021	2022
Graduates Available for Employment	303	321
Graduates Employed in Field	138	104
\$10,001 - \$15,000	1	0
\$15,001 - \$20,000	2	0
\$20,001 - \$25,000	3	0
\$25,001 - \$30,000	25	2
\$30,001 - \$35,000	41	6
\$35,001 - \$40,000	9	1
\$40,001 - \$45,000	2	0
\$45,001 - \$50,000	2	0
\$50,001 - \$55,000	2	0
\$55,001 - \$60,000	1	0
\$60,001 - \$65,000	0	0
\$65,001 - \$70,000	0	0
\$70,001 - \$75,000	0	0
\$75,001 or More	0	0
Salary Not Reported	50	95

A list of sources used to substantiate salary disclosures is available from the school. To obtain this list, please ask an institutional representative.

Student's	Initials	:: Date:	
Initial only	, after y	ou have had suff	ficient time to read and understand the information.



Cost of Educational Program

Total Charges for the program for students completing on time in 2021: \$15,608 Total charges may be higher for students that do not complete on time. Total Charges for the program for students completing on time in 2022: \$21,589 Total charges may be higher for students that do not complete on time.

Student's Initials:	Date:
Initial only after you have h	ad sufficient time to read and understand the information.



Federal Student Loan Debt

Calendar Year	Most recent three year cohort default rate, as reported by the United States Department of Education. 1	The percentage of enrolled students in 2022 and 2021 receiving federal student loans to pay for this program.		The average amount of federal student loan debt of 2022 and 2021 graduates who took out federal student loans at this institution.
2021	3.3%	66%	89%	\$14,680
2022	0%	72%	89%	\$14,504

¹The percentage of students who defaulted on their federal student loans is called the Cohort Default Rate (CDR). It shows the percentage of this school's students who were more than 270 days (9 months) behind on their federal student loans within three years of when the first payment was due. This is the most recent CDR reported by the U.S. Department of Education.

Date:

Initial only after you have had sufficient time to read and	d understand the information.
This fact sheet is filed with the Bureau for Private Postsecon information you may have relating to completion rates, place passage rates, this fact sheet contains the information as care	ement rates, starting salaries, or license exam
Any questions a student may have regarding this fact sheet the institution may be directed to the Bureau for Private Pos Suite 225, Sacramento, CA 95834, www.bppe.ca.gov, toll-fre (916) 263-1897.	stsecondary Education at 1747 N. Market Blvd
My signature below certifies that I have read and understand School Performance Fact Sheet was reviewed and discusse enrollment agreement.	
Student Name - Print	-
Student Signature	Date
School Official	Date
	Effective: 11/30/202

©2023 Carrington College. All rights reserved

Student's Initials:



Definitions

- "Number of Students Who Began the Program" means the number of students who began a program who were scheduled to complete the program within 100% of the published program length within the reporting calendar year and excludes all students who cancelled during the cancellation period.
- "Students Available for Graduation" is the number of students who began the program minus the number of students who have died, been incarcerated, or been called to active military duty.
- "Number of On-time Graduates" is the number of students who completed the program within 100% of the published program length within the reporting calendar year.
- "On-time Completion Rate" is the number of on-time graduates divided by the number of students available for graduation.
- "150% Graduates" is the number of students who completed the program within 150% of the program length (includes on-time graduates).
- "150% Completion Rate" is the number of students who completed the program in the reported calendar year within 150% of the published program length, including on-time graduates, divided by the number of students available for graduation.
- "Graduates Available for Employment" means the number of graduates minus the number of graduates unavailable for employment.
- "Graduates Unavailable for Employment" means the graduates who, after graduation, die, become incarcerated, are called to active military duty, are international students that leave the United States or do not have a visa allowing employment in the United States, or are continuing their education in an accredited or bureau-approved postsecondary institution.
- "Graduates Employed in the Field" means graduates who beginning within six months after a student completes the applicable educational program are gainfully employed, whose employment has been reported, and for whom the institution has documented verification of employment. For occupations for which the state requires passing an examination, the six months period begins after the announcement of the examination results for the first examination available after a student completes an applicable educational program.
- "Placement Rate Employed in the Field" is calculated by dividing the number of graduates gainfully employed in the field by the number of graduates available for employment.
- "Number of Graduates Taking Exam" is the number of graduates who took the first available exam
 in the reported calendar year.
- "First Available Exam Date" is the date for the first available exam after a student completed a program.
- "Passage Rate" is calculated by dividing the number of graduates who passed the exam by the number of graduates who took the reported licensing exam.
- "Number Who Passed First Available Exam" is the number of graduates who took and passed the first available licensing exam after completing the program.
- "Salary" is as reported by graduate or graduate's employer.

Effective: 11/30/2023



Website: www.carrington.edu

 "No Salary Information Reported" is the number of graduates for whom, after making reasonable attempts, the school was not able to obtain salary information.



STUDENT'S RIGHT TO CANCEL

Students have the right to cancel the enrollment agreement and obtain a refund of charges paid through attendance at the first class session, or the seventh day after enrollment, whichever is later. If the student has received federal student financial aid funds, the student is entitled to a refund of monies not paid from federal student financial aid program funds.

Cancellation requests must be addressed to the Registrar and presented to Enrollment Services. The notice need not take a particular form but must be signed and dated, show that the applicant no longer wishes to enroll and include the student's contact information (name, address, phone number, email address). Cancellation requests may be hand delivered or submitted by U.S. Mail, email, or fax. If submitted by U.S. Mail, the cancellation is effective on the date postmarked.

Student Name - Print		
Student Signature	Date	
School Official		



SCHOOL PERFORMANCE FACT SHEET

CALENDAR YEARS 2021 & 2022

Bachelor of Science in Nursing - (64 Weeks)

*This program is new. Therefore, the number of students who graduate, the number of students who are placed, or the starting salary you can earn after finishing the educational program are unknown at this time. Information regarding general salary and placement statistics may be available fromgovernment sources or from the institution, but is not equivalent to actual performance data.

This program began on 6/24/2022. As of 12/1/2026, two full years of data for this program will be available.

On-time Completion Rates (Graduation Rates)

Calendar Year	Number of Students Who Began the Program	Students Available for Graduation	Number of On- Time Graduates	On-Time Completion Rate
2021	N/A	N/A	N/A	N/A
2022	N/A	N/A	N/A	N/A

Student's	Initials	3 :	Date:						
Initial only	after y	you have ha	nd sufficien	t time to	read and	underst	and the	informa	ition.

Students Completing Within 150% of Published Program Length

Calendar Year	Number of Students Who Began the Program	Students Available for Graduation	150% Graduates	150% Completion Rate
2019	N/A	N/A	N/A	N/A
2020	N/A	N/A	N/A	N/A
2021	N/A	N/A	N/A	N/A
2022	N/A	N/A	N/A	N/A

Student's Initials: _	Date:			
Initial only after you	ı have had sufficient tir	ne to read and	understand t	he information.



Job Placement Rates

Calendar Year	Number of Students Who Began the Program	Number of Graduates	Graduates Available for Employment	Graduates Employed in the Field	Placement Rate % Employed in the Field
2021	N/A	N/A	N/A	N/A	N/A
2022	N/A	N/A	N/A	N/A	N/A

You may obtain from the institution a list of the employment positions determined to be in the field for which a student received education and training. Please refer to college catalog or program brochure.

Gainfully Employed Categories

Part-time vs. Full-Time Employment

Calendar Year	Graduate Employed in the Field 20-29 Hours Per Week	Graduates Employed in the Field at Least 30 Hours Per Week	Total Graduates Employed in the Field
2021	N/A	N/A	N/A
2022	N/A	N/A	N/A

Single Position vs. Concurrent Aggregated Position

Calendar Year	Graduate Employed in the Field in a Single Position	Graduates Employed in the Field in Concurrent Aggregated Positions	Total Graduates Employed in the Field
2021	N/A	N/A	N/A
2022	N/A	N/A	N/A



Self-Employed/Freelance Positions

Calendar Year	Graduates Employed who are Self-Employed or Working Freelance	Total Graduates Employed in the Field
2021	N/A	N/A
2022	N/A	N/A

Institutional Employment

Calendar Year	Graduates Employed in the Field who are Employed by the Institution, an Employer Owned by the Institution, or an Employer who Shares Ownership with the Institution	Total Graduates Employed in the Field
2021	N/A	N/A
2022	N/A	N/A

Student's Initials	: Date:			
Initial only after y	ou have had sufficien	t time to read an	d understand	the information.

License Examination Passage Rates

Calendar Year	Number of Graduates Taking Exam	Number Who Passed First Available Exam	Number who Failed First Available Exam	Passage Rate
2021	N/A	N/A	N/A	N/A
2022	N/A	N/A	N/A	N/A

Licensure examination passage data is not available from the state agency administering the examination. We are unable to collect data from 0 graduates.

Student's	Initials	: Date:	
Initial only	after y	ou have had suf	ficient time to read and understand the information.



Salary and Wage Information

Annual Salary and Wages Reported for graduates employed in the field

Calendar Year	2021	2022
Graduates Available for Employment	N/A	N/A
Graduates Employed in Field	N/A	N/A
\$10,001 - \$15,000	N/A	N/A
\$15,001 - \$20,000	N/A	N/A
\$20,001 - \$25,000	N/A	N/A
\$25,001 - \$30,000	N/A	N/A
\$30,001 - \$35,000	N/A	N/A
\$35,001 - \$40,000	N/A	N/A
\$40,001 - \$45,000	N/A	N/A
\$45,001 - \$50,000	N/A	N/A
\$50,001 - \$55,000	N/A	N/A
\$55,001 - \$60,000	N/A	N/A
\$60,001 - \$65,000	N/A	N/A
\$65,001 - \$70,000	N/A	N/A
\$70,001 - \$75,000	N/A	N/A
\$75,001 or More	N/A	N/A
Salary Not Reported	N/A	N/A

A list of sources used to substantiate salary disclosures is available from the school. To obtain this list, please ask an institutional representative.

Student's Initials:	Date:			
Initial only after yo	ou have had sufficier	nt time to read and	understand	the information.



Website: www.carrington.edu

Cost of Educational Program

Student's Initials: Initial only after you have	Date: had sufficient time to read and understand the information.	
Total charges may be higher	er for students that do not complete on time.	
Total Charges for the progra	am for students completing on time in 2022: \$20,250	
Total charges may be higher	er for students that do not complete on time.	
Total Charges for the progra	am for students completing on time in 2021: \$20,250	



Student's Initials: _____ Date: _____

Federal Student Loan Debt

Calendar Year	Most recent three year cohort default rate, as reported by the United States Department of Education. 1	The percentage of enrolled students in 2022 and 2021 receiving federal student loans to pay for this program.		The average amount of federal student loan debt of 2022 and 2021 graduates who took out federal student loans at this institution.
2021	3.3%	N/A	N/A	\$14,680
2022	0%	N/A	N/A	\$14,504

¹The percentage of students who defaulted on their federal student loans is called the Cohort Default Rate (CDR). It shows the percentage of this school's students who were more than 270 days (9 months) behind on their federal student loans within three years of when the first payment was due. This is the most recent CDR reported by the U.S. Department of Education.

Initial only after you have had sufficient time to read and	l understand the information.
This fact sheet is filed with the Bureau for Private Postsecon information you may have relating to completion rates, place passage rates, this fact sheet contains the information as ca	ment rates, starting salaries, or license exam
Any questions a student may have regarding this fact sheet the institution may be directed to the Bureau for Private Pos Suite 225, Sacramento, CA 95834, www.bppe.ca.gov, toll-fre (916) 263-1897.	tsecondary Education at 1747 N. Market Blvd
My signature below certifies that I have read and understand School Performance Fact Sheet was reviewed and discusse enrollment agreement.	
Student Name - Print	
Student Signature	Date
School Official	- Date
	Effective: 11/30/202



Definitions

- "Number of Students Who Began the Program" means the number of students who began a program who were scheduled to complete the program within 100% of the published program length within the reporting calendar year and excludes all students who cancelled during the cancellation period.
- "Students Available for Graduation" is the number of students who began the program minus the number of students who have died, been incarcerated, or been called to active military duty.
- "Number of On-time Graduates" is the number of students who completed the program within 100% of the published program length within the reporting calendar year.
- "On-time Completion Rate" is the number of on-time graduates divided by the number of students available for graduation.
- "150% Graduates" is the number of students who completed the program within 150% of the program length (includes on-time graduates).
- "150% Completion Rate" is the number of students who completed the program in the reported calendar year within 150% of the published program length, including on-time graduates, divided by the number of students available for graduation.
- "Graduates Available for Employment" means the number of graduates minus the number of graduates unavailable for employment.
- "Graduates Unavailable for Employment" means the graduates who, after graduation, die, become incarcerated, are called to active military duty, are international students that leave the United States or do not have a visa allowing employment in the United States, or are continuing their education in an accredited or bureau-approved postsecondary institution.
- "Graduates Employed in the Field" means graduates who beginning within six months after a student completes the applicable educational program are gainfully employed, whose employment has been reported, and for whom the institution has documented verification of employment. For occupations for which the state requires passing an examination, the six months period begins after the announcement of the examination results for the first examination available after a student completes an applicable educational program.
- "Placement Rate Employed in the Field" is calculated by dividing the number of graduates gainfully employed in the field by the number of graduates available for employment.
- "Number of Graduates Taking Exam" is the number of graduates who took the first available exam
 in the reported calendar year.
- "First Available Exam Date" is the date for the first available exam after a student completed a program.
- "Passage Rate" is calculated by dividing the number of graduates who passed the exam by the number of graduates who took the reported licensing exam.
- "Number Who Passed First Available Exam" is the number of graduates who took and passed the first available licensing exam after completing the program.
- "Salary" is as reported by graduate or graduate's employer.

Effective: 11/30/2023



Website: www.carrington.edu

 "No Salary Information Reported" is the number of graduates for whom, after making reasonable attempts, the school was not able to obtain salary information.



STUDENT'S RIGHT TO CANCEL

Students have the right to cancel the enrollment agreement and obtain a refund of charges paid through attendance at the first class session, or the seventh day after enrollment, whichever is later. If the student has received federal student financial aid funds, the student is entitled to a refund of monies not paid from federal student financial aid program funds.

Cancellation requests must be addressed to the Registrar and presented to Enrollment Services. The notice need not take a particular form but must be signed and dated, show that the applicant no longer wishes to enroll and include the student's contact information (name, address, phone number, email address). Cancellation requests may be hand delivered or submitted by U.S. Mail, email, or fax. If submitted by U.S. Mail, the cancellation is effective on the date postmarked.

Student Name - Print	
Student Signature	Date
School Official	



SCHOOL PERFORMANCE FACT SHEET

CALENDAR YEARS 2021 & 2022

Pharmacy Technology, Certificate - (36 Weeks)

On-time Completion Rates (Graduation Rates)

Calendar Year	Number of Students Who Began the Program	Students Available for Graduation	Number of On- Time Graduates	On-Time Completion Rate
2021	30	30	12	40%
2022	47	47	24	51%

Student's Initials: _	Date: _			
Initial only after vo	u have had suff	cient time to read	d and understand	the information.

Students Completing Within 150% of Published Program Length

Calendar Year	Number of Students Who Began the Program	Students Available for Graduation	150% Graduates	150% Completion Rate
2021	30	30	16	53%
2022	47	47	33	70%

Student's Init	tials:	Date:		
Initial only af	ter you have ha	ad sufficient time to re	ad and understand t	he information.



Job Placement Rates

Calendar Year	Number of Students Who Began the Program	Number of Graduates	Graduates Available for Employment	Graduates Employed in the Field	Placement Rate % Employed in the Field
2021	30	19	19	12	63%
2022	47	28	27	13	48%

You may obtain from the institution a list of the employment positions determined to be in the field for which a student received education and training. Please refer to college catalog or program brochure.

Gainfully Employed Categories

Part-time vs. Full-Time Employment

Calendar Year	Graduate Employed in the Field 20-29 Hours Per Week	Graduates Employed in the Field at Least 30 Hours Per Week	Total Graduates Employed in the Field
2021	4	8	12
2022	2	11	13

Single Position vs. Concurrent Aggregated Position

Calendar Year	Graduate Employed in the Field in a Single Position	Graduates Employed in the Field in Concurrent Aggregated Positions	Total Graduates Employed in the Field
2021	12	0	12
2022	13	0	13



Self-Employed/Freelance Positions

Calendar Year	Graduates Employed who are Self-Employed or Working Freelance	Total Graduates Employed in the Field
2021	0	12
2022	0	13

Institutional Employment

Calendar Year	Graduates Employed in the Field who are Employed by the Institution, an Employer Owned by the Institution, or an Employer who Shares Ownership with the Institution	Total Graduates Employed in the Field
2021	0	12
2022	0	13

Student's Initials	: Date:			
Initial only after y	ou have had sufficien	t time to read an	d understand	the information.

License Examination Passage Rates

Calendar Year	Number of Graduates Taking Exam	Number Who Passed First Available Exam	Number who Failed First Available Exam	Passage Rate
2021	N/A	N/A	N/A	N/A
2022	N/A	N/A	N/A	N/A

Licensure examination passage data is not available from the state agency administering the examination. We are unable to collect data from 28 graduates.

Student's	Initials	: Date:	
Initial only	after y	ou have had suf	ficient time to read and understand the information.



Salary and Wage Information

Annual Salary and Wages Reported for graduates employed in the field

Calendar Year	2021	2022
Graduates Available for Employment	19	27
Graduates Employed in Field	12	13
\$10,001 - \$15,000	0	0
\$15,001 - \$20,000	3	1
\$20,001 - \$25,000	1	1
\$25,001 - \$30,000	4	1
\$30,001 - \$35,000	0	3
\$35,001 - \$40,000	0	3
\$40,001 - \$45,000	0	0
\$45,001 - \$50,000	0	0
\$50,001 - \$55,000	0	0
\$55,001 - \$60,000	0	0
\$60,001 - \$65,000	0	0
\$65,001 - \$70,000	0	0
\$70,001 - \$75,000	0	0
\$75,001 or More	0	0
Salary Not Reported	4	4

A list of sources used to substantiate salary disclosures is available from the school. To obtain this list, please ask an institutional representative.

Student's Initials	: Date:	
Initial only after y	ou have had sufficient time	to read and understand the information.



Cost of Educational Program

Total Charges for the program for students completing on time in 2021: \$19,918 Total charges may be higher for students that do not complete on time. Total Charges for the program for students completing on time in 2022: \$20,561 Total charges may be higher for students that do not complete on time.

Student's Initials:	Date:
Initial only after you have ha	ad sufficient time to read and understand the information.



Student's Initials: _____ Date: ____

Federal Student Loan Debt

Calendar Year	Most recent three year cohort default rate, as reported by the United States Department of Education. 1	The percentage of enrolled students in 2022 and 2021 receiving federal student loans to pay for this program.		The average amount of federal student loan debt of 2022 and 2021 graduates who took out federal student loans at this institution.
2021	3.3%	65%	89%	\$14,680
2022	0%	75%	82%	\$14,504

¹The percentage of students who defaulted on their federal student loans is called the Cohort Default Rate (CDR). It shows the percentage of this school's students who were more than 270 days (9 months) behind on their federal student loans within three years of when the first payment was due. This is the most recent CDR reported by the U.S. Department of Education.

Initial only after you have had sufficient time to read and	I understand the information.
This fact sheet is filed with the Bureau for Private Postsecon information you may have relating to completion rates, place passage rates, this fact sheet contains the information as ca	ment rates, starting salaries, or license exam
Any questions a student may have regarding this fact sheet the institution may be directed to the Bureau for Private Pos Suite 225, Sacramento, CA 95834, www.bppe.ca.gov, toll-fre (916) 263-1897.	tsecondary Education at 1747 N. Market Blvd
My signature below certifies that I have read and understand School Performance Fact Sheet was reviewed and discusse enrollment agreement.	
Student Name - Print	
Student Signature	Date
School Official	Date
	Effective: 11/30/202

©2023 Carrington College. All rights reserved



Definitions

- "Number of Students Who Began the Program" means the number of students who began a program who were scheduled to complete the program within 100% of the published program length within the reporting calendar year and excludes all students who cancelled during the cancellation period.
- "Students Available for Graduation" is the number of students who began the program minus the number of students who have died, been incarcerated, or been called to active military duty.
- "Number of On-time Graduates" is the number of students who completed the program within 100% of the published program length within the reporting calendar year.
- "On-time Completion Rate" is the number of on-time graduates divided by the number of students available for graduation.
- "150% Graduates" is the number of students who completed the program within 150% of the program length (includes on-time graduates).
- "150% Completion Rate" is the number of students who completed the program in the reported calendar year within 150% of the published program length, including on-time graduates, divided by the number of students available for graduation.
- "Graduates Available for Employment" means the number of graduates minus the number of graduates unavailable for employment.
- "Graduates Unavailable for Employment" means the graduates who, after graduation, die, become incarcerated, are called to active military duty, are international students that leave the United States or do not have a visa allowing employment in the United States, or are continuing their education in an accredited or bureau-approved postsecondary institution.
- "Graduates Employed in the Field" means graduates who beginning within six months after a student completes the applicable educational program are gainfully employed, whose employment has been reported, and for whom the institution has documented verification of employment. For occupations for which the state requires passing an examination, the six months period begins after the announcement of the examination results for the first examination available after a student completes an applicable educational program.
- "Placement Rate Employed in the Field" is calculated by dividing the number of graduates gainfully employed in the field by the number of graduates available for employment.
- "Number of Graduates Taking Exam" is the number of graduates who took the first available exam
 in the reported calendar year.
- "First Available Exam Date" is the date for the first available exam after a student completed a program.
- "Passage Rate" is calculated by dividing the number of graduates who passed the exam by the number of graduates who took the reported licensing exam.
- "Number Who Passed First Available Exam" is the number of graduates who took and passed the first available licensing exam after completing the program.
- "Salary" is as reported by graduate or graduate's employer.

Effective: 11/30/2023



• "No Salary Information Reported" is the number of graduates for whom, after making reasonable attempts, the school was not able to obtain salary information.



STUDENT'S RIGHT TO CANCEL

Students have the right to cancel the enrollment agreement and obtain a refund of charges paid through attendance at the first class session, or the seventh day after enrollment, whichever is later. If the student has received federal student financial aid funds, the student is entitled to a refund of monies not paid from federal student financial aid program funds.

Cancellation requests must be addressed to the Registrar and presented to Enrollment Services. The notice need not take a particular form but must be signed and dated, show that the applicant no longer wishes to enroll and include the student's contact information (name, address, phone number, email address). Cancellation requests may be hand delivered or submitted by U.S. Mail, email, or fax. If submitted by U.S. Mail, the cancellation is effective on the date postmarked.

Student Name - Print		
Student Signature	Date	
School Official		



SCHOOL PERFORMANCE FACT SHEET

CALENDAR YEARS 2021 & 2022

Trades Studies, Associate of Science - (30 Weeks)

*This program is new. Therefore, the number of students who graduate, the number of students who are placed, or the starting salary you can earn after finishing the educational program are unknown at this time. Information regarding general salary and placement statistics may be available fromgovernment sources or from the institution, but is not equivalent to actual performance data.

This program began on 7/8/2024. As of 12/1/2027, two full years of data for this program will be available.

On-time Completion Rates (Graduation Rates)

Calendar Year	Number of Students Who Began the Program	Students Available for Graduation	Number of On- Time Graduates	On-Time Completion Rate
2021	N/A	N/A	N/A	N/A
2022	N/A	N/A	N/A	N/A

Student's	Initials	S:	Date:					
Initial only	y after	you have ha	ad sufficient	t time to r	ead and ı	understand	the informa	ation.

Students Completing Within 150% of Published Program Length

Calendar Year	Number of Students Who Began the Program	Students Available for Graduation	150% Graduates	150% Completion Rate
2021	N/A	N/A	N/A	N/A
2022	N/A	N/A	N/A	N/A

Student's Initia	ls: D	ate:		
Initial only after	you have had	sufficient time to read a	nd understand	the information.



Job Placement Rates

С	alendar Year	Number of Students Who Began the Program	Number of Graduates	Graduates Available for Employment	Graduates Employed in the Field	Placement Rate % Employed in the Field
	2021	N/A	N/A	N/A	N/A	N/A
	2022	N/A	N/A	N/A	N/A	N/A

You may obtain from the institution a list of the employment positions determined to be in the field for which a student received education and training. Please refer to college catalog or program brochure.

Gainfully Employed Categories

Part-time vs. Full-Time Employment

Calendar Year	Graduate Employed in the Field 20-29 Hours Per Week	Graduates Employed in the Field at Least 30 Hours Per Week	Total Graduates Employed in the Field
2021	N/A	N/A	N/A
2022	N/A	N/A	N/A

Single Position vs. Concurrent Aggregated Position

Calendar Year	Graduate Employed in the Field in a Single Position	Graduates Employed in the Field in Concurrent Aggregated Positions	Total Graduates Employed in the Field
2021	N/A	N/A	N/A
2022	N/A	N/A	N/A



Self-Employed/Freelance Positions

Calendar Year	Graduates Employed who are Self-Employed or Working Freelance	Total Graduates Employed in the Field
2021	N/A	N/A
2022	N/A	N/A

Institutional Employment

Calendar Year	Graduates Employed in the Field who are Employed by the Institution, an Employer Owned by the Institution, or an Employer who Shares Ownership with the Institution	Total Graduates Employed in the Field
2021	N/A	N/A
2022	N/A	N/A

Student's Initials	: Date:			
Initial only after y	ou have had sufficien	t time to read an	d understand	the information.

License Examination Passage Rates

Calendar Year	Number of Graduates Taking Exam	Number Who Passed First Available Exam	Number who Failed First Available Exam	Passage Rate
2021	N/A	N/A	N/A	N/A
2022	N/A	N/A	N/A	N/A

Licensure examination passage data is not available from the state agency administering the examination. We are unable to collect data from 0 graduates.

Student's	Initials	: Date:	
Initial only	after y	ou have had suf	ficient time to read and understand the information.



Salary and Wage Information

Annual Salary and Wages Reported for graduates employed in the field

Calendar Year	2021	2022
Graduates Available for Employment	N/A	N/A
Graduates Employed in Field	N/A	N/A
\$10,001 - \$15,000	N/A	N/A
\$15,001 - \$20,000	N/A	N/A
\$20,001 - \$25,000	N/A	N/A
\$25,001 - \$30,000	N/A	N/A
\$30,001 - \$35,000	N/A	N/A
\$35,001 - \$40,000	N/A	N/A
\$40,001 - \$45,000	N/A	N/A
\$45,001 - \$50,000	N/A	N/A
\$50,001 - \$55,000	N/A	N/A
\$55,001 - \$60,000	N/A	N/A
\$60,001 - \$65,000	N/A	N/A
\$65,001 - \$70,000	N/A	N/A
\$70,001 - \$75,000	N/A	N/A
\$75,001 or More	N/A	N/A
Salary Not Reported	N/A	N/A

A list of sources used to substantiate salary disclosures is available from the school. To obtain this list, please ask an institutional representative.

Student's	Initials	: Date:	
Initial only	after y	ou have had suff	icient time to read and understand the information.



Cost of Educational Program

Total Charges for the program for students completing on time in 2021: \$11,790 Total charges may be higher for students that do not complete on time. Total Charges for the program for students completing on time in 2022: \$11,790 Total charges may be higher for students that do not complete on time.

Student's Initials:	Date:
Initial only after you have h	ad sufficient time to read and understand the information.



Federal Student Loan Debt

Calendar Year	Most recent three year cohort default rate, as reported by the United States Department of Education. 1	The percentage of enrolled students in 2022 and 2021 receiving federal student loans to pay for this program.		The average amount of federal student loan debt of 2022 and 2021 graduates who took out federal student loans at this institution.
2021	3.3%	N/A	N/A	\$14,680
2022	0%	N/A	N/A	\$14,504

¹The percentage of students who defaulted on their federal student loans is called the Cohort Default Rate (CDR). It shows the percentage of this school's students who were more than 270 days (9 months) behind on their federal student loans within three years of when the first payment was due. This is the most recent CDR reported by the U.S. Department of Education.

Initial only after you have had sufficient time to read and	I understand the information.
This fact sheet is filed with the Bureau for Private Postsecon information you may have relating to completion rates, place passage rates, this fact sheet contains the information as car	ement rates, starting salaries, or license exam
Any questions a student may have regarding this fact sheet the institution may be directed to the Bureau for Private Pos Suite 225, Sacramento, CA 95834, www.bppe.ca.gov, toll-fre (916) 263-1897.	tsecondary Education at 1747 N. Market Blvc
My signature below certifies that I have read and understand School Performance Fact Sheet was reviewed and discusse enrollment agreement.	
Student Name - Print	
Student Signature	Date
School Official	Date
	Effective: 11/30/202

©2023 Carrington College. All rights reserved

Student's Initials: _____ Date: ____



Definitions

- "Number of Students Who Began the Program" means the number of students who began a program
 who were scheduled to complete the program within 100% of the published program length within
 the reporting calendar year and excludes all students who cancelled during the cancellation period.
- "Students Available for Graduation" is the number of students who began the program minus the number of students who have died, been incarcerated, or been called to active military duty.
- "Number of On-time Graduates" is the number of students who completed the program within 100% of the published program length within the reporting calendar year.
- "On-time Completion Rate" is the number of on-time graduates divided by the number of students available for graduation.
- "150% Graduates" is the number of students who completed the program within 150% of the program length (includes on-time graduates).
- "150% Completion Rate" is the number of students who completed the program in the reported calendar year within 150% of the published program length, including on-time graduates, divided by the number of students available for graduation.
- "Graduates Available for Employment" means the number of graduates minus the number of graduates unavailable for employment.
- "Graduates Unavailable for Employment" means the graduates who, after graduation, die, become incarcerated, are called to active military duty, are international students that leave the United States or do not have a visa allowing employment in the United States, or are continuing their education in an accredited or bureau-approved postsecondary institution.
- "Graduates Employed in the Field" means graduates who beginning within six months after a student completes the applicable educational program are gainfully employed, whose employment has been reported, and for whom the institution has documented verification of employment. For occupations for which the state requires passing an examination, the six months period begins after the announcement of the examination results for the first examination available after a student completes an applicable educational program.
- "Placement Rate Employed in the Field" is calculated by dividing the number of graduates gainfully employed in the field by the number of graduates available for employment.
- "Number of Graduates Taking Exam" is the number of graduates who took the first available exam
 in the reported calendar year.
- "First Available Exam Date" is the date for the first available exam after a student completed a program.
- "Passage Rate" is calculated by dividing the number of graduates who passed the exam by the number of graduates who took the reported licensing exam.
- "Number Who Passed First Available Exam" is the number of graduates who took and passed the first available licensing exam after completing the program.
- "Salary" is as reported by graduate or graduate's employer.

Effective: 11/30/2023



 "No Salary Information Reported" is the number of graduates for whom, after making reasonable attempts, the school was not able to obtain salary information.



STUDENT'S RIGHT TO CANCEL

Students have the right to cancel the enrollment agreement and obtain a refund of charges paid through attendance at the first class session, or the seventh day after enrollment, whichever is later. If the student has received federal student financial aid funds, the student is entitled to a refund of monies not paid from federal student financial aid program funds.

Cancellation requests must be addressed to the Registrar and presented to Enrollment Services. The notice need not take a particular form but must be signed and dated, show that the applicant no longer wishes to enroll and include the student's contact information (name, address, phone number, email address). Cancellation requests may be hand delivered or submitted by U.S. Mail, email, or fax. If submitted by U.S. Mail, the cancellation is effective on the date postmarked.

Student Name - Print		
Student Signature	Date	
School Official		



SCHOOL PERFORMANCE FACT SHEET

CALENDAR YEARS 2021 & 2022

Vocational Nursing, Certificate - (48 Weeks)

On-time Completion Rates (Graduation Rates)

Calendar Year	Number of Students Who Began the Program	Students Available for Graduation	Number of On- Time Graduates	On-Time Completion Rate
2021	83	83	71	86%
2022	83	83	59	71%

Student's Initials: _	Date:		
Initial only after vo	u have had sufficient tin	ne to read and under	rstand the information.

Students Completing Within 150% of Published Program Length

Calendar Year	Number of Students Who Began the Program	Students Available for Graduation	150% Graduates	150% Completion Rate
2019	78	78	67	86%
2020	85	85	71	84%
2021	83	83	75	90%
2022	83	83	70	84%

Student's	Initials	s: D)ate:		_		
Initial only	after y	you have had	d sufficient	time to read	and unde	rstand the	e information.



Job Placement Rates

Calendar Year	Number of Students Who Began the Program	Number of Graduates	Graduates Available for Employment	Graduates Employed in the Field	Placement Rate % Employed in the Field
2021	83	81	67	44	66%
2022	83	69	57	41	72%

You may obtain from the institution a list of the employment positions determined to be in the field for which a student received education and training. Please refer to college catalog or program brochure. The number of 2021 Graduate(s) Employed in Field in includes 1 Graduate(s) that began their employment with that employer more than six months prior to their graduation date. In each case the graduate attested a material benefit as a result of the completion of the program.

Gainfully Employed Categories

Part-time vs. Full-Time Employment

Calendar Year	Graduate Employed in the Field 20-29 Hours Per Week	Graduates Employed in the Field at Least 30 Hours Per Week	Total Graduates Employed in the Field
2021	3	41	44
2022	4	37	41

Single Position vs. Concurrent Aggregated Position

Calendar Year	Graduate Employed in the Field in a Single Position	Graduates Employed in the Field in Concurrent Aggregated Positions	Total Graduates Employed in the Field
2021	43	1	44
2022	39	2	41



Self-Employed/Freelance Positions

Calendar Year	Graduates Employed who are Self-Employed or Working Freelance	Total Graduates Employed in the Field
2021	0	44
2022	0	41

Institutional Employment

Calendar Year	Graduates Employed in the Field who are Employed by the Institution, an Employer Owned by the Institution, or an Employer who Shares Ownership with the Institution	Total Graduates Employed in the Field
2021	0	44
2022	0	41

Student's Initials	: Date:			
Initial only after y	ou have had sufficien	t time to read an	d understand	the information.

License Examination Passage Rates

Calendar Year	Number of Graduates Taking Exam	Number Who Passed First Available Exam	Number who Failed First Available Exam	Passage Rate
2021	91	71	20	78%
2022	86	74	12	86%

Student's	Initials	:	_ Date:						
Initial only	after y	ou have h	ad sufficien	t time to	read and	understand	the i	nformation	



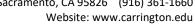
Salary and Wage Information

Annual Salary and Wages Reported for graduates employed in the field

Calendar Year	2021	2022
Graduates Available for Employment	67	57
Graduates Employed in Field	44	41
\$10,001 - \$15,000	0	0
\$15,001 - \$20,000	0	0
\$20,001 - \$25,000	0	0
\$25,001 - \$30,000	0	1
\$30,001 - \$35,000	2	1
\$35,001 - \$40,000	0	0
\$40,001 - \$45,000	1	0
\$45,001 - \$50,000	2	1
\$50,001 - \$55,000	7	2
\$55,001 - \$60,000	3	1
\$60,001 - \$65,000	8	6
\$65,001 - \$70,000	0	4
\$70,001 - \$75,000	0	1
\$75,001 or More	1	0
Salary Not Reported	20	24

A list of sources used to substantiate salary disclosures is available from the school. To obtain this list, please ask an institutional representative.

Student's Initials:	Date:	
Initial only after you	have had sufficient f	time to read and understand the information.





Cost of Educational Program

Total Charges for the program for students completing on time in 2021: \$38,251 Total charges may be higher for students that do not complete on time. Total Charges for the program for students completing on time in 2022: \$41,011 Total charges may be higher for students that do not complete on time.	
Student's Initials: Date: Initial only after you have had sufficient time to read and understand the information.	



Student's Initials:

Federal Student Loan Debt

Calendar Year	Most recent three year cohort default rate, as reported by the United States Department of Education. 1	The percentage of enrolled students in 2022 and 2021 receiving federal student loans to pay for this program.		The average amount of federal student loan debt of 2022 and 2021 graduates who took out federal student loans at this institution.
2021	3.3%	76%	84%	\$14,680
2022	0%	77%	88%	\$14,504

¹The percentage of students who defaulted on their federal student loans is called the Cohort Default Rate (CDR). It shows the percentage of this school's students who were more than 270 days (9 months) behind on their federal student loans within three years of when the first payment was due. This is the most recent CDR reported by the U.S. Department of Education.

Initial only after you have had sufficient time to read and	understand the information.
This fact sheet is filed with the Bureau for Private Postsecond information you may have relating to completion rates, place passage rates, this fact sheet contains the information as call	ment rates, starting salaries, or license exam
Any questions a student may have regarding this fact sheet the institution may be directed to the Bureau for Private Post Suite 225, Sacramento, CA 95834, www.bppe.ca.gov, toll-fre (916) 263-1897.	secondary Education at 1747 N. Market Blvd
My signature below certifies that I have read and understand School Performance Fact Sheet was reviewed and discusse enrollment agreement.	
Student Name - Print	
Student Signature	Date
School Official	Date
	Effective: 11/30/202

Effective: 11/30/2023 ©2023 Carrington College. All rights reserved

Date:



Definitions

- "Number of Students Who Began the Program" means the number of students who began a program who were scheduled to complete the program within 100% of the published program length within the reporting calendar year and excludes all students who cancelled during the cancellation period.
- "Students Available for Graduation" is the number of students who began the program minus the number of students who have died, been incarcerated, or been called to active military duty.
- "Number of On-time Graduates" is the number of students who completed the program within 100% of the published program length within the reporting calendar year.
- "On-time Completion Rate" is the number of on-time graduates divided by the number of students available for graduation.
- "150% Graduates" is the number of students who completed the program within 150% of the program length (includes on-time graduates).
- "150% Completion Rate" is the number of students who completed the program in the reported calendar year within 150% of the published program length, including on-time graduates, divided by the number of students available for graduation.
- "Graduates Available for Employment" means the number of graduates minus the number of graduates unavailable for employment.
- "Graduates Unavailable for Employment" means the graduates who, after graduation, die, become incarcerated, are called to active military duty, are international students that leave the United States or do not have a visa allowing employment in the United States, or are continuing their education in an accredited or bureau-approved postsecondary institution.
- "Graduates Employed in the Field" means graduates who beginning within six months after a student completes the applicable educational program are gainfully employed, whose employment has been reported, and for whom the institution has documented verification of employment. For occupations for which the state requires passing an examination, the six months period begins after the announcement of the examination results for the first examination available after a student completes an applicable educational program.
- "Placement Rate Employed in the Field" is calculated by dividing the number of graduates gainfully employed in the field by the number of graduates available for employment.
- "Number of Graduates Taking Exam" is the number of graduates who took the first available exam
 in the reported calendar year.
- "First Available Exam Date" is the date for the first available exam after a student completed a program.
- "Passage Rate" is calculated by dividing the number of graduates who passed the exam by the number of graduates who took the reported licensing exam.
- "Number Who Passed First Available Exam" is the number of graduates who took and passed the first available licensing exam after completing the program.
- "Salary" is as reported by graduate or graduate's employer.

Effective: 11/30/2023



 "No Salary Information Reported" is the number of graduates for whom, after making reasonable attempts, the school was not able to obtain salary information.



STUDENT'S RIGHT TO CANCEL

Students have the right to cancel the enrollment agreement and obtain a refund of charges paid through attendance at the first class session, or the seventh day after enrollment, whichever is later. If the student has received federal student financial aid funds, the student is entitled to a refund of monies not paid from federal student financial aid program funds.

Cancellation requests must be addressed to the Registrar and presented to Enrollment Services. The notice need not take a particular form but must be signed and dated, show that the applicant no longer wishes to enroll and include the student's contact information (name, address, phone number, email address). Cancellation requests may be hand delivered or submitted by U.S. Mail, email, or fax. If submitted by U.S. Mail, the cancellation is effective on the date postmarked.

Student Name - Print	
Student Signature	Date
School Official	



SCHOOL PERFORMANCE FACT SHEET

CALENDAR YEARS 2021 & 2022

Vocational Nursing (Science Emphasis), Associate of Science with Science Emphasis - (64 Weeks)

On-time Completion Rates (Graduation Rates)

Calendar Year	Number of Students Who Began the Program	Students Available for Graduation	Number of On- Time Graduates	On-Time Completion Rate
2021	154	154	85	55%
2022	124	124	68	55%

Student's Initials: _	Date:		
Initial only after vo	u have had sufficient tin	ne to read and under	rstand the information.

Students Completing Within 150% of Published Program Length

Calendar Year	Number of Students Who Began the Program	Students Available for Graduation	150% Graduates	150% Completion Rate
2019	168	168	108	64%
2020	167	166	132	80%
2021	154	154	101	66%
2022	124	124	74	60%

Student's	Initials	s: D)ate:		_		
Initial only	after y	you have had	d sufficient	time to read	and unde	rstand the	e information.



Job Placement Rates

Calendar Year	Number of Students Who Began the Program	Number of Graduates	Graduates Available for Employment	Graduates Employed in the Field	Placement Rate % Employed in the Field
2021	154	101	92	75	82%
2022	124	84	83	67	81%

You may obtain from the institution a list of the employment positions determined to be in the field for which a student received education and training. Please refer to college catalog or program brochure. The number of 2022 Graduate(s) Employed in Field in includes 51 Graduate(s) that began their employment with that employer more than six months prior to their graduation date. The number of 2021 Graduate(s) Employed in Field in includes 54 Graduate(s) that began their employment with that employer more than six months prior to their graduation date. In each case the graduate attested a material benefit as a result of the completion of the program.

Gainfully Employed Categories

Part-time vs. Full-Time Employment

Calendar Year	Graduate Employed in the Field 20-29 Hours Per Week	Graduates Employed in the Field at Least 30 Hours Per Week	Total Graduates Employed in the Field
2021	8	67	75
2022	7	60	67

Single Position vs. Concurrent Aggregated Position

Calendar Year	Graduate Employed in the Field in a Single Position	Graduates Employed in the Field in Concurrent Aggregated Positions	Total Graduates Employed in the Field
2021	72	3	75
2022	64	3	67



Self-Employed/Freelance Positions

Calendar Year	Graduates Employed who are Self-Employed or Working Freelance	Total Graduates Employed in the Field
2021	1	75
2022	0	67

Institutional Employment

Calendar Year	Graduates Employed in the Field who are Employed by the Institution, an Employer Owned by the Institution, or an Employer who Shares Ownership with the Institution	Total Graduates Employed in the Field
2021	0	75
2022	0	67

Student's Initials	: Date:			
Initial only after y	ou have had sufficien	t time to read an	d understand	the information.

License Examination Passage Rates

Calendar Year	Number of Graduates Taking Exam	Number Who Passed First Available Exam	Number who Failed First Available Exam	Passage Rate
2021	N/A	N/A	N/A	N/A
2022	N/A	N/A	N/A	N/A

Licensure examination passage data is not available from the state agency administering the examination. We are unable to collect data from 84 graduates.

Student's	Initials	: Date:	
Initial only	after y	ou have had suff	icient time to read and understand the information.



Salary and Wage Information

Annual Salary and Wages Reported for graduates employed in the field

Calendar Year	2021	2022
Graduates Available for Employment	92	83
Graduates Employed in Field	75	67
\$10,001 - \$15,000	0	0
\$15,001 - \$20,000	0	0
\$20,001 - \$25,000	2	0
\$25,001 - \$30,000	4	2
\$30,001 - \$35,000	0	0
\$35,001 - \$40,000	1	0
\$40,001 - \$45,000	4	0
\$45,001 - \$50,000	23	10
\$50,001 - \$55,000	6	2
\$55,001 - \$60,000	3	3
\$60,001 - \$65,000	4	4
\$65,001 - \$70,000	2	2
\$70,001 - \$75,000	1	2
\$75,001 or More	3	2
Salary Not Reported	22	40

A list of sources used to substantiate salary disclosures is available from the school. To obtain this list, please ask an institutional representative.

Student's Initials:	Date:			
Initial only after yo	ou have had sufficier	nt time to read and	understand	the information.



Cost of Educational Program

Student's Initials:Initial only after you have	_ Date:had not been and understand the information.	
0 1 0	am for students completing on time in 2022: \$22,558 r for students that do not complete on time.	
0 , 0	r for students that do not complete on time.	
Total Charges for the progra	am for students completing on time in 2021: \$22,512	



Student's Initials:

Federal Student Loan Debt

Calendar Year	Most recent three year cohort default rate, as reported by the United States Department of Education. 1	The percentage of enrolled students in 2022 and 2021 receiving federal student loans to pay for this program.		The average amount of federal student loan debt of 2022 and 2021 graduates who took out federal student loans at this institution.
2021	3.3%	70%	93%	\$14,680
2022	0%	68%	96%	\$14,504

¹The percentage of students who defaulted on their federal student loans is called the Cohort Default Rate (CDR). It shows the percentage of this school's students who were more than 270 days (9 months) behind on their federal student loans within three years of when the first payment was due. This is the most recent CDR reported by the U.S. Department of Education.

Initial only after you have had sufficient time to read and	understand the information.
This fact sheet is filed with the Bureau for Private Postsecon information you may have relating to completion rates, place passage rates, this fact sheet contains the information as ca	ment rates, starting salaries, or license exam
Any questions a student may have regarding this fact sheet the institution may be directed to the Bureau for Private Pos Suite 225, Sacramento, CA 95834, www.bppe.ca.gov, toll-fre (916) 263-1897.	tsecondary Education at 1747 N. Market Blvd
My signature below certifies that I have read and understand School Performance Fact Sheet was reviewed and discusse enrollment agreement.	
Student Name - Print	
Student Signature	Date
School Official	Date
	Effective: 11/30/202

©2023 Carrington College. All rights reserved

Date:



Definitions

- "Number of Students Who Began the Program" means the number of students who began a program who were scheduled to complete the program within 100% of the published program length within the reporting calendar year and excludes all students who cancelled during the cancellation period.
- "Students Available for Graduation" is the number of students who began the program minus the number of students who have died, been incarcerated, or been called to active military duty.
- "Number of On-time Graduates" is the number of students who completed the program within 100% of the published program length within the reporting calendar year.
- "On-time Completion Rate" is the number of on-time graduates divided by the number of students available for graduation.
- "150% Graduates" is the number of students who completed the program within 150% of the program length (includes on-time graduates).
- "150% Completion Rate" is the number of students who completed the program in the reported calendar year within 150% of the published program length, including on-time graduates, divided by the number of students available for graduation.
- "Graduates Available for Employment" means the number of graduates minus the number of graduates unavailable for employment.
- "Graduates Unavailable for Employment" means the graduates who, after graduation, die, become incarcerated, are called to active military duty, are international students that leave the United States or do not have a visa allowing employment in the United States, or are continuing their education in an accredited or bureau-approved postsecondary institution.
- "Graduates Employed in the Field" means graduates who beginning within six months after a student completes the applicable educational program are gainfully employed, whose employment has been reported, and for whom the institution has documented verification of employment. For occupations for which the state requires passing an examination, the six months period begins after the announcement of the examination results for the first examination available after a student completes an applicable educational program.
- "Placement Rate Employed in the Field" is calculated by dividing the number of graduates gainfully employed in the field by the number of graduates available for employment.
- "Number of Graduates Taking Exam" is the number of graduates who took the first available exam
 in the reported calendar year.
- "First Available Exam Date" is the date for the first available exam after a student completed a program.
- "Passage Rate" is calculated by dividing the number of graduates who passed the exam by the number of graduates who took the reported licensing exam.
- "Number Who Passed First Available Exam" is the number of graduates who took and passed the first available licensing exam after completing the program.
- "Salary" is as reported by graduate or graduate's employer.

Effective: 11/30/2023



 "No Salary Information Reported" is the number of graduates for whom, after making reasonable attempts, the school was not able to obtain salary information.



STUDENT'S RIGHT TO CANCEL

Students have the right to cancel the enrollment agreement and obtain a refund of charges paid through attendance at the first class session, or the seventh day after enrollment, whichever is later. If the student has received federal student financial aid funds, the student is entitled to a refund of monies not paid from federal student financial aid program funds.

Cancellation requests must be addressed to the Registrar and presented to Enrollment Services. The notice need not take a particular form but must be signed and dated, show that the applicant no longer wishes to enroll and include the student's contact information (name, address, phone number, email address). Cancellation requests may be hand delivered or submitted by U.S. Mail, email, or fax. If submitted by U.S. Mail, the cancellation is effective on the date postmarked.

Student Name - Print		
Student Signature	Date	
School Official		



SCHOOL PERFORMANCE FACT SHEET

CALENDAR YEARS 2021 & 2022

Veterinary Technology, Associate of Science - (80 Weeks)

On-time Completion Rates (Graduation Rates)

Calendar Year	Number of Students Who Began the Program	Students Available for Graduation	Number of On- Time Graduates	On-Time Completion Rate
2021	63	63	25	40%
2022	105	105	27	26%

Student's Initials: _	Date:		
Initial only after vo	u have had sufficient tin	ne to read and under	rstand the information.

Students Completing Within 150% of Published Program Length

Calendar Year	Number of Students Who Began the Program	Students Available for Graduation	150% Graduates	150% Completion Rate
2019	73	73	38	52%
2020	80	79	43	54%
2021	63	63	29	46%
2022	105	105	34	32%

Student's Initials:	Dat	te:			
Initial only after vo	u have had s	sufficient time to	read and und	derstand the i	nformation.

Page 1 of 9 ©2023 Carrington College. All rights reserved



Job Placement Rates

Calendar Year	Number of Students Who Began the Program	Number of Graduates	Graduates Available for Employment	Graduates Employed in the Field	Placement Rate % Employed in the Field
2021	63	31	30	27	90%
2022	105	35	35	29	83%

You may obtain from the institution a list of the employment positions determined to be in the field for which a student received education and training. Please refer to college catalog or program brochure. The number of 2022 Graduate(s) Employed in Field in includes 15 Graduate(s) that began their employment with that employer more than six months prior to their graduation date. The number of 2021 Graduate(s) Employed in Field in includes 12 Graduate(s) that began their employment with that employer more than six months prior to their graduation date. In each case the graduate attested a material benefit as a result of the completion of the program.

Gainfully Employed Categories

Part-time vs. Full-Time Employment

Calendar Year	Graduate Employed in the Field 20-29 Hours Per Week	Graduates Employed in the Field at Least 30 Hours Per Week	Total Graduates Employed in the Field
2021	4	23	27
2022	3	26	29

Single Position vs. Concurrent Aggregated Position

Calendar Year	Graduate Employed in the Field in a Single Position	Graduates Employed in the Field in Concurrent Aggregated Positions	Total Graduates Employed in the Field
2021	26	1	27
2022	29	0	29



Self-Employed/Freelance Positions

Calendar Year	Graduates Employed who are Self-Employed or Working Freelance	Total Graduates Employed in the Field
2021	0	27
2022	0	29

Institutional Employment

Calendar Year	Graduates Employed in the Field who are Employed by the Institution, an Employer Owned by the Institution, or an Employer who Shares Ownership with the Institution	Total Graduates Employed in the Field
2021	0	27
2022	0	29

Student's Initials	: Date:			
Initial only after y	ou have had sufficien	t time to read an	d understand	the information.

License Examination Passage Rates

Calendar Year	Number of Graduates Taking Exam	Number Who Passed First Available Exam	Number who Failed First Available Exam	Passage Rate
2021	N/A	N/A	N/A	N/A
2022	N/A	N/A	N/A	N/A

Licensure examination passage data is not available from the state agency administering the examination. We are unable to collect data from 35 graduates.

Student's	Initials	: Date:	
Initial only	after y	ou have had suf	ficient time to read and understand the information.



Salary and Wage Information

Annual Salary and Wages Reported for graduates employed in the field

Calendar Year	2021	2022
Graduates Available for Employment	30	35
Graduates Employed in Field	27	29
\$10,001 - \$15,000	0	0
\$15,001 - \$20,000	4	1
\$20,001 - \$25,000	0	0
\$25,001 - \$30,000	19	1
\$30,001 - \$35,000	2	6
\$35,001 - \$40,000	0	2
\$40,001 - \$45,000	0	2
\$45,001 - \$50,000	0	0
\$50,001 - \$55,000	0	0
\$55,001 - \$60,000	0	0
\$60,001 - \$65,000	0	0
\$65,001 - \$70,000	0	0
\$70,001 - \$75,000	0	0
\$75,001 or More	0	0
Salary Not Reported	2	17

A list of sources used to substantiate salary disclosures is available from the school. To obtain this list, please ask an institutional representative.

Student's Initials:	Date:	
Initial only after you	have had sufficient f	time to read and understand the information.



Cost of Educational Program

Student's Initials: Date: Initial only after you have had sufficient time to read and unders	and the information.
Total charges may be higher for students that do not complete on time	•
Total Charges for the program for students completing on time in 202	2· \$39 950
Total charges may be higher for students that do not complete on tim	е.
Total Charges for the program for students completing on time in 202	•



Student's Initials: _____ Date: ____

Federal Student Loan Debt

Calendar Year	Most recent three year cohort default rate, as reported by the United States Department of Education. 1	The percentage of enrolled students in 2022 and 2021 receiving federal student loans to pay for this program.		The average amount of federal student loan debt of 2022 and 2021 graduates who took out federal student loans at this institution.
2021	3.3%	63%	97%	\$14,680
2022	0%	58%	74%	\$14,504

¹The percentage of students who defaulted on their federal student loans is called the Cohort Default Rate (CDR). It shows the percentage of this school's students who were more than 270 days (9 months) behind on their federal student loans within three years of when the first payment was due. This is the most recent CDR reported by the U.S. Department of Education.

Initial only after you have had sufficient time to read and	d understand the information.
This fact sheet is filed with the Bureau for Private Postsecor information you may have relating to completion rates, place passage rates, this fact sheet contains the information as care	ement rates, starting salaries, or license exam
Any questions a student may have regarding this fact sheet the institution may be directed to the Bureau for Private Pos Suite 225, Sacramento, CA 95834, www.bppe.ca.gov, toll-fr (916) 263-1897.	stsecondary Education at 1747 N. Market Blvd
My signature below certifies that I have read and understand School Performance Fact Sheet was reviewed and discusse enrollment agreement.	
Student Name - Print	_
Student Signature	Date
School Official	Date Effective: 11/30/202



Definitions

- "Number of Students Who Began the Program" means the number of students who began a program who were scheduled to complete the program within 100% of the published program length within the reporting calendar year and excludes all students who cancelled during the cancellation period.
- "Students Available for Graduation" is the number of students who began the program minus the number of students who have died, been incarcerated, or been called to active military duty.
- "Number of On-time Graduates" is the number of students who completed the program within 100% of the published program length within the reporting calendar year.
- "On-time Completion Rate" is the number of on-time graduates divided by the number of students available for graduation.
- "150% Graduates" is the number of students who completed the program within 150% of the program length (includes on-time graduates).
- "150% Completion Rate" is the number of students who completed the program in the reported calendar year within 150% of the published program length, including on-time graduates, divided by the number of students available for graduation.
- "Graduates Available for Employment" means the number of graduates minus the number of graduates unavailable for employment.
- "Graduates Unavailable for Employment" means the graduates who, after graduation, die, become incarcerated, are called to active military duty, are international students that leave the United States or do not have a visa allowing employment in the United States, or are continuing their education in an accredited or bureau-approved postsecondary institution.
- "Graduates Employed in the Field" means graduates who beginning within six months after a student completes the applicable educational program are gainfully employed, whose employment has been reported, and for whom the institution has documented verification of employment. For occupations for which the state requires passing an examination, the six months period begins after the announcement of the examination results for the first examination available after a student completes an applicable educational program.
- "Placement Rate Employed in the Field" is calculated by dividing the number of graduates gainfully employed in the field by the number of graduates available for employment.
- "Number of Graduates Taking Exam" is the number of graduates who took the first available exam
 in the reported calendar year.
- "First Available Exam Date" is the date for the first available exam after a student completed a program.
- "Passage Rate" is calculated by dividing the number of graduates who passed the exam by the number of graduates who took the reported licensing exam.
- "Number Who Passed First Available Exam" is the number of graduates who took and passed the first available licensing exam after completing the program.
- "Salary" is as reported by graduate or graduate's employer.

Effective: 11/30/2023

©2023 Carrington College. All rights reserved



 "No Salary Information Reported" is the number of graduates for whom, after making reasonable attempts, the school was not able to obtain salary information.

Effective: 11/30/2023 ©2023 Carrington College. All rights reserved

CC SAC VT AS Page 8 of 9



STUDENT'S RIGHT TO CANCEL

Students have the right to cancel the enrollment agreement and obtain a refund of charges paid through attendance at the first class session, or the seventh day after enrollment, whichever is later. If the student has received federal student financial aid funds, the student is entitled to a refund of monies not paid from federal student financial aid program funds.

Cancellation requests must be addressed to the Registrar and presented to Enrollment Services. The notice need not take a particular form but must be signed and dated, show that the applicant no longer wishes to enroll and include the student's contact information (name, address, phone number, email address). Cancellation requests may be hand delivered or submitted by U.S. Mail, email, or fax. If submitted by U.S. Mail, the cancellation is effective on the date postmarked.

Student Name - Print		
Student Signature	 Date	
School Official	 	



SCHOOL PERFORMANCE FACT SHEET

CALENDAR YEARS 2021 & 2022

Dental Assisting, Certificate - (36 Weeks)

On-time Completion Rates (Graduation Rates)

Calendar Year	Number of Students Who Began the Program	Students Available for Graduation	Number of On- Time Graduates	On-Time Completion Rate
2021	66	66	35	53%
2022	85	85	50	59%

Student's Initials: _	Date: _			
Initial only after vo	u have had suff	cient time to read	d and understand	the information.

Students Completing Within 150% of Published Program Length

Calendar Year	Number of Students Who Began the Program	Students Available for Graduation	150% Graduates	150% Completion Rate
2021	66	66	41	62%
2022	85	85	58	68%

Student's Init	tials:	Date:		
Initial only af	ter you have ha	ad sufficient time to re	ad and understand t	he information.



Job Placement Rates

Calendar Year	Number of Students Who Began the Program	Number of Graduates	Graduates Available for Employment	Graduates Employed in the Field	Placement Rate % Employed in the Field
2021	66	44	43	38	88%
2022	85	58	57	51	89%

You may obtain from the institution a list of the employment positions determined to be in the field for which a student received education and training. Please refer to college catalog or program brochure. The number of 2022 Graduate(s) Employed in Field in includes 3 Graduate(s) that began their employment with that employer more than six months prior to their graduation date. The number of 2021 Graduate(s) Employed in Field in includes 1 Graduate(s) that began their employment with that employer more than six months prior to their graduation date. In each case the graduate attested a material benefit as a result of the completion of the program.

Gainfully Employed Categories

Part-time vs. Full-Time Employment

Calendar Year	Graduate Employed in the Field 20-29 Hours Per Week	Graduates Employed in the Field at Least 30 Hours Per Week	Total Graduates Employed in the Field
2021	6	32	38
2022	6	45	51

Single Position vs. Concurrent Aggregated Position

Calendar Year	Graduate Employed in the Field in a Single Position	Graduates Employed in the Field in Concurrent Aggregated Positions	Total Graduates Employed in the Field
2021	38	0	38
2022	49	2	51



Self-Employed/Freelance Positions

Calendar Year	Graduates Employed who are Self-Employed or Working Freelance	Total Graduates Employed in the Field
2021	0	38
2022	0	51

Institutional Employment

Calendar Year	Graduates Employed in the Field who are Employed by the Institution, an Employer Owned by the Institution, or an Employer who Shares Ownership with the Institution	Total Graduates Employed in the Field
2021	0	38
2022	0	51

Student's Initials	: Date:			
Initial only after y	ou have had sufficien	t time to read an	d understand	the information.

License Examination Passage Rates

Calendar Year	Number of Graduates Taking Exam	Number Who Passed First Available Exam	Number who Failed First Available Exam	Passage Rate
2021	N/A	N/A	N/A	N/A
2022	N/A	N/A	N/A	N/A

Licensure examination passage data is not available from the state agency administering the examination. We are unable to collect data from 58 graduates.

Student's	Initials	: Date:	
Initial only	after y	ou have had suf	ficient time to read and understand the information.



Salary and Wage Information

Annual Salary and Wages Reported for graduates employed in the field

Calendar Year	2021	2022
Graduates Available for Employment	43	57
Graduates Employed in Field	38	51
\$10,001 - \$15,000	0	0
\$15,001 - \$20,000	3	0
\$20,001 - \$25,000	2	0
\$25,001 - \$30,000	9	1
\$30,001 - \$35,000	4	4
\$35,001 - \$40,000	0	1
\$40,001 - \$45,000	0	0
\$45,001 - \$50,000	0	0
\$50,001 - \$55,000	0	0
\$55,001 - \$60,000	0	0
\$60,001 - \$65,000	0	0
\$65,001 - \$70,000	0	0
\$70,001 - \$75,000	0	0
\$75,001 or More	0	0
Salary Not Reported	20	45

A list of sources used to substantiate salary disclosures is available from the school. To obtain this list, please ask an institutional representative.

Student's Initials:	: Date:	
Initial only after y	ou have had sufficient time t	o read and understand the information.



Website: www.carrington.edu

Cost of Educational Program

Total Charges for the program for students completing on time in 2021: \$20,831
Total charges may be higher for students that do not complete on time.
Total Charges for the program for students completing on time in 2022: \$22,477
Total charges may be higher for students that do not complete on time.

Student's Initials:	Date:			
Initial only after vo	ou have had sufficient t	ime to read and ur	nderstand the in	nformation.



Federal Student Loan Debt

Calendar Year	Most recent three year cohort default rate, as reported by the United States Department of Education. 1	The percentage of enrolled students in 2022 and 2021 receiving federal student loans to pay for this program.		The average amount of federal student loan debt of 2022 and 2021 graduates who took out federal student loans at this institution.
2021	3.3%	71%	91%	\$14,680
2022	0%	75%	91%	\$14,504

¹The percentage of students who defaulted on their federal student loans is called the Cohort Default Rate (CDR). It shows the percentage of this school's students who were more than 270 days (9 months) behind on their federal student loans within three years of when the first payment was due. This is the most recent CDR reported by the U.S. Department of Education.

Student's Initials: Date:	
Initial only after you have had sufficient time to read an	d understand the information.
This fact sheet is filed with the Bureau for Private Postsecon information you may have relating to completion rates, place passage rates, this fact sheet contains the information as call	ement rates, starting salaries, or license exam
Any questions a student may have regarding this fact shee the institution may be directed to the Bureau for Private Posuite 225, Sacramento, CA 95834, www.bppe.ca.gov, toll-fit (916) 263-1897.	stsecondary Education at 1747 N. Market Blvd
My signature below certifies that I have read and understant School Performance Fact Sheet was reviewed and discusse enrollment agreement.	
Student Name - Print	_
Student Signature	 Date
School Official	Date Effective: 11/30/202

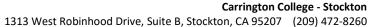


Definitions

- "Number of Students Who Began the Program" means the number of students who began a program who were scheduled to complete the program within 100% of the published program length within the reporting calendar year and excludes all students who cancelled during the cancellation period.
- "Students Available for Graduation" is the number of students who began the program minus the number of students who have died, been incarcerated, or been called to active military duty.
- "Number of On-time Graduates" is the number of students who completed the program within 100% of the published program length within the reporting calendar year.
- "On-time Completion Rate" is the number of on-time graduates divided by the number of students available for graduation.
- "150% Graduates" is the number of students who completed the program within 150% of the program length (includes on-time graduates).
- "150% Completion Rate" is the number of students who completed the program in the reported calendar year within 150% of the published program length, including on-time graduates, divided by the number of students available for graduation.
- "Graduates Available for Employment" means the number of graduates minus the number of graduates unavailable for employment.
- "Graduates Unavailable for Employment" means the graduates who, after graduation, die, become incarcerated, are called to active military duty, are international students that leave the United States or do not have a visa allowing employment in the United States, or are continuing their education in an accredited or bureau-approved postsecondary institution.
- "Graduates Employed in the Field" means graduates who beginning within six months after a student completes the applicable educational program are gainfully employed, whose employment has been reported, and for whom the institution has documented verification of employment. For occupations for which the state requires passing an examination, the six months period begins after the announcement of the examination results for the first examination available after a student completes an applicable educational program.
- "Placement Rate Employed in the Field" is calculated by dividing the number of graduates gainfully employed in the field by the number of graduates available for employment.
- "Number of Graduates Taking Exam" is the number of graduates who took the first available exam in the reported calendar year.
- "First Available Exam Date" is the date for the first available exam after a student completed a program.
- "Passage Rate" is calculated by dividing the number of graduates who passed the exam by the number of graduates who took the reported licensing exam.
- "Number Who Passed First Available Exam" is the number of graduates who took and passed the first available licensing exam after completing the program.
- "Salary" is as reported by graduate or graduate's employer.

Effective: 11/30/2023

©2023 Carrington College. All rights reserved





Website: www.carrington.edu

 "No Salary Information Reported" is the number of graduates for whom, after making reasonable attempts, the school was not able to obtain salary information.



STUDENT'S RIGHT TO CANCEL

Students have the right to cancel the enrollment agreement and obtain a refund of charges paid through attendance at the first class session, or the seventh day after enrollment, whichever is later. If the student has received federal student financial aid funds, the student is entitled to a refund of monies not paid from federal student financial aid program funds.

Cancellation requests must be addressed to the Registrar and presented to Enrollment Services. The notice need not take a particular form but must be signed and dated, show that the applicant no longer wishes to enroll and include the student's contact information (name, address, phone number, email address). Cancellation requests may be hand delivered or submitted by U.S. Mail, email, or fax. If submitted by U.S. Mail, the cancellation is effective on the date postmarked.

Student Name - Print		
Student Signature	 Date	
School Official	 Date	



SCHOOL PERFORMANCE FACT SHEET

CALENDAR YEARS 2021 & 2022

Medical Assisting, Certificate - (36 Weeks)

On-time Completion Rates (Graduation Rates)

Calendar Year	Number of Students Who Began the Program	Students Available for Graduation	Number of On- Time Graduates	On-Time Completion Rate
2021	124	124	45	36%
2022	158	158	62	39%

Student's Initials: _	Date: _			
Initial only after vo	u have had suff	cient time to read	d and understand	the information.

Students Completing Within 150% of Published Program Length

Calendar Year	Number of Students Who Began the Program	Students Available for Graduation	150% Graduates	150% Completion Rate
2021	124	124	60	48%
2022	158	158	86	54%

Student's Initials	s: Date:	
Initial only after v	you have had sufficient	time to read and understand the information.



Job Placement Rates

Calendar Year	Number of Students Who Began the Program	Number of Graduates	Graduates Available for Employment	Graduates Employed in the Field	Placement Rate % Employed in the Field
2021	124	74	71	55	77%
2022	158	92	86	51	59%

You may obtain from the institution a list of the employment positions determined to be in the field for which a student received education and training. Please refer to college catalog or program brochure. The number of 2022 Graduate(s) Employed in Field in includes 1 Graduate(s) that began their employment with that employer more than six months prior to their graduation date. In each case the graduate attested a material benefit as a result of the completion of the program.

Gainfully Employed Categories

Part-time vs. Full-Time Employment

Calendar Year	Graduate Employed in the Field 20-29 Hours Per Week	Graduates Employed in the Field at Least 30 Hours Per Week	Total Graduates Employed in the Field
2021	7	48	55
2022	4	47	51

Single Position vs. Concurrent Aggregated Position

Calendar Year	Graduate Employed in the Field in a Single Position	Graduates Employed in the Field in Concurrent Aggregated Positions	Total Graduates Employed in the Field
2021	53	2	55
2022	46	5	51



Self-Employed/Freelance Positions

Calendar Year	Graduates Employed who are Self-Employed or Working Freelance	Total Graduates Employed in the Field
2021	0	55
2022	0	51

Institutional Employment

Calendar Year	Graduates Employed in the Field who are Employed by the Institution, an Employer Owned by the Institution, or an Employer who Shares Ownership with the Institution	Total Graduates Employed in the Field
2021	0	55
2022	0	51

Student's Initials	: Date:			
Initial only after y	ou have had sufficien	t time to read an	d understand	the information.

License Examination Passage Rates

Calendar Year	Number of Graduates Taking Exam	Number Who Passed First Available Exam	Number who Failed First Available Exam	Passage Rate
2021	N/A	N/A	N/A	N/A
2022	N/A	N/A	N/A	N/A

Licensure examination passage data is not available from the state agency administering the examination. We are unable to collect data from 92 graduates.

Student's	Initials	: Date:	
Initial only	after y	ou have had suf	ficient time to read and understand the information.



Salary and Wage Information

Annual Salary and Wages Reported for graduates employed in the field

Calendar Year	2021	2022
Graduates Available for Employment	71	86
Graduates Employed in Field	55	51
\$10,001 - \$15,000	4	0
\$15,001 - \$20,000	0	0
\$20,001 - \$25,000	2	0
\$25,001 - \$30,000	11	3
\$30,001 - \$35,000	6	2
\$35,001 - \$40,000	2	1
\$40,001 - \$45,000	3	0
\$45,001 - \$50,000	0	0
\$50,001 - \$55,000	0	0
\$55,001 - \$60,000	0	0
\$60,001 - \$65,000	0	0
\$65,001 - \$70,000	0	0
\$70,001 - \$75,000	0	0
\$75,001 or More	0	0
Salary Not Reported	27	45

A list of sources used to substantiate salary disclosures is available from the school. To obtain this list, please ask an institutional representative.

Student's Initials	: Date:	
Initial only after y	ou have had sufficient time	to read and understand the information.



Website: www.carrington.edu

Cost of Educational Program

Total Charges for the program for students completing on time in 2021: \$19,918 Total charges may be higher for students that do not complete on time. Total Charges for the program for students completing on time in 2022: \$20,759 Total charges may be higher for students that do not complete on time.

Student's Initials:	Date:
Initial only after you have h	ad sufficient time to read and understand the information.



Student's Initials:

Federal Student Loan Debt

Calendar Year	Most recent three year cohort default rate, as reported by the United States Department of Education. 1	The percentage of enrolled students in 2022 and 2021 receiving federal student loans to pay for this program.		The average amount of federal student loan debt of 2022 and 2021 graduates who took out federal student loans at this institution.
2021	3.3%	67%	97%	\$14,680
2022	0%	62%	85%	\$14,504

¹The percentage of students who defaulted on their federal student loans is called the Cohort Default Rate (CDR). It shows the percentage of this school's students who were more than 270 days (9 months) behind on their federal student loans within three years of when the first payment was due. This is the most recent CDR reported by the U.S. Department of Education.

Initial only after you have had sufficient time to read and	understand the information.
This fact sheet is filed with the Bureau for Private Postsecond information you may have relating to completion rates, place passage rates, this fact sheet contains the information as call	ment rates, starting salaries, or license exam
Any questions a student may have regarding this fact sheet the institution may be directed to the Bureau for Private Post Suite 225, Sacramento, CA 95834, www.bppe.ca.gov, toll-fre (916) 263-1897.	secondary Education at 1747 N. Market Blvd
My signature below certifies that I have read and understand School Performance Fact Sheet was reviewed and discussed enrollment agreement.	
Student Name - Print	
Student Signature	Date
School Official	Date
	Effective: 11/30/202

Effective: 11/30/2023 ©2023 Carrington College. All rights reserved

Date:




Definitions

- "Number of Students Who Began the Program" means the number of students who began a program who were scheduled to complete the program within 100% of the published program length within the reporting calendar year and excludes all students who cancelled during the cancellation period.
- "Students Available for Graduation" is the number of students who began the program minus the number of students who have died, been incarcerated, or been called to active military duty.
- "Number of On-time Graduates" is the number of students who completed the program within 100% of the published program length within the reporting calendar year.
- "On-time Completion Rate" is the number of on-time graduates divided by the number of students available for graduation.
- "150% Graduates" is the number of students who completed the program within 150% of the program length (includes on-time graduates).
- "150% Completion Rate" is the number of students who completed the program in the reported calendar year within 150% of the published program length, including on-time graduates, divided by the number of students available for graduation.
- "Graduates Available for Employment" means the number of graduates minus the number of graduates unavailable for employment.
- "Graduates Unavailable for Employment" means the graduates who, after graduation, die, become incarcerated, are called to active military duty, are international students that leave the United States or do not have a visa allowing employment in the United States, or are continuing their education in an accredited or bureau-approved postsecondary institution.
- "Graduates Employed in the Field" means graduates who beginning within six months after a student completes the applicable educational program are gainfully employed, whose employment has been reported, and for whom the institution has documented verification of employment. For occupations for which the state requires passing an examination, the six months period begins after the announcement of the examination results for the first examination available after a student completes an applicable educational program.
- "Placement Rate Employed in the Field" is calculated by dividing the number of graduates gainfully employed in the field by the number of graduates available for employment.
- "Number of Graduates Taking Exam" is the number of graduates who took the first available exam
 in the reported calendar year.
- "First Available Exam Date" is the date for the first available exam after a student completed a program.
- "Passage Rate" is calculated by dividing the number of graduates who passed the exam by the number of graduates who took the reported licensing exam.
- "Number Who Passed First Available Exam" is the number of graduates who took and passed the first available licensing exam after completing the program.
- "Salary" is as reported by graduate or graduate's employer.

Effective: 11/30/2023

©2023 Carrington College. All rights reserved





Website: www.carrington.edu

 "No Salary Information Reported" is the number of graduates for whom, after making reasonable attempts, the school was not able to obtain salary information.



STUDENT'S RIGHT TO CANCEL

Students have the right to cancel the enrollment agreement and obtain a refund of charges paid through attendance at the first class session, or the seventh day after enrollment, whichever is later. If the student has received federal student financial aid funds, the student is entitled to a refund of monies not paid from federal student financial aid program funds.

Cancellation requests must be addressed to the Registrar and presented to Enrollment Services. The notice need not take a particular form but must be signed and dated, show that the applicant no longer wishes to enroll and include the student's contact information (name, address, phone number, email address). Cancellation requests may be hand delivered or submitted by U.S. Mail, email, or fax. If submitted by U.S. Mail, the cancellation is effective on the date postmarked.

Student Name - Print		
Student Signature	 Date	
School Official	 Date	



SCHOOL PERFORMANCE FACT SHEET

CALENDAR YEARS 2021 & 2022

Medical Administrative Assistant, Certificate - (36 Weeks)

On-time Completion Rates (Graduation Rates)

Calendar Year	Number of Students Who Began the Program	Students Available for Graduation	Number of On- Time Graduates	On-Time Completion Rate
2021	13	13	3	23%
2022	11	11	1	9%

Student's Initials:	Date:			
Initial only after vo	ou have had sufficient	time to read a	nd understand t	the information.

Students Completing Within 150% of Published Program Length

Calendar Year	Number of Students Who Began the Program	Students Available for Graduation	150% Graduates	150% Completion Rate
2021	13	13	4	31%
2022	11	11	4	36%

Student's Initia	ls: Date:	
Initial only after	you have had sufficien	t time to read and understand the information.



Job Placement Rates

Calendar Year	Number of Students Who Began the Program	Number of Graduates	Graduates Available for Employment	Graduates Employed in the Field	Placement Rate % Employed in the Field
2021	13	7	7	4	57%
2022	11	4	4	4	100%

You may obtain from the institution a list of the employment positions determined to be in the field for which a student received education and training. Please refer to college catalog or program brochure.

Gainfully Employed Categories

Part-time vs. Full-Time Employment

Calendar Year	Graduate Employed in the Field 20-29 Hours Per Week	Graduates Employed in the Field at Least 30 Hours Per Week	Total Graduates Employed in the Field
2021	0	4	4
2022	0	4	4

Single Position vs. Concurrent Aggregated Position

Calendar Year	Graduate Employed in the Field in a Single Position	Graduates Employed in the Field in Concurrent Aggregated Positions	Total Graduates Employed in the Field
2021	4	0	4
2022	3	1	4



Self-Employed/Freelance Positions

Calendar Year	Graduates Employed who are Self-Employed or Working Freelance	Total Graduates Employed in the Field
2021	0	4
2022	0	4

Institutional Employment

Calendar Year	Graduates Employed in the Field who are Employed by the Institution, an Employer Owned by the Institution, or an Employer who Shares Ownership with the Institution	Total Graduates Employed in the Field
2021	0	4
2022	0	4

Student's Initials	: Date:			
Initial only after y	ou have had sufficien	t time to read an	d understand	the information.

License Examination Passage Rates

Calendar Year	Number of Graduates Taking Exam	Number Who Passed First Available Exam	Number who Failed First Available Exam	Passage Rate
2021	N/A	N/A	N/A	N/A
2022	N/A	N/A	N/A	N/A

Licensure examination passage data is not available from the state agency administering the examination. We are unable to collect data from 4 graduates.

Student's	Initials	: Date:	
Initial only	after y	ou have had suf	ficient time to read and understand the information.



Salary and Wage Information

Annual Salary and Wages Reported for graduates employed in the field

Calendar Year	2021	2022
Graduates Available for Employment	7	4
Graduates Employed in Field	4	4
\$10,001 - \$15,000	0	0
\$15,001 - \$20,000	0	0
\$20,001 - \$25,000	0	0
\$25,001 - \$30,000	1	0
\$30,001 - \$35,000	0	0
\$35,001 - \$40,000	1	0
\$40,001 - \$45,000	0	0
\$45,001 - \$50,000	0	0
\$50,001 - \$55,000	0	0
\$55,001 - \$60,000	0	0
\$60,001 - \$65,000	0	0
\$65,001 - \$70,000	0	0
\$70,001 - \$75,000	0	0
\$75,001 or More	0	0
Salary Not Reported	2	4

A list of sources used to substantiate salary disclosures is available from the school. To obtain this list, please ask an institutional representative.

Student's Initials	: Date:		
Initial only after y	ou have had sufficient time	e to read and understand the infor	mation.



Website: www.carrington.edu

Cost of Educational Program

Total Charges for the program for students completing on time in 2021: \$19,282
Total charges may be higher for students that do not complete on time.
Total Charges for the program for students completing on time in 2022: \$20,561
Total charges may be higher for students that do not complete on time.

Student's Initials:	Date:
Initial only after you have h	ad sufficient time to read and understand the information.



Student's Initials: _____ Date: ____

Federal Student Loan Debt

Calendar Year	Most recent three year cohort default rate, as reported by the United States Department of Education. 1	The percentage of enrolled students in 2022 and 2021 receiving federal student loans to pay for this program.		The average amount of federal student loan debt of 2022 and 2021 graduates who took out federal student loans at this institution.
2021	3.3%	46%	100%	\$14,680
2022	0%	55%	100%	\$14,504

¹The percentage of students who defaulted on their federal student loans is called the Cohort Default Rate (CDR). It shows the percentage of this school's students who were more than 270 days (9 months) behind on their federal student loans within three years of when the first payment was due. This is the most recent CDR reported by the U.S. Department of Education.


Initial only after you have had sufficient time to read and	understand the information.
This fact sheet is filed with the Bureau for Private Postsecon- information you may have relating to completion rates, place passage rates, this fact sheet contains the information as cal	ment rates, starting salaries, or license exam
Any questions a student may have regarding this fact sheet the institution may be directed to the Bureau for Private Post Suite 225, Sacramento, CA 95834, www.bppe.ca.gov, toll-fre (916) 263-1897.	tsecondary Education at 1747 N. Market Blvd
My signature below certifies that I have read and understand School Performance Fact Sheet was reviewed and discusse enrollment agreement.	
Student Name - Print	
Student Signature	Date
School Official	Date
	Effective: 11/30/202



Definitions

- "Number of Students Who Began the Program" means the number of students who began a program who were scheduled to complete the program within 100% of the published program length within the reporting calendar year and excludes all students who cancelled during the cancellation period.
- "Students Available for Graduation" is the number of students who began the program minus the number of students who have died, been incarcerated, or been called to active military duty.
- "Number of On-time Graduates" is the number of students who completed the program within 100% of the published program length within the reporting calendar year.
- "On-time Completion Rate" is the number of on-time graduates divided by the number of students available for graduation.
- "150% Graduates" is the number of students who completed the program within 150% of the program length (includes on-time graduates).
- "150% Completion Rate" is the number of students who completed the program in the reported calendar year within 150% of the published program length, including on-time graduates, divided by the number of students available for graduation.
- "Graduates Available for Employment" means the number of graduates minus the number of graduates unavailable for employment.
- "Graduates Unavailable for Employment" means the graduates who, after graduation, die, become incarcerated, are called to active military duty, are international students that leave the United States or do not have a visa allowing employment in the United States, or are continuing their education in an accredited or bureau-approved postsecondary institution.
- "Graduates Employed in the Field" means graduates who beginning within six months after a student completes the applicable educational program are gainfully employed, whose employment has been reported, and for whom the institution has documented verification of employment. For occupations for which the state requires passing an examination, the six months period begins after the announcement of the examination results for the first examination available after a student completes an applicable educational program.
- "Placement Rate Employed in the Field" is calculated by dividing the number of graduates gainfully employed in the field by the number of graduates available for employment.
- "Number of Graduates Taking Exam" is the number of graduates who took the first available exam
 in the reported calendar year.
- "First Available Exam Date" is the date for the first available exam after a student completed a program.
- "Passage Rate" is calculated by dividing the number of graduates who passed the exam by the number of graduates who took the reported licensing exam.
- "Number Who Passed First Available Exam" is the number of graduates who took and passed the first available licensing exam after completing the program.
- "Salary" is as reported by graduate or graduate's employer.

Effective: 11/30/2023





Website: www.carrington.edu

 "No Salary Information Reported" is the number of graduates for whom, after making reasonable attempts, the school was not able to obtain salary information.



STUDENT'S RIGHT TO CANCEL

Students have the right to cancel the enrollment agreement and obtain a refund of charges paid through attendance at the first class session, or the seventh day after enrollment, whichever is later. If the student has received federal student financial aid funds, the student is entitled to a refund of monies not paid from federal student financial aid program funds.

Cancellation requests must be addressed to the Registrar and presented to Enrollment Services. The notice need not take a particular form but must be signed and dated, show that the applicant no longer wishes to enroll and include the student's contact information (name, address, phone number, email address). Cancellation requests may be hand delivered or submitted by U.S. Mail, email, or fax. If submitted by U.S. Mail, the cancellation is effective on the date postmarked.

Student Name - Print		
Student Signature	 Date	
School Official	 Date	



SCHOOL PERFORMANCE FACT SHEET

CALENDAR YEARS 2021 & 2022

Veterinary Technology, Associate of Science - (80 Weeks)

On-time Completion Rates (Graduation Rates)

Calendar Year	Number of Students Who Began the Program	Students Available for Graduation	Number of On- Time Graduates	On-Time Completion Rate
2021	68	68	16	24%
2022	92	92	15	16%

Student's Initials:	Date:			
Initial only after yo	ou have had sufficien	t time to read and	d understand	the information.

Students Completing Within 150% of Published Program Length

Calendar Year	Number of Students Who Began the Program	Students Available for Graduation	150% Graduates	150% Completion Rate
2019	90	90	40	44%
2020	42	42	16	38%
2021	68	68	18	26%
2022	92	92	28	30%

Student's	Initials	s: D)ate:		_		
Initial only	after y	you have had	d sufficient	time to read	and unde	rstand the	e information.



Job Placement Rates

Calendar Year	Number of Students Who Began the Program	Number of Graduates	Graduates Available for Employment	Graduates Employed in the Field	Placement Rate % Employed in the Field
2021	68	20	20	18	90%
2022	92	28	28	24	86%

You may obtain from the institution a list of the employment positions determined to be in the field for which a student received education and training. Please refer to college catalog or program brochure. The number of 2022 Graduate(s) Employed in Field in includes 14 Graduate(s) that began their employment with that employer more than six months prior to their graduation date. The number of 2021 Graduate(s) Employed in Field in includes 9 Graduate(s) that began their employment with that employer more than six months prior to their graduation date. In each case the graduate attested a material benefit as a result of the completion of the program.

Gainfully Employed Categories

Part-time vs. Full-Time Employment

Calendar Year	Graduate Employed in the Field 20-29 Hours Per Week	Graduates Employed in the Field at Least 30 Hours Per Week	Total Graduates Employed in the Field
2021	1	17	18
2022	3	21	24

Single Position vs. Concurrent Aggregated Position

Calendar Year	Graduate Employed in the Field in a Single Position	Graduates Employed in the Field in Concurrent Aggregated Positions	Total Graduates Employed in the Field
2021	18	0	18
2022	24	0	24



Self-Employed/Freelance Positions

Calendar Year	Graduates Employed who are Self-Employed or Working Freelance	Total Graduates Employed in the Field
2021	0	18
2022	0	24

Institutional Employment

Calendar Year	Graduates Employed in the Field who are Employed by the Institution, an Employer Owned by the Institution, or an Employer who Shares Ownership with the Institution	Total Graduates Employed in the Field
2021	0	18
2022	0	24

Student's Initials	: Date:			
Initial only after y	ou have had sufficien	t time to read an	d understand	the information.

License Examination Passage Rates

Calendar Year	Number of Graduates Taking Exam	Number Who Passed First Available Exam	Number who Failed First Available Exam	Passage Rate
2021	N/A	N/A	N/A	N/A
2022	N/A	N/A	N/A	N/A

Licensure examination passage data is not available from the state agency administering the examination. We are unable to collect data from 28 graduates.

Student's	Initials	: Date:	
Initial only	after y	ou have had suff	icient time to read and understand the information.



Salary and Wage Information

Annual Salary and Wages Reported for graduates employed in the field

Calendar Year	2021	2022
Graduates Available for Employment	20	28
Graduates Employed in Field	18	24
\$10,001 - \$15,000	0	0
\$15,001 - \$20,000	0	0
\$20,001 - \$25,000	1	0
\$25,001 - \$30,000	3	2
\$30,001 - \$35,000	1	2
\$35,001 - \$40,000	0	2
\$40,001 - \$45,000	1	0
\$45,001 - \$50,000	1	0
\$50,001 - \$55,000	0	0
\$55,001 - \$60,000	0	0
\$60,001 - \$65,000	0	0
\$65,001 - \$70,000	0	0
\$70,001 - \$75,000	0	0
\$75,001 or More	0	0
Salary Not Reported	11	18

A list of sources used to substantiate salary disclosures is available from the school. To obtain this list, please ask an institutional representative.

Student's Initials:	Date:	
Initial only after you	have had sufficient t	time to read and understand the information.



Website: www.carrington.edu

Cost of Educational Program

Student's Initials: Initial only after you have	Date: had sufficient time to read and understand the information.
0 1 0	am for students completing on time in 2022: \$39,950 er for students that do not complete on time.
0 , 0	er for students that do not complete on time.
0 1 0	am for students completing on time in 2021: \$36,919



Student's Initials:

Federal Student Loan Debt

Calendar Year	Most recent three year cohort default rate, as reported by the United States Department of Education. 1	The percentage of enrolled students in 2022 and 2021 receiving federal student loans to pay for this program.		The average amount of federal student loan debt of 2022 and 2021 graduates who took out federal student loans at this institution.
2021	3.3%	60%	80%	\$14,680
2022	0%	72%	93%	\$14,504

¹The percentage of students who defaulted on their federal student loans is called the Cohort Default Rate (CDR). It shows the percentage of this school's students who were more than 270 days (9 months) behind on their federal student loans within three years of when the first payment was due. This is the most recent CDR reported by the U.S. Department of Education.

Date:

Initial only after you have had sufficient time to read and	understand the information.
This fact sheet is filed with the Bureau for Private Postsecond information you may have relating to completion rates, place passage rates, this fact sheet contains the information as call	ment rates, starting salaries, or license exam
Any questions a student may have regarding this fact sheet the institution may be directed to the Bureau for Private Post Suite 225, Sacramento, CA 95834, www.bppe.ca.gov, toll-fre (916) 263-1897.	secondary Education at 1747 N. Market Blvd
My signature below certifies that I have read and understand School Performance Fact Sheet was reviewed and discusse enrollment agreement.	
Student Name - Print	
Student Signature	Date
School Official	Date
	Effective: 11/30/202



Definitions

- "Number of Students Who Began the Program" means the number of students who began a program who were scheduled to complete the program within 100% of the published program length within the reporting calendar year and excludes all students who cancelled during the cancellation period.
- "Students Available for Graduation" is the number of students who began the program minus the number of students who have died, been incarcerated, or been called to active military duty.
- "Number of On-time Graduates" is the number of students who completed the program within 100% of the published program length within the reporting calendar year.
- "On-time Completion Rate" is the number of on-time graduates divided by the number of students available for graduation.
- "150% Graduates" is the number of students who completed the program within 150% of the program length (includes on-time graduates).
- "150% Completion Rate" is the number of students who completed the program in the reported calendar year within 150% of the published program length, including on-time graduates, divided by the number of students available for graduation.
- "Graduates Available for Employment" means the number of graduates minus the number of graduates unavailable for employment.
- "Graduates Unavailable for Employment" means the graduates who, after graduation, die, become incarcerated, are called to active military duty, are international students that leave the United States or do not have a visa allowing employment in the United States, or are continuing their education in an accredited or bureau-approved postsecondary institution.
- "Graduates Employed in the Field" means graduates who beginning within six months after a student completes the applicable educational program are gainfully employed, whose employment has been reported, and for whom the institution has documented verification of employment. For occupations for which the state requires passing an examination, the six months period begins after the announcement of the examination results for the first examination available after a student completes an applicable educational program.
- "Placement Rate Employed in the Field" is calculated by dividing the number of graduates gainfully employed in the field by the number of graduates available for employment.
- "Number of Graduates Taking Exam" is the number of graduates who took the first available exam
 in the reported calendar year.
- "First Available Exam Date" is the date for the first available exam after a student completed a program.
- "Passage Rate" is calculated by dividing the number of graduates who passed the exam by the number of graduates who took the reported licensing exam.
- "Number Who Passed First Available Exam" is the number of graduates who took and passed the first available licensing exam after completing the program.
- "Salary" is as reported by graduate or graduate's employer.

Effective: 11/30/2023



Website: www.carrington.edu

• "No Salary Information Reported" is the number of graduates for whom, after making reasonable attempts, the school was not able to obtain salary information.

Effective: 11/30/2023 ©2023 Carrington College. All rights reserved

CC STO VT AS Page 8 of 9



STUDENT'S RIGHT TO CANCEL

Students have the right to cancel the enrollment agreement and obtain a refund of charges paid through attendance at the first class session, or the seventh day after enrollment, whichever is later. If the student has received federal student financial aid funds, the student is entitled to a refund of monies not paid from federal student financial aid program funds.

Cancellation requests must be addressed to the Registrar and presented to Enrollment Services. The notice need not take a particular form but must be signed and dated, show that the applicant no longer wishes to enroll and include the student's contact information (name, address, phone number, email address). Cancellation requests may be hand delivered or submitted by U.S. Mail, email, or fax. If submitted by U.S. Mail, the cancellation is effective on the date postmarked.

Student Name - Print	
Student Signature	Date
School Official	