



601 S. Milliken Avenue, Suite A, Ontario CA 91761 (909) 321-5778 www.healthstafftraining.com

SCHOOL PERFORMANCE FACT SHEET CALENDAR YEARS 2020 & 2021 ONTARIO, SANTA ANA, & ONLINE Administrative Medical Assistant – 600 Hours / 25 Weeks

On-time Completion Rates (Graduation Rates)

Calendar Year	Number of Students who Began the Program	Students Available for Graduation	Number of On-time Graduates	On-time Completion Rate
2020	5	5	4	80%
2021	17	17	3	18%

Includes data for two calendar years prior to reporting

Student's Initials:

Initial only after you have had sufficient time to read and understand the information.

Date:

Students Completing Within 150% of the Published Program Length

Calendar Year	Number of Students Who Began the Program	Students Available for Graduation	150% Graduates	150% Completion Rate
2020	5	5	5	100%
2021	17	17	4	24%

Student's Initials:______ Date:_____ Initial only after you have had sufficient time to read and understand the information.



601 S. Milliken Avenue, Suite A, Ontario CA 91761 (909) 321-5778 www.healthstafftraining.com

Job Placement Rates (includes data for two calendar years prior to reporting)

Calendar Year	Number of Students Who Began the Program	Number of Graduates	Graduates Available for Employment	Graduates Employed in the Field	Placement Rate % Employed in Field
2020	5	5	5	3	60%
2021	17	4	4	3	75%

You may obtain from the institution a list of the employment positions determined to be in the field for which a student received education and training. (Please contact Director of Placement, HealthStaff Training Institute.)

Gainfully Employed Categories includes data for two calendar years prior to reporting)

Part Time vs. Full Time Employment

Calendar Year	Graduates Employed in the field 20 to 29 hours per week	Graduates Employed in the field at least 30 hours per week	Total Graduates Employed in the Field
2020	0	3	3
2021	0	3	3

Single Position vs. Concurrent Aggregated Positions

Calendar Year	Graduates Employed in the field in a single position	Graduates Employed in the field in concurrent aggregated positions	Total Graduates Employed in the Field
2020	3	0	3
2021	3	0	3

Self-Employed/Freelance Positions

Calendar Year	Graduates Employed who are self-employed or working freelance	Total Graduates Employed in the Field
2020	0	3
2021	0	3



601 S. Milliken Avenue, Suite A, Ontario CA 91761 (909) 321-5778 www.healthstafftraining.com

Institutional Employment

Calendar Year	Graduates Employed in the field who are employed by the institution, an employer owned by the institution, or an employer who shares ownership with the institution	Total Graduates Employed in the Field
2020	0	3
2021	0	3

Student's Initials:

Date:

Initial only after you have had sufficient time to read and understand the information.

License Examination Passage Rates (includes data for two calendar years prior to reporting)

Grad	nber of duates in dar Year	Number of Students Taking Exam	Number Who Passed First Available Exam	Number Who Failed First Available Exam	Passage Rate
2020	N/A	N/A	N/A	N/A	N/A
2021	N/A	N/A	N/A	N/A	N/A

Student's Initials: Date:

Date:

Initial only after you have had sufficient time to read and understand the information.

Salary and Wage Information (includes data for two calendar years prior to reporting)

Annual salary and wages reported for graduates employed in the field.

Calendar Year	Graduates Available for Employmen t	Graduates Employed in Field	\$20,000 - \$25,000	\$25,001 - \$30,000	\$30,001 - \$35,000	\$35,001 - \$40,000	\$40,001 - \$45,000	\$45,001 - \$50,000	No Salary Inform- ation Reported
2020	5	3	0	0	1	2	0	0	0
2021	4	3	0	0	0	2	1	0	0

A list of sources used to substantiate salary disclosure is available from the school. (Please contact your Admission Director.)

Student's Initials:



601 S. Milliken Avenue, Suite A, Ontario CA 91761 (909) 321-5778 www.healthstafftraining.com

Cost of Educational Program

Total charges for the <u>Administrative Medical Assistant</u> program for students completing on-time in 2020: <u>\$4,995.00</u>. Additional charges may be incurred if the program is not completed on-time.

Total charges for the <u>Administrative Medical Assistant</u> program for students completing on-time in 2021: <u>\$5,595.00</u>. Additional charges may be incurred if the program is not completed on-time.

Student's Initials:______ Date:_____ Initial only after you have had sufficient time to read and understand the information.

Federal Student Loan Debt

Students at HealthStaff Training Institute are not eligible for federal student loans. This institution does not meet the U.S. Department of Education criteria that would allow its students to participate in federal student aid programs.

Student's Initials:______ Date:_____ Initial only after you have had sufficient time to read and understand the information.

This fact sheet is filed with the Bureau for Private Postsecondary Education. Regardless of any information you may have relating to completion rates, placement rates, starting salaries, or license exam passage rates, this fact sheet contains the information as calculated pursuant to state law.

Any question a student may have regarding this fact sheet may have not been satisfactory answered by the institution may be directed to Bureau for Private Postsecondary Education at 1747 North Market Blvd., Suite 225, Sacramento, CA 95834, <u>www.bppe.ca.gov</u>, toll-free telephone number (888) 370-7589 or fax (916) 263-1897.

Student Name - Print

Student Signature

<mark>Date</mark>

School Official

Date



601 S. Milliken Avenue, Suite A, Ontario CA 91761 (909) 321-5778 www.healthstafftraining.com

Definitions

- "Number of Students Who Began the Program" means the number of students who began a program who were scheduled to complete the program within 100% of the published program length within the reporting calendar year and excludes all students who cancelled during the cancellation period.
- "Students Available for Graduation" is the number of students who began the program minus the number of students who have died, been incarcerated, or been called to active military duty.
- "Number of On-time Graduates" is the number of students who completed the program within 100% of the published program length within the reporting calendar year.
- "On-time Completion Rate" is the number of on-time graduates divided by the number of students available for graduation.
- "150% Graduates" is the number of students who completed the program within 150% of the program length (includes on-time graduates).
- "150% Completion Rate" is the number of students who completed the program in the reported calendar year within 150% of the published program length, including on-time graduates, divided by the number of students available for graduation.
- "Graduates Available for Employment" means the number of graduates minus the number of graduates unavailable for employment.
- "Graduates Unavailable for Employment" means the graduates who, after graduation, die, become incarcerated, are called to active military duty, are international students that leave the United States or do not have a visa allowing employment in the United States, or are continuing their education in an accredited or bureau-approved postsecondary institution.
- "Graduates Employed in the Field" means graduates who beginning within six months after a student completes the applicable educational program are gainfully employed, whose employment has been reported, and for whom the institution has documented verification of employment. For occupations for which the state requires passing an examination, the six months period begins after the announcement of the examination results for the first examination available after a student completes an applicable educational program.
- "Placement Rate Employed in the Field" is calculated by dividing the number of graduates gainfully employed in the field by the number of graduates available for employment.
- "Number of Graduates Taking Exam" is the number of graduates who took the first available exam in the reported calendar year.
- "First Available Exam Date" is the date for the first available exam after a student completed a program.
- "Passage Rate" is calculated by dividing the number of graduates who passed the exam by the number of graduates who took the reported licensing exam.
- "Number Who Passed First Available Exam" is the number of graduates who took and passed the first available licensing exam after completing the program.
- "Salary" is as reported by graduate or graduate's employer.
- "No Salary Information Reported" is the number of graduates for whom, after making reasonable attempts, the school was not able to obtain salary information.



STUDENT'S RIGHT TO CANCEL

A student has the right to cancel his or her enrollment agreement for a program of instruction, without any penalty or obligations, through attendance at the first class session, or the seventh day after enrollment, whichever is later. After the end of the cancellation period, the student also has the right to stop school at any time, and has the right to receive a pro rata refund if the student has completed 60% or less of the program.

Cancellation may occur when the student provides a written notice of cancellation to the school, or by the student's conduct, including, but not necessarily limited to, a student's lack of attendance. The written notice of cancellation, if sent by mail, is effective when deposited in the mail properly addressed with proper postage. The written notice of cancellation need not take any particular form and, however expressed, it is effective if it shows that the student no longer wishes to be bound by the Enrollment Agreement. Enrollment time is defined as the time between the actual starting date and the date of the student's last day of physical attendance in school. The student's refund rights are described in the contract. If the school closes before you graduate, you may be entitled to a refund. Contact the Bureau for Private Postsecondary Education at the address and phone number printed on page 8 of this School Performance Fact Sheet.





601 S. Milliken Avenue, Suite A, Ontario, CA 91761 (909) 321-5778 www.healthstafftraining.com

SCHOOL PERFORMANCE FACT SHEET CALENDAR YEARS 2020 & 2021 **ONTARIO, SANTA ANA, & ONLINE**

Clinical & Administrative Medical Assistant – 930 Hours / 36 Weeks

On-time Completion Rates (Graduation Rates)

Includes data for two calendar years prior to reporting

Calendar Year	Number of Students who Began the Program	Students Available for Graduation	Number of On-time Graduates	On-time Completion Rate
2020	20	20	14	70%
2021	35	35	14	40%

Student's Initials: Date:

Initial only after you have had sufficient time to read and understand the information.

Students Completing Within 150% of the Published Program Length

Calendar Year	Number of Students Who Began the Program	Students Available for Graduation	150% Graduates	150% Completion Rate
2020	20	20	18	90%
2021	35	35	16	46%

Student's Initials: Date:



Job Placement Rates (includes data for two calendar years prior to reporting)

Calendar Year	Number of Students Who Began the Program	Number of Graduates	Graduates Available for Employment	Graduates Employed in the Field	Placement Rate % Employed in Field
2020	20	20	20	15	75%
2021	35	16	16	14	88%

You may obtain from the institution a list of the employment positions determined to be in the field for which a student received education and training. (Please contact Director of Placement, HealthStaff Training Institute)

Gainfully Employed Categories includes data for two calendar years prior to reporting)

Part Time vs. Full Time Employment

Calendar Year	Graduates Employed in the field 20 to 29 hours per week	Graduates Employed in the field at least 30 hours per week	Total Graduates Employed in the Field
2020	2	13	15
2021	1	13	14

Single Position vs. Concurrent Aggregated Positions

Calendar Year	Graduates Employed in the field in a single position	Graduates Employed in the field in concurrent aggregated positions	Total Graduates Employed in the Field
2020	15	0	15
2021	14	0	14

Self-Employed/Freelance Positions

Calendar Year	Graduates Employed who are self-employed or working freelance	Total Graduates Employed in the Field
2020	0	15
2021	0	14



Institutional Employment

Calendar Year	Graduates Employed in the field who are employed by the institution, an employer owned by the institution, or an employer who shares ownership with the institution	Total Graduates Employed in the Field
2020	0	15
2021	0	14

Student's Initials: Date:

Initial only after you have had sufficient time to read and understand the information.

License Examination Passage Rates (includes data for two calendar years prior to reporting)

Gra	nber of duates in dar Year	Number of Students Taking Exam	Number Who Passed First Available Exam	Number Who Failed First Available Exam	Passage Rate
2020	N/A	N/A	N/A	N/A	N/A
2021	N/A	N/A	N/A	N/A	N/A

Student's Initials: Date:

Initial only after you have had sufficient time to read and understand the information.

Salary and Wage Information (includes data for two calendar years prior to reporting)

Calendar Year	Graduates Available for Employmen t	Graduates Employed in Field	\$20,000 - \$25,000	\$25,001 - \$30,000	\$30,001 - \$35,000	\$35,001 - \$40,000	\$40,001 - \$45,000	\$45,001 - \$50,000	No Salary Inform- ation Reported
2020	20	15	0	0	3	7	2	0	3
2021	35	14	0	0	2	6	2	0	4

Annual salary and wages reported for graduates employed in the field.

A list of sources used to substantiate salary disclosure is available from the school. (Please contact your Admission Director)

Student's Initials: Date: Initial only after you have had sufficient time to read and understand the information.



601 S. Milliken Avenue, Suite A, Ontario, CA 91761 (909) 321-5778 www.healthstafftraining.com

Cost of Educational Program

Total charges for the <u>Clinical & Administrative Medical Assistant</u> program for students completing on-time in 2020: <u>\$6,995.00</u>. Additional charges may be incurred if the program is not completed on-time.

Total charges for the <u>Clinical & Administrative Medical Assistant</u> program for students completing on-time in 2021: <u>\$7,995.00</u>. Additional charges may be incurred if the program is not completed on-time.

Student's Initials: _____ Date: _____

Initial only after you have had sufficient time to read and understand the information.

Federal Student Loan Debt

Students at HealthStaff Training Institute are not eligible for federal student loans. This institution does not meet the U.S. Department of Education criteria that would allow its students to participate in federal student aid programs.

Student's Initials:______ Date:____

Initial only after you have had sufficient time to read and understand the information.

This fact sheet is filed with the Bureau for Private Postsecondary Education. Regardless of any information you may have relating to completion rates, placement rates, starting salaries, or license exam passage rates, this fact sheet contains the information as calculated pursuant to state law.

Any question a student may have regarding this fact sheet may have not been satisfactory answered by the institution may be directed to Bureau for Private Postsecondary Education at 1747 North Market Blvd., Suite 225, Sacramento, CA 95834, <u>www.bppe.ca.gov</u>, toll-free telephone number (888) 370-7589 or fax (916) 263-1897.

<mark>Student Name - Print</mark>

<mark>Student Signature</mark>

<mark>Date</mark>

School Official

Date



601 S. Milliken Avenue, Suite A, Ontario, CA 91761 (909) 321-5778 www.healthstafftraining.com

Definitions

- "Number of Students Who Began the Program" means the number of students who began a program who were scheduled to complete the program within 100% of the published program length within the reporting calendar year and excludes all students who cancelled during the cancellation period.
- "Students Available for Graduation" is the number of students who began the program minus the number of students who have died, been incarcerated, or been called to active military duty.
- "Number of On-time Graduates" is the number of students who completed the program within 100% of the published program length within the reporting calendar year.
- "On-time Completion Rate" is the number of on-time graduates divided by the number of students available for graduation.
- "150% Graduates" is the number of students who completed the program within 150% of the program length (includes on-time graduates).
- "150% Completion Rate" is the number of students who completed the program in the reported calendar year within 150% of the published program length, including on-time graduates, divided by the number of students available for graduation.
- "Graduates Available for Employment" means the number of graduates minus the number of graduates unavailable for employment.
- "Graduates Unavailable for Employment" means the graduates who, after graduation, die, become incarcerated, are called to active military duty, are international students that leave the United States or do not have a visa allowing employment in the United States, or are continuing their education in an accredited or bureau-approved postsecondary institution.
- "Graduates Employed in the Field" means graduates who beginning within six months after a student completes the applicable educational program are gainfully employed, whose employment has been reported, and for whom the institution has documented verification of employment. For occupations for which the state requires passing an examination, the six months period begins after the announcement of the examination results for the first examination available after a student completes an applicable educational program.
- "Placement Rate Employed in the Field" is calculated by dividing the number of graduates gainfully employed in the field by the number of graduates available for employment.
- "Number of Graduates Taking Exam" is the number of graduates who took the first available exam in the reported calendar year.
- "First Available Exam Date" is the date for the first available exam after a student completed a program.
- "Passage Rate" is calculated by dividing the number of graduates who passed the exam by the number of graduates who took the reported licensing exam.
- "Number Who Passed First Available Exam" is the number of graduates who took and passed the first available licensing exam after completing the program.
- "Salary" is as reported by graduate or graduate's employer.
- "No Salary Information Reported" is the number of graduates for whom, after making reasonable attempts, the school was not able to obtain salary information.



STUDENT'S RIGHT TO CANCEL

A student has the right to cancel his or her enrollment agreement for a program of instruction, without any penalty or obligations, through attendance at the first class session, or the seventh day after enrollment, whichever is later. After the end of the cancellation period, the student also has the right to stop school at any time, and has the right to receive a pro rata refund if the student has completed 60% or less of the program.

Cancellation may occur when the student provides a written notice of cancellation to the school, or by the student's conduct, including, but not necessarily limited to, a student's lack of attendance. The written notice of cancellation, if sent by mail, is effective when deposited in the mail properly addressed with proper postage. The written notice of cancellation need not take any particular form and, however expressed, it is effective if it shows that the student no longer wishes to be bound by the Enrollment Agreement. Enrollment time is defined as the time between the actual starting date and the date of the student's last day of physical attendance in school. The student's refund rights are described in the contract. If the school closes before you graduate, you may be entitled to a refund. Contact the Bureau for Private Postsecondary Education at the address and phone number printed on page 8 of this School Performance Fact Sheet.





601 S. Milliken Avenue, Suite A, Ontario CA 91761 (909) 321-5778 www.healthstafftraining.com

SCHOOL PERFORMANCE FACT SHEET CALENDAR YEARS 2020 & 2021 **ONTARIO, SANTA ANA, & ONLINE** Clinical Medical Assistant – 600 Hours / 25 Weeks

On-time Completion Rates (Graduation Rates)

Calendar Year	Number of Students who Began the Program	Students Available for Graduation	Number of On-time Graduates	On-time Completion Rate
2020	12	12	7	58%
2021	26	26	9	35%

Includes data for two calendar years prior to reporting

Student's Initials: Date:

Initial only after you have had sufficient time to read and understand the information.

Students Completing Within 150% of the Published Program Length

Calendar Year	Number of Students Who Began the Program	Students Available for Graduation	150% Graduates	150% Completion Rate
2020	12	12	10	83%
2021	26	26	12	46%

Student's Initials: Date: Initial only after you have had sufficient time to read and understand the information.



Job Placement Rates (includes data for two calendar years prior to reporting)

Calendar Year	Number of Students Who Began the Program	Number of Graduates	Graduates Available for Employment	Graduates Employed in the Field	Placement Rate % Employed in Field
2020	12	10	10	9	90%
2021	26	12	12	9	75%

You may obtain from the institution a list of the employment positions determined to be in the field for which a student received education and training. (Please contact Director of Placement, HealthStaff Training Institute.)

Gainfully Employed Categories includes data for two calendar years prior to reporting)

Part Time vs. Full Time Employment

Calendar Year	Graduates Employed in the field 20 to 29 hours per week	Graduates Employed in the field at least 30 hours per week	Total Graduates Employed in the Field
2020	1	8	9
2021	0	9	9

Single Position vs. Concurrent Aggregated Positions

Calendar Year	Graduates Employed in the field in a single position	Graduates Employed in the field in concurrent aggregated positions	Total Graduates Employed in the Field
2020	9	0	9
2021	9	0	9

Self-Employed/Freelance Positions

Calendar Year	Graduates Employed who are self-employed or working freelance	Total Graduates Employed in the Field
2020	0	9
2021	0	9



601 S. Milliken Avenue, Suite A, Ontario CA 91761 (909) 321-5778 www.healthstafftraining.com

Institutional Employment

Calendar Year	Graduates Employed in the field who are employed by the institution, an employer owned by the institution, or an employer who shares ownership with the institution	Total Graduates Employed in the Field
2020	0	9
2021	0	9

Student's Initials: Date:

Initial only after you have had sufficient time to read and understand the information.

License Examination Passage Rates (includes data for two calendar years prior to reporting)

Number of Graduates in Calendar Year		Number of Students Taking Exam	Number Who Passed First Available Exam	Number Who Failed First Available Exam	Passage Rate
2020	N/A	N/A	N/A	N/A	N/A
2021	N/A	N/A	N/A	N/A	N/A

Student's Initials: Date:

Initial only after you have had sufficient time to read and understand the information.

Salary and Wage Information (includes data for two calendar years prior to reporting)

Calendar Year	Graduates Available for Employmen t	Graduates Employed in Field	\$20,000 - \$25,000	\$25,001 - \$30,000	\$30,001 - \$35,000	\$35,001 - \$40,000	\$40,001 - \$45,000	\$45,001 - \$50,000	No Salary Inform- ation Reported
		-	-	-		_	-	-	-
2020	12	9	0	0	3	4	0	0	2

Annual salary and wages reported for graduates employed in the field.

A list of sources used to substantiate salary disclosure is available from the school. (Please contact your Admission Director.)

Student's Initials: Date:



(909) 321-5778 www.healthstafftraining.com

Cost of Educational Program

Total charges for the <u>Clinical Medical Assistant</u> program for students completing on-time in 2020: <u>\$6,395.00</u>. Additional charges may be incurred if the program is not completed on-time.

Total charges for the <u>Clinical Medical Assistant</u> program for students completing on-time in 2021: <u>\$6,995.00</u>. Additional charges may be incurred if the program is not completed on-time.

Student's Initials:______ Date:_____ Initial only after you have had sufficient time to read and understand the information.

Federal Student Loan Debt

Students at HealthStaff Training Institute are not eligible for federal student loans. This institution does not meet the U.S. Department of Education criteria that would allow its students to participate in federal student aid programs.

Student's Initials:______ Date:

Initial only after you have had sufficient time to read and understand the information.

This fact sheet is filed with the Bureau for Private Postsecondary Education. Regardless of any information you may have relating to completion rates, placement rates, starting salaries, or license exam passage rates, this fact sheet contains the information as calculated pursuant to state law.

Any question a student may have regarding this fact sheet may have not been satisfactory answered by the institution may be directed to Bureau for Private Postsecondary Education at 1747 North Market Blvd., Suite 225, Sacramento, CA 95834, <u>www.bppe.ca.gov</u>, toll-free telephone number (888) 370-7589 or fax (916) 263-1897.

Student Name - Print

Student Signature

School Official

Date

Date



601 S. Milliken Avenue, Suite A, Ontario CA 91761 (909) 321-5778 www.healthstafftraining.com

Definitions

- "Number of Students Who Began the Program" means the number of students who began a program who were scheduled to complete the program within 100% of the published program length within the reporting calendar year and excludes all students who cancelled during the cancellation period.
- "Students Available for Graduation" is the number of students who began the program minus the number of students who have died, been incarcerated, or been called to active military duty.
- "Number of On-time Graduates" is the number of students who completed the program within 100% of the published program length within the reporting calendar year.
- "On-time Completion Rate" is the number of on-time graduates divided by the number of students available for graduation.
- "150% Graduates" is the number of students who completed the program within 150% of the program length (includes on-time graduates).
- "150% Completion Rate" is the number of students who completed the program in the reported calendar year within 150% of the published program length, including on-time graduates, divided by the number of students available for graduation.
- "Graduates Available for Employment" means the number of graduates minus the number of graduates unavailable for employment.
- "Graduates Unavailable for Employment" means the graduates who, after graduation, die, become incarcerated, are called to active military duty, are international students that leave the United States or do not have a visa allowing employment in the United States, or are continuing their education in an accredited or bureau-approved postsecondary institution.
- "Graduates Employed in the Field" means graduates who beginning within six months after a student completes the applicable educational program are gainfully employed, whose employment has been reported, and for whom the institution has documented verification of employment. For occupations for which the state requires passing an examination, the six months period begins after the announcement of the examination results for the first examination available after a student completes an applicable educational program.
- "Placement Rate Employed in the Field" is calculated by dividing the number of graduates gainfully employed in the field by the number of graduates available for employment.
- "Number of Graduates Taking Exam" is the number of graduates who took the first available exam in the reported calendar year.
- "First Available Exam Date" is the date for the first available exam after a student completed a program.
- "Passage Rate" is calculated by dividing the number of graduates who passed the exam by the number of graduates who took the reported licensing exam.
- "Number Who Passed First Available Exam" is the number of graduates who took and passed the first available licensing exam after completing the program.
- "Salary" is as reported by graduate or graduate's employer.
- "No Salary Information Reported" is the number of graduates for whom, after making reasonable attempts, the school was not able to obtain salary information.



STUDENT'S RIGHT TO CANCEL

A student has the right to cancel his or her enrollment agreement for a program of instruction, without any penalty or obligations, through attendance at the first class session, or the seventh day after enrollment, whichever is later. After the end of the cancellation period, the student also has the right to stop school at any time, and has the right to receive a pro rata refund if the student has completed 60% or less of the program.

Cancellation may occur when the student provides a written notice of cancellation to the school, or by the student's conduct, including, but not necessarily limited to, a student's lack of attendance. The written notice of cancellation, if sent by mail, is effective when deposited in the mail properly addressed with proper postage. The written notice of cancellation need not take any particular form and, however expressed, it is effective if it shows that the student no longer wishes to be bound by the Enrollment Agreement. Enrollment time is defined as the time between the actual starting date and the date of the student's last day of physical attendance in school. The student's refund rights are described in the contract. If the school closes before you graduate, you may be entitled to a refund. Contact the Bureau for Private Postsecondary Education at the address and phone number printed on page 8 of this School Performance Fact Sheet.





601 S. Milliken Avenue, Suite A, Ontario, CA 91761 (909) 321-5778 www.healthstafftraining.com

SCHOOL PERFORMANCE FACT SHEET CALENDAR YEARS 2020 & 2021 Computerized Office & Accounting – 510 Hours / 20 Weeks **ONTARIO, SANTA ANA, & ONLINE**

On-time Completion Rates (Graduation Rates)

Calendar Year	Number of Students who Began the Program	Students Available for Graduation	Number of On-time Graduates	On-time Completion Rate
2020	41	41	26	63%
2021	76	75	24	32%

Includes data for two calendar years prior to reporting

Student's Initials: Date:

Initial only after you have had sufficient time to read and understand the information.

Students Completing Within 150% of the Published Program Length

Calendar Year	Number of Students Who Began the Program	Students Available for Graduation	150% Graduates	150% Completion Rate
2020	41	41	34	83%
2021	76	75	26	35%

Student's Initials: Date: Initial only after you have had sufficient time to read and understand the information.



Job Placement Rates (includes data for two calendar years prior to reporting)

Calendar Year	Number of Students Who Began the Program	Number of Graduates	Graduates Available for Employment	Graduates Employed in the Field	Placement Rate % Employed in Field
2020	41	34	34	22	65%
2021	76	26	26	19	73%

You may obtain from the institution a list of the employment positions determined to be in the field for which a student received education and training. (Please contact Director of Placement, HealthStaff Training Institute.)

Gainfully Employed Categories includes data for two calendar years prior to reporting)

Part Time vs. Full Time Employment

Calendar Year	Graduates Employed in the field 20 to 29 hours per week	Graduates Employed in the field at least 30 hours per week	Total Graduates Employed in the Field
2020	5	17	22
2021	3	16	19

Single Position vs. Concurrent Aggregated Positions

Calendar Year	Graduates Employed in the field in a single position	Graduates Employed in the field in concurrent aggregated positions	Total Graduates Employed in the Field
2020	18	4	22
2021	17	2	19

Self-Employed/Freelance Positions

Calendar Year	Graduates Employed who are self-employed or working freelance	Total Graduates Employed in the Field
2020	0	22
2021	0	19



601 S. Milliken Avenue, Suite A, Ontario, CA 91761 (909) 321-5778 www.healthstafftraining.com

Institutional Employment

Calendar Year	Graduates Employed in the field who are employed by the institution, an employer owned by the institution, or an employer who shares ownership with the institution	Total Graduates Employed in the Field
2020	0	22
2021	1	19

Student's Initials: Date:

Initial only after you have had sufficient time to read and understand the information.

License Examination Passage Rates (includes data for two calendar years prior to reporting)

Number of Graduates in Calendar Year		Number of Students Taking Exam	Number Who Passed First Available Exam	Number Who Failed First Available Exam	Passage Rate
2020	N/A	N/A	N/A	N/A	N/A
2021	N/A	N/A	N/A	N/A	N/A

Student's Initials: Date:

Initial only after you have had sufficient time to read and understand the information.

Salary and Wage Information (includes data for two calendar years prior to reporting)

Calendar Year	Graduates Available for Employmen t	Graduates Employed in Field	\$20,000 - \$25,000	\$25,001 - \$30,000	\$30,001 - \$35,000	\$35,001 - \$40,000	\$40,001 - \$45,000	\$45,001 - \$50,000	No Salary Inform- ation Reported
2020	31	22	0	1	2	4	9	2	4
2021	26	19	0	1	1	3	8	2	4

Annual salary and wages reported for graduates employed in the field.

A list of sources used to substantiate salary disclosure is available from the school. (Please contact your Admission Director.)

Student's Initials: Date:



601 S. Milliken Avenue, Suite A, Ontario, CA 91761 (909) 321-5778 www.healthstafftraining.com

Cost of Educational Program

Total charges for the **<u>Computerized Office & Accounting</u>** program for students completing on-time in 2020: <u>\$4,995.00</u>. Additional charges may be incurred if the program is not completed on-time.

Total charges for the **<u>Computerized Office & Accounting</u>** program for students completing on-time in 2021: <u>\$5,995.00</u>. Additional charges may be incurred if the program is not completed on-time.

Student's Initials:______ Date:_____ Initial only after you have had sufficient time to read and understand the information.

Federal Student Loan Debt

Students at HealthStaff Training Institute are not eligible for federal student loans. This institution does not meet the U.S. Department of Education criteria that would allow its students to participate in federal student aid programs.

Student's Initials:______ Date:_____ Initial only after you have had sufficient time to read and understand the information.

This fact sheet is filed with the Bureau for Private Postsecondary Education. Regardless of any information you may have relating to completion rates, placement rates, starting salaries, or license exam passage rates, this fact sheet contains the information as calculated pursuant to state law.

Any question a student may have regarding this fact sheet may have not been satisfactory answered by the institution may be directed to Bureau for Private Postsecondary Education at 1747 North Market Blvd., Suite 225, Sacramento, CA 95834, <u>www.bppe.ca.gov</u>, toll-free telephone number (888) 370-7589 or fax (916) 263-1897.

Student Name - Print

Student Signature

<mark>Date</mark>

School Official

Date



601 S. Milliken Avenue, Suite A, Ontario, CA 91761 (909) 321-5778 www.healthstafftraining.com

Definitions

- "Number of Students Who Began the Program" means the number of students who began a program who were scheduled to complete the program within 100% of the published program length within the reporting calendar year and excludes all students who cancelled during the cancellation period.
- "Students Available for Graduation" is the number of students who began the program minus the number of students who have died, been incarcerated, or been called to active military duty.
- "Number of On-time Graduates" is the number of students who completed the program within 100% of the published program length within the reporting calendar year.
- "On-time Completion Rate" is the number of on-time graduates divided by the number of students available for graduation.
- "150% Graduates" is the number of students who completed the program within 150% of the program length (includes on-time graduates).
- "150% Completion Rate" is the number of students who completed the program in the reported calendar year within 150% of the published program length, including on-time graduates, divided by the number of students available for graduation.
- "Graduates Available for Employment" means the number of graduates minus the number of graduates unavailable for employment.
- "Graduates Unavailable for Employment" means the graduates who, after graduation, die, become incarcerated, are called to active military duty, are international students that leave the United States or do not have a visa allowing employment in the United States, or are continuing their education in an accredited or bureau-approved postsecondary institution.
- "Graduates Employed in the Field" means graduates who beginning within six months after a student completes the applicable educational program are gainfully employed, whose employment has been reported, and for whom the institution has documented verification of employment. For occupations for which the state requires passing an examination, the six months period begins after the announcement of the examination results for the first examination available after a student completes an applicable educational program.
- "Placement Rate Employed in the Field" is calculated by dividing the number of graduates gainfully employed in the field by the number of graduates available for employment.
- "Number of Graduates Taking Exam" is the number of graduates who took the first available exam in the reported calendar year.
- "First Available Exam Date" is the date for the first available exam after a student completed a program.
- "Passage Rate" is calculated by dividing the number of graduates who passed the exam by the number of graduates who took the reported licensing exam.
- "Number Who Passed First Available Exam" is the number of graduates who took and passed the first available licensing exam after completing the program.
- "Salary" is as reported by graduate or graduate's employer.
- "No Salary Information Reported" is the number of graduates for whom, after making reasonable attempts, the school was not able to obtain salary information.



STUDENT'S RIGHT TO CANCEL

A student has the right to cancel his or her enrollment agreement for a program of instruction, without any penalty or obligations, through attendance at the first class session, or the seventh day after enrollment, whichever is later. After the end of the cancellation period, the student also has the right to stop school at any time, and has the right to receive a pro rata refund if the student has completed 60% or less of the program.

Cancellation may occur when the student provides a written notice of cancellation to the school, or by the student's conduct, including, but not necessarily limited to, a student's lack of attendance. The written notice of cancellation, if sent by mail, is effective when deposited in the mail properly addressed with proper postage. The written notice of cancellation need not take any particular form and, however expressed, it is effective if it shows that the student no longer wishes to be bound by the Enrollment Agreement. Enrollment time is defined as the time between the actual starting date and the date of the student's last day of physical attendance in school. The student's refund rights are described in the contract. If the school closes before you graduate, you may be entitled to a refund. Contact the Bureau for Private Postsecondary Education at the address and phone number printed on page 8 of this School Performance Fact Sheet.





601 S. Milliken Avenue, Suite A, Ontario, CA 91761 (909) 321-5778 www.healthstafftraining.com

SCHOOL PERFORMANCE FACT SHEET CALENDAR YEARS 2020 & 2021 **ONTARIO, SANTA ANA, & ONLINE** Drug & Alcohol Counseling – 605 Hours / 22 Weeks

On-time Completion Rates (Graduation Rates)

Calendar Year	Number of Students who Began the Program	Students Available for Graduation	Number of On-time Graduates	On-time Completion Rate
2020	91	91	69	76%
2021	92	92	39	42%

Includes data for two calendar years prior to reporting

Student's Initials: Date:

Initial only after you have had sufficient time to read and understand the information.

Students Completing Within 150% of the Published Program Length

Calendar Year	Number of Students Who Began the Program	Students Available for Graduation	150% Graduates	150% Completion Rate
2020	91	91	88	97%
2021	92	92	44	48%

Student's Initials: Date:



Job Placement Rates (includes data for two calendar years prior to reporting)

Calendar Year	Number of Students Who Began the Program	Number of Graduates	Graduates Available for Employment	Graduates Employed in the Field	Placement Rate % Employed in Field
2020	91	88	88	84	95%
2021	92	44	44	43	98%

You may obtain from the institution a list of the employment positions determined to be in the field for which a student received education and training. (Please contact Director of Placement, HealthStaff Training Institute.)

Gainfully Employed Categories includes data for two calendar years prior to reporting)

Part Time vs. Full Time Employment

Calendar Year	Graduates Employed in the field 20 to 29 hours per week	Graduates Employed in the field at least 30 hours per week	Total Graduates Employed in the Field
2020	5	79	84
2021	0	43	43

Single Position vs. Concurrent Aggregated Positions

Calendar Year	Graduates Employed in the field in a single position	Graduates Employed in the field in concurrent aggregated positions	Total Graduates Employed in the Field
2020	81	3	84
2021	43	0	43

Self-Employed/Freelance Positions

Calendar Year	Graduates Employed who are self-employed or working freelance	Total Graduates Employed in the Field
2020	0	84
2021	1	42



601 S. Milliken Avenue, Suite A, Ontario, CA 91761 (909) 321-5778 www.healthstafftraining.com

Institutional Employment

Calendar Year	Graduates Employed in the field who are employed by the institution, an employer owned by the institution, or an employer who shares ownership with the institution	Total Graduates Employed in the Field
2020	0	84
2021	0	44

Student's Initials: Date:

Initial only after you have had sufficient time to read and understand the information.

License Examination Passage Rates (includes data for two calendar years prior to reporting)

Gra	nber of duates in dar Year	Number of Students Taking Exam	Number Who Passed First Available Exam	Number Who Failed First Available Exam	Passage Rate
2020	N/A	N/A	N/A	N/A	N/A
2021	N/A	N/A	N/A	N/A	N/A

Student's Initials: Date:

Initial only after you have had sufficient time to read and understand the information.

Salary and Wage Information (includes data for two calendar years prior to reporting)

Calendar Year	Graduates Available for Employmen t	Graduates Employed in Field	\$20,000 - \$25,000	\$25,001 - \$30,000	\$30,001 - \$35,000	\$35,001 - \$40,000	\$40,001 - \$45,000	\$45,001 - \$50,000	No Salary Inform- ation Reported
2020	90	84	0	0	2	34	37	3	8
2021	44	43	0	0	1	19	17	3	3

Annual salary and wages reported for graduates employed in the field.

A list of sources used to substantiate salary disclosure is available from the school. (Please contact your Admission Director.)

Student's Initials: Date:



Cost of Educational Program

Total charges for the **Drug & Alcohol Counseling** program for students completing on-time in 2020: <u>\$6,395.00</u>. Additional charges may be incurred if the program is not completed on-time.

Total charges for the **Drug & Alcohol Counseling** program for students completing on-time in 2021: <u>\$6,995.00</u>. Additional charges may be incurred if the program is not completed on-time.

Student's Initials:______ Date:_____ Initial only after you have had sufficient time to read and understand the information.

Federal Student Loan Debt

Students at HealthStaff Training Institute are not eligible for federal student loans. This institution does not meet the U.S. Department of Education criteria that would allow its students to participate in federal student aid programs.

Student's Initials: Date:

Initial only after you have had sufficient time to read and understand the information.

This fact sheet is filed with the Bureau for Private Postsecondary Education. Regardless of any information you may have relating to completion rates, placement rates, starting salaries, or license exam passage rates, this fact sheet contains the information as calculated pursuant to state law.

Any question a student may have regarding this fact sheet may have not been satisfactory answered by the institution may be directed to Bureau for Private Postsecondary Education at 1747 North Market Blvd., Suite 225, Sacramento, CA 95834, <u>www.bppe.ca.gov</u>, toll-free telephone number (888) 370-7589 or fax (916) 263-1897.

Student Name - Print

Student Signature

<mark>Date</mark>

School Official

Date



601 S. Milliken Avenue, Suite A, Ontario, CA 91761 (909) 321-5778 www.healthstafftraining.com

Definitions

- "Number of Students Who Began the Program" means the number of students who began a program who were scheduled to complete the program within 100% of the published program length within the reporting calendar year and excludes all students who cancelled during the cancellation period.
- "Students Available for Graduation" is the number of students who began the program minus the number of students who have died, been incarcerated, or been called to active military duty.
- "Number of On-time Graduates" is the number of students who completed the program within 100% of the published program length within the reporting calendar year.
- "On-time Completion Rate" is the number of on-time graduates divided by the number of students available for graduation.
- "150% Graduates" is the number of students who completed the program within 150% of the program length (includes on-time graduates).
- "150% Completion Rate" is the number of students who completed the program in the reported calendar year within 150% of the published program length, including on-time graduates, divided by the number of students available for graduation.
- "Graduates Available for Employment" means the number of graduates minus the number of graduates unavailable for employment.
- "Graduates Unavailable for Employment" means the graduates who, after graduation, die, become incarcerated, are called to active military duty, are international students that leave the United States or do not have a visa allowing employment in the United States, or are continuing their education in an accredited or bureau-approved postsecondary institution.
- "Graduates Employed in the Field" means graduates who beginning within six months after a student completes the applicable educational program are gainfully employed, whose employment has been reported, and for whom the institution has documented verification of employment. For occupations for which the state requires passing an examination, the six months period begins after the announcement of the examination results for the first examination available after a student completes an applicable educational program.
- "Placement Rate Employed in the Field" is calculated by dividing the number of graduates gainfully employed in the field by the number of graduates available for employment.
- "Number of Graduates Taking Exam" is the number of graduates who took the first available exam in the reported calendar year.
- "First Available Exam Date" is the date for the first available exam after a student completed a program.
- "Passage Rate" is calculated by dividing the number of graduates who passed the exam by the number of graduates who took the reported licensing exam.
- "Number Who Passed First Available Exam" is the number of graduates who took and passed the first available licensing exam after completing the program.
- "Salary" is as reported by graduate or graduate's employer.
- "No Salary Information Reported" is the number of graduates for whom, after making reasonable attempts, the school was not able to obtain salary information.



STUDENT'S RIGHT TO CANCEL

A student has the right to cancel his or her enrollment agreement for a program of instruction, without any penalty or obligations, through attendance at the first class session, or the seventh day after enrollment, whichever is later. After the end of the cancellation period, the student also has the right to stop school at any time, and has the right to receive a pro rata refund if the student has completed 60% or less of the program.

Cancellation may occur when the student provides a written notice of cancellation to the school, or by the student's conduct, including, but not necessarily limited to, a student's lack of attendance. The written notice of cancellation, if sent by mail, is effective when deposited in the mail properly addressed with proper postage. The written notice of cancellation need not take any particular form and, however expressed, it is effective if it shows that the student no longer wishes to be bound by the Enrollment Agreement. Enrollment time is defined as the time between the actual starting date and the date of the student's last day of physical attendance in school. The student's refund rights are described in the contract. If the school closes before you graduate, you may be entitled to a refund. Contact the Bureau for Private Postsecondary Education at the address and phone number printed on page 8 of this School Performance Fact Sheet.





601 S. Milliken Avenue, Suite A, Ontario CA 91761 (909) 321-5778 www.healthstafftraining.com

SCHOOL PERFORMANCE FACT SHEET CALENDAR YEARS 2020 & 2021 **ONTARIO, SANTA ANA, & ONLINE** Medical Billing & Coding – 240 Hours / 12 Weeks

On-time Completion Rates (Graduation Rates)

Calendar Year	Number of Students who Began the Program	Students Available for Graduation	Number of On-time Graduates	On-time Completion Rate
2020	29	29	19	66%
2021	82	82	41	50%

Includes data for two calendar years prior to reporting

Student's Initials: Date:

Initial only after you have had sufficient time to read and understand the information.

Students Completing Within 150% of the Published Program Length

Calendar Year	Number of Students Who Began the Program	Students Available for Graduation	150% Graduates	150% Completion Rate
2020	29	29	26	90%
2021	82	82	50	61%

Student's Initials: Date:



Job Placement Rates (includes data for two calendar years prior to reporting)

Calendar Year	Number of Students Who Began the Program	Number of Graduates	Graduates Available for Employment	Graduates Employed in the Field	Placement Rate % Employed in Field
2020	29	26	26	13	50%
2021	82	50	50	28	56%

You may obtain from the institution a list of the employment positions determined to be in the field for which a student received education and training. (Please contact Director of Placement, HealthStaff Training Institute.)

Gainfully Employed Categories includes data for two calendar years prior to reporting)

Part Time vs. Full Time Employment

Calendar Year	Graduates Employed in the field 20 to 29 hours per week	Graduates Employed in the field at least 30 hours per week	Total Graduates Employed in the Field
2020	2	11	13
2021	1	27	28

Single Position vs. Concurrent Aggregated Positions

Calendar Year	Graduates Employed in the field in a single position	Graduates Employed in the field in concurrent aggregated positions	Total Graduates Employed in the Field
2020	13	0	13
2021	28	0	28

Self-Employed/Freelance Positions

Calendar Year	Graduates Employed who are self-employed or working freelance	Total Graduates Employed in the Field
2020	0	13
2021	0	28



601 S. Milliken Avenue, Suite A, Ontario CA 91761 (909) 321-5778 www.healthstafftraining.com

Institutional Employment

Calendar Year	Graduates Employed in the field who are employed by the institution, an employer owned by the institution, or an employer who shares ownership with the institution	Total Graduates Employed in the Field
2020	0	13
2021	0	28

Student's Initials: Date:

Initial only after you have had sufficient time to read and understand the information.

License Examination Passage Rates (includes data for two calendar years prior to reporting)

Gra	nber of duates in dar Year	Number of Students Taking Exam	Number Who Passed First Available Exam	Number Who Failed First Available Exam	Passage Rate
2020	N/A	N/A	N/A	N/A	N/A
2021	N/A	N/A	N/A	N/A	N/A

Student's Initials: Date:

Initial only after you have had sufficient time to read and understand the information.

Salary and Wage Information (includes data for two calendar years prior to reporting)

Calendar Year	Graduates Available for Employmen t	Graduates Employed in Field	\$20,000 - \$25,000	\$25,001 - \$30,000	\$30,001 - \$35,000	\$35,001 - \$40,000	\$40,001 - \$45,000	\$45,001 - \$50,000	No Salary Inform- ation Reported
2020	24	13	0	0	2	7	1	0	3

Annual salary and wages reported for graduates employed in the field.

A list of sources used to substantiate salary disclosure is available from the school. (Please contact your Admission Director.)

Student's Initials: Date:



Cost of Educational Program

Total charges for the Medical Billing & Coding program for students completing on-time in 2020: **\$4,995.00.** Additional charges may be incurred if the program is not completed on-time.

Total charges for the Medical Billing & Coding program for students completing on-time in 2021: **\$5,995.00**. Additional charges may be incurred if the program is not completed on-time.

Student's Initials:______ Date:_____ Initial only after you have had sufficient time to read and understand the information.

Federal Student Loan Debt

Students at HealthStaff Training Institute are not eligible for federal student loans. This institution does not meet the U.S. Department of Education criteria that would allow its students to participate in federal student aid programs.

Student's Initials: Date:

Initial only after you have had sufficient time to read and understand the information.

This fact sheet is filed with the Bureau for Private Postsecondary Education. Regardless of any information you may have relating to completion rates, placement rates, starting salaries, or license exam passage rates, this fact sheet contains the information as calculated pursuant to state law.

Any question a student may have regarding this fact sheet may have not been satisfactory answered by the institution may be directed to Bureau for Private Postsecondary Education at 1747 North Market Blvd., Suite 225, Sacramento, CA 95834, <u>www.bppe.ca.gov</u>, toll-free telephone number (888) 370-7589 or fax (916) 263-1897.

Student Name - Print

<mark>Student Signature</mark>

<mark>Date</mark>

School Official

Date



601 S. Milliken Avenue, Suite A, Ontario CA 91761 (909) 321-5778 www.healthstafftraining.com

Definitions

- "Number of Students Who Began the Program" means the number of students who began a program who were scheduled to complete the program within 100% of the published program length within the reporting calendar year and excludes all students who cancelled during the cancellation period.
- "Students Available for Graduation" is the number of students who began the program minus the number of students who have died, been incarcerated, or been called to active military duty.
- "Number of On-time Graduates" is the number of students who completed the program within 100% of the published program length within the reporting calendar year.
- "On-time Completion Rate" is the number of on-time graduates divided by the number of students available for graduation.
- "150% Graduates" is the number of students who completed the program within 150% of the program length (includes on-time graduates).
- "150% Completion Rate" is the number of students who completed the program in the reported calendar year within 150% of the published program length, including on-time graduates, divided by the number of students available for graduation.
- "Graduates Available for Employment" means the number of graduates minus the number of graduates unavailable for employment.
- "Graduates Unavailable for Employment" means the graduates who, after graduation, die, become incarcerated, are called to active military duty, are international students that leave the United States or do not have a visa allowing employment in the United States, or are continuing their education in an accredited or bureau-approved postsecondary institution.
- "Graduates Employed in the Field" means graduates who beginning within six months after a student completes the applicable educational program are gainfully employed, whose employment has been reported, and for whom the institution has documented verification of employment. For occupations for which the state requires passing an examination, the six months period begins after the announcement of the examination results for the first examination available after a student completes an applicable educational program.
- "Placement Rate Employed in the Field" is calculated by dividing the number of graduates gainfully employed in the field by the number of graduates available for employment.
- "Number of Graduates Taking Exam" is the number of graduates who took the first available exam in the reported calendar year.
- "First Available Exam Date" is the date for the first available exam after a student completed a program.
- "Passage Rate" is calculated by dividing the number of graduates who passed the exam by the number of graduates who took the reported licensing exam.
- "Number Who Passed First Available Exam" is the number of graduates who took and passed the first available licensing exam after completing the program.
- "Salary" is as reported by graduate or graduate's employer.
- "No Salary Information Reported" is the number of graduates for whom, after making reasonable attempts, the school was not able to obtain salary information.



STUDENT'S RIGHT TO CANCEL

A student has the right to cancel his or her enrollment agreement for a program of instruction, without any penalty or obligations, through attendance at the first class session, or the seventh day after enrollment, whichever is later. After the end of the cancellation period, the student also has the right to stop school at any time, and has the right to receive a pro rata refund if the student has completed 60% or less of the program.

Cancellation may occur when the student provides a written notice of cancellation to the school, or by the student's conduct, including, but not necessarily limited to, a student's lack of attendance. The written notice of cancellation, if sent by mail, is effective when deposited in the mail properly addressed with proper postage. The written notice of cancellation need not take any particular form and, however expressed, it is effective if it shows that the student no longer wishes to be bound by the Enrollment Agreement. Enrollment time is defined as the time between the actual starting date and the date of the student's last day of physical attendance in school. The student's refund rights are described in the contract. If the school closes before you graduate, you may be entitled to a refund. Contact the Bureau for Private Postsecondary Education at the address and phone number printed on page 8 of this School Performance Fact Sheet.





601, S. Milliken Avenue, Suite A, Ontario CA 91761 (909) 321-5778 www.healthstafftraining.com

SCHOOL PERFORMANCE FACT SHEET CALENDAR YEARS 2020 & 2021 **ONTARIO, SANTA ANA, & ONLINE** Phlebotomy Technician I – 100 Hours / 6 Weeks or 10 Weeks

On-time Completion Rates (Graduation Rates)

Calendar Year	Number of Students who Began the Program	Students Available for Graduation	Number of On-time Graduates	On-time Completion Rate
2020	10	10	2	20%
2021	10	10	3	30%

Includes data for two calendar years prior to reporting

Student's Initials: _____ Date:_____

Initial only after you have had sufficient time to read and understand the information.

Students Completing Within 150% of the Published Program Length

Calendar Year	Number of Students Who Began the Program	Students Available for Graduation	150% Graduates	150% Completion Rate
2020	10	10	3	30%
2021	10	10	3	30%

Student's Initials: Date:



Job Placement Rates (includes data for two calendar years prior to reporting)

Calendar Year	Number of Students Who Began the Program	Number of Graduates	Graduates Available for Employment	Graduates Employed in the Field	Placement Rate % Employed in Field
2020	10	3	3	3	100%
2021	10	3	3	3	100%

You may obtain from the institution a list of the employment positions determined to be in the field for which a student received education and training. (Please contact Director of Placement, HealthStaff Training Institute.)

Gainfully Employed Categories includes data for two calendar years prior to reporting)

Part Time vs. Full Time Employment

Calendar Year	Graduates Employed in the field 20 to 29 hours per week	Graduates Employed in the field at least 30 hours per week	Total Graduates Employed in the Field
2020	0	3	3
2021	0	3	3

Single Position vs. Concurrent Aggregated Positions

Calendar Year	Graduates Employed in the field in a single position	Graduates Employed in the field in concurrent aggregated positions	Total Graduates Employed in the Field
2020	3	0	3
2021	3	0	3

Self-Employed/Freelance Positions

Calendar Year	Graduates Employed who are self-employed or working freelance	Total Graduates Employed in the Field
2020	0	3
2021	0	3



Institutional Employment

Calendar Year	Graduates Employed in the field who are employed by the institution, an employer owned by the institution, or an employer who shares ownership with the institution	Total Graduates Employed in the Field
2020	0	3
2021	0	3

Student's Initials: Date:

Initial only after you have had sufficient time to read and understand the information.

License Examination Passage Rates (includes data for two calendar years prior to reporting)

Gra	mber of aduates in ndar Year	Number of Students* Taking Exam	Number Who Passed First Available Exam	Number Who Failed First Available Exam	Passage Rate
2020	10	38	36	2	95%
2021	3	26	14	12	54%

* Students taking and passing the exam are not considered "Graduates" until they receive their CA licenses as it can take up to 12 weeks to become licensed and license is needed prior to employment.

Student's Initials: Date:

Initial only after you have had sufficient time to read and understand the information.

Salary and Wage Information (includes data for two calendar years prior to reporting)

Annual salary and wages reported for graduates employed in the field.

Calendar Year	Graduates Available for Employmen t	Graduates Employed in Field	\$20,000 - \$25,000	\$25,001 - \$30,000	\$30,001 - \$35,000	\$35,001 - \$40,000	\$40,001 - \$45,000	\$45,001 - \$50,000	No Salary Inform- ation Reported
2020	10	3	0	0	0	2	1	0	0
2021	3	3	0	0	0	2	1	0	0

A list of sources used to substantiate salary disclosure is available from the school. (Please contact your Admission Director.)

Student's Initials:_____ Date:___

Initial only after you have had sufficient time to read and understand the information.

Published: November 30, 2022



HealthStaff Training Institute

601, S. Milliken Avenue, Suite A, Ontario CA 91761 (909) 321-5778 www.healthstafftraining.com

Cost of Educational Program

Total charges for the **<u>Phlebotomy Technician I</u>** program for students completing on-time in 2020 & 2021: **<u>\$2295.00</u>**. Additional charges may be incurred if the program is not completed on-time.

Student's Initials:______ Date:_____ Initial only after you have had sufficient time to read and understand the information.

Federal Student Loan Debt

Students at HealthStaff Training Institute are not eligible for federal student loans. This institution does not meet the U.S. Department of Education criteria that would allow its students to participate in federal student aid programs.

Student's Initials	Date	
Initial only after	you have had suff	icient time to read and understand the information.

This fact sheet is filed with the Bureau for Private Postsecondary Education. Regardless of any information you may have relating to completion rates, placement rates, starting salaries, or license exam passage rates, this fact sheet contains the information as calculated pursuant to state law.

Any question a student may have regarding this fact sheet may have not been satisfactory answered by the institution may be directed to Bureau for Private Postsecondary Education at 1747 North Market Blvd., Suite 225, Sacramento, CA 95834, <u>www.bppe.ca.gov</u>, toll-free telephone number (888) 370-7589 or fax (916) 263-1897.

Student Name - Print

Student Signature

<mark>Date</mark>

School Official

Date



HealthStaff Training Institute

601, S. Milliken Avenue, Suite A, Ontario CA 91761 (909) 321-5778 www.healthstafftraining.com

*= This program is new. Therefore, the number of students who graduate, the number of students who are placed, or the starting salary you can earn after finishing the educational program are unknown at this time. Information regarding general salary and placement statistics may be available from government sources or from the institution, but is not equivalent to actual performance data. This program was approved by the Bureau on MM/DD/YYYY. As of MM/DD/YYYY, two full years of data for this program will be available.

Definitions

- "Number of Students Who Began the Program" means the number of students who began a program who were scheduled to complete the program within 100% of the published program length within the reporting calendar year and excludes all students who cancelled during the cancellation period.
- "Students Available for Graduation" is the number of students who began the program minus the number of students who have died, been incarcerated, or been called to active military duty.
- "Number of On-time Graduates" is the number of students who completed the program within 100% of the published program length within the reporting calendar year.
- "On-time Completion Rate" is the number of on-time graduates divided by the number of students available for graduation.
- "150% Graduates" is the number of students who completed the program within 150% of the program length (includes on-time graduates).
- "150% Completion Rate" is the number of students who completed the program in the reported calendar year within 150% of the published program length, including on-time graduates, divided by the number of students available for graduation.
- "Graduates Available for Employment" means the number of graduates minus the number of graduates unavailable for employment.
- "Graduates Unavailable for Employment" means the graduates who, after graduation, die, become incarcerated, are called to active military duty, are international students that leave the United States or do not have a visa allowing employment in the United States, or are continuing their education in an accredited or bureau-approved postsecondary institution.
- "Graduates Employed in the Field" means graduates who beginning within six months after a student completes the applicable educational program are gainfully employed, whose employment has been reported, and for whom the institution has documented verification of employment. For occupations for which the state requires passing an examination, the six months period begins after the announcement of the examination results for the first examination available after a student completes an applicable educational program.
- "Placement Rate Employed in the Field" is calculated by dividing the number of graduates gainfully employed in the field by the number of graduates available for employment.
- "Number of Graduates Taking Exam" is the number of graduates who took the first available exam in the reported calendar year.
- "First Available Exam Date" is the date for the first available exam after a student completed a program.
- "Passage Rate" is calculated by dividing the number of graduates who passed the exam by the number of graduates who took the reported licensing exam.
- "Number Who Passed First Available Exam" is the number of graduates who took and passed the first available licensing exam after completing the program.
- "Salary" is as reported by graduate or graduate's employer.
- "No Salary Information Reported" is the number of graduates for whom, after making reasonable attempts, the school was not able to obtain salary information.



STUDENT'S RIGHT TO CANCEL

A student has the right to cancel his or her enrollment agreement for a program of instruction, without any penalty or obligations, through attendance at the first class session, or the seventh day after enrollment, whichever is later. After the end of the cancellation period, the student also has the right to stop school at any time, and has the right to receive a pro rata refund if the student has completed 60% or less of the program.

Cancellation may occur when the student provides a written notice of cancellation to the school, or by the student's conduct, including, but not necessarily limited to, a student's lack of attendance. The written notice of cancellation, if sent by mail, is effective when deposited in the mail properly addressed with proper postage. The written notice of cancellation need not take any particular form and, however expressed, it is effective if it shows that the student no longer wishes to be bound by the Enrollment Agreement. Enrollment time is defined as the time between the actual starting date and the date of the student's last day of physical attendance in school. The student's refund rights are described in the contract. If the school closes before you graduate, you may be entitled to a refund. Contact the Bureau for Private Postsecondary Education at the address and phone number printed on page 8 of this School Performance Fact Sheet.





601 S. Milliken Avenue, Suite A, Ontario CA 91761 (909) 321-5778 www.healthstafftraining.com

SCHOOL PERFORMANCE FACT SHEET CALENDAR YEARS 2020 & 2021 ONTARIO, SANTA ANA, & ONLINE Pharmacy Technician – 600 Hours / 27 Weeks

On-time Completion Rates (Graduation Rates)

Calendar Year	Number of Students who Began the Program	Students Available for Graduation	Number of On-time Graduates	On-time Completion Rate
2020	12	12	9	75%
2021	22	22	14	64%

Includes data for two calendar years prior to reporting

Student's Initials:_____ Date:_____

Initial only after you have had sufficient time to read and understand the information.

Students Completing Within 150% of the Published Program Length

Calendar Year	Number of Students Who Began the Program	Students Available for Graduation	150% Graduates	150% Completion Rate
2020	12	12	11	92%
2021	22	22	16	73%

Student's Initials:

_ <mark>Date:</mark>_



Job Placement Rates (includes data for two calendar years prior to reporting)

Calendar Year	Number of Students Who Began the Program	Number of Graduates	Graduates Available for Employment	Graduates Employed in the Field	Placement Rate % Employed in Field
2020	12	11	11	9	82%
2021	22	16	16	11	69%

You may obtain from the institution a list of the employment positions determined to be in the field for which a student received education and training. (Please contact Director of Placement, HealthStaff Training Institute.)

Gainfully Employed Categories includes data for two calendar years prior to reporting)

Part Time vs. Full Time Employment

Calendar Year	Graduates Employed in the field 20 to 29 hours per week	Graduates Employed in the field at least 30 hours per week	Total Graduates Employed in the Field
2020	0	9	9
2021	0	11	11

Single Position vs. Concurrent Aggregated Positions

Calendar Year	Graduates Employed in the field in a single position	Graduates Employed in the field in concurrent aggregated positions	Total Graduates Employed in the Field
2020	9	0	9
2021	11	0	11

Self-Employed/Freelance Positions

Calendar Year	Graduates Employed who are self-employed or working freelance	Total Graduates Employed in the Field
2020	0	9
2021	0	11



601 S. Milliken Avenue, Suite A, Ontario CA 91761 (909) 321-5778 www.healthstafftraining.com

Institutional Employment

Calendar Year	Graduates Employed in the field who are employed by the institution, an employer owned by the institution, or an employer who shares ownership with the institution	Total Graduates Employed in the Field
2020	0	9
2021	0	11

Student's Initials: Date:

Initial only after you have had sufficient time to read and understand the information.

License Examination Passage Rates (includes data for two calendar years prior to reporting)

Gra	nber of duates in dar Year	Number of Students Taking Exam	Number Who Passed First Available Exam	Number Who Failed First Available Exam	Passage Rate
2020	N/A	N/A	N/A	N/A	N/A
2021	N/A	N/A	N/A	N/A	N/A

Student's Initials:

Date:

Initial only after you have had sufficient time to read and understand the information.

Salary and Wage Information (includes data for two calendar years prior to reporting)

Annual salary and wages reported for graduates employed in the field.

Calendar Year	Graduates Available for Employmen t	Graduates Employed in Field	\$20,000 - \$25,000	\$25,001 - \$30,000	\$30,001 - \$35,000	\$35,001 - \$40,000	\$40,001 - \$45,000	\$45,001 - \$50,000	No Salary Inform- ation Reported
2020	13	9	0	0	0	7	1	0	1
2021	16	11	0	0	0	9	1	0	1

A list of sources used to substantiate salary disclosure is available from the school. (Please contact your Admission Director.)

Student's Initials: Date:



601 S. Milliken Avenue, Suite A, Ontario CA 91761 (909) 321-5778 www.healthstafftraining.com

Cost of Educational Program

Total charges for the **<u>Pharmacy Technician</u>** program for students completing on-time in 2020: <u>\$6,395.00</u>. Additional charges may be incurred if the program is not completed on-time.

Total charges for the **Pharmacy Technician** program for students completing on-time in 2021: <u>\$6,995.00</u>. Additional charges may be incurred if the program is not completed on-time.

Student's Initials:______ Date:_____ Initial only after you have had sufficient time to read and understand the information.

Federal Student Loan Debt

Students at HealthStaff Training Institute are not eligible for federal student loans. This institution does not meet the U.S. Department of Education criteria that would allow its students to participate in federal student aid programs.

Student's Initials:______ Date:_____ Initial only after you have had sufficient time to read and understand the information.

This fact sheet is filed with the Bureau for Private Postsecondary Education. Regardless of any information you may have relating to completion rates, placement rates, starting salaries, or license exam passage rates, this fact sheet contains the information as calculated pursuant to state law.

Any question a student may have regarding this fact sheet may have not been satisfactory answered by the institution may be directed to Bureau for Private Postsecondary Education at 1747 North Market Blvd., Suite 225, Sacramento, CA 95834, www.bppe.ca.gov, toll-free telephone number (888) 370-7589 or fax (916) 263-1897.

Student Name - Print

Student Signature

<mark>Date</mark>

School Official

Date



HealthStaff Training Institute

601 S. Milliken Avenue, Suite A, Ontario CA 91761 (909) 321-5778 www.healthstafftraining.com

Definitions

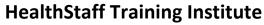
- "Number of Students Who Began the Program" means the number of students who began a program who were scheduled to complete the program within 100% of the published program length within the reporting calendar year and excludes all students who cancelled during the cancellation period.
- "Students Available for Graduation" is the number of students who began the program minus the number of students who have died, been incarcerated, or been called to active military duty.
- "Number of On-time Graduates" is the number of students who completed the program within 100% of the published program length within the reporting calendar year.
- "On-time Completion Rate" is the number of on-time graduates divided by the number of students available for graduation.
- "150% Graduates" is the number of students who completed the program within 150% of the program length (includes on-time graduates).
- "150% Completion Rate" is the number of students who completed the program in the reported calendar year within 150% of the published program length, including on-time graduates, divided by the number of students available for graduation.
- "Graduates Available for Employment" means the number of graduates minus the number of graduates unavailable for employment.
- "Graduates Unavailable for Employment" means the graduates who, after graduation, die, become incarcerated, are called to active military duty, are international students that leave the United States or do not have a visa allowing employment in the United States, or are continuing their education in an accredited or bureau-approved postsecondary institution.
- "Graduates Employed in the Field" means graduates who beginning within six months after a student completes the applicable educational program are gainfully employed, whose employment has been reported, and for whom the institution has documented verification of employment. For occupations for which the state requires passing an examination, the six months period begins after the announcement of the examination results for the first examination available after a student completes an applicable educational program.
- "Placement Rate Employed in the Field" is calculated by dividing the number of graduates gainfully employed in the field by the number of graduates available for employment.
- "Number of Graduates Taking Exam" is the number of graduates who took the first available exam in the reported calendar year.
- "First Available Exam Date" is the date for the first available exam after a student completed a program.
- "Passage Rate" is calculated by dividing the number of graduates who passed the exam by the number of graduates who took the reported licensing exam.
- "Number Who Passed First Available Exam" is the number of graduates who took and passed the first available licensing exam after completing the program.
- "Salary" is as reported by graduate or graduate's employer.
- "No Salary Information Reported" is the number of graduates for whom, after making reasonable attempts, the school was not able to obtain salary information.



STUDENT'S RIGHT TO CANCEL

A student has the right to cancel his or her enrollment agreement for a program of instruction, without any penalty or obligations, through attendance at the first class session, or the seventh day after enrollment, whichever is later. After the end of the cancellation period, the student also has the right to stop school at any time, and has the right to receive a pro rata refund if the student has completed 60% or less of the program.

Cancellation may occur when the student provides a written notice of cancellation to the school, or by the student's conduct, including, but not necessarily limited to, a student's lack of attendance. The written notice of cancellation, if sent by mail, is effective when deposited in the mail properly addressed with proper postage. The written notice of cancellation need not take any particular form and, however expressed, it is effective if it shows that the student no longer wishes to be bound by the Enrollment Agreement. Enrollment time is defined as the time between the actual starting date and the date of the student's last day of physical attendance in school. The student's refund rights are described in the contract. If the school closes before you graduate, you may be entitled to a refund. Contact the Bureau for Private Postsecondary Education at the address and phone number printed on page 8 of this School Performance Fact Sheet.





SCHOOL PERFORMANCE FACT SHEET CALENDAR YEARS 2020 & 2021 TEMECULA (HYBRID & IN-CLASS) Administrative Medical Assistant – 600 Hours / 25 Weeks

On-time Completion Rates (Graduation Rates)

Calendar Year	Number of Students who Began the Program	Students Available for Graduation	Number of On-time Graduates	On-time Completion Rate
2020	2	2	2	100%
2021	2	2	2	100%

Includes data for two calendar years prior to reporting

Student's Initials: Date:

ate:

Initial only after you have had sufficient time to read and understand the information.

Students Completing Within 150% of the Published Program Length

Calendar Year	Number of Students Who Began the Program	Students Available for Graduation	150% Graduates	150% Completion Rate
2020	2	2	2	100%
2021	2	2	2	100%

Student's Initials:______ Date:_____



Job Placement Rates (includes data for two calendar years prior to reporting)

Calendar Year	Number of Students Who Began the Program	Number of Graduates	Graduates Available for Employment	Graduates Employed in the Field	Placement Rate % Employed in Field
2020	2	2	2	2	100%
2021	2	2	2	2	100%

You may obtain from the institution a list of the employment positions determined to be in the field for which a student received education and training. (Please contact Director of Placement, HealthStaff Training Institute)

Gainfully Employed Categories includes data for two calendar years prior to reporting)

Part Time vs. Full Time Employment

Calendar Year	Graduates Employed in the field 20 to 29 hours per week	Graduates Employed in the field at least 30 hours per week	Total Graduates Employed in the Field
2020	0	2	2
2021	1	1	2

Single Position vs. Concurrent Aggregated Positions

Calendar Year	Graduates Employed in the field in a single position	Graduates Employed in the field in concurrent aggregated positions	Total Graduates Employed in the Field
2020	2	0	2
2021	2	0	2

Self-Employed/Freelance Positions

Calendar Year	Graduates Employed who are self-employed or working freelance	Total Graduates Employed in the Field
2020	0	2
2021	0	2



Institutional Employment

Calendar Year	Graduates Employed in the field who are employed by the institution, an employer owned by the institution, or an employer who shares ownership with the institution	Total Graduates Employed in the Field
2020	0	2
2021	0	2

Student's Initials: Date:

Initial only after you have had sufficient time to read and understand the information.

License Examination Passage Rates (includes data for two calendar years prior to reporting)

Gra	nber of duates in dar Year	Number of Students Taking Exam	Number Who Passed First Available Exam	Number Who Failed First Available Exam	Passage Rate
2020	N/A	N/A	N/A	N/A	N/A
2021	N/A	N/A	N/A	N/A	N/A

Student's Initials: Date:

Initial only after you have had sufficient time to read and understand the information.

Salary and Wage Information (includes data for two calendar years prior to reporting)

Calendar Year	Graduates Available for Employment	Graduates Employed in Field	\$20,000 - \$25,000	\$25,001 - \$30,000	\$30,001 - \$35,000	\$35,001 - \$40,000	\$40,001 - \$45,000	\$45,001 - \$50,000	No Salary Inform- ation Reported
2020	2	2	0	1	1	0	0	0	0
2021	2	2	0	1	0	0	1	0	0

Annual salary and wages reported for graduates employed in the field.

A list of sources used to substantiate salary disclosure is available from the school. (Please contact your Admission Director)

Student's Initials: Date:



Cost of Educational Program

Total charges for the <u>Administrative Medical Assistant</u> program for students completing on-time in 2020: <u>\$4,995.00</u>. Additional charges may be incurred if the program is not completed on-time.

Total charges for the <u>Administrative Medical Assistant</u> program for students completing on-time in 2021: <u>\$5,595.00</u>. Additional charges may be incurred if the program is not completed on-time.

Student's Initials:______ Date:_____ Initial only after you have had sufficient time to read and understand the information.

Federal Student Loan Debt

Students at HealthStaff Training Institute are not eligible for federal student loans. This institution does not meet the U.S. Department of Education criteria that would allow its students to participate in federal student aid programs.

Student's Initials: Date:

Initial only after you have had sufficient time to read and understand the information.

This fact sheet is filed with the Bureau for Private Postsecondary Education. Regardless of any information you may have relating to completion rates, placement rates, starting salaries, or license exam passage rates, this fact sheet contains the information as calculated pursuant to state law.

Any question a student may have regarding this fact sheet may have not been satisfactory answered by the institution may be directed to Bureau for Private Postsecondary Education at 1747 North Market Blvd., Suite 225, Sacramento, CA 95834, www.bppe.ca.gov, toll-free telephone number (888) 370-7589 or fax (916) 263-1897.

Student Name - Print

Student Signature

Date

School Official

Date



HealthStaff Training Institute

27645 Jefferson Avenue, Suite 116, Temecula, CA 92590 (909) 321-5778 www.healthstafftraining.com

Definitions

- "Number of Students Who Began the Program" means the number of students who began a program who were scheduled to complete the program within 100% of the published program length within the reporting calendar year and excludes all students who cancelled during the cancellation period.
- "Students Available for Graduation" is the number of students who began the program minus the number of students who have died, been incarcerated, or been called to active military duty.
- "Number of On-time Graduates" is the number of students who completed the program within 100% of the published program length within the reporting calendar year.
- "On-time Completion Rate" is the number of on-time graduates divided by the number of students available for graduation.
- "150% Graduates" is the number of students who completed the program within 150% of the program length (includes on-time graduates).
- "150% Completion Rate" is the number of students who completed the program in the reported calendar year within 150% of the published program length, including on-time graduates, divided by the number of students available for graduation.
- "Graduates Available for Employment" means the number of graduates minus the number of graduates unavailable for employment.
- "Graduates Unavailable for Employment" means the graduates who, after graduation, die, become incarcerated, are called to active military duty, are international students that leave the United States or do not have a visa allowing employment in the United States, or are continuing their education in an accredited or bureau-approved postsecondary institution.
- "Graduates Employed in the Field" means graduates who beginning within six months after a student completes the applicable educational program are gainfully employed, whose employment has been reported, and for whom the institution has documented verification of employment. For occupations for which the state requires passing an examination, the six months period begins after the announcement of the examination results for the first examination available after a student completes an applicable educational program.
- "Placement Rate Employed in the Field" is calculated by dividing the number of graduates gainfully employed in the field by the number of graduates available for employment.
- "Number of Graduates Taking Exam" is the number of graduates who took the first available exam in the reported calendar year.
- "First Available Exam Date" is the date for the first available exam after a student completed a program.
- "Passage Rate" is calculated by dividing the number of graduates who passed the exam by the number of graduates who took the reported licensing exam.
- "Number Who Passed First Available Exam" is the number of graduates who took and passed the first available licensing exam after completing the program.
- "Salary" is as reported by graduate or graduate's employer.
- "No Salary Information Reported" is the number of graduates for whom, after making reasonable attempts, the school was not able to obtain salary information.



STUDENT'S RIGHT TO CANCEL

A student has the right to cancel his or her enrollment agreement for a program of instruction, without any penalty or obligations, through attendance at the first class session, or the seventh day after enrollment, whichever is later. After the end of the cancellation period, the student also has the right to stop school at any time, and has the right to receive a pro rata refund if the student has completed 60% or less of the program.

Cancellation may occur when the student provides a written notice of cancellation to the school, or by the student's conduct, including, but not necessarily limited to, a student's lack of attendance. The written notice of cancellation, if sent by mail, is effective when deposited in the mail properly addressed with proper postage. The written notice of cancellation need not take any particular form and, however expressed, it is effective if it shows that the student no longer wishes to be bound by the Enrollment Agreement. Enrollment time is defined as the time between the actual starting date and the date of the student's last day of physical attendance in school. The student's refund rights are described in the contract. If the school closes before you graduate, you may be entitled to a refund. Contact the Bureau for Private Postsecondary Education at the address and phone number printed on page 8 of this School Performance Fact Sheet.





27645 Jefferson Avenue, Suite 116, Temecula, CA 92590 (909) 321-5778 www.healthstafftraining.com

SCHOOL PERFORMANCE FACT SHEET CALENDAR YEARS 2020 & 2021 **TEMECULA (HYBRID & IN-CLASS)**

Clinical & Administrative Medical Assistant – 930 Hours / 36 Weeks

On-time Completion Rates (Graduation Rates)

Calendar Year	Number of Students who Began the Program	Students Available for Graduation	Number of On-time Graduates	On-time Completion Rate
2020	33	33	25	76%
2021	35	35	18	51%

Includes data for two calendar years prior to reporting

Student's Initials: Date:

Initial only after you have had sufficient time to read and understand the information.

Students Completing Within 150% of the Published Program Length

Calendar Year	Number of Students Who Began the Program	Students Available for Graduation	150% Graduates	150% Completion Rate
2020	33	33	30	91%
2021	35	35	21	60%

Student's Initials: Date:



Job Placement Rates (includes data for two calendar years prior to reporting)

Calendar Year	Number of Students Who Began the Program	Number of Graduates	Graduates Available for Employment	Graduates Employed in the Field	Placement Rate % Employed in Field
2020	33	30	30	26	87%
2021	35	21	21	17	81%

You may obtain from the institution a list of the employment positions determined to be in the field for which a student received education and training. (Please contact Director of Placement, HealthStaff Training Institute)

Gainfully Employed Categories includes data for two calendar years prior to reporting)

Part Time vs. Full Time Employment

Calendar Year	Graduates Employed in the field 20 to 29 hours per week	Graduates Employed in the field at least 30 hours per week	Total Graduates Employed in the Field
2020	3	23	26
2021	2	15	17

Single Position vs. Concurrent Aggregated Positions

Calendar Year	Graduates Employed in the field in a single position	Graduates Employed in the field in concurrent aggregated positions	Total Graduates Employed in the Field
2020	26	0	26
2021	17	0	17

Self-Employed/Freelance Positions

Calendar Year	Graduates Employed who are self-employed or working freelance	Total Graduates Employed in the Field
2020	0	26
2021	0	17



Institutional Employment

Calendar Year	Graduates Employed in the field who are employed by the institution, an employer owned by the institution, or an employer who shares ownership with the institution	Total Graduates Employed in the Field
2020	0	26
2021	0	17

Student's Initials: Date:

Initial only after you have had sufficient time to read and understand the information.

License Examination Passage Rates (includes data for two calendar years prior to reporting)

Gra	nber of duates in dar Year	Number of Students Taking Exam	Number Who Passed First Available Exam	Number Who Failed First Available Exam	Passage Rate
2020	N/A	N/A	N/A	N/A	N/A
2021	N/A	N/A	N/A	N/A	N/A

Student's Initials: Date:

Initial only after you have had sufficient time to read and understand the information.

Salary and Wage Information (includes data for two calendar years prior to reporting)

Calendar Year	Graduates Available for Employment	Graduates Employed in Field	\$20,000 - \$25,000	\$25,001 - \$30,000	\$30,001 - \$35,000	\$35,001 - \$40,000	\$40,001 - \$45,000	\$45,001 - \$50,000	No Salary Inform- ation Reported
2020	22	26	4	0	2	4.0	4	0	_
2020	33	26	L	0	3	16	1	0	5

Annual salary and wages reported for graduates employed in the field.

A list of sources used to substantiate salary disclosure is available from the school. (Please contact your Admission Director)

Student's Initials: Date:



Cost of Educational Program

Total charges for the Clinical & Administrative Medical Assistant program for students completing on-time in 2020: **<u>\$6,995.00</u>**. Additional charges may be incurred if the program is not completed on-time.

Total charges for the Clinical & Administrative Medical Assistant program for students completing on-time in 2021: **\$7,995.00**. Additional charges may be incurred if the program is not completed on-time.

Student's Initials: Date: Initial only after you have had sufficient time to read and understand the information.

Federal Student Loan Debt

Students at HealthStaff Training Institute are not eligible for federal student loans. This institution does not meet the U.S. Department of Education criteria that would allow its students to participate in federal student aid programs.

Student's Initials: Date:

Initial only after you have had sufficient time to read and understand the information.

This fact sheet is filed with the Bureau for Private Postsecondary Education. Regardless of any information you may have relating to completion rates, placement rates, starting salaries, or license exam passage rates, this fact sheet contains the information as calculated pursuant to state law.

Any question a student may have regarding this fact sheet may have not been satisfactory answered by the institution may be directed to Bureau for Private Postsecondary Education at 1747 North Market Blvd., Suite 225, Sacramento, CA 95834, www.bppe.ca.gov, toll-free telephone number (888) 370-7589 or fax (916) 263-1897.

Student Name - Print

Student Signature

Date

School Official

Date



Definitions


- "Number of Students Who Began the Program" means the number of students who began a program who were scheduled to complete the program within 100% of the published program length within the reporting calendar year and excludes all students who cancelled during the cancellation period.
- "Students Available for Graduation" is the number of students who began the program minus the number of students who have died, been incarcerated, or been called to active military duty.
- "Number of On-time Graduates" is the number of students who completed the program within 100% of the published program length within the reporting calendar year.
- "On-time Completion Rate" is the number of on-time graduates divided by the number of students available for graduation.
- "150% Graduates" is the number of students who completed the program within 150% of the program length (includes on-time graduates).
- "150% Completion Rate" is the number of students who completed the program in the reported calendar year within 150% of the published program length, including on-time graduates, divided by the number of students available for graduation.
- "Graduates Available for Employment" means the number of graduates minus the number of graduates unavailable for employment.
- "Graduates Unavailable for Employment" means the graduates who, after graduation, die, become incarcerated, are called to active military duty, are international students that leave the United States or do not have a visa allowing employment in the United States, or are continuing their education in an accredited or bureau-approved postsecondary institution.
- "Graduates Employed in the Field" means graduates who beginning within six months after a student completes the applicable educational program are gainfully employed, whose employment has been reported, and for whom the institution has documented verification of employment. For occupations for which the state requires passing an examination, the six months period begins after the announcement of the examination results for the first examination available after a student completes an applicable educational program.
- "Placement Rate Employed in the Field" is calculated by dividing the number of graduates gainfully employed in the field by the number of graduates available for employment.
- "Number of Graduates Taking Exam" is the number of graduates who took the first available exam in the reported calendar year.
- "First Available Exam Date" is the date for the first available exam after a student completed a program.
- "Passage Rate" is calculated by dividing the number of graduates who passed the exam by the number of graduates who took the reported licensing exam.
- "Number Who Passed First Available Exam" is the number of graduates who took and passed the first available licensing exam after completing the program.
- "Salary" is as reported by graduate or graduate's employer.
- "No Salary Information Reported" is the number of graduates for whom, after making reasonable attempts, the school was not able to obtain salary information.



STUDENT'S RIGHT TO CANCEL

A student has the right to cancel his or her enrollment agreement for a program of instruction, without any penalty or obligations, through attendance at the first class session, or the seventh day after enrollment, whichever is later. After the end of the cancellation period, the student also has the right to stop school at any time, and has the right to receive a pro rata refund if the student has completed 60% or less of the program.

Cancellation may occur when the student provides a written notice of cancellation to the school, or by the student's conduct, including, but not necessarily limited to, a student's lack of attendance. The written notice of cancellation, if sent by mail, is effective when deposited in the mail properly addressed with proper postage. The written notice of cancellation need not take any particular form and, however expressed, it is effective if it shows that the student no longer wishes to be bound by the Enrollment Agreement. Enrollment time is defined as the time between the actual starting date and the date of the student's last day of physical attendance in school. The student's refund rights are described in the contract. If the school closes before you graduate, you may be entitled to a refund. Contact the Bureau for Private Postsecondary Education at the address and phone number printed on page 8 of this School Performance Fact Sheet.





SCHOOL PERFORMANCE FACT SHEET CALENDAR YEARS 2020 & 2021 TEMECULA (HYBRID & IN-CLASS) Clinical Medical Assistant – 600 Hours / 25 Weeks

On-time Completion Rates (Graduation Rates)

Calendar Year	Number of Students who Began the Program	Students Available for Graduation	Number of On-time Graduates	On-time Completion Rate
2020	2	2	1	50%
2021	2	2	2	50%

Includes data for two calendar years prior to reporting

Student's Initials: Date:

ate:

Initial only after you have had sufficient time to read and understand the information.

Students Completing Within 150% of the Published Program Length

Calendar Year	Number of Students Who Began the Program	Students Available for Graduation	150% Graduates	150% Completion Rate
2020	2	2	2	100%
2021	2	2	2	100%

Student's Initials:______ Date:_____ Initial only after you have had sufficient time to read and understand the information.



Job Placement Rates (includes data for two calendar years prior to reporting)

Calendar Year	Number of Students Who Began the Program	Number of Graduates	Graduates Available for Employment	Graduates Employed in the Field	Placement Rate % Employed in Field
2020	2	2	2	1	50%
2021	2	2	2	2	100%

You may obtain from the institution a list of the employment positions determined to be in the field for which a student received education and training. (Please contact Director of Placement, HealthStaff Training Institute)

Gainfully Employed Categories includes data for two calendar years prior to reporting)

Part Time vs. Full Time Employment

Calendar Year	Graduates Employed in the field 20 to 29 hours per week	Graduates Employed in the field at least 30 hours per week	Total Graduates Employed in the Field
2020	0	1	1
2021	0	2	2

Single Position vs. Concurrent Aggregated Positions

Calendar Year	Graduates Employed in the field in a single position	Graduates Employed in the field in concurrent aggregated positions	Total Graduates Employed in the Field
2020	1	0	1
2021	2	0	2

Self-Employed/Freelance Positions

Calendar Year	Graduates Employed who are self-employed or working freelance	Total Graduates Employed in the Field
2020	0	1
2021	0	2



Institutional Employment

Calendar Year	Graduates Employed in the field who are employed by the institution, an employer owned by the institution, or an employer who shares ownership with the institution	Total Graduates Employed in the Field
2020	0	1
2021	0	2

Student's Initials: Date:

Initial only after you have had sufficient time to read and understand the information.

License Examination Passage Rates (includes data for two calendar years prior to reporting)

Gra	nber of duates in dar Year	Number of Students Taking Exam	Number Who Passed First Available Exam	Number Who Failed First Available Exam	Passage Rate
2020	N/A	N/A	N/A	N/A	N/A
2021	N/A	N/A	N/A	N/A	N/A

Student's Initials: Date:

Initial only after you have had sufficient time to read and understand the information.

Salary and Wage Information (includes data for two calendar years prior to reporting)

Calendar Year	Graduates Available for Employment	Graduates Employed in Field	\$20,000 - \$25,000	\$25,001 - \$30,000	\$30,001 - \$35,000	\$35,001 - \$40,000	\$40,001 - \$45,000	\$45,001 - \$50,000	No Salary Inform- ation Reported
									-
2020	2	1	0	0	0	1	0	0	0

Annual salary and wages reported for graduates employed in the field.

A list of sources used to substantiate salary disclosure is available from the school. (Please contact your Admission Director)

Student's Initials: Date:



Cost of Educational Program

Total charges for the <u>Clinical Medical Assistant</u> program for students completing on-time in 2020: <u>\$6,395.00</u>. Additional charges may be incurred if the program is not completed on-time.

Total charges for the <u>Clinical Medical Assistant</u> program for students completing on-time in 2021: <u>\$6,995.00</u>. Additional charges may be incurred if the program is not completed on-time.

Student's Initials:______ Date:_____ Initial only after you have had sufficient time to read and understand the information.

Federal Student Loan Debt

Students at HealthStaff Training Institute are not eligible for federal student loans. This institution does not meet the U.S. Department of Education criteria that would allow its students to participate in federal student aid programs.

Student's Initials:______ Date:

Initial only after you have had sufficient time to read and understand the information.

This fact sheet is filed with the Bureau for Private Postsecondary Education. Regardless of any information you may have relating to completion rates, placement rates, starting salaries, or license exam passage rates, this fact sheet contains the information as calculated pursuant to state law.

Any question a student may have regarding this fact sheet may have not been satisfactory answered by the institution may be directed to Bureau for Private Postsecondary Education at 1747 North Market Blvd., Suite 225, Sacramento, CA 95834, <u>www.bppe.ca.gov</u>, toll-free telephone number (888) 370-7589 or fax (916) 263-1897.

Student Name - Print

Student Signature

School Official

<mark>Date</mark>

Date



Definitions


- "Number of Students Who Began the Program" means the number of students who began a program who were scheduled to complete the program within 100% of the published program length within the reporting calendar year and excludes all students who cancelled during the cancellation period.
- "Students Available for Graduation" is the number of students who began the program minus the number of students who have died, been incarcerated, or been called to active military duty.
- "Number of On-time Graduates" is the number of students who completed the program within 100% of the published program length within the reporting calendar year.
- "On-time Completion Rate" is the number of on-time graduates divided by the number of students available for graduation.
- "150% Graduates" is the number of students who completed the program within 150% of the program length (includes on-time graduates).
- "150% Completion Rate" is the number of students who completed the program in the reported calendar year within 150% of the published program length, including on-time graduates, divided by the number of students available for graduation.
- "Graduates Available for Employment" means the number of graduates minus the number of graduates unavailable for employment.
- "Graduates Unavailable for Employment" means the graduates who, after graduation, die, become incarcerated, are called to active military duty, are international students that leave the United States or do not have a visa allowing employment in the United States, or are continuing their education in an accredited or bureau-approved postsecondary institution.
- "Graduates Employed in the Field" means graduates who beginning within six months after a student completes the applicable educational program are gainfully employed, whose employment has been reported, and for whom the institution has documented verification of employment. For occupations for which the state requires passing an examination, the six months period begins after the announcement of the examination results for the first examination available after a student completes an applicable educational program.
- "Placement Rate Employed in the Field" is calculated by dividing the number of graduates gainfully employed in the field by the number of graduates available for employment.
- "Number of Graduates Taking Exam" is the number of graduates who took the first available exam in the reported calendar year.
- "First Available Exam Date" is the date for the first available exam after a student completed a program.
- "Passage Rate" is calculated by dividing the number of graduates who passed the exam by the number of graduates who took the reported licensing exam.
- "Number Who Passed First Available Exam" is the number of graduates who took and passed the first available licensing exam after completing the program.
- "Salary" is as reported by graduate or graduate's employer.
- "No Salary Information Reported" is the number of graduates for whom, after making reasonable attempts, the school was not able to obtain salary information.



STUDENT'S RIGHT TO CANCEL

A student has the right to cancel his or her enrollment agreement for a program of instruction, without any penalty or obligations, through attendance at the first class session, or the seventh day after enrollment, whichever is later. After the end of the cancellation period, the student also has the right to stop school at any time, and has the right to receive a pro rata refund if the student has completed 60% or less of the program.

Cancellation may occur when the student provides a written notice of cancellation to the school, or by the student's conduct, including, but not necessarily limited to, a student's lack of attendance. The written notice of cancellation, if sent by mail, is effective when deposited in the mail properly addressed with proper postage. The written notice of cancellation need not take any particular form and, however expressed, it is effective if it shows that the student no longer wishes to be bound by the Enrollment Agreement. Enrollment time is defined as the time between the actual starting date and the date of the student's last day of physical attendance in school. The student's refund rights are described in the contract. If the school closes before you graduate, you may be entitled to a refund. Contact the Bureau for Private Postsecondary Education at the address and phone number printed on page 8 of this School Performance Fact Sheet.





27645 Jefferson Avenue, Suite 116, Temecula, CA 92590 (909) 321-5778 www.healthstafftraining.com

SCHOOL PERFORMANCE FACT SHEET CALENDAR YEARS 2020 & 2021 TEMECULA (HYBRID & IN-CLASS) Computerized Office & Accounting – 510 Hours / 20 Weeks

On-time Completion Rates (Graduation Rates)

Calendar Year	Number of Students who Began the Program	Students Available for Graduation	Number of On-time Graduates	On-time Completion Rate
2020	41	41	26	63%
2021	20	20	15	75%

Includes data for two calendar years prior to reporting

Student's Initials: Date:

ate:

Initial only after you have had sufficient time to read and understand the information.

Students Completing Within 150% of the Published Program Length

Calendar Year	Number of Students Who Began the Program	Students Available for Graduation	150% Graduates	150% Completion Rate
2020	41	41	34	83%
2021	20	20	17	85%

Student's Initials:______Date:_____



Job Placement Rates (includes data for two calendar years prior to reporting)

Calendar Year	Number of Students Who Began the Program	Number of Graduates	Graduates Available for Employment	Graduates Employed in the Field	Placement Rate % Employed in Field
2020	41	34	34	22	65%
2021	20	17	17	10	59%

You may obtain from the institution a list of the employment positions determined to be in the field for which a student received education and training. (Please contact Director of Placement, HealthStaff Training Institute)

Gainfully Employed Categories includes data for two calendar years prior to reporting)

Part Time vs. Full Time Employment

Calendar Year	Graduates Employed in the field 20 to 29 hours per week	Graduates Employed in the field at least 30 hours per week	Total Graduates Employed in the Field
2020	5	17	22
2021	1	9	10

Single Position vs. Concurrent Aggregated Positions

Calendar Year	Graduates Employed in the field in a single position	Graduates Employed in the field in concurrent aggregated positions	Total Graduates Employed in the Field
2020	18	4	22
2021	8	2	10

Self-Employed/Freelance Positions

Calendar Year	Graduates Employed who are self-employed or working freelance	Total Graduates Employed in the Field	
2020	0	22	
2021	0	10	



Institutional Employment

Calendar Year	Graduates Employed in the field who are employed by the institution, an employer owned by the institution, or an employer who shares ownership with the institution	Total Graduates Employed in the Field
2020	0	22
2021	0	10

Student's Initials: Date:

Initial only after you have had sufficient time to read and understand the information.

License Examination Passage Rates (includes data for two calendar years prior to reporting)

Number of Graduates in Calendar Year		Number of Students Taking Exam	Number Who Passed First Available Exam	Number Who Failed First Available Exam	Passage Rate	
2020	N/A	N/A	N/A	N/A	N/A	
2021	N/A	N/A	N/A	N/A	N/A	

Student's Initials: Date:

Initial only after you have had sufficient time to read and understand the information.

Salary and Wage Information (includes data for two calendar years prior to reporting)

Calendar Year	Graduates Available for Employment	Graduates Employed in Field	\$20,000 - \$25,000	\$25,001 - \$30,000	\$30,001 - \$35,000	\$35,001 - \$40,000	\$40,001 - \$45,000	\$45,001 - \$50,000	No Salary Inform- ation Reported
2020	31	22	0	1	2	4	9	2	4
2021	17	10	0	1	2	2	2	0	3

Annual salary and wages reported for graduates employed in the field.

A list of sources used to substantiate salary disclosure is available from the school. (Please contact your Admission Director)

Student's Initials: Date:



Cost of Educational Program

Total charges for the Computerized Office & Accounting program for students completing on-time in 2020: \$4,995.00 . Additional charges may be incurred if the program is not completed on-time.

Total charges for the Computerized Office & Accounting program for students completing on-time in 2021: \$5,995.00. Additional charges may be incurred if the program is not completed on-time.

Student's Initials: Date: Initial only after you have had sufficient time to read and understand the information.

Federal Student Loan Debt

Students at HealthStaff Training Institute are not eligible for federal student loans. This institution does not meet the U.S. Department of Education criteria that would allow its students to participate in federal student aid programs.

Student's Initials: Date:

Initial only after you have had sufficient time to read and understand the information.

This fact sheet is filed with the Bureau for Private Postsecondary Education. Regardless of any information you may have relating to completion rates, placement rates, starting salaries, or license exam passage rates, this fact sheet contains the information as calculated pursuant to state law.

Any question a student may have regarding this fact sheet may have not been satisfactory answered by the institution may be directed to Bureau for Private Postsecondary Education at 1747 North Market Blvd., Suite 225, Sacramento, CA 95834, www.bppe.ca.gov, toll-free telephone number (888) 370-7589 or fax (916) 263-1897.

Student Name - Print

Student Signature

Date

School Official

Date



HealthStaff Training Institute 27645 Jefferson Avenue, Suite 116, Temecula, CA 92590 (909) 321-5778 www.healthstafftraining.com

Definitions


- "Number of Students Who Began the Program" means the number of students who began a program who were scheduled to complete the program within 100% of the published program length within the reporting calendar year and excludes all students who cancelled during the cancellation period.
- "Students Available for Graduation" is the number of students who began the program minus the number of students who have died, been incarcerated, or been called to active military duty.
- "Number of On-time Graduates" is the number of students who completed the program within 100% of the published program length within the reporting calendar year.
- "On-time Completion Rate" is the number of on-time graduates divided by the number of students available for graduation.
- "150% Graduates" is the number of students who completed the program within 150% of the program length (includes on-time graduates).
- "150% Completion Rate" is the number of students who completed the program in the reported calendar year within 150% of the published program length, including on-time graduates, divided by the number of students available for graduation.
- "Graduates Available for Employment" means the number of graduates minus the number of graduates unavailable for employment.
- "Graduates Unavailable for Employment" means the graduates who, after graduation, die, become incarcerated, are called to active military duty, are international students that leave the United States or do not have a visa allowing employment in the United States, or are continuing their education in an accredited or bureau-approved postsecondary institution.
- "Graduates Employed in the Field" means graduates who beginning within six months after a student completes the applicable educational program are gainfully employed, whose employment has been reported, and for whom the institution has documented verification of employment. For occupations for which the state requires passing an examination, the six months period begins after the announcement of the examination results for the first examination available after a student completes an applicable educational program.
- "Placement Rate Employed in the Field" is calculated by dividing the number of graduates gainfully employed in the field by the number of graduates available for employment.
- "Number of Graduates Taking Exam" is the number of graduates who took the first available exam in the reported calendar year.
- "First Available Exam Date" is the date for the first available exam after a student completed a program.
- "Passage Rate" is calculated by dividing the number of graduates who passed the exam by the number of graduates who took the reported licensing exam.
- "Number Who Passed First Available Exam" is the number of graduates who took and passed the first available licensing exam after completing the program.
- "Salary" is as reported by graduate or graduate's employer.
- "No Salary Information Reported" is the number of graduates for whom, after making reasonable attempts, the school was not able to obtain salary information.



STUDENT'S RIGHT TO CANCEL

A student has the right to cancel his or her enrollment agreement for a program of instruction, without any penalty or obligations, through attendance at the first class session, or the seventh day after enrollment, whichever is later. After the end of the cancellation period, the student also has the right to stop school at any time, and has the right to receive a pro rata refund if the student has completed 60% or less of the program.

Cancellation may occur when the student provides a written notice of cancellation to the school, or by the student's conduct, including, but not necessarily limited to, a student's lack of attendance. The written notice of cancellation, if sent by mail, is effective when deposited in the mail properly addressed with proper postage. The written notice of cancellation need not take any particular form and, however expressed, it is effective if it shows that the student no longer wishes to be bound by the Enrollment Agreement. Enrollment time is defined as the time between the actual starting date and the date of the student's last day of physical attendance in school. The student's refund rights are described in the contract. If the school closes before you graduate, you may be entitled to a refund. Contact the Bureau for Private Postsecondary Education at the address and phone number printed on page 8 of this School Performance Fact Sheet.





SCHOOL PERFORMANCE FACT SHEET CALENDAR YEARS 2020 & 2021 TEMECULA (HYBRID & IN-CLASS) Drug & Alcohol Counseling – 605 Hours / 22 Weeks

On-time Completion Rates (Graduation Rates)

Calendar Year	Number of Students who Began the Program	Students Available for Graduation	Number of On-time Graduates	On-time Completion Rate
2020	18	18	14	78%
2021	20	20	4	20%

Includes data for two calendar years prior to reporting

Student's Initials: Date:

ate:

Initial only after you have had sufficient time to read and understand the information.

Students Completing Within 150% of the Published Program Length

Calendar Year	Number of Students Who Began the Program	Students Available for Graduation	150% Graduates	150% Completion Rate
2020	18	18	18	100%
2021	20	20	5	25%

Student's Initials:______Date:_____



Job Placement Rates (includes data for two calendar years prior to reporting)

Calendar Year	Number of Students Who Began the Program	Number of Graduates	Graduates Available for Employment	Graduates Employed in the Field	Placement Rate % Employed in Field
2020	18	18	18	17	94%
2021	20	5	5	5	100%

You may obtain from the institution a list of the employment positions determined to be in the field for which a student received education and training. (Please contact Director of Placement, HealthStaff Training Institute)

Gainfully Employed Categories includes data for two calendar years prior to reporting)

Part Time vs. Full Time Employment

Calendar Year	Graduates Employed in the field 20 to 29 hours per week	Graduates Employed in the field at least 30 hours per week	Total Graduates Employed in the Field
2020	1	16	17
2021	0	5	5

Single Position vs. Concurrent Aggregated Positions

Calendar Year	Graduates Employed in the field in a single position	Graduates Employed in the field in concurrent aggregated positions	Total Graduates Employed in the Field
2020	16	1	17
2021	5	0	5

Self-Employed/Freelance Positions

Calendar Year	Graduates Employed who are self-employed or working freelance	Total Graduates Employed in the Field
2020	0	17
2021	0	5



Institutional Employment

Calendar Year	Graduates Employed in the field who are employed by the institution, an employer owned by the institution, or an employer who shares ownership with the institution	Total Graduates Employed in the Field
2020	0	17
2021	0	5

Student's Initials: Date:

Initial only after you have had sufficient time to read and understand the information.

License Examination Passage Rates (includes data for two calendar years prior to reporting)

Number of Graduates in Calendar Year		Number of Students Taking Exam	Number Who Passed First Available Exam	Number Who Failed First Available Exam	Passage Rate
2020	N/A	N/A	N/A	N/A	N/A
2021	N/A	N/A	N/A	N/A	N/A

Student's Initials: Date:

Initial only after you have had sufficient time to read and understand the information.

Salary and Wage Information (includes data for two calendar years prior to reporting)

Calendar Year	Graduates Available for Employment	Graduates Employed in Field	\$20,000 - \$25,000	\$25,001 - \$30,000	\$30,001 - \$35,000	\$35,001 - \$40,000	\$40,001 - \$45,000	\$45,001 - \$50,000	No Salary Inform- ation Reported
2020	18	17	0	0	1	10	4	0	2
2021	20	5	0	0	1	2	1	1	0

Annual salary and wages reported for graduates employed in the field.

A list of sources used to substantiate salary disclosure is available from the school. (Please contact your Admission Director)

Student's Initials: Date:



Cost of Educational Program

Total charges for the **Drug & Alcohol Counseling** program for students completing on-time in 2020: <u>\$6,395.00</u>. Additional charges may be incurred if the program is not completed on-time.

Total charges for the **Drug & Alcohol Counseling** program for students completing on-time in 2021: <u>\$6,995.00</u>. Additional charges may be incurred if the program is not completed on-time.

Student's Initials:______ Date:_____ Initial only after you have had sufficient time to read and understand the information.

Federal Student Loan Debt

Students at HealthStaff Training Institute are not eligible for federal student loans. This institution does not meet the U.S. Department of Education criteria that would allow its students to participate in federal student aid programs.

Student's Initials: _____ Date:

Initial only after you have had sufficient time to read and understand the information.

This fact sheet is filed with the Bureau for Private Postsecondary Education. Regardless of any information you may have relating to completion rates, placement rates, starting salaries, or license exam passage rates, this fact sheet contains the information as calculated pursuant to state law.

Any question a student may have regarding this fact sheet may have not been satisfactory answered by the institution may be directed to Bureau for Private Postsecondary Education at 1747 North Market Blvd., Suite 225, Sacramento, CA 95834, <u>www.bppe.ca.gov</u>, toll-free telephone number (888) 370-7589 or fax (916) 263-1897.

Student Name - Print

Student Signature

School Official

<mark>Date</mark>

Date



HealthStaff Training Institute

27645 Jefferson Avenue, Suite 116, Temecula, CA 92590 (909) 321-5778 www.healthstafftraining.com

Definitions


- "Number of Students Who Began the Program" means the number of students who began a program who were scheduled to complete the program within 100% of the published program length within the reporting calendar year and excludes all students who cancelled during the cancellation period.
- "Students Available for Graduation" is the number of students who began the program minus the number of students who have died, been incarcerated, or been called to active military duty.
- "Number of On-time Graduates" is the number of students who completed the program within 100% of the published program length within the reporting calendar year.
- "On-time Completion Rate" is the number of on-time graduates divided by the number of students available for graduation.
- "150% Graduates" is the number of students who completed the program within 150% of the program length (includes on-time graduates).
- "150% Completion Rate" is the number of students who completed the program in the reported calendar year within 150% of the published program length, including on-time graduates, divided by the number of students available for graduation.
- "Graduates Available for Employment" means the number of graduates minus the number of graduates unavailable for employment.
- "Graduates Unavailable for Employment" means the graduates who, after graduation, die, become incarcerated, are called to active military duty, are international students that leave the United States or do not have a visa allowing employment in the United States, or are continuing their education in an accredited or bureau-approved postsecondary institution.
- "Graduates Employed in the Field" means graduates who beginning within six months after a student completes the applicable educational program are gainfully employed, whose employment has been reported, and for whom the institution has documented verification of employment. For occupations for which the state requires passing an examination, the six months period begins after the announcement of the examination results for the first examination available after a student completes an applicable educational program.
- "Placement Rate Employed in the Field" is calculated by dividing the number of graduates gainfully employed in the field by the number of graduates available for employment.
- "Number of Graduates Taking Exam" is the number of graduates who took the first available exam in the reported calendar year.
- "First Available Exam Date" is the date for the first available exam after a student completed a program.
- "Passage Rate" is calculated by dividing the number of graduates who passed the exam by the number of graduates who took the reported licensing exam.
- "Number Who Passed First Available Exam" is the number of graduates who took and passed the first available licensing exam after completing the program.
- "Salary" is as reported by graduate or graduate's employer.
- "No Salary Information Reported" is the number of graduates for whom, after making reasonable attempts, the school was not able to obtain salary information.



STUDENT'S RIGHT TO CANCEL

A student has the right to cancel his or her enrollment agreement for a program of instruction, without any penalty or obligations, through attendance at the first class session, or the seventh day after enrollment, whichever is later. After the end of the cancellation period, the student also has the right to stop school at any time, and has the right to receive a pro rata refund if the student has completed 60% or less of the program.

Cancellation may occur when the student provides a written notice of cancellation to the school, or by the student's conduct, including, but not necessarily limited to, a student's lack of attendance. The written notice of cancellation, if sent by mail, is effective when deposited in the mail properly addressed with proper postage. The written notice of cancellation need not take any particular form and, however expressed, it is effective if it shows that the student no longer wishes to be bound by the Enrollment Agreement. Enrollment time is defined as the time between the actual starting date and the date of the student's last day of physical attendance in school. The student's refund rights are described in the contract. If the school closes before you graduate, you may be entitled to a refund. Contact the Bureau for Private Postsecondary Education at the address and phone number printed on page 8 of this School Performance Fact Sheet.





SCHOOL PERFORMANCE FACT SHEET CALENDAR YEARS 2020 & 2021 TEMECULA (HYBRID & IN-CLASS) Medical Billing & Coding – 240 Hours / 12 Weeks

On-time Completion Rates (Graduation Rates)

Calendar Year	Number of Students who Began the Program	Students Available for Graduation	Number of On-time Graduates	On-time Completion Rate
2020	29	29	19	66%
2021	25	25	12	48%

Includes data for two calendar years prior to reporting

Student's Initials: Date:

ate:

Initial only after you have had sufficient time to read and understand the information.

Students Completing Within 150% of the Published Program Length

Calendar Year	Number of Students Who Began the Program	Students Available for Graduation	150% Graduates	150% Completion Rate
2020	29	29	26	90%
2021	25	25	14	56%

Student's Initials:______ Date:_____



Job Placement Rates (includes data for two calendar years prior to reporting)

Calendar Year	Number of Students Who Began the Program	Number of Graduates	Graduates Available for Employment	Graduates Employed in the Field	Placement Rate % Employed in Field
2020	29	26	26	13	50%
2021	25	14	14	11	79%

You may obtain from the institution a list of the employment positions determined to be in the field for which a student received education and training. (Please contact Director of Placement, HealthStaff Training Institute)

Gainfully Employed Categories includes data for two calendar years prior to reporting)

Part Time vs. Full Time Employment

Calendar Year	Graduates Employed in the field 20 to 29 hours per week	Graduates Employed in the field at least 30 hours per week	Total Graduates Employed in the Field
2020	2	11	13
2021	1	10	11

Single Position vs. Concurrent Aggregated Positions

Calendar Year	Graduates Employed in the field in a single position	Graduates Employed in the field in concurrent aggregated positions	Total Graduates Employed in the Field
2020	13	0	13
2021	11	0	11

Self-Employed/Freelance Positions

Calendar Year	Graduates Employed who are self-employed or working freelance	Total Graduates Employed in the Field
2020	0	13
2021	0	11



Institutional Employment

Calendar Year	Graduates Employed in the field who are employed by the institution, an employer owned by the institution, or an employer who shares ownership with the institution	Total Graduates Employed in the Field
2020	0	13
2021	0	11

Student's Initials: Date:

Initial only after you have had sufficient time to read and understand the information.

License Examination Passage Rates (includes data for two calendar years prior to reporting)

Gra	nber of duates in dar Year	Number of Students Taking Exam	Number Who Passed First Available Exam	Number Who Failed First Available Exam	Passage Rate
2020	N/A	N/A	N/A	N/A	N/A
2021	N/A	N/A	N/A	N/A	N/A

Student's Initials: Date:

Initial only after you have had sufficient time to read and understand the information.

Salary and Wage Information (includes data for two calendar years prior to reporting)

Calendar Year	Graduates Available for Employment	Graduates Employed in Field	\$20,000 - \$25,000	\$25,001 - \$30,000	\$30,001 - \$35,000	\$35,001 - \$40,000	\$40,001 - \$45,000	\$45,001 - \$50,000	No Salary Inform- ation Reported
									Reported
2020	24	13	0	0	2	7	1	0	3

Annual salary and wages reported for graduates employed in the field.

A list of sources used to substantiate salary disclosure is available from the school. (Please contact your Admission Director)

Student's Initials: Date:



Cost of Educational Program

Total charges for the <u>Medical Billing & Coding</u> program for students completing on-time in 2020: <u>\$4,995.00</u>. Additional charges may be incurred if the program is not completed on-time.

Total charges for the <u>Medical Billing & Coding</u> program for students completing on-time in 2021: <u>\$5,995.00</u>. Additional charges may be incurred if the program is not completed on-time.

Student's Initials:______ Date:_____ Initial only after you have had sufficient time to read and understand the information.

Federal Student Loan Debt

Students at HealthStaff Training Institute are not eligible for federal student loans. This institution does not meet the U.S. Department of Education criteria that would allow its students to participate in federal student aid programs.

Student's Initials:______ Date:_____

Initial only after you have had sufficient time to read and understand the information.

This fact sheet is filed with the Bureau for Private Postsecondary Education. Regardless of any information you may have relating to completion rates, placement rates, starting salaries, or license exam passage rates, this fact sheet contains the information as calculated pursuant to state law.

Any question a student may have regarding this fact sheet may have not been satisfactory answered by the institution may be directed to Bureau for Private Postsecondary Education at 1747 North Market Blvd., Suite 225, Sacramento, CA 95834, <u>www.bppe.ca.gov</u>, toll-free telephone number (888) 370-7589 or fax (916) 263-1897.

Student Name - Print

Student Signature

School Official

<mark>Date</mark>

Date



HealthStaff Training Institute

27645 Jefferson Avenue, Suite 116, Temecula, CA 92590 (909) 321-5778 www.healthstafftraining.com

Definitions

- "Number of Students Who Began the Program" means the number of students who began a program who were scheduled to complete the program within 100% of the published program length within the reporting calendar year and excludes all students who cancelled during the cancellation period.
- "Students Available for Graduation" is the number of students who began the program minus the number of students who have died, been incarcerated, or been called to active military duty.
- "Number of On-time Graduates" is the number of students who completed the program within 100% of the published program length within the reporting calendar year.
- "On-time Completion Rate" is the number of on-time graduates divided by the number of students available for graduation.
- "150% Graduates" is the number of students who completed the program within 150% of the program length (includes on-time graduates).
- "150% Completion Rate" is the number of students who completed the program in the reported calendar year within 150% of the published program length, including on-time graduates, divided by the number of students available for graduation.
- "Graduates Available for Employment" means the number of graduates minus the number of graduates unavailable for employment.
- "Graduates Unavailable for Employment" means the graduates who, after graduation, die, become incarcerated, are called to active military duty, are international students that leave the United States or do not have a visa allowing employment in the United States, or are continuing their education in an accredited or bureau-approved postsecondary institution.
- "Graduates Employed in the Field" means graduates who beginning within six months after a student completes the applicable educational program are gainfully employed, whose employment has been reported, and for whom the institution has documented verification of employment. For occupations for which the state requires passing an examination, the six months period begins after the announcement of the examination results for the first examination available after a student completes an applicable educational program.
- "Placement Rate Employed in the Field" is calculated by dividing the number of graduates gainfully employed in the field by the number of graduates available for employment.
- "Number of Graduates Taking Exam" is the number of graduates who took the first available exam in the reported calendar year.
- "First Available Exam Date" is the date for the first available exam after a student completed a program.
- "Passage Rate" is calculated by dividing the number of graduates who passed the exam by the number of graduates who took the reported licensing exam.
- "Number Who Passed First Available Exam" is the number of graduates who took and passed the first available licensing exam after completing the program.
- "Salary" is as reported by graduate or graduate's employer.
- "No Salary Information Reported" is the number of graduates for whom, after making reasonable attempts, the school was not able to obtain salary information.



STUDENT'S RIGHT TO CANCEL

A student has the right to cancel his or her enrollment agreement for a program of instruction, without any penalty or obligations, through attendance at the first class session, or the seventh day after enrollment, whichever is later. After the end of the cancellation period, the student also has the right to stop school at any time, and has the right to receive a pro rata refund if the student has completed 60% or less of the program.

Cancellation may occur when the student provides a written notice of cancellation to the school, or by the student's conduct, including, but not necessarily limited to, a student's lack of attendance. The written notice of cancellation, if sent by mail, is effective when deposited in the mail properly addressed with proper postage. The written notice of cancellation need not take any particular form and, however expressed, it is effective if it shows that the student no longer wishes to be bound by the Enrollment Agreement. Enrollment time is defined as the time between the actual starting date and the date of the student's last day of physical attendance in school. The student's refund rights are described in the contract. If the school closes before you graduate, you may be entitled to a refund. Contact the Bureau for Private Postsecondary Education at the address and phone number printed on page 8 of this School Performance Fact Sheet.





27645 Jefferson Avenue, Suite 116, Temecula, CA 92590 (909) 321-5778 www.healthstafftraining.com

SCHOOL PERFORMANCE FACT SHEET CALENDAR YEARS 2020 & 2021 TEMECULA (HYBRID & IN-CLASS)

Phlebotomy Technician I – 100 Hours / 6 Weeks or 10 Weeks

On-time Completion Rates (Graduation Rates)

Calendar Year	Number of Students who Began the Program	Students Available for Graduation	Number of On-time Graduates	On-time Completion Rate
2020	10	10	2	20%
2021	3	3	0	0%

Includes data for two calendar years prior to reporting

Student's Initials: Date:

<mark>ite:</mark>_____

Initial only after you have had sufficient time to read and understand the information.

Students Completing Within 150% of the Published Program Length

Calendar Year	Number of Students Who Began the Program	Students Available for Graduation	150% Graduates	150% Completion Rate
2020	10	10	4	40%
2021	3	3	0	0%

Student's Initials:_____ Date:_____



Job Placement Rates (includes data for two calendar years prior to reporting)

Calendar Year	Number of Students Who Began the Program	Number of Graduates	Graduates Available for Employment	Graduates Employed in the Field	Placement Rate % Employed in Field
2020	10	4	4	3	75%
2021	3	0	0	0	-

You may obtain from the institution a list of the employment positions determined to be in the field for which a student received education and training. (Please contact Director of Placement, HealthStaff Training Institute)

Gainfully Employed Categories includes data for two calendar years prior to reporting)

Part Time vs. Full Time Employment

Calendar Year	Graduates Employed in the field 20 to 29 hours per week	Graduates Employed in the field at least 30 hours per week	Total Graduates Employed in the Field
2020	0	3	3
2021	0	0	0

Single Position vs. Concurrent Aggregated Positions

Calendar Year	Graduates Employed in the field in a single position	Graduates Employed in the field in concurrent aggregated positions	Total Graduates Employed in the Field
2020	3	0	3
2021	0	0	0

Self-Employed/Freelance Positions

Calendar Year	Graduates Employed who are self-employed or working freelance	Total Graduates Employed in the Field
2020	0	3
2021	0	0



Institutional Employment

Calendar Year	Graduates Employed in the field who are employed by the institution, an employer owned by the institution, or an employer who shares ownership with the institution	Total Graduates Employed in the Field
2020	0	3
2021	0	0

Student's Initials: Date:

Initial only after you have had sufficient time to read and understand the information.

License Examination Passage Rates (includes data for two calendar years prior to reporting)

Number of Graduates in Calendar Year		Number of Students Taking Exam	Number Who Passed First Available Exam	Number Who Failed First Available Exam	Passage Rate
2020	10	15	15	0	100%
2021	0	1	1	0	100%

Student's Initials: Date:

Initial only after you have had sufficient time to read and understand the information.

Salary and Wage Information (includes data for two calendar years prior to reporting)

Calendar Year	Graduates Available for Employment	Graduates Employed in Field	\$20,000 - \$25,000	\$25,001 - \$30,000	\$30,001 - \$35,000	\$35,001 - \$40,000	\$40,001 - \$45,000	\$45,001 - \$50,000	No Salary Inform- ation Reported
2020	8	3	0	0	0	З	0	0	0
2020	0	5	0	0	0	5	0	0	0

Annual salary and wages reported for graduates employed in the field.

A list of sources used to substantiate salary disclosure is available from the school. (Please contact your Admission Director)

Student's Initials: Date:



Cost of Educational Program

Total charges for the **<u>Phlebotomy Technician I</u>** program for students completing on-time in 2020 & 2021: **<u>\$2295.00</u>**. Additional charges may be incurred if the program is not completed on-time.

Student's Initials:______ Date:_____ Initial only after you have had sufficient time to read and understand the information.

Federal Student Loan Debt

Students at HealthStaff Training Institute are not eligible for federal student loans. This institution does not meet the U.S. Department of Education criteria that would allow its students to participate in federal student aid programs.

Student's Initials:______ Date:

Initial only after you have had sufficient time to read and understand the information.

This fact sheet is filed with the Bureau for Private Postsecondary Education. Regardless of any information you may have relating to completion rates, placement rates, starting salaries, or license exam passage rates, this fact sheet contains the information as calculated pursuant to state law.

Any question a student may have regarding this fact sheet may have not been satisfactory answered by the institution may be directed to Bureau for Private Postsecondary Education at 1747 North Market Blvd., Suite 225, Sacramento, CA 95834, www.bppe.ca.gov, toll-free telephone number (888) 370-7589 or fax (916) 263-1897.

Student Name - Print

Student Signature

<mark>Date</mark>

Date

School Official

Published: November 30, 2022



Definitions


- "Number of Students Who Began the Program" means the number of students who began a program who were scheduled to complete the program within 100% of the published program length within the reporting calendar year and excludes all students who cancelled during the cancellation period.
- "Students Available for Graduation" is the number of students who began the program minus the number of students who have died, been incarcerated, or been called to active military duty.
- "Number of On-time Graduates" is the number of students who completed the program within 100% of the published program length within the reporting calendar year.
- "On-time Completion Rate" is the number of on-time graduates divided by the number of students available for graduation.
- "150% Graduates" is the number of students who completed the program within 150% of the program length (includes on-time graduates).
- "150% Completion Rate" is the number of students who completed the program in the reported calendar year within 150% of the published program length, including on-time graduates, divided by the number of students available for graduation.
- "Graduates Available for Employment" means the number of graduates minus the number of graduates unavailable for employment.
- "Graduates Unavailable for Employment" means the graduates who, after graduation, die, become incarcerated, are called to active military duty, are international students that leave the United States or do not have a visa allowing employment in the United States, or are continuing their education in an accredited or bureau-approved postsecondary institution.
- "Graduates Employed in the Field" means graduates who beginning within six months after a student completes the applicable educational program are gainfully employed, whose employment has been reported, and for whom the institution has documented verification of employment. For occupations for which the state requires passing an examination, the six months period begins after the announcement of the examination results for the first examination available after a student completes an applicable educational program.
- "Placement Rate Employed in the Field" is calculated by dividing the number of graduates gainfully employed in the field by the number of graduates available for employment.
- "Number of Graduates Taking Exam" is the number of graduates who took the first available exam in the reported calendar year.
- "First Available Exam Date" is the date for the first available exam after a student completed a program.
- "Passage Rate" is calculated by dividing the number of graduates who passed the exam by the number of graduates who took the reported licensing exam.
- "Number Who Passed First Available Exam" is the number of graduates who took and passed the first available licensing exam after completing the program.
- "Salary" is as reported by graduate or graduate's employer.
- "No Salary Information Reported" is the number of graduates for whom, after making reasonable attempts, the school was not able to obtain salary information.



STUDENT'S RIGHT TO CANCEL

A student has the right to cancel his or her enrollment agreement for a program of instruction, without any penalty or obligations, through attendance at the first class session, or the seventh day after enrollment, whichever is later. After the end of the cancellation period, the student also has the right to stop school at any time, and has the right to receive a pro rata refund if the student has completed 60% or less of the program.

Cancellation may occur when the student provides a written notice of cancellation to the school, or by the student's conduct, including, but not necessarily limited to, a student's lack of attendance. The written notice of cancellation, if sent by mail, is effective when deposited in the mail properly addressed with proper postage. The written notice of cancellation need not take any particular form and, however expressed, it is effective if it shows that the student no longer wishes to be bound by the Enrollment Agreement. Enrollment time is defined as the time between the actual starting date and the date of the student's last day of physical attendance in school. The student's refund rights are described in the contract. If the school closes before you graduate, you may be entitled to a refund. Contact the Bureau for Private Postsecondary Education at the address and phone number printed on page 8 of this School Performance Fact Sheet.





SCHOOL PERFORMANCE FACT SHEET CALENDAR YEARS 2020 & 2021 TEMECULA (HYBRID & IN-CLASS) Pharmacy Technician – 600 Hours / 27 Weeks

On-time Completion Rates (Graduation Rates)

Calendar Year	Number of Students who Began the Program	Students Available for Graduation	Number of On-time Graduates	On-time Completion Rate
2020	15	15	11	73%
2021	15	15	8	53%

Includes data for two calendar years prior to reporting

Student's Initials: Date:

ate:

Initial only after you have had sufficient time to read and understand the information.

Students Completing Within 150% of the Published Program Length

Calendar Year	Number of Students Who Began the Program	Students Available for Graduation	150% Graduates	150% Completion Rate
2020	15	15	14	93%
2021	15	15	10	67%

Student's Initials:______Date:_____



Job Placement Rates (includes data for two calendar years prior to reporting)

Calendar Year	Number of Students Who Began the Program	Number of Graduates	Graduates Available for Employment	Graduates Employed in the Field	Placement Rate % Employed in Field
2020	15	14	14	12	86%
2021	15	10	10	8	80%

You may obtain from the institution a list of the employment positions determined to be in the field for which a student received education and training. (Please contact Director of Placement, HealthStaff Training Institute)

Gainfully Employed Categories includes data for two calendar years prior to reporting)

Part Time vs. Full Time Employment

Calendar Year	Graduates Employed in the field 20 to 29 hours per week	Graduates Employed in the field at least 30 hours per week	Total Graduates Employed in the Field
2020	1	11	12
2021	0	8	8

Single Position vs. Concurrent Aggregated Positions

Calendar Year	Graduates Employed in the field in a single position	Graduates Employed in the field in concurrent aggregated positions	Total Graduates Employed in the Field
2020	10	2	12
2021	8	0	8

Self-Employed/Freelance Positions

Calendar Year	Graduates Employed who are self-employed or working freelance	Total Graduates Employed in the Field
2020	0	12
2021	0	8



Institutional Employment

Calendar Year	Graduates Employed in the field who are employed by the institution, an employer owned by the institution, or an employer who shares ownership with the institution	Total Graduates Employed in the Field
2020	0	12
2021	0	8

Student's Initials: Date:

Initial only after you have had sufficient time to read and understand the information.

License Examination Passage Rates (includes data for two calendar years prior to reporting)

Gra	nber of duates in dar Year	Number of Students Taking Exam	Number Who Passed First Available Exam	Number Who Failed First Available Exam	Passage Rate
2020	N/A	N/A	N/A	N/A	N/A
2021	N/A	N/A	N/A	N/A	N/A

Student's Initials: Date:

Initial only after you have had sufficient time to read and understand the information.

Salary and Wage Information (includes data for two calendar years prior to reporting)

Calendar Year	Graduates Available for Employment	Graduates Employed in Field	\$20,000 - \$25,000	\$25,001 - \$30,000	\$30,001 - \$35,000	\$35,001 - \$40,000	\$40,001 - \$45,000	\$45,001 - \$50,000	No Salary Inform- ation Reported
			_	_		-	-	_	
2020	15	12	0	0	1	8	1	0	2

Annual salary and wages reported for graduates employed in the field.

A list of sources used to substantiate salary disclosure is available from the school. (Please contact your Admission Director)

Student's Initials: Date:



Cost of Educational Program

Total charges for the Pharmacy Technician program for students completing on-time in 2020: \$6,395.00 . Additional charges may be incurred if the program is not completed on-time.

Total charges for the Pharmacy Technician program for students completing on-time in 2021: \$6,995.00 . Additional charges may be incurred if the program is not completed on-time.

Student's Initials:______ Date:_____ Initial only after you have had sufficient time to read and understand the information.

Federal Student Loan Debt

Students at HealthStaff Training Institute are not eligible for federal student loans. This institution does not meet the U.S. Department of Education criteria that would allow its students to participate in federal student aid programs.

Student's Initials: Date:

Initial only after you have had sufficient time to read and understand the information.

This fact sheet is filed with the Bureau for Private Postsecondary Education. Regardless of any information you may have relating to completion rates, placement rates, starting salaries, or license exam passage rates, this fact sheet contains the information as calculated pursuant to state law.

Any question a student may have regarding this fact sheet may have not been satisfactory answered by the institution may be directed to Bureau for Private Postsecondary Education at 1747 North Market Blvd., Suite 225, Sacramento, CA 95834, <u>www.bppe.ca.gov</u>, toll-free telephone number (888) 370-7589 or fax (916) 263-1897.

Student Name - Print

Student Signature

<mark>Date</mark>

School Official

Date



HealthStaff Training Institute

27645 Jefferson Avenue, Suite 116, Temecula, CA 92590 (909) 321-5778 www.healthstafftraining.com

Definitions

- "Number of Students Who Began the Program" means the number of students who began a program who were scheduled to complete the program within 100% of the published program length within the reporting calendar year and excludes all students who cancelled during the cancellation period.
- "Students Available for Graduation" is the number of students who began the program minus the number of students who have died, been incarcerated, or been called to active military duty.
- "Number of On-time Graduates" is the number of students who completed the program within 100% of the published program length within the reporting calendar year.
- "On-time Completion Rate" is the number of on-time graduates divided by the number of students available for graduation.
- "150% Graduates" is the number of students who completed the program within 150% of the program length (includes on-time graduates).
- "150% Completion Rate" is the number of students who completed the program in the reported calendar year within 150% of the published program length, including on-time graduates, divided by the number of students available for graduation.
- "Graduates Available for Employment" means the number of graduates minus the number of graduates unavailable for employment.
- "Graduates Unavailable for Employment" means the graduates who, after graduation, die, become incarcerated, are called to active military duty, are international students that leave the United States or do not have a visa allowing employment in the United States, or are continuing their education in an accredited or bureau-approved postsecondary institution.
- "Graduates Employed in the Field" means graduates who beginning within six months after a student completes the applicable educational program are gainfully employed, whose employment has been reported, and for whom the institution has documented verification of employment. For occupations for which the state requires passing an examination, the six months period begins after the announcement of the examination results for the first examination available after a student completes an applicable educational program.
- "Placement Rate Employed in the Field" is calculated by dividing the number of graduates gainfully employed in the field by the number of graduates available for employment.
- "Number of Graduates Taking Exam" is the number of graduates who took the first available exam in the reported calendar year.
- "First Available Exam Date" is the date for the first available exam after a student completed a program.
- "Passage Rate" is calculated by dividing the number of graduates who passed the exam by the number of graduates who took the reported licensing exam.
- "Number Who Passed First Available Exam" is the number of graduates who took and passed the first available licensing exam after completing the program.
- "Salary" is as reported by graduate or graduate's employer.
- "No Salary Information Reported" is the number of graduates for whom, after making reasonable attempts, the school was not able to obtain salary information.



STUDENT'S RIGHT TO CANCEL

A student has the right to cancel his or her enrollment agreement for a program of instruction, without any penalty or obligations, through attendance at the first class session, or the seventh day after enrollment, whichever is later. After the end of the cancellation period, the student also has the right to stop school at any time, and has the right to receive a pro rata refund if the student has completed 60% or less of the program.

Cancellation may occur when the student provides a written notice of cancellation to the school, or by the student's conduct, including, but not necessarily limited to, a student's lack of attendance. The written notice of cancellation, if sent by mail, is effective when deposited in the mail properly addressed with proper postage. The written notice of cancellation need not take any particular form and, however expressed, it is effective if it shows that the student no longer wishes to be bound by the Enrollment Agreement. Enrollment time is defined as the time between the actual starting date and the date of the student's last day of physical attendance in school. The student's refund rights are described in the contract. If the school closes before you graduate, you may be entitled to a refund. Contact the Bureau for Private Postsecondary Education at the address and phone number printed on page 8 of this School Performance Fact Sheet.