

School Performance Fact Sheet Calendar Years 2020 & 2021

Educational Program: Bachelor of Science in Nursing Program Lengths: 36 months

This program is new, therefore the number of students who graduate, the number who gain employment, and the salaries earned after finishing the program are unknown at this time. Information regarding general salary and placement statistics may be available from government sources or from the institution but is not equivalent to actual performance data. Data for this program is expected to be available for reporting as of 12/1/2023.

On-Time Completion Rates (Graduation Rates)

Includes data for the two calendar years prior to reporting.

Calendar Year	Number of Students Who Began the Program	Students Available for Graduation	Number of On- Time Graduates	On-Time Completion Rate
2020	0	0	0	0
2021	0	0	0	0

Student's Initials:	Date:
Initial only after you have had suffi	cient time to read and understand the information

Students Completing Within 150% of the Published Program Length

Calendar	Number of Students	lumber of Students Students Available		150% Completion
Year	Who Began the Program	for Graduation		Rate
2020	0	0	0	0
2021	0	0	0	0

Student's Initials:	Date:	
Initial only after you have I	had sufficient time to read	d and understand the information.

Job Placement Rates (includes data for the two calendar years prior to reporting)

Calendar Year	Number of Students Who Began the Program	Number of Graduates	Graduates Available for Employment	Graduates Employed in the Field	Placement Rate % Employed in the Field
2020	0	0	0	0	0
2021	0	0	0	0	0

The following information is available upon request from the Career Services Department or Campus Director: a list of the employment positions determined to be within this program's field of study, and used to calculate job placement rates.



Gainfully Employed Categories (includes data for the two calendar years prior to reporting)

Part-Time vs. Full-Time Employment

Calendar Year	Graduate Employed in the Field 20-29 Hours Per Week	Graduates Employed in the Field at Least 30 Hours Per Week	Total Graduates Employed in the Field
2020	0	0	0
2021	0	0	0

Single Position vs. Concurrent Aggregated Position

Calendar Year	Graduates Employed in the Field in a Single Position	Graduates Employed in the Field in Concurrent Aggregated Positions	Total Graduates Employed in the Field
2020	0	0	0
2021	0	0	0

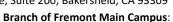
Self-Employed / Freelance Position

Calendar	Graduates Employed who are Self Employed	Total Graduates Employed in the
Year	or Working Freelance	Field
2020	0	0
2021	0	0

Institution Employment

Calendar Year	Graduates Employed in the Field who are Employed by the Institution, an Employer Owned by the Institution, or an Employer who Shares Ownership with the Institution	Total Graduates Employed in the Field
2020	0	0
2021	0	0

Student's Initials:	Date:	
Initial only after you h	have had sufficient time to read and	understand the information





License Examination Pass Rates (includes data for the two calendar year prior to reporting)

Calendar Year	Number of Graduates in Calendar Year	Number of Graduates Taking Exam	Number Who Passed First Available Exam	Number Who Failed First Available Exam	Pass Rate
2020	0	0	0	0	0
2021	0	0	0	0	0

Licensure examination passage data is not available from the state agency administering the examination. We are unable to collect data from 0 graduates.

Student's Initials:	Date:	
Initial only after you have I	d sufficient time to read and understand the information	on.

Salary and Wage Information (includes data for the two calendar years prior to reporting)

Calendar Year	Graduates Available for Employment	Graduates Employed in Field	\$20,001 - \$25,000	\$35,001 - \$40,000	\$40,001 - \$45,000	\$45,001 - \$50,000	No Salary Information Reported
2020	0	0	0	0	0	0	0
2021	0	0	0	0	0	0	0

A list of sources used to substantiate salary disclosures is available from the school. This information can be obtained upon request from the Career Services Department or Campus Director.

Student's Initials:	Date:
Initial only after you have had suffice	cient time to read and understand the information.

Cost of Education Program

Total charges for the program for students completing on-time in 2020: \$0.00. Additional charges may be incurred if the program is not completed on-time.

Total charges for the program for students completing on-time in 2021: \$0.00. Additional charges may be incurred if the program is not completed on-time.

Student s	initiais:	·	Date:				
Initial only	, after y	ou have had si	ufficient time	to read and	lunderstand	the inform	ation.

D-4--



Federal Student Loan Debt

Calendar Years	Most recent three year cohort default rate, as reported by the United State Department of Education ¹	The average amount of federal student loan debt of 2020/2021 graduates who took out federal student loans at this institution	The percentage of graduates in 2020/2021 who took out federal student loans to pay for this program	The percentage of enrolled students in 2020/2021 receiving federal student loans to pay for this program
2020	6.7%	\$0	0%	0%
2021	1.1%	\$0	0%	0%

¹The percentage of students who defaulted on their federal student loans is called the Cohort Default Rate (CDR). It shows the percentage of this school's students who were more than 270 days (9 months) behind on their federal student loans within three years of when the first payment was due. This is the most recent CDR reported by the U.S. Department of Education for the OPEID of this institution.

This fact sheet is filed with the Bureau for Private Postsecondary Education. Regardless of any information you may have relating to completion rates, placement rates, starting salaries, or license exam passage rates, this fact sheet contains the information as calculated pursuant to state law.

Any questions a student may have regarding this fact sheet that have not been satisfactorily answered by the institution may be directed to the Bureau for Private Postsecondary Education at 1747 N. Market Blvd. Ste 225 Sacramento, CA 95834 or P.O. Box 980818, West Sacramento, CA 95798-0818, www.bppe.ca.gov, toll-free phone number (888) 370-7589 or fax (916) 263-1897.

Student Name – Print		
Student Signature	Date	
School Official		





Definitions:

- "Number of Students Who Began the Program" means the number of students who began a program who were scheduled to complete the program within 100% of the published program length within the reporting calendar year and excludes all students who cancelled during the cancellation period.
- "Students Available for Graduation" is the number of students who began the program minus the number of students who have died, been incarcerated, or been called to active military duty.
- "Number of On-time Graduates" is the number of students who completed the program within 100% of the published program length within the reporting calendar year.
- "On-time Completion Rate" is the number of on-time graduates divided by the number of students available for graduation.
- "150% Graduates" is the number of students who completed the program within 150% of the program length (includes on-time graduates).
- "150% Completion Rate" is the number of students who completed the program in the reported calendar year within 150% of the published program length, including on-time graduates, divided by the number of students available for graduation.
- "Graduates Available for Employment" means the number of graduates minus the number of graduates unavailable for employment.
- "Graduates Unavailable for Employment" means the graduates who, after graduation, die, become
 incarcerated, are called to active military duty, are international students that leave the United States or
 do not have a visa allowing employment in the United States, or are continuing their education in an
 accredited or bureau-approved postsecondary institution.
- "Graduates Employed in the Field" means graduates who beginning within six months after a student
 completes the applicable educational program are gainfully employed, whose employment has been
 reported, and for whom the institution has documented verification of employment. For occupations for
 which the state requires passing an examination, the six months period begins after the announcement of
 the examination results for the first examination available after a student completes an applicable
 educational program.
- "Placement Rate Employed in the Field" is calculated by dividing the number of graduates gainfully employed in the field by the number of graduates available for employment.
- "Number of Graduates Taking Exam" is the number of graduates who took the first available exam in the reported calendar year.
- "First Available Exam Date" is the date for the first available exam after a student completed a program.
- "Passage Rate" is calculated by dividing the number of graduates who passed the exam by the number of graduates who took the reported licensing exam.
- "Number Who Passed First Available Exam" is the number of graduates who took and passed the first available licensing exam after completing the program.
- "Salary" is as reported by graduate or graduate's employer.
- "No Salary Information Reported" is the number of graduates for whom, after making reasonable attempts, the school was not able to obtain salary information.



STUDENT'S RIGHT TO CANCEL

- 1. The student has the right to cancel and obtain a refund of charges paid through attendance at the first class session, or the seventh (7th) day after enrollment, whichever is later.
- 2. "Enrollment" as stated in No. 1 above is defined as the execution of an enrollment agreement signed by all required parties.
- 3. To provide all students in the same class with equal time to cancel after beginning the educational program and to comply with the California Bureau for Private Postsecondary Education (BPPE) requirement in No. 1 above, the College extends the cancellation period and requires that students exercise the right to cancel by the seventh (7th) calendar day after their scheduled program start date.
- 4. Students may withdraw from the School at any time after the cancellation period & receive a pro rata refund if they have completed 60 percent or less of the scheduled days in their program's current payment period through the last day of attendance. The refund will be less a registration or administration fee not to exceed \$150.00. If a Student has completed more than 60 percent of the period of attendance for which the Student was charged, the tuition is considered earned & the Student will not receive a refund.
- 5. Cancellation shall occur when the student provides notice of cancellation at the address of their respective campus. This can be communicated by mail, email or hand delivery.
- 6. A cancellation notice, if sent by mail, is effective when deposited in the mail properly addressed with proper postage.
- 7. A cancellation notice need not take any particular form and, however expressed, it is effective if it shows that the student no longer wishes to be bound by the Enrollment Agreement.
- 8. If an enrollment is cancelled, the school will refund any money paid by the student, less a registration/administration fee not to exceed \$150.00, & less deductions for equipment not returned in good condition, within 45 days after the notice of cancellation is received. Textbooks and Chromebooks which have been opened (e.g. shrink wrap removed, or removed from their original packaging) are not returnable and cannot be refunded, regardless of condition.
- 9. Any registration fee is non-refundable if the cancellation request is received more than 3 days after signing the enrollment agreement.
- 10. Upon cancellation, if the student has received Federal Student Financial Aid funds, the student is entitled to a refund of monies not paid from Federal Student Financial Aid program funds.



School Performance Fact Sheet Calendar Years 2020 & 2021

Educational Program: Medical Assisting **Program Length:** 9 months

On-Time Completion Rates (Graduation Rates)

Includes data for the two calendar years prior to reporting.

Calendar Year	Number of Students Who Began the Program	Students Available for Graduation	Number of On- Time Graduates	On-Time Completion Rate
2020	37	37	21	57%
2021	34	34	22	65%

Student's Initials:	Date:	
Initial only after you have	had sufficient time to read	and understand the information.

Students Completing Within 150% of the Published Program Length

Calendar	Number of Students	Students Available	150% Graduates	150% Completion
Year	Who Began the Program	for Graduation		Rate
2020	37	37	23	62%
2021	34	34	24	71%

Student's Initials:	Date:
Initial only after y	ou have had sufficient time to read and understand the information.

Job Placement Rates (includes data for the two calendar years prior to reporting)

Calendar Year	Number of Students Who Began the Program	Number of Graduates	Graduates Available for Employment	Graduates Employed in the Field	Placement Rate % Employed in the Field
2020	37	23	21	17	81%
2021	34	24	24	21	88%

The following information is available upon request from the Career Services Department or Campus Director: a list of the employment positions determined to be within this program's field of study, and used to calculate job placement rates.



Gainfully Employed Categories (includes data for the two calendar years prior to reporting)

Part-Time vs. Full-Time Employment

Calendar Year	Graduate Employed in the Field 20-29 Hours Per Week	Graduates Employed in the Field at Least 30 Hours Per Week	Total Graduates Employed in the Field
2020	1	16	17
2021	2	19	21

Single Position vs. Concurrent Aggregated Position

Calendar Year	Graduates Employed in the Field in a Single Position	Graduates Employed in the Field in Concurrent Aggregated Positions	Total Graduates Employed in the Field
2020	17	0	17
2021	21	0	21

Self-Employed / Freelance Position

Calendar	Graduates Employed who are Self Employed	Total Graduates Employed in the
Year	or Working Freelance	Field
2020	0	17
2021	0	21

Institution Employment

Calendar	Graduates Employed in the Field who are Employed by the	Total Graduates
Year	Institution, an Employer Owned by the Institution, or an	Employed in the
	Employer who Shares Ownership with the Institution	Field
2020	0	17
2021	0	21

Student's initials:	Date:

Initial only after you have had sufficient time to read and understand the information



<u>License Examination Pass Rates (includes data for the two calendar year prior to reporting)</u>

Calendar Year	Number of Graduates in Calendar Year	Number of Graduates Taking Exam	Number Who Passed First Available Exam	Number Who Failed First Available Exam	Pass Rate
2019	**	**	**	**	**
2020	**	**	**	**	**

^{**}This program does not lead to employment requiring licensure. Student's Initials: _____ Date: Initial only after you have had sufficient time to read and understand the information. Salary and Wage Information (includes data for the two calendar years prior to reporting) **Graduates** Graduates \$20,001 \$25,001 \$30,001 \$35,001 \$40,001 No Salary Calendar Available for **Employed** in Information Year \$45,000 **Employment** Field \$25,000 \$30,000 \$35,000 \$40,000 Reported 2020 21 17 6 0 1 0 24 21 9 9 2 1 2021 0 0 A list of sources used to substantiate salary disclosures is available from the school. This information can be obtained upon request from the Career Services Department or Campus Director. Student's Initials: Date: Initial only after you have had sufficient time to read and understand the information. **Cost of Education Program** Total charges for the program for students completing on-time in 2020: \$13,340.00. Additional charges may be incurred if the program is not completed on-time. Total charges for the program for students completing on-time in 2021: \$13,347.00. Additional charges may be incurred if the program is not completed on-time.

Student's Initials: _____ Date: ____

Initial only after you have had sufficient time to read and understand the information.





Federal Student Loan Debt

Calendar	Most recent	The average amount	The percentage	The percentage of
Year	three year cohort	of federal student	of graduates in	enrolled students
	default rate, as	loan debt of	2020/2021 who	in 2020/2021
	reported by the	2020/2021 graduates	took out federal	receiving federal
	United State	who took out federal	student loans to	student loans to
	Department of	student loans at this	pay for this	pay for this
	Education ¹	institution	program	program
2020	6.7%	\$6,810	96%	76%
2021	1.1%	\$6,547	92%	82%

¹The percentage of students who defaulted on their federal student loans is called the Cohort Default Rate (CDR). It shows the percentage of this school's students who were more than 270 days (9 months) behind on their federal student loans within three years of when the first payment was due. This is the most recent CDR reported by the U.S. Department of Education for the OPEID of this institution.

This fact sheet is filed with the Bureau for Private Postsecondary Education. Regardless of any information you may have relating to completion rates, placement rates, starting salaries, or license exam passage rates, this fact sheet contains the information as calculated pursuant to state law.

Any questions a student may have regarding this fact sheet that have not been satisfactorily answered by the institution may be directed to the Bureau for Private Postsecondary Education at 1747 N. Market Blvd. Ste 225 Sacramento, CA 95834 or P.O. Box 980818, West Sacramento, CA 95798-0818, www.bppe.ca.gov, toll-free phone number (888) 370-7589 or fax (916) 263-1897.

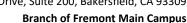
Student Name – Print	_	
Student Signature	Date	
School Official	 Date	





Definitions:

- "Number of Students Who Began the Program" means the number of students who began a program who were scheduled to complete the program within 100% of the published program length within the reporting calendar year and excludes all students who cancelled during the cancellation period.
- "Students Available for Graduation" is the number of students who began the program minus the number of students who have died, been incarcerated, or been called to active military duty.
- "Number of On-time Graduates" is the number of students who completed the program within 100% of the published program length within the reporting calendar year.
- "On-time Completion Rate" is the number of on-time graduates divided by the number of students available for graduation.
- "150% Graduates" is the number of students who completed the program within 150% of the program length (includes on-time graduates).
- "150% Completion Rate" is the number of students who completed the program in the reported calendar year within 150% of the published program length, including on-time graduates, divided by the number of students available for graduation.
- "Graduates Available for Employment" means the number of graduates minus the number of graduates unavailable for employment.
- "Graduates Unavailable for Employment" means the graduates who, after graduation, die, become
 incarcerated, are called to active military duty, are international students that leave the United States or
 do not have a visa allowing employment in the United States, or are continuing their education in an
 accredited or bureau-approved postsecondary institution.
- "Graduates Employed in the Field" means graduates who beginning within six months after a student
 completes the applicable educational program are gainfully employed, whose employment has been
 reported, and for whom the institution has documented verification of employment. For occupations for
 which the state requires passing an examination, the six months period begins after the announcement of
 the examination results for the first examination available after a student completes an applicable
 educational program.
- "Placement Rate Employed in the Field" is calculated by dividing the number of graduates gainfully employed in the field by the number of graduates available for employment.
- "Number of Graduates Taking Exam" is the number of graduates who took the first available exam in the reported calendar year.
- "First Available Exam Date" is the date for the first available exam after a student completed a program.
- "Passage Rate" is calculated by dividing the number of graduates who passed the exam by the number of graduates who took the reported licensing exam.
- "Number Who Passed First Available Exam" is the number of graduates who took and passed the first available licensing exam after completing the program.
- "Salary" is as reported by graduate or graduate's employer.
- "No Salary Information Reported" is the number of graduates for whom, after making reasonable attempts, the school was not able to obtain salary information.





STUDENT'S RIGHT TO CANCEL

- 1. The student has the right to cancel and obtain a refund of charges paid through attendance at the first class session, or the seventh (7th) day after enrollment, whichever is later.
- 2. "Enrollment" as stated in No. 1 above is defined as the execution of an enrollment agreement signed by all required parties.
- 3. To provide all students in the same class with equal time to cancel after beginning the educational program and to comply with the California Bureau for Private Postsecondary Education (BPPE) requirement in No. 1 above, the College extends the cancellation period and requires that students exercise the right to cancel by the seventh (7th) calendar day after their scheduled program start date.
- 4. Students may withdraw from the School at any time after the cancellation period & receive a pro rata refund if they have completed 60 percent or less of the scheduled days in their program's current payment period through the last day of attendance. The refund will be less a registration or administration fee not to exceed \$150.00. If a Student has completed more than 60 percent of the period of attendance for which the Student was charged, the tuition is considered earned & the Student will not receive a refund.
- 5. Cancellation shall occur when the student provides notice of cancellation at the address of their respective campus. This can be communicated by mail, email or hand delivery.
- 6. A cancellation notice, if sent by mail, is effective when deposited in the mail properly addressed with proper postage.
- 7. A cancellation notice need not take any particular form and, however expressed, it is effective if it shows that the student no longer wishes to be bound by the Enrollment Agreement.
- 8. If an enrollment is cancelled, the school will refund any money paid by the student, less a registration/administration fee not to exceed \$150.00, & less deductions for equipment not returned in good condition, within 45 days after the notice of cancellation is received. Textbooks and Chromebooks which have been opened (e.g. shrink wrap removed, or removed from their original packaging) are not returnable and cannot be refunded, regardless of condition.
- 9. Any registration fee is non-refundable if the cancellation request is received more than 3 days after signing the enrollment agreement.
- 10. Upon cancellation, if the student has received Federal Student Financial Aid funds, the student is entitled to a refund of monies not paid from Federal Student Financial Aid program funds.





School Performance Fact Sheet Calendar Years 2020 & 2021

Educational Program: Vocational Nursing **Program Lengths:** 1620 Hours

On-Time Completion Rates (Graduation Rates)

Includes data for the two calendar years prior to reporting.

Calendar Year	Number of Students Who Began the Program	Students Available for Graduation	Number of On- Time Graduates	On-Time Completion Rate
2020	99	99	60	61%
2021	129	129	79	61%

Student's Initials:	Date:
Initial only after y	u have had sufficient time to read and understand the information.

Students Completing Within 150% of the Published Program Length

Calendar	Number of Students	Students Available	150% Graduates	150% Completion
Year	Who Began the Program	for Graduation		Rate
2020	99	99	72	73%
2021	129	129	88	68%

Student's Initials:	Date:	
Initial only after you h	have had sufficient time to read	and understand the information

Job Placement Rates (includes data for the two calendar years prior to reporting)

Calendar Year	Number of Students Who Began the Program	Number of Graduates	Graduates Available for Employment	Graduates Employed in the Field	Placement Rate % Employed in the Field
2020	99	73	68	42	62%
2021	129	99	99	62	63%

The following information is available upon request from the Career Services Department or Campus Director: a list of the employment positions determined to be within this program's field of study, and used to calculate job placement rates.



Gainfully Employed Categories (includes data for the two calendar years prior to reporting)

Part-Time vs. Full-Time Employment

Calendar Year	Graduate Employed in the Field 20-29 Hours Per Week	Graduates Employed in the Field at Least 30 Hours Per Week	Total Graduates Employed in the Field
2020	2	40	42
2021	0	62	62

Single Position vs. Concurrent Aggregated Position

Calendar Year	Graduates Employed in the Field in a Single Position	Graduates Employed in the Field in Concurrent Aggregated Positions	Total Graduates Employed in the Field
2020	42	0	42
2021	62	0	62

Self-Employed / Freelance Position

Calendar Year	Graduates Employed who are Self Employed or Working Freelance	Total Graduates Employed in the Field
2020	0	42
2021	0	62

Institution Employment

Calendar	Graduates Employed in the Field who are Employed by the	Total Graduates
Year	Institution, an Employer Owned by the Institution, or an	Employed in the
	Employer who Shares Ownership with the Institution	Field
2020	0	42
2021	0	62

Student's Initials:	Date:	

Initial only after you have had sufficient time to read and understand the information



License Examination Pass Rates (includes data for the two calendar year prior to reporting)

Calendar Year	Number of Graduates in Calendar Year	Number of Graduates Taking Exam	Number Who Passed First Available Exam	Number Who Failed First Available Exam	Pass Rate
2020	73	56	54	2	96%
2021	99	80	80	0	100%

Licensure examination passage data is not available from the state agency administering the examination. We are unable to collect data from 19 graduates.

Student's Initials:	Date:	
Initial only after you have	had sufficient time to read and	understand the information



Salary and Wage Information (includes data for the two calendar years prior to reporting)

Calendar Year	Graduates Available for Employment	Graduates Employed in Field	\$25,001 - \$30,000	\$30,001 - \$35,000	\$35,001 - \$40,000	\$40,001 - \$45,000
2020	73	42	0	0	0	7
2021	99	62	0	1	0	1

Calendar Year	Graduates Available for Employment	Graduates Employed in Field	\$45,001 - \$50,000	\$50,001 - \$55,000	\$55,001 - \$60,000	\$60,001 - \$65,000
2020	73	42	15	15	1	2
2021	99	62	6	26	13	3

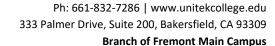
Calendar Year	Graduates Available for Employment	Graduates Employed in Field	\$65,001 - \$70,000	\$70,001 - \$75,000	\$75,001 - \$80,000	\$80,001 - \$85,000
2020	73	42	0	0	1	0
2021	99	62	0	4	3	0

Calendar Year	Graduates Available for Employment	Graduates Employed in Field	\$85,001 - \$90,000	\$90,001 - \$95,000	\$95,001 - \$100,000	\$100,001 - +	No Salary Information Reported
2020	73	42	0	0	0	0	1
2021	99	62	0	0	0	2	3

A list of sources used to substantiate salary disclosures is available from the school. This information can be obtained upon request from the Career Services Department or Campus Director.

Student's Initials:	Date:

Initial only after you have had sufficient time to read and understand the information.





Cost of Education Program

Total charges for the program for students completing on-time in 2020: \$35,384.00 Additional charges may be incurred if the program is not completed on-time.

Total charges for the program for stube incurred if the program is not con		\$35,401.00.	Additional charges may
Student's Initials:	Date:		

Initial only after you have had sufficient time to read and understand the information.





Federal Student Loan Debt

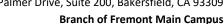
Calendar	Most recent three	The average amount	The percentage of	The percentage of
Year	year cohort default	of federal student loan	graduates in	enrolled students in
	rate, as reported by	debt of 2020/2021	2020/2021 who took	2020/2021 receiving
	the United State	graduates who took	out federal student	federal student
	Department of	out federal student	loans to pay for this	loans to pay for this
	Education ¹	loans at this institution	program	program
2020	6.7%	\$16,464	89%	83%
2021	1.1%	\$19,221	98%	92%

¹The percentage of students who defaulted on their federal student loans is called the Cohort Default Rate (CDR). It shows the percentage of this school's students who were more than 270 days (9 months) behind on their federal student loans within three years of when the first payment was due. This is the most recent CDR reported by the U.S. Department of Education for the OPEID of this institution.

This fact sheet is filed with the Bureau for Private Postsecondary Education. Regardless of any information you may have relating to completion rates, placement rates, starting salaries, or license exam passage rates, this fact sheet contains the information as calculated pursuant to state law.

Any questions a student may have regarding this fact sheet that have not been satisfactorily answered by the institution may be directed to the Bureau for Private Postsecondary Education at 1747 N. Market Blvd. Ste 225 Sacramento, CA 95834 or P.O. Box 980818, West Sacramento, CA 95798-0818, www.bppe.ca.gov, toll-free phone number (888) 370-7589 or fax (916) 263-1897.

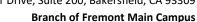
Student Name – Print	-	
Student Signature	Date	
School Official	 Date	





Definitions:

- "Number of Students Who Began the Program" means the number of students who began a program who were scheduled to complete the program within 100% of the published program length within the reporting calendar year and excludes all students who cancelled during the cancellation period.
- "Students Available for Graduation" is the number of students who began the program minus the number of students who have died, been incarcerated, or been called to active military duty.
- "Number of On-time Graduates" is the number of students who completed the program within 100% of the published program length within the reporting calendar year.
- "On-time Completion Rate" is the number of on-time graduates divided by the number of students available for graduation.
- "150% Graduates" is the number of students who completed the program within 150% of the program length (includes on-time graduates).
- "150% Completion Rate" is the number of students who completed the program in the reported calendar year within 150% of the published program length, including on-time graduates, divided by the number of students available for graduation.
- "Graduates Available for Employment" means the number of graduates minus the number of graduates unavailable for employment.
- "Graduates Unavailable for Employment" means the graduates who, after graduation, die, become incarcerated, are called to active military duty, are international students that leave the United States or do not have a visa allowing employment in the United States, or are continuing their education in an accredited or bureau-approved postsecondary institution.
- "Graduates Employed in the Field" means graduates who beginning within six months after a student completes the applicable educational program are gainfully employed, whose employment has been reported, and for whom the institution has documented verification of employment. For occupations for which the state requires passing an examination, the six months period begins after the announcement of the examination results for the first examination available after a student completes an applicable educational program.
- "Placement Rate Employed in the Field" is calculated by dividing the number of graduates gainfully employed in the field by the number of graduates available for employment.
- "Number of Graduates Taking Exam" is the number of graduates who took the first available exam in the reported calendar year.
- "First Available Exam Date" is the date for the first available exam after a student completed a program.
- "Passage Rate" is calculated by dividing the number of graduates who passed the exam by the number of graduates who took the reported licensing exam.
- "Number Who Passed First Available Exam" is the number of graduates who took and passed the first available licensing exam after completing the program.
- "Salary" is as reported by graduate or graduate's employer.
- "No Salary Information Reported" is the number of graduates for whom, after making reasonable attempts, the school was not able to obtain salary information.





STUDENT'S RIGHT TO CANCEL

- 1. The student has the right to cancel and obtain a refund of charges paid through attendance at the first class session, or the seventh (7th) day after enrollment, whichever is later.
- 2. "Enrollment" as stated in No. 1 above is defined as the execution of an enrollment agreement signed by all required parties.
- 3. To provide all students in the same class with equal time to cancel after beginning the educational program and to comply with the California Bureau for Private Postsecondary Education (BPPE) requirement in No. 1 above, the College extends the cancellation period and requires that students exercise the right to cancel by the seventh (7th) calendar day after their scheduled program start date.
- 4. Students may withdraw from the School at any time after the cancellation period & receive a pro rata refund if they have completed 60 percent or less of the scheduled days in their program's current payment period through the last day of attendance. The refund will be less a registration or administration fee not to exceed \$150.00. If a Student has completed more than 60 percent of the period of attendance for which the Student was charged, the tuition is considered earned & the Student will not receive a refund.
- 5. Cancellation shall occur when the student provides notice of cancellation at the address of their respective campus. This can be communicated by mail, email or hand delivery.
- 6. A cancellation notice, if sent by mail, is effective when deposited in the mail properly addressed with proper postage.
- 7. A cancellation notice need not take any particular form and, however expressed, it is effective if it shows that the student no longer wishes to be bound by the Enrollment Agreement.
- 8. If an enrollment is cancelled, the school will refund any money paid by the student, less a registration/administration fee not to exceed \$150.00, & less deductions for equipment not returned in good condition, within 45 days after the notice of cancellation is received. Textbooks and Chromebooks which have been opened (e.g. shrink wrap removed, or removed from their original packaging) are not returnable and cannot be refunded, regardless of condition.
- 9. Any registration fee is non-refundable if the cancellation request is received more than 3 days after signing the enrollment agreement.
- 10. Upon cancellation, if the student has received Federal Student Financial Aid funds, the student is entitled to a refund of monies not paid from Federal Student Financial Aid program funds.



School Performance Fact Sheet Calendar Years 2020 & 2021

Educational Program: Vocational Nursing Prerequisite Course Program Length: 1 month

On-Time Completion Rates (Graduation Rates)

Includes data for the two calendar years prior to reporting.

Calendar Year	Number of Students Who Began the Program	Students Available for Graduation	Number of On- Time Graduates	On-Time Completion Rate
2020	172	172	151	88%
2021	273	273	212	78%

Student's Initials:	Date:	
Initial only after you have h	nad sufficient time to read	and understand the information.

Students Completing Within 150% of the Published Program Length

Calendar	Number of Students	Students Available	150% Graduates	150% Completion
Year	Who Began the Program	for Graduation		Rate
2020	172	172	151	88%
2021	273	273	212	78%

Student's Initials:	Date:
Initial only after you	nave had sufficient time to read and understand the information.

Job Placement Rates (includes data for the two calendar years prior to reporting)

Calendar Year	Number of Students Who Began the Program	Number of Graduates	Graduates Available for Employment	Graduates Employed in the Field	Placement Rate % Employed in the Field
2020	172	151	151	0	0
2021	273	212	212	0	0

As an avocational course required for admission to the Vocational Nursing program, this course does not lead to employment. The following information is available upon request from the Career Services Department or Campus Director: a list of the employment positions determined to be within this program's field of study, and used to calculate job placement rates.



Gainfully Employed Categories (includes data for the two calendar years prior to reporting)

Part-Time vs. Full-Time Employment

Calendar Year	Graduate Employed in the Field 20-29 Hours Per Week	Graduates Employed in the Field at Least 30 Hours Per Week	Total Graduates Employed in the Field
2020	0	0	0
2021	0	0	0

Single Position vs. Concurrent Aggregated Position

Calendar Year	Graduates Employed in the Field in a Single Position	Graduates Employed in the Field in Concurrent Aggregated Positions	Total Graduates Employed in the Field
2020	0	0	0
2021	0	0	0

Self-Employed / Freelance Position

Calendar	Graduates Employed who are Self Employed	Total Graduates Employed in the
Year	or Working Freelance	Field
2020	0	0
2021	0	0

Institution Employment

Calendar Year	Graduates Employed in the Field who are Employed by the Institution, an Employer Owned by the Institution, or an Employer who Shares Ownership with the Institution	Total Graduates Employed in the Field
2020	0	0
2021	0	0

Student's initials:	Date:	
Initial only after you ha	wo had sufficient time to re	ad and understand the information



<u>License Examination Pass Rates (includes data for the two calendar year prior to reporting)</u>

Calendar Year	Number of Graduates in Calendar Year	Number of Graduates Taking Exam	Number Who Passed First Available Exam	Number Who Failed First Available Exam	Pass Rate
2020	**	**	**	**	**
2021	**	**	**	**	**

2021		**		**		**	**
	**	**		**		**	**
*This progr	am does not lead	d to employmer	nt requiring	licensure.	<u> </u>		
Student's Ini	tials:	Date: _					
nitial only a	fter you have ha	d sufficient tim	e to read a	and unders	tand the ir	nformation	l.
lary and V	Vage Informat	tion <i>(includes</i>	data for	the two	calendar	<u>years pri</u>	or to reporting)
	Graduates	Graduates	\$20,001	\$25,001	\$30,001	\$35,001	No Salary
Calendar	Available for	Employed in	-	-	-	-	Information
Year	Employment	Field	\$25,000	\$30,000	\$35,000	\$45,000	Reported
2020	212	0	0	0	0	0	0
2021	212	0	0	0	0	0	0
tudent's Ini	4:-l						
	tials:fter you have ha	Date: _ nd sufficient tim		· · · · · · · · · · · · · · · · · · ·	tand the ir	nformation	ı .
		d sufficient tim	e to read a	· · · · · · · · · · · · · · · · · · ·		nformation	.
nitial only a	fter you have ha	Cost c	e to read a	and unders	am		ı. ditional charges may
nitial only a Fotal charges ncurred if the Fotal charges	fter you have ha	Cost of the completed on-	of Education of Ed	ion Progra	am 2020: \$1,0	005.00. Ad	



Federal Student Loan Debt

Calendar	Most recent three	The average amount	The percentage of	The percentage of
Year	year cohort default	of federal student loan	graduates in	enrolled students in
	rate, as reported by	debt of 2020/2021	2020/2021 who took	2020/2021 receiving
	the United State	graduates who took	out federal student	federal student
	Department of	out federal student	loans to pay for this	loans to pay for this
	Education ¹	loans at this institution	program	program
2020	6.7%	0	0	0
2021	1.1%	0	0	0

¹The percentage of students who defaulted on their federal student loans is called the Cohort Default Rate (CDR). It shows the percentage of this school's students who were more than 270 days (9 months) behind on their federal student loans within three years of when the first payment was due. This is the most recent CDR reported by the U.S. Department of Education for the OPEID of this institution.

This fact sheet is filed with the Bureau for Private Postsecondary Education. Regardless of any information you may have relating to completion rates, placement rates, starting salaries, or license exam passage rates, this fact sheet contains the information as calculated pursuant to state law.

Any questions a student may have regarding this fact sheet that have not been satisfactorily answered by the institution may be directed to the Bureau for Private Postsecondary Education at 2535 Capitol Oaks Drive, Suite 400, Sacramento, CA 95833, www.bppe.ca.gov, toll-free phone number (888) 370-7589 or fax (916) 263-1897.

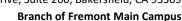
Student Name – Print		
Student Signature	 Date	
School Official	Date	





Definitions:

- "Number of Students Who Began the Program" means the number of students who began a program who were scheduled to complete the program within 100% of the published program length within the reporting calendar year and excludes all students who cancelled during the cancellation period.
- "Students Available for Graduation" is the number of students who began the program minus the number of students who have died, been incarcerated, or been called to active military duty.
- "Number of On-time Graduates" is the number of students who completed the program within 100% of the published program length within the reporting calendar year.
- "On-time Completion Rate" is the number of on-time graduates divided by the number of students available for graduation.
- "150% Graduates" is the number of students who completed the program within 150% of the program length (includes on-time graduates).
- "150% Completion Rate" is the number of students who completed the program in the reported calendar year within 150% of the published program length, including on-time graduates, divided by the number of students available for graduation.
- "Graduates Available for Employment" means the number of graduates minus the number of graduates unavailable for employment.
- "Graduates Unavailable for Employment" means the graduates who, after graduation, die, become
 incarcerated, are called to active military duty, are international students that leave the United States or
 do not have a visa allowing employment in the United States, or are continuing their education in an
 accredited or bureau-approved postsecondary institution.
- "Graduates Employed in the Field" means graduates who beginning within six months after a student
 completes the applicable educational program are gainfully employed, whose employment has been
 reported, and for whom the institution has documented verification of employment. For occupations for
 which the state requires passing an examination, the six months period begins after the announcement of
 the examination results for the first examination available after a student completes an applicable
 educational program.
- "Placement Rate Employed in the Field" is calculated by dividing the number of graduates gainfully employed in the field by the number of graduates available for employment.
- "Number of Graduates Taking Exam" is the number of graduates who took the first available exam in the reported calendar year.
- "First Available Exam Date" is the date for the first available exam after a student completed a program.
- "Passage Rate" is calculated by dividing the number of graduates who passed the exam by the number of graduates who took the reported licensing exam.
- "Number Who Passed First Available Exam" is the number of graduates who took and passed the first available licensing exam after completing the program.
- "Salary" is as reported by graduate or graduate's employer.
- "No Salary Information Reported" is the number of graduates for whom, after making reasonable attempts, the school was not able to obtain salary information.





STUDENT'S RIGHT TO CANCEL

- 1. The student has the right to cancel and obtain a refund of charges paid through attendance at the first class session, or the seventh (7th) day after enrollment, whichever is later.
- 2. "Enrollment" as stated in No. 1 above is defined as the execution of an enrollment agreement signed by all required parties.
- 3. To provide all students in the same class with equal time to cancel after beginning the educational program and to comply with the California Bureau for Private Postsecondary Education (BPPE) requirement in No. 1 above, the College extends the cancellation period and requires that students exercise the right to cancel by the seventh (7th) calendar day after their scheduled program start date.
- 4. Students may withdraw from the School at any time after the cancellation period & receive a pro rata refund if they have completed 60 percent or less of the scheduled days in their program's current payment period through the last day of attendance. The refund will be less a registration or administration fee not to exceed \$150.00. If a Student has completed more than 60 percent of the period of attendance for which the Student was charged, the tuition is considered earned & the Student will not receive a refund.
- 5. Cancellation shall occur when the student provides notice of cancellation at the address of their respective campus. This can be communicated by mail, email or hand delivery.
- 6. A cancellation notice, if sent by mail, is effective when deposited in the mail properly addressed with proper postage.
- 7. A cancellation notice need not take any particular form and, however expressed, it is effective if it shows that the student no longer wishes to be bound by the Enrollment Agreement.
- 8. If an enrollment is cancelled, the school will refund any money paid by the student, less a registration/administration fee not to exceed \$150.00, & less deductions for equipment not returned in good condition, within 45 days after the notice of cancellation is received. Textbooks and Chromebooks which have been opened (e.g. shrink wrap removed, or removed from their original packaging) are not returnable and cannot be refunded, regardless of condition.
- 9. Any registration fee is non-refundable if the cancellation request is received more than 3 days after signing the enrollment agreement.
- 10. Upon cancellation, if the student has received Federal Student Financial Aid funds, the student is entitled to a refund of monies not paid from Federal Student Financial Aid program funds.





School Performance Fact Sheet Calendar Years 2020 & 2021

Educational Program: Medical Assisting **Program Length:** 9 months

On-Time Completion Rates (Graduation Rates)

Includes data for the two calendar years prior to reporting.

Calendar Year	Number of Students Who Began the Program	Students Available for Graduation	Number of On- Time Graduates	On-Time Completion Rate
2020	138	138	62	45%
2021	128	128	80	63%

Student's Initials:	Date:	
Initial only after you have had	d sufficient time to read and u	nderstand the information

Students Completing Within 150% of the Published Program Length

Calendar	Number of Students	Students Available	150% Graduates	150% Completion
Year	Who Began the Program	for Graduation		Rate
2020	138	138	85	62%
2021	128	128	94	73%

Student's Initials:	Date:
Initial only after you have had suffici	ent time to read and understand the information.

Job Placement Rates (includes data for the two calendar years prior to reporting)

Calendar Year	Number of Students Who Began the Program	Number of Graduates	Graduates Available for Employment	Graduates Employed in the Field	Placement Rate % Employed in the Field
2020	138	89	88	52	59%
2021	128	96	94	72	77%

The following information is available upon request from the Career Services Department or Campus Director: a list of the employment positions determined to be within this program's field of study, and used to calculate job placement rates.



Gainfully Employed Categories (includes data for the two calendar years prior to reporting)

Part-Time vs. Full-Time Employment

Calendar Year	Graduate Employed in the Field 20-29 Hours Per Week	Graduates Employed in the Field at Least 30 Hours Per Week	Total Graduates Employed in the Field
2020	3	49	52
2021	2	70	72

Single Position vs. Concurrent Aggregated Position

Calendar Year	Graduates Employed in the Field in a Single Position	Graduates Employed in the Field in Concurrent Aggregated Positions	Total Graduates Employed in the Field
2020	52	0	52
2021	72	0	72

Self-Employed / Freelance Position

Calendar Year	Graduates Employed who are Self Employed or Working Freelance	Total Graduates Employed in the Field
2020	0	52
2021	0	72

Institution Employment

Calendar Year	Graduates Employed in the Field who are Employed by the Institution, an Employer Owned by the Institution, or an Employer who Shares Ownership with the Institution	Total Graduates Employed in the Field
2020	0	52
2021	0	72

Student's Initials:	Date:

Initial only after you have had sufficient time to read and understand the information



License Examination Pass Rates (includes data for the two calendar year prior to reporting)

Calendar Year	Number of Graduates in Calendar Year	Number of Graduates Taking Exam	Number Who Passed First Available Exam	Number Who Failed First Available Exam	Pass Rate
2020	**	**	**	**	**
2021	**	**	**	**	**

^{**}This program does not lead to employment requiring licensure.

Student's Initials:	Date:	
Initial only after you	have had sufficient time to read and	I understand the information.

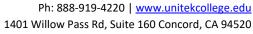
Salary and Wage Information (includes data for the two calendar years prior to reporting)

Calendar Year	Graduates Available for Employment	Graduates Employed in Field	\$25,001 - \$30,000	\$30,001 - \$35,000	\$35,001 - \$40,000	\$40,001 - \$45,000	\$45,001 - \$50,000	\$50,001 - \$55,000
2020	88	52	3	12	18	9	3	1
2021	94	72	2	8	27	23	7	4

Calendar Year	Graduates Available for	Graduates Employed in	\$55,001 -	\$60,001	\$65,001 -	No Salary Information Reported
Teal	Employment	Field	\$60,000	\$65,000	\$70,000	
2020	88	52	1	2	0	3
2021	94	72	0	0	1	0

A list of sources used to substantiate salary disclosures is available from the school. This information can be obtained upon request from the Career Services Department or Campus Director.

Student's Initials:	_ Date:		
Initial only after you have had	sufficient time to	o read and understand the information	۱.







Cost of Education Program

Total charges for the program for students completing on-time in 2020: \$14,340.00. Additional charges may be incurred if the program is not completed on-time.

Total charges for the program for be incurred if the program is not	' '	ne in 2021: \$14,347.00.	Additional charges may
Student's Initials:	Date:		

Initial only after you have had sufficient time to read and understand the information.



Federal Student Loan Debt

Calendar	Most recent	The average amount	The percentage	The percentage
Year	three year	of federal student	of graduates in	of enrolled
	cohort default	loan debt of	2020/2021	students in
	rate, as	2020/2021	who took out	2020/2021
	reported by the	graduates who took	federal student	receiving federal
	United State	out federal student	loans to pay for	student loans to
	Department of	loans at this	this program	pay for this
	Education ¹	institution		program
2020	6.70/	Å7.004	040/	020/
2020	6.7%	\$7,691	91%	83%

¹The percentage of students who defaulted on their federal student loans is called the Cohort Default Rate (CDR). It shows the percentage of this school's students who were more than 270 days (9 months) behind on their federal student loans within three years of when the first payment was due. This is the most recent CDR reported by the U.S. Department of Education for the OPEID of this institution.

This fact sheet is filed with the Bureau for Private Postsecondary Education. Regardless of any information you may have relating to completion rates, placement rates, starting salaries, or license exam passage rates, this fact sheet contains the information as calculated pursuant to state law.

Any questions a student may have regarding this fact sheet that have not been satisfactorily answered by the institution may be directed to the Bureau for Private Postsecondary Education at 1747 N. Market Blvd. Ste 225 Sacramento, CA 95834 or P.O. Box 980818, West Sacramento, CA 95798-0818, www.bppe.ca.gov, toll-free phone number (888) 370-7589 or fax (916) 263-1897.

Student Name – Print	_	
Student Signature	Date	
School Official	 Date	





Definitions:

- "Number of Students Who Began the Program" means the number of students who began a program who were scheduled to complete the program within 100% of the published program length within the reporting calendar year and excludes all students who cancelled during the cancellation period.
- "Students Available for Graduation" is the number of students who began the program minus the number of students who have died, been incarcerated, or been called to active military duty.
- "Number of On-time Graduates" is the number of students who completed the program within 100% of the published program length within the reporting calendar year.
- "On-time Completion Rate" is the number of on-time graduates divided by the number of students available for graduation.
- "150% Graduates" is the number of students who completed the program within 150% of the program length (includes on-time graduates).
- "150% Completion Rate" is the number of students who completed the program in the reported calendar year within 150% of the published program length, including on-time graduates, divided by the number of students available for graduation.
- "Graduates Available for Employment" means the number of graduates minus the number of graduates unavailable for employment.
- "Graduates Unavailable for Employment" means the graduates who, after graduation, die, become
 incarcerated, are called to active military duty, are international students that leave the United States or
 do not have a visa allowing employment in the United States, or are continuing their education in an
 accredited or bureau-approved postsecondary institution.
- "Graduates Employed in the Field" means graduates who beginning within six months after a student
 completes the applicable educational program are gainfully employed, whose employment has been
 reported, and for whom the institution has documented verification of employment. For occupations for
 which the state requires passing an examination, the six months period begins after the announcement of
 the examination results for the first examination available after a student completes an applicable
 educational program.
- "Placement Rate Employed in the Field" is calculated by dividing the number of graduates gainfully employed in the field by the number of graduates available for employment.
- "Number of Graduates Taking Exam" is the number of graduates who took the first available exam in the reported calendar year.
- "First Available Exam Date" is the date for the first available exam after a student completed a program.
- "Passage Rate" is calculated by dividing the number of graduates who passed the exam by the number of graduates who took the reported licensing exam.
- "Number Who Passed First Available Exam" is the number of graduates who took and passed the first available licensing exam after completing the program.
- "Salary" is as reported by graduate or graduate's employer.
- "No Salary Information Reported" is the number of graduates for whom, after making reasonable attempts, the school was not able to obtain salary information.



STUDENT'S RIGHT TO CANCEL

- 1. The student has the right to cancel and obtain a refund of charges paid through attendance at the first class session, or the seventh (7th) day after enrollment, whichever is later.
- 2. "Enrollment" as stated in No. 1 above is defined as the execution of an enrollment agreement signed by all required parties.
- 3. To provide all students in the same class with equal time to cancel after beginning the educational program and to comply with the California Bureau for Private Postsecondary Education (BPPE) requirement in No. 1 above, the College extends the cancellation period and requires that students exercise the right to cancel by the seventh (7th) calendar day after their scheduled program start date.
- 4. Students may withdraw from the School at any time after the cancellation period & receive a pro rata refund if they have completed 60 percent or less of the scheduled days in their program's current payment period through the last day of attendance. The refund will be less a registration or administration fee not to exceed \$150.00. If a Student has completed more than 60 percent of the period of attendance for which the Student was charged, the tuition is considered earned & the Student will not receive a refund.
- 5. Cancellation shall occur when the student provides notice of cancellation at the address of their respective campus. This can be communicated by mail, email or hand delivery.
- 6. A cancellation notice, if sent by mail, is effective when deposited in the mail properly addressed with proper postage.
- 7. A cancellation notice need not take any particular form and, however expressed, it is effective if it shows that the student no longer wishes to be bound by the Enrollment Agreement.
- 8. If an enrollment is cancelled, the school will refund any money paid by the student, less a registration/administration fee not to exceed \$150.00, & less deductions for equipment not returned in good condition, within 45 days after the notice of cancellation is received. Textbooks and Chromebooks which have been opened (e.g. shrink wrap removed, or removed from their original packaging) are not returnable and cannot be refunded, regardless of condition.
- Any registration fee is non-refundable if the cancellation request is received more than 3 days after signing the enrollment agreement.
- 10. Upon cancellation, if the student has received Federal Student Financial Aid funds, the student is entitled to a refund of monies not paid from Federal Student Financial Aid program funds.

School Performance Fact Sheet Calendar Years 2020 & 2021

Educational Program: Medical Office Administration Program Length: 9 months

On-Time Completion Rates (Graduation Rates)

Includes data for the two calendar years prior to reporting.

Calendar	Number of Students	Students Available	Number of On-	On-Time
Year	Who Began the Program	for Graduation	Time Graduates	Completion Rate
2020	13	13	5	39%
2021	10	10	6	60%

Student's	Initials	: Date:	
Initial only	after y	you have had sufficient time to read and understand the info	rmation.

Students Completing Within 150% of the Published Program Length

Calendar	Number of Students	Students Available	150% Graduates	150% Completion	
Year	Who Began the Program	for Graduation		Rate	
2020	13	13	5	39%	
2021	10	10	7	70%	

Student's Initials:	Date:
Initial only after you have had suffic	cient time to read and understand the information.

Job Placement Rates (includes data for the two calendar years prior to reporting)

Calendar Year	Number of Students Who Began the Program	Number of Graduates	Graduates Available for Employment	Graduates Employed in the Field	Placement Rate % Employed in the Field
2020	13	5	5	2	40%
2021	10	7	7	3	43%

The following information is available upon request from the Career Services Department or Campus Director: a list of the employment positions determined to be within this program's field of study, and used to calculate job placement rates.

Gainfully Employed Categories (includes data for the two calendar years prior to reporting)

Part-Time vs. Full-Time Employment

Calendar Year	Graduate Employed in the Field 20-29 Hours Per Week	Graduates Employed in the Field at Least 30 Hours Per Week	Total Graduates Employed in the Field	
2020	0	2	2	
2021	0	3	3	

Single Position vs. Concurrent Aggregated Position

Calendar Year	Graduates Employed in the Field in a Single Position	Graduates Employed in the Field in Concurrent Aggregated Positions	Total Graduates Employed in the Field
2020	2	0	2
2021	3	0	3

Self-Employed / Freelance Position

Calendar	Graduates Employed who are Self Employed	Total Graduates Employed in the
Year	or Working Freelance	Field
2020	0	2
2021	0	3

Institution Employment

Calendar	Graduates Employed in the Field who are Employed by the	Total Graduates
Year	Institution, an Employer Owned by the Institution, or an	Employed in the
	Employer who Shares Ownership with the Institution	Field
2020	0	2
2021	0	3

Student's Initials:	Date:
staaciit s iiiitiais.	Date.

Initial only after you have had sufficient time to read and understand the information

License Examination Pass Rates (includes data for the two calendar year prior to reporting)

Calendar Year	Number of Graduates in Calendar Year	Number of Graduates Taking Exam	Number Who Passed First Available Exam	Number Who Failed First Available Exam	Pass Rate
2020	**	**	**	**	**
2021	**	**	**	**	**

^{**}This program does not lead to employment requiring licensure.

Student's Initials:	Date:
Initial only after you have had suffi	icient time to read and understand the information.

Salary and Wage Information (includes data for the two calendar years prior to reporting)

Calendar Year	Graduates Available for Employment	Graduates Employed in Field	\$20,001 - \$25,000	\$25,001 - \$30,000	\$30,001 - \$35,000	\$35,001 - \$40,000
2020	5	2	0	0	0	0
2021	7	3	0	0	0	1

Calendar Year	Graduates Available for Employment	Graduates Employed in Field	\$40,001 - \$45,000	\$45,001 - \$50,000	\$50,001 - \$55,000	No Salary Information Reported
2020	5	2	1	0	0	1
2021	7	3	1	0	1	0

A list of sources used to substantiate salary disclosures is available from the school. This information can be obtained upon request from the Career Services Department or Campus Director.

Student's Initials:	Date:	
Initial only after you have	had sufficient time to rea	d and understand the information.

Cost of Education Program

Total charges for the program for students completing on-time in 2020: \$13,695.00. Additional charges may be incurred if the program is not completed on-time.

Total charges for the program for students completing on-time in 2021: \$13,702.00.	Additional charges may
be incurred if the program is not completed on-time.	

Student's Initials:	Date:	
Initial only after you hav	ve had sufficient time to read	d and understand the information.



Federal Student Loan Debt

Calendar	Most recent three	The average amount	The percentage of	The percentage of
Year	year cohort default	of federal student loan	graduates in	enrolled students in
	rate, as reported by	debt of 2020/2021	2020/2021 who took	2020/2021 receiving
	the United State	graduates who took	out federal student	federal student
	Department of	out federal student	loans to pay for this	loans to pay for this
	Education ¹	loans at this institution	program	program
2020	6.7%	\$9,479	100%	77%
2021	1.1%	\$6,501	86%	80%

¹The percentage of students who defaulted on their federal student loans is called the Cohort Default Rate (CDR). It shows the percentage of this school's students who were more than 270 days (9 months) behind on their federal student loans within three years of when the first payment was due. This is the most recent CDR reported by the U.S. Department of Education for the OPEID of this institution.

This fact sheet is filed with the Bureau for Private Postsecondary Education. Regardless of any information you may have relating to completion rates, placement rates, starting salaries, or license exam passage rates, this fact sheet contains the information as calculated pursuant to state law.

Any questions a student may have regarding this fact sheet that have not been satisfactorily answered by the institution may be directed to the Bureau for Private Postsecondary Education at 1747 N. Market Blvd. Ste 225 Sacramento, CA 95834 or P.O. Box 980818, West Sacramento, CA 95798-0818, www.bppe.ca.gov, toll-free phone number (888) 370-7589 or fax (916) 263-1897.

Student Name – Print	_	
Student Signature	Date	
School Official		

Definitions:

- "Number of Students Who Began the Program" means the number of students who began a program
 who were scheduled to complete the program within 100% of the published program length within the
 reporting calendar year and excludes all students who cancelled during the cancellation period.
- "Students Available for Graduation" is the number of students who began the program minus the number of students who have died, been incarcerated, or been called to active military duty.
- "Number of On-time Graduates" is the number of students who completed the program within 100% of the published program length within the reporting calendar year.
- "On-time Completion Rate" is the number of on-time graduates divided by the number of students available for graduation.
- "150% Graduates" is the number of students who completed the program within 150% of the program length (includes on-time graduates).
- "150% Completion Rate" is the number of students who completed the program in the reported calendar year within 150% of the published program length, including on-time graduates, divided by the number of students available for graduation.
- "Graduates Available for Employment" means the number of graduates minus the number of graduates unavailable for employment.
- "Graduates Unavailable for Employment" means the graduates who, after graduation, die, become
 incarcerated, are called to active military duty, are international students that leave the United States or
 do not have a visa allowing employment in the United States, or are continuing their education in an
 accredited or bureau-approved postsecondary institution.
- "Graduates Employed in the Field" means graduates who beginning within six months after a student
 completes the applicable educational program are gainfully employed, whose employment has been
 reported, and for whom the institution has documented verification of employment. For occupations for
 which the state requires passing an examination, the six months period begins after the announcement of
 the examination results for the first examination available after a student completes an applicable
 educational program.
- "Placement Rate Employed in the Field" is calculated by dividing the number of graduates gainfully employed in the field by the number of graduates available for employment.
- "Number of Graduates Taking Exam" is the number of graduates who took the first available exam in the reported calendar year.
- "First Available Exam Date" is the date for the first available exam after a student completed a program.
- "Passage Rate" is calculated by dividing the number of graduates who passed the exam by the number of graduates who took the reported licensing exam.
- "Number Who Passed First Available Exam" is the number of graduates who took and passed the first available licensing exam after completing the program.
- "Salary" is as reported by graduate or graduate's employer.
- "No Salary Information Reported" is the number of graduates for whom, after making reasonable attempts, the school was not able to obtain salary information.

STUDENT'S RIGHT TO CANCEL

- 1. The student has the right to cancel and obtain a refund of charges paid through attendance at the first class session, or the seventh (7th) day after enrollment, whichever is later.
- 2. "Enrollment" as stated in No. 1 above is defined as the execution of an enrollment agreement signed by all required parties.
- 3. To provide all students in the same class with equal time to cancel after beginning the educational program and to comply with the California Bureau for Private Postsecondary Education (BPPE) requirement in No. 1 above, the College extends the cancellation period and requires that students exercise the right to cancel by the seventh (7th) calendar day after their scheduled program start date.
- 4. Students may withdraw from the School at any time after the cancellation period & receive a pro rata refund if they have completed 60 percent or less of the scheduled days in their program's current payment period through the last day of attendance. The refund will be less a registration or administration fee not to exceed \$150.00. If a Student has completed more than 60 percent of the period of attendance for which the Student was charged, the tuition is considered earned & the Student will not receive a refund.
- 5. Cancellation shall occur when the student provides notice of cancellation at the address of their respective campus. This can be communicated by mail, email or hand delivery.
- 6. A cancellation notice, if sent by mail, is effective when deposited in the mail properly addressed with proper postage.
- 7. A cancellation notice need not take any particular form and, however expressed, it is effective if it shows that the student no longer wishes to be bound by the Enrollment Agreement.
- 8. If an enrollment is cancelled, the school will refund any money paid by the student, less a registration/administration fee not to exceed \$150.00, & less deductions for equipment not returned in good condition, within 45 days after the notice of cancellation is received. Textbooks and Chromebooks which have been opened (e.g. shrink wrap removed, or removed from their original packaging) are not returnable and cannot be refunded, regardless of condition.
- Any registration fee is non-refundable if the cancellation request is received more than 3 days after signing the enrollment agreement.
- 10. Upon cancellation, if the student has received Federal Student Financial Aid funds, the student is entitled to a refund of monies not paid from Federal Student Financial Aid program funds.



School Performance Fact Sheet Calendar Years 2020 & 2021

Educational Program: Vocational Nursing **Program Lengths:** 1620 Hours

On-Time Completion Rates (Graduation Rates)

Includes data for the two calendar years prior to reporting.

Calendar Year	Number of Students Who Began the Program	Students Available for Graduation	Number of On- Time Graduates	On-Time Completion Rate
2020	212	211	144	68%
2021	189	189	106	56%

Student's Initials:	Date:	
Initial only after you have	had sufficient time to read a	nd understand the information.

Students Completing Within 150% of the Published Program Length

Calendar	Number of Students	Students Available	150% Graduates	150% Completion
Year	Who Began the Program	for Graduation		Rate
2020	212	211	162	77%
2021	189	189	120	64%

Student's Initials:	Date:	
Initial only after you have had sufficient time to read and understand the information.		

Job Placement Rates (includes data for the two calendar years prior to reporting)

Calendar Year	Number of Students Who Began the Program	Number of Graduates	Graduates Available for Employment	Graduates Employed in the Field	Placement Rate % Employed in the Field
2020	212	168	165	109	66%
2021	189	120	115	67	58%

The following information is available upon request from the Career Services Department or Campus Director: a list of the employment positions determined to be within this program's field of study, and used to calculate job placement rates.



Gainfully Employed Categories (includes data for the two calendar years prior to reporting)

Part-Time vs. Full-Time Employment

Calendar Year	Graduate Employed in the Field 20-29 Hours Per Week	Graduates Employed in the Field at Least 30 Hours Per Week	Total Graduates Employed in the Field
2020	1	108	109
2021	5	62	67

Single Position vs. Concurrent Aggregated Position

Calendar Year	Graduates Employed in the Field in a Single Position	Graduates Employed in the Field in Concurrent Aggregated Positions	Total Graduates Employed in the Field
2020	109	0	109
2021	67	0	67

Self-Employed / Freelance Position

Calendar Year	Graduates Employed who are Self Employed or Working Freelance	Total Graduates Employed in the Field
2020	0	109
2021	0	67

Institution Employment

Calendar Year	Graduates Employed in the Field who are Employed by the Institution, an Employer Owned by the Institution, or an Employer who Shares Ownership with the Institution	Total Graduates Employed in the Field
2020	0	109
2021	0	67

Student's initials:	Date:	
Initial only after you have	e had sufficient time to re	ad and understand the information



License Examination Pass Rates (includes data for the two calendar year prior to reporting)

Calendar Year	Number of Graduates in Calendar Year	Number of Graduates Taking Exam	Number Who Passed First Available Exam	Number Who Failed First Available Exam	Pass Rate
2020	168	141	137	4	97%
2021	120	112	103	9	92%

Licensure examination passage data is not available from the state agency administering the examination. We are unable to collect data from 8 graduates.

Student's Initials:	Date:

Initial only after you have had sufficient time to read and understand the information.

Salary and Wage Information (includes data for the two calendar years prior to reporting)

Calendar Year	Graduates Available for Employment	Graduates Employed in Field	\$40,001 - \$45,000	\$45,001 - \$50,000	\$50,001 - \$55,000	\$55,001 - \$60,000	\$60,001 - \$65,000
2020	164	109	2	4	10	32	28
2021	115	67	0	0	3	8	18


Calendar Year	Graduates Available for Employment	Graduates Employed in Field	\$65,001 - \$70,000	\$70,001 - \$75,000	\$75,001 - \$80,000	\$80,001 - \$85,000	\$85,001 - \$90,000
2020	164	109	10	6	2	7	1
2021	115	67	10	15	2	6	0

Calendar Year	Graduates Available for Employment	Graduates Employed in Field	\$90,001 - \$95,000	\$95,001 - \$100,000	\$100,001 - +	No Salary Information Reported
2020	164	109	0	0	5	2
2021	115	67	2	0	0	3

A list of sources used to substantiate salary disclosures is available from the school. This information can be obtained upon request from the Career Services Department or Campus Director.

Student's Initials:	Date:
---------------------	-------

Initial only after you have had sufficient time to read and understand the information.







Cost of Education Program

Total charges for the program for students completing on-time in 2020: \$36,334.00. Additional charges may be incurred if the program is not completed on-time.

Total charges for the progr be incurred if the program	•	•	\$32,352.00.	Additional charges may
Student's Initials:	Date:			
Initial only after you have	had sufficient time to	read and understand t	he informati	on.



Federal Student Loan Debt

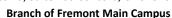
Calendar	Most recent three	The average amount	The percentage of	The percentage of
Year	year cohort default	of federal student loan	graduates in	enrolled students in
	rate, as reported by	debt of 2020/2021	2020/2021who took	2020/2021 receiving
	the United State	graduates who took	out federal student	federal student
	Department of	out federal student	loans to pay for this	loans to pay for this
	Education ¹	loans at this institution	program	program
2020	6.7%	\$16,974	90%	88%
2021	1.1%	\$17,571	87%	77%

¹The percentage of students who defaulted on their federal student loans is called the Cohort Default Rate (CDR). It shows the percentage of this school's students who were more than 270 days (9 months) behind on their federal student loans within three years of when the first payment was due. This is the most recent CDR reported by the U.S. Department of Education for the OPEID of this institution.

This fact sheet is filed with the Bureau for Private Postsecondary Education. Regardless of any information you may have relating to completion rates, placement rates, starting salaries, or license exam passage rates, this fact sheet contains the information as calculated pursuant to state law.

Any questions a student may have regarding this fact sheet that have not been satisfactorily answered by the institution may be directed to the Bureau for Private Postsecondary Education at 1747 N. Market Blvd. Ste 225 Sacramento, CA 95834 or P.O. Box 980818, West Sacramento, CA 95798-0818, www.bppe.ca.gov, toll-free phone number (888) 370-7589 or fax (916) 263-1897.

Student Name – Print	_
Student Signature	Date
School Official	 Date





Definitions:

- "Number of Students Who Began the Program" means the number of students who began a program
 who were scheduled to complete the program within 100% of the published program length within the
 reporting calendar year and excludes all students who cancelled during the cancellation period.
- "Students Available for Graduation" is the number of students who began the program minus the number of students who have died, been incarcerated, or been called to active military duty.
- "Number of On-time Graduates" is the number of students who completed the program within 100% of the published program length within the reporting calendar year.
- "On-time Completion Rate" is the number of on-time graduates divided by the number of students available for graduation.
- "150% Graduates" is the number of students who completed the program within 150% of the program length (includes on-time graduates).
- "150% Completion Rate" is the number of students who completed the program in the reported calendar year within 150% of the published program length, including on-time graduates, divided by the number of students available for graduation.
- "Graduates Available for Employment" means the number of graduates minus the number of graduates unavailable for employment.
- "Graduates Unavailable for Employment" means the graduates who, after graduation, die, become
 incarcerated, are called to active military duty, are international students that leave the United States or
 do not have a visa allowing employment in the United States, or are continuing their education in an
 accredited or bureau-approved postsecondary institution.
- "Graduates Employed in the Field" means graduates who beginning within six months after a student
 completes the applicable educational program are gainfully employed, whose employment has been
 reported, and for whom the institution has documented verification of employment. For occupations for
 which the state requires passing an examination, the six months period begins after the announcement of
 the examination results for the first examination available after a student completes an applicable
 educational program.
- "Placement Rate Employed in the Field" is calculated by dividing the number of graduates gainfully employed in the field by the number of graduates available for employment.
- "Number of Graduates Taking Exam" is the number of graduates who took the first available exam in the reported calendar year.
- "First Available Exam Date" is the date for the first available exam after a student completed a program.
- "Passage Rate" is calculated by dividing the number of graduates who passed the exam by the number of graduates who took the reported licensing exam.
- "Number Who Passed First Available Exam" is the number of graduates who took and passed the first available licensing exam after completing the program.
- "Salary" is as reported by graduate or graduate's employer.
- "No Salary Information Reported" is the number of graduates for whom, after making reasonable attempts, the school was not able to obtain salary information.



STUDENT'S RIGHT TO CANCEL

- 1. The student has the right to cancel and obtain a refund of charges paid through attendance at the first class session, or the seventh (7th) day after enrollment, whichever is later.
- 2. "Enrollment" as stated in No. 1 above is defined as the execution of an enrollment agreement signed by all required parties.
- 3. To provide all students in the same class with equal time to cancel after beginning the educational program and to comply with the California Bureau for Private Postsecondary Education (BPPE) requirement in No. 1 above, the College extends the cancellation period and requires that students exercise the right to cancel by the seventh (7th) calendar day after their scheduled program start date.
- 4. Students may withdraw from the School at any time after the cancellation period & receive a pro rata refund if they have completed 60 percent or less of the scheduled days in their program's current payment period through the last day of attendance. The refund will be less a registration or administration fee not to exceed \$150.00. If a Student has completed more than 60 percent of the period of attendance for which the Student was charged, the tuition is considered earned & the Student will not receive a refund.
- 5. Cancellation shall occur when the student provides notice of cancellation at the address of their respective campus. This can be communicated by mail, email or hand delivery.
- 6. A cancellation notice, if sent by mail, is effective when deposited in the mail properly addressed with proper postage.
- 7. A cancellation notice need not take any particular form and, however expressed, it is effective if it shows that the student no longer wishes to be bound by the Enrollment Agreement.
- 8. If an enrollment is cancelled, the school will refund any money paid by the student, less a registration/administration fee not to exceed \$150.00, & less deductions for equipment not returned in good condition, within 45 days after the notice of cancellation is received. Textbooks and Chromebooks which have been opened (e.g. shrink wrap removed, or removed from their original packaging) are not returnable and cannot be refunded, regardless of condition.
- Any registration fee is non-refundable if the cancellation request is received more than 3 days after signing the enrollment agreement.
- 10. Upon cancellation, if the student has received Federal Student Financial Aid funds, the student is entitled to a refund of monies not paid from Federal Student Financial Aid program funds.

School Performance Fact Sheet Calendar Years 2020 & 2021

Educational Program: Vocational Nursing Prerequisite Course Program Length: 1 month

On-Time Completion Rates (Graduation Rates)

Includes data for the two calendar years prior to reporting.

Calendar Year	Number of Students Who Began the Program	Students Available for Graduation	Number of On- Time Graduates	On-Time Completion Rate
2020	316	316	268	85%
2021	312	312	255	82%

Student's Initials:	Date:	
Initial only after you have h	d sufficient time to read and understand the info	ormation.

Students Completing Within 150% of the Published Program Length

Calendar	Number of Students	Students Available	150% Graduates	150% Completion
Year	Who Began the Program	for Graduation		Rate
2020	316	316	268	85%
2021	312	312	255	82%

Student's Initials:	Date:
nitial only after you have had sufficie	ent time to read and understand the information.

Job Placement Rates (includes data for the two calendar years prior to reporting)

Calendar Year	Number of Students Who Began the Program	Number of Graduates	Graduates Available for Employment	Graduates Employed in the Field	Placement Rate % Employed in the Field
2020	316	268	268	0	0
2021	213	255	255	0	0

As an avocational course required for admission to the Vocational Nursing program, this course does not lead to employment. The following information is available upon request from the Career Services Department or Campus Director: a list of the employment positions determined to be within this program's field of study, and used to calculate job placement rates.

Gainfully Employed Categories (includes data for the two calendar years prior to reporting)

Part-Time vs. Full-Time Employment

Calendar Year	Graduate Employed in the Field 20-29 Hours Per Week	Graduates Employed in the Field at Least 30 Hours Per Week	Total Graduates Employed in the Field
2020	0	0	0
2021	0	0	0

Single Position vs. Concurrent Aggregated Position

Calendar Year	Graduates Employed in the Field in a Single Position	Graduates Employed in the Field in Concurrent Aggregated Positions	Total Graduates Employed in the Field
2020	0	0	0
2021	0	0	0

Self-Employed / Freelance Position

Calendar	Graduates Employed who are Self Employed	Total Graduates Employed in the
Year	or Working Freelance	Field
2020	0	0
2021	0	0

Institution Employment

Calendar	Graduates Employed in the Field who are Employed by the	Total Graduates
Year	Institution, an Employer Owned by the Institution, or an	Employed in the
	Employer who Shares Ownership with the Institution	Field
2020	0	0
2021	0	0

Initial only after you have had sufficient time to read and understand the information



License Examination Pass Rates (includes data for the two calendar year prior to reporting)

Calendar Year	Number of Graduates in Calendar Year	Number of Graduates Taking Exam	Number Who Passed First Available Exam	Number Who Failed First Available Exam	Pass Rate
2020	**	**	**	**	**
2021	**	**	**	**	**

^{**}This program does not lead to employment requiring licensure. Student's Initials: _____ Date: _____ Initial only after you have had sufficient time to read and understand the information. Salary and Wage Information (includes data for the two calendar years prior to reporting) **Graduates** Graduates \$20,001 \$25,001 \$30,001 \$35,001 **No Salary** Calendar Available for **Employed** in Information Year **Employment** Field \$25,000 \$30,000 \$35,000 \$45,000 Reported 2020 269 0 0 2021 255 0 0 0 0 0 0 As an avocational course required for admission to the Vocational Nursing program, this course does not lead to employment. A list of sources used to substantiate salary disclosures is available from the school. This information can be obtained upon request from the Career Services Department or Campus Director. Date: _____ Student's Initials: _____ Initial only after you have had sufficient time to read and understand the information. **Cost of Education Program** Total charges for the program for students completing on-time in 2020: \$1,655.00. Additional charges may be incurred if the program is not completed on-time. Total charges for the program for students completing on-time in 2021: \$1,656.00. Additional charges may be incurred if the program is not completed on-time. Student's Initials: Date: Initial only after you have had sufficient time to read and understand the information.



Federal Student Loan Debt

Calendar	Most recent three	The average amount	The percentage	The percentage of
Year	year cohort default	of federal student	of graduates in	enrolled students
	rate, as reported by	loan debt of	2020/2021 who	in 2020/2021
	the United State	2020/2021 graduates	took out federal	receiving federal
	Department of	who took out federal	student loans to	student loans to
	Education ¹	student loans at this	pay for this	pay for this
		institution	program	program
2020	6.7%	\$0	0%	0%
2021	1.1%	\$0	0%	0%

¹The percentage of students who defaulted on their federal student loans is called the Cohort Default Rate (CDR). It shows the percentage of this school's students who were more than 270 days (9 months) behind on their federal student loans within three years of when the first payment was due. This is the most recent CDR reported by the U.S. Department of Education for the OPEID of this institution.

This fact sheet is filed with the Bureau for Private Postsecondary Education. Regardless of any information you may have relating to completion rates, placement rates, starting salaries, or license exam passage rates, this fact sheet contains the information as calculated pursuant to state law.

Any questions a student may have regarding this fact sheet that have not been satisfactorily answered by the institution may be directed to the Bureau for Private Postsecondary Education at 1747 N. Market Blvd. Ste 225 Sacramento, CA 95834 or P.O. Box 980818, West Sacramento, CA 95798-0818, www.bppe.ca.gov, toll-free phone number (888) 370-7589 or fax (916) 263-1897.

Student Name – Print		
Student Signature	Date	
School Official	Date	

Definitions:

- "Number of Students Who Began the Program" means the number of students who began a program
 who were scheduled to complete the program within 100% of the published program length within the
 reporting calendar year and excludes all students who cancelled during the cancellation period.
- "Students Available for Graduation" is the number of students who began the program minus the number of students who have died, been incarcerated, or been called to active military duty.
- "Number of On-time Graduates" is the number of students who completed the program within 100% of the published program length within the reporting calendar year.
- "On-time Completion Rate" is the number of on-time graduates divided by the number of students available for graduation.
- "150% Graduates" is the number of students who completed the program within 150% of the program length (includes on-time graduates).
- "150% Completion Rate" is the number of students who completed the program in the reported calendar year within 150% of the published program length, including on-time graduates, divided by the number of students available for graduation.
- "Graduates Available for Employment" means the number of graduates minus the number of graduates unavailable for employment.
- "Graduates Unavailable for Employment" means the graduates who, after graduation, die, become
 incarcerated, are called to active military duty, are international students that leave the United States or
 do not have a visa allowing employment in the United States, or are continuing their education in an
 accredited or bureau-approved postsecondary institution.
- "Graduates Employed in the Field" means graduates who beginning within six months after a student
 completes the applicable educational program are gainfully employed, whose employment has been
 reported, and for whom the institution has documented verification of employment. For occupations for
 which the state requires passing an examination, the six months period begins after the announcement of
 the examination results for the first examination available after a student completes an applicable
 educational program.
- "Placement Rate Employed in the Field" is calculated by dividing the number of graduates gainfully employed in the field by the number of graduates available for employment.
- "Number of Graduates Taking Exam" is the number of graduates who took the first available exam in the reported calendar year.
- "First Available Exam Date" is the date for the first available exam after a student completed a program.
- "Passage Rate" is calculated by dividing the number of graduates who passed the exam by the number of graduates who took the reported licensing exam.
- "Number Who Passed First Available Exam" is the number of graduates who took and passed the first available licensing exam after completing the program.
- "Salary" is as reported by graduate or graduate's employer.
- "No Salary Information Reported" is the number of graduates for whom, after making reasonable attempts, the school was not able to obtain salary information.

STUDENT'S RIGHT TO CANCEL

- 1. The student has the right to cancel and obtain a refund of charges paid through attendance at the first class session, or the seventh (7th) day after enrollment, whichever is later.
- 2. "Enrollment" as stated in No. 1 above is defined as the execution of an enrollment agreement signed by all required parties.
- 3. To provide all students in the same class with equal time to cancel after beginning the educational program and to comply with the California Bureau for Private Postsecondary Education (BPPE) requirement in No. 1 above, the College extends the cancellation period and requires that students exercise the right to cancel by the seventh (7th) calendar day after their scheduled program start date.
- 4. Students may withdraw from the School at any time after the cancellation period & receive a pro rata refund if they have completed 60 percent or less of the scheduled days in their program's current payment period through the last day of attendance. The refund will be less a registration or administration fee not to exceed \$150.00. If a Student has completed more than 60 percent of the period of attendance for which the Student was charged, the tuition is considered earned & the Student will not receive a refund.
- 5. Cancellation shall occur when the student provides notice of cancellation at the address of their respective campus. This can be communicated by mail, email or hand delivery.
- 6. A cancellation notice, if sent by mail, is effective when deposited in the mail properly addressed with proper postage.
- 7. A cancellation notice need not take any particular form and, however expressed, it is effective if it shows that the student no longer wishes to be bound by the Enrollment Agreement.
- 8. If an enrollment is cancelled, the school will refund any money paid by the student, less a registration/administration fee not to exceed \$150.00, & less deductions for equipment not returned in good condition, within 45 days after the notice of cancellation is received. Textbooks and Chromebooks which have been opened (e.g. shrink wrap removed, or removed from their original packaging) are not returnable and cannot be refunded, regardless of condition.
- Any registration fee is non-refundable if the cancellation request is received more than 3 days after signing the enrollment agreement.
- 10. Upon cancellation, if the student has received Federal Student Financial Aid funds, the student is entitled to a refund of monies not paid from Federal Student Financial Aid program funds.



School Performance Fact Sheet Calendar Years 2020 & 2021

Educational Program: Bachelor of Science in Nursing Program Lengths: 36 months

This program is new, therefore the number of students who graduate, the number who gain employment, and the salaries earned after finishing the program are unknown at this time. Information regarding general salary and placement statistics may be available from government sources or from the institution but is not equivalent to actual performance data. Data for this program is expected to be available for reporting as of 12/1/2024.

On-Time Completion Rates (Graduation Rates)

Includes data for the two calendar years prior to reporting.

Calendar Year	Number of Students Who Began the Program	Students Available for Graduation	Number of On- Time Graduates	On-Time Completion Rate
2020	0	0	0	0
2021	0	0	0	0

2021	0		Ü	Ü	Ü
Student's Ir	nitials:	Date:			

Students Completing Within 150% of the Published Program Length

Calendar	Number of Students	Students Available	150% Graduates	150% Completion	
Year	Who Began the Program	for Graduation		Rate	
2020	0	0	0	0	
2021	0	0	0	0	

Student's Initials:	Date:	

Initial only after you have had sufficient time to read and understand the information.

Initial only after you have had sufficient time to read and understand the information.

Job Placement Rates (includes data for the two calendar years prior to reporting)

Calendar Year	Number of Students Who Began the Program	Number of Graduates	Graduates Available for Employment	Graduates Employed in the Field	Placement Rate % Employed in the Field
2020	0	0	0	0	0
2021	0	0	0	0	0

The following information is available upon request from the Career Services Department or Campus Director: a list of the employment positions determined to be within this program's field of study, and used to calculate job placement rates.



Gainfully Employed Categories (includes data for the two calendar years prior to reporting)

Part-Time vs. Full-Time Employment

Calendar Year	Graduate Employed in the Field 20-29 Hours Per Week	Graduates Employed in the Field at Least 30 Hours Per Week	Total Graduates Employed in the Field
2020	0	0	0
2021	0	0	0

Single Position vs. Concurrent Aggregated Position

Calendar Year	Graduates Employed in the Field in a Single Position	Graduates Employed in the Field in Concurrent Aggregated Positions	Total Graduates Employed in the Field
2020	0	0	0
2021	0	0	0

Self-Employed / Freelance Position

Calendar	Graduates Employed who are Self Employed	Total Graduates Employed in the
Year	or Working Freelance	Field
2020	0	0
2021	0	0

Institution Employment

Calendar	Graduates Employed in the Field who are Employed by the	Total Graduates
Year	Institution, an Employer Owned by the Institution, or an Employer who Shares Ownership with the Institution	Employed in the Field
2020	0	0
2021	0	0

Student's Initials	: Date:			
Initial only after	you have had sufficient t	ime to read and	understand th	e information



License Examination Pass Rates (includes data for the two calendar year prior to reporting)

Calendar Year	Number of Graduates in Calendar Year	Number of Graduates Taking Exam	Number Who Passed First Available Exam	Number Who Failed First Available Exam	Pass Rate
2020	0	0	0	0	0
2021	0	0	0	0	0

Licensure examination passage data is not available from the state agency administering the examination. We

are unable to	o collect data fro	m 0 graduates.			,		
Student's In	itials:	Date:					
Initial only a	fter you have ha	d sufficient tim	e to read a	and unders	tand the ir	nformation	ı .
Salary and V	Nage Informat	tion (includes	data for	the two	<u>calendar</u>	years pric	or to reporting)
Calendar	Graduates	Graduates	\$20,001	\$35,001	\$40,001	\$45,001	No Salary
Year	Available for Employment	Employed in Field	- \$25,000	- \$40,000	- \$45,000	- \$50,000	Information Reported
2020	0	0	0	0	0	0	0
2021	0	0	0	0	0	0	0
	itials: fter you have ha	d sufficient tim	e to read a	and unders		nformation	
		<u>Cost o</u>	of Educati	ion Progr	<u>am</u>		
_	s for the progran ne program is not		-	on-time in	2020: \$0.0	0. Addition	al charges may be
_	s for the progran ne program is not			on-time in	2021: \$0.0	00. Additio	nal charges may be
Student's In	itials:	Date:					

Initial only after you have had sufficient time to read and understand the information.



Federal Student Loan Debt

Calendar Years	Most recent three year cohort default rate, as reported by the United State Department of Education ¹	The average amount of federal student loan debt of 2020/2021 graduates who took out federal student loans at this institution	The percentage of graduates in 2020/2021 who took out federal student loans to pay for this program	The percentage of enrolled students in 2020/2021 receiving federal student loans to pay for this program
2020	6.7%	\$0	0%	0%
2021	1.1%	\$0	0%	0%

¹The percentage of students who defaulted on their federal student loans is called the Cohort Default Rate (CDR). It shows the percentage of this school's students who were more than 270 days (9 months) behind on their federal student loans within three years of when the first payment was due. This is the most recent CDR reported by the U.S. Department of Education for the OPEID of this institution.

This fact sheet is filed with the Bureau for Private Postsecondary Education. Regardless of any information you may have relating to completion rates, placement rates, starting salaries, or license exam passage rates, this fact sheet contains the information as calculated pursuant to state law.

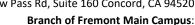
Any questions a student may have regarding this fact sheet that have not been satisfactorily answered by the institution may be directed to the Bureau for Private Postsecondary Education at 1747 N. Market Blvd. Ste 225 Sacramento, CA 95834 or P.O. Box 980818, West Sacramento, CA 95798-0818, www.bppe.ca.gov, toll-free phone number (888) 370-7589 or fax (916) 263-1897.

Student Name – Print		
Student Signature	Date	
School Official	 Date	



Definitions:

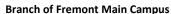
- "Number of Students Who Began the Program" means the number of students who began a program who were scheduled to complete the program within 100% of the published program length within the reporting calendar year and excludes all students who cancelled during the cancellation period.
- "Students Available for Graduation" is the number of students who began the program minus the number of students who have died, been incarcerated, or been called to active military duty.
- "Number of On-time Graduates" is the number of students who completed the program within 100% of the published program length within the reporting calendar year.
- "On-time Completion Rate" is the number of on-time graduates divided by the number of students available for graduation.
- "150% Graduates" is the number of students who completed the program within 150% of the program length (includes on-time graduates).
- "150% Completion Rate" is the number of students who completed the program in the reported calendar
 year within 150% of the published program length, including on-time graduates, divided by the number of
 students available for graduation.
- "Graduates Available for Employment" means the number of graduates minus the number of graduates unavailable for employment.
- "Graduates Unavailable for Employment" means the graduates who, after graduation, die, become
 incarcerated, are called to active military duty, are international students that leave the United States or
 do not have a visa allowing employment in the United States, or are continuing their education in an
 accredited or bureau-approved postsecondary institution.
- "Graduates Employed in the Field" means graduates who beginning within six months after a student
 completes the applicable educational program are gainfully employed, whose employment has been
 reported, and for whom the institution has documented verification of employment. For occupations for
 which the state requires passing an examination, the six months period begins after the announcement of
 the examination results for the first examination available after a student completes an applicable
 educational program.
- "Placement Rate Employed in the Field" is calculated by dividing the number of graduates gainfully employed in the field by the number of graduates available for employment.
- "Number of Graduates Taking Exam" is the number of graduates who took the first available exam in the reported calendar year.
- "First Available Exam Date" is the date for the first available exam after a student completed a program.
- "Passage Rate" is calculated by dividing the number of graduates who passed the exam by the number of graduates who took the reported licensing exam.
- "Number Who Passed First Available Exam" is the number of graduates who took and passed the first available licensing exam after completing the program.
- "Salary" is as reported by graduate or graduate's employer.
- "No Salary Information Reported" is the number of graduates for whom, after making reasonable attempts, the school was not able to obtain salary information.





STUDENT'S RIGHT TO CANCEL

- 1. The student has the right to cancel and obtain a refund of charges paid through attendance at the first class session, or the seventh (7th) day after enrollment, whichever is later.
- 2. "Enrollment" as stated in No. 1 above is defined as the execution of an enrollment agreement signed by all required parties.
- 3. To provide all students in the same class with equal time to cancel after beginning the educational program and to comply with the California Bureau for Private Postsecondary Education (BPPE) requirement in No. 1 above, the College extends the cancellation period and requires that students exercise the right to cancel by the seventh (7th) calendar day after their scheduled program start date.
- 4. Students may withdraw from the School at any time after the cancellation period & receive a pro rata refund if they have completed 60 percent or less of the scheduled days in their program's current payment period through the last day of attendance. The refund will be less a registration or administration fee not to exceed \$150.00. If a Student has completed more than 60 percent of the period of attendance for which the Student was charged, the tuition is considered earned & the Student will not receive a refund.
- 5. Cancellation shall occur when the student provides notice of cancellation at the address of their respective campus. This can be communicated by mail, email or hand delivery.
- 6. A cancellation notice, if sent by mail, is effective when deposited in the mail properly addressed with proper postage.
- 7. A cancellation notice need not take any particular form and, however expressed, it is effective if it shows that the student no longer wishes to be bound by the Enrollment Agreement.
- 8. If an enrollment is cancelled, the school will refund any money paid by the student, less a registration/administration fee not to exceed \$150.00, & less deductions for equipment not returned in good condition, within 45 days after the notice of cancellation is received. Textbooks and Chromebooks which have been opened (e.g. shrink wrap removed, or removed from their original packaging) are not returnable and cannot be refunded, regardless of condition.
- 9. Any registration fee is non-refundable if the cancellation request is received more than 3 days after signing the enrollment agreement.
- 10. Upon cancellation, if the student has received Federal Student Financial Aid funds, the student is entitled to a refund of monies not paid from Federal Student Financial Aid program funds.





School Performance Fact Sheet Calendar Years 2020 & 2021

Educational Program: Dental Assisting Program Length: 10 months

On-Time Completion Rates (Graduation Rates)

Includes data for the two calendar years prior to reporting.

Calendar	Number of Students	Students Available	Number of On-	On-Time
Year	Who Began the Program	for Graduation	Time Graduates	Completion Rate
2020	33	33	11	33%
2021	27	27	16	59%

Year	Who Began the Program	for Graduation	Time Graduates	Completion Rate
2020	33	33	11	33%
2021	27	27	16	59%

Student's Initials: _____ Date: _____

Initial only after you have had sufficient time to read and understand the information.

Students Completing Within 150% of the Published Program Length

Calendar	Number of Students	Students Available	150% Graduates	150% Completion
Year	Who Began the Program	for Graduation		Rate
2020	33	33	25	76%
2021	27	27	20	74%

Student's Initials:	Date:
---------------------	-------

Initial only after you have had sufficient time to read and understand the information.

Job Placement Rates (includes data for the two calendar years prior to reporting)

Calendar Year	Number of Students Who Began the Program	Number of Graduates	Graduates Available for Employment	Graduates Employed in the Field	Placement Rate % Employed in the Field
2020	33	27	27	18	67%
2021	27	21	21	16	76%

The following information is available upon request from the Career Services Department or Campus Director: a list of the employment positions determined to be within this program's field of study, and used to calculate job placement rates.



Gainfully Employed Categories (includes data for the two calendar years prior to reporting)

Part-Time vs. Full-Time Employment

Calendar Year	Graduates Employed in the Field 20-29 Hours Per Week	Graduates Employed in the Field at Least 30 Hours Per Week	Total Graduates Employed in the Field
2020	2	16	18
2021	2	14	16

Single Position vs. Concurrent Aggregated Position

Calendar Year	Graduates Employed in the Field in a Single Position	Graduates Employed in the Field in Concurrent Aggregated Positions	Total Graduates Employed in the Field
2020	18	0	18
2021	16	0	16

Self-Employed / Freelance Position

Calendar Year	Graduates Employed who are Self Employed or Working Freelance	Total Graduates Employed in the Field
2020	0	18
2021	0	16

Institution Employment

Calendar	Graduates Employed in the Field who are Employed by the	Total Graduates
Year	Institution, an Employer Owned by the Institution, or an Employer who Shares Ownership with the Institution	Employed in the Field
2020	0	18
2021	0	16

Student's Initials:	Date:	
Juuciii 3 iiiiliais.	Date	

Initial only after you have had sufficient time to read and understand the information



License Examination Pass Rates (includes data for the two calendar year prior to reporting)

Calendar Year	Number of Graduates in Calendar Year	Number of Graduates Taking Exam	Number Who Passed First Available Exam	Number Who Failed First Available Exam	Pass Rate
2020	**	**	**	**	**
2021	**	**	**	**	**

^{**}This program does not lead to employment requiring licensure.

Student's Initials: Date: _____

Initial only after you have had sufficient time to read and understand the information.

Salary and Wage Information (includes data for the two calendar years prior to reporting)

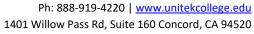
Calendar Year	Graduates Available for Employment	Graduates Employed in Field	\$20,001 - \$25,000	\$25,001 - \$30,000	\$30,001 - \$35,000	\$35,001 - \$40,000
2020	27	18	0	1	2	11
2021	21	16	0	0	4	6

Calendar Year	Graduates Available for Employment	Graduates Employed in Field	\$40,001 - \$45,000	\$45,001 - \$50,000	\$50,001 - \$55,000	No Salary Information Reported
2020	27	18	3	0	1	0
2021	21	16	5	1	0	0

A list of sources used to substantiate salary disclosures is available from the school. This information can be obtained upon request from the Career Services Department or Campus Director.

Student's Initials: D	ate:
-----------------------	------

Initial only after you have had sufficient time to read and understand the information.







Cost of Education Program

Total charges for the program for students completing on-time in 2020: \$15,980.00. Additional charges may be incurred if the program is not completed on-time.

Total charges for the program for students completing on-time in 2021:	\$15,988.00.	Additional charges may
be incurred if the program is not completed on-time.		

Student's Initials:	Date:	
Initial only after you have	had sufficient time to read	and understand the information.



Federal Student Loan Debt

Calendar	Most recent three	The average amount	The percentage of	The percentage of
Year	year cohort default	of federal student loan	graduates in	enrolled students in
	rate, as reported by	debt of 2020/2021	2020/2021 who took	2020/2021 receiving
	the United State	graduates who took	out federal student	federal student
	Department of	out federal student	loans to pay for this	loans to pay for this
	Education ¹	loans at this institution	program	program
2020	6.7%	\$8,343	85%	82%
2021	1.1%	\$10,311	91%	85%

¹The percentage of students who defaulted on their federal student loans is called the Cohort Default Rate (CDR). It shows the percentage of this school's students who were more than 270 days (9 months) behind on their federal student loans within three years of when the first payment was due. This is the most recent CDR reported by the U.S. Department of Education for the OPEID of this institution.

This fact sheet is filed with the Bureau for Private Postsecondary Education. Regardless of any information you may have relating to completion rates, placement rates, starting salaries, or license exam passage rates, this fact sheet contains the information as calculated pursuant to state law.

Any questions a student may have regarding this fact sheet that have not been satisfactorily answered by the institution may be directed to the Bureau for Private Postsecondary Education at 1747 N. Market Blvd. Ste 225 Sacramento, CA 95834 or P.O. Box 980818, West Sacramento, CA 95798-0818, www.bppe.ca.gov, toll-free phone number (888) 370-7589 or fax (916) 263-1897.

Student Name – Print		
Student Signature	Date	
School Official	Date	





Definitions:

- "Number of Students Who Began the Program" means the number of students who began a program who were scheduled to complete the program within 100% of the published program length within the reporting calendar year and excludes all students who cancelled during the cancellation period.
- "Students Available for Graduation" is the number of students who began the program minus the number of students who have died, been incarcerated, or been called to active military duty.
- "Number of On-time Graduates" is the number of students who completed the program within 100% of the published program length within the reporting calendar year.
- "On-time Completion Rate" is the number of on-time graduates divided by the number of students available for graduation.
- "150% Graduates" is the number of students who completed the program within 150% of the program length (includes on-time graduates).
- "150% Completion Rate" is the number of students who completed the program in the reported calendar year within 150% of the published program length, including on-time graduates, divided by the number of students available for graduation.
- "Graduates Available for Employment" means the number of graduates minus the number of graduates unavailable for employment.
- "Graduates Unavailable for Employment" means the graduates who, after graduation, die, become
 incarcerated, are called to active military duty, are international students that leave the United States or
 do not have a visa allowing employment in the United States, or are continuing their education in an
 accredited or bureau-approved postsecondary institution.
- "Graduates Employed in the Field" means graduates who beginning within six months after a student
 completes the applicable educational program are gainfully employed, whose employment has been
 reported, and for whom the institution has documented verification of employment. For occupations for
 which the state requires passing an examination, the six months period begins after the announcement of
 the examination results for the first examination available after a student completes an applicable
 educational program.
- "Placement Rate Employed in the Field" is calculated by dividing the number of graduates gainfully employed in the field by the number of graduates available for employment.
- "Number of Graduates Taking Exam" is the number of graduates who took the first available exam in the reported calendar year.
- "First Available Exam Date" is the date for the first available exam after a student completed a program.
- "Passage Rate" is calculated by dividing the number of graduates who passed the exam by the number of graduates who took the reported licensing exam.
- "Number Who Passed First Available Exam" is the number of graduates who took and passed the first available licensing exam after completing the program.
- "Salary" is as reported by graduate or graduate's employer.
- "No Salary Information Reported" is the number of graduates for whom, after making reasonable attempts, the school was not able to obtain salary information.



STUDENT'S RIGHT TO CANCEL

- 1. The student has the right to cancel and obtain a refund of charges paid through attendance at the first class session, or the seventh (7th) day after enrollment, whichever is later.
- 2. "Enrollment" as stated in No. 1 above is defined as the execution of an enrollment agreement signed by all required parties.
- 3. To provide all students in the same class with equal time to cancel after beginning the educational program and to comply with the California Bureau for Private Postsecondary Education (BPPE) requirement in No. 1 above, the College extends the cancellation period and requires that students exercise the right to cancel by the seventh (7th) calendar day after their scheduled program start date.
- 4. Students may withdraw from the School at any time after the cancellation period & receive a pro rata refund if they have completed 60 percent or less of the scheduled days in their program's current payment period through the last day of attendance. The refund will be less a registration or administration fee not to exceed \$150.00. If a Student has completed more than 60 percent of the period of attendance for which the Student was charged, the tuition is considered earned & the Student will not receive a refund.
- 5. Cancellation shall occur when the student provides notice of cancellation at the address of their respective campus. This can be communicated by mail, email or hand delivery.
- 6. A cancellation notice, if sent by mail, is effective when deposited in the mail properly addressed with proper postage.
- 7. A cancellation notice need not take any particular form and, however expressed, it is effective if it shows that the student no longer wishes to be bound by the Enrollment Agreement.
- 8. If an enrollment is cancelled, the school will refund any money paid by the student, less a registration/administration fee not to exceed \$150.00, & less deductions for equipment not returned in good condition, within 45 days after the notice of cancellation is received. Textbooks and Chromebooks which have been opened (e.g. shrink wrap removed, or removed from their original packaging) are not returnable and cannot be refunded, regardless of condition.
- Any registration fee is non-refundable if the cancellation request is received more than 3 days after signing the enrollment agreement.
- 10. Upon cancellation, if the student has received Federal Student Financial Aid funds, the student is entitled to a refund of monies not paid from Federal Student Financial Aid program funds.



School Performance Fact Sheet Calendar Years 2020 & 2021

Educational Program: Information Technology **Program Length:** 9 months

On-Time Completion Rates (Graduation Rates)

Includes data for the two calendar years prior to reporting.

Calendar Year	Number of Students Who Began the Program	Students Available for Graduation	Number of On- Time Graduates	On-Time Completion Rate
2020	31	31	18	58%
2021	17	17	12	71%

Student's Initials:	Date:	
Initial only after you have	e had sufficient time to read and u	understand the information.

Students Completing Within 150% of the Published Program Length

Calendar	Number of Students	Students Available	150% Graduates	150% Completion
Year	Who Began the Program	for Graduation		Rate
2020	31	31	23	74%
2021	17	17	14	82%

Student's Initials:	Date:	
Initial only after you	have had sufficient time to read a	nd understand the information.

Job Placement Rates (includes data for the two calendar years prior to reporting)

Calendar Year	Number of Students Who Began the Program	Number of Graduates	Graduates Available for Employment	Graduates Employed in the Field	Placement Rate % Employed in the Field
2020	31	23	19	9	47%
2021	17	15	15	8	53%

The following information is available upon request from the Career Services Department or Campus Director: a list of the employment positions determined to be within this program's field of study, and used to calculate job placement rates.



Gainfully Employed Categories (includes data for the two calendar years prior to reporting)

Part-Time vs. Full-Time Employment

Calendar Year	Graduate Employed in the Field 20-29 Hours Per Week	Graduates Employed in the Field at Least 30 Hours Per Week	Total Graduates Employed in the Field
2020	1	8	9
2021	0	8	8

Single Position vs. Concurrent Aggregated Position

Calendar Year	Graduates Employed in the Field in a Single Position	Graduates Employed in the Field in Concurrent Aggregated Positions	Total Graduates Employed in the Field
2020	9	0	9
2021	8	0	8

Self-Employed / Freelance Position

Calendar Year	Graduates Employed who are Self Employed or Working Freelance	Total Graduates Employed in the Field
2020	0	9
2021	0	8

Institution Employment

Calendar Year	Graduates Employed in the Field who are Employed by the Institution, an Employer Owned by the Institution, or an Employer who Shares Ownership with the Institution	Total Graduates Employed in the Field
2020	0	9
2021	0	8

Student's initials:	Date:	
Initial only after you have	had sufficient time to re	ead and understand the information



License Examination Pass Rates (includes data for the two calendar year prior to reporting)

Calendar Year	Number of Graduates in Calendar Year	Number of Graduates Taking Exam	Number Who Passed First Available Exam	Number Who Failed First Available Exam	Pass Rate
2020	**	**	**	**	**
2021	**	**	**	**	**

^{**}This program does not lead to employment requiring licensure.

Student's Initials: _____ Date: _____

Initial only after you have had sufficient time to read and understand the information.

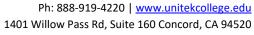
Salary and Wage Information (includes data for the two calendar years prior to reporting)

Calendar Year	Graduates Available for Employment	Graduates Employed in Field	\$25,001 - \$30,000	\$30,001 - \$35,000	\$35,001 - \$40,000	\$40,001 - \$45,000	\$45,001 - \$50,000
2020	19	9	0	2	2	3	0
2021	15	8	0	0	1	2	1

Calendar Year	Graduates Available for Employment	Graduates Employed in Field	\$50,001 - \$55,000	\$55,001 - \$60,000	\$60,001 - \$65,000	\$65,001 - \$70,000	No Salary Information Reported
2020	19	9	1	1	0	0	0
2021	15	8	3	0	1	0	0

A list of sources used to substantiate salary disclosures is available from the school. This information can be obtained upon request from the Career Services Department or Campus Director.

Student's Initials:	Date:	
Initial only after yo	ou have had sufficient time	e to read and understand the information.







Cost of Education Program

Total charges for the program for students completing on-time in 2020: \$16,560.00. Additional charges may be incurred if the program is not completed on-time.

be mearred if the program	is not completed on the	····c·		
Total charges for the progr be incurred if the program	•	<u> </u>	\$16,560.00. Add	tional charges may
Student's Initials:	Date:			
Initial only after you have	had sufficient time to	read and understand th	ne information.	



Federal Student Loan Debt

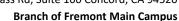
Calendar	Most recent three	The average amount	The percentage of	The percentage of
Year	year cohort default	of federal student	graduates in	enrolled students
	rate, as reported by	loan debt of	2020/2021 who took	in 2020/2021
	the United State	2020/2021	out federal student	receiving federal
	Department of	graduates who took	loans to pay for this	student loans to
	Education ¹	out federal student	program	pay for this
		loans at this		program
		institution		
2020	6.7%	\$6,202	74%	56%
2021	1.1%	\$9,642	87%	82%

¹The percentage of students who defaulted on their federal student loans is called the Cohort Default Rate (CDR). It shows the percentage of this school's students who were more than 270 days (9 months) behind on their federal student loans within three years of when the first payment was due. This is the most recent CDR reported by the U.S. Department of Education for the OPEID of this institution.

This fact sheet is filed with the Bureau for Private Postsecondary Education. Regardless of any information you may have relating to completion rates, placement rates, starting salaries, or license exam passage rates, this fact sheet contains the information as calculated pursuant to state law.

Any questions a student may have regarding this fact sheet that have not been satisfactorily answered by the institution may be directed to the Bureau for Private Postsecondary Education at 1747 N. Market Blvd. Ste 225 Sacramento, CA 95834 or P.O. Box 980818, West Sacramento, CA 95798-0818, www.bppe.ca.gov, toll-free phone number (888) 370-7589 or fax (916) 263-1897.

Student Name – Print	_	
Student Signature	Date	
School Official		





Definitions:

- "Number of Students Who Began the Program" means the number of students who began a program who were scheduled to complete the program within 100% of the published program length within the reporting calendar year and excludes all students who cancelled during the cancellation period.
- "Students Available for Graduation" is the number of students who began the program minus the number of students who have died, been incarcerated, or been called to active military duty.
- "Number of On-time Graduates" is the number of students who completed the program within 100% of the published program length within the reporting calendar year.
- "On-time Completion Rate" is the number of on-time graduates divided by the number of students available for graduation.
- "150% Graduates" is the number of students who completed the program within 150% of the program length (includes on-time graduates).
- "150% Completion Rate" is the number of students who completed the program in the reported calendar year within 150% of the published program length, including on-time graduates, divided by the number of students available for graduation.
- "Graduates Available for Employment" means the number of graduates minus the number of graduates unavailable for employment.
- "Graduates Unavailable for Employment" means the graduates who, after graduation, die, become
 incarcerated, are called to active military duty, are international students that leave the United States or
 do not have a visa allowing employment in the United States, or are continuing their education in an
 accredited or bureau-approved postsecondary institution.
- "Graduates Employed in the Field" means graduates who beginning within six months after a student
 completes the applicable educational program are gainfully employed, whose employment has been
 reported, and for whom the institution has documented verification of employment. For occupations for
 which the state requires passing an examination, the six months period begins after the announcement of
 the examination results for the first examination available after a student completes an applicable
 educational program.
- "Placement Rate Employed in the Field" is calculated by dividing the number of graduates gainfully employed in the field by the number of graduates available for employment.
- "Number of Graduates Taking Exam" is the number of graduates who took the first available exam in the reported calendar year.
- "First Available Exam Date" is the date for the first available exam after a student completed a program.
- "Passage Rate" is calculated by dividing the number of graduates who passed the exam by the number of graduates who took the reported licensing exam.
- "Number Who Passed First Available Exam" is the number of graduates who took and passed the first available licensing exam after completing the program.
- "Salary" is as reported by graduate or graduate's employer.
- "No Salary Information Reported" is the number of graduates for whom, after making reasonable attempts, the school was not able to obtain salary information.





STUDENT'S RIGHT TO CANCEL

- 1. The student has the right to cancel and obtain a refund of charges paid through attendance at the first class session, or the seventh (7th) day after enrollment, whichever is later.
- 2. "Enrollment" as stated in No. 1 above is defined as the execution of an enrollment agreement signed by all required parties.
- 3. To provide all students in the same class with equal time to cancel after beginning the educational program and to comply with the California Bureau for Private Postsecondary Education (BPPE) requirement in No. 1 above, the College extends the cancellation period and requires that students exercise the right to cancel by the seventh (7th) calendar day after their scheduled program start date.
- 4. Students may withdraw from the School at any time after the cancellation period & receive a pro rata refund if they have completed 60 percent or less of the scheduled days in their program's current payment period through the last day of attendance. The refund will be less a registration or administration fee not to exceed \$150.00. If a Student has completed more than 60 percent of the period of attendance for which the Student was charged, the tuition is considered earned & the Student will not receive a refund.
- 5. Cancellation shall occur when the student provides notice of cancellation at the address of their respective campus. This can be communicated by mail, email or hand delivery.
- 6. A cancellation notice, if sent by mail, is effective when deposited in the mail properly addressed with proper postage.
- 7. A cancellation notice need not take any particular form and, however expressed, it is effective if it shows that the student no longer wishes to be bound by the Enrollment Agreement.
- 8. If an enrollment is cancelled, the school will refund any money paid by the student, less a registration/administration fee not to exceed \$150.00, & less deductions for equipment not returned in good condition, within 45 days after the notice of cancellation is received. Textbooks and Chromebooks which have been opened (e.g. shrink wrap removed, or removed from their original packaging) are not returnable and cannot be refunded, regardless of condition.
- 9. Any registration fee is non-refundable if the cancellation request is received more than 3 days after signing the enrollment agreement.
- 10. Upon cancellation, if the student has received Federal Student Financial Aid funds, the student is entitled to a refund of monies not paid from Federal Student Financial Aid program funds.



School Performance Fact Sheet Calendar Years 2020 & 2021

Educational Program: Associate of Science in Nursing Program Length: 9 months

On-Time Completion Rates (Graduation Rates)

Includes data for the two calendar years prior to reporting.

Calendar	Number of Students	Students Available	Number of On-	On-Time
Year	Who Began the Program	for Graduation	Time Graduates	Completion Rate
2020	11	11	8	73%
2021	2	2	2	100%

Student's Initials:	_ Date:		
Initial only after you have had	sufficient time to	read and understand the information.	

Students Completing Within 150% of the Published Program Length

Calendar	Number of Students Students Available		150% Graduates	150% Completion
Year	Who Began the Program	for Graduation		Rate
2020	11	11	8	73%
2021	2	2	2	100%

Student	s illitiais: _			Jate:			_		
Initial only	after you	have had	sufficient	t time to	read an	d unders	tand th	he inform	nation.

Job Placement Rates (includes data for the two calendar years prior to reporting)

Calendar Year	Number of Students Who Began the Program	Number of Graduates	Graduates Available for Employment	Graduates Employed in the Field	Placement Rate % Employed in the Field
2020	11	8	8	5	63%
2021	2	2	2	1	50%

The following information is available upon request from the Career Services Department or Campus Director: a list of the employment positions determined to be within this program's field of study, and used to calculate job placement rates.



Gainfully Employed Categories (includes data for the two calendar years prior to reporting)

Part-Time vs. Full-Time Employment

Calendar Year	Graduate Employed in the Field 20-29 Hours Per Week	Graduates Employed in the Field at Least 30 Hours Per Week	Total Graduates Employed in the Field
2020	0	5	5
2021	0	1	1

Single Position vs. Concurrent Aggregated Position

Calendar Year	Graduates Employed in the Field in a Single Position	Graduates Employed in the Field in Concurrent Aggregated Positions	Total Graduates Employed in the Field
2020	5	0	5
2021	1	0	1

Self-Employed / Freelance Position

Calendar	Graduates Employed who are Self Employed	Total Graduates Employed in the
Year	or Working Freelance	Field
2020	0	5
2021	0	1

Institution Employment

Calendar Year	Graduates Employed in the Field who are Employed by the Institution, an Employer Owned by the Institution, or an Employer who Shares Ownership with the Institution	Total Graduates Employed in the Field
2020	0	5
2020	0	1

Student's Initials:	Date:
---------------------	-------

Initial only after you have had sufficient time to read and understand the information



License Examination Pass Rates (includes data for the two calendar year prior to reporting)

Calendar Year	Number of Graduates in Calendar Year	Number of Graduates Taking Exam	Number Who Passed First Available Exam	Number Who Failed First Available Exam	Pass Rate
2020	8	7	7	0	100%
2021	2	2	2	0	100%

Licensure examination passage data is not available from the state agency administering the examination. We are unable to collect data from 0 graduates.

Student's Initials:	Date:

Initial only after you have had sufficient time to read and understand the information.

Salary and Wage Information (includes data for the two calendar years prior to reporting)

Calendar Year	Graduates Available for Employment	Graduates Employed in Field	\$55,001 - \$60,000	\$60,001 - \$65,000	\$65,001 - \$70,000	\$70,001 - \$75,000	\$75,001 - \$80,000	\$80,001 - \$85,000
2020	8	5	0	1	1	0	0	1
2021	2	1	0	00	0	0	0	0

Calendar Year	Graduates Available for Employment	Graduates Employed in Field	\$85,001	\$90,001 - \$95,000	\$95,001 - \$100,000	\$100,001 - +	No Salary Information Reported
2020	8	5	1	0	0	0	1
2021	2	1	0	1	0	0	0

A list of sources used to substantiate salary disclosures is available from the school. This information can be obtained upon request from the Career Services Department or Campus Director.

Student's Initials:	Date:	

Initial only after you have had sufficient time to read and understand the information.

Cost of Education Program

Total charges for the program for students completing on-time in 2020: \$92,855.00. Additional charges may be incurred if the program is not completed on-time.

Total charges for the program for students completing on-time in 2021: \$92,855.00. Additional charges may be incurred if the program is not completed on-time.

Student's Initials:	Date:
---------------------	-------

Initial only after you have had sufficient time to read and understand the information.



Federal Student Loan Debt

Calendar	Most recent three	The average amount	The percentage of	The percentage
Year	year cohort default	of federal student	graduates in	of enrolled
	rate, as reported by	loan debt of	2020/2021	students in
	the United State	2020/2021	who took out	2020/2021
	Department of	graduates who took	federal student	receiving
	Education ¹	out federal student	loans to pay for	federal student
		loans at this	this program	loans to pay for
		institution		this program
2020	6.7%	\$29,166	75%	73%
2021	1.1%	\$6,650	100%	100%

¹The percentage of students who defaulted on their federal student loans is called the Cohort Default Rate (CDR). It shows the percentage of this school's students who were more than 270 days (9 months) behind on their federal student loans within three years of when the first payment was due. This is the most recent CDR reported by the U.S. Department of Education for the OPEID of this institution.

This fact sheet is filed with the Bureau for Private Postsecondary Education. Regardless of any information you may have relating to completion rates, placement rates, starting salaries, or license exam passage rates, this fact sheet contains the information as calculated pursuant to state law.

Any questions a student may have regarding this fact sheet that have not been satisfactorily answered by the institution may be directed to the Bureau for Private Postsecondary Education at 1747 N. Market Blvd. Ste 225 Sacramento, CA 95834 or P.O. Box 980818, West Sacramento, CA 95798-0818, www.bppe.ca.gov, toll-free phone number (888) 370-7589 or fax (916) 263-1897.

Student Name – Print		
Student Signature	Date	
School Official	 Date	



Definitions:

- "Number of Students Who Began the Program" means the number of students who began a program
 who were scheduled to complete the program within 100% of the published program length within the
 reporting calendar year and excludes all students who cancelled during the cancellation period.
- "Students Available for Graduation" is the number of students who began the program minus the number of students who have died, been incarcerated, or been called to active military duty.
- "Number of On-time Graduates" is the number of students who completed the program within 100% of the published program length within the reporting calendar year.
- "On-time Completion Rate" is the number of on-time graduates divided by the number of students available for graduation.
- "150% Graduates" is the number of students who completed the program within 150% of the program length (includes on-time graduates).
- "150% Completion Rate" is the number of students who completed the program in the reported calendar year within 150% of the published program length, including on-time graduates, divided by the number of students available for graduation.
- "Graduates Available for Employment" means the number of graduates minus the number of graduates unavailable for employment.
- "Graduates Unavailable for Employment" means the graduates who, after graduation, die, become
 incarcerated, are called to active military duty, are international students that leave the United States or
 do not have a visa allowing employment in the United States, or are continuing their education in an
 accredited or bureau-approved postsecondary institution.
- "Graduates Employed in the Field" means graduates who beginning within six months after a student
 completes the applicable educational program are gainfully employed, whose employment has been
 reported, and for whom the institution has documented verification of employment. For occupations for
 which the state requires passing an examination, the six months period begins after the announcement of
 the examination results for the first examination available after a student completes an applicable
 educational program.
- "Placement Rate Employed in the Field" is calculated by dividing the number of graduates gainfully employed in the field by the number of graduates available for employment.
- "Number of Graduates Taking Exam" is the number of graduates who took the first available exam in the reported calendar year.
- "First Available Exam Date" is the date for the first available exam after a student completed a program.
- "Passage Rate" is calculated by dividing the number of graduates who passed the exam by the number of graduates who took the reported licensing exam.
- "Number Who Passed First Available Exam" is the number of graduates who took and passed the first available licensing exam after completing the program.
- "Salary" is as reported by graduate or graduate's employer.
- "No Salary Information Reported" is the number of graduates for whom, after making reasonable attempts, the school was not able to obtain salary information.



STUDENT'S RIGHT TO CANCEL

- 1. The student has the right to cancel and obtain a refund of charges paid through attendance at the first class session, or the seventh (7th) day after enrollment, whichever is later.
- 2. "Enrollment" as stated in No. 1 above is defined as the execution of an enrollment agreement signed by all required parties.
- 3. To provide all students in the same class with equal time to cancel after beginning the educational program and to comply with the California Bureau for Private Postsecondary Education (BPPE) requirement in No. 1 above, the College extends the cancellation period and requires that students exercise the right to cancel by the seventh (7th) calendar day after their scheduled program start date.
- 4. Students may withdraw from the School at any time after the cancellation period & receive a pro rata refund if they have completed 60 percent or less of the scheduled days in their program's current payment period through the last day of attendance. The refund will be less a registration or administration fee not to exceed \$150.00. If a Student has completed more than 60 percent of the period of attendance for which the Student was charged, the tuition is considered earned & the Student will not receive a refund.
- 5. Cancellation shall occur when the student provides notice of cancellation at the address of their respective campus. This can be communicated by mail, email or hand delivery.
- 6. A cancellation notice, if sent by mail, is effective when deposited in the mail properly addressed with proper postage.
- 7. A cancellation notice need not take any particular form and, however expressed, it is effective if it shows that the student no longer wishes to be bound by the Enrollment Agreement.
- 8. If an enrollment is cancelled, the school will refund any money paid by the student, less a registration/administration fee not to exceed \$150.00, & less deductions for equipment not returned in good condition, within 45 days after the notice of cancellation is received. Textbooks and Chromebooks which have been opened (e.g. shrink wrap removed, or removed from their original packaging) are not returnable and cannot be refunded, regardless of condition.
- 9. Any registration fee is non-refundable if the cancellation request is received more than 3 days after signing the enrollment agreement.
- 10. Upon cancellation, if the student has received Federal Student Financial Aid funds, the student is entitled to a refund of monies not paid from Federal Student Financial Aid program funds.



School Performance Fact Sheet Calendar Years 2020 & 2021

Educational Program: Associate of Science, Vocational Nursing **Program Length:** 12 months

On-Time Completion Rates (Graduation Rates)

Includes data for the two calendar years prior to reporting.

Calendar Year	Number of Students Who Began the Program	Students Available for Graduation	Number of On- Time Graduates	On-Time Completion Rate
2020	271	271	176	65%
2021	364	364	246	68%

Student's Initials:	Date:	
Initial only after you have h	ad sufficient time to read and under	stand the information.

Students Completing Within 150% of the Published Program Length

Calendar Year	Number of Students Who Began the Program	Students Available for Graduation	150% Graduates	150% Completion Rate
2020	271	271	189	70%
2021	364	364	263	72%

Student's Initials:	Date:
Initial only after you have had	sufficient time to read and understand the information.

Job Placement Rates (includes data for the two calendar years prior to reporting)

Calendar Year	Number of Students Who Began the Program	Number of Graduates	Graduates Available for Employment	Graduates Employed in the Field	Placement Rate % Employed in the Field
2020	271	192	156	104	67%
2021	364	264	219	137	63%

The following information is available upon request from the Career Services Department or Campus Director: a list of the employment positions determined to be within this program's field of study, and used to calculate job placement rates.



Gainfully Employed Categories (includes data for the two calendar years prior to reporting)

Part-Time vs. Full-Time Employment

Calendar Year	Graduates Employed in the Field 20-29 Hours Per Week	Graduates Employed in the Field at Least 30 Hours Per Week	Total Graduates Employed in the Field
2020	2	102	104
2021	4	133	137

Single Position vs. Concurrent Aggregated Position

Calendar Year	Graduates Employed in the Field in a Single Position	Graduates Employed in the Field in Concurrent Aggregated Positions	Total Graduates Employed in the Field
2020	104	0	104
2021	137	0	137

Self-Employed / Freelance Position

Calendar	Graduates Employed who are Self Employed	Total Graduates Employed in the
Year	or Working Freelance	Field
2020	0	104
2021	0	137

Institution Employment

Calendar Year	Graduates Employed in the Field who are Employed by the Institution, an Employer Owned by the Institution, or an Employer who Shares Ownership with the Institution	Total Graduates Employed in the Field
2020	0	104
2021	0	137

Student's Initials:	Date:	

Initial only after you have had sufficient time to read and understand the information



License Examination Pass Rates (includes data for the two calendar year prior to reporting)

Calendar Year	Number of Graduates in Calendar Year	Number of Graduates Taking Exam	Number Who Passed First Available Exam	Number Who Failed First Available Exam	Pass Rate
2020	**	**	**	**	**
2021	**	**	**	**	**

^{**}This is a post-licensure nursing program.

Student's Initials:	Date:
Initial only after you have had suffic	cient time to read and understand the information.

Salary and Wage Information (includes data for the two calendar years prior to reporting)

Calendar Year	Graduates Available for Employment	Graduates Employed in Field	\$35,001 - \$40,000	\$40,001 - \$45,000	\$45,001 - \$50,000	\$50,001 - \$55,000	\$55,001 - \$60,000
2020	156	104	1	2	4	10	15
2021	219	137	2	0	4	5	11

Calendar Year	Graduates Available for Employment	Graduates Employed in Field	\$60,001 - \$65,000	\$65,001 - \$70,000	\$70,001 - \$75,000	\$75,001 - \$80,000	\$80,001 - \$85,000
2020	156	104	16	14	14	8	4
2021	219	137	21	20	20	12	14

Calendar Year	Graduates Available for Employment	Graduates Employed in Field	\$85,001 - \$90,000	\$90,001 - \$95,000	\$95,001 - \$100,000	\$100,001 - +	No Salary Information Reported
2020	156	104	6	2	0	0	7
2021	219	137	9	6	0	6	7

A list of sources used to substantiate salary disclosures is available from the school. This information can be obtained upon request from the Career Services Department or Campus Director.

Student's Initials:	Date:
---------------------	-------

Initial only after you have had sufficient time to read and understand the information.



Cost of Education Program

Total charges for the program for students completing on-time in 2020: \$18,287.00. Additional charges may be incurred if the program is not completed on-time.

Total charges for the program for students completing	on-time in 2021:	\$18,296.00.	Additional	charges may
be incurred if the program is not completed on-time.				

Student's Initials:	Date:	
Initial only after you ha	ve had sufficient time to read a	and understand the information.



Federal Student Loan Debt

Calendar	Most recent	The average	The percentage	The percentage
Year	three year	amount of federal	of graduates in	of enrolled
	cohort default	student loan debt	2020/2021 who	students in
	rate, as	of 2020/2021	took out	2020/2021
	reported by the	graduates who took	federal student	receiving
	United State	out federal student	loans to pay for	federal student
	Department of	loans at this	this program	loans to pay for
	Education ¹	institution		this program
2020	6.7%	\$9,056	80%	78%
2021	1.1%	\$9,630	83%	77%

¹The percentage of students who defaulted on their federal student loans is called the Cohort Default Rate (CDR). It shows the percentage of this school's students who were more than 270 days (9 months) behind on their federal student loans within three years of when the first payment was due. This is the most recent CDR reported by the U.S. Department of Education for the OPEID of this institution.

This fact sheet is filed with the Bureau for Private Postsecondary Education. Regardless of any information you may have relating to completion rates, placement rates, starting salaries, or license exam passage rates, this fact sheet contains the information as calculated pursuant to state law.

Any questions a student may have regarding this fact sheet that have not been satisfactorily answered by the institution may be directed to the Bureau for Private Postsecondary Education at 1747 N. Market Blvd. Ste 225 Sacramento, CA 95834 or P.O. Box 980818, West Sacramento, CA 95798-0818, www.bppe.ca.gov, toll-free phone number (888) 370-7589 or fax (916) 263-1897.

Student Name – Print		
Student Signature	Date	
School Official	 Date	



Definitions:

- "Number of Students Who Began the Program" means the number of students who began a program
 who were scheduled to complete the program within 100% of the published program length within the
 reporting calendar year and excludes all students who cancelled during the cancellation period.
- "Students Available for Graduation" is the number of students who began the program minus the number of students who have died, been incarcerated, or been called to active military duty.
- "Number of On-time Graduates" is the number of students who completed the program within 100% of the published program length within the reporting calendar year.
- "On-time Completion Rate" is the number of on-time graduates divided by the number of students available for graduation.
- "150% Graduates" is the number of students who completed the program within 150% of the program length (includes on-time graduates).
- "150% Completion Rate" is the number of students who completed the program in the reported calendar
 year within 150% of the published program length, including on-time graduates, divided by the number of
 students available for graduation.
- "Graduates Available for Employment" means the number of graduates minus the number of graduates unavailable for employment.
- "Graduates Unavailable for Employment" means the graduates who, after graduation, die, become
 incarcerated, are called to active military duty, are international students that leave the United States or
 do not have a visa allowing employment in the United States, or are continuing their education in an
 accredited or bureau-approved postsecondary institution.
- "Graduates Employed in the Field" means graduates who beginning within six months after a student
 completes the applicable educational program are gainfully employed, whose employment has been
 reported, and for whom the institution has documented verification of employment. For occupations for
 which the state requires passing an examination, the six months period begins after the announcement of
 the examination results for the first examination available after a student completes an applicable
 educational program.
- "Placement Rate Employed in the Field" is calculated by dividing the number of graduates gainfully employed in the field by the number of graduates available for employment.
- "Number of Graduates Taking Exam" is the number of graduates who took the first available exam in the reported calendar year.
- "First Available Exam Date" is the date for the first available exam after a student completed a program.
- "Passage Rate" is calculated by dividing the number of graduates who passed the exam by the number of graduates who took the reported licensing exam.
- "Number Who Passed First Available Exam" is the number of graduates who took and passed the first available licensing exam after completing the program.
- "Salary" is as reported by graduate or graduate's employer.
- "No Salary Information Reported" is the number of graduates for whom, after making reasonable attempts, the school was not able to obtain salary information.

STUDENT'S RIGHT TO CANCEL

- 1. The student has the right to cancel and obtain a refund of charges paid through attendance at the first class session, or the seventh (7th) day after enrollment, whichever is later.
- 2. "Enrollment" as stated in No. 1 above is defined as the execution of an enrollment agreement signed by all required parties.
- 3. To provide all students in the same class with equal time to cancel after beginning the educational program and to comply with the California Bureau for Private Postsecondary Education (BPPE) requirement in No. 1 above, the College extends the cancellation period and requires that students exercise the right to cancel by the seventh (7th) calendar day after their scheduled program start date.
- 4. Students may withdraw from the School at any time after the cancellation period & receive a pro rata refund if they have completed 60 percent or less of the scheduled days in their program's current payment period through the last day of attendance. The refund will be less a registration or administration fee not to exceed \$150.00. If a Student has completed more than 60 percent of the period of attendance for which the Student was charged, the tuition is considered earned & the Student will not receive a refund.
- 5. Cancellation shall occur when the student provides notice of cancellation at the address of their respective campus. This can be communicated by mail, email or hand delivery.
- 6. A cancellation notice, if sent by mail, is effective when deposited in the mail properly addressed with proper postage.
- 7. A cancellation notice need not take any particular form and, however expressed, it is effective if it shows that the student no longer wishes to be bound by the Enrollment Agreement.
- 8. If an enrollment is cancelled, the school will refund any money paid by the student, less a registration/administration fee not to exceed \$150.00, & less deductions for equipment not returned in good condition, within 45 days after the notice of cancellation is received. Textbooks and Chromebooks which have been opened (e.g. shrink wrap removed, or removed from their original packaging) are not returnable and cannot be refunded, regardless of condition.
- 9. Any registration fee is non-refundable if the cancellation request is received more than 3 days after signing the enrollment agreement.
- 10. Upon cancellation, if the student has received Federal Student Financial Aid funds, the student is entitled to a refund of monies not paid from Federal Student Financial Aid program funds.

Student's Initials: _____

School Performance Fact Sheet Calendar Years 2020 & 2021

Educational Program: Bachelor of Science in Nursing **Program Lengths:** 36 months

On-Time Completion Rates (Graduation Rates)

Includes data for the two calendar years prior to reporting.

Calendar	Number of Students	Students Available	Number of On-	On-Time
Year	Who Began the Program	for Graduation	Time Graduates	Completion Rate
2020	0	0	0	0
2021	120	120	73	91%

Initial only after you have had sufficient time to read and understand the information. Students Completing Within 150% of the Published Program Length					
Calendar	Number of Students	Students Available	150% Graduates	150% Completion	
Year	Who Began the Program	for Graduation		Rate	
2020	0	0	0	0	
2020		ŭ	•		
2021	120	120	116	97%	
		-	116	-	

Job Placement Rates (includes data for the two calendar years prior to reporting)

Initial only after you have had sufficient time to read and understand the information.

Calendar Year	Number of Students Who Began the Program	Number of Graduates	Graduates Available for Employment	Graduates Employed in the Field	Placement Rate % Employed in the Field
2020	0	0	0	0	0
202	120	116	116	28	24%

The following information is available upon request from the Career Services Department or Campus Director: a list of the employment positions determined to be within this program's field of study, and used to calculate job placement rates.



Gainfully Employed Categories (includes data for the two calendar years prior to reporting)

Part-Time vs. Full-Time Employment

Calendar Year	Graduate Employed in the Field 20-29 Hours Per Week	Graduates Employed in the Field at Least 30 Hours Per Week	Total Graduates Employed in the Field
2020	0	0	0
2021	0	28	28

Single Position vs. Concurrent Aggregated Position

Calendar Year	Graduates Employed in the Field in a Single Position	Graduates Employed in the Field in Concurrent Aggregated Positions	Total Graduates Employed in the Field
2020	0	0	0
2020	28	0	28

Self-Employed / Freelance Position

Calendar Year	Graduates Employed who are Self Employed or Working Freelance	Total Graduates Employed in the Field	
2020	0	0	
2021	0	28	

Institution Employment

Calendar Year	Graduates Employed in the Field who are Employed by the Institution, an Employer Owned by the Institution, or an Employer who Shares Ownership with the Institution	Total Graduates Employed in the Field
2020	0	0
2021	0	28

Student's Initials:	Date:	

Initial only after you have had sufficient time to read and understand the information



License Examination Pass Rates (includes data for the two calendar year prior to reporting)

Calendar Year	Number of Graduates in Calendar Year	Number of Graduates Taking Exam	Number Who Passed First Available Exam	Number Who Failed First Available Exam	Pass Rate
2020	0	0	0	0	0
2021	116	114	111	3	97%

Licensure examination passage data is not available from the state agency administering the examination. We are unable to collect data from 2 graduates.

Student's Initials:	Date:
Initial only after you have had suffic	cient time to read and understand the information.

Salary and Wage Information (includes data for the two calendar years prior to reporting)

Calendar Year	Graduates Available for Employment	Graduates Employed in Field	\$75,001 - \$80,000	\$80,001 - \$85,000	\$85,001 - \$90,000	\$90,001 - \$95,000
2020	0	0	0	0	0	0
2021	116	28	1	1	3	1

Calendar Year	Graduates Available for Employment	Graduates Employed in Field	\$95,001 - \$100,000	\$100,001 - +	No Salary Information Reported
2020	0	0	0	0	0
2021	116	28	2	17	3

A list of sources used to substantiate salary disclosures is available from the school. This information can be obtained upon request from the Career Services Department or Campus Director.

Student's Initials:	Date:	
Initial only after you have	e had sufficient time to read a	nd understand the information.



Cost of Education Program

Total charges for the program for students completing on-time in 2020: \$0.00. Additional charges may be incurred if the program is not completed on-time.

Total charges for the program be incurred if the program	•	· ·	\$137.971.00.	Additional charge	es may
Student's Initials:	Date:				
Initial only after you have	had sufficient time to rea	ad and understand	the informatio	n.	

Federal Student Loan Debt

Calendar Years	Most recent three year cohort default rate, as reported by the United State Department of Education ¹	The average amount of federal student loan debt of 2020/2021 graduates who took out federal student loans at this institution	The percentage of graduates in 2020/2021 who took out federal student loans to pay for this program	The percentage of enrolled students in 2020/2021 receiving federal student loans to pay for this program
2020	6.7%	\$0	0%	0%
2021	1.1%	\$31,208	90%	90%

¹The percentage of students who defaulted on their federal student loans is called the Cohort Default Rate (CDR). It shows the percentage of this school's students who were more than 270 days (9 months) behind on their federal student loans within three years of when the first payment was due. This is the most recent CDR reported by the U.S. Department of Education for the OPEID of this institution.

This fact sheet is filed with the Bureau for Private Postsecondary Education. Regardless of any information you may have relating to completion rates, placement rates, starting salaries, or license exam passage rates, this fact sheet contains the information as calculated pursuant to state law.

Any questions a student may have regarding this fact sheet that have not been satisfactorily answered by the institution may be directed to the Bureau for Private Postsecondary Education at 1747 N. Market Blvd. Ste 225 Sacramento, CA 95834 or P.O. Box 980818, West Sacramento, CA 95798-0818, www.bppe.ca.gov, toll-free phone number (888) 370-7589 or fax (916) 263-1897.

Student Name – Print	_	
Student Signature	Date	
School Official	 Date	



Definitions:

- "Number of Students Who Began the Program" means the number of students who began a program
 who were scheduled to complete the program within 100% of the published program length within the
 reporting calendar year and excludes all students who cancelled during the cancellation period.
- "Students Available for Graduation" is the number of students who began the program minus the number
 of students who have died, been incarcerated, or been called to active military duty.
- "Number of On-time Graduates" is the number of students who completed the program within 100% of the published program length within the reporting calendar year.
- "On-time Completion Rate" is the number of on-time graduates divided by the number of students available for graduation.
- "150% Graduates" is the number of students who completed the program within 150% of the program length (includes on-time graduates).
- "150% Completion Rate" is the number of students who completed the program in the reported calendar
 year within 150% of the published program length, including on-time graduates, divided by the number of
 students available for graduation.
- "Graduates Available for Employment" means the number of graduates minus the number of graduates unavailable for employment.
- "Graduates Unavailable for Employment" means the graduates who, after graduation, die, become
 incarcerated, are called to active military duty, are international students that leave the United States or
 do not have a visa allowing employment in the United States, or are continuing their education in an
 accredited or bureau-approved postsecondary institution.
- "Graduates Employed in the Field" means graduates who beginning within six months after a student
 completes the applicable educational program are gainfully employed, whose employment has been
 reported, and for whom the institution has documented verification of employment. For occupations for
 which the state requires passing an examination, the six months period begins after the announcement of
 the examination results for the first examination available after a student completes an applicable
 educational program.
- "Placement Rate Employed in the Field" is calculated by dividing the number of graduates gainfully employed in the field by the number of graduates available for employment.
- "Number of Graduates Taking Exam" is the number of graduates who took the first available exam in the reported calendar year.
- "First Available Exam Date" is the date for the first available exam after a student completed a program.
- "Passage Rate" is calculated by dividing the number of graduates who passed the exam by the number of graduates who took the reported licensing exam.
- "Number Who Passed First Available Exam" is the number of graduates who took and passed the first available licensing exam after completing the program.
- "Salary" is as reported by graduate or graduate's employer.
- "No Salary Information Reported" is the number of graduates for whom, after making reasonable attempts, the school was not able to obtain salary information.

STUDENT'S RIGHT TO CANCEL

- 1. The student has the right to cancel and obtain a refund of charges paid through attendance at the first class session, or the seventh (7th) day after enrollment, whichever is later.
- 2. "Enrollment" as stated in No. 1 above is defined as the execution of an enrollment agreement signed by all required parties.
- 3. To provide all students in the same class with equal time to cancel after beginning the educational program and to comply with the California Bureau for Private Postsecondary Education (BPPE) requirement in No. 1 above, the College extends the cancellation period and requires that students exercise the right to cancel by the seventh (7th) calendar day after their scheduled program start date.
- 4. Students may withdraw from the School at any time after the cancellation period & receive a pro rata refund if they have completed 60 percent or less of the scheduled days in their program's current payment period through the last day of attendance. The refund will be less a registration or administration fee not to exceed \$150.00. If a Student has completed more than 60 percent of the period of attendance for which the Student was charged, the tuition is considered earned & the Student will not receive a refund.
- 5. Cancellation shall occur when the student provides notice of cancellation at the address of their respective campus. This can be communicated by mail, email or hand delivery.
- 6. A cancellation notice, if sent by mail, is effective when deposited in the mail properly addressed with proper postage.
- 7. A cancellation notice need not take any particular form and, however expressed, it is effective if it shows that the student no longer wishes to be bound by the Enrollment Agreement.
- 8. If an enrollment is cancelled, the school will refund any money paid by the student, less a registration/administration fee not to exceed \$150.00, & less deductions for equipment not returned in good condition, within 45 days after the notice of cancellation is received. Textbooks and Chromebooks which have been opened (e.g. shrink wrap removed, or removed from their original packaging) are not returnable and cannot be refunded, regardless of condition.
- 9. Any registration fee is non-refundable if the cancellation request is received more than 3 days after signing the enrollment agreement.
- 10. Upon cancellation, if the student has received Federal Student Financial Aid funds, the student is entitled to a refund of monies not paid from Federal Student Financial Aid program funds.

School Performance Fact Sheet Calendar Years 2020-2021

Educational Program: Information Technology **Program Length:** 9 months

On-Time Completion Rates (Graduation Rates)

Includes data for the two calendar years prior to reporting.

Calendar Year	Number of Students Who Began the Program	Students Available for Graduation	Number of On- Time Graduates	On-Time Completion Rate
2020	27	27	14	52%
2021	20	20	17	85%

Student's Initials:	Date:
Initial only after you have had suffici	ient time to read and understand the information.

Students Completing Within 150% of the Published Program Length

Calendar	Number of Students	Students Available	150% Graduates	150% Completion
Year	Who Began the Program	for Graduation		Rate
2020	27	27	22	85%
2021	20	20	18	90%

Student's Initia	ls:	Date:
Initial only afte	r you have had suffici	ient time to read and understand the information.

Job Placement Rates (includes data for the two calendar years prior to reporting)

Calendar Year	Number of Students Who Began the Program	Number of Graduates	Graduates Available for Employment	Graduates Employed in the Field	Placement Rate % Employed in the Field
2020	27	22	21	12	57%
2021	20	18	16	12	75%

The following information is available upon request from the Career Services Department or Campus Director: a list of the employment positions determined to be within this program's field of study, and used to calculate job placement rates.



Gainfully Employed Categories (includes data for the two calendar years prior to reporting)

Part-Time vs. Full-Time Employment

Calendar Year	Graduate Employed in the Field 20-29 Hours Per Week	Graduates Employed in the Field at Least 30 Hours Per Week	Total Graduates Employed in the Field
2020	0	12	12
2021	0	12	12

Single Position vs. Concurrent Aggregated Position

Calendar Year	Graduates Employed in the Field in a Single Position	Graduates Employed in the Field in Concurrent Aggregated Positions	Total Graduates Employed in the Field
2020	12	0	12
2021	12	0	12

Self-Employed / Freelance Position

Calendar	Graduates Employed who are Self Employed	Total Graduates Employed in the
Year	or Working Freelance	Field
2020	0	12
2021	0	12

Institution Employment

Calendar Year	Graduates Employed in the Field who are Employed by the Institution, an Employer Owned by the Institution, or an Employer who Shares Ownership with the Institution	Total Graduates Employed in the Field
2020	0	12
2021	0	12

Initial only after you have had sufficient time to read and understand the information



License Examination Pass Rates (includes data for the two calendar year prior to reporting)

Calendar Year	Number of Graduates in Calendar Year	Number of Graduates Taking Exam	Number Who Passed First Available Exam	Number Who Failed First Available Exam	Pass Rate
2020	**	**	**	**	**
2021	**	**	**	**	**

^{**}This program does not lead to employment requiring licensure.

Student's Initials:	Date:		
Initial only after you have had s	ufficient time	o read and understand the information.	

Salary and Wage Information (includes data for the two calendar years prior to reporting)

Calendar Year	Graduates Available for Employment	Graduates Employed in Field	\$20,001 - \$25,000	\$25,001 - \$30,000	\$30,001 - \$35,000	\$35,001 - \$40,000	\$40,001 - \$45,000	\$45,001 - \$50,000
2020	21	12	1	0	0	4	2	0
2021	16	12	0	0	0	3	4	3

Calendar Year	Graduates Available for Employment	Graduates Employed in Field	\$50,001 - \$55,000	\$55,001 - \$60,000	\$60,001 - \$65,000	\$65,001 - \$70,000	\$70,001 - \$75,000
2020	21	12	3	0	0	0	0
2021	16	12	0	0	0	0	1

Calendar Year	Graduates Available for	Graduates Employed in	\$75,001 -	\$80,001	\$85,001	\$90,001	No Salary Information
	Employment	Field	\$80,000	\$85,000	\$90,000	\$95,000	Reported
2020	21	12	0	0	0	0	2
2021	16	12	0	0	0	0	1

A list of sources used to substantiate salary disclosures is available from the school. This information can be obtained upon request from the Career Services Department or Campus Director.

Student's Initials:	Date:	
Initial only after you h	nave had sufficient time to read and	d understand the information



Cost of Education Program

Total charges for the program for students completing on-time in 2020: \$16,560.00. Additional charges may be incurred if the program is not completed on-time.

Total charges for the progr be incurred if the program	•	J	\$16,560.00.	Additional charg	es may
Student's Initials:	Date:				
Initial only after you have	had sufficient time to i	read and understand th	ne informati	on.	



Federal Student Loan Debt

Calendar Year	Most recent three year cohort default rate, as reported by the United State Department of Education ¹	The average amount of federal student loan debt of 2020/2021 graduates who took out federal student loans at this institution	The percentage of graduates in 2020/2021 who took out federal student loans to pay for this program	The percentage of enrolled students in 2020/2021 receiving federal student loans to pay for this program
2020	6.7%	\$6,236	73%	74%
2021	1.1%	\$5,595	67%	65%

¹The percentage of students who defaulted on their federal student loans is called the Cohort Default Rate (CDR). It shows the percentage of this school's students who were more than 270 days (9 months) behind on their federal student loans within three years of when the first payment was due. This is the most recent CDR reported by the U.S. Department of Education for the OPEID of this institution.

This fact sheet is filed with the Bureau for Private Postsecondary Education. Regardless of any information you may have relating to completion rates, placement rates, starting salaries, or license exam passage rates, this fact sheet contains the information as calculated pursuant to state law.

Any questions a student may have regarding this fact sheet that have not been satisfactorily answered by the institution may be directed to the Bureau for Private Postsecondary Education at 1747 N. Market Blvd. Ste 225 Sacramento, CA 95834 or P.O. Box 980818, West Sacramento, CA 95798-0818, www.bppe.ca.gov, toll-free phone number (888) 370-7589 or fax (916) 263-1897.

Student Name – Print	-	
Student Signature	Date	
School Official		



Definitions:

- "Number of Students Who Began the Program" means the number of students who began a program
 who were scheduled to complete the program within 100% of the published program length within the
 reporting calendar year and excludes all students who cancelled during the cancellation period.
- "Students Available for Graduation" is the number of students who began the program minus the number
 of students who have died, been incarcerated, or been called to active military duty.
- "Number of On-time Graduates" is the number of students who completed the program within 100% of the published program length within the reporting calendar year.
- "On-time Completion Rate" is the number of on-time graduates divided by the number of students available for graduation.
- "150% Graduates" is the number of students who completed the program within 150% of the program length (includes on-time graduates).
- "150% Completion Rate" is the number of students who completed the program in the reported calendar year within 150% of the published program length, including on-time graduates, divided by the number of students available for graduation.
- "Graduates Available for Employment" means the number of graduates minus the number of graduates unavailable for employment.
- "Graduates Unavailable for Employment" means the graduates who, after graduation, die, become
 incarcerated, are called to active military duty, are international students that leave the United States or
 do not have a visa allowing employment in the United States, or are continuing their education in an
 accredited or bureau-approved postsecondary institution.
- "Graduates Employed in the Field" means graduates who beginning within six months after a student
 completes the applicable educational program are gainfully employed, whose employment has been
 reported, and for whom the institution has documented verification of employment. For occupations for
 which the state requires passing an examination, the six months period begins after the announcement of
 the examination results for the first examination available after a student completes an applicable
 educational program.
- "Placement Rate Employed in the Field" is calculated by dividing the number of graduates gainfully employed in the field by the number of graduates available for employment.
- "Number of Graduates Taking Exam" is the number of graduates who took the first available exam in the reported calendar year.
- "First Available Exam Date" is the date for the first available exam after a student completed a program.
- "Passage Rate" is calculated by dividing the number of graduates who passed the exam by the number of graduates who took the reported licensing exam.
- "Number Who Passed First Available Exam" is the number of graduates who took and passed the first available licensing exam after completing the program.
- "Salary" is as reported by graduate or graduate's employer.
- "No Salary Information Reported" is the number of graduates for whom, after making reasonable attempts, the school was not able to obtain salary information.



STUDENT'S RIGHT TO CANCEL

- 1. The student has the right to cancel and obtain a refund of charges paid through attendance at the first class session, or the seventh (7th) day after enrollment, whichever is later.
- 2. "Enrollment" as stated in No. 1 above is defined as the execution of an enrollment agreement signed by all required parties.
- 3. To provide all students in the same class with equal time to cancel after beginning the educational program and to comply with the California Bureau for Private Postsecondary Education (BPPE) requirement in No. 1 above, the College extends the cancellation period and requires that students exercise the right to cancel by the seventh (7th) calendar day after their scheduled program start date.
- 4. Students may withdraw from the School at any time after the cancellation period & receive a pro rata refund if they have completed 60 percent or less of the scheduled days in their program's current payment period through the last day of attendance. The refund will be less a registration or administration fee not to exceed \$150.00. If a Student has completed more than 60 percent of the period of attendance for which the Student was charged, the tuition is considered earned & the Student will not receive a refund.
- 5. Cancellation shall occur when the student provides notice of cancellation at the address of their respective campus. This can be communicated by mail, email or hand delivery.
- 6. A cancellation notice, if sent by mail, is effective when deposited in the mail properly addressed with proper postage.
- 7. A cancellation notice need not take any particular form and, however expressed, it is effective if it shows that the student no longer wishes to be bound by the Enrollment Agreement.
- 8. If an enrollment is cancelled, the school will refund any money paid by the student, less a registration/administration fee not to exceed \$150.00, & less deductions for equipment not returned in good condition, within 45 days after the notice of cancellation is received. Textbooks and Chromebooks which have been opened (e.g. shrink wrap removed, or removed from their original packaging) are not returnable and cannot be refunded, regardless of condition.
- 9. Any registration fee is non-refundable if the cancellation request is received more than 3 days after signing the enrollment agreement.
- 10. Upon cancellation, if the student has received Federal Student Financial Aid funds, the student is entitled to a refund of monies not paid from Federal Student Financial Aid program funds.



School Performance Fact Sheet Calendar Years 2020 & 2021

Educational Program: Medical Assisting **Program Length:** 9 months

On-Time Completion Rates (Graduation Rates)

Includes data for the two calendar years prior to reporting.

Calendar Year	Number of Students Who Began the Program	Students Available for Graduation	Number of On- Time Graduates	On-Time Completion Rate
2020	115	115	75	65%
2021	120	120	60	50%

Student's Initials:	Date:
Initial only after you have had suffic	ient time to read and understand the information.

Students Completing Within 150% of the Published Program Length

Calendar Year	Number of Students Who Began the Program	Students Available for Graduation	150% Graduates	150% Completion Rate
2020	115	115	81	70%
2021	120	120	72	60%

Student's Init	tials:	Date:
Initial only af	ter you have had suffic	ient time to read and understand the information.

Job Placement Rates (includes data for the two calendar years prior to reporting)

Calendar Year	Number of Students Who Began the Program	Number of Graduates	Graduates Available for Employment	Graduates Employed in the Field	Placement Rate % Employed in the Field
2020	115	84	81	42	52%
2021	120	75	75	52	69%

The following information is available upon request from the Career Services Department or Campus Director: a list of the employment positions determined to be within this program's field of study, and used to calculate job placement rates.



Gainfully Employed Categories (includes data for the two calendar years prior to reporting)

Part-Time vs. Full-Time Employment

Calendar Year	Graduates Employed in the Field 20-29 Hours Per Week	Graduates Employed in the Field at Least 30 Hours Per Week	Total Graduates Employed in the Field
2020	1	41	41
2021	2	50	52

Single Position vs. Concurrent Aggregated Position

Calendar Year	Graduates Employed in the Field in a Single Position	Graduates Employed in the Field in Concurrent Aggregated Positions	Total Graduates Employed in the Field
2020	42	0	42
2021	52	0	52

Self-Employed / Freelance Position

Calendar Year	Graduates Employed who are Self Employed or Working Freelance	Total Graduates Employed in the Field
2020	0	42
2021	0	52

Institution Employment

Calendar Year	Graduates Employed in the Field who are Employed by the Institution, an Employer Owned by the Institution, or an Employer who Shares Ownership with the Institution	Total Graduates Employed in the Field
2020	0	42
2021	0	52

Student's Initials	: Date:
Initial only after	you have had sufficient time to read and understand the information



License Examination Pass Rates (includes data for the two calendar year prior to reporting)

Calendar Year	Number of Graduates in Calendar Year	Number of Graduates Taking Exam	Number Who Passed First Available Exam	Number Who Failed First Available Exam	Pass Rate
2020	**	**	**	**	**
2021	**	**	**	**	**

^{**}This program does not lead to employment requiring licensure.

Student's Initials:		Date:	
Initial only after y	ou have had suffici	ent time to read	and understand the information.

Salary and Wage Information (includes data for the two calendar years prior to reporting)

Calendar Year	Graduates Available for Employment	Graduates Employed in Field	\$25,001 - \$30,000	\$30,001 - \$35,000	\$35,001 - \$40,000	\$40,001 - \$45,000	\$45,001 - \$50,000
2020	81	42	0	9	13	8	5
2021	75	52	0	0	25	8	12

Calendar Year	Graduates Available for Employment	Graduates Employed in Field	\$50,001 - \$55,000	\$55,001 - \$60,000	\$60,001 - \$65,000	No Salary Information Reported
2020	81	42	1	3	0	3
2021	75	52	2		2	3

A list of sources used to substantiate salary disclosures is available from the school. This information can be obtained upon request from the Career Services Department or Campus Director.

Student's Initials:	Date:	
Initial only after you ha	eve had sufficient time to rea	ad and understand the information.



Cost of Education Program

Total charges for the program for students completing on-time in 2020: \$14,340.00. Additional charges may be incurred if the program is not completed on-time.

Total charges for the program for students completing or	ı-time in 2021: \$14,347.00.	Additional charges may
be incurred if the program is not completed on-time.		

Student's Initials:	Date:	
Initial only after you have had s	ufficient time to read and understand the	information.



Federal Student Loan Debt

Calendar	Most recent three	The average amount	The percentage	The percentage of
Year	year cohort default	of federal student	of graduates in	enrolled students in
	rate, as reported by	loan debt of	2020/2021 who	2020/2021 receiving
	the United State	2020/2021 graduates	took out	federal student loans
	Department of	who took out federal	federal student	to pay for this
	Education ¹	student loans at this	loans to pay for	program
		institution	this program	
2020	6.7%	\$7,394	85%	78%
2021	1.1%	\$7,138	84%	67%

¹The percentage of students who defaulted on their federal student loans is called the Cohort Default Rate (CDR). It shows the percentage of this school's students who were more than 270 days (9 months) behind on their federal student loans within three years of when the first payment was due. This is the most recent CDR reported by the U.S. Department of Education for the OPEID of this institution.

This fact sheet is filed with the Bureau for Private Postsecondary Education. Regardless of any information you may have relating to completion rates, placement rates, starting salaries, or license exam passage rates, this fact sheet contains the information as calculated pursuant to state law.

Any questions a student may have regarding this fact sheet that have not been satisfactorily answered by the institution may be directed to the Bureau for Private Postsecondary Education at 1747 N. Market Blvd. Ste 225 Sacramento, CA 95834 or P.O. Box 980818, West Sacramento, CA 95798-0818, www.bppe.ca.gov, toll-free phone number (888) 370-7589 or fax (916) 263-1897.

Student Name – Print	_
Student Signature	
School Official	



Definitions:

- "Number of Students Who Began the Program" means the number of students who began a program
 who were scheduled to complete the program within 100% of the published program length within the
 reporting calendar year and excludes all students who cancelled during the cancellation period.
- "Students Available for Graduation" is the number of students who began the program minus the number
 of students who have died, been incarcerated, or been called to active military duty.
- "Number of On-time Graduates" is the number of students who completed the program within 100% of the published program length within the reporting calendar year.
- "On-time Completion Rate" is the number of on-time graduates divided by the number of students available for graduation.
- "150% Graduates" is the number of students who completed the program within 150% of the program length (includes on-time graduates).
- "150% Completion Rate" is the number of students who completed the program in the reported calendar
 year within 150% of the published program length, including on-time graduates, divided by the number of
 students available for graduation.
- "Graduates Available for Employment" means the number of graduates minus the number of graduates unavailable for employment.
- "Graduates Unavailable for Employment" means the graduates who, after graduation, die, become
 incarcerated, are called to active military duty, are international students that leave the United States or
 do not have a visa allowing employment in the United States, or are continuing their education in an
 accredited or bureau-approved postsecondary institution.
- "Graduates Employed in the Field" means graduates who beginning within six months after a student
 completes the applicable educational program are gainfully employed, whose employment has been
 reported, and for whom the institution has documented verification of employment. For occupations for
 which the state requires passing an examination, the six months period begins after the announcement of
 the examination results for the first examination available after a student completes an applicable
 educational program.
- "Placement Rate Employed in the Field" is calculated by dividing the number of graduates gainfully employed in the field by the number of graduates available for employment.
- "Number of Graduates Taking Exam" is the number of graduates who took the first available exam in the reported calendar year.
- "First Available Exam Date" is the date for the first available exam after a student completed a program.
- "Passage Rate" is calculated by dividing the number of graduates who passed the exam by the number of graduates who took the reported licensing exam.
- "Number Who Passed First Available Exam" is the number of graduates who took and passed the first available licensing exam after completing the program.
- "Salary" is as reported by graduate or graduate's employer.
- "No Salary Information Reported" is the number of graduates for whom, after making reasonable attempts, the school was not able to obtain salary information.



STUDENT'S RIGHT TO CANCEL

- 1. The student has the right to cancel and obtain a refund of charges paid through attendance at the first class session, or the seventh (7th) day after enrollment, whichever is later.
- 2. "Enrollment" as stated in No. 1 above is defined as the execution of an enrollment agreement signed by all required parties.
- 3. To provide all students in the same class with equal time to cancel after beginning the educational program and to comply with the California Bureau for Private Postsecondary Education (BPPE) requirement in No. 1 above, the College extends the cancellation period and requires that students exercise the right to cancel by the seventh (7th) calendar day after their scheduled program start date.
- 4. Students may withdraw from the School at any time after the cancellation period & receive a pro rata refund if they have completed 60 percent or less of the scheduled days in their program's current payment period through the last day of attendance. The refund will be less a registration or administration fee not to exceed \$150.00. If a Student has completed more than 60 percent of the period of attendance for which the Student was charged, the tuition is considered earned & the Student will not receive a refund.
- 5. Cancellation shall occur when the student provides notice of cancellation at the address of their respective campus. This can be communicated by mail, email or hand delivery.
- 6. A cancellation notice, if sent by mail, is effective when deposited in the mail properly addressed with proper postage.
- 7. A cancellation notice need not take any particular form and, however expressed, it is effective if it shows that the student no longer wishes to be bound by the Enrollment Agreement.
- 8. If an enrollment is cancelled, the school will refund any money paid by the student, less a registration/administration fee not to exceed \$150.00, & less deductions for equipment not returned in good condition, within 45 days after the notice of cancellation is received. Textbooks and Chromebooks which have been opened (e.g. shrink wrap removed, or removed from their original packaging) are not returnable and cannot be refunded, regardless of condition.
- 9. Any registration fee is non-refundable if the cancellation request is received more than 3 days after signing the enrollment agreement.
- 10. Upon cancellation, if the student has received Federal Student Financial Aid funds, the student is entitled to a refund of monies not paid from Federal Student Financial Aid program funds.



School Performance Fact Sheet Calendar Years 2020 & 2021

Educational Program: Medical Office Administration Program Length: 9 months

On-Time Completion Rates (Graduation Rates)

Includes data for the two calendar years prior to reporting.

Calendar Year	Number of Students Who Began the Program	Students Available for Graduation	Number of On- Time Graduates	On-Time Completion Rate
2020	8	8	6	75%
2021	17	17	10	59%

Student's Initials:	Date:
Initial only after you have had	ufficient time to read and understand the information.

Students Completing Within 150% of the Published Program Length

Calendar	Number of Students	Students Available	150% Graduates	150% Completion
Year	Who Began the Program	for Graduation		Rate
2020	8	8	6	75%
2021	17	17	10	59%

Student's Initials:	Date:	
Initial only after you	have had sufficient time to read	and understand the information.

Job Placement Rates (includes data for the two calendar years prior to reporting)

Calendar Year	Number of Students Who Began the Program	Number of Graduates	Graduates Available for Employment	Graduates Employed in the Field	Placement Rate % Employed in the Field
2020	8	6	6	1	17%
2021	17	11	10	5	50%

The following information is available upon request from the Career Services Department or Campus Director: a list of the employment positions determined to be within this program's field of study, and used to calculate job placement rates.



Gainfully Employed Categories (includes data for the two calendar years prior to reporting)

Part-Time vs. Full-Time Employment

Calendar Year	Graduate Employed in the Field 20-29 Hours Per Week	Graduates Employed in the Field at Least 30 Hours Per Week	Total Graduates Employed in the Field
2020	0	1	1
2021	0	5	5

Single Position vs. Concurrent Aggregated Position

Calendar Year	Graduates Employed in the Field in a Single Position	Graduates Employed in the Field in Concurrent Aggregated Positions	Total Graduates Employed in the Field
2020	1	0	1
2021	5	0	5

Self-Employed / Freelance Position

Calendar	Graduates Employed who are Self Employed	Total Graduates Employed in the
Year	or Working Freelance	Field
2020	0	1
2021	0	5

Institution Employment

Calendar	Graduates Employed in the Field who are Employed by the	Total Graduates
Year	Institution, an Employer Owned by the Institution, or an	Employed in the
	Employer who Shares Ownership with the Institution	Field
2020	0	1
2021	0	5

Student's Initials:	Date:	

Initial only after you have had sufficient time to read and understand the information



<u>License Examination Pass Rates (includes data for the two calendar year prior to reporting)</u>

Calendar Year	Number of Graduates in Calendar Year	Number of Graduates Taking Exam	Number Who Passed First Available Exam	Number Who Failed First Available Exam	Pass Rate			
2020	**	**	**	**	**			
2021	**	**	**	**	**			
**This progr	**This program does not lead to employment requiring licensure.							

	, 0		1 /	, ,				
Stu	dent's Initia	ıls:	Date:					
Init	ial only afte	er you have had s	sufficient time t	o read and	l understar	nd the info	rmation.	
	•	•						
			-					
<u>Sala</u>	ry and Wa	<u>ige Informatio</u>	n <u>(includes do</u>	ata for th	<u>e two cal</u>	<u>endar ye</u>	ars prior to	<u>reporting)</u>
		Graduates	Graduates	\$30,001	\$35,001	\$40,001	\$45,001	1
	Calendar Year	Available for	Employed in	-	-	-	- -	
	Teal	Employment	Field	\$35,000	\$40,000	\$45,000	\$50,000	
	2020	6	1	0	1	0	0	
	2021	10	5	0	2	0	3	
		er you have had s				nd the info	rmation.	
			Cost of E	ducation	Program	<u>1</u>		
	_	or the program for the program is no		-	time in 202	20: \$13,69	5.00. Addition	nal charges ma
	_	or the program for he program is no			time in 202	21: \$13,70	2.00. Additio	nal charges ma
Stu	dent's Initia	nls:						
انما	ial only afta	or you have had a	sufficient time t	o road and	Lundarstar	ad tha infa	rmation	



Federal Student Loan Debt

Calendar	Most recent	The average amount	The percentage	The percentage of
Year	three year cohort	of federal student	of graduates in	enrolled students
	default rate, as	loan debt of	2020/2021 who	in 2020/2021
	reported by the	2020/2021 graduates	took out federal	receiving federal
	United State	who took out federal	student loans to	student loans to
	Department of	student loans at this	pay for this	pay for this
	Education ¹	institution	program	program
2020	6.7%	\$8,019	100%	88%
2021	1.1%	\$6,648	82%	82%

¹The percentage of students who defaulted on their federal student loans is called the Cohort Default Rate (CDR). It shows the percentage of this school's students who were more than 270 days (9 months) behind on their federal student loans within three years of when the first payment was due. This is the most recent CDR reported by the U.S. Department of Education for the OPEID of this institution.

This fact sheet is filed with the Bureau for Private Postsecondary Education. Regardless of any information you may have relating to completion rates, placement rates, starting salaries, or license exam passage rates, this fact sheet contains the information as calculated pursuant to state law.

Any questions a student may have regarding this fact sheet that have not been satisfactorily answered by the institution may be directed to the Bureau for Private Postsecondary Education at 1747 N. Market Blvd. Ste 225 Sacramento, CA 95834 or P.O. Box 980818, West Sacramento, CA 95798-0818, www.bppe.ca.gov, toll-free phone number (888) 370-7589 or fax (916) 263-1897.

Student Name – Print	_	
Student Signature	Date	
School Official		



Definitions:

- "Number of Students Who Began the Program" means the number of students who began a program
 who were scheduled to complete the program within 100% of the published program length within the
 reporting calendar year and excludes all students who cancelled during the cancellation period.
- "Students Available for Graduation" is the number of students who began the program minus the number of students who have died, been incarcerated, or been called to active military duty.
- "Number of On-time Graduates" is the number of students who completed the program within 100% of the published program length within the reporting calendar year.
- "On-time Completion Rate" is the number of on-time graduates divided by the number of students available for graduation.
- "150% Graduates" is the number of students who completed the program within 150% of the program length (includes on-time graduates).
- "150% Completion Rate" is the number of students who completed the program in the reported calendar
 year within 150% of the published program length, including on-time graduates, divided by the number of
 students available for graduation.
- "Graduates Available for Employment" means the number of graduates minus the number of graduates unavailable for employment.
- "Graduates Unavailable for Employment" means the graduates who, after graduation, die, become
 incarcerated, are called to active military duty, are international students that leave the United States or
 do not have a visa allowing employment in the United States, or are continuing their education in an
 accredited or bureau-approved postsecondary institution.
- "Graduates Employed in the Field" means graduates who beginning within six months after a student
 completes the applicable educational program are gainfully employed, whose employment has been
 reported, and for whom the institution has documented verification of employment. For occupations for
 which the state requires passing an examination, the six months period begins after the announcement of
 the examination results for the first examination available after a student completes an applicable
 educational program.
- "Placement Rate Employed in the Field" is calculated by dividing the number of graduates gainfully employed in the field by the number of graduates available for employment.
- "Number of Graduates Taking Exam" is the number of graduates who took the first available exam in the reported calendar year.
- "First Available Exam Date" is the date for the first available exam after a student completed a program.
- "Passage Rate" is calculated by dividing the number of graduates who passed the exam by the number of graduates who took the reported licensing exam.
- "Number Who Passed First Available Exam" is the number of graduates who took and passed the first available licensing exam after completing the program.
- "Salary" is as reported by graduate or graduate's employer.
- "No Salary Information Reported" is the number of graduates for whom, after making reasonable attempts, the school was not able to obtain salary information.



STUDENT'S RIGHT TO CANCEL

- 1. The student has the right to cancel and obtain a refund of charges paid through attendance at the first class session, or the seventh (7th) day after enrollment, whichever is later.
- 2. "Enrollment" as stated in No. 1 above is defined as the execution of an enrollment agreement signed by all required parties.
- 3. To provide all students in the same class with equal time to cancel after beginning the educational program and to comply with the California Bureau for Private Postsecondary Education (BPPE) requirement in No. 1 above, the College extends the cancellation period and requires that students exercise the right to cancel by the seventh (7th) calendar day after their scheduled program start date.
- 4. Students may withdraw from the School at any time after the cancellation period & receive a pro rata refund if they have completed 60 percent or less of the scheduled days in their program's current payment period through the last day of attendance. The refund will be less a registration or administration fee not to exceed \$150.00. If a Student has completed more than 60 percent of the period of attendance for which the Student was charged, the tuition is considered earned & the Student will not receive a refund.
- 5. Cancellation shall occur when the student provides notice of cancellation at the address of their respective campus. This can be communicated by mail, email or hand delivery.
- 6. A cancellation notice, if sent by mail, is effective when deposited in the mail properly addressed with proper postage.
- 7. A cancellation notice need not take any particular form and, however expressed, it is effective if it shows that the student no longer wishes to be bound by the Enrollment Agreement.
- 8. If an enrollment is cancelled, the school will refund any money paid by the student, less a registration/administration fee not to exceed \$150.00, & less deductions for equipment not returned in good condition, within 45 days after the notice of cancellation is received. Textbooks and Chromebooks which have been opened (e.g. shrink wrap removed, or removed from their original packaging) are not returnable and cannot be refunded, regardless of condition.
- 9. Any registration fee is non-refundable if the cancellation request is received more than 3 days after signing the enrollment agreement.
- 10. Upon cancellation, if the student has received Federal Student Financial Aid funds, the student is entitled to a refund of monies not paid from Federal Student Financial Aid program funds.

School Performance Fact Sheet Calendar Years 2020 & 2021

Educational Program: RN-to-BSN Program Length: 40 months

On-Time Completion Rates (Graduation Rates)

Includes data for the two calendar years prior to reporting.

Calendar	Number of Students	Students Available	Number of On-	On-Time
Year	Who Began the Program	for Graduation	Time Graduates	Completion Rate
2020	14	14	12	86%
2021	6	6	5	83%

Student's Initials:	_ Date:		
Initial only after you have had	sufficient time to	read and understand the information.	

Students Completing Within 150% of the Published Program Length

Calendar	Number of Students	Students Available	150% Graduates	150% Completion
Year	Who Began the Program	for Graduation		Rate
2020	14	14	13	93%
2021	6	6	5	83%

Student's Initials:	Date:
Initial only after you have had suffici	ent time to read and understand the information.

Job Placement Rates (includes data for the two calendar years prior to reporting)

Calendar Year	Number of Students Who Began the Program	Number of Graduates	Graduates Available for Employment	Graduates Employed in the Field	Placement Rate % Employed in the Field
2020	14	13	13	3	23%
2021	6	5	5	3	60%

The following information is available upon request from the Career Services Department or Campus Director: a list of the employment positions determined to be within this program's field of study, and used to calculate job placement rates.



Gainfully Employed Categories (includes data for the two calendar years prior to reporting)

Part-Time vs. Full-Time Employment

Calendar	Graduates Employed in the	Graduates Employed in the Field	Total Graduates	
Year	Field 20-29 Hours Per Week	at Least 30 Hours Per Week	Employed in the Field	
2020	0	3	3	
2021	0	3	3	

Single Position vs. Concurrent Aggregated Position

Calendar Year	Graduates Employed in the Field in a Single Position	Graduates Employed in the Field in Concurrent Aggregated Positions	Total Graduates Employed in the Field
2020	3	0	3
2021	3	0	3

Self-Employed / Freelance Position

Calendar	Graduates Employed who are Self Employed	Total Graduates Employed in the
Year	or Working Freelance	Field
2020	0	3
2021	0	3

Institution Employment

Calendar	Graduates Employed in the Field who are Employed by the	Total Graduates
Year	Institution, an Employer Owned by the Institution, or an	Employed in the
	Employer who Shares Ownership with the Institution	Field
2020	0	3
2021	0	3

Student's Initials:	Date:	

Initial only after you have had sufficient time to read and understand the information



<u>License Examination Pass Rates (includes data for the two calendar year prior to reporting)</u>

Calendar Year	Number of Graduates in Calendar Year	Number of Graduates Taking Exam	Number Who Passed First Available Exam	Number Who Failed First Available Exam	Pass Rate
2020	**	**	**	**	**
2021	**	**	**	**	**

^{**}This is a post-licensure nursing program.

Student's Initials:	Date:	
Initial only after you	have had sufficient time to read and u	inderstand the information.



Salary and Wage Information (includes data for the two calendar years prior to reporting)

Calendar Year	Graduates Available for Employment	Graduates Employed in Field	\$70,001 - \$75,000	\$75,001 - \$80,000	\$80,001 - \$85,000	\$80,001 - \$85,000	\$85,001 - \$90,000
2020	13	3	0	1	0	0	0
2021	5	3	0	0	0	0	0

Calendar Year	Graduates Available for Employment	Graduates Employed in Field	\$85,001 - \$90,000	\$90,001 - \$95,000	\$95,001 - \$100,000	\$100,001 - +	No Salary Information Reported
2020	13	3	0	0	0	1	1
2021	5	3	0	0	0	3	0

A list of sources used to substantiate salary disclosures is available from the school. This information can be obtained upon request from the Career Services Department or Campus Director.

Student's Initials:	Date:			
Initial only after you have had sufficient time to read and understand the information.				
	Cost of Education Program			
Total charges for the program for st be incurred if the program is not con	udents completing on-time in 2020: \$22,025.00. Additional charges may mpleted on-time.			
Total charges for the program for st be incurred if the program is not co	udents completing on-time in 2021: \$22,025.00. Additional charges may mpleted on-time.			
Student's Initials:	Date:			
Initial only after you have had suffi	cient time to read and understand the information.			



Federal Student Loan Debt

Calendar	Most recent three	The average	The	The percentage
Year	year cohort	amount of federal	percentage of	of enrolled
	default rate, as	student loan debt	graduates in	students in
	reported by the	of 2020/2021	2020/2021	2020/2021
	United State	graduates who	who took out	receiving
	Department of	took out federal	federal	federal student
	Education ¹	student loans at	student loans	loans to pay for
		this institution	to pay for this	this program
			program	
2020	6.7%	\$8,940	69%	71%
2021	1.1%	\$9,836	60%	50%

¹The percentage of students who defaulted on their federal student loans is called the Cohort Default Rate (CDR). It shows the percentage of this school's students who were more than 270 days (9 months) behind on their federal student loans within three years of when the first payment was due. This is the most recent CDR reported by the U.S. Department of Education for the OPEID of this institution.

This fact sheet is filed with the Bureau for Private Postsecondary Education. Regardless of any information you may have relating to completion rates, placement rates, starting salaries, or license exam passage rates, this fact sheet contains the information as calculated pursuant to state law.

Any questions a student may have regarding this fact sheet that have not been satisfactorily answered by the institution may be directed to the Bureau for Private Postsecondary Education at 1747 N. Market Blvd. Ste 225 Sacramento, CA 95834 or P.O. Box 980818, West Sacramento, CA 95798-0818, www.bppe.ca.gov, toll-free phone number (888) 370-7589 or fax (916) 263-1897.

Student Name – Print	_	
Student Signature		
School Official		



Definitions:

- "Number of Students Who Began the Program" means the number of students who began a program
 who were scheduled to complete the program within 100% of the published program length within the
 reporting calendar year and excludes all students who cancelled during the cancellation period.
- "Students Available for Graduation" is the number of students who began the program minus the number of students who have died, been incarcerated, or been called to active military duty.
- "Number of On-time Graduates" is the number of students who completed the program within 100% of the published program length within the reporting calendar year.
- "On-time Completion Rate" is the number of on-time graduates divided by the number of students available for graduation.
- "150% Graduates" is the number of students who completed the program within 150% of the program length (includes on-time graduates).
- "150% Completion Rate" is the number of students who completed the program in the reported calendar
 year within 150% of the published program length, including on-time graduates, divided by the number of
 students available for graduation.
- "Graduates Available for Employment" means the number of graduates minus the number of graduates unavailable for employment.
- "Graduates Unavailable for Employment" means the graduates who, after graduation, die, become
 incarcerated, are called to active military duty, are international students that leave the United States or
 do not have a visa allowing employment in the United States, or are continuing their education in an
 accredited or bureau-approved postsecondary institution.
- "Graduates Employed in the Field" means graduates who beginning within six months after a student
 completes the applicable educational program are gainfully employed, whose employment has been
 reported, and for whom the institution has documented verification of employment. For occupations for
 which the state requires passing an examination, the six months period begins after the announcement of
 the examination results for the first examination available after a student completes an applicable
 educational program.
- "Placement Rate Employed in the Field" is calculated by dividing the number of graduates gainfully employed in the field by the number of graduates available for employment.
- "Number of Graduates Taking Exam" is the number of graduates who took the first available exam in the reported calendar year.
- "First Available Exam Date" is the date for the first available exam after a student completed a program.
- "Passage Rate" is calculated by dividing the number of graduates who passed the exam by the number of graduates who took the reported licensing exam.
- "Number Who Passed First Available Exam" is the number of graduates who took and passed the first available licensing exam after completing the program.
- "Salary" is as reported by graduate or graduate's employer.
- "No Salary Information Reported" is the number of graduates for whom, after making reasonable attempts, the school was not able to obtain salary information.



STUDENT'S RIGHT TO CANCEL

- 1. The student has the right to cancel and obtain a refund of charges paid through attendance at the first class session, or the seventh (7th) day after enrollment, whichever is later.
- 2. "Enrollment" as stated in No. 1 above is defined as the execution of an enrollment agreement signed by all required parties.
- 3. To provide all students in the same class with equal time to cancel after beginning the educational program and to comply with the California Bureau for Private Postsecondary Education (BPPE) requirement in No. 1 above, the College extends the cancellation period and requires that students exercise the right to cancel by the seventh (7th) calendar day after their scheduled program start date.
- 4. Students may withdraw from the School at any time after the cancellation period & receive a pro rata refund if they have completed 60 percent or less of the scheduled days in their program's current payment period through the last day of attendance. The refund will be less a registration or administration fee not to exceed \$150.00. If a Student has completed more than 60 percent of the period of attendance for which the Student was charged, the tuition is considered earned & the Student will not receive a refund.
- 5. Cancellation shall occur when the student provides notice of cancellation at the address of their respective campus. This can be communicated by mail, email or hand delivery.
- 6. A cancellation notice, if sent by mail, is effective when deposited in the mail properly addressed with proper postage.
- 7. A cancellation notice need not take any particular form and, however expressed, it is effective if it shows that the student no longer wishes to be bound by the Enrollment Agreement.
- 8. If an enrollment is cancelled, the school will refund any money paid by the student, less a registration/administration fee not to exceed \$150.00, & less deductions for equipment not returned in good condition, within 45 days after the notice of cancellation is received. Textbooks and Chromebooks which have been opened (e.g. shrink wrap removed, or removed from their original packaging) are not returnable and cannot be refunded, regardless of condition.
- 9. Any registration fee is non-refundable if the cancellation request is received more than 3 days after signing the enrollment agreement.
- 10. Upon cancellation, if the student has received Federal Student Financial Aid funds, the student is entitled to a refund of monies not paid from Federal Student Financial Aid program funds.



School Performance Fact Sheet Calendar Years 2020 & 2021

Educational Program: Vocational Nursing **Program Lengths: 1620 Hours**

On-Time Completion Rates (Graduation Rates)

Includes data for the two calendar years prior to reporting.

Calendar Year	Number of Students Who Began the Program	Students Available for Graduation	Number of On- Time Graduates	On-Time Completion Rate
2020	226	226	142	63%
2021	201	200	127	64%

I Cai	Wild begair the Flogram	ioi Graduation	Tille Graduates	Completion Nate
2020	226	226	142	63%
2021	201	200	127	64%

Student's Initials:	Date:

Initial only after you have had sufficient time to read and understand the information.

Students Completing Within 150% of the Published Program Length

Calendar	Number of Students	Students Available	150% Graduates	150% Completion
Year	Who Began the Program	for Graduation		Rate
2020	226	226	169	75%
2021	201	200	139	70%

Student's Initials:	Date:
Staatit 3 iiitiais.	Date.

Initial only after you have had sufficient time to read and understand the information.

Job Placement Rates (includes data for the two calendar years prior to reporting)

Calendar Year	Number of Students Who Began the Program	Number of Graduates	Graduates Available for Employment	Graduates Employed in the Field	Placement Rate % Employed in the Field
2020	226	173	164	110	67%
2021	201	146	145	66	46%

The following information is available upon request from the Career Services Department or Campus Director: a list of the employment positions determined to be within this program's field of study, and used to calculate job placement rates.



Gainfully Employed Categories (includes data for the two calendar years prior to reporting)

Part-Time vs. Full-Time Employment

Calendar Year	Graduate Employed in the Field 20-29 Hours Per Week	Graduates Employed in the Field at Least 30 Hours Per Week	Total Graduates Employed in the Field
2020	7	103	110
2021	3	63	66

Single Position vs. Concurrent Aggregated Position

Calendar Year	Graduates Employed in the Field in a Single Position	Graduates Employed in the Field in Concurrent Aggregated Positions	Total Graduates Employed in the Field
2020	110	0	110
2021	66	0	66

Self-Employed / Freelance Position

Calendar	Graduates Employed who are Self Employed	Total Graduates Employed in the
Year	or Working Freelance	Field
2020	0	110
2021	0	66

Institution Employment

Calendar Year	Graduates Employed in the Field who are Employed by the Institution, an Employer Owned by the Institution, or an Employer who Shares Ownership with the Institution	Total Graduates Employed in the Field
2020	0	110
2021	0	66

Student's Initials:	Date:

Initial only after you have had sufficient time to read and understand the information



License Examination Pass Rates (includes data for the two calendar year prior to reporting)

Calendar Year	Number of Graduates in Calendar Year	Number of Graduates Taking Exam	Number Who Passed First Available Exam	Number Who Failed First Available Exam	Pass Rate
2020	173	147	128	19	87%
2021	146	117	111	6	95%

Licensure examination passage data is not available from the state agency administering the examination. We are unable to collect data from 29 graduates.

Student's Initials:	Date:	
Initial only after you have had s	ufficient time to re	ad and understand the information



Salary and Wage Information (includes data for the two calendar years prior to reporting)

Calendar	Graduates	Graduates	\$40,001	\$45,001	\$50,001	\$55,001	\$60,001
Year	Available for	Employed in	-	-	-	-	-
Teal	Employment	Field	\$45,000	\$50,000	\$55,000	\$60,000	\$65,000
2020	165	110	0	1	9	17	34
2021	145	66	0	0	3	1	18

Calendar Year	Graduates Available for Employment	Graduates Employed in Field	\$65,001 - \$70,000	\$70,001 - \$75,000	\$75,001 - \$80,000	\$80,001 - \$85,000	\$85,001 - \$90,000
2020	165	110	15	9	4	16	0
2021	145	66	12	11	5	5	3

Calendar	Graduates	Graduates	\$90,001	\$95,001	\$100,00	No Salary
Year	Available for	Employed in	-	-	-	Information
Tear	Employment	Field	\$95,000	\$100,000	+	Reported
2020	165	110	1	0	2	2
2021	145	66	2	0	5	1

A list of sources used to substantiate salary disclosures is available from the school. This information can be obtained upon request from the Career Services Department or Campus Director.

Student's Initials:	Date:	
Initial only after you have I	had sufficient time to r	ead and understand the information.



Cost of Education Program

Total charges for the program for students completing on-time in 2020: \$36,334.00. Additional charges may be incurred if the program is not completed on-time.

Total charges for the program be incurred if the program		ompleting on-time in 2021: \$32,352.00. Additional charges may on-time.
Student's Initials:	Date: _	
Initial only after you have	had sufficient tim	e to read and understand the information.



Federal Student Loan Debt

Calendar	Most recent	The average	The percentage	The percentage
Year	three year	amount of federal	of graduates in	of enrolled
	cohort default	student loan debt of	2020/2021 who	students in
	rate, as	2020/2021	took out	2020/2021
	reported by the	graduates who took	federal student	receiving federal
	United State	out federal student	loans to pay for	student loans to
	Department of	loans at this	this program	pay for this
	Education ¹	institution		program
2020	6.7%	\$16,933	84%	82%
2021	1.1%	\$14,788	80%	74%

¹The percentage of students who defaulted on their federal student loans is called the Cohort Default Rate (CDR). It shows the percentage of this school's students who were more than 270 days (9 months) behind on their federal student loans within three years of when the first payment was due. This is the most recent CDR reported by the U.S. Department of Education for the OPEID of this institution.

This fact sheet is filed with the Bureau for Private Postsecondary Education. Regardless of any information you may have relating to completion rates, placement rates, starting salaries, or license exam passage rates, this fact sheet contains the information as calculated pursuant to state law.

Any questions a student may have regarding this fact sheet that have not been satisfactorily answered by the institution may be directed to the Bureau for Private Postsecondary Education at 1747 N. Market Blvd. Ste 225 Sacramento, CA 95834 or P.O. Box 980818, West Sacramento, CA 95798-0818, www.bppe.ca.gov, toll-free phone number (888) 370-7589 or fax (916) 263-1897.

Student Name – Print		
Student Signature	Date	
School Official	 Date	



Definitions:

- "Number of Students Who Began the Program" means the number of students who began a program
 who were scheduled to complete the program within 100% of the published program length within the
 reporting calendar year and excludes all students who cancelled during the cancellation period.
- "Students Available for Graduation" is the number of students who began the program minus the number of students who have died, been incarcerated, or been called to active military duty.
- "Number of On-time Graduates" is the number of students who completed the program within 100% of the published program length within the reporting calendar year.
- "On-time Completion Rate" is the number of on-time graduates divided by the number of students available for graduation.
- "150% Graduates" is the number of students who completed the program within 150% of the program length (includes on-time graduates).
- "150% Completion Rate" is the number of students who completed the program in the reported calendar year within 150% of the published program length, including on-time graduates, divided by the number of students available for graduation.
- "Graduates Available for Employment" means the number of graduates minus the number of graduates unavailable for employment.
- "Graduates Unavailable for Employment" means the graduates who, after graduation, die, become
 incarcerated, are called to active military duty, are international students that leave the United States or
 do not have a visa allowing employment in the United States, or are continuing their education in an
 accredited or bureau-approved postsecondary institution.
- "Graduates Employed in the Field" means graduates who beginning within six months after a student
 completes the applicable educational program are gainfully employed, whose employment has been
 reported, and for whom the institution has documented verification of employment. For occupations for
 which the state requires passing an examination, the six months period begins after the announcement of
 the examination results for the first examination available after a student completes an applicable
 educational program.
- "Placement Rate Employed in the Field" is calculated by dividing the number of graduates gainfully employed in the field by the number of graduates available for employment.
- "Number of Graduates Taking Exam" is the number of graduates who took the first available exam in the reported calendar year.
- "First Available Exam Date" is the date for the first available exam after a student completed a program.
- "Passage Rate" is calculated by dividing the number of graduates who passed the exam by the number of graduates who took the reported licensing exam.
- "Number Who Passed First Available Exam" is the number of graduates who took and passed the first available licensing exam after completing the program.
- "Salary" is as reported by graduate or graduate's employer.
- "No Salary Information Reported" is the number of graduates for whom, after making reasonable attempts, the school was not able to obtain salary information.



STUDENT'S RIGHT TO CANCEL

- 1. The student has the right to cancel and obtain a refund of charges paid through attendance at the first class session, or the seventh (7th) day after enrollment, whichever is later.
- 2. "Enrollment" as stated in No. 1 above is defined as the execution of an enrollment agreement signed by all required parties.
- 3. To provide all students in the same class with equal time to cancel after beginning the educational program and to comply with the California Bureau for Private Postsecondary Education (BPPE) requirement in No. 1 above, the College extends the cancellation period and requires that students exercise the right to cancel by the seventh (7th) calendar day after their scheduled program start date.
- 4. Students may withdraw from the School at any time after the cancellation period & receive a pro rata refund if they have completed 60 percent or less of the scheduled days in their program's current payment period through the last day of attendance. The refund will be less a registration or administration fee not to exceed \$150.00. If a Student has completed more than 60 percent of the period of attendance for which the Student was charged, the tuition is considered earned & the Student will not receive a refund.
- 5. Cancellation shall occur when the student provides notice of cancellation at the address of their respective campus. This can be communicated by mail, email or hand delivery.
- 6. A cancellation notice, if sent by mail, is effective when deposited in the mail properly addressed with proper postage.
- 7. A cancellation notice need not take any particular form and, however expressed, it is effective if it shows that the student no longer wishes to be bound by the Enrollment Agreement.
- 8. If an enrollment is cancelled, the school will refund any money paid by the student, less a registration/administration fee not to exceed \$150.00, & less deductions for equipment not returned in good condition, within 45 days after the notice of cancellation is received. Textbooks and Chromebooks which have been opened (e.g. shrink wrap removed, or removed from their original packaging) are not returnable and cannot be refunded, regardless of condition.
- 9. Any registration fee is non-refundable if the cancellation request is received more than 3 days after signing the enrollment agreement.
- 10. Upon cancellation, if the student has received Federal Student Financial Aid funds, the student is entitled to a refund of monies not paid from Federal Student Financial Aid program funds.

School Performance Fact Sheet Calendar Years 2020 & 2021

Educational Program: Vocational Nursing Prerequisite Course Program Length: 1 month

On-Time Completion Rates (Graduation Rates)

Includes data for the two calendar years prior to reporting.

Calendar Year	Number of Students Who Began the Program	Students Available for Graduation	Number of On- Time Graduates	On-Time Completion Rate
2020	381	381	346	91%
2021	429	429	382	89%

Student's Initials:	Date:	
Initial only after you have had s	ifficient time to read and understand the information.	

Students Completing Within 150% of the Published Program Length

Calendar	Number of Students	Students Available	150% Graduates	150% Completion
Year	Who Began the Program	for Graduation		Rate
2020	381	381	345	91%
2021	429	429	382	89%

Student's Initials:	Date:
Initial only after you have had suffici	ent time to read and understand the information.

Job Placement Rates (includes data for the two calendar years prior to reporting)

Calendar Year	Number of Students Who Began the Program	Number of Graduates	Graduates Available for Employment	Graduates Employed in the Field	Placement Rate % Employed in the Field
2020	381	346	346	0	0
2021	429	383	383	0	0

As an avocational course required for admission to the Vocational Nursing program, this course does not lead to employment. The following information is available upon request from the Career Services Department or Campus Director: a list of the employment positions determined to be within this program's field of study, and used to calculate job placement rates.



Ctudont's Initials.

Gainfully Employed Categories (includes data for the two calendar years prior to reporting)

Part-Time vs. Full-Time Employment

Calendar Year	Graduate Employed in the Field 20-29 Hours Per Week	Graduates Employed in the Field at Least 30 Hours Per Week	Total Graduates Employed in the Field
2020	0	0	0
2021	0	0	0

Single Position vs. Concurrent Aggregated Position

Calendar Year	Graduates Employed in the Field in a Single Position	Graduates Employed in the Field in Concurrent Aggregated Positions	Total Graduates Employed in the Field
2020	0	0	0
2021	0	0	0

Self-Employed / Freelance Position

Calendar Year	Graduates Employed who are Self Employed or Working Freelance	Total Graduates Employed in the Field
	or working Freedance	i ielu
2020	0	0
2021	0	0

Institution Employment

Calendar	Graduates Employed in the Field who are Employed by the	Total Graduates
Year	Institution, an Employer Owned by the Institution, or an	Employed in the
	Employer who Shares Ownership with the Institution	Field
2020	0	0
2021	0	0

Student's initials: _	Date:	
Initial only after vo	u have had sufficient time	to read and understand the information



**This program does not lead to employment requiring licensure.

License Examination Pass Rates (includes data for the two calendar year prior to reporting)

Calendar Year	Number of Graduates in Calendar Year	Number of Graduates Taking Exam	Number Who Passed First Available Exam	Number Who Failed First Available Exam	Pass Rate
2020	**	**	**	**	**
2021	**	**	**	**	**

Student's Initials: Date: Initial only after you have had sufficient time to read and understand the information. Salary and Wage Information (includes data for the two calendar years prior to reporting) Graduates \$20,001 Graduates \$35,001 \$40,001 \$45,001 No Salary Calendar **Available for Employed** in Information Year **Field** \$35,000 \$40,000 \$45,000 \$50,000 **Employment** Reported 2020 346 0 0 0 0 0 0 383 0 0 0 0 0 0 2021 As an avocational course required for admission to the Vocational Nursing program, this course does not lead to employment. A list of the objective sources of information used to substantiate the salary disclosures is available upon request from the Career Services Department or Campus Director Student's Initials: _____ Date: _____ Initial only after you have had sufficient time to read and understand the information. **Cost of Education Program** Total charges for the program for students completing on-time in 2020: \$1,655.00. Additional charges may be incurred if the program is not completed on-time. Total charges for the program for students completing on-time in 2021: \$1,656.00. Additional charges may be incurred if the program is not completed on-time. Student's Initials: Date:

Initial only after you have had sufficient time to read and understand the information.



Federal Student Loan Debt

Calendar	Most recent	The average	The percentage of	The percentage of
Year	three year	amount of federal	graduates in	enrolled students
	cohort default	student loan debt	2020/2021 who	in 2020/2021
	rate, as reported	of 2020/2021	took out federal	receiving federal
	by the United	graduates who	student loans to	student loans to
	State	took out federal	pay for this	pay for this
	Department of	student loans at	program	program
	Education ¹	this institution		
2020	6.7%	\$0	0%	0%
2021	1.1%	\$0	0%	0%

¹The percentage of students who defaulted on their federal student loans is called the Cohort Default Rate (CDR). It shows the percentage of this school's students who were more than 270 days (9 months) behind on their federal student loans within three years of when the first payment was due. This is the most recent CDR reported by the U.S. Department of Education for the OPEID of this institution.

This fact sheet is filed with the Bureau for Private Postsecondary Education. Regardless of any information you may have relating to completion rates, placement rates, starting salaries, or license exam passage rates, this fact sheet contains the information as calculated pursuant to state law.

Any questions a student may have regarding this fact sheet that have not been satisfactorily answered by the institution may be directed to the Bureau for Private Postsecondary Education at 1747 N. Market Blvd. Ste 225 Sacramento, CA 95834 or P.O. Box 980818, West Sacramento, CA 95798-0818, www.bppe.ca.gov, toll-free phone number (888) 370-7589 or fax (916) 263-1897.

Student Name – Print		
Student Signature	Date	
School Official	 Date	



Definitions:

- "Number of Students Who Began the Program" means the number of students who began a program
 who were scheduled to complete the program within 100% of the published program length within the
 reporting calendar year and excludes all students who cancelled during the cancellation period.
- "Students Available for Graduation" is the number of students who began the program minus the number of students who have died, been incarcerated, or been called to active military duty.
- "Number of On-time Graduates" is the number of students who completed the program within 100% of the published program length within the reporting calendar year.
- "On-time Completion Rate" is the number of on-time graduates divided by the number of students available for graduation.
- "150% Graduates" is the number of students who completed the program within 150% of the program length (includes on-time graduates).
- "150% Completion Rate" is the number of students who completed the program in the reported calendar year within 150% of the published program length, including on-time graduates, divided by the number of students available for graduation.
- "Graduates Available for Employment" means the number of graduates minus the number of graduates unavailable for employment.
- "Graduates Unavailable for Employment" means the graduates who, after graduation, die, become incarcerated, are called to active military duty, are international students that leave the United States or do not have a visa allowing employment in the United States, or are continuing their education in an accredited or bureau-approved postsecondary institution.
- "Graduates Employed in the Field" means graduates who beginning within six months after a student
 completes the applicable educational program are gainfully employed, whose employment has been
 reported, and for whom the institution has documented verification of employment. For occupations for
 which the state requires passing an examination, the six months period begins after the announcement of
 the examination results for the first examination available after a student completes an applicable
 educational program.
- "Placement Rate Employed in the Field" is calculated by dividing the number of graduates gainfully employed in the field by the number of graduates available for employment.
- "Number of Graduates Taking Exam" is the number of graduates who took the first available exam in the reported calendar year.
- "First Available Exam Date" is the date for the first available exam after a student completed a program.
- "Passage Rate" is calculated by dividing the number of graduates who passed the exam by the number of graduates who took the reported licensing exam.
- "Number Who Passed First Available Exam" is the number of graduates who took and passed the first available licensing exam after completing the program.
- "Salary" is as reported by graduate or graduate's employer.
- "No Salary Information Reported" is the number of graduates for whom, after making reasonable attempts, the school was not able to obtain salary information.



STUDENT'S RIGHT TO CANCEL

- 1. The student has the right to cancel and obtain a refund of charges paid through attendance at the first class session, or the seventh (7th) day after enrollment, whichever is later.
- 2. "Enrollment" as stated in No. 1 above is defined as the execution of an enrollment agreement signed by all required parties.
- 3. To provide all students in the same class with equal time to cancel after beginning the educational program and to comply with the California Bureau for Private Postsecondary Education (BPPE) requirement in No. 1 above, the College extends the cancellation period and requires that students exercise the right to cancel by the seventh (7th) calendar day after their scheduled program start date.
- 4. Students may withdraw from the School at any time after the cancellation period & receive a pro rata refund if they have completed 60 percent or less of the scheduled days in their program's current payment period through the last day of attendance. The refund will be less a registration or administration fee not to exceed \$150.00. If a Student has completed more than 60 percent of the period of attendance for which the Student was charged, the tuition is considered earned & the Student will not receive a refund.
- 5. Cancellation shall occur when the student provides notice of cancellation at the address of their respective campus. This can be communicated by mail, email or hand delivery.
- 6. A cancellation notice, if sent by mail, is effective when deposited in the mail properly addressed with proper postage.
- 7. A cancellation notice need not take any particular form and, however expressed, it is effective if it shows that the student no longer wishes to be bound by the Enrollment Agreement.
- 8. If an enrollment is cancelled, the school will refund any money paid by the student, less a registration/administration fee not to exceed \$150.00, & less deductions for equipment not returned in good condition, within 45 days after the notice of cancellation is received. Textbooks and Chromebooks which have been opened (e.g. shrink wrap removed, or removed from their original packaging) are not returnable and cannot be refunded, regardless of condition.
- 9. Any registration fee is non-refundable if the cancellation request is received more than 3 days after signing the enrollment agreement.
- 10. Upon cancellation, if the student has received Federal Student Financial Aid funds, the student is entitled to a refund of monies not paid from Federal Student Financial Aid program funds.



School Performance Fact Sheet Calendar Years 2020 & 2021

Educational Program: Dental Assisting Program Length: 10 months

On-Time Completion Rates (Graduation Rates)

Includes data for the two calendar years prior to reporting.

Calendar Year	Number of Students Who Began the Program	Students Available for Graduation	Number of On- Time Graduates	On-Time Completion Rate
2020	26	26	11	42%
2021	18	18	14	78%

Student's Initials:	Date:
Initial only after you have had suffic	ient time to read and understand the information.

Students Completing Within 150% of the Published Program Length

Calendar	Number of Students	Students Available	150% Graduates	150% Completion	
Year	Who Began the Program	for Graduation		Rate	
2020	26	26	17	65%	
2021	18	18	14	78%	

Student's Initials:	Date:
Initial only after you have had suffici	ent time to read and understand the information.

Job Placement Rates (includes data for the two calendar years prior to reporting)

Calendar Year	Number of Students Who Began the Program	Number of Graduates	Graduates Available for Employment	Graduates Employed in the Field	Placement Rate % Employed in the Field
2020	26	19	19	16	84%
2021	18	15	15	13	87%

The following information is available upon request from the Career Services Department or Campus Director: a list of the employment positions determined to be within this program's field of study, and used to calculate job placement rates.



Gainfully Employed Categories (includes data for the two calendar years prior to reporting)

Part-Time vs. Full-Time Employment

Calendar Year	Graduates Employed in the Field 20-29 Hours Per Week	Graduates Employed in the Field at Least 30 Hours Per Week	Total Graduates Employed in the Field	
2020	0	16	16	
2021	0	13	13	

Single Position vs. Concurrent Aggregated Position

Calendar Year	Graduates Employed in the Field in a Single Position	Graduates Employed in the Field in Concurrent Aggregated Positions	Total Graduates Employed in the Field
2020	16	0	16
2021	13	0	13

Self-Employed / Freelance Position

Calendar	Graduates Employed who are Self Employed	Total Graduates Employed in the
Year	or Working Freelance	Field
2020	0	16
2021	0	13

Institution Employment

Calendar	Graduates Employed in the Field who are Employed by the	Total Graduates
Year	Institution, an Employer Owned by the Institution, or an Employer who Shares Ownership with the Institution	Employed in the Field
2020	0	16
2021	0	13

Student's Initials:	Date:

Initial only after you have had sufficient time to read and understand the information



License Examination Pass Rates (includes data for the two calendar year prior to reporting)

Calendar Year	Number of Graduates in Calendar Year	Number of Graduates Taking Exam	Number Who Passed First Available Exam	Number Who Failed First Available Exam	Pass Rate
2020	**	**	**	**	**
2021	**	**	**	**	**

**This	progr	am does not lead	d to employmer	nt requiring	g licensure.				
Studer	nt's Ini	tials:	Date: _						
	-	fter you have ha Vage Informat							<u>g)</u>
Cale: Ye	ndar	Graduates Available for Employment	Graduates Employed in Field	\$25,001 - \$30,000	\$30,001	\$35,001	\$40,001	No Salary Information Reported	
2020		19	16	5	8	3	3	0	
2021	ı	15	13	1	4	5	3	0	
		tials: fter you have ha	d sufficient tim	e to read a	and unders		nformation		
			Cost C	oi Educati	ion Progr	<u>am</u>			
	_	s for the progran f the program is			on-time in	2020: \$15	,980.00. A	dditional charge	s may
		s for the progran f the program is			on-time in	2021: \$15	,988.00. A	dditional charge	s may
Studer	nt's Ini	tials:	Date:						

Initial only after you have had sufficient time to read and understand the information.



Federal Student Loan Debt

Calendar	Most recent three	The average amount	The percentage of	The percentage of
Year	year cohort default	of federal student loan	graduates in	enrolled students in
	rate, as reported by	debt of 2020/2021	2020/2021 who took	2020/2021 receiving
	the United State	graduates who took	out federal student	federal student
	Department of	out federal student	loans to pay for this	loans to pay for this
	Education ¹	loans at this institution	program	program
2020	6.7%	\$7,014	79%	77%
2021	1.1%	\$4,523	53%	56%

¹The percentage of students who defaulted on their federal student loans is called the Cohort Default Rate (CDR). It shows the percentage of this school's students who were more than 270 days (9 months) behind on their federal student loans within three years of when the first payment was due. This is the most recent CDR reported by the U.S. Department of Education for the OPEID of this institution

This fact sheet is filed with the Bureau for Private Postsecondary Education. Regardless of any information you may have relating to completion rates, placement rates, starting salaries, or license exam passage rates, this fact sheet contains the information as calculated pursuant to state law.

Any questions a student may have regarding this fact sheet that have not been satisfactorily answered by the institution may be directed to the Bureau for Private Postsecondary Education at 1747 N. Market Blvd. Ste 225 Sacramento, CA 95834 or P.O. Box 980818, West Sacramento, CA 95798-0818, www.bppe.ca.gov, toll-free phone number (888) 370-7589 or fax (916) 263-1897.

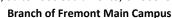
Student Name – Print		
Student Signature	Date	
School Official	 Date	





Definitions:

- "Number of Students Who Began the Program" means the number of students who began a program who were scheduled to complete the program within 100% of the published program length within the reporting calendar year and excludes all students who cancelled during the cancellation period.
- "Students Available for Graduation" is the number of students who began the program minus the number of students who have died, been incarcerated, or been called to active military duty.
- "Number of On-time Graduates" is the number of students who completed the program within 100% of the published program length within the reporting calendar year.
- "On-time Completion Rate" is the number of on-time graduates divided by the number of students available for graduation.
- "150% Graduates" is the number of students who completed the program within 150% of the program length (includes on-time graduates).
- "150% Completion Rate" is the number of students who completed the program in the reported calendar year within 150% of the published program length, including on-time graduates, divided by the number of students available for graduation.
- "Graduates Available for Employment" means the number of graduates minus the number of graduates unavailable for employment.
- "Graduates Unavailable for Employment" means the graduates who, after graduation, die, become
 incarcerated, are called to active military duty, are international students that leave the United States or
 do not have a visa allowing employment in the United States, or are continuing their education in an
 accredited or bureau-approved postsecondary institution.
- "Graduates Employed in the Field" means graduates who beginning within six months after a student
 completes the applicable educational program are gainfully employed, whose employment has been
 reported, and for whom the institution has documented verification of employment. For occupations for
 which the state requires passing an examination, the six months period begins after the announcement of
 the examination results for the first examination available after a student completes an applicable
 educational program.
- "Placement Rate Employed in the Field" is calculated by dividing the number of graduates gainfully employed in the field by the number of graduates available for employment.
- "Number of Graduates Taking Exam" is the number of graduates who took the first available exam in the reported calendar year.
- "First Available Exam Date" is the date for the first available exam after a student completed a program.
- "Passage Rate" is calculated by dividing the number of graduates who passed the exam by the number of graduates who took the reported licensing exam.
- "Number Who Passed First Available Exam" is the number of graduates who took and passed the first available licensing exam after completing the program.
- "Salary" is as reported by graduate or graduate's employer.
- "No Salary Information Reported" is the number of graduates for whom, after making reasonable attempts, the school was not able to obtain salary information.





STUDENT'S RIGHT TO CANCEL

- 1. The student has the right to cancel and obtain a refund of charges paid through attendance at the first class session, or the seventh (7th) day after enrollment, whichever is later.
- 2. "Enrollment" as stated in No. 1 above is defined as the execution of an enrollment agreement signed by all required parties.
- 3. To provide all students in the same class with equal time to cancel after beginning the educational program and to comply with the California Bureau for Private Postsecondary Education (BPPE) requirement in No. 1 above, the College extends the cancellation period and requires that students exercise the right to cancel by the seventh (7th) calendar day after their scheduled program start date.
- 4. Students may withdraw from the School at any time after the cancellation period & receive a pro rata refund if they have completed 60 percent or less of the scheduled days in their program's current payment period through the last day of attendance. The refund will be less a registration or administration fee not to exceed \$150.00. If a Student has completed more than 60 percent of the period of attendance for which the Student was charged, the tuition is considered earned & the Student will not receive a refund.
- 5. Cancellation shall occur when the student provides notice of cancellation at the address of their respective campus. This can be communicated by mail, email or hand delivery.
- 6. A cancellation notice, if sent by mail, is effective when deposited in the mail properly addressed with proper postage.
- 7. A cancellation notice need not take any particular form and, however expressed, it is effective if it shows that the student no longer wishes to be bound by the Enrollment Agreement.
- 8. If an enrollment is cancelled, the school will refund any money paid by the student, less a registration/administration fee not to exceed \$150.00, & less deductions for equipment not returned in good condition, within 45 days after the notice of cancellation is received. Textbooks and Chromebooks which have been opened (e.g. shrink wrap removed, or removed from their original packaging) are not returnable and cannot be refunded, regardless of condition.
- Any registration fee is non-refundable if the cancellation request is received more than 3 days after signing the enrollment agreement.
- 10. Upon cancellation, if the student has received Federal Student Financial Aid funds, the student is entitled to a refund of monies not paid from Federal Student Financial Aid program funds.



School Performance Fact Sheet Calendar Years 2020 & 2021

Educational Program: Medical Assisting **Program Length:** 9 months

On-Time Completion Rates (Graduation Rates)

Includes data for the two calendar years prior to reporting.

Calendar Year	Number of Students Who Began the Program	Students Available for Graduation	Number of On- Time Graduates	On-Time Completion Rate
2020	184	184	119	65%
2021	186	186	126	68%

Student's Initials:	Date:	
Initial only after you ha	ave had sufficient time to read	and understand the information

Students Completing Within 150% of the Published Program Length

Calendar	Number of Students	Students Available	150% Graduates	150% Completion
Year	Who Began the Program	for Graduation		Rate
2020	184	184	132	72%
2021	186	186	145	78%

Student's Initials:	Date:	
Initial only after you h	have had sufficient time to read	and understand the information

Job Placement Rates (includes data for the two calendar years prior to reporting)

Calendar Year	Number of Students Who Began the Program	Number of Graduates	Graduates Available for Employment	Graduates Employed in the Field	Placement Rate % Employed in the Field
2020	184	134	134	90	67%
2021	186	147	144	110	77%

The following information is available upon request from the Career Services Department or Campus Director: a list of the employment positions determined to be within this program's field of study, and used to calculate job placement rates.



Gainfully Employed Categories (includes data for the two calendar years prior to reporting)

Part-Time vs. Full-Time Employment

Calendar Year	Graduates Employed in the Field 20-29 Hours Per Week	Graduates Employed in the Field at Least 30 Hours Per Week	Total Graduates Employed in the Field
2020	10	80	90
2021	6	104	110

Single Position vs. Concurrent Aggregated Position

Calendar Year	Graduates Employed in the Field in a Single Position	Graduates Employed in the Field in Concurrent Aggregated Positions	Total Graduates Employed in the Field
2020	90	0	90
2021	110	0	110

Self-Employed / Freelance Position

Calendar Year	Graduates Employed who are Self Employed or Working Freelance	Total Graduates Employed in the Field
2020	90	0
2021	110	0

Institution Employment

Calendar Year	Graduates Employed in the Field who are Employed by the Institution, an Employer Owned by the Institution, or an Employer who Shares Ownership with the Institution	Total Graduates Employed in the Field
2020	0	90
2021	0	110

Student's Initials:	Date:	

Initial only after you have had sufficient time to read and understand the information



License Examination Pass Rates (includes data for the two calendar year prior to reporting)

Calendar Year	Number of Graduates in Calendar Year	Number of Graduates Taking Exam	Number Who Passed First Available Exam	Number Who Failed First Available Exam	Pass Rate
2020	**	**	**	**	**
2021	**	**	**	**	**

^{**}This program does not lead to employment requiring licensure.

Student's Initials:	Date:
Initial only after you have had suffic	cient time to read and understand the information.

Salary and Wage Information (includes data for the two calendar years prior to reporting)

Calendar Year	Graduates Available for	Graduates Employed in	\$20,001	\$25,001	\$30,001	\$35,001	\$40,001
	Employment	Field	\$25,000	\$30,000	\$35,000	\$40,000	\$45,000
2020	134	90	3	31	38	14	3
2021	144	110	0	7	47	39	9

Calendar Year	Graduates Available for Employment	Graduates Employed in Field	\$45,001 - \$50,000	\$50,001 - \$55,000	\$55,001 - \$60,000	\$60,001 - \$65,000	\$65,001 - \$70,000
2020	134	90	0	0	0	1	0
2021	144	110	1	2	0	2	0

Calendar Year	Graduates Available for Employment	Graduates Employed in Field	\$70,001 - \$75,000	\$75,001 - \$80,000	\$80,001 - \$85,000	\$85,001 - \$90,000	\$90,001 - \$95,000
2020	134	90	0	0	1	0	0
2021	144	110	0	0	0	1	0

Calendar Year	Graduates Available for Employment	Graduates Employed in Field	\$95,001 - \$100,000	\$100,000 - +	No Salary Information Reported
2020	134	90	0	0	0
2021	144	110	1	0	1

A list of sources used to substantiate salary disclosures is available from the school. This information can be obtained upon request from the Career Services Department or Campus Director.

Student's Initials:	Date:

Initial only after you have had sufficient time to read and understand the information.





Cost of Education Program

Total charges for the program for students completing on-time in 2020: \$13,340.00. Additional charges may be incurred if the program is not completed on-time.

Total charges for the prog be incurred if the program	•	•	\$13,347.00.	Additional charges	may
Student's Initials:	Date:				
Initial only after you have	had sufficient time to	read and understand	the informati	ion.	



Federal Student Loan Debt

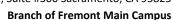
Calendar Year	Most recent three year cohort default rate, as reported by the United State Department of Education ¹	The average amount of federal student loan debt of 2020/2021 graduates who took out federal student loans at this institution	The percentage of graduates in 2020/2021 who took out federal student loans to pay for this program	The percentage of enrolled students in 2020/2021 receiving federal student loans to pay for this program
2020	6.7%	\$6,888	87%	85%
2021	1.1%	\$6,254	87%	87%

¹The percentage of students who defaulted on their federal student loans is called the Cohort Default Rate (CDR). It shows the percentage of this school's students who were more than 270 days (9 months) behind on their federal student loans within three years of when the first payment was due. This is the most recent CDR reported by the U.S. Department of Education for the OPEID of this institution.

This fact sheet is filed with the Bureau for Private Postsecondary Education. Regardless of any information you may have relating to completion rates, placement rates, starting salaries, or license exam passage rates, this fact sheet contains the information as calculated pursuant to state law.

Any questions a student may have regarding this fact sheet that have not been satisfactorily answered by the institution may be directed to the Bureau for Private Postsecondary Education at 1747 N. Market Blvd. Ste 225 Sacramento, CA 95834 or P.O. Box 980818, West Sacramento, CA 95798-0818, www.bppe.ca.gov, toll-free phone number (888) 370-7589 or fax (916) 263-1897.

Student Name – Print				
Student Signature				
School Official				





Definitions:

- "Number of Students Who Began the Program" means the number of students who began a program who were scheduled to complete the program within 100% of the published program length within the reporting calendar year and excludes all students who cancelled during the cancellation period.
- "Students Available for Graduation" is the number of students who began the program minus the number of students who have died, been incarcerated, or been called to active military duty.
- "Number of On-time Graduates" is the number of students who completed the program within 100% of the published program length within the reporting calendar year.
- "On-time Completion Rate" is the number of on-time graduates divided by the number of students available for graduation.
- "150% Graduates" is the number of students who completed the program within 150% of the program length (includes on-time graduates).
- "150% Completion Rate" is the number of students who completed the program in the reported calendar year within 150% of the published program length, including on-time graduates, divided by the number of students available for graduation.
- "Graduates Available for Employment" means the number of graduates minus the number of graduates unavailable for employment.
- "Graduates Unavailable for Employment" means the graduates who, after graduation, die, become
 incarcerated, are called to active military duty, are international students that leave the United States or
 do not have a visa allowing employment in the United States, or are continuing their education in an
 accredited or bureau-approved postsecondary institution.
- "Graduates Employed in the Field" means graduates who beginning within six months after a student
 completes the applicable educational program are gainfully employed, whose employment has been
 reported, and for whom the institution has documented verification of employment. For occupations for
 which the state requires passing an examination, the six months period begins after the announcement of
 the examination results for the first examination available after a student completes an applicable
 educational program.
- "Placement Rate Employed in the Field" is calculated by dividing the number of graduates gainfully employed in the field by the number of graduates available for employment.
- "Number of Graduates Taking Exam" is the number of graduates who took the first available exam in the reported calendar year.
- "First Available Exam Date" is the date for the first available exam after a student completed a program.
- "Passage Rate" is calculated by dividing the number of graduates who passed the exam by the number of graduates who took the reported licensing exam.
- "Number Who Passed First Available Exam" is the number of graduates who took and passed the first available licensing exam after completing the program.
- "Salary" is as reported by graduate or graduate's employer.
- "No Salary Information Reported" is the number of graduates for whom, after making reasonable attempts, the school was not able to obtain salary information.





STUDENT'S RIGHT TO CANCEL

- 1. The student has the right to cancel and obtain a refund of charges paid through attendance at the first class session, or the seventh (7th) day after enrollment, whichever is later.
- 2. "Enrollment" as stated in No. 1 above is defined as the execution of an enrollment agreement signed by all required parties.
- 3. To provide all students in the same class with equal time to cancel after beginning the educational program and to comply with the California Bureau for Private Postsecondary Education (BPPE) requirement in No. 1 above, the College extends the cancellation period and requires that students exercise the right to cancel by the seventh (7th) calendar day after their scheduled program start date.
- 4. Students may withdraw from the School at any time after the cancellation period & receive a pro rata refund if they have completed 60 percent or less of the scheduled days in their program's current payment period through the last day of attendance. The refund will be less a registration or administration fee not to exceed \$150.00. If a Student has completed more than 60 percent of the period of attendance for which the Student was charged, the tuition is considered earned & the Student will not receive a refund.
- 5. Cancellation shall occur when the student provides notice of cancellation at the address of their respective campus. This can be communicated by mail, email or hand delivery.
- 6. A cancellation notice, if sent by mail, is effective when deposited in the mail properly addressed with proper postage.
- 7. A cancellation notice need not take any particular form and, however expressed, it is effective if it shows that the student no longer wishes to be bound by the Enrollment Agreement.
- 8. If an enrollment is cancelled, the school will refund any money paid by the student, less a registration/administration fee not to exceed \$150.00, & less deductions for equipment not returned in good condition, within 45 days after the notice of cancellation is received. Textbooks and Chromebooks which have been opened (e.g. shrink wrap removed, or removed from their original packaging) are not returnable and cannot be refunded, regardless of condition.
- Any registration fee is non-refundable if the cancellation request is received more than 3 days after signing the enrollment agreement.
- 10. Upon cancellation, if the student has received Federal Student Financial Aid funds, the student is entitled to a refund of monies not paid from Federal Student Financial Aid program funds.



School Performance Fact Sheet Calendar Years 2020 & 2021

Educational Program: Medical Office Administration Program Length: 9 months

On-Time Completion Rates (Graduation Rates)

Includes data for the two calendar years prior to reporting.

Calendar Year	Number of Students Who Began the Program	Students Available for Graduation	Number of On- Time Graduates	On-Time Completion Rate
2020	26	26	14	54%
2021	14	14	6	43%

Student's Initials	: Date:	
Initial only after	you have had sufficient tin	ne to read and understand the information.

Students Completing Within 150% of the Published Program Length

Calendar	Number of Students	Students Available	150% Graduates	150% Completion
Year	Who Began the Program	for Graduation		Rate
2020	26	26	17	65%
2021	14	14	8	57%

Student's Initials:	Date:	
Initial only after you hav	e had sufficient time to read a	nd understand the information.

Job Placement Rates (includes data for the two calendar years prior to reporting)

Calendar Year	Number of Students Who Began the Program	Number of Graduates	Graduates Available for Employment	Graduates Employed in the Field	Placement Rate % Employed in the Field
2020	26	17	17	13	77%
2021	14	9	9	8	89%

The following information is available upon request from the Career Services Department or Campus Director: a list of the employment positions determined to be within this program's field of study, and used to calculate job placement rates.



Gainfully Employed Categories (includes data for the two calendar years prior to reporting)

Part-Time vs. Full-Time Employment

Calendar Year	Graduate Employed in the Field 20-29 Hours Per Week	Graduates Employed in the Field at Least 30 Hours Per Week	Total Graduates Employed in the Field
2020	1	12	13
2021	0	8	8

Single Position vs. Concurrent Aggregated Position

Calendar Year	Graduates Employed in the Field in a Single Position	Graduates Employed in the Field in Concurrent Aggregated Positions	Total Graduates Employed in the Field
2020	13	0	13
2021	8	0	8

Self-Employed / Freelance Position

Calendar Year	Graduates Employed who are Self Employed or Working Freelance	Total Graduates Employed in the Field
2020	0	13
2021	0	8

Institution Employment

Calendar	Graduates Employed in the Field who are Employed by the	Total Graduates
Year	Institution, an Employer Owned by the Institution, or an	Employed in the
	Employer who Shares Ownership with the Institution	Field
2020	0	13
2021	0	8

Student's Initials:	Date:

Initial only after you have had sufficient time to read and understand the information



License Examination Pass Rates (includes data for the two calendar year prior to reporting)

Calendar Year	Number of Graduates in Calendar Year	Number of Graduates Taking Exam	Number Who Passed First Available Exam	Number Who Failed First Available Exam	Pass Rate	
2020	**	**	**	**	**	
2021	**	**	**	**	**	
**This progr	**This program does not lead to employment requiring licensure.					

Student's Initials: Date: _____ Initial only after you have had sufficient time to read and understand the information. Salary and Wage Information (includes data for the two calendar years prior to reporting) Graduates Graduates \$20,001 \$25,001 \$30,001 \$35,001 \$40,001 No Salary Calendar **Employed** in Information Available for Year **Employment** Field \$25,000 \$30,000 \$35,000 | \$40,000 | \$45,000 Reported 17 13 0 2 10 1 0 2020 0 2 4 1 0 2021 9 8 0 1 A list of sources used to substantiate salary disclosures is available from the school. This information can be obtained upon request from the Career Services Department or Campus Director. Student's Initials: Date: _____ Initial only after you have had sufficient time to read and understand the information. **Cost of Education Program** Total charges for the program for students completing on-time in 2020: \$12,695.00. Additional charges may be incurred if the program is not completed on-time. Total charges for the program for students completing on-time in 2021: \$12,702.00. Additional charges may be incurred if the program is not completed on-time. Date: ____ Student's Initials: _____ Initial only after you have had sufficient time to read and understand the information.



Federal Student Loan Debt

Calendar	Most recent three	The average amount	The percentage of	The percentage of
Year	year cohort default	of federal student loan	graduates in	enrolled students in
	rate, as reported by	debt of 2020/2021	2020/2021 who took	2020/2021 receiving
	the United State	graduates who took	out federal student	federal student
	Department of	out federal student	loans to pay for this	loans to pay for this
	Education ¹	loans at this institution	program	program
2020	6.7%	\$6,730	94%	85%
2021	1.1%	\$6,435	100%	93%

¹The percentage of students who defaulted on their federal student loans is called the Cohort Default Rate (CDR). It shows the percentage of this school's students who were more than 270 days (9 months) behind on their federal student loans within three years of when the first payment was due. This is the most recent CDR reported by the U.S. Department of Education for the OPEID of this institution.

This fact sheet is filed with the Bureau for Private Postsecondary Education. Regardless of any information you may have relating to completion rates, placement rates, starting salaries, or license exam passage rates, this fact sheet contains the information as calculated pursuant to state law.

Any questions a student may have regarding this fact sheet that have not been satisfactorily answered by the institution may be directed to the Bureau for Private Postsecondary Education at 1747 N. Market Blvd. Ste 225 Sacramento, CA 95834 or P.O. Box 980818, West Sacramento, CA 95798-0818, www.bppe.ca.gov, toll-free phone number (888) 370-7589 or fax (916) 263-1897.

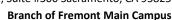
Student Name – Print		
Student Signature	Date	
School Official	 Date	





Definitions:

- "Number of Students Who Began the Program" means the number of students who began a program who were scheduled to complete the program within 100% of the published program length within the reporting calendar year and excludes all students who cancelled during the cancellation period.
- "Students Available for Graduation" is the number of students who began the program minus the number of students who have died, been incarcerated, or been called to active military duty.
- "Number of On-time Graduates" is the number of students who completed the program within 100% of the published program length within the reporting calendar year.
- "On-time Completion Rate" is the number of on-time graduates divided by the number of students available for graduation.
- "150% Graduates" is the number of students who completed the program within 150% of the program length (includes on-time graduates).
- "150% Completion Rate" is the number of students who completed the program in the reported calendar year within 150% of the published program length, including on-time graduates, divided by the number of students available for graduation.
- "Graduates Available for Employment" means the number of graduates minus the number of graduates unavailable for employment.
- "Graduates Unavailable for Employment" means the graduates who, after graduation, die, become
 incarcerated, are called to active military duty, are international students that leave the United States or
 do not have a visa allowing employment in the United States, or are continuing their education in an
 accredited or bureau-approved postsecondary institution.
- "Graduates Employed in the Field" means graduates who beginning within six months after a student
 completes the applicable educational program are gainfully employed, whose employment has been
 reported, and for whom the institution has documented verification of employment. For occupations for
 which the state requires passing an examination, the six months period begins after the announcement of
 the examination results for the first examination available after a student completes an applicable
 educational program.
- "Placement Rate Employed in the Field" is calculated by dividing the number of graduates gainfully employed in the field by the number of graduates available for employment.
- "Number of Graduates Taking Exam" is the number of graduates who took the first available exam in the reported calendar year.
- "First Available Exam Date" is the date for the first available exam after a student completed a program.
- "Passage Rate" is calculated by dividing the number of graduates who passed the exam by the number of graduates who took the reported licensing exam.
- "Number Who Passed First Available Exam" is the number of graduates who took and passed the first available licensing exam after completing the program.
- "Salary" is as reported by graduate or graduate's employer.
- "No Salary Information Reported" is the number of graduates for whom, after making reasonable attempts, the school was not able to obtain salary information.





STUDENT'S RIGHT TO CANCEL

- 1. The student has the right to cancel and obtain a refund of charges paid through attendance at the first class session, or the seventh (7th) day after enrollment, whichever is later.
- 2. "Enrollment" as stated in No. 1 above is defined as the execution of an enrollment agreement signed by all required parties.
- 3. To provide all students in the same class with equal time to cancel after beginning the educational program and to comply with the California Bureau for Private Postsecondary Education (BPPE) requirement in No. 1 above, the College extends the cancellation period and requires that students exercise the right to cancel by the seventh (7th) calendar day after their scheduled program start date.
- 4. Students may withdraw from the School at any time after the cancellation period & receive a pro rata refund if they have completed 60 percent or less of the scheduled days in their program's current payment period through the last day of attendance. The refund will be less a registration or administration fee not to exceed \$150.00. If a Student has completed more than 60 percent of the period of attendance for which the Student was charged, the tuition is considered earned & the Student will not receive a refund.
- 5. Cancellation shall occur when the student provides notice of cancellation at the address of their respective campus. This can be communicated by mail, email or hand delivery.
- 6. A cancellation notice, if sent by mail, is effective when deposited in the mail properly addressed with proper postage.
- 7. A cancellation notice need not take any particular form and, however expressed, it is effective if it shows that the student no longer wishes to be bound by the Enrollment Agreement.
- 8. If an enrollment is cancelled, the school will refund any money paid by the student, less a registration/administration fee not to exceed \$150.00, & less deductions for equipment not returned in good condition, within 45 days after the notice of cancellation is received. Textbooks and Chromebooks which have been opened (e.g. shrink wrap removed, or removed from their original packaging) are not returnable and cannot be refunded, regardless of condition.
- 9. Any registration fee is non-refundable if the cancellation request is received more than 3 days after signing the enrollment agreement.
- 10. Upon cancellation, if the student has received Federal Student Financial Aid funds, the student is entitled to a refund of monies not paid from Federal Student Financial Aid program funds.



School Performance Fact Sheet Calendar Years 2020 & 2021

Educational Program: Vocational Nursing **Program Lengths:** 1620 Hours

On-Time Completion Rates (Graduation Rates)

Includes data for the two calendar years prior to reporting.

Calendar Year	Number of Students Who Began the Program	Students Available for Graduation	Number of On- Time Graduates	On-Time Completion Rate
2020	255	255	165	65%
2021	288	288	147	51%

Student's Initials:	Date:	
Initial only after you have had s	fficient time to read and understand the informa	ation

Students Completing Within 150% of the Published Program Length

Calendar	Number of Students	Students Available	150% Graduates	150% Completion
Year	Who Began the Program	for Graduation		Rate
2020	255	255	198	78%
2021	288	288	170	59%

Student's Initials:	Date:	
Initial only after you have	had sufficient time to read a	and understand the information.

Job Placement Rates (includes data for the two calendar years prior to reporting)

Calendar Year	Number of Students Who Began the Program	Number of Graduates	Graduates Available for Employment	Graduates Employed in the Field	Placement Rate % Employed in the Field
2020	255	202	199	122	61%
2021	288	193	175	112	64%

The following information is available upon request from the Career Services Department or Campus Director: a list of the employment positions determined to be within this program's field of study, and used to calculate job placement rates.



Gainfully Employed Categories (includes data for the two calendar years prior to reporting)

Part-Time vs. Full-Time Employment

Calendar Year	Graduate Employed in the Field 20-29 Hours Per Week	Graduates Employed in the Field at Least 30 Hours Per Week	Total Graduates Employed in the Field
2020	5	117	122
2021	6	106	112

Single Position vs. Concurrent Aggregated Position

Calendar Year	Graduates Employed in the Field in a Single Position	Graduates Employed in the Field in Concurrent Aggregated Positions	Total Graduates Employed in the Field
2020	122	0	122
2021	112	0	112

Self-Employed / Freelance Position

Calendar	Graduates Employed who are Self Employed	Total Graduates Employed in the
Year	or Working Freelance	Field
2020	0	122
2021	0	112

Institution Employment

Calendar Year	Graduates Employed in the Field who are Employed by the Institution, an Employer Owned by the Institution, or an Employer who Shares Ownership with the Institution	Total Graduates Employed in the Field
2020	0	122
2021	0	112

Student's Initials:	Date:
---------------------	-------

Initial only after you have had sufficient time to read and understand the information



License Examination Pass Rates (includes data for the two calendar year prior to reporting)

Calendar Year	Number of Graduates in Calendar Year	Number of Graduates Taking Exam	Number Who Passed First Available Exam	Number Who Failed First Available Exam	Pass Rate
2020	202	180	172	8	96%
2021	183	161	161	0	100%

Licensure examination passage data is not available from the state agency administering the examination. We are unable to collect data from 22 graduates.

Student's Initials:	Date:	
Initial only after you have	e had sufficient time to read	and understand the information.

Salary and Wage Information (includes data for the two calendar years prior to reporting)

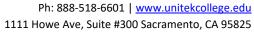
Calendar Year	Graduates Available for Employment	Graduates Employed in Field	\$40,001	\$45,001 - \$50,000	\$50,001 - \$55,000	\$55,001 - \$60,000	\$60,001 - \$65,000
2020	202	122	2	10	47	30	8
2021	175	112	0	1	6	21	28

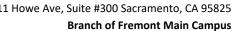
Calendar Year	Graduates Available for Employment	Graduates Employed in Field	\$65,001 - \$70,000	\$70,001 - \$75,000	\$75,001 - \$80,000	\$80,001 - \$85,000	\$85,001 - \$90,000
2020	202	122	3	1	0	11	0
2021	175	112	15	13	2	15	3

Calendar Year	Graduates Available for Employment	Graduates Employed in Field	\$90,001 - \$95,000	\$95,001 - \$100,000	\$100,000 +	No Salary Information Reported
2020	202	122	1	0	1	8
2021	175	112	1	1	0	6

A list of sources used to substantiate salary disclosures is available from the school. This information can be obtained upon request from the Career Services Department or Campus Director.

Student's Initials: _	Date:	-
Initial only after you	u have had sufficient time to read and u	inderstand the information







Cost of Education Program

Total charges for the program for students completing on-time in 2020: \$35,384.00. Additional charges may be incurred if the program is not completed on-time.

Total charges for the program for students completing	on-time in 2021: \$35	,401.00. Additional	charges may
be incurred if the program is not completed on-time.			

Student's Initials:	Date:	
Initial only after you have I	had sufficient time to read a	nd understand the information.



Federal Student Loan Debt

Calendar	Most recent three	The average	The percentage of	The percentage of
Year	year cohort	amount of federal	graduates in	enrolled students in
	default rate, as	student loan debt	2020/2021 who took	2020/2021 receiving
	reported by the	of 2020/2021	out federal student	federal student
	United State	graduates who	loans to pay for this	loans to pay for this
	Department of	took out federal	program	program
	Education ¹	student loans at		
		this institution		
2020	6.7%	\$16,623	89%	87%
2021	1.1%	\$16,601	91%	83%

¹The percentage of students who defaulted on their federal student loans is called the Cohort Default Rate (CDR). It shows the percentage of this school's students who were more than 270 days (9 months) behind on their federal student loans within three years of when the first payment was due. This is the most recent CDR reported by the U.S. Department of Education for the OPEID of this institution.

This fact sheet is filed with the Bureau for Private Postsecondary Education. Regardless of any information you may have relating to completion rates, placement rates, starting salaries, or license exam passage rates, this fact sheet contains the information as calculated pursuant to state law.

Any questions a student may have regarding this fact sheet that have not been satisfactorily answered by the institution may be directed to the Bureau for Private Postsecondary Education at 1747 N. Market Blvd. Ste 225 Sacramento, CA 95834 or P.O. Box 980818, West Sacramento, CA 95798-0818, www.bppe.ca.gov, toll-free phone number (888) 370-7589 or fax (916) 263-1897.

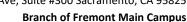
Student Name – Print	_	
Student Signature		
School Official		





Definitions:

- "Number of Students Who Began the Program" means the number of students who began a program who were scheduled to complete the program within 100% of the published program length within the reporting calendar year and excludes all students who cancelled during the cancellation period.
- "Students Available for Graduation" is the number of students who began the program minus the number of students who have died, been incarcerated, or been called to active military duty.
- "Number of On-time Graduates" is the number of students who completed the program within 100% of the published program length within the reporting calendar year.
- "On-time Completion Rate" is the number of on-time graduates divided by the number of students available for graduation.
- "150% Graduates" is the number of students who completed the program within 150% of the program length (includes on-time graduates).
- "150% Completion Rate" is the number of students who completed the program in the reported calendar year within 150% of the published program length, including on-time graduates, divided by the number of students available for graduation.
- "Graduates Available for Employment" means the number of graduates minus the number of graduates unavailable for employment.
- "Graduates Unavailable for Employment" means the graduates who, after graduation, die, become incarcerated, are called to active military duty, are international students that leave the United States or do not have a visa allowing employment in the United States, or are continuing their education in an accredited or bureau-approved postsecondary institution.
- "Graduates Employed in the Field" means graduates who beginning within six months after a student
 completes the applicable educational program are gainfully employed, whose employment has been
 reported, and for whom the institution has documented verification of employment. For occupations for
 which the state requires passing an examination, the six months period begins after the announcement of
 the examination results for the first examination available after a student completes an applicable
 educational program.
- "Placement Rate Employed in the Field" is calculated by dividing the number of graduates gainfully employed in the field by the number of graduates available for employment.
- "Number of Graduates Taking Exam" is the number of graduates who took the first available exam in the reported calendar year.
- "First Available Exam Date" is the date for the first available exam after a student completed a program.
- "Passage Rate" is calculated by dividing the number of graduates who passed the exam by the number of graduates who took the reported licensing exam.
- "Number Who Passed First Available Exam" is the number of graduates who took and passed the first available licensing exam after completing the program.
- "Salary" is as reported by graduate or graduate's employer.
- "No Salary Information Reported" is the number of graduates for whom, after making reasonable attempts, the school was not able to obtain salary information.





STUDENT'S RIGHT TO CANCEL

- 1. The student has the right to cancel and obtain a refund of charges paid through attendance at the first class session, or the seventh (7th) day after enrollment, whichever is later.
- 2. "Enrollment" as stated in No. 1 above is defined as the execution of an enrollment agreement signed by all required parties.
- 3. To provide all students in the same class with equal time to cancel after beginning the educational program and to comply with the California Bureau for Private Postsecondary Education (BPPE) requirement in No. 1 above, the College extends the cancellation period and requires that students exercise the right to cancel by the seventh (7th) calendar day after their scheduled program start date.
- 4. Students may withdraw from the School at any time after the cancellation period & receive a pro rata refund if they have completed 60 percent or less of the scheduled days in their program's current payment period through the last day of attendance. The refund will be less a registration or administration fee not to exceed \$150.00. If a Student has completed more than 60 percent of the period of attendance for which the Student was charged, the tuition is considered earned & the Student will not receive a refund.
- 5. Cancellation shall occur when the student provides notice of cancellation at the address of their respective campus. This can be communicated by mail, email or hand delivery.
- 6. A cancellation notice, if sent by mail, is effective when deposited in the mail properly addressed with proper postage.
- 7. A cancellation notice need not take any particular form and, however expressed, it is effective if it shows that the student no longer wishes to be bound by the Enrollment Agreement.
- 8. If an enrollment is cancelled, the school will refund any money paid by the student, less a registration/administration fee not to exceed \$150.00, & less deductions for equipment not returned in good condition, within 45 days after the notice of cancellation is received. Textbooks and Chromebooks which have been opened (e.g. shrink wrap removed, or removed from their original packaging) are not returnable and cannot be refunded, regardless of condition.
- 9. Any registration fee is non-refundable if the cancellation request is received more than 3 days after signing the enrollment agreement.
- 10. Upon cancellation, if the student has received Federal Student Financial Aid funds, the student is entitled to a refund of monies not paid from Federal Student Financial Aid program funds.





School Performance Fact Sheet Calendar Years 2020 & 2021

Educational Program: Vocational Nursing Prerequisite Course Program Length: 1 month

On-Time Completion Rates (Graduation Rates)

Includes data for the two calendar years prior to reporting.

Calendar Year	Number of Students Who Began the Program	Students Available for Graduation	Number of On- Time Graduates	On-Time Completion Rate
2020	412	412	384	93%
2021	420	420	376	90%

Year	Who Began the Program	for Graduation	Time Graduates	Completion Rate
2020	412	412	384	93%
2021	420	420	376	90%

ate:
)

Initial only after you have had sufficient time to read and understand the information.

Students Completing Within 150% of the Published Program Length

Calendar	Number of Students	Students Available	150% Graduates	150% Completion
Year	Who Began the Program	for Graduation		Rate
2020	412	412	384	93%
2021	420	420	376	90%

Student's Initials:	Date:

Initial only after you have had sufficient time to read and understand the information.

Job Placement Rates (includes data for the two calendar years prior to reporting)

Calendar Year	Number of Students Who Began the Program	Number of Graduates	Graduates Available for Employment	Graduates Employed in the Field	Placement Rate % Employed in the Field
2020	412	385	385	0	0
2021	420	376	376	0	0

As an avocational course required for admission to the Vocational Nursing program, this course does not lead to employment. The following information is available upon request from the Career Services Department or Campus Director: a list of the employment positions determined to be within this program's field of study, and used to calculate job placement rates.



Gainfully Employed Categories (includes data for the two calendar years prior to reporting)

Part-Time vs. Full-Time Employment

Calendar Year	Graduate Employed in the Field 20-29 Hours Per Week	Graduates Employed in the Field at Least 30 Hours Per Week	Total Graduates Employed in the Field
2020	0	0	0
2021	0	0	0

Single Position vs. Concurrent Aggregated Position

Calendar Year	Graduates Employed in the Field in a Single Position	Graduates Employed in the Field in Concurrent Aggregated Positions	Total Graduates Employed in the Field
2020	0	0	0
2021	0	0	0

Self-Employed / Freelance Position

Calendar Year	Graduates Employed who are Self Employed or Working Freelance	Total Graduates Employed in the Field		
I Cai	of working ricelance	riciu		
2020	0	0		
2021	0	0		

Institution Employment

Calendar	Graduates Employed in the Field who are Employed by the	Total Graduates
Year	Institution, an Employer Owned by the Institution, or an	Employed in the
	Employer who Shares Ownership with the Institution	Field
2020	0	0
2021	0	0

Student's Initials:	Date:	
Initial only after you have h	had sufficient time to read	d and understand the information



<u>License Examination Pass Rates (includes data for the two calendar year prior to reporting)</u>

Calendar Year	Number of Graduates in Calendar Year	Number of Graduates Taking Exam	Number Who Passed First Available Exam	Number Who Failed First Available Exam	Pass Rate
2020	**	**	**	**	**
2021	**	**	**	**	**

2021	<i>ተ</i> ተ	ት ተ		**		**	* *
his progr	am does not lead	d to employmer	nt requiring	g licensure.			
dent's In	itials:	Date: _					
ial only a	fter you have ha	d sufficient tim	e to read a	and unders	tand the i	nformation	1.
	Naga Informat	ion lindudos	data for	th t .			or to reportin
ary and v	Nage Informat		aata jor				or to reporting
Calendar	Graduates	Graduates	\$20,001	\$25,001	\$30,001	\$35,001	No Salary
Year	Available for	Employed in	-	-	-	-	Information
	Employment	Field	\$25,000	. ,		. ,	Reported
2020	385	0	0	0	0	0	0
2021	376 onal course require	0	0	0	0	0	0
	itials: fter you have ha				tand the i	nformation	ı .
		Cost c	of Educati	ion Progr	<u>am</u>		
_	for the program e program is not o			-time in 20	20: \$1,655.	00. Additio	nal charges may
•	s for the progran ne program is not			on-time in	2020: \$1,6	556.00. Ad	ditional charges
tudent's In	itials:	Date: _					
nitial only a	fter you have ha	ıd sufficient tim	e to read a	and unders	tand the i	nformation	•
iciai oiliy a	itei you nave na	a Juincient till	ic to read a	and unders	tana the li	oi iiiatioii	1.



Federal Student Loan Debt

Calendar	Most recent three	The average amount	The percentage of	The percentage of
Year	year cohort default	of federal student	graduates in	enrolled students
	rate, as reported by	loan debt of	2020/2021 who	in 2020/2021
	the United State	2020/2021 graduates	took out federal	receiving federal
	Department of	who took out federal	student loans to	student loans to
	Education ¹	student loans at this	pay for this	pay for this
		institution	program	program
2020	6.7%	\$0	0%	0%
2021	1.1%	\$0	0%	0%

¹The percentage of students who defaulted on their federal student loans is called the Cohort Default Rate (CDR). It shows the percentage of this school's students who were more than 270 days (9 months) behind on their federal student loans within three years of when the first payment was due. This is the most recent CDR reported by the U.S. Department of Education for the OPEID of this institution.

This fact sheet is filed with the Bureau for Private Postsecondary Education. Regardless of any information you may have relating to completion rates, placement rates, starting salaries, or license exam passage rates, this fact sheet contains the information as calculated pursuant to state law.

Any questions a student may have regarding this fact sheet that have not been satisfactorily answered by the institution may be directed to the Bureau for Private Postsecondary Education at 1747 N. Market Blvd. Ste 225 Sacramento, CA 95834 or P.O. Box 980818, West Sacramento, CA 95798-0818, www.bppe.ca.gov, toll-free phone number (888) 370-7589 or fax (916) 263-1897.

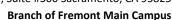
Student Name – Print	-	
Student Signature	Date	
 School Official	 Date	





Definitions:

- "Number of Students Who Began the Program" means the number of students who began a program who were scheduled to complete the program within 100% of the published program length within the reporting calendar year and excludes all students who cancelled during the cancellation period.
- "Students Available for Graduation" is the number of students who began the program minus the number of students who have died, been incarcerated, or been called to active military duty.
- "Number of On-time Graduates" is the number of students who completed the program within 100% of the published program length within the reporting calendar year.
- "On-time Completion Rate" is the number of on-time graduates divided by the number of students available for graduation.
- "150% Graduates" is the number of students who completed the program within 150% of the program length (includes on-time graduates).
- "150% Completion Rate" is the number of students who completed the program in the reported calendar year within 150% of the published program length, including on-time graduates, divided by the number of students available for graduation.
- "Graduates Available for Employment" means the number of graduates minus the number of graduates unavailable for employment.
- "Graduates Unavailable for Employment" means the graduates who, after graduation, die, become
 incarcerated, are called to active military duty, are international students that leave the United States or
 do not have a visa allowing employment in the United States, or are continuing their education in an
 accredited or bureau-approved postsecondary institution.
- "Graduates Employed in the Field" means graduates who beginning within six months after a student
 completes the applicable educational program are gainfully employed, whose employment has been
 reported, and for whom the institution has documented verification of employment. For occupations for
 which the state requires passing an examination, the six months period begins after the announcement of
 the examination results for the first examination available after a student completes an applicable
 educational program.
- "Placement Rate Employed in the Field" is calculated by dividing the number of graduates gainfully employed in the field by the number of graduates available for employment.
- "Number of Graduates Taking Exam" is the number of graduates who took the first available exam in the reported calendar year.
- "First Available Exam Date" is the date for the first available exam after a student completed a program.
- "Passage Rate" is calculated by dividing the number of graduates who passed the exam by the number of graduates who took the reported licensing exam.
- "Number Who Passed First Available Exam" is the number of graduates who took and passed the first available licensing exam after completing the program.
- "Salary" is as reported by graduate or graduate's employer.
- "No Salary Information Reported" is the number of graduates for whom, after making reasonable attempts, the school was not able to obtain salary information.





STUDENT'S RIGHT TO CANCEL

- 1. The student has the right to cancel and obtain a refund of charges paid through attendance at the first class session, or the seventh (7th) day after enrollment, whichever is later.
- 2. "Enrollment" as stated in No. 1 above is defined as the execution of an enrollment agreement signed by all required parties.
- 3. To provide all students in the same class with equal time to cancel after beginning the educational program and to comply with the California Bureau for Private Postsecondary Education (BPPE) requirement in No. 1 above, the College extends the cancellation period and requires that students exercise the right to cancel by the seventh (7th) calendar day after their scheduled program start date.
- 4. Students may withdraw from the School at any time after the cancellation period & receive a pro rata refund if they have completed 60 percent or less of the scheduled days in their program's current payment period through the last day of attendance. The refund will be less a registration or administration fee not to exceed \$150.00. If a Student has completed more than 60 percent of the period of attendance for which the Student was charged, the tuition is considered earned & the Student will not receive a refund.
- 5. Cancellation shall occur when the student provides notice of cancellation at the address of their respective campus. This can be communicated by mail, email or hand delivery.
- 6. A cancellation notice, if sent by mail, is effective when deposited in the mail properly addressed with proper postage.
- 7. A cancellation notice need not take any particular form and, however expressed, it is effective if it shows that the student no longer wishes to be bound by the Enrollment Agreement.
- 8. If an enrollment is cancelled, the school will refund any money paid by the student, less a registration/administration fee not to exceed \$150.00, & less deductions for equipment not returned in good condition, within 45 days after the notice of cancellation is received. Textbooks and Chromebooks which have been opened (e.g. shrink wrap removed, or removed from their original packaging) are not returnable and cannot be refunded, regardless of condition.
- 9. Any registration fee is non-refundable if the cancellation request is received more than 3 days after signing the enrollment agreement.
- 10. Upon cancellation, if the student has received Federal Student Financial Aid funds, the student is entitled to a refund of monies not paid from Federal Student Financial Aid program funds.



School Performance Fact Sheet Calendar Years 2020 & 2021

Educational Program: Bachelor of Science in Nursing Program Lengths: 36 months

This program is new, therefore the number of students who graduate, the number who gain employment, and the salaries earned after finishing the program are unknown at this time. Information regarding general salary and placement statistics may be available from government sources or from the institution but is not equivalent to actual performance data. Data for this program is expected to be available for reporting as of 12/1/2025.

On-Time Completion Rates (Graduation Rates)

Includes data for the two calendar years prior to reporting.

Calendar	Number of Students	Students Available	Number of On-	On-Time
Year	Who Began the Program	for Graduation	Time Graduates	Completion Rate
2020	0	0	0	0
2021	0	0	0	0

Student's Initials:	Date:
Initial only after you have had suffici	ent time to read and understand the information.

Students Completing Within 150% of the Published Program Length

Calendar Year	Number of Students Who Began the Program	Students Available for Graduation	150% Graduates	150% Completion Rate
2020	0	0	0	0
2021	0	0	0	0

Student's Initials:	Date:

Initial only after you have had sufficient time to read and understand the information.



Job Placement Rates (includes data for the two calendar years prior to reporting)

Calendar Year	Number of Students Who Began the Program	Number of Graduates	Graduates Available for Employment	Graduates Employed in the Field	Placement Rate % Employed in the Field
2020	0	0	0	0	0
2021	0	0	0	0	0

The following information is available upon request from the Career Services Department or Campus Director: a list of the employment positions determined to be within this program's field of study, and used to calculate job placement rates.





Gainfully Employed Categories (includes data for the two calendar years prior to reporting)

Part-Time vs. Full-Time Employment

Calendar Year	Graduate Employed in the Field 20-29 Hours Per Week	Graduates Employed in the Field at Least 30 Hours Per Week	Total Graduates Employed in the Field
2020	0	0	0
2021	0	0	0

Single Position vs. Concurrent Aggregated Position

Calendar Year	Graduates Employed in the Field in a Single Position	Graduates Employed in the Field in Concurrent Aggregated Positions	Total Graduates Employed in the Field
2020	0	0	0
2021	0	0	0

Self-Employed / Freelance Position

Calendar Year	Graduates Employed who are Self Employed or Working Freelance	Total Graduates Employed in the Field
2020	0	0
2021	0	0

Institution Employment

Calendar	Graduates Employed in the Field who are Employed by the	Total Graduates
Year	Institution, an Employer Owned by the Institution, or an Employer who Shares Ownership with the Institution	Employed in the Field
2020	0	0
2021	0	0

Initial only after you have had sufficient time to read and understand the information



License Examination Pass Rates (includes data for the two calendar year prior to reporting)

Calendar Year	Number of Graduates in Calendar Year	Number of Graduates Taking Exam	Number Who Passed First Available Exam	Number Who Failed First Available Exam	Pass Rate
2020	0	0	0	0	0
2021	0	0	0	0	0

Licensure examination passage data is not available from the state agency administering the examination. We are unable to collect data from 0 graduates

are unable to	o collect data fro	m 0 graduates.						
Student's Ini	itials:	Date:						
·	fter you have ha Vage Informat							<u>a)</u>
Calendar Year	Graduates Available for Employment	Graduates Employed in Field	\$20,001 - \$25,000	-	-	\$45,001 - \$50,000	No Salary Information Reported	
2020	0	0	0	0	0	0	0	
2021	0	0	0	0	0	0	0	
	itials:				tand the ir	nformation	•	
		Cost o	f Educati	on Progr	<u>am</u>			
_	s for the progran ne program is not			on-time in	2020: \$0.0	0. Addition	al charges may	be
_	s for the progran ne program is not			on-time in	2021: \$0.0	00. Additio	nal charges may	/ be
Student's Ini	itials:	Date:						
Initial only a	fter you have ha	d sufficient tim	e to read a	nd unders	tand the ir	nformation		



Federal Student Loan Debt

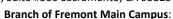
Calendar Years	Most recent three year cohort default rate, as reported by the United State Department of Education ¹	The average amount of federal student loan debt of 2020/2021 graduates who took out federal student loans at this institution	The percentage of graduates in 2020/2021 who took out federal student loans to pay for this program	The percentage of enrolled students in 2020/2021 receiving federal student loans to pay for this program
2020	6.7%	\$0	0%	0%
2021	1.1%	\$0	0%	0%

¹The percentage of students who defaulted on their federal student loans is called the Cohort Default Rate (CDR). It shows the percentage of this school's students who were more than 270 days (9 months) behind on their federal student loans within three years of when the first payment was due. This is the most recent CDR reported by the U.S. Department of Education for the OPEID of this institution.

This fact sheet is filed with the Bureau for Private Postsecondary Education. Regardless of any information you may have relating to completion rates, placement rates, starting salaries, or license exam passage rates, this fact sheet contains the information as calculated pursuant to state law.

Any questions a student may have regarding this fact sheet that have not been satisfactorily answered by the institution may be directed to the Bureau for Private Postsecondary Education at 1747 N. Market Blvd. Ste 225 Sacramento, CA 95834 or P.O. Box 980818, West Sacramento, CA 95798-0818, www.bppe.ca.gov, toll-free phone number (888) 370-7589 or fax (916) 263-1897.

Student Name – Print		
Student Signature	Date	
School Official	 Date	





Definitions:

- "Number of Students Who Began the Program" means the number of students who began a program who were scheduled to complete the program within 100% of the published program length within the reporting calendar year and excludes all students who cancelled during the cancellation period.
- "Students Available for Graduation" is the number of students who began the program minus the number of students who have died, been incarcerated, or been called to active military duty.
- "Number of On-time Graduates" is the number of students who completed the program within 100% of the published program length within the reporting calendar year.
- "On-time Completion Rate" is the number of on-time graduates divided by the number of students available for graduation.
- "150% Graduates" is the number of students who completed the program within 150% of the program length (includes on-time graduates).
- "150% Completion Rate" is the number of students who completed the program in the reported calendar year within 150% of the published program length, including on-time graduates, divided by the number of students available for graduation.
- "Graduates Available for Employment" means the number of graduates minus the number of graduates unavailable for employment.
- "Graduates Unavailable for Employment" means the graduates who, after graduation, die, become
 incarcerated, are called to active military duty, are international students that leave the United States or
 do not have a visa allowing employment in the United States, or are continuing their education in an
 accredited or bureau-approved postsecondary institution.
- "Graduates Employed in the Field" means graduates who beginning within six months after a student
 completes the applicable educational program are gainfully employed, whose employment has been
 reported, and for whom the institution has documented verification of employment. For occupations for
 which the state requires passing an examination, the six months period begins after the announcement of
 the examination results for the first examination available after a student completes an applicable
 educational program.
- "Placement Rate Employed in the Field" is calculated by dividing the number of graduates gainfully employed in the field by the number of graduates available for employment.
- "Number of Graduates Taking Exam" is the number of graduates who took the first available exam in the reported calendar year.
- "First Available Exam Date" is the date for the first available exam after a student completed a program.
- "Passage Rate" is calculated by dividing the number of graduates who passed the exam by the number of graduates who took the reported licensing exam.
- "Number Who Passed First Available Exam" is the number of graduates who took and passed the first available licensing exam after completing the program.
- "Salary" is as reported by graduate or graduate's employer.
- "No Salary Information Reported" is the number of graduates for whom, after making reasonable attempts, the school was not able to obtain salary information.





STUDENT'S RIGHT TO CANCEL

- 1. The student has the right to cancel and obtain a refund of charges paid through attendance at the first class session, or the seventh (7th) day after enrollment, whichever is later.
- 2. "Enrollment" as stated in No. 1 above is defined as the execution of an enrollment agreement signed by all required parties.
- 3. To provide all students in the same class with equal time to cancel after beginning the educational program and to comply with the California Bureau for Private Postsecondary Education (BPPE) requirement in No. 1 above, the College extends the cancellation period and requires that students exercise the right to cancel by the seventh (7th) calendar day after their scheduled program start date.
- 4. Students may withdraw from the School at any time after the cancellation period & receive a pro rata refund if they have completed 60 percent or less of the scheduled days in their program's current payment period through the last day of attendance. The refund will be less a registration or administration fee not to exceed \$150.00. If a Student has completed more than 60 percent of the period of attendance for which the Student was charged, the tuition is considered earned & the Student will not receive a refund.
- 5. Cancellation shall occur when the student provides notice of cancellation at the address of their respective campus. This can be communicated by mail, email or hand delivery.
- 6. A cancellation notice, if sent by mail, is effective when deposited in the mail properly addressed with proper postage.
- 7. A cancellation notice need not take any particular form and, however expressed, it is effective if it shows that the student no longer wishes to be bound by the Enrollment Agreement.
- 8. If an enrollment is cancelled, the school will refund any money paid by the student, less a registration/administration fee not to exceed \$150.00, & less deductions for equipment not returned in good condition, within 45 days after the notice of cancellation is received. Textbooks and Chromebooks which have been opened (e.g. shrink wrap removed, or removed from their original packaging) are not returnable and cannot be refunded, regardless of condition.
- 9. Any registration fee is non-refundable if the cancellation request is received more than 3 days after signing the enrollment agreement.
- 10. Upon cancellation, if the student has received Federal Student Financial Aid funds, the student is entitled to a refund of monies not paid from Federal Student Financial Aid program funds.



School Performance Fact Sheet Calendar Years 2020 & 2021

Educational Program: Dental Assisting **Program Length:** 10 months

On-Time Completion Rates (Graduation Rates)

Includes data for the two calendar years prior to reporting.

Calendar Year	Number of Students Who Began the Program	Students Available for Graduation	Number of On- Time Graduates	On-Time Completion Rate
2020	24	24	8	33%
2021	17	17	14	82%

2020	24	24	8	33%
2021	17	17	14	82%

Student's Initials: _____ Date: _____

Initial only after you have had sufficient time to read and understand the information.

Students Completing Within 150% of the Published Program Length

Calendar	Number of Students	Students Available	150% Graduates	150% Completion
Year	Who Began the Program	for Graduation		Rate
2020	24	24	17	71%
2021	17	17	15	88%

Student's Initials:	[Date:

Initial only after you have had sufficient time to read and understand the information.

Job Placement Rates (includes data for the two calendar years prior to reporting)

Calendar Year	Number of Students Who Began the Program	Number of Graduates	Graduates Available for Employment	Graduates Employed in the Field	Placement Rate % Employed in the Field
2020	24	21	21	19	91%
2021	17	15	15	13	87%

The following information is available upon request from the Career Services Department or Campus Director: a list of the employment positions determined to be within this program's field of study, and used to calculate job placement rates.



Gainfully Employed Categories (includes data for the two calendar years prior to reporting)

Part-Time vs. Full-Time Employment

Calendar Year	Graduate Employed in the Field 20-29 Hours Per Week	Graduates Employed in the Field at Least 30 Hours Per Week	Total Graduates Employed in the Field
2020	5	14	19
2021	2	11	13

Single Position vs. Concurrent Aggregated Position

Calendar Year	Graduates Employed in the Field in a Single Position	Graduates Employed in the Field in Concurrent Aggregated Positions	Total Graduates Employed in the Field
2020	19	0	19
2021	13	0	13

Self-Employed / Freelance Position

Calendar Year	Graduates Employed who are Self Employed or Working Freelance	Total Graduates Employed in the Field
2020	0	19
2021	0	13

Institution Employment

Calendar Year	Graduates Employed in the Field who are Employed by the Institution, an Employer Owned by the Institution, or an	Total Graduates Employed in the
	Employer who Shares Ownership with the Institution	Field
2020	0	19
2021	0	13

Student's Initials:	Date:

Initial only after you have had sufficient time to read and understand the information

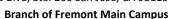


License Examination Pass Rates (includes data for the two calendar year prior to reporting)

Calendar Year	Number of Graduates in Calendar Year	Number of Graduates Taking Exam	Number Who Passed First Available Exam	Number Who Failed First Available Exam	Pass Rate
2020	**	**	**	**	**
2021	**	**	**	**	**

**This program does not lead to employment requiring licensure.

Student's Initials: Date: _____ Initial only after you have had sufficient time to read and understand the information. Salary and Wage Information (includes data for the two calendar years prior to reporting) Graduates Graduates \$30,001 \$35,001 \$40,001 \$45,001 **No Salary** Calendar Available for **Employed** in Information Year **Employment** Field \$35,000 \$40,000 \$45,000 \$50,000 Reported 2020 21 19 5 4 3 1 6 7 2021 15 13 3 3 0 0 A list of sources used to substantiate salary disclosures is available from the school. This information can be obtained upon request from the Career Services Department or Campus Director. Student's Initials: Date: Initial only after you have had sufficient time to read and understand the information. **Cost of Education Program** Total charges for the program for students completing on-time in 2020: \$15,980.00. Additional charges may be incurred if the program is not completed on-time. Total charges for the program for students completing on-time in 2021: \$15,988.00. Additional charges may be incurred if the program is not completed on-time. Date: Student's Initials: _____ Initial only after you have had sufficient time to read and understand the information.





Federal Student Loan Debt

Calendar	Most recent three	The average amount	The percentage of	The percentage of
Year	year cohort default	of federal student loan	graduates in	enrolled students in
	rate, as reported by	debt of 2020/2021	2020/2021 who took	2020/2021 receiving
	the United State	graduates who took	out federal student	federal student
	Department of	out federal student	loans to pay for this	loans to pay for this
	Education ¹	loans at this institution	program	program
2020	6.7%	\$6,697	81%	75%
2021	1.1%	\$8,243	87%	77%

¹The percentage of students who defaulted on their federal student loans is called the Cohort Default Rate (CDR). It shows the percentage of this school's students who were more than 270 days (9 months) behind on their federal student loans within three years of when the first payment was due. This is the most recent CDR reported by the U.S. Department of Education for the OPEID of this institution.

This fact sheet is filed with the Bureau for Private Postsecondary Education. Regardless of any information you may have relating to completion rates, placement rates, starting salaries, or license exam passage rates, this fact sheet contains the information as calculated pursuant to state law.

Any questions a student may have regarding this fact sheet that have not been satisfactorily answered by the institution may be directed to the Bureau for Private Postsecondary Education at 1747 N. Market Blvd. Ste 225 Sacramento, CA 95834 or P.O. Box 980818, West Sacramento, CA 95798-0818, www.bppe.ca.gov, toll-free phone number (888) 370-7589 or fax (916) 263-1897.

Student Name – Print		
Student Signature	Date	
 School Official	 Date	





Definitions:

- "Number of Students Who Began the Program" means the number of students who began a program who were scheduled to complete the program within 100% of the published program length within the reporting calendar year and excludes all students who cancelled during the cancellation period.
- "Students Available for Graduation" is the number of students who began the program minus the number of students who have died, been incarcerated, or been called to active military duty.
- "Number of On-time Graduates" is the number of students who completed the program within 100% of the published program length within the reporting calendar year.
- "On-time Completion Rate" is the number of on-time graduates divided by the number of students available for graduation.
- "150% Graduates" is the number of students who completed the program within 150% of the program length (includes on-time graduates).
- "150% Completion Rate" is the number of students who completed the program in the reported calendar year within 150% of the published program length, including on-time graduates, divided by the number of students available for graduation.
- "Graduates Available for Employment" means the number of graduates minus the number of graduates unavailable for employment.
- "Graduates Unavailable for Employment" means the graduates who, after graduation, die, become
 incarcerated, are called to active military duty, are international students that leave the United States or
 do not have a visa allowing employment in the United States, or are continuing their education in an
 accredited or bureau-approved postsecondary institution.
- "Graduates Employed in the Field" means graduates who beginning within six months after a student
 completes the applicable educational program are gainfully employed, whose employment has been
 reported, and for whom the institution has documented verification of employment. For occupations for
 which the state requires passing an examination, the six months period begins after the announcement of
 the examination results for the first examination available after a student completes an applicable
 educational program.
- "Placement Rate Employed in the Field" is calculated by dividing the number of graduates gainfully employed in the field by the number of graduates available for employment.
- "Number of Graduates Taking Exam" is the number of graduates who took the first available exam in the reported calendar year.
- "First Available Exam Date" is the date for the first available exam after a student completed a program.
- "Passage Rate" is calculated by dividing the number of graduates who passed the exam by the number of graduates who took the reported licensing exam.
- "Number Who Passed First Available Exam" is the number of graduates who took and passed the first available licensing exam after completing the program.
- "Salary" is as reported by graduate or graduate's employer.
- "No Salary Information Reported" is the number of graduates for whom, after making reasonable attempts, the school was not able to obtain salary information.



Branch of Fremont Main Campus

STUDENT'S RIGHT TO CANCEL

- 1. The student has the right to cancel and obtain a refund of charges paid through attendance at the first class session, or the seventh (7th) day after enrollment, whichever is later.
- 2. "Enrollment" as stated in No. 1 above is defined as the execution of an enrollment agreement signed by all required parties.
- 3. To provide all students in the same class with equal time to cancel after beginning the educational program and to comply with the California Bureau for Private Postsecondary Education (BPPE) requirement in No. 1 above, the College extends the cancellation period and requires that students exercise the right to cancel by the seventh (7th) calendar day after their scheduled program start date.
- 4. Students may withdraw from the School at any time after the cancellation period & receive a pro rata refund if they have completed 60 percent or less of the scheduled days in their program's current payment period through the last day of attendance. The refund will be less a registration or administration fee not to exceed \$150.00. If a Student has completed more than 60 percent of the period of attendance for which the Student was charged, the tuition is considered earned & the Student will not receive a refund.
- 5. Cancellation shall occur when the student provides notice of cancellation at the address of their respective campus. This can be communicated by mail, email or hand delivery.
- 6. A cancellation notice, if sent by mail, is effective when deposited in the mail properly addressed with proper postage.
- 7. A cancellation notice need not take any particular form and, however expressed, it is effective if it shows that the student no longer wishes to be bound by the Enrollment Agreement.
- 8. If an enrollment is cancelled, the school will refund any money paid by the student, less a registration/administration fee not to exceed \$150.00, & less deductions for equipment not returned in good condition, within 45 days after the notice of cancellation is received. Textbooks and Chromebooks which have been opened (e.g. shrink wrap removed, or removed from their original packaging) are not returnable and cannot be refunded, regardless of condition.
- 9. Any registration fee is non-refundable if the cancellation request is received more than 3 days after signing the enrollment agreement.
- 10. Upon cancellation, if the student has received Federal Student Financial Aid funds, the student is entitled to a refund of monies not paid from Federal Student Financial Aid program funds.



School Performance Fact Sheet Calendar Years 2020 & 20221

Educational Program: Medical Assisting **Program Length:** 9 months

On-Time Completion Rates (Graduation Rates)

Includes data for the two calendar years prior to reporting.

Calendar Year	Number of Students Who Began the Program			On-Time Completion Rate	
2020	157	156	97	62%	
2021	133	133	87	65%	

Student's I	nitials:	Date:		
2021	133	133	87	65%
2020	137	130	97	02/0

Initial only after you have had sufficient time to read and understand the information.

Students Completing Within 150% of the Published Program Length

Calendar	Number of Students	Students Available	150% Graduates	150% Completion
Year	Who Began the Program	for Graduation		Rate
2020	157	165	120	77%
2021	133	133	97	73%

Student's Initials:	Date): :
-		

Initial only after you have had sufficient time to read and understand the information.

Job Placement Rates (includes data for the two calendar years prior to reporting)

Calendar Year	Number of Students Who Began the Program	Number of Graduates	Graduates Available for Employment	Graduates Employed in the Field	Placement Rate % Employed in the Field
2020	157	124	118	73	62%
2021	133	100	100	85	85%

The following information is available upon request from the Career Services Department or Campus Director: a list of the employment positions determined to be within this program's field of study, and used to calculate job placement rates.



Gainfully Employed Categories (includes data for the two calendar years prior to reporting)

Part-Time vs. Full-Time Employment

Calendar	Graduate Employed in the	Graduates Employed in the Field	Total Graduates	
Year	Field 20-29 Hours Per Week	at Least 30 Hours Per Week	Employed in the Field	
2020	8	65	73	
2021	10	75	85	

Single Position vs. Concurrent Aggregated Position

Calendar Year	Graduates Employed in the Field in a Single Position	Graduates Employed in the Field in Concurrent Aggregated Positions	Total Graduates Employed in the Field
2020	73	0	73
2021	85	0	85

Self-Employed / Freelance Position

Calendar	Graduates Employed who are Self Employed	Total Graduates Employed in the
Year	or Working Freelance	Field
2020	0	73
2021	0	85

Institution Employment

Calendar Year	Graduates Employed in the Field who are Employed by the Institution, an Employer Owned by the Institution, or an Employer who Shares Ownership with the Institution	Total Graduates Employed in the Field
2020	0	73
2021	0	85

Student's Initials:	Date:
Initial only after you have had suffic	cient time to read and understand the information

Branch of Fremont Main Campus



License Examination Pass Rates (includes data for the two calendar year prior to reporting)

Calendar Year	Number of Graduates in Calendar Year	Number of Graduates Taking Exam	Number Who Passed First Available Exam	Number Who Failed First Available Exam	Pass Rate
2020	**	**	**	**	**
2021	**	**	**	**	**

^{**}This program does not lead to employment requiring licensure.

Student's Initials:	Date:
Initial only after you have had suffic	cient time to read and understand the information.

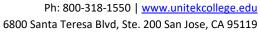
Salary and Wage Information (includes data for the two calendar years prior to reporting)

Calendar Year	Graduates Available for Employment	Graduates Employed in Field	\$20,001 - \$25,000	\$25,001 - \$30,000	\$30,001 - \$35,000	\$35,001 - \$40,000	\$40,001 - \$45,000	\$45,001 - \$50,000
2020	118	73	0	0	9	36	18	5
2021	100	85	0	1	10	31	28	5

Calendar Year	Graduates Available for Employment	Graduates Employed in Field	\$50,001 - \$55,000	\$55,001 - \$60,000	\$60,001 - \$65,000	\$65,001 - \$70,000	No Salary Information Reported
2020	118	73	1	2	1	1	1
2021	100	85	4	4	0	1	1

A list of sources used to substantiate salary disclosures is available from the school. This information can be obtained upon request from the Career Services Department or Campus Director.

Student's Initials:	Date:	
Initial only after you have h	and sufficient time to read an	d understand the information



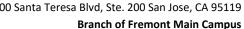




Cost of Education Program

Total charges for the program for students completing on-time in 2020: \$14,340.00. Additional charges may be incurred if the program is not completed on-time.

Total charges for the program be incurred if the program	•	J	\$14,347.00.	Additional charges ma	y
Student's Initials:	Date:				
Initial only after you have	had sufficient time to rea	ad and understand	the informati	on.	





Federal Student Loan Debt

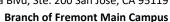
Calendar	Most recent three	The average amount	The percentage of	The percentage of
Year	year cohort default	of federal student loan	graduates in	enrolled students
	rate, as reported by	debt of 2020/2021	2020/2021 who took	in 2020/2021
	the United State	graduates who took	out federal student	receiving federal
	Department of	out federal student	loans to pay for this	student loans to
	Education ¹	loans at this institution	program	pay for this
				program
2020	6.7%	\$5,919	73%	74%
2021	1.1%	\$5,580	71%	66%

¹The percentage of students who defaulted on their federal student loans is called the Cohort Default Rate (CDR). It shows the percentage of this school's students who were more than 270 days (9 months) behind on their federal student loans within three years of when the first payment was due. This is the most recent CDR reported by the U.S. Department of Education for the OPEID of this institution.

This fact sheet is filed with the Bureau for Private Postsecondary Education. Regardless of any information you may have relating to completion rates, placement rates, starting salaries, or license exam passage rates, this fact sheet contains the information as calculated pursuant to state law.

Any questions a student may have regarding this fact sheet that have not been satisfactorily answered by the institution may be directed to the Bureau for Private Postsecondary Education at 1747 N. Market Blvd. Ste 225 Sacramento, CA 95834 or P.O. Box 980818, West Sacramento, CA 95798-0818, www.bppe.ca.gov, toll-free phone number (888) 370-7589 or fax (916) 263-1897.

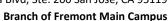
Student Name – Print	_	
Student Signature		
 School Official	 Date	





Definitions:

- "Number of Students Who Began the Program" means the number of students who began a program
 who were scheduled to complete the program within 100% of the published program length within the
 reporting calendar year and excludes all students who cancelled during the cancellation period.
- "Students Available for Graduation" is the number of students who began the program minus the number of students who have died, been incarcerated, or been called to active military duty.
- "Number of On-time Graduates" is the number of students who completed the program within 100% of the published program length within the reporting calendar year.
- "On-time Completion Rate" is the number of on-time graduates divided by the number of students available for graduation.
- "150% Graduates" is the number of students who completed the program within 150% of the program length (includes on-time graduates).
- "150% Completion Rate" is the number of students who completed the program in the reported calendar year within 150% of the published program length, including on-time graduates, divided by the number of students available for graduation.
- "Graduates Available for Employment" means the number of graduates minus the number of graduates unavailable for employment.
- "Graduates Unavailable for Employment" means the graduates who, after graduation, die, become
 incarcerated, are called to active military duty, are international students that leave the United States or
 do not have a visa allowing employment in the United States, or are continuing their education in an
 accredited or bureau-approved postsecondary institution.
- "Graduates Employed in the Field" means graduates who beginning within six months after a student
 completes the applicable educational program are gainfully employed, whose employment has been
 reported, and for whom the institution has documented verification of employment. For occupations for
 which the state requires passing an examination, the six months period begins after the announcement of
 the examination results for the first examination available after a student completes an applicable
 educational program.
- "Placement Rate Employed in the Field" is calculated by dividing the number of graduates gainfully employed in the field by the number of graduates available for employment.
- "Number of Graduates Taking Exam" is the number of graduates who took the first available exam in the reported calendar year.
- "First Available Exam Date" is the date for the first available exam after a student completed a program.
- "Passage Rate" is calculated by dividing the number of graduates who passed the exam by the number of graduates who took the reported licensing exam.
- "Number Who Passed First Available Exam" is the number of graduates who took and passed the first available licensing exam after completing the program.
- "Salary" is as reported by graduate or graduate's employer.
- "No Salary Information Reported" is the number of graduates for whom, after making reasonable attempts, the school was not able to obtain salary information.





STUDENT'S RIGHT TO CANCEL

- 1. The student has the right to cancel and obtain a refund of charges paid through attendance at the first class session, or the seventh (7th) day after enrollment, whichever is later.
- 2. "Enrollment" as stated in No. 1 above is defined as the execution of an enrollment agreement signed by all required parties.
- 3. To provide all students in the same class with equal time to cancel after beginning the educational program and to comply with the California Bureau for Private Postsecondary Education (BPPE) requirement in No. 1 above, the College extends the cancellation period and requires that students exercise the right to cancel by the seventh (7th) calendar day after their scheduled program start date.
- 4. Students may withdraw from the School at any time after the cancellation period & receive a pro rata refund if they have completed 60 percent or less of the scheduled days in their program's current payment period through the last day of attendance. The refund will be less a registration or administration fee not to exceed \$150.00. If a Student has completed more than 60 percent of the period of attendance for which the Student was charged, the tuition is considered earned & the Student will not receive a refund.
- 5. Cancellation shall occur when the student provides notice of cancellation at the address of their respective campus. This can be communicated by mail, email or hand delivery.
- 6. A cancellation notice, if sent by mail, is effective when deposited in the mail properly addressed with proper postage.
- 7. A cancellation notice need not take any particular form and, however expressed, it is effective if it shows that the student no longer wishes to be bound by the Enrollment Agreement.
- 8. If an enrollment is cancelled, the school will refund any money paid by the student, less a registration/administration fee not to exceed \$150.00, & less deductions for equipment not returned in good condition, within 45 days after the notice of cancellation is received. Textbooks and Chromebooks which have been opened (e.g. shrink wrap removed, or removed from their original packaging) are not returnable and cannot be refunded, regardless of condition.
- Any registration fee is non-refundable if the cancellation request is received more than 3 days after signing the enrollment agreement.
- 10. Upon cancellation, if the student has received Federal Student Financial Aid funds, the student is entitled to a refund of monies not paid from Federal Student Financial Aid program funds.



School Performance Fact Sheet Calendar Years 2020 & 2021

Educational Program: Medical Office Administration **Program Length:** 9 months

On-Time Completion Rates (Graduation Rates)

Includes data for the two calendar years prior to reporting.

Calendar Year	Number of Students Who Began the Program	Students Available for Graduation	Number of On- Time Graduates	On-Time Completion Rate
2020	15	15	9	60%
2021	16	16	10	63%

Student's Initials:	: Date:	
Initial only after y	you have had sufficient time to read and understand the	information.

Students Completing Within 150% of the Published Program Length

Calendar	Number of Students	Students Available	150% Graduates	150% Completion
Year	Who Began the Program	for Graduation		Rate
2020	15	15	11	73%
2021	16	16	11	69%

Student's Initials:	Date:	
Initial only after you ha	ve had sufficient time to read	and understand the information.

Job Placement Rates (includes data for the two calendar years prior to reporting)

Calendar Year	Number of Students Who Began the Program	Number of Graduates	Graduates Available for Employment	Graduates Employed in the Field	Placement Rate % Employed in the Field
2020	15	11	10	7	70%
2021	16	13	13	9	69%

The following information is available upon request from the Career Services Department or Campus Director: a list of the employment positions determined to be within this program's field of study, and used to calculate job placement rates.



Gainfully Employed Categories (includes data for the two calendar years prior to reporting)

Part-Time vs. Full-Time Employment

Calendar Year	Graduate Employed in the Field 20-29 Hours Per Week	Graduates Employed in the Field at Least 30 Hours Per Week	Total Graduates Employed in the Field
2020	1	6	7
2021	0	9	9

Single Position vs. Concurrent Aggregated Position

Calendar Year	Graduates Employed in the Field in a Single Position	Graduates Employed in the Field in Concurrent Aggregated Positions	Total Graduates Employed in the Field
2020	7	0	7
2021	9	0	9

Self-Employed / Freelance Position

Calendar	Graduates Employed who are Self Employed	Total Graduates Employed in the
Year	or Working Freelance	Field
2020	0	7
2021	0	9

Institution Employment

Calendar	Graduates Employed in the Field who are Employed by the	Total Graduates
Year	Institution, an Employer Owned by the Institution, or an	Employed in the
	Employer who Shares Ownership with the Institution	Field
2020	0	7
2021	0	9

Student's initials:	Date:	
Initial only after vo	ou have had sufficient time to re	ead and understand the information



License Examination Pass Rates (includes data for the two calendar year prior to reporting)

Calendar Year	Number of Graduates in Calendar Year	Number of Graduates Taking Exam	Number Who Passed First Available Exam	Number Who Failed First Available Exam	Pass Rate
2020	**	**	**	**	**
2021	**	**	**	**	**

^{**}This program does not lead to employment requiring licensure.

Student's Initials:	Date:
Initial only after you have had suffi	icient time to read and understand the information.

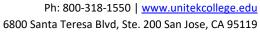
Salary and Wage Information (includes data for the two calendar years prior to reporting)


Calendar Year	Graduates Available for Employment	Graduates Employed in Field	\$20,001 - \$25,000	\$25,001 - \$30,000	\$30,001 - \$35,000	\$35,001 - \$40,000
2020	10	7	0	0	1	4
2021	13	9	1	0	1	3

Calendar Year	Graduates Available for Employment	Graduates Employed in Field	\$40,001 - \$45,000	\$45,001 - \$50,000	No Salary Information Reported
2020	10	7	2	0	0
2021	13	q	2	1	0

A list of sources used to substantiate salary disclosures is available from the school. This information can be obtained upon request from the Career Services Department or Campus Director.

Student's Initials:	Date:	
Initial only after you hav	e had sufficient time to read	and understand the information.







Cost of Education Program

Total charges for the program for students completing on-time in 2020: \$13,695.00. Additional charges may be incurred if the program is not completed on-time.

Total charges for the progr	am for students complet	ing on-time in 2021:	\$12,702.00.	Additional charges may
be incurred if the program	is not completed on-time	e.		
Student's Initials:	Date:			

Initial only after you have had sufficient time to read and understand the information.

Branch of Fremont Main Campus



Federal Student Loan Debt


Calendar	Most recent three	The average	The percentage	The percentage of
Year	year cohort default	amount of federal	of graduates in	enrolled students
	rate, as reported by	student loan debt	2020/2021 who	in 2020/2021
	the United State	of 2020/2021	took out federal	receiving federal
	Department of	graduates who	student loans to	student loans to
	Education ¹	took out federal	pay for this	pay for this
		student loans at	program	program
		this institution		
2020	6.7%	\$6,380	73%	67%
2021	1.1%	\$6,360	77%	75%

¹The percentage of students who defaulted on their federal student loans is called the Cohort Default Rate (CDR). It shows the percentage of this school's students who were more than 270 days (9 months) behind on their federal student loans within three years of when the first payment was due. This is the most recent CDR reported by the U.S. Department of Education for the OPEID of this institution.

This fact sheet is filed with the Bureau for Private Postsecondary Education. Regardless of any information you may have relating to completion rates, placement rates, starting salaries, or license exam passage rates, this fact sheet contains the information as calculated pursuant to state law.

Any questions a student may have regarding this fact sheet that have not been satisfactorily answered by the institution may be directed to the Bureau for Private Postsecondary Education at 1747 N. Market Blvd. Ste 225 Sacramento, CA 95834 or P.O. Box 980818, West Sacramento, CA 95798-0818, www.bppe.ca.gov, toll-free phone number (888) 370-7589 or fax (916) 263-1897.

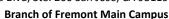
Student Name – Print	-	
Student Signature	Date	
School Official		





Definitions:

- "Number of Students Who Began the Program" means the number of students who began a program who were scheduled to complete the program within 100% of the published program length within the reporting calendar year and excludes all students who cancelled during the cancellation period.
- "Students Available for Graduation" is the number of students who began the program minus the number of students who have died, been incarcerated, or been called to active military duty.
- "Number of On-time Graduates" is the number of students who completed the program within 100% of the published program length within the reporting calendar year.
- "On-time Completion Rate" is the number of on-time graduates divided by the number of students available for graduation.
- "150% Graduates" is the number of students who completed the program within 150% of the program length (includes on-time graduates).
- "150% Completion Rate" is the number of students who completed the program in the reported calendar year within 150% of the published program length, including on-time graduates, divided by the number of students available for graduation.
- "Graduates Available for Employment" means the number of graduates minus the number of graduates unavailable for employment.
- "Graduates Unavailable for Employment" means the graduates who, after graduation, die, become
 incarcerated, are called to active military duty, are international students that leave the United States or
 do not have a visa allowing employment in the United States, or are continuing their education in an
 accredited or bureau-approved postsecondary institution.
- "Graduates Employed in the Field" means graduates who beginning within six months after a student
 completes the applicable educational program are gainfully employed, whose employment has been
 reported, and for whom the institution has documented verification of employment. For occupations for
 which the state requires passing an examination, the six months period begins after the announcement of
 the examination results for the first examination available after a student completes an applicable
 educational program.
- "Placement Rate Employed in the Field" is calculated by dividing the number of graduates gainfully employed in the field by the number of graduates available for employment.
- "Number of Graduates Taking Exam" is the number of graduates who took the first available exam in the reported calendar year.
- "First Available Exam Date" is the date for the first available exam after a student completed a program.
- "Passage Rate" is calculated by dividing the number of graduates who passed the exam by the number of graduates who took the reported licensing exam.
- "Number Who Passed First Available Exam" is the number of graduates who took and passed the first available licensing exam after completing the program.
- "Salary" is as reported by graduate or graduate's employer.
- "No Salary Information Reported" is the number of graduates for whom, after making reasonable attempts, the school was not able to obtain salary information.





STUDENT'S RIGHT TO CANCEL

- 1. The student has the right to cancel and obtain a refund of charges paid through attendance at the first class session, or the seventh (7th) day after enrollment, whichever is later.
- 2. "Enrollment" as stated in No. 1 above is defined as the execution of an enrollment agreement signed by all required parties.
- 3. To provide all students in the same class with equal time to cancel after beginning the educational program and to comply with the California Bureau for Private Postsecondary Education (BPPE) requirement in No. 1 above, the College extends the cancellation period and requires that students exercise the right to cancel by the seventh (7th) calendar day after their scheduled program start date.
- 4. Students may withdraw from the School at any time after the cancellation period & receive a pro rata refund if they have completed 60 percent or less of the scheduled days in their program's current payment period through the last day of attendance. The refund will be less a registration or administration fee not to exceed \$150.00. If a Student has completed more than 60 percent of the period of attendance for which the Student was charged, the tuition is considered earned & the Student will not receive a refund.
- 5. Cancellation shall occur when the student provides notice of cancellation at the address of their respective campus. This can be communicated by mail, email or hand delivery.
- 6. A cancellation notice, if sent by mail, is effective when deposited in the mail properly addressed with proper postage.
- 7. A cancellation notice need not take any particular form and, however expressed, it is effective if it shows that the student no longer wishes to be bound by the Enrollment Agreement.
- 8. If an enrollment is cancelled, the school will refund any money paid by the student, less a registration/administration fee not to exceed \$150.00, & less deductions for equipment not returned in good condition, within 45 days after the notice of cancellation is received. Textbooks and Chromebooks which have been opened (e.g. shrink wrap removed, or removed from their original packaging) are not returnable and cannot be refunded, regardless of condition.
- Any registration fee is non-refundable if the cancellation request is received more than 3 days after signing the enrollment agreement.
- 10. Upon cancellation, if the student has received Federal Student Financial Aid funds, the student is entitled to a refund of monies not paid from Federal Student Financial Aid program funds.



School Performance Fact Sheet Calendar Years 2020 & 2021

Educational Program: Vocational Nursing **Program Lengths:** 1620 Hours

On-Time Completion Rates (Graduation Rates)

Includes data for the two calendar years prior to reporting.

Calendar Year	Number of Students Who Began the Program	Students Available for Graduation	Number of On- Time Graduates	On-Time Completion Rate
2020	242	242	186	77%
2021	226	226	145	64%

Student's Initials:	Date:	
Initial only after you have	had sufficient time to read a	and understand the information.

Students Completing Within 150% of the Published Program Length

Calendar Year	Number of Students Who Began the Program	Students Available for Graduation	150% Graduates	150% Completion Rate
2020	242	242	195	81%
2021	226	226	154	68%

Student's Initials:	Date:
Initial only after you have had suffic	ient time to read and understand the information.

Job Placement Rates (includes data for the two calendar years prior to reporting)

Calendar Year	Number of Students Who Began the Program	Number of Graduates	Graduates Available for Employment	Graduates Employed in the Field	Placement Rate % Employed in the Field
2020	242	205	196	116	59%
2021	226	158	154	91	59%

The following information is available upon request from the Career Services Department or Campus Director: a list of the employment positions determined to be within this program's field of study, and used to calculate job placement rates.



Gainfully Employed Categories (includes data for the two calendar years prior to reporting)

Part-Time vs. Full-Time Employment

Calendar	Graduate Employed in the	Graduates Employed in the Field	Total Graduates
Year	Field 20-29 Hours Per Week	at Least 30 Hours Per Week	Employed in the Field
2020	4	112	116
2021	2	89	91

Single Position vs. Concurrent Aggregated Position

Calendar Year	Graduates Employed in the Field in a Single Position	Graduates Employed in the Field in Concurrent Aggregated Positions	Total Graduates Employed in the Field
2020	116	0	116
2021	91	0	91

Self-Employed / Freelance Position

Calendar	Graduates Employed who are Self Employed	Total Graduates Employed in the
Year	or Working Freelance	Field
2020	0	116
2021	0	91

Institution Employment

Calendar Year	Graduates Employed in the Field who are Employed by the Institution, an Employer Owned by the Institution, or an Employer who Shares Ownership with the Institution	Total Graduates Employed in the Field
2020	0	116
2021	0	91

Student's Initials: _	 Date:		

Initial only after you have had sufficient time to read and understand the information



License Examination Pass Rates (includes data for the two calendar year prior to reporting)

Calendar Year	Number of Graduates in Calendar Year	Number of Graduates Taking Exam	Number Who Passed First Available Exam	Number Who Failed First Available Exam	Pass Rate
2020	205	150	140	10	93%
2021	158	137	125	12	91%

Licensure examination passage data is not available from the state agency administering the examination. We are unable to collect data from 21 graduates.

Student's Initials:	Date:	
Initial only after you	have had sufficient time to rea	d and understand the information

Salary and Wage Information (includes data for the two calendar years prior to reporting)

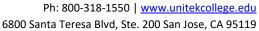
Calendar Year	Graduates Available for Employment	Graduates Employed in Field	\$30,001 - \$35,000	\$35,001 - \$40,000	\$45,001 - \$50,000	\$50,001 - \$55,000	\$55,001 - \$60,000	\$60,001 - \$65,000
2020	196	116	1	0	1	3	15	29
2021	154	91	0	0	0	3	5	21

Calendar Year	Graduates Available for Employment	Graduates Employed in Field	\$65,001 - \$70,000	\$70,001 - \$75,000	\$75,001 - \$80,000	\$80,001 - \$85,000	\$85,001 - \$90,000
2020	196	116	22	24	4	9	0
2021	154	91	17	27	4	9	0

Calendar Year	Graduates Available for Employment	Graduates Employed in Field	\$90,001 - \$95,000	\$95,001 - \$100,000	\$100,000 - +	No Salary Information Reported
2020	196	116	0	1	0	7
2021	154	91	0	1	2	2

A list of sources used to substantiate salary disclosures is available from the school. This information can be obtained upon request from the Career Services Department or Campus Director.

Student's Initials:	Date:	
Initial only after you	have had sufficient time to read	and understand the information.



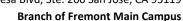




Cost of Education Program

Total charges for the program for students completing on-time in 2020: \$36,334.00. Additional charges may be incurred if the program is not completed on-time.

otal charges for the program for students completing on-time in 2021: \$32,352.00. Additional charges made incurred if the program is not completed on-time.
tudent's Initials: Date:
nitial only after you have had sufficient time to read and understand the information.





Federal Student Loan Debt


Calendar	Most recent three	The average amount	The percentage of	The percentage of
Year	year cohort default	of federal student loan	graduates in	enrolled students in
	rate, as reported by	debt of 2020/2021	2020/2021 who took	2020/2021 receiving
	the United State	graduates who took	out federal student	federal student
	Department of	out federal student	loans to pay for this	loans to pay for this
	Education ¹	loans at this institution	program	program
2020	6.7%	\$15,221	80%	79%
2021	1.1%	\$13,318	76%	70%

¹The percentage of students who defaulted on their federal student loans is called the Cohort Default Rate (CDR). It shows the percentage of this school's students who were more than 270 days (9 months) behind on their federal student loans within three years of when the first payment was due. This is the most recent CDR reported by the U.S. Department of Education for the OPEID of this institution.

This fact sheet is filed with the Bureau for Private Postsecondary Education. Regardless of any information you may have relating to completion rates, placement rates, starting salaries, or license exam passage rates, this fact sheet contains the information as calculated pursuant to state law.

Any questions a student may have regarding this fact sheet that have not been satisfactorily answered by the institution may be directed to the Bureau for Private Postsecondary Education at 1747 N. Market Blvd. Ste 225 Sacramento, CA 95834 or P.O. Box 980818, West Sacramento, CA 95798-0818, www.bppe.ca.gov, toll-free phone number (888) 370-7589 or fax (916) 263-1897.

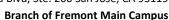
Student Name – Print		
Student Signature	Date	
 School Official	 Date	





Definitions:

- "Number of Students Who Began the Program" means the number of students who began a program who were scheduled to complete the program within 100% of the published program length within the reporting calendar year and excludes all students who cancelled during the cancellation period.
- "Students Available for Graduation" is the number of students who began the program minus the number of students who have died, been incarcerated, or been called to active military duty.
- "Number of On-time Graduates" is the number of students who completed the program within 100% of the published program length within the reporting calendar year.
- "On-time Completion Rate" is the number of on-time graduates divided by the number of students available for graduation.
- "150% Graduates" is the number of students who completed the program within 150% of the program length (includes on-time graduates).
- "150% Completion Rate" is the number of students who completed the program in the reported calendar year within 150% of the published program length, including on-time graduates, divided by the number of students available for graduation.
- "Graduates Available for Employment" means the number of graduates minus the number of graduates unavailable for employment.
- "Graduates Unavailable for Employment" means the graduates who, after graduation, die, become
 incarcerated, are called to active military duty, are international students that leave the United States or
 do not have a visa allowing employment in the United States, or are continuing their education in an
 accredited or bureau-approved postsecondary institution.
- "Graduates Employed in the Field" means graduates who beginning within six months after a student
 completes the applicable educational program are gainfully employed, whose employment has been
 reported, and for whom the institution has documented verification of employment. For occupations for
 which the state requires passing an examination, the six months period begins after the announcement of
 the examination results for the first examination available after a student completes an applicable
 educational program.
- "Placement Rate Employed in the Field" is calculated by dividing the number of graduates gainfully employed in the field by the number of graduates available for employment.
- "Number of Graduates Taking Exam" is the number of graduates who took the first available exam in the reported calendar year.
- "First Available Exam Date" is the date for the first available exam after a student completed a program.
- "Passage Rate" is calculated by dividing the number of graduates who passed the exam by the number of graduates who took the reported licensing exam.
- "Number Who Passed First Available Exam" is the number of graduates who took and passed the first available licensing exam after completing the program.
- "Salary" is as reported by graduate or graduate's employer.
- "No Salary Information Reported" is the number of graduates for whom, after making reasonable attempts, the school was not able to obtain salary information.





STUDENT'S RIGHT TO CANCEL

- 1. The student has the right to cancel and obtain a refund of charges paid through attendance at the first class session, or the seventh (7th) day after enrollment, whichever is later.
- 2. "Enrollment" as stated in No. 1 above is defined as the execution of an enrollment agreement signed by all required parties.
- 3. To provide all students in the same class with equal time to cancel after beginning the educational program and to comply with the California Bureau for Private Postsecondary Education (BPPE) requirement in No. 1 above, the College extends the cancellation period and requires that students exercise the right to cancel by the seventh (7th) calendar day after their scheduled program start date.
- 4. Students may withdraw from the School at any time after the cancellation period & receive a pro rata refund if they have completed 60 percent or less of the scheduled days in their program's current payment period through the last day of attendance. The refund will be less a registration or administration fee not to exceed \$150.00. If a Student has completed more than 60 percent of the period of attendance for which the Student was charged, the tuition is considered earned & the Student will not receive a refund.
- 5. Cancellation shall occur when the student provides notice of cancellation at the address of their respective campus. This can be communicated by mail, email or hand delivery.
- 6. A cancellation notice, if sent by mail, is effective when deposited in the mail properly addressed with proper postage.
- 7. A cancellation notice need not take any particular form and, however expressed, it is effective if it shows that the student no longer wishes to be bound by the Enrollment Agreement.
- 8. If an enrollment is cancelled, the school will refund any money paid by the student, less a registration/administration fee not to exceed \$150.00, & less deductions for equipment not returned in good condition, within 45 days after the notice of cancellation is received. Textbooks and Chromebooks which have been opened (e.g. shrink wrap removed, or removed from their original packaging) are not returnable and cannot be refunded, regardless of condition.
- Any registration fee is non-refundable if the cancellation request is received more than 3 days after signing the enrollment agreement.
- 10. Upon cancellation, if the student has received Federal Student Financial Aid funds, the student is entitled to a refund of monies not paid from Federal Student Financial Aid program funds.





School Performance Fact Sheet Calendar Years 2020 & 2021

Educational Program: Vocational Nursing Prerequisite Course Program Length: 1 month

On-Time Completion Rates (Graduation Rates)

Includes data for the two calendar years prior to reporting.

Calendar Year	Number of Students Who Began the Program	Students Available for Graduation	Number of On- Time Graduates	On-Time Completion Rate
2020	440	440	389	88%
2021	478	478	400	84%

Student's Initials:	Date:
Initial only after you have had suffici	ent time to read and understand the information.

Students Completing Within 150% of the Published Program Length

Calendar	Number of Students	Students Available	150% Graduates	150% Completion
Year	Who Began the Program	for Graduation		Rate
2020	440	440	389	88%
2020	478	478	399	84%

Student's Initials:	Date:
Initial only after you have had suffici	ent time to read and understand the information.

Job Placement Rates (includes data for the two calendar years prior to reporting)

Calendar Year	Number of Students Who Began the Program	Number of Graduates	Graduates Available for Employment	Graduates Employed in the Field	Placement Rate % Employed in the Field
2020	440	389	389	0	0
2020	478	400	400	0	0

As an avocational course required for admission to the Vocational Nursing program, this course does not lead to employment. The following information is available upon request from the Career Services Department or Campus Director: a list of the employment positions determined to be within this program's field of study, and used to calculate job placement rates.



Gainfully Employed Categories (includes data for the two calendar years prior to reporting)

Part-Time vs. Full-Time Employment

Calendar	Graduate Employed in the	Graduates Employed in the Field	Total Graduates
Year	Field 20-29 Hours Per Week	at Least 30 Hours Per Week	Employed in the Field
2020	0	0	0
2021	0	0	0

Single Position vs. Concurrent Aggregated Position

Calendar Year	Graduates Employed in the Field in a Single Position	Graduates Employed in the Field in Concurrent Aggregated Positions	Total Graduates Employed in the Field
2020	0	0	0
2021	0	0	0

Self-Employed / Freelance Position

Calendar	Graduates Employed who are Self Employed	Total Graduates Employed in the
Year	or Working Freelance	Field
2020	0	0
2021	0	0

Institution Employment

Calendar Year	Graduates Employed in the Field who are Employed by the Institution, an Employer Owned by the Institution, or an Employer who Shares Ownership with the Institution	Total Graduates Employed in the Field
2020	0	0
2021	0	0

Student's Initials:	: Date:	
Initial only after y	you have had sufficient time to read a	nd understand the information



License Examination Pass Rates (includes data for the two calendar year prior to reporting)

Calendar Year	Number of Graduates in Calendar Year	Number of Graduates Taking Exam	Number Who Passed First Available Exam	Number Who Failed First Available Exam	Pass Rate
2020	**	**	**	**	**
2021	**	**	**	**	**

^{**}This program does not lead to employment requiring licensure. Student's Initials: Date: _____ Initial only after you have had sufficient time to read and understand the information. Salary and Wage Information (includes data for the two calendar years prior to reporting) Graduates **Graduates** \$20,001 \$25,001 \$30,001 \$35,001 No Salary Calendar Available for Information **Employed** in Year \$40,000 **Employment** Field \$25,000 \$30,000 \$35,000 Reported 2020 388 0 0 0 0 0 2021 400 0 0 0 0 0 0 As an avocational course required for admission to the Vocational Nursing program, this course does not lead to employment A list of sources used to substantiate salary disclosures is available from the school. This information can be obtained upon request from the Career Services Department or Campus Director. Student's Initials: _____ Date: _____ Initial only after you have had sufficient time to read and understand the information. **Cost of Education Program** Total charges for the program for students completing on-time in 2020: \$1,655.00. Additional charges may be incurred if the program is not completed on-time. Total charges for the program for students completing on-time in 2021: \$1,656.00. Additional charges may be incurred if the program is not completed on-time. Student's Initials: Date: _____ Initial only after you have had sufficient time to read and understand the information.





Federal Student Loan Debt

Calendar	Most recent three	The average amount	The percentage of	The percentage of
Year	year cohort default	of federal student loan	graduates in	enrolled students in
	rate, as reported by	debt of 2020/2021	2020/2021 who took	2020/2021 receiving
	the United State	graduates who took	out federal student	federal student
	Department of	out federal student	loans to pay for this	loans to pay for this
	Education ¹	loans at this institution	program	program
2020	6.7%	\$0	0%	0%
2021	1.1%	\$0	0%	0%

¹The percentage of students who defaulted on their federal student loans is called the Cohort Default Rate (CDR). It shows the percentage of this school's students who were more than 270 days (9 months) behind on their federal student loans within three years of when the first payment was due. This is the most recent CDR reported by the U.S. Department of Education for the OPEID of this institution.

This fact sheet is filed with the Bureau for Private Postsecondary Education. Regardless of any information you may have relating to completion rates, placement rates, starting salaries, or license exam passage rates, this fact sheet contains the information as calculated pursuant to state law.

Any questions a student may have regarding this fact sheet that have not been satisfactorily answered by the institution may be directed to the Bureau for Private Postsecondary Education at 1747 N. Market Blvd. Ste 225 Sacramento, CA 95834 or P.O. Box 980818, West Sacramento, CA 95798-0818, www.bppe.ca.gov, toll-free phone number (888) 370-7589 or fax (916) 263-1897.

Student Name – Print		
Student Signature	 Date	
School Official	Date	





Definitions:

- "Number of Students Who Began the Program" means the number of students who began a program who were scheduled to complete the program within 100% of the published program length within the reporting calendar year and excludes all students who cancelled during the cancellation period.
- "Students Available for Graduation" is the number of students who began the program minus the number of students who have died, been incarcerated, or been called to active military duty.
- "Number of On-time Graduates" is the number of students who completed the program within 100% of the published program length within the reporting calendar year.
- "On-time Completion Rate" is the number of on-time graduates divided by the number of students available for graduation.
- "150% Graduates" is the number of students who completed the program within 150% of the program length (includes on-time graduates).
- "150% Completion Rate" is the number of students who completed the program in the reported calendar year within 150% of the published program length, including on-time graduates, divided by the number of students available for graduation.
- "Graduates Available for Employment" means the number of graduates minus the number of graduates unavailable for employment.
- "Graduates Unavailable for Employment" means the graduates who, after graduation, die, become
 incarcerated, are called to active military duty, are international students that leave the United States or
 do not have a visa allowing employment in the United States, or are continuing their education in an
 accredited or bureau-approved postsecondary institution.
- "Graduates Employed in the Field" means graduates who beginning within six months after a student
 completes the applicable educational program are gainfully employed, whose employment has been
 reported, and for whom the institution has documented verification of employment. For occupations for
 which the state requires passing an examination, the six months period begins after the announcement of
 the examination results for the first examination available after a student completes an applicable
 educational program.
- "Placement Rate Employed in the Field" is calculated by dividing the number of graduates gainfully employed in the field by the number of graduates available for employment.
- "Number of Graduates Taking Exam" is the number of graduates who took the first available exam in the reported calendar year.
- "First Available Exam Date" is the date for the first available exam after a student completed a program.
- "Passage Rate" is calculated by dividing the number of graduates who passed the exam by the number of graduates who took the reported licensing exam.
- "Number Who Passed First Available Exam" is the number of graduates who took and passed the first available licensing exam after completing the program.
- "Salary" is as reported by graduate or graduate's employer.
- "No Salary Information Reported" is the number of graduates for whom, after making reasonable attempts, the school was not able to obtain salary information.



Branch of Fremont Main Campus

STUDENT'S RIGHT TO CANCEL

- 1. The student has the right to cancel and obtain a refund of charges paid through attendance at the first class session, or the seventh (7th) day after enrollment, whichever is later.
- 2. "Enrollment" as stated in No. 1 above is defined as the execution of an enrollment agreement signed by all required parties.
- 3. To provide all students in the same class with equal time to cancel after beginning the educational program and to comply with the California Bureau for Private Postsecondary Education (BPPE) requirement in No. 1 above, the College extends the cancellation period and requires that students exercise the right to cancel by the seventh (7th) calendar day after their scheduled program start date.
- 4. Students may withdraw from the School at any time after the cancellation period & receive a pro rata refund if they have completed 60 percent or less of the scheduled days in their program's current payment period through the last day of attendance. The refund will be less a registration or administration fee not to exceed \$150.00. If a Student has completed more than 60 percent of the period of attendance for which the Student was charged, the tuition is considered earned & the Student will not receive a refund.
- 5. Cancellation shall occur when the student provides notice of cancellation at the address of their respective campus. This can be communicated by mail, email or hand delivery.
- 6. A cancellation notice, if sent by mail, is effective when deposited in the mail properly addressed with proper postage.
- 7. A cancellation notice need not take any particular form and, however expressed, it is effective if it shows that the student no longer wishes to be bound by the Enrollment Agreement.
- 8. If an enrollment is cancelled, the school will refund any money paid by the student, less a registration/administration fee not to exceed \$150.00, & less deductions for equipment not returned in good condition, within 45 days after the notice of cancellation is received. Textbooks and Chromebooks which have been opened (e.g. shrink wrap removed, or removed from their original packaging) are not returnable and cannot be refunded, regardless of condition.
- 9. Any registration fee is non-refundable if the cancellation request is received more than 3 days after signing the enrollment agreement.
- 10. Upon cancellation, if the student has received Federal Student Financial Aid funds, the student is entitled to a refund of monies not paid from Federal Student Financial Aid program funds.