

SCHOOL PERFORMANCE FACT SHEET CALENDAR YEARS 2021 & 2022

Personal Fitness Trainer/Health & Wellness Professional – 36 weeks

On-Time Completion Rates (Graduation Rates)

Includes data for the two calendar years prior to reporting.

Calendar Year	Number of Students Who Began the Program	Students Available for Graduation	Number of On- Time Graduates	On-Time Completion Rate
2022	20	20	15	75%
2021	18	18	14	78%

Student's Initials:	Date:		
Initial only after you	have had sufficient tir	ne to read and	understand the information.

Students Completing Within 150% of the Published Program Length

Calendar Year	Number of Students Who Began the Program	Students Available for Graduation	150% Graduates	150% Completion Rate
2022	20	20	0	0
2021	18	18	0	0

Student's Initials:	_Date:
Initial only after you have h	nad sufficient time to read and understand the information.



Job Placement Rates (includes data for the two calendar years prior to reporting)

Calendar Year	Number of Students Who Began Program	Number of Graduates	Graduates Available for Employment	Graduates Employed in the Field	Placement Rate % Employed in the Field
2022	20	15	13	10	76%
2021	18	14	12	9	75%

You may obtain from the institution a list of the employment positions determined to be in the field for which a student received education and training. Please contact mariama@sochi.edu in Career Services for this information.

Gainfully Employed Categories (includes data for the two calendar years prior to reporting)

Part-Time vs. Full-Time Employment

Calendar Year	Graduate Employed in the Field 20-29 Hours Per Week	Graduates Employed in the Field at Least 30 Hours Per Week	
2022	1	9	10
2021	2	7	9



Single Position vs. Concurrent Aggregated Position

Calendar Year	Graduates Employed in the Field in a Single Position	Graduates Employed in the Field in Concurrent Aggregated Positions	Total Graduates Employed in the Field
2022	10	0	10
2021	3	6	9

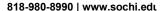
Self-Employed / Freelance Positions

Calendar Year	Graduates Employed who are Self- Employed or Working Freelance	Total Graduates Employed in the Field 10	
2022	9	10	
2021	6	9	

Institutional Employment

Calendar Year	Graduates Employed in the Field who are Employed by the Institution, an Employer Owned by the Institution, or an Employer who Shares Ownership with the Institution.	Total Graduates Employed in the Field	
2022	1	10	
2021	0	9	

Student's Initials:	_Date:
Initial only after you have h	ad sufficient time to read and understand the information.





This program may result in freelance or self-employment.

- The work available to graduates of this program is usually for freelance or self-employment.
- This type of work may not be consistent.
- The period of employment can range from one day to weeks to several months.
- Hours worked in a day or week may be more or less than the traditional 8 hour work day or 40 hour work week.
- You can expect to spend unpaid time expanding your networks, advertising, promoting your services, or honing your skills.
- Once graduates begin to work freelance or are self-employed, they will be asked to provide documentation that they
 are employed as such so that they may be counted as placed for our job placement records.
- Students initialing this disclosure understand that either a majority or all of this school's graduates are employed in this manner and understand what comprises this work style.

Student's Initials: _	Date:	
Only initial after vo	u have had sufficient time t	to read and understand the information.

Licensure Examination Passage Rates (includes data for the two calendar years prior to reporting

Calendar Year	Number of Graduates	Number of Graduates Taking Exam	Number Who Passed First Available Exam	Number Who Failed First Available	Passage Rate
2022	N/A	N/A	N/A	N/A	N/A
2021	N/A	N/A	N/A	N/A	N/A

This program is individually regulated by municipality and there is no statewide licensure, only a voluntary certification.

Student's Initials: Date:

Initial only after you have had sufficient time to read and understand the information.



Salary and Wage Information (includes data for the two calendar years prior to reporting)

Annual salary and wages reported for graduates employed in the field.

		•					
Calendar	Graduates	Graduates	\$20,001	\$35,001	\$40,001	\$45,001	No Salary
Year	Available for	Employed in	-	-	-	-	Information
	Employment	Field	\$25,000	\$40,000	\$45,000	\$50,000	Reported
2022	13	10		0	0	00	10
2021	12	9		0	0	0	9

A list of sources used to substantiate salary disclosures is available from the school. Please contact mariama@sochi.edu in Career Services for this information.

Student's Initials:	Date:			
Initial only after vo	ou have had sufficient time	to read and i	understand the	information.

Cost of Educational Program


Total charges for the program for students completing on-time in 2021 \$17,195.00. Total charges for the program for students completing on-time in 2022: \$17,195.00. Additional charges may be incurred if the program is not completed on-time.

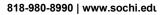
Student's Initials: _	Date:
Initial only after you	have had sufficient time to read and understand the informatior

Federal Student Loan Debt

Most recent three year cohort default rate, as reported by the United State Department of Education.1	The percentage of enrolled students in 2021-22 receiving federal student loans to pay for this	The average amount of federal student loan debt of 2021-22 graduates who took out federal student loans at this institution.	The percentage of graduates in 2021- 22 who took out federalstudent loans to pay for this program
Education.	program.		
0	84%	\$9600.00	89%

¹The percentage of students who defaulted on their federal student loans is called the Cohort Default Rate (CDR). It shows the percentage of this school's students who were more than 270 days (9 months) behind on their federal student loans within three years of when the first payment was due. This is the most recent CDR reported by the U.S. Department of Education.





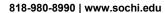


Student's Initials: Date: nitial only after you have had sufficient time to read and understand the information.								
	Postsecondary Education. Regardless of any information you may have ng salaries, or license exam passage rates, this fact sheet contains the							
	fact sheet that have not been satisfactorily answered by the institution ondary Education at 2535 Capitol Oaks Drive, Suite 400, Sacramento, mber (888) 370-7589 or by fax (916) 263-1897.							
Student Name - Print	_							
Student Signature	Date							
School Official	Date							



Definitions

- "Number of Students Who Began the Program" means the number of students who began a program who were scheduled to complete the program within 100% of the published program length within the reporting calendar year and excludes all students who cancelled during the cancellation period.
- "Students Available for Graduation" is the number of students who began the program minus the number of students who have died, been incarcerated, or been called to active military duty.
- "Number of On-time Graduates" is the number of students who completed the program within 100% of the published program length within the reporting calendar year.
- "On-time Completion Rate" is the number of on-time graduates divided by the number of students available for graduation.
- "150% Graduates" is the number of students who completed the program within 150% of the program length (includes on-time graduates).
- "150% Completion Rate" is the number of students who completed the program in the reported calendar year within 150% of the published program length, including on-time graduates, divided by the number of students available for graduation.
- "Graduates Available for Employment" means the number of graduates minus the number of graduates unavailable for employment.
- "Graduates Unavailable for Employment" means the graduates who, after graduation, die, become incarcerated, are called to active military duty, are international students that leave the United States or do not have a visa allowing employment in the United States, or are continuing their education in an accredited or bureau-approved postsecondary institution.
- "Graduates Employed in the Field" means graduates who beginning within six months after a student completes the applicable educational program are gainfully employed, whose employment has been reported, and for whom the institution has documented verification of employment. For occupations for which the state requires passing an examination, the six months period begins after the announcement of the examination results for the first examination available after a student completes an applicable educational program.
- "Placement Rate Employed in the Field" is calculated by dividing the number of graduates gainfully employed in the field by the number of graduates available for employment.
 - "Salary" is as reported by graduate or graduate's employer.
 - "No Salary Information Reported" is the number of graduates for whom, after making reasonable attempts, the school was not able to obtain salary information.





STUDENTS RIGHT TO CANCEL & THE INSTITUTIONAL REFUND POLICY

"STUDENT RIGHT TO CANCEL": A student has the right to cancel the enrollment agreement they signed for a program through attendance at the first class day or the seventh day after enrollment, whichever is later to receive a full refund of charges. The notice of cancellation need not take any particular form, and, however expressed, it is effective if it shows that a student no longer wishes to be bound by the enrollment agreement. However, if a student attended at least one day, in the cancellation period, and did not return to class he/she will be treated as a cancel as it relates to the refund policy and all monies will be returned. If a student is a "no show", meaning they enrolled and never attended a single day of class he/she will also be treated as a no-show as it relates to the refund policy and all monies will be refunded. In both of these instances a formal notice is not required. The student can either no show, stop attending in the first 5 class days or notify admissions verbally that he or she wishes to cancel this enrollment agreement before the end of the cancellation period.

Institutional Refund Policy: If a student drops or withdraws from a program at Southern California Health Institute before completion, tuition refunds will apply as follows:

Students who withdraw from school or stop attending within the first five (5) days of scheduled classes will receive a full refund for tuition and fees.

For refund calculations of tuition and fees, students who withdraw from the program prior to completing sixty percent (60%) of the program will be refunded tuition on a pro rata basis relating to the time enrolled until the last date of attendance. However, if a student withdraws from the institution after completing sixty percent (60%) of the program, no refund will be due them and the tuition cost of the program period will be the student's responsibility.

The students last date of attendance (LDA) will be used to perform the refund calculation and all refunds will be made within 45 days of the date of determination (DOD). The DOD is the date which the student either gave notice to the institution of his/her withdrawal or the date which the institution itself determined that the student will no longer be attending.

If a student does not return from an approved leave of absence, then the last date of attendance will be used as the withdrawal date. Also, if a student does not attend class for fourteen (14) consecutive days, on the 15th day of non-attendance the student will be unofficially withdrawn as of the last date attended.

SOCHi is required to be licensed by BPPE and the state mandates a cancellation and refund policy, the institution must demonstrate compliance with that policy as well as with any unique requirements of ACCET's refund policy. The institution compared and analyzed its institutional refund policy with the state's refund policy and with ACCET's refund policy. The institution determined that because all of SOCHi's programs have a less than 12 month period of financial obligation and because the Institution's policy is always more favorable to the student when compared with ACCET or BPPE, that the institutional refund policy will always be implemented and followed as per the footnote of ACCET's policy on Document 31. Sample calculations of the three policies at different periods of enrollment are available in the Office of Student Finance.

This policy applies to students who withdraw from the school, either officially or unofficially, or are administratively dismissed. Tuition and fee refunds for these students are determined according to the following policy:

The term "Title IV Funds" refers to the Federal Financial Aid programs authorized under the higher education act of 1965 (as amended) and the following programs: Unsubsidized Stafford Loans, Subsidized Stafford Loans, Federal Plus Loans, Federal PELL Grants, Academic Competitiveness Grants (ACG), National Smart Grants, and Federal Supplemental Educational Opportunity Grants (FSEOG).

A student's withdrawal date is the earlier of the date the student began the school's withdrawal process (as described in the Southern California Health Institute catalog) or officially notified the Campus Director of intent to withdraw; or fourteen (14) consecutive days after a student ceases attending scheduled classes without notifying the school.

Note: medical withdrawals and the return of Title IV funds - students who are granted medical withdrawal are treated in the same manner as students who withdraw from the institute.

See school catalog for detailed explanation. Refund calculation examples are available in the student finance office.



SCHOOL PERFORMANCE FACT SHEET CALENDAR YEARS 2021 & 2022

Advanced Professional Massage Therapy Program – 37 weeks

On-Time Completion Rates (Graduation Rates)

Includes data for the two calendar years prior to reporting.

Calendar Year	Number of Students Who Began the Program	Students Available for Graduation	Number of On- Time Graduates	On-Time Completion Rate
2022	77	74	51	68.92%
2021	56	56	39	69.64%

Student's Initials	:Date:	_
Initial only after y	ou have had sufficient time to rea	d and understand the information.

Students Completing Within 150% of the Published Program Length

Calendar Year	Number of Students Who Began the Program	Students Available for Graduation	150% Graduates	150% Completion Rate
2022	77	74	0	0
2021	56	56	0	0

Student's Initials:	Date:	
Initial only after you ha	ave had suffic	ient time to read and understand the information.

Job Placement Rates (includes data for the two calendar years prior to reporting)

Calendar Year	Number of Students Who Began Program	Number of Graduates	Graduates Available for Employment	Graduates Employed in the Field	Placement Rate % Employed in the Field
2022	77	51	48	34	70%
2021	56	56	35	26	74.29%

You may obtain from the institution a list of the employment positions determined to be in the field for which a student received education and training. Please contact mariama@sochi.edu in Career Services for this information.

Gainfully Employed Categories (includes data for the two calendar years prior to reporting)

Part-Time vs. Full-Time Employment

Calendar Year	Graduate Employed in the Field 20-29 Hours Per Week	Graduates Employed in the Field at Least 30 Hours Per Week	Total Graduates Employed in the Field
2022	6	28	34
2021	14	12	26



Single Position vs. Concurrent Aggregated Position

Calendar Year	Graduates Employed in the Field in a Single Position	Graduates Employed in the Field in Concurrent Aggregated Positions	Total Graduates Employed in the Field
2022	34	0	34
2021	21	5	26

Self-Employed / Freelance Positions

Calendar Year	Graduates Employed who are Self- Employed or Working Freelance	Total Graduates Employed in the Field
2022	25	34
2021	16	26

Institutional Employment

Calendar Year	Graduates Employed in the Field who are Employed by the Institution, an Employer Owned by the Institution, or an Employer who Shares Ownership with the Institution.	Total Graduates Employed in the Field
2022	0	34
2021	0	26

Student's Initials:	Date:			
Initial only after yo	ou have had sufficient t	time to read an	id understand tl	he information.



This program may result in freelance or self-employment.

- The work available to graduates of this program is usually for freelance or self-employment.
- This type of work may not be consistent.
- The period of employment can range from one day to weeks to several months.
- Hours worked in a day or week may be more or less than the traditional 8 hour work day or 40 hour work week.
- You can expect to spend unpaid time expanding your networks, advertising, promoting your services, or honing your skills.
- Once graduates begin to work freelance or are self-employed, they will be asked to provide documentation that they are employed as such so that they may be counted as placed for our job placement records.
- Students initialing this disclosure understand that either a majority or all of this school's graduates are employed in this manner and understand what comprises this work style.

Student's Initials	:Date:	
Only initial after y	ou have had sufficient time to	read and understand the information.

Calendar Year	Number of Graduates	Number of Graduates Taking Exam	Number Who Passed First Available Exam	Number Who Failed First Available	Passage Rate
2022	N/A	N/A	N/A	N/A	N/A
2021	N/A	N/A	N/A	N/A	N/A

This program is individually regulated by municipality and there is no statewide licensure, only a voluntary certification.

Student's Initials: Date:

Initial only after you have had sufficient time to read and understand the information.



Student's Initials:

Southern California Health Institute 5644 Vineland Ave. North Hollywood, CA 91601 | 818-980-8990 | www.sochi.edu

Salary and Wage Information (includes data for the two calendar years prior to reporting)

Annual salary and wages reported for graduates employed in the field.

Date:

Calendar Year	Graduates Available for Employment	Graduates Employed in Field	\$20,001 - \$25,000	\$35,001 - \$40,000	•	. ,	No Salary Information Reported
2022	48	34	0	0	0	0	34
2021	35	26	0	0	0	0	26

A list of sources used to substantiate salary disclosures is available from the school. Please contact mariama@sochi.edu in Career Services for this information.

Initial only after you have had sufficient time to read and understand the information.					
Cost of Educational Program					
Total charges for the program for students completing on-time in 2021: \$16,165.00. Total charges for the program for students completing on-time in 2022: \$16,165.00. Additional charges may be incurred if the program is not completed on-time. Student's Initials: Date: Initial only after you have had sufficient time to read and understand the information.					

Federal Student Loan Debt

Most recent three year cohort default rate, as reported by the United State Department of Education.1	The percentage of enrolled students in 2021- 22 receiving federal student loans to pay for this program.	The average amount of federal student loan debt of 2021-22 graduates who took out federal student loans at this institution.	The percentage of graduates in 2021-22 who took out federal student loans to pay for this program.
%0	89%	\$9600.00	84%

¹The percentage of students who defaulted on their federal student loans is called the Cohort Default Rate (CDR). It shows the percentage of this school's students who were more than 270 days (9 months) behind on their federal student loans within three years of when the first payment was due. This is the most recent CDR reported by the U.S. Department of Education.



Student's Initials: Date:	
Initial only after you have had sufficient time	to read and understand the information.
	te Postsecondary Education. Regardless of any information you may have tarting salaries, or license exam passage rates, this fact sheet contains the
	his fact sheet that have not been satisfactorily answered by the institution ostsecondary Education at 1747 N. Market Blvd., Sacramento, CA 95834, 888) 370-7589 or by fax (916) 263-1897.
Student Name - Print	
Student Signature	 Date
School Official	 Date



Definitions

- "Number of Students Who Began the Program" means the number of students who began a program who were scheduled to complete the program within 100% of the published program length within the reporting calendar year and excludes all students who cancelled during the cancellation period.
- "Students Available for Graduation" is the number of students who began the program minus the number of students who have died, been incarcerated, or been called to active military duty.
- "Number of On-time Graduates" is the number of students who completed the program within 100% of the published program length within the reporting calendar year.
- "On-time Completion Rate" is the number of on-time graduates divided by the number of students available for graduation.
- "150% Graduates" is the number of students who completed the program within 150% of the program length (includes on-time graduates).
- "150% Completion Rate" is the number of students who completed the program in the reported calendar year within 150% of the published program length, including on-time graduates, divided by the number of students available for graduation.
- "Graduates Available for Employment" means the number of graduates minus the number of graduates unavailable for employment.
- "Graduates Unavailable for Employment" means the graduates who, after graduation, die, become
 incarcerated, are called to active military duty, are international students that leave the United States or do not
 have a visa allowing employment in the United States, or are continuing their education in an accredited or
 bureau-approved postsecondary institution.
- "Graduates Employed in the Field" means graduates who beginning within six months after a student completes the applicable educational program are gainfully employed, whose employment has been reported, and for whom the institution has documented verification of employment. For occupations for which the state requires passing an examination, the six months period begins after the announcement of the examination results for the first examination available after a student completes an applicable educational program.
- "Placement Rate Employed in the Field" is calculated by dividing the number of graduates gainfully employed in the field by the number of graduates available for employment.
- "Salary" is as reported by graduate or graduate's employer.
- "No Salary Information Reported" is the number of graduates for whom, after making reasonable attempts, the school was not able to obtain salary information.



STUDENTS RIGHT TO CANCEL & THE INSTITUTIONAL REFUND POLICY

"STUDENT RIGHT TO CANCEL": A student has the right to cancel the enrollment agreement they signed for a program through attendance at the first class day or the seventh day after enrollment, whichever is later to receive a full refund of charges. The notice of cancellation need not take any particular form, and, however expressed, it is effective if it shows that a student no longer wishes to be bound by the enrollment agreement. However, if a student attended at least one day, in the cancellation period, and did not return to class he/she will be treated as a cancel as it relates to the refund policy and all monies will be returned. If a student is a "no show", meaning they enrolled and never attended a single day of class he/she will also be treated as a no-show as it relates to the refund policy and all monies will be refunded. In both of these instances a formal notice is not required. The student can either no show, stop attending in the first 5 class days or notify admissions verbally that he or she wishes to cancel this enrollment agreement before the end of the cancellation period.

Institutional Refund Policy: If a student drops or withdraws from a program at Southern California Health Institute before completion, tuition refunds will apply as follows:

Students who withdraw from school or stop attending within the first five (5) days of scheduled classes will receive a full refund for tuition and fees.

For refund calculations of tuition and fees, students who withdraw from the program prior to completing sixty percent (60%) of the program will be refunded tuition on a pro rata basis relating to the time enrolled until the last date of attendance. However, if a student withdraws from the institution after completing sixty percent (60%) of the program, no refund will be due them and the tuition cost of the program period will be the student's responsibility.

The students last date of attendance (LDA) will be used to perform the refund calculation and all refunds will be made within 45 days of the date of determination (DOD). The DOD is the date which the student either gave notice to the institution of his/her withdrawal or the date which the institution itself determined that the student will no longer be attending.

If a student does not return from an approved leave of absence, then the last date of attendance will be used as the withdrawal date. Also, if a student does not attend class for fourteen (14) consecutive days, on the 15th day of non-attendance the student will be unofficially withdrawn as of the last date attended.

SOCHi is required to be licensed by BPPE and the state mandates a cancellation and refund policy, the institution must demonstrate compliance with that policy as well as with any unique requirements of ACCET's refund policy. The institution compared and analyzed its institutional refund policy with the state's refund policy and with ACCET's refund policy. The institution determined that because all of SOCHi's programs have a less than 12 month period of financial obligation and because the Institution's policy is always more favorable to the student when compared with ACCET or BPPE, that the institutional refund policy will always be implemented and followed as per the footnote of ACCET's policy on Document 31. Sample calculations of the three policies at different periods of enrollment are available in the Office of Student Finance.

This policy applies to students who withdraw from the school, either officially or unofficially, or are administratively dismissed. Tuition and fee refunds for these students are determined according to the following policy:

The term "Title IV Funds" refers to the Federal Financial Aid programs authorized under the higher education act of 1965 (as amended) and the following programs: Unsubsidized Stafford Loans, Subsidized Stafford Loans, Federal Plus Loans, Federal PELL Grants, Academic Competitiveness Grants (ACG), National Smart Grants, and Federal Supplemental Educational Opportunity Grants (FSEOG).

A student's withdrawal date is the earlier of the date the student began the school's withdrawal process (as described in the Southern California Health Institute catalog) or officially notified the Campus Director of intent to withdraw; or fourteen (14) consecutive days after a student ceases attending scheduled classes without notifying the school.

Note: medical withdrawals and the return of Title IV funds - students who are granted medical withdrawal are treated in the same manner as students who withdraw from the institute.

See school catalog for detailed explanation. Refund calculation examples are available in the student finance office.



SCHOOL PERFORMANCE FACT SHEET CALENDAR YEARS 2020 & 2021

Medical Assistant Program – 36 weeks

On-Time Completion Rates (Graduation Rates)

Includes data for the two calendar years prior to reporting.

Calendar Year	Number of Students Who Began the Program	Students Available for Graduation	Number of On- Time Graduates	On-Time Completion Rate
2022	35	32	22	69%
2021	64	64	55	85.94%

Student's Initials:	:Date:	
Initial only after y	ou have had sufficient time to	read and understand the information.

Students Completing Within 150% of the Published Program Length

Calendar Year	Number of Students Who Began the Program	Students Available for Graduation	150% Graduates	150% Completion Rate
2022	35	32	0	0%
2021	64	64	0	0%

Student's Initials:	Date:	_
Initial only after yo	u have had sufficient time to read	and understand the information.



Job Placement Rates (includes data for the two calendar years prior to reporting)

Calendar Year	Number of Students Who Began Program	Number of Graduates	Graduates Available for Employment	Graduates Employed in the Field	Placement Rate % Employed in the Field
2021	64	55	47	34	72.34%
2022	35	22	19	14	73%

You may obtain from the institution a list of the employment positions determined to be in the field for which a student received education and training. Please contact mariama@sochi.edu in Career Services for this information.

Gainfully Employed Categories (includes data for the two calendar years prior to reporting)

Part-Time vs. Full-Time Employment

Calendar Year	Graduate Employed in the Field 20-29 Hours Per Week	Graduates Employed in the Field at Least 30 Hours Per week	Total Graduates Employed in the Field
2021	0	34	34
2022	0	14	14

Single Position vs. Concurrent Aggregated Position

Calendar Year	Graduates Employed in the Field in a Single Position	Graduates Employed in the Field in Concurrent Aggregated Positions	Total Graduates Employed in the Field
2021	34	0	34
2022	14	0	14



Self-Employed / Freelance Positions

Calendar Year	Graduates Employed who are Employed or Working Freel	
2021	None	34
2022	N/A	14

Institutional Employment

Calendar Year	Graduates Employed in the Field who are Employed by the Institution, an Employer Owned by the Institution, or an Employer who Shares Ownership with the Institution.		Total Graduates Employed in the Field
2021	0		34
2022	0		14

Student's Initials:	Date:	
Initial only after yo	u have had sufficient	time to read and understand the information.



Salary and Wage Information (includes data for the two calendar years prior to reporting)

Annual salary and wages reported for graduates employed in the field.

Calendar Year	Graduates Available for Employment	Graduates Employed in Field	\$20,001 - \$25,000	\$35,001 - \$40,000	-		No Salary Information Reported
2021	47	34	0	0		0	34
2022	19	14	0	0		0	14

A list of sources used to substantiate salary disclosures is available from the school. Please contact mariama@sochi.edu in Career Services for this information.

Student's Initials: _	Date:	
Initial only after yo	u have had sufficient time	to read and understand the information.

Cost of Educational Program

Total charges for the program for students completing on-time in 2021: \$16,495.00.	Total charges for
the program for students completing on-time in 2022: \$16,495.00. Additional charges	s may be incurred if
the program is not completed on-time.	

		
Student's Initials:	Date:	

Initial only after you have had sufficient time to read and understand the information.

Federal Student Loan Debt

Most recent three year cohort default rate, as reported by the United State Department of Education.1	The percentage of enrolled students in 2019-20 receiving federal student loans to pay for this program.	The average amount of federal student loan debt of 2019 -20 graduates who took out federal student loans at this institution.	The percentage of graduates in 2019-20 who took out federal student loans to pay for this program
0%	89%	\$9600.00	84%

¹The percentage of students who defaulted on their federal student loans is called the Cohort Default Rate (CDR). It shows the percentage of this school's students who were more than 270 days (9 months) behind on their federal student loans within three years of when the first payment was due. This is the most recent CDR reported by the U.S. Department of Education.





<u>Licensure Examination</u> <u>Passage Rates (includes data</u>

| 818-980-8990 | www.sochi.edu

for the two calendar years prior to reporting

Calendar Year	Number of Graduates	Number of Graduates Taking Exam	Number Who Passed First Available Exam	Number Who Failed First Available Exam	Passage Rate
2021	N/A	N/A	N/A	N/A	N/A
2022	N/A	N/A	N/A	N/A	N/A
This program does not lead to licensure. Student's Initials: Date: Initial only after you have had sufficient time to read and understand the information. This fact sheet is filed with the Bureau for Private Postsecondary Education. Regardless of any information you may have relating to completion rates, placement rates, starting salaries, or license exam passage rates, this fact sheet contains the information as calculated pursuant to state law. Any questions a student may have regarding this fact sheet that have not been satisfactorily answered by the institution may be directed to the Bureau for Private Postsecondary Education at 2535 Capitol Oaks Drive, Suite 400, Sacramento,					
CA 95833, www.bppe.ca.gov, toll-free telephone number (888) 370-7589 or by fax (916) 263-1897. Student Name - Print Student Signature Date					
School Official		Da	te		



.....

Definitions

- "Number of Students Who Began the Program" means the number of students who began a program who were scheduled to complete the program within 100% of the published program length within the reporting calendar year and excludes all students who cancelled during the cancellation period.
- "Students Available for Graduation" is the number of students who began the program minus the number of students who have died, been incarcerated, or been called to active military duty.
- "Number of On-time Graduates" is the number of students who completed the program within 100% of the published program length within the reporting calendar year.
- "On-time Completion Rate" is the number of on-time graduates divided by the number of students available for graduation.
- "150% Graduates" is the number of students who completed the program within 150% of the program length (includes on-time graduates).
- "150% Completion Rate" is the number of students who completed the program in the reported calendar year within 150% of the published program length, including on-time graduates, divided by the number of students available for graduation.
- "Graduates Available for Employment" means the number of graduates minus the number of graduates unavailable for employment.
- "Graduates Unavailable for Employment" means the graduates who, after graduation, die, become incarcerated, are called to active military duty, are international students that leave the United States or do not have a visa allowing employment in the United States, or are continuing their education in an accredited or bureau-approved postsecondary institution.
- "Graduates Employed in the Field" means graduates who beginning within six months after a student completes the
 applicable educational program are gainfully employed, whose employment has been reported, and for whom the
 institution has documented verification of employment. For occupations for which the state requires passing an
 examination, the six months period begins after the announcement of the examination results for the first
 examination available after a student completes an applicable educational program.
- "Placement Rate Employed in the Field" is calculated by dividing the number of graduates gainfully employed in the field by the number of graduates available for employment.
- "Salary" is as reported by graduate or graduate's employer.
- "No Salary Information Reported" is the number of graduates for whom, after making reasonable attempts, the school was not able to obtain salary information.





STUDENTS RIGHT TO CANCEL & THE INSTITUTIONAL REFUND POLICY

"STUDENT RIGHT TO CANCEL": a student has the right to cancel the enrollment agreement they signed for a program, until midnight of the fifth business day after the first class, to receive a full refund of all charges. If the student has received federal student financial aid funds, the student is entitled to a refund of moneys not paid from federal student financial aid program funds. All refunds will be made within 45 days. If the student was issued non-refundable equipment and/or supplies, the cost of such items will be deducted from any refund that may be due them, however, not to exceed \$200.00 for the nonrefundable registration fee only. If a student is a "no show", meaning they enrolled and never attended a single day of class he/she will also be treated as a cancel as it relates to the refund policy.

"Institutional Refund Policy":

If a student drops or withdraws from a program at Southern California Health Institute before completion, tuition refunds will apply as follows:

Students who withdraw from school or stop attending within the first five (5) days of scheduled classes will receive a full refund for tuition and fees.

Refund calculations of tuition and fees, for students who withdraw from the program prior to completing sixty percent (60%) of the program, will be refunded tuition on a pro rata basis relating to the time enrolled until the last date of attendance. However, if a student withdraws from the institution after completing sixty percent (60%) of the program, no refund will be due them and the tuition cost of the program period will be the student's responsibility.

The students last date of attendance (LDA) will be used to perform the refund calculation and all refunds will be made within 45 days of the date of determination (DOD). The DOD is the date which the student either gave notice to the institution of his/her withdrawal or the date which the institution itself determined that the student will no longer be attending. If a student does not return from an approved leave of absence, then the last date of attendance will be used as the withdrawal date. Also, if a student does not attend class for fourteen (14) consecutive days, on the 15th day of non-attendance the student will be unofficially withdrawn as of the last date attended.

SOCHi is required to be licensed by BPPE and the state mandates a cancellation and refund policy, the institution must demonstrate compliance with that policy as well as with any unique requirements of ACCET's refund policy. The institution compared and analyzed its institutional refund policy with the state's refund policy and with ACCET's refund policy. The institution determined that because all of SOCHi's programs have a less than 12- month period of financial obligation, and because the Institution's policy is always more favorable to the student when compared with ACCET or BPPE, that the institutional refund policy will always be implemented and followed as per the footnote of ACCET's policy on Document 31. Sample calculations of the three policies at different periods of enrollment are available in the Office of Student Finance. This policy applies to students who withdraw from the school, either officially or unofficially, or are administratively dismissed. Tuition and fee refunds for these students are determined according to the following policy: The term "Title IV Funds" refers to the Federal Financial Aid programs authorized under the higher education act of 1965 (as amended) and the following programs: Unsubsidized Stafford Loans, Subsidized Stafford Loans, Federal Plus Loans, Federal PELL Grants, Academic Competitiveness Grants (ACG), National Smart Grants, and Federal Supplemental Educational Opportunity Grants (FSEOG).



SCHOOL PERFORMANCE FACT SHEET CALENDAR YEARS 2021 & 2022

Medical Billing and Coding Specialist Program – 37 weeks

On-Time Completion Rates (Graduation Rates)

Includes data for the two calendar years prior to reporting.

Calendar Year	Number of Students Who Began the Program	Students Available for Graduation	Number of On- Time Graduates	On-Time Completion Rate
2022	38	38	29	72%
2021	52	52	46	88%

Student's Initials:	Date:			
Initial only after vo	u have had sufficient	time to read and	understand the in	nformation.

Students Completing Within 150% of the Published Program Length

Calendar	Number of Students	Students	150%	150%
Year	Who Began the	Available for	Graduates	Completion Rate
	Program	Graduation		
2022	38	38	0	0%
2021	52	52	0	0

Student's Initials:	Date:
Initial only after you have	had sufficient time to read and understand the information.



Job Placement Rates (includes data for the two calendar years prior to reporting)

Calendar Year	Number of Students Who Began Program	Number of Graduates	Graduates Available for Employment	Graduates Employed in the Field	Placement Rate % Employed in the Field
2022	38	29	25	18	72%
2021	52	46	36	26	72%

You may obtain from the institution a list of the employment positions determined to be in the field for which a student received education and training. Please email mariama@sochi.edu for this information.

Gainfully Employed Categories (includes data for the two calendar years prior to reporting)

Part-Time vs. Full-Time Employment

Calendar Year	Graduate Employed in the Field 20-29 Hours Per Week	Graduates Employed in the Field at Least 30 Hours Per Week	
2022	2	16	18
2021	0	26	26

Licensure Examination Passage Rates (includes data for the two calendar years prior to reporting

Calendar Year	Number of Graduates	Number Graduates Taking	Number Who Passed First Available Exam	Number Who Failed First	Passage Rate
2022	N/A	Exam		Available	<u> </u>
2021	N/A	N/A	N/A	Exam	
		N1/A	N/A	N/A	N/A
This program is individua	ally regulated by municipal	lity and N/A			N/A

there is no statewide licensure, only a voluntary certification.

N/A



Single Position vs. Concurrent Aggregated Position

Calendar Year	Graduates Employed in the Field in a Single Position	Graduates Employed in the Field in Concurrent Aggregated Positions	Total Graduates Employed in the Field
2022	18	0	18
2021	26	0	26

Self-Employed / Freelance Positions

Calendar Year	Graduates Employed who are Self- Employed or Working Freelance	Total Graduates Employed in the Field
2022	0	18
2021	0	26

Institutional Employment

Calendar Year	Graduates Employed in the Field who are Employed by the Institution, an Employer Owned by the Institution, or an Employer who Shares Ownership with the Institution.	Total Graduates Employed in the Field
2022	0	18
2021	0	26

Student's Initials	:Date:	
Initial only after y	ou have had sufficient ti	me to read and understand the information.

This program may result in freelance or self-employment.





- The work available to graduates of this program is usually for freelance or self-employment.
- This type of work may not be consistent.
- The period of employment can range from one day to weeks to several months.
- Hours worked in a day or week may be more or less than the traditional 8 hour work day or 40 hour work week.
- You can expect to spend unpaid time expanding your networks, advertising, promoting your services, or honing your skills.
- Once graduates begin to work freelance or are self-employed, they will be asked to provide documentation that they
 are employed as such so that they may be counted as placed for our job placement records.
- Students initialing this disclosure understand that either a majority or all of this school's graduates are employed in this manner and understand what comprises this work style.

Student's Initials:Date: Only initial after you have had sufficient time to read and understand the information.							
Salary and Wage Information (includes data for the two calendar years prior to reporting) Annual salary and wages reported for graduates employed in the field.							
Calendar	Graduates	Graduates		\$35,001	\$40,001	\$45,001	No Salary
Year	Available for	Employed in	-	-	-	-	Information
	Employment	Field	\$25,000	\$40,000	\$45,000	\$50,000	Reported
2022	25	18	0	0	0	0	18
2021	·						
A list of sources used to substantiate salary disclosures is available from the school. Please email mariama@sochi.edu for this information. Student's Initials: ——Date: Initial only after you have had sufficient time to read and understand the information. Cost of Educational Program							
students compon-time. Student's Initia	for the program for stude pleting on-time in 2022: \$ als: Date: ryou have had sufficient tir	16,795.00. Additional ch	narges may	be incurred	•	•	•

The percentage of

graduates in 2020-

21 with federal



Most recent three

year cohort default

rate, as reported by

School Official

Federal Student Loan Debt

The average amount of

federal student loan debt

of 2020-21 graduates

Date

The percentage of

enrolled students in

2020-21 receiving

the United State Department of	federal student loans to pay for this	who took out federal student loans at this	student loans as calculated by the
Education. ¹	program.	institution.	institution.
0	89%	\$9600.00	84%
the percentage of this school within three years of when the	's students who were more than	dent loans s called the Cohort Den 270 days (9 months) behind on is the most recent CDR reported	n their federal student loans
Student's Initials:		understand the information.	
	placement rates, starting salarie	dary Education. Regardless of a s, or license exam passage rates	, , ,
may be directed to the B	Bureau for Private Postsecon	t that have not been satisfactorily dary Education at 1747 N. phone number (888) 370-7589 or	Market Blvd., Ste 225,
Student Name - Print			
Student Signature		 Date	



www.sochi.edu

Definitions

- "Number of Students Who Began the Program" means the number of students who began a program who were scheduled to complete the program within 100% of the published program length within the reporting calendar year and excludes all students who cancelled during the cancellation period.
- "Students Available for Graduation" is the number of students who began the program minus the number of students who have died, been incarcerated, or been called to active military duty.
- "Number of On-time Graduates" is the number of students who completed the program within 100% of the
 published program length within the reporting calendar year.
 "On-time Completion Rate" is the number of ontime graduates divided by the number of students available for graduation.
- "150% Graduates" is the number of students who completed the program within 150% of the program length (includes on-time graduates).
- "150% Completion Rate" is the number of students who completed the program in the reported calendar year within 150% of the published program length, including on-time graduates, divided by the number of students available for graduation.
- "Graduates Available for Employment" means the number of graduates minus the number of graduates
 unavailable for employment. "Graduates Unavailable for Employment" means the graduates who, after
 graduation, die, become incarcerated, are called to active military duty, are international students that leave the
 United States or do not have a visa allowing employment in the United States, or are continuing their education in
 an accredited or bureau-approved postsecondary institution.
- "Graduates Employed in the Field" means graduates who beginning within six months after a student completes the applicable educational program are gainfully employed, whose employment has been reported, and for whom the institution has documented verification of employment. For occupations for which the state requires passing an examination, the six months period begins after the announcement of the examination results for the first examination available after a student completes an applicable educational program. •"Placement Rate Employed in the Field" is calculated by dividing the number of graduates gainfully employed in the field by the number of graduates available for employment.
- "Number of Graduates Taking Exam" is the number of graduates who took the first available exam in the reported calendar year. Revised: January 28, 2020 "
- "First Available Exam Date" is the date for the first available exam after a student completed a program.
- "Passage Rate" is calculated by dividing the number of graduates who passed the exam by the number of graduates who took the reported licensing exam.
- "Number Who Passed First Available Exam" is the number of graduates who took and passed the first available licensing exam after completing the program.
- "Salary" is as reported by graduate or graduate's employer.
- "No Salary Information Reported" is the number of graduates for whom, after making reasonable attempts, the school was not able to obtain salary information.



STUDENTS RIGHT TO CANCEL & THE INSTITUTIONAL REFUND POLICY

| 818-980-8990 | www.sochi.edu

"STUDENT RIGHT TO CANCEL": a student has the right to cancel the enrollment agreement they signed for a program up through attendance at the first class session or the seventh day after enrollment, whichever is later, to receive a full refund of all charges. If the student has received federal student financial aid funds, the student is entitled to a refund of moneys not paid from federal student financial aid program funds. All refunds will be made within 45 days. If the student was issued non-refundable equipment and/or supplies, the cost of such items will be deducted from any refund that may be due them, however, not to exceed \$200.00 for the nonrefundable registration fee only. If a student is a "no show", meaning they enrolled and never attended a single day of class he/she will also be treated as a cancel as it relates to the refund policy.

"INSTITUTIONAL REFUND POLICY": If a student drops or withdraws from a program at Southern California Health Institute before completion, tuition refunds will apply as follows:

Students who withdraw from school or stop attending within the first five (5) days of scheduled classes will receive a full refund for tuition and fees.

For refund calculations, there are two periods in each program; the first is from the first day of the program until the midpoint of the program, and the second period is from the midpoint of the program until the anticipated graduation day. Students who withdraw from the program prior to completing sixty percent (60%) of either the first or second period will be refunded on a pro rata basis relating to the time enrolled until the last date of attendance. However, if a student withdraws from the institution after completing sixty percent (60%) of the first or the second period, no refund will be due them and the cost of either period will be the student's responsibility.

The students last date of attendance (LDA) will be used to perform the refund calculation and all refunds will be made within 45 days of the date of determination (DOD). The DOD is the date which the student either gave notice to the institution of his/her withdrawal or the date which the institution itself determined that the student will no longer be attending.

If a student attended 50% or more of the class(s) that he/she were scheduled to attend at the time of their withdrawal, the student will be charged for the full cost of the class(s).

If a student does not return from an approved leave of absence, then the last date of attendance will be used as the withdrawal date. Also, if a student does not attend class for fourteen (14) consecutive days, on the 15th day of non-attendance the student will be unofficially withdrawn as of the last date attended.

As required by ACCET, the state organization's (BPPE) refund policy and ACCET's refund policy must be compared side by side in the instance of cancellation or withdrawal and the one that is more lenient to the student must be applied.

This policy applies to students who withdraw from the school, either officially or unofficially, or are administratively dismissed. Tuition and fee refunds for these students are determined according to the following policy:

The term "Title IV Funds" refers to the Federal Financial Aid programs authorized under the higher education act of 1965 (as amended) and the following programs: Unsubsidized Stafford Loans, Subsidized Stafford Loans, Federal PLUS Loans, Federal PELL Grants, Academic Competitiveness Grants (ACG), National Smart Grants, and Federal Supplemental Educational Opportunity Grants (FSEOG).

A student's withdrawal date is the earlier of the date the student began the school's withdrawal process (as described in the Southern California Health Institute catalog) or officially notified the Campus President of intent to withdraw; or fourteen (14) consecutive days after a student ceases attending scheduled classes without notifying the school. See school catalog for detailed explanation. Refund calculation examples are available in the student finance office.



SCHOOL PERFORMANCE FACT SHEET CALENDAR YEARS 2021 & 2022

Physical Therapy Aide Program – 38 weeks

On-Time Completion Rates (Graduation Rates)

Includes data for the two calendar years prior to reporting.

Calendar Year	Number of Students Who Began the	Students Available for	Number of On- Time	On-Time Completion Rate
	Program	Graduation	Graduates	Compion runo
2022	39	39	29	74%
2021	36	36	29	80.56%

Student's Initials	:Date: _	
Initial only after y	ou have had suff	icient time to read and understand the information.

Students Completing Within 150% of the Published Program Length

Calendar Year	Number of Students Who Began the Program	Students Available for Graduation	150% Graduates	150% Completion Rate
2022	39	39	0	0%
2021	36	36	0	0

Student's Initials	:Date:	<u>-</u>
Initial only after y	ou have had sufficient time to read	and understand the information.



Job Placement Rates (includes data for the two calendar years prior to reporting)

Calendar Year	Number of Students Who Began Program	Number of Graduates	Graduates Available for Employment	Graduates Employed in the Field	Placement Rate % Employed in the Field
2022	39	29	25	18	72%
2021	36	29	24	18	75%

You may obtain from the institution a list of the employment positions determined to be in the field for which a student received education and training. Please contact mariama@sochi.edu in Career Services for this information.

Gainfully Employed Categories (includes data for the two calendar years prior to reporting)

Part-Time vs. Full-Time Employment

Calendar Year	Graduate Employed in the Field 20-29 Hours Per Week	Graduates Employed in the Field at Least 30 Hours Per Week	
2022	6	12	18
2021	6	12	18



5644 Vineland Ave. North Hollywood, CA 91601 | 818-980-8990 | www.sochi.edu

Single Position vs. Concurrent Aggregated Position

Calendar Year	Graduates Employed in the Field in a Single Position	Graduates Employed in the Field in Concurrent Aggregated Positions	Total Graduates Employed in the Field
2022	18	0	18
2021	18	0	18

Self-Employed / Freelance Positions

Calendar Year	Graduates Employed who are Self- Employed or Working Freelance	Total Graduates Employed in the Field
2022	1	17
2021	4	18

Institutional Employment

Calendar Year	Graduates Employed in the Field who are Employed by the Institution, an Employer Owned by the Institution, or an Employer who Shares Ownership with the Institution.	Total Graduates Employed in the Field
2022	0	18
2021	0	18

Student's Initials:	Date:	
Initial only after yo	u have had sufficient t	time to read and understand the information.





This program may result in freelance or self-employment.

- The work available to graduates of this program is usually for freelance or self-employment.
- This type of work may not be consistent.
- The period of employment can range from one day to weeks to several months.
- Hours worked in a day or week may be more or less than the traditional 8 hour work day or 40 hour work week.
- You can expect to spend unpaid time expanding your networks, advertising, promoting your services, or honing your skills.
- Once graduates begin to work freelance or are self-employed, they will be asked to provide documentation that they are employed as such so that they may be counted as placed for our job placement records.
- Students initialing this disclosure understand that either a majority or all of this school's graduates are employed in

this manner and understand what comprises this work style.	
Student's Initials:Date: Only initial after you have had sufficient time to read and understand the information.	





Salary and Wage Information (includes data for the two calendar years prior to reporting)

Annual salary and wages reported for graduates employed in the field.

	, ,	•	. ,				
Calendar	Graduates	Graduates	\$20,001	\$35,001	\$40,001	\$45,001	No Salary
Year	Available for	Employed in	-	-	-	-	Information
	Employment	Field	\$25,000	\$40,000	\$45,000	\$50,000	Reported
2022	25	18	0	0	0	0	18
2021	24	18	0	0	0	0	18

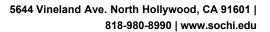
A list of sources used to substantiate salary disclosures is available from the school. Please contact mariama@sochi.edu in Career Services for this information.

Student's Initials:	Date:
Initial only after you have	had sufficient time to read and understand the information.

Licensure Examination Passage Rates (includes data for the two calendar years prior to reporting

Calendar Year	Number of Graduates	Number of Graduates Taking Exam	Number Who Passed First Available Exam	Number Who Failed First Available Exam	Passage Rate
2022	N/A	N/A	N/A	N/A	N/A
2021	N/A	N/A	N/A	N/A	N/A

This program is invididua only a voluntary certification	, ,	y municipality and there is no statewide licensure,
Student's Initials:	Date:	
Initial only after you ha	ve had suffici	ent time to read and understand the information.





Cost of Educational Program

Total charges for the program for students completing on-time in 2021: \$16,645.00. Total charges for the program for students completing on-time in 2022: \$16,645.00. Additional charges may be incurred if the program is not completed on-time.

Student's Initia	ls:D)ate:	
Initial only after	you have ha	d sufficient time to read and	understand the information.

Federal Student Loan Debt

Most recent three	The percentage of	The average amount of	The percentage of
year cohort default	enrolled students in	federal student loan debt	graduates in 2021-
rate, as reported by	2021-22 receiving	of 2021-22 graduates	22 who took out
the United State	federal student loans	who took out federal	federal student loans
Department of	to pay for this	student loans at this	to pay for this
Education. ¹	program.	institution.	program
0	89%	\$9600.00	84%

¹ The percentage of students who defaulted	d on their federal student loar	ns is called the Cohort Default Rate	(CDR). It shows
the percentage of this school's students v	vho were more than 270 da	ays (9 months) behind on their fede	ral student loans
within three years of when the first payme	ent was due. This is the m	ost recent CDR reported by the U.S	S. Department of
Education.			

Student's Initials:	Date:	
Initial only after you h	ave had sufficient	time to read and understand the information.

This fact sheet is filed with the Bureau for Private Postsecondary Education. Regardless of any information you may have relating to completion rates, placement rates, starting salaries, or license exam passage rates, this fact sheet contains the

Southern California Health Institute



School Official

5644 Vineland Ave. North Hollywood, CA 91601 | 818-980-8990 | www.sochi.edu

information as calculated pursuant to state law.

may be directed to the Bureau for Private Postsecondary Education at 1747 N. Market Blvd, Ste 225 Sacramento, 95834, www.bppe.ca.gov, toll-free telephone number (888) 370-7589 or by fax (916) 263-1897.

Student Name - Print

Student Signature

Date

Date

Any questions a student may have regarding this fact sheet that have not been satisfactorily answered by the institution



5644 Vineland Ave. North Hollywood, CA 91601 | 818-980-8990 | www.sochi.edu

Definitions

- "Number of Students Who Began the Program" means the number of students who began a program who were scheduled to complete the program within 100% of the published program length within the reporting calendar year and excludes all students who cancelled during the cancellation period.
- "Students Available for Graduation" is the number of students who began the program minus the number of students who have died, been incarcerated, or been called to active military duty.
- "Number of On-time Graduates" is the number of students who completed the program within 100% of the published program length within the reporting calendar year.
- "On-time Completion Rate" is the number of on-time graduates divided by the number of students available for graduation.
- "150% Graduates" is the number of students who completed the program within 150% of the program length (includes on-time graduates).
- "150% Completion Rate" is the number of students who completed the program in the reported calendar year within 150% of the published program length, including on-time graduates, divided by the number of students available for graduation.
- "Graduates Available for Employment" means the number of graduates minus the number of graduates unavailable for employment.
- "Graduates Unavailable for Employment" means the graduates who, after graduation, die, become
 incarcerated, are called to active military duty, are international students that leave the United States or do not
 have a visa allowing employment in the United States, or are continuing their education in an accredited or
 bureau-approved postsecondary institution.
- "Graduates Employed in the Field" means graduates who beginning within six months after a student completes the applicable educational program are gainfully employed, whose employment has been reported, and for whom the institution has documented verification of employment. For occupations for which the state requires passing an examination, the six months period begins after the announcement of the examination results for the first examination available after a student completes an applicable educational program.
- "Placement Rate Employed in the Field" is calculated by dividing the number of graduates gainfully employed in the field by the number of graduates available for employment.
- "Salary" is as reported by graduate or graduate's employer.
- "No Salary Information Reported" is the number of graduates for whom, after making reasonable attempts, the school was not able to obtain salary information.



5644-5646 Vineland Ave. North Hollywood, CA 91601 | 818-980-8990 | www.sochi.edu

STUDENTS RIGHT TO CANCEL & THE INSTITUTIONAL REFUND POLICY

"STUDENT RIGHT TO CANCEL": A student has the right to cancel the enrollment agreement they signed for a program through attendance at the first class day or the seventh day after enrollment, whichever is later to receive a full refund of charges. The notice of cancellation need not take any particular form, and, however expressed, it is effective if it shows that a student no longer wishes to be bound by the enrollment agreement. However, if a student attended at least one day, in the cancellation period, and did not return to class he/she will be treated as a cancel as it relates to the refund policy and all monies will be returned. If a student is a "no show", meaning they enrolled and never attended a single day of class he/she will also be treated as a no-show as it relates to the refund policy and all monies will be refunded. In both of these instances a formal notice is not required. The student can either no show, stop attending in the first 5 class days or notify admissions verbally that he or she wishes to cancel this enrollment agreement before the end of the cancellation period.

Institutional Refund Policy: If a student drops or withdraws from a program at Southern California Health Institute before completion, tuition refunds will apply as follows:

Students who withdraw from school or stop attending within the first five (5) days of scheduled classes will receive a full refund for tuition and fees.

For refund calculations of tuition and fees, students who withdraw from the program prior to completing sixty percent (60%) of the program will be refunded tuition on a pro rata basis relating to the time enrolled until the last date of attendance. However, if a student withdraws from the institution after completing sixty percent (60%) of the program, no refund will be due them and the tuition cost of the program period will be the student's responsibility.

The students last date of attendance (LDA) will be used to perform the refund calculation and all refunds will be made within 45 days of the date of determination (DOD). The DOD is the date which the student either gave notice to the institution of his/her withdrawal or the date which the institution itself determined that the student will no longer be attending.

If a student does not return from an approved leave of absence, then the last date of attendance will be used as the withdrawal date. Also, if a student does not attend class for fourteen (14) consecutive days, on the 15th day of non-attendance the student will be unofficially withdrawn as of the last date attended.

SOCHi is required to be licensed by BPPE and the state mandates a cancellation and refund policy, the institution must demonstrate compliance with that policy as well as with any unique requirements of ACCET's refund policy. The institution compared and analyzed its institutional refund policy with the state's refund policy and with ACCET's refund policy. The institution determined that because all of SOCHi's programs have a less than 12 month period of financial obligation and because the Institution's policy is always more favorable to the student when compared with ACCET or BPPE, that the institutional refund policy will always be implemented and followed as per the footnote of ACCET's policy on Document 31. Sample calculations of the three policies at different periods of enrollment are available in the Office of Student Finance.

This policy applies to students who withdraw from the school, either officially or unofficially, or are administratively dismissed. Tuition and fee refunds for these students are determined according to the following policy:

The term "Title IV Funds" refers to the Federal Financial Aid programs authorized under the higher education act of 1965 (as amended) and the following programs: Unsubsidized Stafford Loans, Subsidized Stafford Loans, Federal Plus Loans, Federal PELL Grants, Academic Competitiveness Grants (ACG), National Smart Grants, and Federal Supplemental Educational Opportunity Grants (FSEOG).

A student's withdrawal date is the earlier of the date the student began the school's withdrawal process (as described in the Southern California Health Institute catalog) or officially notified the Campus Director of intent to withdraw; or fourteen (14) consecutive days after a student ceases attending scheduled classes without notifying the school.

Note: medical withdrawals and the return of Title IV funds - students who are granted medical withdrawal are treated in the same manner as students who withdraw from the institute.

See school catalog for detailed explanation. Refund calculation examples are available in the student finance office.