SCHOOL PERFORMANCE FACT SHEET



CALENDAR YEARS 2021 & 2022

Doctor of Hebrew Letters - 3 years (average)

On-Time Completion Rates (Graduation Rates)

Includes data for the two calendar years prior to reporting.

Calendar Year	Number of Students Who Began the Program	Students Available for Graduation	Number of On- Time Graduates	On-Time Completion Rate
2021	0	0	0	0
2022	4	1	1	1

Student's Initials:	Date:	

Job Placement Rates (includes data for the two calendar years prior to reporting)

Year	Students Who	of	Graduates Available for Employment	Employed in the	Placement Rate % Employed in the Field
2021	0	0	0	0	0
2022	4	1	1	1	100

You may obtain from the institution a list of the employment positions determined to be in the field for which a student received education and training. Please contact Program Director for additional information

Gainfully Employed Categories (includes data for the two calendar years prior to reporting)

Part-Time vs. Full-Time Employment

	•	Field at Least 30 Hours Per	Total Graduates Employed in the Field
2021		n/a	
2022	0	1	1

Single Position vs. Concurrent Aggregated Position

Calendar Year	Graduates Employed in the Field in a Single Position	Graduates Employed in the Field in Concurrent Aggregated Positions	Total Graduates Employed in the Field
2021		n/a	
2022	1	0	1

Self-Employed / Freelance Positions

Calendar Year	Graduates Employed who are Self- Employed or Working Freelance	Total Graduates Employed in the Field
2021	n/a	
2022	0	1

Institutional Employment

	Graduates Employed in the Field who are Employed by the Institution, an Employer Owned by the Institution, or an Employer who Shares Ownership with the Institution.	Employed in the Field
2021	n/a	
2022	0	1

Student's Initials:	Date:	
Initial only after you h	ave had sufficient t	ime to read and understand the information.
IF the majority of grad	uates from this pro	gram obtain jobs in self-employment or freelance work
add:		
This program may result i	n freelance or self-em	ployment.
☐The work available to gr	aduates of this progra	am is usually for freelance or self-employment.
\square This type of work may	not be consistent.	
☐ The period of employm	ent can range from or	ne day to weeks to several months.
\square Hours worked in a day	or week may be more	or less than the traditional 8 hour work day or 40 hour work
week.		
☐ You can expect to spen	d unpaid time expand	ing your networks, advertising, promoting your services, or
honing your skills.		
☐ Once graduates begin	to work freelance or a	re self-employed, they will be asked to provide documentation
that they are employed	d as such so that they	may be counted as placed for our job placement records.
☐ Students initialing this	disclosure understand	that either a majority or all of this school's graduates are
employed in this manr	ner and understand wh	nat comprises this work style.

<u>License Examination Passage Rates (includes data for the two calendar years prior to reporting)</u>

Only initial after you have had sufficient time to read and understand the information.

Calendar Year	Number of Graduates in Calendar Year	Number of Graduates Taking Exam	Number Who Passed First Available Exam	Faile	ber Who Pass d First Rate able Exam
2021	n/a	n/a	n/a		n/a
2022	n/a	n/a	n/a		n/a

Licensure examination passage data is not available from the state agency administering the examination.

We are unable to collect data from $\underline{\ \ }$ graduates.

Student's Initials:_____Date: _____

	Initials:Date:						
Initial onl	y after you have had suffic	cient time to	read and u	nderstand t	the informat	ion.	
Salary and	d Wage Information (inclu	des data for	the two ca	lendar vear	s prior to re	portina)	
_	lary and wages reported fo			_	-		
Calendar	Graduates	Graduates		\$65,001	\$70,001	_100 0	No salary
			300,000	303,001	\$70,001	00	Reported
Year	Available for	Employed in Field	-	-	-		
	Employment		\$65,000	\$70,000	\$75,000		
2021		•	n/a	•	•	•	
2022	1	1					1
Δ list of sou	urces used to substantiate sala	ry disclosures	is available f	rom the scho	nol		•
	tact the Program Director	iry disclosures	is available i	rom the scho	Ю.		
	_						
	Initials:Date:						
Initial onl	y after you have had suffic	cient time to	read and u	nderstand t	the informat	ion.	
Cost of Ed	lucational Program						
	ges for the program for studen	ts completing (on time in 20	022 is \$7000.			
_	ges may be higher for students			·			
	jes maj se mgmer ror stademe		ombiere on r	ime.			
_	ies for the program for studen		•				
Total charg	ges for the program for studen	ts completing (on-time in 20	021: \$4000.			
Total charg Total charg	ges may be higher for students	ts completing of that do not co	on-time in 20 omplete on t	021: \$4000.			
Total charg Total charg Student's	ges may be higher for students Initials:Date:	ts completing of that do not co	on-time in 20 omplete on t	021: \$4000. ime.	the informat	ion.	
Total charg Total charg Student's	ges may be higher for students	ts completing of that do not co	on-time in 20 omplete on t	021: \$4000. ime.	the informat	ion.	
Total charg Total charg Student's Initial onl	ges may be higher for students Initials:Date:	ts completing of that do not co	on-time in 20 omplete on t	021: \$4000. ime.	the informat	ion.	
Total charg Total charg Student's Initial onl	ges may be higher for students Initials:Date: ly after you have had suffice tudent Loan Debt	ts completing of that do not co	on-time in 20 complete on t read and u	021: \$4000. ime. Inderstand t			nister
Total charg Total charg Student's Initial onl Federal St HUC-JIR is	ges may be higher for students Initials:Date: ly after you have had suffice	ts completing of that do not concient time to	on-time in 20 complete on to read and upprograms. He	021: \$4000. ime. Inderstand t			nister
Total charg Total charg Student's Initial onl Federal St HUC-JIR is federal stud	Jes may be higher for students Initials:Date: Ly after you have had suffice tudent Loan Debt eligible to participate in federate dent loans to students enrolled	ts completing of that do not concient time to	on-time in 20 complete on to the complete on t	021: \$4000. ime. Inderstand t			nister
Total charg Total charg Student's Initial onl Federal St HUC-JIR is federal student's	Jes may be higher for students Initials:Date: Ly after you have had suffice tudent Loan Debt eligible to participate in federate dent loans to students enrolled	ts completing of that do not concient time to all student aid part in this progra	on-time in 20 complete on to read and un crograms. Ho im.	021: \$4000. ime. Inderstand to Dowever, we h	ave decided n	ot to admi	nister
Total charg Total charg Student's Initial onl Federal St HUC-JIR is federal student's	ges may be higher for students Initials:Date: ly after you have had suffice tudent Loan Debt eligible to participate in federa dent loans to students enrolled Initials:Date:	ts completing of that do not concient time to all student aid part in this progra	on-time in 20 complete on to read and un crograms. Ho im.	021: \$4000. ime. Inderstand to Dowever, we h	ave decided n	ot to admi	nister
Total charg Total charg Student's Initial onl Federal St HUC-JIR is federal stuc Student's Initial onl	ges may be higher for students Initials:Date: ly after you have had suffice tudent Loan Debt eligible to participate in federa dent loans to students enrolled Initials:Date:	ts completing of that do not concein time to all student aid programments of the concein time to the concein time to the concein time to the concein time to	on-time in 20 complete on to read and un corograms. Ho complete on to read and un corograms. Ho corograms. Ho corograms. Ho corograms.	021: \$4000. ime. Inderstand to Dowever, we had to the stand to	ave decided n	ot to admi	
Total charg Total charg Student's Initial onl Federal St HUC-JIR is federal stuc Student's Initial onl This fact sh	Jes may be higher for students Initials:Date: Ly after you have had suffice Ludent Loan Debt eligible to participate in federal dent loans to students enrolled in the suffice of the suff	ts completing of that do not continue to that do not continue to the student aid programment that the total representation of the student time to the student time time time time time time time tim	read and u	o21: \$4000. ime. Inderstand to wever, we have the condenstand to ucation. Regardation.	ave decided notes informate ardless of any	ot to adminion.	n you
Total charg Total charg Student's Initial onl Federal St HUC-JIR is federal stud Student's Initial onl This fact sh may have r	Jes may be higher for students Initials:Date: Ly after you have had suffice Ludent Loan Debt eligible to participate in federal dent loans to students enrolled in the students enrol	ts completing of that do not continue to that do not continue to the student aid programment to the student time to the student time to the student rates, accement rates, access accement rates, accement rates, accement rates, access accement rates, access	on-time in 20 complete on to read and un corograms. Ho med and un econdary Ed , starting sal	o21: \$4000. ime. Inderstand to wever, we have the formula of the	ave decided notes informate ardless of any	ot to adminion.	n you
Total charg Total charg Student's Initial onl Federal Si HUC-JIR is federal student's Initial onl This fact sh may have r fact sheet of	Jate:Date:Date:	ts completing of that do not continue to that do not continue to the student aid programment time to the programment rates, included pursual continue to the student rates, included the student rates, included the student rates, included the student rates and the student rates are student rates.	on-time in 20 complete on to read and un corograms. Ho mead and un econdary Ed grad, starting sal ant to state I	o21: \$4000. ime. nderstand to wever, we have the control of the	ave decided notes informate ardless of any asse exam pass	ot to adminion. informatio age rates,	n you this
Total charg Total charg Student's Initial onl Federal Si HUC-JIR is federal student's Initial onl This fact sh may have r fact sheet of Any question	Jate:Date:	ts completing of that do not continue to that do not continue to the student aid programment time to the programment rates accement rates accement rates along this fact student student time to the programment rates accement rates a	on-time in 20 complete on to read and un corograms. Ho m. read and un econdary Ed , starting sal ant to state I theet that have	o21: \$4000. ime. ime. inderstand to mestand	ave decided notes the informate ardless of any use exam pass satisfactorily a	ot to adminion. information age rates, inswered by	n you this / the
Total charg Total charg Student's Initial onl Federal St HUC-JIR is federal student's Initial onl This fact sh may have r fact sheet of Any question	Initials:Date: ly after you have had suffice tudent Loan Debt eligible to participate in federal dent loans to students enrolled Initials:Date: ly after you have had suffice neet is filed with the Bureau for relating to completion rates, placentains the information as calculated as student may have regard	ts completing of that do not contained time to the student aid programment time to the programment rates, contained this fact shows for Private Posts for Pr	programs. However, starting sale and to state I theet that has stsecondary	o21: \$4000. ime. Inderstand to Dowever, we have the content of t	ave decided notes informate ardless of any use exam passes attisfactorily a 21747 North	ot to adminion. information age rates, Inswered by Market Blve	n you this / the
Total charg Total charg Student's Initial onl Federal Si HUC-JIR is federal student's Initial onl This fact sh may have r fact sheet of Any question institution r Suite 225, 8	Jate:Date:	ts completing of that do not contained time to the student aid programment time to the programment rates, contained this fact shows for Private Posts for Pr	programs. However, starting sale and to state I theet that has stsecondary	o21: \$4000. ime. Inderstand to Dowever, we have the content of t	ave decided notes informate ardless of any use exam passes attisfactorily a 21747 North	ot to adminion. information age rates, Inswered by Market Blve	n you this / the
Total charg Total charg Student's Initial onl Federal Si HUC-JIR is federal student's Initial onl This fact sh may have r fact sheet of Any question institution r Suite 225, 8	Jate:Date:	ts completing of that do not contained time to the student aid programment time to the programment rates, contained this fact shows for Private Posts for Pr	programs. However, starting sale and to state I theet that has stsecondary	o21: \$4000. ime. Inderstand to Dowever, we have the content of t	ave decided notes informate ardless of any use exam passes attisfactorily a 21747 North	ot to adminion. information age rates, Inswered by Market Blve	n you this / the
Total charg Total charg Student's Initial onl Federal St HUC-JIR is federal student's Initial onl This fact sh may have r fact sheet of Any question institution r Suite 225, 5 by fax (916)	Jate:	ts completing of that do not contained time to the student aid programment time to the programment rates, contained this fact shows for Private Posts for Pr	programs. However, starting sale and to state I theet that has stsecondary	o21: \$4000. ime. Inderstand to Dowever, we have the content of t	ave decided notes informate ardless of any use exam passes attisfactorily a 21747 North	ot to adminion. information age rates, Inswered by Market Blve	n you this / the

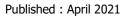
Hebrew Union College-Jewish Institute of Religion



3077 University Avenue. Los Angeles, CA 90007-3424

Definitions

	"Number of Students Who Began the Program" means the number of students who began a program who were
	scheduled to complete the program within 100% of the published program length within the reporting calendar year
	and excludes all students who cancelled during the cancellation period.
	"Students Available for Graduation" is the number of students who began the program minus the number of
	students who have died, been incarcerated, or been called to active military duty.
	"Number of On-time Graduates" is the number of students who completed the program within 100% of the
	published program length within the reporting calendar year.
	"On-time Completion Rate" is the number of on-time graduates divided by the number of students available for
	graduation.
	"150% Graduates" is the number of students who completed the program within 150% of the program length
(in	cludes on-time graduates).
	$\verb `150\% Completion Rate'' is the number of students who completed the program in the reported calendar year within the program of the prog$
	150% of the published program length, including on-time graduates, divided by the number of students available
	for graduation.
	"Graduates Available for Employment" means the number of graduates minus the number of graduates unavailable
	for employment.
	"Graduates Unavailable for Employment" means the graduates who, after graduation, die, become incarcerated,
	are called to active military duty, are international students that leave the United States or do not have a visa
	allowing employment in the United States, or are continuing their education in an accredited or bureau-approved
	postsecondary institution.
	"Graduates Employed in the Field" means graduates who beginning within six months after a student completes the
	applicable educational program are gainfully employed, whose employment has been reported, and for whom the
	institution has documented verification of employment. For occupations for which the state requires passing an
	examination, the six months period begins after the announcement of the examination results for the first
	examination available after a student completes an applicable educational program.
	"Placement Rate Employed in the Field" is calculated by dividing the number of graduates gainfully employed in
	the field by the number of graduates available for employment.
	"Number of Graduates Taking Exam" is the number of graduates who took the first available exam in the reported
	calendar year.







Ш	"First Available Exam Date" is the date for the first available exam after a student completed a program.
	"Passage Rate" is calculated by dividing the number of graduates who passed the exam by the number of
	graduates who took the reported licensing exam.
	$\hbox{``Number Who Passed First Available Exam'' is the number of graduates who took and passed the first available}\\$
	licensing exam after completing the program.
	"Salary" is as reported by graduate or graduate's employer.
	"No Salary Information Reported" is the number of graduates for whom, after making reasonable attempts, the
	school was not able to obtain salary information.

Published: April 2021



Hebrew Union College-Jewish Institute of Religion

3077 University Avenue. Los Angeles, CA 90007-3424

www.huc.edu | (213) 749-3424

Student's right to Cancel

You have the right to cancel your agreement for a program of instruction, without any penalty or obligations, through attendance at the first class session or the seventh calendar day after enrollment, whichever is later. After the end of the cancellation period, you also have the right to withdraw from the program or the College-Institute at any time; and you have the right to receive a pro rata refund if you have completed 60 percent or less of the scheduled days in the current payment period in your program through the last day of attendance.

Cancellation of this agreement can occur through June 6 2023.

Cancellation can only occur when the student provides a written and signed notice of cancellation to the Office of Admissions and Recruitment at the following address:

Hebrew Union College Jack H. Skirball Campus 3077 University Avenue Los Angeles, CA 90007-3424.

This can be done by mail or by hand delivery or email to admissions@huc.edu.

Actions which are not considered as official notification of cancellation are as follows: failure to attend class, giving notice to an instructor, stopping payment on a check or initiating a charge back on the credit card used to pay for fees, a verbal notice to any College-Institute office, or failure to pay semester tuition.

SCHOOL PERFORMANCE FACT SHEET



CALENDAR YEARS 2021 & 2022

Rabbinical Ordination - 155 credit hours (includes MA in Hebrew Letters (MAHL)

On-Time Completion Rates (Graduation Rates)

Includes data for the two calendar years prior to reporting.

Calendar Year	Number of Students Who Began the Program	Students Available for Graduation	Number of On- Time Graduates	On-Time Completion Rate
2021	7	5	4	80%
2022	9	7	3	43%

Year	Who Began the Program	Available for Graduation	Time Graduates	Completion Rate
2021	7	5	4	80%
2022	9	7	3	43%

Student 5	IIIILIAIS.	vale.	

Job Placement Rates (includes data for the two calendar years prior to reporting)

Year	Students Who	of	Available for		Placement Rate % Employed in the Field
2021	7	5	5	5	100%
2022	9	7	7	7	100%

Complete employment information for 2023 graduates will be available in Summer 2023

You may obtain from the institution a list of the employment positions determined to be in the field for which a student received education and training. Please contact Program Director for additional information

Gainfully Employed Categories (includes data for the two calendar years prior to reporting)

Part-Time vs. Full-Time Employment

	Graduate Employed in the Field 20-29 Hours Per Week		Total Graduates Employed in the Field
2021	0	3	5
2022	2	5	7

Complete employment information for 2022 graduates will be available in Summer 2022

Single Position vs. Concurrent Aggregated Position

Calendar Year	Graduates Employed in the Field in a Single Position	Graduates Employed in the Field in Concurrent Aggregated Positions	Total Graduates Employed in the Field
2021	3	0	5
2022	7	0	7

Complete employment information for 2022 graduates will be available in Summer 2022

Self-Employed / Freelance Positions

Calendar Year	Graduates Employed who are Self- Employed or Working Freelance	Total Graduates Employed in the Field
2021	0	5
2022	0	7

Institutional Employment

Student's Initials:

Date:

	Graduates Employed in the Field who are Employed by the Institution, an Employer Owned by the Institution, or an Employer who Shares Ownership with the Institution.	Employed in the Field	
2021	0	5	
2022	0	0	

Initial only after you have had sufficient time to read and understand the information.
IF the majority of graduates from this program obtain jobs in self-employment or freelance work
add:
This program may result in freelance or self-employment.
□The work available to graduates of this program is usually for freelance or self-employment.
\Box This type of work may not be consistent.
\Box The period of employment can range from one day to weeks to several months.
\square Hours worked in a day or week may be more or less than the traditional 8 hour work day or 40 hour work
week.
\square You can expect to spend unpaid time expanding your networks, advertising, promoting your services, or
honing your skills.
$\hfill\Box$ Once graduates begin to work freelance or are self-employed, they will be asked to provide documentation
that they are employed as such so that they may be counted as placed for our job placement records.
☐ Students initialing this disclosure understand that either a majority or all of this school's graduates are

Only initial after you have had sufficient time to read and understand the information.

employed in this manner and understand what comprises this work style.

Student's Initials:_____Date: ___

<u>License Examination Passage Rates (includes data for the two calendar years prior to reporting)</u>

Calendar Year	Number of Graduates in Calendar Year	Graduates	Number Who Passed First Available Exam	 oer Who I First Available	Pass Rate
2021	N/A	N/A	N/A	N/A	
2022	N/A	N/A	N/A	N/A	

Licensure ex	Licensure examination passage data is not available from the state agency administering the examination.						
We are unable to collect data from graduates.							
	Student's Initials:Date:						
Initial only	after you have h	nad sufficient time to	read and ur	nderstand th	ne informati	on.	
Salary and	Salary and Wage Information (includes data for the two calendar years prior to reporting)						
Annual sala	ary and wages re	eported for graduates	employed i	n the field.			
Calendar	Graduates	Graduates	\$70,000	\$75,001	\$80,001	\$85,001	\$90,001
Year	Available for	Employed in Field	-	-	-		
	Employment		\$75,000	\$80,000	\$85,000	\$90,000	\$95,000
2021	5	5	0	0	0	1	0
2022	7	7	0	0	0	0	1
Colorado	Cupdustas		top 004	100 000	No selection		
Calendar	Graduates	Graduates	\$95,001	>100,000	No salary Reported		
Year	Available for	Employed in Field	-	-			
	Employment	iii i leid	\$100,000	\$95,000			
2021	5	5	0	3	1	1	
2022	7	7	0	5	1		
Complete en	nployment informa	tion for 2023 graduates v	will be availat	ole in Summei	r 2023		
A list of sour	ces used to substa	ntiate salary disclosures	is available fr	om the schoo	ol.		
Please conta	ct the Program Dir	ector					
Student's I	nitials:	_Date:					
Initial only	after you have h	nad sufficient time to	read and ur	nderstand th	ne informati	on.	
Cost of Edu	Cost of Educational Program						
	-	— for students completing (on-time in 20	23: \$141.150			
_		or students that do not co					
_		for students completing	•				
_		or students that do not co			•		
J	, 5		·				
	·	Date:		douatond th	o informati		
Initial Only	arter you nave i	nad sufficient time to	reau anu ui	iderstand tr	ie illiorillati	OII.	
Federal Stu	<u>ıdent Loan Debt</u>						
Year	Most recent	The percentage of		ge amount o		The percentage	
	rate as per reported to US	enrolled students receiving federal student loans to pay for this program.	graduates	ident loan d who took o ans at this	ut federal d	graduates who to but federal stud oans to pay for program.	lent

2021	1.0%	58%	\$179,789	40%
2022	2.1%	49%	\$173,813	43%

The percentage of students who defaulted on their federal student loans is called the Cohort Default Rate (CDR). It shows the percentage of this school's students who were more than 270 days (9 months) behind on their federal student loans within three years of when the first payment was due. This is the most recent CDR reported by the U.S. Department of Education.

Student's Initials:	Date:	

Initial only after you have had sufficient time to read and understand the information.

This fact sheet is filed with the Bureau for Private Postsecondary Education. Regardless of any information you may have relating to completion rates, placement rates, starting salaries, or license exam passage rates, this fact sheet contains the information as calculated pursuant to state law.

Any questions a student may have regarding this fact sheet that have not been satisfactorily answered by the institution may be directed to the Bureau for Private Postsecondary Education at 21747 North Market Blvd., Suite 225, Sacramento, CA 95834, www.bppe.ca.gov, toll-free telephone number (888) 370-7589 or by fax (916) 263-1897.

Student Name - Print

Student Signature Date

School Official Date

Hebrew Union College-Jewish Institute of Religion

3077 University Avenue. Los Angeles, CA 90007-3424



Definitions

ш	Number of Students who began the Program Theans the number of students who began a program who were
	scheduled to complete the program within 100% of the published program length within the reporting calendar year $\frac{1}{2}$
	and excludes all students who cancelled during the cancellation period.
	"Students Available for Graduation" is the number of students who began the program minus the number of
	students who have died, been incarcerated, or been called to active military duty.
	"Number of On-time Graduates" is the number of students who completed the program within 100% of the
	published program length within the reporting calendar year.
	"On-time Completion Rate" is the number of on-time graduates divided by the number of students available for
	graduation.
	"150% Graduates" is the number of students who completed the program within 150% of the program length
(in	cludes on-time graduates).
	"150% Completion Rate" is the number of students who completed the program in the reported calendar year within

150% of the published program length, including on-time graduates, divided by the number of students available

	uation.

□ "Graduates Available for Employment" means the number of graduates minus the number of graduates unavailable for employment.

□ "Graduates Unavailable for Employment" means the graduates who, after graduation, die, become incarcerated, are called to active military duty, are international students that leave the United States or do not have a visa allowing employment in the United States, or are continuing their education in an accredited or bureau-approved postsecondary institution.

□ "Graduates Employed in the Field" means graduates who beginning within six months after a student completes the applicable educational program are gainfully employed, whose employment has been reported, and for whom the institution has documented verification of employment. For occupations for which the state requires passing an examination, the six months period begins after the announcement of the examination results for the first examination available after a student completes an applicable educational program.

□ "Placement Rate Employed in the Field" is calculated by dividing the number of graduates gainfully employed in the field by the number of graduates available for employment.

□ "Number of Graduates Taking Exam" is the number of graduates who took the first available exam in the reported calendar year.

Published: April 2019



Hebrew Union College-Jewish Institute of Religion

3077 University Avenue. Los Angeles, CA 90007-3424 | www.huc.edu | (213) 749-3424

☐ "First Available Exam Date" is the date for the first available exam after a student completed a program.

□ "Passage Rate" is calculated by dividing the number of graduates who passed the exam by the number of graduates who took the reported licensing exam.

□ "Number Who Passed First Available Exam" is the number of graduates who took and passed the first available licensing exam after completing the program.

□ "Salary" is as reported by graduate or graduate's employer.

□ "No Salary Information Reported" is the number of graduates for whom, after making reasonable attempts, the school was not able to obtain salary information.

Published: April 2019



Hebrew Union College-Jewish Institute of Religion

3077 University Avenue. Los Angeles, CA 90007-3424

www.huc.edu | (213) 749-3424

Student's right to Cancel

You have the right to cancel your agreement for a program of instruction, without any penalty or obligations, through attendance at the first class session or the seventh calendar day after enrollment, whichever is later. After the end of the cancellation period, you also have the right to withdraw from the program or the College-Institute at any time; and you have the right to receive a pro rata refund if you have completed 60 percent or less of the scheduled days in the current payment period in your program through the last day of attendance.

Cancellation of this agreement can occur through June 6 2023.

Cancellation can only occur when the student provides a written and signed notice of cancellation to the Office of Admissions and Recruitment at the following address:

Hebrew Union College

Jack H. Skirball Campus

3077 University Avenue

Los Angeles, CA 90007-3424.

This can be done by mail or by hand delivery or email to admissions@huc.edu.

Actions which are not considered as official notification of cancellation are as follows: failure to attend class, giving notice to an instructor, stopping payment on a check or initiating a charge back on the credit card used to pay for fees, a verbal notice to any College-Institute office, or failure to pay semester tuition.

SCHOOL PERFORMANCE FACT SHEET

CALENDAR YEARS 2021 & 2022

MA in Hebrew Letters

(part of Rabbinical Ordination program)

On-Time Completion Rates (Graduation Rates)

Includes data for the two calendar years prior to reporting.

Calendar Year	Number of Students Who Began the Program	Students Available for Graduation	Number of On- Time Graduates	On-Time Completion Rate
2021	11	11	11	100%
2022	8	8	7	0%

	Program	Graduation	Graduates	
2021	11	11	11	100%
2022	8	8	7	0%
Student's Init	ials: Date:			

Job Placement Rates (includes data for the two calendar years prior to reporting)

Year	Students Who	of	Employed in the	Placement Rate % Employed in the Field
2021			n/a	
2022			n/a	

You may obtain from the institution a list of the employment positions determined to be in the field for which a student received education and training. Please contact Program Director for additional information

Gainfully Employed Categories (includes data for the two calendar years prior to reporting)

Part-Time vs. Full-Time Employment

	 	Total Graduates Employed in the Field
2021	n/a	
2022		

Single Position vs. Concurrent Aggregated Position

Calendar Year	Graduates Employed in the Field in a Single Position	Graduates Employed in the Field in Concurrent Aggregated Positions	Total Graduates Employed in the Field
2021		n/a	
2022			

Self-Employed / Freelance Positions

Calendar Year	Graduates Employed who are Self- Employed or Working Freelance	Total Graduates Employed in the Field
2021	n/a	
2022		
Institutional Employment	t	
Calendar Year	Graduates Employed in the Field who are	Total Graduates

Student's Initials:	Date:
Initial only after you ha	ave had sufficient time to read and understand the information.
IF the majority of grad	uates from this program obtain jobs in self-employment or freelance work
add:	
This program may result in	n freelance or self-employment.
☐The work available to gra	aduates of this program is usually for freelance or self-employment.
\square This type of work may r	not be consistent.
☐ The period of employment	ent can range from one day to weeks to several months.
☐ Hours worked in a day of	or week may be more or less than the traditional 8 hour work day or 40 hour work
week.	
☐ You can expect to spend	d unpaid time expanding your networks, advertising, promoting your services, or
honing your skills.	
☐ Once graduates begin t	to work freelance or are self-employed, they will be asked to provide documentation
that they are employed	d as such so that they may be counted as placed for our job placement records.
☐ Students initialing this	disclosure understand that either a majority or all of this school's graduates are
employed in this mann	er and understand what comprises this work style.

<u>License Examination Passage Rates (includes data for the two calendar years prior to reporting)</u>

Only initial after you have had sufficient time to read and understand the information.

Year	Number of Graduates in Calendar Year	Graduates	Passed First	Number Who Failed First Available Exam	Pass Rate
2021			n/a		
2022					

Licensure examination passage data is not available from the state agency administering the examination.

We are unable to collect data from _ graduates.

Student's Initials:_____Date: ___

Student's	Initials:Date	e:					
Initial on	y after you have had s	ufficient time to	read and u	nderstand t	the informat	ion.	
Salary and	d Wage Information <i>(i</i> .	ncludes data for	the two ca	lendar year.	s prior to re	porting)	
Annual sa	lary and wages report	ed for graduates	employed	in the field.			
Calendar	Graduates	Graduates	\$60,000	\$65,001	\$70,001		No salary
Year	Available for	Employed in Field	-	-	-	00	Reported
	Employment		\$65,000	\$70,000	\$75,000		
2021			n/a				
2022							
A list of so	urces used to substantiate	salary disclosures i	is available f	rom the scho	ool.		
Please cont	tact the Program Director	,					
Student's	Initials: Date):					
	y after you have had s			nderstand t	the informat	ion.	
Cost of Ec	lucational Program						
	ges for the program for stu	idents completing o	on-time in 20	120· ¢85 915			
_	ges may be higher for stud						
_	ges for the program for stu		•				
_	ges may be higher for stud			•			
	-		·				
	Initials:Date	•				_	
Initial on	y after you have had s	ufficient time to	read and u	nderstand t	the informat	ion.	
<u>Federal S</u>	tudent Loan Debt						
	eligible, but chooses not ti		eral student	aid programs	s. Therefore,	students w	ho attend
Student's	Initials:Date	e:					
Initial onl	y after you have had s	ufficient time to	read and u	nderstand t	the informat	ion.	
This fact sh	neet is filed with the Burea	au for Private Posts	econdary Ed	ucation. Rega	ardless of any	informatio	n you
may have i	relating to completion rate	es, placement rates,	starting sal	aries, or licen	ise exam pass	age rates,	this
fact sheet	contains the information a	s calculated pursua	int to state l	aw.			
Any question	ons a student may have re	egarding this fact sh	neet that hav	ve not been s	atisfactorily a	nswered by	y the
institution i	may be directed to the Bu	reau for Private Pos	stsecondary	Education at	21747 North	Market Blv	d.,
Suite 225,	Sacramento, CA 95834, w	ww.bppe.ca.gov, to	oll-free telep	hone number	r (888) 370-75	589 or	
by fax (916	5) 263-1897.						
Student Na	me - Print						
Student Sig	gnature		Date				

School Official



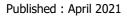
Date

Hebrew Union College-Jewish Institute of Religion

3077 University Avenue. Los Angeles, CA 90007-3424

Definitions

	"Number of Students Who Began the Program" means the number of students who began a program who were
	scheduled to complete the program within 100% of the published program length within the reporting calendar year
	and excludes all students who cancelled during the cancellation period.
	"Students Available for Graduation" is the number of students who began the program minus the number of
	students who have died, been incarcerated, or been called to active military duty.
	"Number of On-time Graduates" is the number of students who completed the program within 100% of the
	published program length within the reporting calendar year.
	"On-time Completion Rate" is the number of on-time graduates divided by the number of students available for
	graduation.
	"150% Graduates" is the number of students who completed the program within 150% of the program length
(in	cludes on-time graduates).
	"150% Completion Rate" is the number of students who completed the program in the reported calendar year within
	150% of the published program length, including on-time graduates, divided by the number of students available
	for graduation.
	"Graduates Available for Employment" means the number of graduates minus the number of graduates unavailable
	for employment.
	"Graduates Unavailable for Employment" means the graduates who, after graduation, die, become incarcerated,
	are called to active military duty, are international students that leave the United States or do not have a visa
	allowing employment in the United States, or are continuing their education in an accredited or bureau-approved
	postsecondary institution.
	"Graduates Employed in the Field" means graduates who beginning within six months after a student completes the
	applicable educational program are gainfully employed, whose employment has been reported, and for whom the
	institution has documented verification of employment. For occupations for which the state requires passing an
	examination, the six months period begins after the announcement of the examination results for the first
	examination available after a student completes an applicable educational program.
	"Placement Rate Employed in the Field" is calculated by dividing the number of graduates gainfully employed in
	the field by the number of graduates available for employment.
	"Number of Graduates Taking Exam" is the number of graduates who took the first available exam in the reported
	calendar year.







Ш	"First Available Exam Date" is the date for the first available exam after a student completed a program.
	"Passage Rate" is calculated by dividing the number of graduates who passed the exam by the number of
	graduates who took the reported licensing exam.
	"Number Who Passed First Available Exam" is the number of graduates who took and passed the first available
	licensing exam after completing the program.
	"Salary" is as reported by graduate or graduate's employer.
	"No Salary Information Reported" is the number of graduates for whom, after making reasonable attempts, the
	school was not able to obtain salary information.

Published: April 2021



Hebrew Union College-Jewish Institute of Religion

3077 University Avenue. Los Angeles, CA 90007-3424

www.huc.edu | (213) 749-3424

UNION COLLEGE NO.

SCHOOL PERFORMANCE FACT SHEET

CALENDAR YEARS 2021 & 2022

MA in Jewish Learning 37 semester hours

On-Time Completion Rates (Graduation Rates)

Includes data for the two calendar years prior to reporting.

Calendar Year	Number of Students Who Began the Program	Students Available for Graduation	Number of On- Time Graduates	On-Time Completion Rate
2021			n/a	
2022	1	1	1	100%

This program was started in academic year of 2020-21. The first two years of data will be available in Fall 2022

Student's Initials:	Date:	_		
Joh Discoment Dates /	indudos doto fo	 	to somesting)	

Job Placement Rates (includes data for the two calendar years prior to reporting)

Year	Students Who	of			Placement Rate % Employed in the Field			
2021			n/a					
2022	1	1						

You may obtain from the institution a list of the employment positions determined to be in the field for which a student received education and training. Please contact Program Director for additional information

Gainfully Employed Categories (includes data for the two calendar years prior to reporting)

Part-Time vs. Full-Time Employment

	Graduate Employed in the Field 20-29 Hours Per Week	Graduates Employed in the Field at Least 30 Hours Per Week	Total Graduates Employed in the Field
2021		n/a	
2022			

Single Position vs. Concurrent Aggregated Position

Calendar Year	Graduates Employed in the Field in a Single Position	Graduates Employed in the Field in Concurrent Aggregated Positions	Total Graduates Employed in the Field
2021		n/a	
2022			

Self-Employed / Freelance Positions

Calendar Year	Graduates Employed who are Self- Employed or Working Freelance	Total Graduates Employed in the Field		
2021	n/a			
2022	0	1		

Institutional Employment

	Graduates Employed in the Field who are Employed by the Institution, an Employer Owned by the Institution, or an Employer who Shares Ownership with the Institution.	Employed in the Field
2021	n/a	
2022	0	1

<u>License Examination Passage Rates (includes data for the two calendar years prior to reporting)</u>

Only initial after you have had sufficient time to read and understand the information.

Year	Number of Graduates in Calendar Year	Graduates	Passed First Faile		Failed	per Who Pass d First Rate able Exam	
2021	n/a	n/a		n/a		n/a	a
2022	n/a	n/a		n/a		n/a	3

Licensure examination passage data is not available from the state agency administering the examination.

We are unable to collect data from $\underline{\ \ }$ graduates.

Student's Initials:_____Date: ____

Student's I	nitials:Date:									
Initial only after you have had sufficient time to read and understand the information.										
Salary and Wage Information (includes data for the two calendar years prior to reporting)										
Annual salary and wages reported for graduates employed in the field.										
Calendar	Graduates	Graduates	\$70,000	\$75,001	\$80,001	\$85,001	\$90,001			
Year	Available for	Employed in Field	-	-	-					
	Employment		\$75,000	\$80,000	\$85,000	\$90,000	\$95,000			
2021			N/A							
2022	1	1	0	1	0	0	0			
A list of sour	ces used to substantiate salar	y disclosures	ic available fr	om the scho			<u>.</u>			
	ct the Program Director	y disclosures	is available ii	om the scho	Oi.					
Student's I	nitials: Date:									
	after you have had suffic			nderstand t	he informat	ion.				
Cost of Edu	cational Program									
	s for the program for student	s completing (on-time in 20	23: \$27,500						
_	s may be higher for students									
_	s for the program for student		•							
_	s may be higher for students	, -								
_										
	nitials:Date: after you have had suffic		<u>-</u>	nderstand t	he informat	ion				
_	-	ient time to	read and di	ider staria t	ne momat					
Federal Stu	dent Loan Debt									
	ligible, but chooses not to par n do not have federal studen	•	leral student	aid programs	s. Therefore, s	students wh	o attend			
Student's I	nitials:Date:									
Initial only	after you have had suffici	ient time to	read and ui	nderstand t	he informat	ion.				
	et is filed with the Bureau for		•	-	•		•			
may have rel	ating to completion rates, pla	cement rates,	, starting sala	ries, or licen	se exam pass	age rates, th	nis			
fact sheet co	ntains the information as cald	culated pursua	ant to state la	iw.						
Any question	s a student may have regard	ing this fact sh	neet that hav	e not been s	atisfactorily a	nswered by	the			
institution m	ay be directed to the Bureau	for Private Pos	stsecondary I	Education at	21747 North	Market Blvd.	,			
Suite 225, Sa	acramento, CA 95834, www.b	ppe.ca.gov, to	oll-free telepl	none number	(888) 370-75	589 or				
by fax (916)	263-1897.									
Student Nam	e - Print									
Student Sign	ature		Date							

School Official



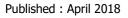
Date

Hebrew Union College-Jewish Institute of Religion

3077 University Avenue. Los Angeles, CA 90007-3424

Definitions

	"Number of Students Who Began the Program" means the number of students who began a program who were
	scheduled to complete the program within 100% of the published program length within the reporting calendar year
	and excludes all students who cancelled during the cancellation period.
	"Students Available for Graduation" is the number of students who began the program minus the number of
	students who have died, been incarcerated, or been called to active military duty.
	"Number of On-time Graduates" is the number of students who completed the program within 100% of the
	published program length within the reporting calendar year.
	"On-time Completion Rate" is the number of on-time graduates divided by the number of students available for
	graduation.
	"150% Graduates" is the number of students who completed the program within 150% of the program length
(in	cludes on-time graduates).
	"150% Completion Rate" is the number of students who completed the program in the reported calendar year within
	150% of the published program length, including on-time graduates, divided by the number of students available
	for graduation.
	"Graduates Available for Employment" means the number of graduates minus the number of graduates unavailable
	for employment.
	"Graduates Unavailable for Employment" means the graduates who, after graduation, die, become incarcerated,
	are called to active military duty, are international students that leave the United States or do not have a visa
	allowing employment in the United States, or are continuing their education in an accredited or bureau-approved
	postsecondary institution.
	"Graduates Employed in the Field" means graduates who beginning within six months after a student completes the
	applicable educational program are gainfully employed, whose employment has been reported, and for whom the
	institution has documented verification of employment. For occupations for which the state requires passing an
	examination, the six months period begins after the announcement of the examination results for the first
	examination available after a student completes an applicable educational program.
	"Placement Rate Employed in the Field" is calculated by dividing the number of graduates gainfully employed in
	the field by the number of graduates available for employment.
	"Number of Graduates Taking Exam" is the number of graduates who took the first available exam in the reported
	calendar year.







Ш	"First Available Exam Date" is the date for the first available exam after a student completed a program.
	"Passage Rate" is calculated by dividing the number of graduates who passed the exam by the number of
	graduates who took the reported licensing exam.
	$\hbox{``Number Who Passed First Available Exam'' is the number of graduates who took and passed the first available}$
	licensing exam after completing the program.
	"Salary" is as reported by graduate or graduate's employer.
	"No Salary Information Reported" is the number of graduates for whom, after making reasonable attempts, the
	school was not able to obtain salary information.

Published: April 2018



Hebrew Union College-Jewish Institute of Religion

3077 University Avenue. Los Angeles, CA 90007-3424

www.huc.edu | (213) 749-3424

Student's right to Cancel

You have the right to cancel your agreement for a program of instruction, without any penalty or obligations, through attendance at the first class session or the seventh calendar day after enrollment, whichever is later. After the end of the cancellation period, you also have the right to withdraw from the program or the College-Institute at any time; and you have the right to receive a pro rata refund if you have completed 60 percent or less of the scheduled days in the current payment period in your program through the last day of attendance. Cancellation of this agreement can occur through June 6 2023.

Cancellation can only occur when the student provides a written and signed notice of cancellation to the Office of Admissions and Recruitment at the following address:

Hebrew Union College Jack H. Skirball Campus 3077 University Avenue Los Angeles, CA 90007-3424.

This can be done by mail or by hand delivery or email to admissions@huc.edu.

Actions which are not considered as official notification of cancellation are as follows: failure to attend class, giving notice to an instructor, stopping payment on a check or initiating a charge back on the credit card used to pay for fees, a verbal notice to any College-Institute office, or failure to pay semester tuition.



SCHOOL PERFORMANCE FACT SHEET CALENDAR YEARS 2021-2022

Master of Educational Leadership - 2 years

includes optional MA in Jewish Learning (3 Year Track)

On-Time Completion Rates (Graduation Rates)

Includes data for the two calendar years prior to reporting.

Calendar Year	Number of Students Who Began the Program	Students Available for Graduation	Number of On- Time Graduates	On-Time Completion Rate
2021	n/a	n/a	n/a	n/a
2022	8*	8	8	100%

^{*1} student is from previous MA in Jewish Education, 7 are with MEDL

This 2 year program is transformation of previous 3 year MAJE. This program started in Fall 2020. Latest data for this program will be available for 2022

Student's Initials:	
Initial only after you have l	nad sufficient time to read and understand the information.

Job Placement Rates (includes data for the two calendar years prior to reporting)

Calend ar Year	Number of Students Who Began Program	of	Available for	Graduates Employed in the Field	Placement Rate % Employed in the Field
2021	n/a	0	0	0	0%
2022	8	8	5	5	100%

You may obtain from the institution a list of the employment positions determined to be in the field for which a student received education and training. Please contact Program Director for additional information

Gainfully Employed Categories (includes data for the two calendar years prior to reporting) Part-Time vs. Full-Time Employment

Calendar Year	Graduate Employed in the Field 20-29 Hours Per Week	Graduates Employed in the Field at Least 30 Hours Per Week	Total Graduates Employed in the Field
2021	n/a	0	0
2022	n/a	5	5

Single Position vs. Concurrent Aggregated Position

Calendar Year	Graduates Employed in the Field in a Single Position	Graduates Employed in the Field in Concurrent Aggregated Positions	Total Graduates Employed in the Field
2021	0	0	0
2022	4	1	5

Self-Employed / Freelance Positions

Calendar Year	Graduates Employed who are Self- Employed or Working Freelance	Total Graduates Employed in the Field	
2021	0	0	
2022	0	5	

Institutional Employment

Calendar Year	Graduates Employed in the Field who are Employed by the Institution, an Employer Owned by the Institution, or an Employer who Shares Ownership with the Institution.	Total Graduates Employed in the Field
2021	0	0
2022	0	5

St	dent's Initials:Date:
In	tial only after you have had sufficient time to read and understand the information.
<u>IF</u>	the majority of graduates from this program obtain jobs in self-employment or freelance work add:
Th	s program may result in freelance or self-employment.
	The work available to graduates of this program is usually for freelance or self-employment.
	This type of work may not be consistent.
	The period of employment can range from one day to weeks to several months.
	Hours worked in a day or week may be more or less than the traditional 8 hour work day or 40 hour work week.
	You can expect to spend unpaid time expanding your networks, advertising, promoting your services, or honing
our	skills.
	Once graduates begin to work freelance or are self-employed, they will be asked to provide documentation that
	they are employed as such so that they may be counted as placed for our job placement records.
	Students initialing this disclosure understand that either a majority or all of this school's graduates are employed
	in this manner and understand what comprises this work style.
St	dent's Initials:Date:
۸۰	ly initial after you have had sufficient time to read and understand the information

<u>License Examination Passage Rates (includes data for the two calendar years prior to reporting)</u>

Calendar Year	Number of Graduates in Calendar Year	Number of Graduates Taking Exam	Number Who Passed First Available Exam Exam	Number Who Failed First Available Exam	Passage Rate
2021	n/a	n/a	n/a	n/a	n/a
2022	n/a	n/a	n/a	n/a	n/a

Licensure examination passage data is not available from the state agency administering the examination We are to collect data from _ graduates.

Student	's Initials:	Date:				
	nly after you have			 read and u	nderstand	the information.
Salary a	nd Wage Informa	ition (includes	data for	the two ca	lendar yeal	rs prior to reporting
Annual	salary and wages	reported for g	raduates	employed	in the field	
Calend	Graduates	Graduates	\$45,001	\$60,001	\$75,001	No salary
Year	Available for	Employed	-	-	-	Reported
	Employment	in the Field	\$50,000	\$65,000	\$80,000	
2021	n/a	0	0	0	0	0
2022	5	5	1	0	4	0
A list of so	ources used to substar	ntiate salary disclo	sures is avai	lable from th	e school.	
Please cor	ntact the Program Dire	ector				
Student	's Initials:	Date:				
Initial o	nly after you have	e had sufficien	t time to	read and u	nderstand	the information.
Cost of	Educational Progr	<u>am</u>				
Total cha	rges for the prograi	m for students c	ompleting	on-time in 2	023: \$55,45	0.
Total cha	rges for students co	ompleting MAJL	on-time in	2023: \$27,5	000	
Total cha	rges for the prograi	m for students c	ompleting	on-time in 2	022: \$54,45	0.
	rges for students co		, ,		. ,	
	rges may be higher					
. otal cile	ges may se mgmer	Tot Staderits the	ac ao 110c o	ompiece on		
Student	's Initials:	Date:		<u></u>		
Initial o	nly after you have	e had sufficien	t time to	read and u	nderstand	the information.
<u>Federal</u>	Student Loan Del	<u>ot</u>				

Year	Most recent three year cohort default rate, as reported by the United State Department of Education.1	enrolled students receiving federal student loans to pay for this	federal student loan debt of graduates who took out	The percentage of graduateswho took out federal student loans to pay for this program.
2021	1.0%	0%	n/a	0%
2022	2.1%	25%	\$111,099	20%

The percentage of students who defaulted on their federal student loans is called the Cohort Default Rate (CDR) It shows the percentage of this school's students who were more than 270 days (9 months) behind on their federal student loans within three years of when the first payment was due. This is the most recent CDR reported by the U.S. Department of Education.

Student's Initials:	Date:	
---------------------	-------	--

Initial only after you have had sufficient time to read and understand the information.

This fact sheet is filed with the Bureau for Private Postsecondary Education. Regardless of any information you may have relating to completion rates, placement rates, starting salaries, or license exam passage rates, this fact sheet contains the information as calculated pursuant to state law.

Any questions a student may have regarding this fact sheet that have not been satisfactorily answered by the institution may be directed to the Bureau for Private Postsecondary Education at 21747 North Market Blvd., Suite 225, Sacramento, CA 95834, www.bppe.ca.gov, toll-free telephone number (888) 370-7589 or by fax (916) 263-1897.

Student Name - Print

Date

Student Signature

Date



Hebrew Union College-Jewish Institute of Religion 3077 University Avenue. Los Angeles, CA 90007-3424

Definitions

- □ "Number of Students Who Began the Program" means the number of students who began a program who were scheduled to complete the program within 100% of the published program length within the reporting calendar year and excludes all students who cancelled during the cancellation period.
- □ "Students Available for Graduation" is the number of students who began the program minus the number of students who have died, been incarcerated, or been called to active military duty.
- □ "Number of On-time Graduates" is the number of students who completed the program within 100% of the published program length within the reporting calendar year.

	"On-time Completion Rate" is the number of on-time graduates divided by the number of students available for
	graduation.
	"150% Graduates" is the number of students who completed the program within 150% of the program length
(inc	cludes on-time graduates). "150% Completion Rate" is the number of students who completed the program in the reported calendar year within 150% of the published program length, including on-time graduates, divided by the number of students available
	for graduation.
	"Graduates Available for Employment" means the number of graduates minus the number of graduates unavailable
	for employment.
	"Graduates Unavailable for Employment" means the graduates who, after graduation, die, become incarcerated,
	are called to active military duty, are international students that leave the United States or do not have a visa
	allowing employment in the United States, or are continuing their education in an accredited or bureau-approved
	postsecondary institution.
	"Graduates Employed in the Field" means graduates who beginning within six months after a student completes the
	applicable educational program are gainfully employed, whose employment has been reported, and for whom the institution has documented verification of employment. For occupations for which the state requires passing an examination, the six months period begins after the announcement of the examination results for the first
	examination available after a student completes an applicable educational program.
	"Placement Rate Employed in the Field" is calculated by dividing the number of graduates gainfully employed in
□ Pub	the field by the number of graduates available for employment. "Number of Graduates Taking Exam" is the number of graduates who took the first available exam in the reported calendar year. blished: April 2019
CANAI . HEA	Hebrew Union College-Jewish Institute of Religion 3077 University Avenue. Los Angeles, CA 90007-3424 www.huc.edu (213) 749-3424
	"First Available Exam Date" is the date for the first available exam after a student completed a program. "Passage Rate" is calculated by dividing the number of graduates who passed the exam by the number of
	graduates who took the reported licensing exam. "Number Who Passed First Available Exam" is the number of graduates who took and passed the first available licensing exam after completing the program.
	"Salary" is as reported by graduate or graduate's employer.
	"No Salary Information Reported" is the number of graduates for whom, after making reasonable attempts, the school was not able to obtain salary information.
Pub	olished : April 2019



Hebrew Union College-Jewish Institute of Religion 3077 University Avenue. Los Angeles, CA 90007-3424 | www.huc.edu | (213) 749-3424

Student's right to Cancel

You have the right to cancel your agreement for a program of instruction, without any penalty or obligations, through attendance at the first class session or the seventh calendar day after enrollment, whichever is later. After the end of the cancellation period, you also have the right to withdraw from the program or the College-Institute at any time; and you have the right to receive a pro rata refund if you have completed 60 percent or less of the scheduled days in the current payment period in your program through the last day of attendance.

Cancellation of this agreement can occur through June 6 2023.

Cancellation can only occur when the student provides a written and signed notice of cancellation to the Office of Admissions and Recruitment at the following address:

Hebrew Union College Jack H. Skirball Campus 3077 University Avenue Los Angeles, CA 90007-3424.

This can be done by mail or by hand delivery or email to admissions@huc.edu. Actions which are not considered as official notification of cancellation are as follows: failure to attend class, giving notice to an instructor, stopping payment on a check or initiating a charge back on the credit card used to pay for fees, a verbal notice to any College-Institute office, or failure to pay semester tuition.

SCHOOL PERFORMANCE FACT SHEET



CALENDAR YEARS 2021-22

Certificate in Jewish Organizational Leadership - 7 weeks

On-Time Completion Rates (Graduation Rates)

Includes data for the two calendar years prior to reporting.

Calendar Year	Number of Students Who Began the Program	Students Available for Graduation	Number of On- Time Graduates	On-Time Completion Rate
2021	1	1	1	100%
2022	2	2	2	100%

Teal	Program	Graduation	Graduates	Rate
2021	1	1	1	100%
2022	2	2	2	100%

Student's Initials:[Date:

Job Placement Rates (includes data for the two calendar years prior to reporting)

Calendar Year	Number of Students Who Began Program	Graduates	Graduates Available for Employment	Graduates Employed in the Field	Placement Rate % Employed in the Field
2021	1	1		n/a	
2022	2	2			

You may obtain from the institution a list of the employment positions determined to be in the field for which a student received education and training. Please contact the Program Director or the Admissions Office.

Gainfully Employed Categories (includes data for the two calendar years prior to reporting)

Part-Time vs. Full-Time Employment

Calendar Year	Graduate Employed in the Field 20-29 Hours Per Week	Graduates Employed in the Field at Least 30 Hours Per Week	Total Graduates Employed in the Field
2021		n/a	
2022			

Single Position vs. Concurrent Aggregated Position

Calendar Year	Graduates Employed in the Field in a Single Position	Graduates Employed in the Field in Concurrent Aggregated Positions	Total Graduates Employed in the Field
2021		n/a	
2022			

Self-Employed / Freelance Positions

	Graduates Employed who are Self- Employed or Working Freelance	Total Graduates Employed in the Field
2021	n/a	
2022		

Institutional Employment

Calendar Year	Graduates Employed in the Field who are Employed by the Institution, an Employer Owned by the Institution, or an Employer who Shares Ownership with the Institution.	Total Graduates Employed in the Field
2021	n/a	n/a
2022	n/a	n/a

Student's Initials:Date:	
Initial only after you have had sufficient time to read and understand the information.	
IF the majority of graduates from this program obtain jobs in self-employment or	
freelance work add:	
This program may result in freelance or self-employment.	
$\hfill\Box$ The work available to graduates of this program is usually for freelance or self-employment.	
\square This type of work may not be consistent.	
$\ \square$ The period of employment can range from one day to weeks to several months.	
$\ \square$ Hours worked in a day or week may be more or less than the traditional 8 hour work day or 40 hour work	k week
$\hfill \square$ You can expect to spend unpaid time expanding your networks, advertising, promoting your services, or	honing
your skills.	
$\hfill \Box$ Once graduates begin to work freelance or are self-employed, they will be asked to provide documentation	on that
they are employed as such so that they may be counted as placed for our job placement records.	
$\ \square$ Students initialing this disclosure understand that either a majority or all of this school's graduates are en	nployed
in this manner and understand what comprises this work style.	
Student's Initials:Date:	

<u>License Examination Passage Rates (includes data for the two calendar years prior to reporting)</u>

Only initial after you have had sufficient time to read and understand the information.

Calendar Year	Number of Graduates in Calendar Year	Number of Graduates Taking Exam	Number Who Passed First Available Exam Exam	Number Who Failed First Available Exam	Pass age Rate
2021			N/A		
2022					

Licensure examination passage data is not available from the state agency administering the examination. We are unable to collect data from _ graduates.

Student's Initials:	Date:	

Initial only after you have had sufficient time to read and understand the information.

Salary and Wage Information (includes data for the two calendar years prior to reporting)

Annual salary and wages reported for graduates employed in the field.

Calendar Year	Graduates Available for Employment	Employed in Field	-	\$60,001 - \$65,000	No salary Reported
2021	n/a	0	n/a	0	0
2022	n/a	0	n/a	0	0

Year	Available for Employment	Employed in Field	-	-	Reported	
			\$60,000	\$65,000		
2021	n/a	0	n/a	0	0	
2022	n/a	0	n/a	0	0]
A list of sou	irces used to substantiate sa	lary disclosures is av	ailable from tl	he school.		
Please cont	act the Program Director					
Student's	s Initials:Dat	e:				
Initial on	ly after you have had s	sufficient time to	read and u	understand	the information	n.
Cost of E	ducational Program					
Total char	ges for the program for s	tudents completing	on-time in	2021: \$13,5	00	
Total char	ges for the program for s	tudents completing	g on-time in	2022: \$1375	50.	
For curren	t students, total charges	are: \$3750				
Total charg	es may be higher for studen	ts that do not compl	ete on time.			
Student's	s Initials:Dat	e:				
Initial on	ly after you have had	sufficient time to	read and u	understand	the information	n.
Federal S	Student Loan Debt					
	who attend this program a	are not eligible to r	eceive feder	al student lo	oans.	
	, 3	J				
Student's	s Initials:Dat	e:				
	ly after you have had s	_		understand	the information	n.
This fact s	heet is filed with the Bure	eau for Private Pos	tsecondary E	ducation. R	egardless of any i	nformation you
may have	relating to completion rat	es, placement rate	es, starting s	alaries, or lic	cense exam passa	ge rates, this
fact sheet	contains the information	as calculated purs	uant to state	e law.		
	ions a student may have				•	•
	may be directed to the B					-
	Sacramento, CA 95834, v	www.bppe.ca.gov,	toll-free tele	ephone numl	oer (888) 370-758	9 or
ру гах (91	6) 263-1897.					
Student N	ame - Print	Date				
Student Si	gnature	Date				



Hebrew Union College-Jewish Institute of Religion 3077 University Avenue. Los Angeles, CA 90007-3424

<u>De</u>	<u>finitions</u>
	"Number of Students Who Began the Program" means the number of students who began a program who were
	scheduled to complete the program within 100% of the published program length within the reporting calendar year
	and excludes all students who cancelled during the cancellation period.
	"Students Available for Graduation" is the number of students who began the program minus the number of
	students who have died, been incarcerated, or been called to active military duty.
	"Number of On-time Graduates" is the number of students who completed the program within 100% of the
	published program length within the reporting calendar year.
	"On-time Completion Rate" is the number of on-time graduates divided by the number of students available for
	graduation.
	"150% Graduates" is the number of students who completed the program within 150% of the program length
(ind	cludes on-time graduates).
	"150% Completion Rate" is the number of students who completed the program in the reported calendar year within 150% of the published program length, including on-time graduates, divided by the number of students available
	for graduation.
	"Graduates Available for Employment" means the number of graduates minus the number of graduates unavailable
	for employment.
	"Graduates Unavailable for Employment" means the graduates who, after graduation, die, become incarcerated,
	are called to active military duty, are international students that leave the United States or do not have a visa
	allowing employment in the United States, or are continuing their education in an accredited or bureau-approved
	postsecondary institution.
	"Graduates Employed in the Field" means graduates who beginning within six months after a student completes the
	applicable educational program are gainfully employed, whose employment has been reported, and for whom the
	institution has documented verification of employment. For occupations for which the state requires passing an examination, the six months period begins after the announcement of the examination results for the first
	examination available after a student completes an applicable educational program.
	"Placement Rate Employed in the Field" is calculated by dividing the number of graduates gainfully employed in
_	the field by the number of graduates available for employment.
Ц	"Number of Graduates Taking Exam" is the number of graduates who took the first available exam in the reported calendar year.
Pul	olished · April 2019
	Hebrew Union College-Jewish Institute of Religion
- HE	3077 University Avenue. Los Angeles, CA 90007-3424 www.huc.edu (213) 749-3424
JEW	
	m Date" is the date for the first available exam after a student completed a program.
	"Passage Rate" is calculated by dividing the number of graduates who passed the exam by the number of graduates who took the reported licensing exam.

□ "Number Who Passed First Available Exam" is the number of graduates who took and passed the first available

- □ "Salary" is as reported by graduate or graduate's employer.
- □ "No Salary Information Reported" is the number of graduates for whom, after making reasonable attempts, the school was not able to obtain salary information.



Hebrew Union College-Jewish Institute of Religion 3077 University Avenue. Los Angeles, CA 90007-3424 | www.huc.edu | (213) 749-3424

Student's right to Cancel

You have the right to cancel your agreement for a program of instruction, without any penalty or obligations, through attendance at the first class session or the seventh calendar day after enrollment, whichever is later. After the end of the cancellation period, you also have the right to withdraw from the program or the College-Institute at any time; and you have the right to receive a pro rata refund if you have completed 60 percent or less of the scheduled days in the current payment period in your program through the last day of attendance. Cancellation of this agreement can occur through June 6 2023.

Cancellation can only occur when the student provides a written and signed notice of cancellation to the Office of Admissions and Recruitment at the following address:

Hebrew Union College

Jack H. Skirball Campus

2077 University Avenue

SCHOOL PERFORMANCE FACT SHEET



CALENDAR YEARS 2021 & 2022

MS in Organizational Leadership & Innovation - 14 months

On-Time Completion Rates (Graduation Rates)

Includes data for the two calendar years prior to reporting.

Calendar Year	Number of Students Who Began the Program	Students Available for Graduation	Number of On- Time Graduates	On-Time Completion Rate
2021	6	6	6	100%
2022	4	4	4	100%

Student's Initials:	Date:
Student S Initials:	Date:

Job Placement Rates (includes data for the two calendar years prior to reporting)

Year	Students Who	of	Available for	Graduates Employed in the Field	Placement Rate % Employed in the Field
2021	6	6	6	6	100%
2022	4	4	4	4	100%

You may obtain from the institution a list of the employment positions determined to be in the field for which a student received education and training. Please contact Program Director for additional information

Gainfully Employed Categories (includes data for the two calendar years prior to reporting)

Part-Time vs. Full-Time Employment

Calendar Year	Graduate Employed in the Field 20-29 Hours Per Week	Graduates Employed in the Field at Least 30 Hours Per Week	Total Graduates Employed in the Field
2021	1	5	6
2022	1	3	4

Single Position vs. Concurrent Aggregated Position

Calendar Year	Graduates Employed in the Field in a Single Position	Graduates Employed in the Field in Concurrent Aggregated Positions	Total Graduates Employed in the Field
2021	5	0	6
2022	3	0	4

Self-Employed / Freelance Positions

Calendar Year	Graduates Employed who are Self- Employed or Working Freelance	Total Graduates Employed in the Field
2021	2	6
2022	0	4

Institutional Employment

Calendar Year	Graduates Employed in the Field who are Employed by the Institution, an Employer Owned by the Institution, or an Employer who Shares Ownership with the Institution.	Employed in the Field
2021	0	6
2022	0	4

Student's Initials:Date:	
Initial only after you have had sufficient time to read and understand the information.	
IF the majority of graduates from this program obtain jobs in self-employment or freelance wor	k
add:	
This program may result in freelance or self-employment.	
□The work available to graduates of this program is usually for freelance or self-employment.	
\square This type of work may not be consistent.	
\square The period of employment can range from one day to weeks to several months.	
☐ Hours worked in a day or week may be more or less than the traditional 8 hour work day or 40 hour work	
week.	
\square You can expect to spend unpaid time expanding your networks, advertising, promoting your services, or	
honing your skills.	
\square Once graduates begin to work freelance or are self-employed, they will be asked to provide documentation	
that they are employed as such so that they may be counted as placed for our job placement records.	
☐ Students initialing this disclosure understand that either a majority or all of this school's graduates are	
employed in this manner and understand what comprises this work style.	

<u>License Examination Passage Rates (includes data for the two calendar years prior to reporting)</u>

Only initial after you have had sufficient time to read and understand the information.

Calendar Year	Number of Graduates in Calendar Year	Graduates	Number Who Passed First Available Exam	Faile	per Who Pass d First Rate able Exam
2021	n/a	n/a	n/a		n/a
2022	n/a	n/a	n/a		n/a

Licensure examination passage data is not available from the state agency administering the examination.

We are unable to collect data from _ graduates.

Student's Initials:_____Date: ____

Calendar	Graduates	Graduates	\$45,000	\$55,001	\$60,001	No salary
Year	Available for	Employed in Field	-	-	-	Reported
	Employment		\$50,000	\$60,000	\$65,000	
2021	6	5	0	0	5	1
2022	4	4	0	0	3	1
Please conta	rces used to substantiate act the Program Director Initials:Date y after you have had s	e:				ion.
Please conta Student's Initial only	act the Program Director Initials:Date	e:				ion.
Please contains Student's Initial only Cost of Ed	act the Program Director Initials:Date y after you have had s	e: ufficient time to	read and u	nderstand t	the informat	ion.
Please contains Student's Initial only Cost of Ed Total charge	act the Program Director Initials:Date y after you have had s ucational Program	ufficient time to a	read and u	nderstand (023: \$41675.	the informat	ion.
Please control Student's Initial only Cost of Ed Total charge Total charge	act the Program Director Initials:Date y after you have had s ucational Program es for the program for sto	ufficient time to a	read and u	nderstand (023: \$41675.	the informat	ion.
Student's Initial only Cost of Ed Total charge Total charge (Excludes U	Initials:Date of after you have had so ucational Program es for the program for sto es for the program for sto	ufficient time to a udents completing comple	read and u on-time in 20	nderstand (023: \$41675. 022: \$41145(the informat	ion.
Student's Initial only Cost of Ed Total charge (Excludes U Total charge	Initials:Date y after you have had s ucational Program es for the program for stu es for the program for stu SC Health fees: \$252)	ufficient time to undents completing condents completing condents that do not condents the condents the condents that do not condents the condents the condents that do not condents the	read and u on-time in 20	nderstand (023: \$41675. 022: \$41145(the informat	ion.

Year	rate as per reported to US	enrolled students receiving federal student loans to pay	The average amount of federal student loan debt of graduates who took out federal student loans at this institution.	The percentage of graduates who took out federal student loans to pay for this program.
2021	1.0%	33%	\$23,579	33%
2022	2.1%	20%	\$0	0%

The percentage of students who defaulted on their federal student loans is called the Cohort Default Rate (CDR). It shows the percentage of this school's students who were more than 270 days (9 months) behind on their federal student loans within three years of when the first payment was due. This is the most recent CDR reported by the U.S. Department of Education.

Student's Initials:	Date:	

Initial only after you have had sufficient time to read and understand the information.

This fact sheet is filed with the Bureau for Private Postsecondary Education. Regardless of any information you may have relating to completion rates, placement rates, starting salaries, or license exam passage rates, this fact sheet contains the information as calculated pursuant to state law.

Any questions a student may have regarding this fact sheet that have not been satisfactorily answered by the institution may be directed to the Bureau for Private Postsecondary Education at 21747 North Market Blvd., Suite 225, Sacramento, CA 95834, www.bppe.ca.gov, toll-free telephone number (888) 370-7589 or by fax (916) 263-1897.

Student Name - Print

Student Signature

School Official

Date

Date

□ "Number of Students Who Began the Program" means the number of students who began a program who were

Hebrew Union College-Jewish Institute of Religion

3077 University Avenue. Los Angeles, CA 90007-3424



Definitions

	scheduled to complete the program within 100% of the published program length within the reporting calendar year
	and excludes all students who cancelled during the cancellation period.
	"Students Available for Graduation" is the number of students who began the program minus the number of
	students who have died, been incarcerated, or been called to active military duty.
	"Number of On-time Graduates" is the number of students who completed the program within 100% of the
	published program length within the reporting calendar year.
	"On-time Completion Rate" is the number of on-time graduates divided by the number of students available for
	graduation.
	"150% Graduates" is the number of students who completed the program within 150% of the program length
(in	cludes on-time graduates).
	``150% Completion Rate" is the number of students who completed the program in the reported calendar year within
	150% of the published program length, including on-time graduates, divided by the number of students available
	for graduation.
	$\hbox{``Graduates Available for Employment'' means the number of graduates minus the number of graduates unavailable}$
	for employment.
	"Graduates Unavailable for Employment" means the graduates who, after graduation, die, become incarcerated,
	are called to active military duty, are international students that leave the United States or do not have a visa
	allowing employment in the United States, or are continuing their education in an accredited or bureau-approved
	postsecondary institution.
	"Graduates Employed in the Field" means graduates who beginning within six months after a student completes the

applicable educational program are gainfully employed, whose employment has been reported, and for whom the institution has documented verification of employment. For occupations for which the state requires passing an examination, the six months period begins after the announcement of the examination results for the first examination available after a student completes an applicable educational program.

□ "Placement Rate Employed in the Field" is calculated by dividing the number of graduates gainfully employed in the field by the number of graduates available for employment.

□ "Number of Graduates Taking Exam" is the number of graduates who took the first available exam in the reported calendar year.

Published: April 2019



Hebrew Union College-Jewish Institute of Religion

3077 University Avenue. Los Angeles, CA 90007-3424 | www.huc.edu | (213) 749-3424

☐ "First Available Exam Date" is the date for the first available exam after a student completed a program.

□ "Passage Rate" is calculated by dividing the number of graduates who passed the exam by the number of graduates who took the reported licensing exam.

□ "Number Who Passed First Available Exam" is the number of graduates who took and passed the first available licensing exam after completing the program.

□ "Salary" is as reported by graduate or graduate's employer.

□ "No Salary Information Reported" is the number of graduates for whom, after making reasonable attempts, the school was not able to obtain salary information.

Published: April 2019



Hebrew Union College-Jewish Institute of Religion

3077 University Avenue. Los Angeles, CA 90007-3424

www.huc.edu | (213) 749-3424

Student's right to Cancel

You have the right to cancel your agreement for a program of instruction, without any penalty or obligations, through attendance at the first class session or the seventh calendar day after enrollment, whichever is later. After the end of the cancellation period, you also have the right to withdraw from the program or the College-Institute at any time; and you have the right to receive a pro rata refund if you have completed 60 percent or less of the scheduled days in the current payment period in your program through the last day of attendance.

Cancellation of this agreement can occur through June 6 2023.

Cancellation can only occur when the student provides a written and signed notice of cancellation to the Office of Admissions and Recruitment at the following address:

Hebrew Union College Jack H. Skirball Campus 3077 University Avenue Los Angeles, CA 90007-3424.

This can be done by mail or by hand delivery or email to admissions@huc.edu.





CALENDAR YEARS 2021 & 2022

Master of Arts in Jewish NonProfit Management - 2 Years

On-Time Completion Rates (Graduation Rates)

Includes data for the two calendar years prior to reporting.

Calendar Year	Number of Students Who Began the Program	Students Available for Graduation	Number of On- Time Graduates	On-Time Completion Rate
2021	11	11	11	100%
2022	17	17	14	82%

Student's Initia	ls: Date:	

Job Placement Rates (includes data for the two calendar years prior to reporting)

Calendar Year	Number of Students Who Began	Number of Graduates	Graduates Available for Employment	Graduates Employed in the Field	Placement Rate % Employed in the Field
2021	11	11	11	9	82%
2022	17	17	13	13	100%

You may obtain from the institution a list of the employment positions determined to be in the field for which a student received education and training. Please contact the Program Director or the Admissions Office.

Gainfully Employed Categories (includes data for the two calendar years prior to reporting)

Part-Time vs. Full-Time Employment

Calendar Year	Graduate Employed in the Field 20-29 Hours Per Week	Graduates Employed in the Field at Least 30 Hours Per Week	Total Graduates Employed in the Field
2021	0	9	9
2022	0	13	13

Single Position vs. Concurrent Aggregated Position

Calendar Year	Graduates Employed in the Field in a Single Position	Graduates Employed in the Field in Concurrent Aggregated Positions	Total Graduates Employed in the Field
2021	9	0	9
2022	13	0	13

Self-Employed / Freelance Positions

Student's Initials:_____Date: _____

Calendar Year	Graduates Employed who are Self- Employed or Working Freelance	Total Graduates Employed in the Field
2021	0	9
2022	0	13

Institutional Employment

Calendar Year	Graduates Employed in the Field who are Employed by the Institution, an Employer Owned by the Institution, or an Employer who Shares Ownership with the Institution.	Total Graduates Employed in the Field
2021	0	9
2022	1	13

Initial only after you have had sufficient time to read and understand the information.	
IF the majority of graduates from this program obtain jobs in self-employment or	
freelance work add:	
This program may result in freelance or self-employment.	
$\hfill\Box$ The work available to graduates of this program is usually for freelance or self-employment.	
☐ This type of work may not be consistent.	
☐ The period of employment can range from one day to weeks to several months.	
☐ Hours worked in a day or week may be more or less than the traditional 8 hour work day or 4	0 hour work week
☐ You can expect to spend unpaid time expanding your networks, advertising, promoting your signal your skills.	ervices, or honing
☐ Once graduates begin to work freelance or are self-employed, they will be asked to provide do	ocumentation that
they are employed as such so that they may be counted as placed for our job placement reco	ords.
☐ Students initialing this disclosure understand that either a majority or all of this school's gradu	ates are employed
in this manner and understand what comprises this work style.	
Student's Initials: Date:	

<u>License Examination Passage Rates (includes data for the two calendar years prior to reporting)</u>

Only initial after you have had sufficient time to read and understand the information.

Calendar Year		Graduates		Failed First	Passage Rate
2021	N/A				
2022					

Licensure examination passage data is not available from the state agency administering the examination. We are unable

to collect data f	from _ graduates.					
Student's Init	Student's Initials:Date:					
Initial only af	Initial only after you have had sufficient time to read and understand the information.					
Salary and W	age Information (inc	cludes data for	the two ca	lendar yea	rs prior to repo	rting)
Annual salary	and wages reported	l for graduates	employed	in the field		
Calendar	Graduates	Graduates	\$65,001	\$70,001	\$75,000	No Salary
Year	Available for Employment	Employed in Field	-	-		Reported
			\$70,000	\$75,000	\$80,000	
2021	11	9	9	0	0	2
2022	13	13	13	0	0	0
A list of sources i	used to substantiate salary	y disclosures is avai	ilable from the	e school.		
Please contact th	e Program Director					
Student's Init	tials:Date:					
Initial only af	ter you have had suf	ficient time to	read and u	nderstand	the information	n.
Cost of Educational Program						
Total charges for	or the program for stud	lents completing	on-time in 2	023: \$55,45	0.	
(excludes USC	Health Fees: Contact th	ne Program Office	for current	health fees))	
Total charges for	or the program for stud	lents completing	on-time in 2	022: \$54,45	0.	
(excludes USC Health Fees: Contact the Program Office for current health fees)						
For current students, charges total: \$7,150						
Total charges ma	ay be higher for students t	hat do not complet	e on time.			
Student's Init	tiale: Dato:					
Student's Initials:Date: Initial only after you have had sufficient time to read and understand the information.						

Federal Student Loan Debt

Year	three year cohort	enrolled students receiving federal student loans to	federal student loan debt of graduates	The percentage of graduates last academic year who took out federal student loans to pay for this program.
2021	1.0%	25%	\$0	0%
2022	2.1%	27%	\$28,355	17%

The percentage of students who defaulted on their federal student loans is called the Cohort Default Rate (CDR)

It shows the percentage of this school's students who	were more than 270 days (9 months) behind on their					
federal student loans within three years of when the	first payment was due. This is the most recent CDR					
reported by the U.S. Department of Education.						
Student's Initials:Date:						
Initial only after you have had sufficient time to	read and understand the information.					
	tsecondary Education. Regardless of any information you					
may have relating to completion rates, placement rate fact sheet contains the information as calculated purs	es, starting salaries, or license exam passage rates, this uant to state law.					
Any questions a student may have regarding this fact	sheet that have not been satisfactorily answered by the					
institution may be directed to the Bureau for Private F Suite 225, Sacramento, CA 95834, www.bppe.ca.gov,	Postsecondary Education at 21747 North Market Blvd.,					
by fax (916) 263-1897.	toll free telephone number (600) 370 7303 of					
Student Name - Print	Date					
Student Signature	Date					
SEN UNION COL	Hebrew Union College-Jewish Institute of Religion					
EF (M) E	•					
SE NOTITUTE OF RES	3077 University Avenue. Los Angeles, CA 90007-3424					
<u>Definitions</u>						
$\hfill\square$ "Number of Students Who Began the Program" means the	e number of students who began a program who were					
scheduled to complete the program within 100% of the pu	ublished program length within the reporting calendar year					
and excludes all students who cancelled during the cance	llation period.					
$\hfill\Box$ "Students Available for Graduation" is the number of students \hfill	ents who began the program minus the number of					
students who have died, been incarcerated, or been called	I to active military duty.					
$\hfill\square$ "Number of On-time Graduates" is the number of students of the stud	ents who completed the program within 100% of the					
published program length within the reporting calendar y	year.					
$\hfill\Box$ "On-time Completion Rate" is the number of on-time gradu	uates divided by the number of students available for					
graduation.						
$\hfill\Box$ "150% Graduates" is the number of students who comple	ted the program within 150% of the program length					
(includes on-time graduates).						
·	completed the program in the reported calendar year within e graduates, divided by the number of students available					
$\hfill\Box$ "Graduates Available for Employment" means the number	of graduates minus the number of graduates unavailable					
for employment. $\hfill\Box$ "Graduates Unavailable for Employment" means the gradu	uates who, after graduation, die, become incarcerated,					
are called to active military duty, are international studer	nts that leave the United States or do not have a visa					

allowing employment in the United States, or are continuing their education in an accredited or bureau-approved
postsecondary institution.
"Graduates Employed in the Field" means graduates who beginning within six months after a student completes the
applicable educational program are gainfully employed, whose employment has been reported, and for whom the institution has documented verification of employment. For occupations for which the state requires passing an examination, the six months period begins after the announcement of the examination results for the first
examination available after a student completes an applicable educational program. "Placement Rate Employed in the Field" is calculated by dividing the number of graduates gainfully employed in
the field by the number of graduates available for employment. "Number of Graduates Taking Exam" is the number of graduates who took the first available exam in the reported calendar year.
blished: April 2019
Hebrew Union College-Jewish Institute of Religion 3077 University Avenue. Los Angeles, CA 90007-3424 www.huc.edu (213) 749-3424 am Date" is the date for the first available exam after a student completed a program.
"Passage Rate" is calculated by dividing the number of graduates who passed the exam by the number of graduates who took the reported licensing exam.
"Number Who Passed First Available Exam" is the number of graduates who took and passed the first available licensing exam after completing the program.
"Salary" is as reported by graduate or graduate's employer.
"No Salary Information Reported" is the number of graduates for whom, after making reasonable attempts, the school was not able to obtain salary information.
t v

NION COLLEGE NOIS

Hebrew Union College-Jewish Institute of Religion 3077 University Avenue. Los Angeles, CA 90007-3424 | www.huc.edu | (213) 749-3424

Student's right to Cancel

You have the right to cancel your agreement for a program of instruction, without any penalty or obligations, through attendance at the first class session or the seventh calendar day after enrollment, whichever is later. After the end of the cancellation period, you also have the right to withdraw from the program or the College-Institute at any time; and you have the right to receive a pro rata refund if you have completed 60 percent or less of the scheduled days in the current payment period in your program through the last day of attendance.

Cancellation of this agreement can occur through June 6 2023.

Cancellation can only occur when the student provides a written and signed notice of cancellation to the Office of Admissions and Recruitment at the following address:

Hebrew Union College Jack H. Skirball Campus 3077 University Avenue Los Angeles, CA 90007-3424.

This can be done by mail or by hand delivery or email to admissions@huc.edu.

SCHOOL PERFORMANCE FACT SHEET



CALENDAR YEARS 2021 & 2022

MA in Teaching - 46 Credits

(DeLeT is part of MAT. The charges exclude DeLeT)

On-Time Completion Rates (Graduation Rates)

Includes data for the two calendar years prior to reporting.

Calendar Year	Number of Students Who Began the Program	Students Available for Graduation	Number of On- Time Graduates	On-Time Completion Rate
2021	n/a	n/a	n/a	n/a
2022	9	9	9	100%

This program was started in academic year of 2020-21. The first two years of data will be available in Fall 2022

Student's Initials:	_Date:

Job Placement Rates (includes data for the two calendar years prior to reporting)

Year	Students Who	of	Graduates Available for Employment	Employed in the	Placement Rate % Employed in the Field
2021	n/a	n/a	n/a	n/a	n/a
2022	9	9	9	9	100%

You may obtain from the institution a list of the employment positions determined to be in the field for which a student received education and training. Please contact Program Director for additional information

Gainfully Employed Categories (includes data for the two calendar years prior to reporting)

Part-Time vs. Full-Time Employment

	Graduate Employed in the Field 20-29 Hours Per Week		Total Graduates Employed in the Field
2021		n/a	
2022	n/a	9	9

Single Position vs. Concurrent Aggregated Position

Calendar Year	Graduates Employed in the Field in a Single Position	Graduates Employed in the Field in Concurrent Aggregated Positions	Total Graduates Employed in the Field
2021		n/a	
2022	9	0	9

Self-Employed / Freelance Positions

Calendar Year	Graduates Employed who are Self- Employed or Working Freelance	Total Graduates Employed in the Field
2021	n/a	
2022		
Institutional Employment	t	
Calendar Year	Graduates Employed in the Field who are	Total Graduates

Student's Initials:	Date:
Initial only after you ha	ave had sufficient time to read and understand the information.
IF the majority of grad	uates from this program obtain jobs in self-employment or freelance work
add:	
This program may result in	n freelance or self-employment.
☐The work available to gra	aduates of this program is usually for freelance or self-employment.
\square This type of work may r	not be consistent.
☐ The period of employment	ent can range from one day to weeks to several months.
\square Hours worked in a day of	or week may be more or less than the traditional 8 hour work day or 40 hour work
week.	
☐ You can expect to spend	d unpaid time expanding your networks, advertising, promoting your services, or
honing your skills.	
☐ Once graduates begin t	to work freelance or are self-employed, they will be asked to provide documentation
that they are employed	d as such so that they may be counted as placed for our job placement records.
☐ Students initialing this	disclosure understand that either a majority or all of this school's graduates are
employed in this mann	er and understand what comprises this work style.

<u>License Examination Passage Rates (includes data for the two calendar years prior to reporting)</u>

Only initial after you have had sufficient time to read and understand the information.

Year	Number of Graduates in Calendar Year	Graduates	Passed First	Number Who Failed First Available Exam	Pass Rate
2021			n/a		
2022					

Licensure examination passage data is not available from the state agency administering the examination.

We are unable to collect data from _ graduates.

Student's Initials:_____Date: ___

Student's I	Student's Initials:Date:							
Initial only	after you have l	nad sufficie	ent time to	read and ur	nderstand t	he informa	tion.	
Salary and	Wage Informati	on <i>(include</i>	es data for	the two cal	endar vear.	s prior to re	eportina)	
_	ary and wages re	-			-	-	,,,,,,,,,,,,,,,,,,,,,,,,,,,,,,,,,,,,,,,	
Calendar	Graduates		Graduates	\$60,000	\$65,001	\$70,001		No salary
Year	Available for		Employed in Field	-	-	-	00	Reported
	Employment			\$65,000	\$70,000	\$75,000		
2021				n/a				
2022	9		9					9
Student's I Initial only Cost of Edu Total charge Total charge Total charge	A list of sources used to substantiate salary disclosures is available from the school. Please contact the Program Director Student's Initials: Date: Initial only after you have had sufficient time to read and understand the information. Cost of Educational Program Total charges for the program for students completing on-time in 2022: \$10400 Total charges may be higher for students that do not complete on time. Total charges may be higher for students completing on-time in 2023: \$10400 Total charges may be higher for students that do not complete on time.							
Student's I	nitials:	_Date:						
Initial only	after you have l	nad sufficie	ent time to	read and ur	nderstand t	he informa	tion.	
Federal Stu	udent Loan Debt							
Year	rate as per		tudents federal ans to pay	federal stu	ans at this		graduat fede loans	percentage of es who took ou eral student to pay for this program.

The percentage of students who defaulted on their federal student loans is called the Cohort Default Rate (CDR). It shows the percentage of this school's students who were more than 270 days (9 months) behind on their federal student loans within three years of when the first payment was due. This is the most recent CDR reported by the U.S. Department of Education.

\$0

\$0

0%

0%

0%

0%

Student's Initials:	Date:	

2021

2022

1.0%

2.1%

Initial only after you have had sufficient time to read and understand the information.

This fact sheet is filed with the Bureau for Private Postsecondary Education. Regardless of any information you may have relating to completion rates, placement rates, starting salaries, or license exam passage rates, this fact sheet contains the information as calculated pursuant to state law.

Any questions a student may have regarding this fact sheet that have not been satisfactorily answered by the institution may be directed to the Bureau for Private Postsecondary Education at 21747 North Market Blvd., Suite 225, Sacramento, CA 95834, www.bppe.ca.gov, toll-free telephone number (888) 370-7589 or by fax (916) 263-1897.

Student Name - Print

Student Signature

School Official

Date

Date

□ "Number of Students Who Began the Program" means the number of students who began a program who were

Hebrew Union College-Jewish Institute of Religion

3077 University Avenue. Los Angeles, CA 90007-3424



Definitions

	scheduled to complete the program within 100% of the published program length within the reporting calendar year
	and excludes all students who cancelled during the cancellation period.
	"Students Available for Graduation" is the number of students who began the program minus the number of
	students who have died, been incarcerated, or been called to active military duty.
	"Number of On-time Graduates" is the number of students who completed the program within 100% of the
	published program length within the reporting calendar year.
	"On-time Completion Rate" is the number of on-time graduates divided by the number of students available for
	graduation.
	"150% Graduates" is the number of students who completed the program within 150% of the program length
(in	cludes on-time graduates).
	"150% Completion Rate" is the number of students who completed the program in the reported calendar year within
	150% of the published program length, including on-time graduates, divided by the number of students available
	for graduation.
	$\hbox{``Graduates Available for Employment'' means the number of graduates minus the number of graduates unavailable}$
	for employment.
	"Graduates Unavailable for Employment" means the graduates who, after graduation, die, become incarcerated,
	are called to active military duty, are international students that leave the United States or do not have a visa
	allowing employment in the United States, or are continuing their education in an accredited or bureau-approved
	postsecondary institution.
	"Graduates Employed in the Field" means graduates who beginning within six months after a student completes the

applicable educational program are gainfully employed, whose employment has been reported, and for whom the institution has documented verification of employment. For occupations for which the state requires passing an examination, the six months period begins after the announcement of the examination results for the first examination available after a student completes an applicable educational program.

□ "Placement Rate Employed in the Field" is calculated by dividing the number of graduates gainfully employed in the field by the number of graduates available for employment.

□ "Number of Graduates Taking Exam" is the number of graduates who took the first available exam in the reported calendar year.

Published: April 2021



Hebrew Union College-Jewish Institute of Religion

3077 University Avenue. Los Angeles, CA 90007-3424 | www.huc.edu | (213) 749-3424

☐ "First Available Exam Date" is the date for the first available exam after a student completed a program.

□ "Passage Rate" is calculated by dividing the number of graduates who passed the exam by the number of graduates who took the reported licensing exam.

□ "Number Who Passed First Available Exam" is the number of graduates who took and passed the first available licensing exam after completing the program.

□ "Salary" is as reported by graduate or graduate's employer.

□ "No Salary Information Reported" is the number of graduates for whom, after making reasonable attempts, the school was not able to obtain salary information.

Published: April 2021



Hebrew Union College-Jewish Institute of Religion

3077 University Avenue. Los Angeles, CA 90007-3424

www.huc.edu | (213) 749-3424

Student's right to Cancel

You have the right to cancel your agreement for a program of instruction, without any penalty or obligations, through attendance at the first class session or the seventh calendar day after enrollment, whichever is later. After the end of the cancellation period, you also have the right to withdraw from the program or the College-Institute at any time; and you have the right to receive a pro rata refund if you have completed 60 percent or less of the scheduled days in the current payment period in your program through the last day of attendance.

Cancellation of this agreement can occur through June 6 2023.

Cancellation can only occur when the student provides a written and signed notice of cancellation to the Office of Admissions and Recruitment at the following address:

Hebrew Union College Jack H. Skirball Campus 3077 University Avenue Los Angeles, CA 90007-3424.

This can be done by mail or by hand delivery or email to admissions@huc.edu.

SCHOOL PERFORMANCE FACT SHEET



CALENDAR YEARS 2021-22

DeLeT - 34 semester hours
DeLeT w/ teaching Hebrew - 43 semester hours

On-Time Completion Rates (Graduation Rates)

Includes data for the two calendar years prior to reporting.

Calendar Year	Number of Students Who Began the Program	Students Available for on Began the Graduation		On-Time Completion Rate
2021	7	7	7	100%
2022	8	8	8	100%

Student's Initials:	_Date:	
---------------------	--------	--

Job Placement Rates (includes data for the two calendar years prior to reporting)

Calenda r Year	Number of Students Who Began Program	of	Graduates Available for Employment	Graduates Employed in the Field	Placement Rate % Employed in the Field
2021	7	7	7	7	100%
2022	8	8	8	8	100%

You may obtain from the institution a list of the employment positions determined to be in the field for which a student received education and training. Please contact Program Director for additional information

<u>Gainfully Employed Categories (includes data for the two calendar years prior to reporting)</u>

Part-Time vs. Full-Time Employment

Calendar Year	Graduate Employed in the Field 20-29 Hours Per Week	Graduates Employed in the Field at Least 30 Hours Per Week	Total Graduates Employed in the Field
2021	0	7	7
2022	0	8	8

Single Position vs. Concurrent Aggregated Position

Calendar Year	Graduates Employed in the Field in a Single Position	Graduates Employed in the Field in Concurrent Aggregated Positions	Total Graduates Employed in the Field
2021	7	0	7
2022	8	0	8

Self-Employed / Freelance Positions

	Graduates Employed who are Self- Employed or Working Freelance	Total Graduates Employed in the Field
2021	0	7
2022	0	8

Institutional Employment

Calendar Year	Graduates Employed in the Field who are Employed by the Institution, an Employer Owned by the Institution, or an Employer who Shares Ownership with the Institution.	Total Graduates Employed in the Field	
2021	n/a	7	
2022	n/a	8	

Student's Initials:_____Date:____

initial only after you have had sufficient time to read and understand the information.
<u>IF the majority of graduates from this program obtain jobs in self-employment or freelance w</u>
add: This program may result in freelance or self-employment.
\square The work available to graduates of this program is usually for freelance or self-employment.
☐ This type of work may not be consistent.
☐ The period of employment can range from one day to weeks to several months.
\Box Hours worked in a day or week may be more or less than the traditional 8 hour work day or 40 hour v
\square You can expect to spend unpaid time expanding your networks, advertising, promoting your services,
our skills.
$\ \square$ Once graduates begin to work freelance or are self-employed, they will be asked to provide document
they are employed as such so that they may be counted as placed for our job placement records.
\square Students initialing this disclosure understand that either a majority or all of this school's graduates are
in this manner and understand what comprises this work style.
Student's Initials:Date:
Only initial after you have had sufficient time to read and understand the information.

<u>License Examination Passage Rates (includes data for the two calendar years prior to reportiu</u>

Calendar Year	Number of Graduates in Calendar	Number of Graduates Taking Exam	Number Who Passed First Available Exam Exam	Number Who Failed First Available Exam	Passage Rate
2021	7	2	2	0	100%
2022	8	8	5	3	62%

For information on most recent cohort please contact the Program Office

Licensure examination passage data is not available from the state agency administering the examination.

We are unable to collect data from _ graduates.

Student's Initials	s:Date:	

Initial only after you have had sufficient time to read and understand the information.

Salary and Wage Information (includes data for the two calendar years prior to reporting)

Annual salary and wages reported for graduates employed in the field.

r Year	Graduates Available for Employment	Graduates Employed in the Field	-	-	,	No salary Informat ion -
2021	7	7	0	0	0	7
2022	8	8	0	0	0	8

A list of sources used	to substantiate salary	disclosures is	available from the school.

Please contact the Program Director

Student's Initials:	Date:	

Initial only after you have had sufficient time to read and understand the information.

Cost of Educational Program

Total charges for the program for students completing on-time in 2022: \$30,500.

Total charges may be higher for students that do not complete on time.

Total charges for the program for students completing on-time in 2023: \$31000.

Total charges may be higher for students that do not complete on time.

Student's	Initials:	Date:	
Juducii 3	Tilluais.	Date:	

Initial only after you have had sufficient time to read and understand the information.

Federal Student Loan Debt

Year	cohort default rate as per	receiving federal	The average amount of federal student loan debt of graduates who took out federal student loans at this institution.	The percentage of graduates who took out federal student loans to pay for this program.
2021	1.0%	13%	\$20,500	13%
2022	2.1%	27%	\$32,349	50%

The percentage of students who defaulted on their federal student loans is called the Cohort Default Rate It shows the percentage of this school's students who were more than 270 days (9 months) behind on the federal student loans within three years of when the first payment was due. This is the most recent CDR reported by the U.S. Department of Education.

Student's Initials:	Date:	
•		

Initial only after you have had sufficient time to read and understand the information.

This fact sheet is filed with the Bureau for Private Postsecondary Education. Regardless of any informatior may have relating to completion rates, placement rates, starting salaries, or license exam passage rates, t fact sheet contains the information as calculated pursuant to state law.

Any questions a student may have regarding this fact sheet that have not been satisfactorily answered by institution may be directed to the Bureau for Private Postsecondary Education at 21747 North Market Blvd Suite 225, Sacramento, CA 95834, www.bppe.ca.gov, toll-free telephone number (888) 370-7589 or by fax (916) 263-1897.

Student Name - Print

Date

School Official

Date



Hebrew Union College-Jewish Institute of Religion 3077 University Avenue. Los Angeles, CA 90007-3424

Definitions

"Number of Students Who Began the Program" means the number of students who began a program who were
scheduled to complete the program within 100% of the published program length within the reporting calendar year $\frac{1}{2}$
and excludes all students who cancelled during the cancellation period.

- □ "Students Available for Graduation" is the number of students who began the program minus the number of students who have died, been incarcerated, or been called to active military duty.
- □ "Number of On-time Graduates" is the number of students who completed the program within 100% of the published program length within the reporting calendar year.
- □ "On-time Completion Rate" is the number of on-time graduates divided by the number of students available for

	graduation.							
	"150% Graduates" is the number of students who completed the program within 150% of the program length							
(in	includes on-time graduates).							
	"150% Completion Rate" is the number of students who completed the program in the reported calendar year within							
	150% of the published program length, including on-time graduates, divided by the number of students available							
	for graduation.							
	"Graduates Available for Employment" means the number of graduates minus the number of graduates unavailable for employment.							
	"Graduates Unavailable for Employment" means the graduates who, after graduation, die, become incarcerated,							
	are called to active military duty, are international students that leave the United States or do not have a visa							
	allowing employment in the United States, or are continuing their education in an accredited or bureau-approved							
	postsecondary institution.							
	$\hbox{``Graduates Employed in the Field'' means graduates who beginning within six months after a student completes the}\\$							
	applicable educational program are gainfully employed, whose employment has been reported, and for whom the							
	institution has documented verification of employment. For occupations for which the state requires passing an							
	examination, the six months period begins after the announcement of the examination results for the first							
	examination available after a student completes an applicable educational program.							
	"Placement Rate Employed in the Field" is calculated by dividing the number of graduates gainfully employed in the field by the number of graduates available for employment.							
	"Number of Graduates Taking Exam" is the number of graduates who took the first available exam in the reported							
	calendar year.							
Pul	plished : April 2023							
	WINIOW COLLEGE TO THE CALL TO THE TOTAL TOTAL TO THE TOTAL TOTAL TOTAL TO THE TOTAL TO							
W. JEW	Hebrew Union College-Jewish Institute of Religion 3077 University Avenue. Los Angeles, CA 90007-3424							
•	www.huc.edu (213) 749-3424							
	"First Available Exam Date" is the date for the first available exam after a student completed a program.							
	"Passage Rate" is calculated by dividing the number of graduates who passed the exam by the number of graduates who took the reported licensing exam.							
	"Number Who Passed First Available Exam" is the number of graduates who took and passed the first available							
_	licensing exam after completing the program.							
	"Salary" is as reported by graduate or graduate's employer. "No Salary Information Reported" is the number of graduates for whom, after making reasonable attempts, the							
_	school was not able to obtain salary information.							



Published: April 2021

Student's right to Cancel

You have the right to cancel your agreement for a program of instruction, without any penalty or obligations, through attendance at the first class session or the seventh calendar day after enrollment, whichever is later. After the end of the cancellation period, you also have the right to withdraw from the program or the College-Institute at any time; and you have the right to receive a pro rata refund if you have completed 60 percent or less of the scheduled days in the current payment period in your program through the last day of attendance.

Cancellation of this agreement can occur through June 6 2023.

Cancellation can only occur when the student provides a written and signed notice of cancellation to the Office of Admissions and Recruitment at the following address:

Hebrew Union College Jack H. Skirball Campus 3077 University Avenue Los Angeles, CA 90007-3424.

This can be done by mail or by hand delivery or email to admissions@huc.edu.

UNION COLLEGE

SCHOOL PERFORMANCE FACT SHEET

CALENDAR YEARS 2021 & 2022

MA Jewish Studies - 3 years

On-Time Completion Rates (Graduation Rates)

Includes data for the two calendar years prior to reporting.

Calendar Year	Number of Students Who Began the Program	Students Available for Graduation	Number of On- Time Graduates	On-Time Completion Rate
2021			N/A	
2022				

Student's Initials:	Date:		

Job Placement Rates (includes data for the two calendar years prior to reporting)

Year	Students Who	of	 Employed in the	Placement Rate % Employed in the Field
2021			N/A	
2022				

You may obtain from the institution a list of the employment positions determined to be in the field for which a student received education and training. Please contact Program Director for additional information

Gainfully Employed Categories (includes data for the two calendar years prior to reporting)

Part-Time vs. Full-Time Employment

Calendar Year	Graduate Employed in the Field 20-29 Hours Per Week	Graduates Employed in the Field at Least 30 Hours Per Week	Total Graduates Employed in the Field
2021		N/A	
2022			

Single Position vs. Concurrent Aggregated Position

Calendar Year		Graduates Employed in the Field in a Single Position	Graduates Employed in the Field in Concurrent Aggregated Positions	Total Graduates Employed in the Field
2021			N/A	
2022				

Self-Employed / Freelance Positions

Calendar Year		Graduates Employee Employed or Workin		Total Graduates Employed in the Field					
2021	2021 N/A								
2022									
Institutional E	mployment								
Calendar Year		Employed by the Employer Owned by Employer who Sha	d in the Field who are le Institution, an the Institution, or an res Ownership with titution.	Employed in the Field					
2021			N/A						
2022									
	·	e:							
Initial only aft	er you have had s	sufficient time to rea	d and understand the	information.					
IF the majority	of graduates fro	om this program obta	<u>in jobs in self-employ</u>	ment or freelance work					
add:									
This program ma	ay result in freelance	e or self-employment.							
☐The work avail	able to graduates o	f this program is usually	for freelance or self-em	ployment.					
☐ This type of w	ork may not be cor	sistent.							
\square The period of	employment can ra	nge from one day to we	eks to several months.						
☐ Hours worked	in a day or week m	nay be more or less thar	the traditional 8 hour w	ork day or 40 hour work					
week.									
☐ You can exped	ct to spend unpaid t	ime expanding your net	works, advertising, prom	oting your services, or					
honing your	skills.								
☐ Once graduat	es begin to work fr	eelance or are self-empl	oyed, they will be asked	to provide documentation					
that they are	employed as such	so that they may be cou	nted as placed for our jo	b placement records.					
☐ Students initi	aling this disclosure	understand that either	a majority or all of this s	chool's graduates are					
employed in this manner and understand what comprises this work style.									
Student's Initials: Date:									
Only initial after you have had sufficient time to read and understand the information.									
•									
License Exami	nation Passage R	ates <i>(includes data f</i>	or the two calendar y	ears prior to reporting)					
Calendar Year	Number of Graduates in	Number of Graduates	Number Who Passed First	Number Who Pass Failed First Rate					

Year	Number of Graduates in Calendar Year	Graduates	Passed First	Number Who Failed First Available Exam	Pass Rate
2021			n/a	-	
2022					

Licensure examination passage data is not available from the state agency administering the examination.

We are unable to collect data from $\underline{\ \ }$ graduates.

Calendar	Annual salary and wages reported for graduates employed in the field.									
	Graduates		\$60,000	\$65,001	\$70,001	>100,0 00	No salary Reported			
ear ear	Available for	Employed in Field	-	-	-					
	Employment		\$65,000	\$70,000	\$75,000					
021		•	n/a		•					
022	1									
list of sour	rces used to substa	intiate salary disclosures	is available f	rom the scho	ol.		<u> </u>			
lease conta	act the Program Dir	ector								
Student's 1	Initials:	_Date:								
	•	had sufficient time to		nderstand t	he informat	ion.				
ost of Fdi	ıcational Prograi	m								
		for students completing	on-time in 20	120· \$40800						
_		or students that do not co								
_		for students completing	•							
otal charge	es may be higher fo	or students that do not co	omplete on t	ime.						
Student's 1	Initials:	_Date:								
Initial only after you have had sufficient time to read and understand the information.										
nitial only										
			Federal Student Loan Debt							
ederal Stu						_				
	Most recent	The percentage of		ige amount udent loan		-	ercentage of es who took o			
ederal Stu	Most recent cohort default rate as per	The percentage of enrolled students receiving federal	federal st graduates	udent loan who took	debt of	graduate fede	es who took o			
ederal Stu	Most recent cohort default rate as per reported to US	The percentage of enrolled students receiving federal student loans to pay	federal st graduates	udent loan s who took oans at this	debt of	graduate fede loans	es who took or eral student to pay for this			
ederal Stu	Most recent cohort default rate as per reported to US	The percentage of enrolled students receiving federal	federal st graduates student lo	udent loan s who took oans at this	debt of	graduate fede loans	es who took o			
ederal Stu Vear	Most recent cohort default rate as per reported to US Department of	The percentage of enrolled students receiving federal student loans to pay	federal st graduates student lo	udent loan s who took pans at this n.	debt of	graduate fede loans	es who took or eral student to pay for this			
ederal Stu	Most recent cohort default rate as per reported to US Department of	The percentage of enrolled students receiving federal student loans to pay	federal st graduates student lo	udent loan s who took oans at this	debt of	graduate fede loans	es who took or eral student to pay for this			

reported by the U.S. Department of Education.

Student's Initials:_____Date: _____

Initial only after you have had sufficient time to read and understand the information.

This fact sheet is filed with the Bureau for Private Postsecondary Education. Regardless of any information you may have relating to completion rates, placement rates, starting salaries, or license exam passage rates, this fact sheet contains the information as calculated pursuant to state law.

Any questions a student may have regarding this fact sheet that have not been satisfactorily answered by the institution may be directed to the Bureau for Private Postsecondary Education at 21747 North Market Blvd., Suite 225, Sacramento, CA 95834, www.bppe.ca.gov, toll-free telephone number (888) 370-7589 or by fax (916) 263-1897.

Date

□ "Number of Students Who Began the Program" means the number of students who began a program who were

Student Name - Print

Student Signature Date School Official

Hebrew Union College-Jewish Institute of Religion

3077 University Avenue. Los Angeles, CA 90007-3424

Definitions

sch	eduled to complete the program within 100% of the published program length within the reporting calendar year
and	d excludes all students who cancelled during the cancellation period.
□ "St	udents Available for Graduation" is the number of students who began the program minus the number of
stud	dents who have died, been incarcerated, or been called to active military duty.
□ "Nı	umber of On-time Graduates" is the number of students who completed the program within 100% of the
рι	ublished program length within the reporting calendar year.
□ "On	-time Completion Rate" is the number of on-time graduates divided by the number of students available for
gra	duation.
□ " 15	50% Graduates" is the number of students who completed the program within 150% of the program length
(include	es on-time graduates).
□ "15	50% Completion Rate" is the number of students who completed the program in the reported calendar year within
15	50% of the published program length, including on-time graduates, divided by the number of students available
fo	r graduation.
□ "Gr	raduates Available for Employment" means the number of graduates minus the number of graduates unavailable
for	employment.
□ "Gr	raduates Unavailable for Employment" means the graduates who, after graduation, die, become incarcerated,
ar	e called to active military duty, are international students that leave the United States or do not have a visa
all	lowing employment in the United States, or are continuing their education in an accredited or bureau-approved
pc	ostsecondary institution.
□ "Gr	raduates Employed in the Field" means graduates who beginning within six months after a student completes the

applicable educational program are gainfully employed, whose employment has been reported, and for whom the institution has documented verification of employment. For occupations for which the state requires passing an examination, the six months period begins after the announcement of the examination results for the first examination available after a student completes an applicable educational program.

□ "Placement Rate Employed in the Field" is calculated by dividing the number of graduates gainfully employed in the field by the number of graduates available for employment.

□ "Number of Graduates Taking Exam" is the number of graduates who took the first available exam in the reported calendar year.

Published: April 2021



Hebrew Union College-Jewish Institute of Religion

3077 University Avenue. Los Angeles, CA 90007-3424 | www.huc.edu | (213) 749-3424

☐ "First Available Exam Date" is the date for the first available exam after a student completed a program.

□ "Passage Rate" is calculated by dividing the number of graduates who passed the exam by the number of graduates who took the reported licensing exam.

□ "Number Who Passed First Available Exam" is the number of graduates who took and passed the first available licensing exam after completing the program.

□ "Salary" is as reported by graduate or graduate's employer.

□ "No Salary Information Reported" is the number of graduates for whom, after making reasonable attempts, the school was not able to obtain salary information.

Published: April 2021



Hebrew Union College-Jewish Institute of Religion

3077 University Avenue. Los Angeles, CA 90007-3424

www.huc.edu | (213) 749-3424

Student's right to Cancel

You have the right to cancel your agreement for a program of instruction, without any penalty or obligations, through attendance at the first class session or the seventh calendar day after enrollment, whichever is later. After the end of the cancellation period, you also have the right to withdraw from the program or the College-Institute at any time; and you have the right to receive a pro rata refund if you have completed 60 percent or less of the scheduled days in the current payment period in your program through the last day of attendance.

Cancellation of this agreement can occur through June 6 2023.

Cancellation can only occur when the student provides a written and signed notice of cancellation to the Office of Admissions and Recruitment at the following address:

Hebrew Union College Jack H. Skirball Campus 3077 University Avenue Los Angeles, CA 90007-3424.

This can be done by mail or by hand delivery or email to admissions@huc.edu.