SCHOOL PERFORMANCE FACT SHEET CALENDAR YEARS 2021 & 2022

Joint Bachelor of Arts, International Policy and Development 6 semesters

On-Time Completion Rates (Graduation Rates)

Includes data for the two calendar years prior to reporting.

Calendar Year	Number of Students Who Began the Program	Students Available for Graduation	Number of On- Time Graduates	On-Time Completion Rate
2021	0	0	0	0
2022	0	0	0	0

Student's Initials	:Date: _	
Initial only after y	ou have had suffi	icient time to read and understand the information.

Job Placement Rates (includes data for the two calendar years prior to reporting)

Calendar	Number of	Number of	Graduates	Graduates	Placement Rate %	
Year	Students Who Began	Graduates	Available for Employment	Employed in the Field	Employed in the Field	
	Program					
2021	0	0	0	0	0	
2022	0	0	0	0	0	

You may obtain from the institution a list of the employment positions determined to be in the field for which a student received education and training by contacting your academic advisor or a campus staff member.

Gainfully Employed Categories (includes data for the two calendar years prior to reporting)

Part-Time vs. Full-Time Employment

Calendar Year	Graduate Employed in the Field 20-29 Hours Per Week	Graduates Employed in the Field at Least 30 Hours Per Week	Total Graduates Employed in the Field
2021	0	0	0
2022	0	0	0

Single Position vs. Concurrent Aggregated Position

Calendar Year	Graduates Employed in the Field in a Single Position	Graduates Employed in the Field in Concurrent Aggregated Positions	Total Graduates Employed in the Field
2021	0	0	0
2022	0	0	0



Self-Employed / Freelance Position

Calendar Year	Graduates Employed who are Self-	Total Graduates
	Employed or Working Freelance	Employed in the Field
2021	0	0
2022	0	0

Institutional Employment

Calendar Year	Graduates Employed in the Field who are Employed by the Institution, an Employer Owned by the Institution, or an Employer who Shares Ownership with the Institution.	Total Graduates Employed in the Field
2021	0	0
2022	0	0

Student's Initials:	:Date: _		_	
Initial only after v	ou have had suffi	cient time to read a	and understand	the information.

License Examination Passage Rates (includes data for the two calendar years prior to reporting)

Calendar Year	Number of Graduates in	Number of Graduates	Number Who Passed First	Number Who Failed First	Passage Rate
	Calendar Year	Taking Exam	Available Exam	Available Exam	
2021	0	0	0	0	N/A
2022	0	0	0	0	N/A

Licensure examination passage data is not available from the state agency administering the examination. We are unable to collect data from # graduates.

Student's Initials:	Date:	
Initial only after yo	ou have had sufficient time	to read and understand the information.

Salary and Wage Information (includes data for the two calendar years prior to reporting)

Annual salary and wages reported for graduates employed in the field.

	, ,		. ,				
Calendar	Graduates	Graduates	\$20,001	\$35,001	\$40,001	\$45,001	No Salary
Year	Available for	Employed in	-	-	-	-	Information
	Employment	Field	\$25,000	\$40,000	\$45,000	\$50,000	Reported
2021	0	0	0	0	0	0	0
2022	0	0	0	0	0	0	0

A list of sources used to substantiate salary disclosures is available from the school by contacting your academic advisor or a campus staff member.

Student's Initials:Date:
Initial only after you have had sufficient time to read and understand the information.
Cost of Educational Program
Total charges for the program for students completing on-time in 2021: \$127,902. Additional charges may be incurred if the program is not completed on-time.
Total charges for the program for students completing on-time in 2022: \$134,298. Additional charges may be incurred if the program is not completed on-time.
Student's Initials:Date: Initial only after you have had sufficient time to read and understand the information.



Federal Student Loan Debt

	Calendar Year(s)	Most recent three year cohort default rate, as reported by the United State Department of Educatio n.1	The percentage of enrolled students receiving federal student loans to pay for this program.	The average amount of federal student loan debt of graduates who took out federal student loans at this institution.	The percentage of graduates who took out federal student loans to pay for this program.		
	2021	0.1%	43%	\$62,530	51%		
•	2022	0%	41%	\$0	0%		
1	¹The percentage of students who defaulted on their federal student loans is called the Cohort Default Rate (CDR). It shows the percentage of this school's students who were more than 270 days (9 months) behind on their federal student loans within three years of when the first payment was due. This is the most recent CDR reported by the U.S. Department of Education. Student's Initials:						
re	nis fact sheet is lating to complet	filed with the Bureau for	Private Postsecondary es, starting salaries, or	Education. Regardless	of any information you may have rates, this fact sheet contains the		
be	directed to the E	•	condary Education at 25	535 Capitol Oaks Drive,	ily answered by the institution may Suite 400, Sacramento, CA 95833,		
	Student Name - Pr	rint					
Student Signature Date							
	20						
	Jeff Dayton-Johns	son		11/19/2	023		
		School C	Official	Date			



Definitions

- "Number of Students Who Began the Program" means the number of students who began a program who were scheduled to complete the program within 100% of the published program length within the reporting calendar year and excludes all students who cancelled during the cancellation period.
- "Students Available for Graduation" is the number of students who began the program minus the number of students who have died, been incarcerated, or been called to active military duty.
- "Number of On-time Graduates" is the number of students who completed the program within 100% of the published program length within the reporting calendar year.
- "On-time Completion Rate" is the number of on-time graduates divided by the number of students available for graduation.
- "150% Graduates" is the number of students who completed the program within 150% of the program length (includes on-time graduates).
- "150% Completion Rate" is the number of students who completed the program in the reported calendar year within 150% of the published program length, including on-time graduates, divided by the number of students available for graduation.
- "Graduates Available for Employment" means the number of graduates minus the number of graduates unavailable for employment.
- "Graduates Unavailable for Employment" means the graduates who, after graduation, die, become incarcerated, are
 called to active military duty, are international students that leave the United States or do not have a visa allowing
 employment in the United States, or are continuing their education in an accredited or bureau-approved
 postsecondary institution.
- "Graduates Employed in the Field" means graduates who beginning within six months after a student completes the
 applicable educational program are gainfully employed, whose employment has been reported, and for whom the
 institution has documented verification of employment. For occupations for which the state requires passing an
 examination, the six months period begins after the announcement of the examination results for the first examination
 available after a student completes an applicable educational program.
- "Placement Rate Employed in the Field" is calculated by dividing the number of graduates gainfully employed in the field by the number of graduates available for employment.
- "Number of Graduates Taking Exam" is the number of graduates who took the first available exam in the reported calendar year.



- student completed a program.
- "Passage Rate" is calculated by dividing the number of graduates who passed the exam by the number of graduates who took the reported licensing exam.
- "Number Who Passed First Available Exam" is the number of graduates who took and passed the first available licensing exam after completing the program.
- "Salary" is as reported by graduate or graduate's employer.
- "No Salary Information Reported" is the number of graduates for whom, after making reasonable attempts, the school was not able to obtain salary information.

STUDENT'S RIGHT TO CANCEL

STUDENT'S RIGHT TO CANCEL

Students have the right to cancel their enrollment without any penalty or obligations and receive a full refund of charges paid through attendance at the first class session, or the seventh day after enrollment, whichever is later. After the end of the cancellation period, you also have the right to stop school at any time; and you have the right to receive a pro rata refund if you have completed 60 per cent or less of the scheduled days in the current payment period in your program through the last day of attendance.

A student who wishes to withdraw from the Middlebury Institute for academic or personal reasons may petition to do so at any time before the end of any semester. The petition may be obtained from the Records Office. Any refund of tuition will be based on the date of withdrawal. If you are using federal student financial aid funds to pay any portion of your tuition, you are only entitled to a refund of moneys not paid from federal student financial aid program funds. Cancellation shall occur when the student gives a dated, written notice of cancellation to MIIS. The written notice of cancellation, if sent by mail, is effective when deposited in the mail, properly addressed with postage prepaid, and does not require any particular form, so long as it is signed and dated. The student should keep proof of delivery from the post office until any tuition refund is received. If you are using federal student financial aid funds to pay any portion of your tuition, you are only entitled to a refund of moneys not paid from federal student financial aid program funds.

For the purpose of determining a refund under this section, a student shall be deemed to have withdrawn from a program of instruction when any of the following occurs:

- The student notifies the institution of the student's withdrawal or as of the date of the student's withdrawal, whichever is later.
- The institution terminates the student's enrollment for failure to maintain satisfactory progress; failure to abide by the rules and regulations of the institution; absences in excess of maximum set forth by the institution; and/or failure to meet financial obligations to the School.

NOTICE: YOU MAY ASSERT AGAINST THE HOLDER OF THE PROMISSORY NOTE YOU SIGNED IN ORDER TO FINANCE THE COST OF THE EDUCATIONAL PROGRAM ALL OF THE CLAIMS AND DEFENSES THAT YOU COULD ASSERT AGAINST THIS INSTITUTION, UP TO THE AMOUNT YOU HAVE ALREADY PAID UNDER THE PROMISSORY NOTE.

SCHOOL PERFORMANCE FACT SHEET CALENDAR YEARS 2021 & 2022

Joint Bachelor of Arts, International Policy and Development 6 semesters

On-Time Completion Rates (Graduation Rates)

Includes data for the two calendar years prior to reporting.

Calendar Year	Number of Students Who Began the Program	Students Available for Graduation	Number of On- Time Graduates	On-Time Completion Rate
2021	0	0	0	0
2022	6	6	5	83%

Student's Initials	:Date:	
Initial only after y	ou have had sufficie	nt time to read and understand the information.

Job Placement Rates (includes data for the two calendar years prior to reporting)

Calendar	Number of	Number of	Graduates	Graduates	Placement Rate %
Year	Students	Graduates	Available for	Employed in the	Employed in the
	Who		Employment	Field	Field
	Began				
	Program				
2021	0	0	0	0	0
2022	6	5	5	0	0

You may obtain from the institution a list of the employment positions determined to be in the field for which a student received education and training by contacting your academic advisor or a campus staff member.

Gainfully Employed Categories (includes data for the two calendar years prior to reporting)

Part-Time vs. Full-Time Employment

Calendar Year	Graduate Employed in the Field 20-29 Hours Per Week	Graduates Employed in the Field at Least 30 Hours Per Week	Total Graduates Employed in the Field
2021	0	0	0
2022	0	0	0

Single Position vs. Concurrent Aggregated Position

Calendar Year	Graduates Employed in the Field in a Single Position	Graduates Employed in the Field in Concurrent Aggregated Positions	Total Graduates Employed in the Field
2021	0	0	0
2022	0	0	0



Self-Employed / Freelance Position

Calendar Year	Graduates Employed who are Self-	Total Graduates
	Employed or Working Freelance	Employed in the Field
2021	0	0
2022	0	0

Institutional Employment

Calendar Year	Graduates Employed in the Field who are Employed by the Institution, an Employer Owned by the Institution, or an Employer who Shares Ownership with the Institution.	Total Graduates Employed in the Field
2021	0	0
2022	0	0

Student's Initials	:Date:	
Initial only after y	ou have had suff	ficient time to read and understand the information.

License Examination Passage Rates (includes data for the two calendar years prior to reporting)

Calendar Year	Number of Graduates in Calendar Year	Number of Graduates Taking Exam	Number Who Passed First Available Exam	Number Who Failed First Available Exam	Passage Rate
2021	0	0	0	0	N/A
2022	0	0	0	0	N/A

	Licensure examination passage data is	s not available from	the state agency a	administering the	examination. \	We are
ı	unable to collect data from # graduates	S .				

Student's Initials:	Date:	
Initial only after yo	ou have had sufficient time	to read and understand the information.

Salary and Wage Information (includes data for the two calendar years prior to reporting)

Annual salary and wages reported for graduates employed in the field.

	, ,		. ,				
Calendar	Graduates	Graduates	\$20,001	\$35,001	\$40,001	\$45,001	No Salary
Year	Available for	Employed in	-	-	-	-	Information
	Employment	Field	\$25,000	\$40,000	\$45,000	\$50,000	Reported
2021	0	0	0	0	0	0	0
2022	0	0	0	0	0	0	0

A list of sources used to substantiate salary disclosures is available from the school by contacting your academic advisor or a campus staff member.

Student's Initials:Date: Initial only after you have had sufficient time to read and understand the information.
Cost of Educational Program
Total charges for the program for students completing on-time in 2021: \$127,902. Additional charges may be incurred if the program is not completed on-time.
Total charges for the program for students completing on-time in 2022: \$134,298. Additional charges may be incurred if the program is not completed on-time.
Student's Initials:Date: Initial only after you have had sufficient time to read and understand the information.



Federal Student Loan Debt

Calendar Year(s)	Most recent three year cohort default rate, as reported by the United State Department of Educatio n.1	The percentage of enrolled students receiving federal student loans to pay for this program.	The average amount of federal student loan debt of graduates who took out federal student loans at this institution.	The percentage of graduates who took out federal student loans to pay for this program.
2021	0.1%	43%	\$62,530	51%
2022	0%	41%	\$83,760	100%
Student's Initial Initial only after this fact sheet is elating to comple formation as calcularly questions a size directed to the I	r you have had sufficien filed with the Bureau for tion rates, placement rate culated pursuant to state lated tudent may have regarding	t time to read and under the Private Postsecondary s, starting salaries, or aw. g this fact sheet that he condary Education at 2	derstand the information Education. Regardless license exam passage ave not been satisfactori 535 Capitol Oaks Drive,	on. of any information you may have rates, this fact sheet contains the sly answered by the institution mates. Suite 400, Sacramento, CA 9583.
Student Name - P	rint			
Student Signature			Date	
20				
Jeff Dayton-John	son		11/19/2	023
	School O	fficial	Date	



Definitions

- "Number of Students Who Began the Program" means the number of students who began a program who were scheduled to complete the program within 100% of the published program length within the reporting calendar year and excludes all students who cancelled during the cancellation period.
- "Students Available for Graduation" is the number of students who began the program minus the number of students who have died, been incarcerated, or been called to active military duty.
- "Number of On-time Graduates" is the number of students who completed the program within 100% of the published program length within the reporting calendar year.
- "On-time Completion Rate" is the number of on-time graduates divided by the number of students available for graduation.
- "150% Graduates" is the number of students who completed the program within 150% of the program length (includes on-time graduates).
- "150% Completion Rate" is the number of students who completed the program in the reported calendar year within 150% of the published program length, including on-time graduates, divided by the number of students available for graduation.
- "Graduates Available for Employment" means the number of graduates minus the number of graduates unavailable for employment.
- "Graduates Unavailable for Employment" means the graduates who, after graduation, die, become incarcerated, are
 called to active military duty, are international students that leave the United States or do not have a visa allowing
 employment in the United States, or are continuing their education in an accredited or bureau-approved
 postsecondary institution.
- "Graduates Employed in the Field" means graduates who beginning within six months after a student completes the
 applicable educational program are gainfully employed, whose employment has been reported, and for whom the
 institution has documented verification of employment. For occupations for which the state requires passing an
 examination, the six months period begins after the announcement of the examination results for the first examination
 available after a student completes an applicable educational program.
- "Placement Rate Employed in the Field" is calculated by dividing the number of graduates gainfully employed in the field by the number of graduates available for employment.
- "Number of Graduates Taking Exam" is the number of graduates who took the first available exam in the reported calendar year.



- student completed a program.
- "Passage Rate" is calculated by dividing the number of graduates who passed the exam by the number of graduates who took the reported licensing exam.
- "Number Who Passed First Available Exam" is the number of graduates who took and passed the first available licensing exam after completing the program.
- "Salary" is as reported by graduate or graduate's employer.
- "No Salary Information Reported" is the number of graduates for whom, after making reasonable attempts, the school was not able to obtain salary information.

STUDENT'S RIGHT TO CANCEL

STUDENT'S RIGHT TO CANCEL

Students have the right to cancel their enrollment without any penalty or obligations and receive a full refund of charges paid through attendance at the first class session, or the seventh day after enrollment, whichever is later. After the end of the cancellation period, you also have the right to stop school at any time; and you have the right to receive a pro rata refund if you have completed 60 per cent or less of the scheduled days in the current payment period in your program through the last day of attendance.

A student who wishes to withdraw from the Middlebury Institute for academic or personal reasons may petition to do so at any time before the end of any semester. The petition may be obtained from the Records Office. Any refund of tuition will be based on the date of withdrawal. If you are using federal student financial aid funds to pay any portion of your tuition, you are only entitled to a refund of moneys not paid from federal student financial aid program funds. Cancellation shall occur when the student gives a dated, written notice of cancellation to MIIS. The written notice of cancellation, if sent by mail, is effective when deposited in the mail, properly addressed with postage prepaid, and does not require any particular form, so long as it is signed and dated. The student should keep proof of delivery from the post office until any tuition refund is received. If you are using federal student financial aid funds to pay any portion of your tuition, you are only entitled to a refund of moneys not paid from federal student financial aid program funds.

For the purpose of determining a refund under this section, a student shall be deemed to have withdrawn from a program of instruction when any of the following occurs:

- The student notifies the institution of the student's withdrawal or as of the date of the student's withdrawal, whichever is later.
- The institution terminates the student's enrollment for failure to maintain satisfactory progress; failure to abide by the rules and regulations of the institution; absences in excess of maximum set forth by the institution; and/or failure to meet financial obligations to the School.

NOTICE: YOU MAY ASSERT AGAINST THE HOLDER OF THE PROMISSORY NOTE YOU SIGNED IN ORDER TO FINANCE THE COST OF THE EDUCATIONAL PROGRAM ALL OF THE CLAIMS AND DEFENSES THAT YOU COULD ASSERT AGAINST THIS INSTITUTION, UP TO THE AMOUNT YOU HAVE ALREADY PAID UNDER THE PROMISSORY NOTE.

SCHOOL PERFORMANCE FACT SHEET CALENDAR YEARS 2021 & 2022

Master of Arts, Conference Interpretation 4 semesters

On-Time Completion Rates (Graduation Rates)

Includes data for the two calendar years prior to reporting.

Calendar Year			Number of On- Time Graduates	On-Time Completion Rate
2024	27	27	20	7.40/
2021	27 24	27 24	20 16	74% 67%

Student's Initials:	Date: _	
Initial only after y	ou have had suffic	cient time to read and understand the information.

Job Placement Rates (includes data for the two calendar years prior to reporting)

Calendar	Number of	Number of	Graduates	Graduates	Placement Rate %
Year	Students Who	Graduates	Available for Employed in the Employment Field		Employed in the Field
	Began		Employment	rieiu	rieiu
	Program				
2021	18	18	18	0	0
2022	24	22	22	0	0

You may obtain from the institution a list of the employment positions determined to be in the field for which a student received education and training by contacting your academic advisor or a campus staff member.

Gainfully Employed Categories (includes data for the two calendar years prior to reporting)

Part-Time vs. Full-Time Employment

Calendar Year	Graduate Employed in the Field 20-29 Hours Per Week	Graduates Employed in the Field at Least 30 Hours Per Week	Total Graduates Employed in the Field
2021	0	0	0
2022	0	0	0

Single Position vs. Concurrent Aggregated Position

Calendar Year	Graduates Employed in the Field in a Single Position	Graduates Employed in the Field in Concurrent Aggregated Positions	Total Graduates Employed in the Field
2021	0	0	0
2022	0	0	0



Self-Employed / Freelance Position

Calendar Year	Graduates Employed who are Self-	Total Graduates
	Employed or Working Freelance	Employed in the Field
2021	0	0
2022	0	0

Institutional Employment

Calendar Year	Graduates Employed in the Field who are Employed by the Institution, an Employer Owned by the Institution, or an Employer who Shares Ownership with the Institution.	Total Graduates Employed in the Field
2021	0	0
2022	0	0

Student's Initials:	_Date:
Initial only after you have ha	ad sufficient time to read and understand the information.

License Examination Passage Rates (includes data for the two calendar years prior to reporting)

Calendar Year	Number of Graduates in Calendar Year	Number of Graduates Taking Exam	Number Who Passed First Available Exam	Number Who Failed First Available Exam	Passage Rate
2021	0	0	0	0	N/A
2022	0	0	0	0	N/A

Licensure examination passage data is not available from the state agency administering the examination. We are unable to collect data from # graduates.

Student's Initials:	Date:	
Initial only after y	ou have had sufficient tir	me to read and understand the information.


Salary and Wage Information (includes data for the two calendar years prior to reporting)

Annual salary and wages reported for graduates employed in the field.

Calendar Year	Graduates Available for Employment	Graduates Employed in Field	\$20,001 - \$25,000	•	•		No Salary Information Reported
2021	0	0	0	0	0	0	0
2022	0	0	0	0	0	0	0

A list of sources used to substantiate salary disclosures is available from the school by contacting your academic advisor or a campus staff member.

Student's Initials:Date: Initial only after you have had sufficient time to read and understand the information.
Cost of Educational Program
Oost of Eddcational Frogram
Total charges for the program for students completing on-time in 2020: \$85,268. Additional charges may be incurred if the program is not completed on-time.
Total charges for the program for students completing on-time in 2021: \$89,532. Additional charges may be incurred if the program is not completed on-time.
Student's Initials:Date: Initial only after you have had sufficient time to read and understand the information.



Federal Student Loan Debt

Calendar Year(s)	Most recent three year cohort default rate, as reported by the United State Department of Educatio n.1	The percentage of enrolled students receiving federal student loans to pay for this program.	The average amount of federal student loan debt of graduates who took out federal student loans at this institution.	The percentage of graduates who took out federal student loans to pay for this program.
2021	0.1%	43%	\$62,530	51%
2022	0%	41%	\$53,072	14%

the p	percentage o	f this school's students wh	o were more than 270 o	days (9 months) behind	phort Default Rate (CDR). It shows on their federal student loans within he U.S. Department of Education.
	udent's Initia tial only afte	ils:Date: r you have had sufficient	t time to read and unc	lerstand the information	on.
relatin	ng to comple		s, starting salaries, or	_	of any information you may have rates, this fact sheet contains the
be dire	ected to the I		ondary Education at 25	535 Capitol Oaks Drive,	ily answered by the institution may Suite 400, Sacramento, CA 95833
Stu	udent Name - P	rint			
Stu	udent Signature			Date	
	20				
Jef	ff Dayton-Johns	on		11/19/2	2023
		School O	fficial	Date	
					Page 6 of 9



Definitions

- "Number of Students Who Began the Program" means the number of students who began a program who were scheduled to complete the program within 100% of the published program length within the reporting calendar year and excludes all students who cancelled during the cancellation period.
- "Students Available for Graduation" is the number of students who began the program minus the number of students who have died, been incarcerated, or been called to active military duty.
- "Number of On-time Graduates" is the number of students who completed the program within 100% of the published program length within the reporting calendar year.
- "On-time Completion Rate" is the number of on-time graduates divided by the number of students available for graduation.
- "150% Graduates" is the number of students who completed the program within 150% of the program length (includes on-time graduates).
- "150% Completion Rate" is the number of students who completed the program in the reported calendar year within 150% of the published program length, including on-time graduates, divided by the number of students available for graduation.
- "Graduates Available for Employment" means the number of graduates minus the number of graduates unavailable for employment.
- "Graduates Unavailable for Employment" means the graduates who, after graduation, die, become incarcerated, are
 called to active military duty, are international students that leave the United States or do not have a visa allowing
 employment in the United States, or are continuing their education in an accredited or bureau-approved
 postsecondary institution.
- "Graduates Employed in the Field" means graduates who beginning within six months after a student completes the
 applicable educational program are gainfully employed, whose employment has been reported, and for whom the
 institution has documented verification of employment. For occupations for which the state requires passing an
 examination, the six months period begins after the announcement of the examination results for the first examination
 available after a student completes an applicable educational program.
- "Placement Rate Employed in the Field" is calculated by dividing the number of graduates gainfully employed in the field by the number of graduates available for employment.
- "Number of Graduates Taking Exam" is the number of graduates who took the first available exam in the reported calendar year.



- student completed a program.
- "Passage Rate" is calculated by dividing the number of graduates who passed the exam by the number of graduates who took the reported licensing exam.
- "Number Who Passed First Available Exam" is the number of graduates who took and passed the first available licensing exam after completing the program.
- "Salary" is as reported by graduate or graduate's employer.
- "No Salary Information Reported" is the number of graduates for whom, after making reasonable attempts, the school was not able to obtain salary information.

STUDENT'S RIGHT TO CANCEL

STUDENT'S RIGHT TO CANCEL

Students have the right to cancel their enrollment without any penalty or obligations and receive a full refund of charges paid through attendance at the first class session, or the seventh day after enrollment, whichever is later. After the end of the cancellation period, you also have the right to stop school at any time; and you have the right to receive a pro rata refund if you have completed 60 per cent or less of the scheduled days in the current payment period in your program through the last day of attendance.

A student who wishes to withdraw from the Middlebury Institute for academic or personal reasons may petition to do so at any time before the end of any semester. The petition may be obtained from the Records Office. Any refund of tuition will be based on the date of withdrawal. If you are using federal student financial aid funds to pay any portion of your tuition, you are only entitled to a refund of moneys not paid from federal student financial aid program funds. Cancellation shall occur when the student gives a dated, written notice of cancellation to MIIS. The written notice of cancellation, if sent by mail, is effective when deposited in the mail, properly addressed with postage prepaid, and does not require any particular form, so long as it is signed and dated. The student should keep proof of delivery from the post office until any tuition refund is received. If you are using federal student financial aid funds to pay any portion of your tuition, you are only entitled to a refund of moneys not paid from federal student financial aid program funds.

For the purpose of determining a refund under this section, a student shall be deemed to have withdrawn from a program of instruction when any of the following occurs:

- The student notifies the institution of the student's withdrawal or as of the date of the student's withdrawal, whichever is later.
- The institution terminates the student's enrollment for failure to maintain satisfactory progress; failure to abide by the rules and regulations of the institution; absences in excess of maximum set forth by the institution; and/or failure to meet financial obligations to the School.

NOTICE: YOU MAY ASSERT AGAINST THE HOLDER OF THE PROMISSORY NOTE YOU SIGNED IN ORDER TO FINANCE THE COST OF THE EDUCATIONAL PROGRAM ALL OF THE CLAIMS AND DEFENSES THAT YOU COULD ASSERT AGAINST THIS INSTITUTION, UP TO THE AMOUNT YOU HAVE ALREADY PAID UNDER THE PROMISSORY NOTE.

SCHOOL PERFORMANCE FACT SHEET CALENDAR YEARS 2021 & 2022

Master of Arts, International Education Management 3 semesters

On-Time Completion Rates (Graduation Rates)

Includes data for the two calendar years prior to reporting.

Calendar Year	Number of Students Who Began the Program	Students Available for Graduation	Number of On- Time Graduates	On-Time Completion Rate
2021	30	30	26	87%
2022	19	19	16	84%

Student's Initials:	Date:	
Initial only after you have	had suff	icient time to read and understand the information.

Job Placement Rates (includes data for the two calendar years prior to reporting)

Calendar	Number of	Number of	Graduates	Graduates	Placement Rate %
Year	Students	Graduates	Available for	Employed in the	•
	Who Began		Employment	Field	Field
	Program				
2021	30	30	30	0	0
2022	19	19	17	0	0

You may obtain from the institution a list of the employment positions determined to be in the field for which a student received education and training by contacting your academic advisor or a campus staff member.

Gainfully Employed Categories (includes data for the two calendar years prior to reporting)

Part-Time vs. Full-Time Employment

Cale	ndar Year	Graduate Employed in the Field 20-29 Hours Per Week	Graduates Employed in the Field at Least 30 Hours Per Week	Total Graduates Employed in the Field
	2021	0	0	0
	2022	0	0	0

Single Position vs. Concurrent Aggregated Position

	Calendar Year	Graduates Employed in the Field in a Single Position	Graduates Employed in the Field in Concurrent Aggregated Positions	Total Graduates Employed in the Field
Ī	2021	0	0	0
Ī	2022	0	0	0



Self-Employed / Freelance Position

Calendar Year	Graduates Employed who are Self-	Total Graduates
	Employed or Working Freelance	Employed in the Field
2021	0	0
2022	0	0

Institutional Employment

Calendar Year	Graduates Employed in the Field who are Employed by the Institution, an Employer Owned by the Institution, or an Employer who Shares Ownership with the Institution.	Total Graduates Employed in the Field
2021	0	0
2022	0	0

Student's Initials:	Date:		
Initial only after you l	nave had sufficient t	time to read and understand the information	n.

License Examination Passage Rates (includes data for the two calendar years prior to reporting)

Calendar	Number of	Number of	Number Who	Number Who	Passage
Year	Graduates in Calendar Year	Graduates Taking Exam	Passed First Available Exam	Failed First Available	Rate
	Calellual Teal	Taking Exam	Available Exam	Exam	
2021	0	0	0	0	N/A
2022	0	0	0	0	N/A

Licensure examination passage data is not available from the state agency administering the examination. We are unable to collect data from # graduates.

Student's Initials:	Date:	
Initial only after y	ou have had sufficient	time to read and understand the information.


Salary and Wage Information (includes data for the two calendar years prior to reporting)

Annual salary and wages reported for graduates employed in the field.

	<u> </u>						
Calendar	Graduates	Graduates	\$20,001	\$35,001	\$40,001	\$45,001	No Salary
Year	Available for	Employed in	-	-	-	-	Information
	Employment	Field	\$25,000	\$40,000	\$45,000	\$50,000	Reported
2021	0	0	0	0	0	0	0
2022	0	0	0	0	0	0	0

A list of sources used to substantiate salary disclosures is available from the school by contacting your academic advisor or a campus staff member.

Student's Initials:Date: Initial only after you have had sufficient time to read and understand the information.
Cost of Educational Program
Total charges for the program for students completing on-time in 2021: \$63,951. Additional charges may be incurred if the program is not completed on-time.
Total charges for the program for students completing on-time in 2022: \$67,149. Additional charges may be incurred if the program is not completed on-time.
Student's Initials:Date: Initial only after you have had sufficient time to read and understand the information.



Federal Student Loan Debt

Calendar Year(s)	Most recent three year cohort default rate, as reported by the United State Department of Educatio n.1	The percentage of enrolled students receiving federal student loans to pay for this program.	The average amount of federal student loan debt of graduates who took out federal student loans at this institution.	The percentage of graduates who took out federal student loans to pay for this program.
2021	0.1%	43%	\$62,350	51%
2022	0%	41%	\$68,154	68%

t	he percentage o	f this school's students who	were more than 270 c	lays (9 months) behind	phort Default Rate (CDR). It shows on their federal student loans within he U.S. Department of Education.
	Student's Initia Initial only afte	nls:Date: r you have had sufficient	time to read and und	lerstand the information	on.
re	lating to comple		s, starting salaries, or	J	of any information you may have rates, this fact sheet contains the
be	directed to the B		ondary Education at 25	35 Capitol Oaks Drive,	ily answered by the institution may Suite 400, Sacramento, CA 95833
	Student Name - P	rint			
	Student Signature			Date	
	30				
	Jeff Dayton-Johns	on		11/19/2	2023
		School Off	ficial	Date	
					Dogo 6 of 0



Definitions

- "Number of Students Who Began the Program" means the number of students who began a program who were scheduled to complete the program within 100% of the published program length within the reporting calendar year and excludes all students who cancelled during the cancellation period.
- "Students Available for Graduation" is the number of students who began the program minus the number of students who have died, been incarcerated, or been called to active military duty.
- "Number of On-time Graduates" is the number of students who completed the program within 100% of the published program length within the reporting calendar year.
- "On-time Completion Rate" is the number of on-time graduates divided by the number of students available for graduation.
- "150% Graduates" is the number of students who completed the program within 150% of the program length (includes on-time graduates).
- "150% Completion Rate" is the number of students who completed the program in the reported calendar year within 150% of the published program length, including on-time graduates, divided by the number of students available for graduation.
- "Graduates Available for Employment" means the number of graduates minus the number of graduates unavailable for employment.
- "Graduates Unavailable for Employment" means the graduates who, after graduation, die, become incarcerated, are
 called to active military duty, are international students that leave the United States or do not have a visa allowing
 employment in the United States, or are continuing their education in an accredited or bureau-approved
 postsecondary institution.
- "Graduates Employed in the Field" means graduates who beginning within six months after a student completes the
 applicable educational program are gainfully employed, whose employment has been reported, and for whom the
 institution has documented verification of employment. For occupations for which the state requires passing an
 examination, the six months period begins after the announcement of the examination results for the first examination
 available after a student completes an applicable educational program.
- "Placement Rate Employed in the Field" is calculated by dividing the number of graduates gainfully employed in the field by the number of graduates available for employment.
- "Number of Graduates Taking Exam" is the number of graduates who took the first available exam in the reported calendar year.



- student completed a program.
- "Passage Rate" is calculated by dividing the number of graduates who passed the exam by the number of graduates who took the reported licensing exam.
- "Number Who Passed First Available Exam" is the number of graduates who took and passed the first available licensing exam after completing the program.
- "Salary" is as reported by graduate or graduate's employer.
- "No Salary Information Reported" is the number of graduates for whom, after making reasonable attempts, the school was not able to obtain salary information.

STUDENT'S RIGHT TO CANCEL

STUDENT'S RIGHT TO CANCEL

Students have the right to cancel their enrollment without any penalty or obligations and receive a full refund of charges paid through attendance at the first class session, or the seventh day after enrollment, whichever is later. After the end of the cancellation period, you also have the right to stop school at any time; and you have the right to receive a pro rata refund if you have completed 60 per cent or less of the scheduled days in the current payment period in your program through the last day of attendance.

A student who wishes to withdraw from the Middlebury Institute for academic or personal reasons may petition to do so at any time before the end of any semester. The petition may be obtained from the Records Office. Any refund of tuition will be based on the date of withdrawal. If you are using federal student financial aid funds to pay any portion of your tuition, you are only entitled to a refund of moneys not paid from federal student financial aid program funds. Cancellation shall occur when the student gives a dated, written notice of cancellation to MIIS. The written notice of cancellation, if sent by mail, is effective when deposited in the mail, properly addressed with postage prepaid, and does not require any particular form, so long as it is signed and dated. The student should keep proof of delivery from the post office until any tuition refund is received. If you are using federal student financial aid funds to pay any portion of your tuition, you are only entitled to a refund of moneys not paid from federal student financial aid program funds.

For the purpose of determining a refund under this section, a student shall be deemed to have withdrawn from a program of instruction when any of the following occurs:

- The student notifies the institution of the student's withdrawal or as of the date of the student's withdrawal, whichever is later.
- The institution terminates the student's enrollment for failure to maintain satisfactory progress; failure to abide by the rules and regulations of the institution; absences in excess of maximum set forth by the institution; and/or failure to meet financial obligations to the School.

NOTICE: YOU MAY ASSERT AGAINST THE HOLDER OF THE PROMISSORY NOTE YOU SIGNED IN ORDER TO FINANCE THE COST OF THE EDUCATIONAL PROGRAM ALL OF THE CLAIMS AND DEFENSES THAT YOU COULD ASSERT AGAINST THIS INSTITUTION, UP TO THE AMOUNT YOU HAVE ALREADY PAID UNDER THE PROMISSORY NOTE.

SCHOOL PERFORMANCE FACT SHEET CALENDAR YEARS 2021 & 2022

Master of Arts, International Environmental Policy 4 semesters

On-Time Completion Rates (Graduation Rates)

Includes data for the two calendar years prior to reporting.

Calendar Year	Number of Students Who Began the Program	Students Available for Graduation	Number of On- Time Graduates	On-Time Completion Rate
2021	24	24	20	80%
2022	44	44	40	91%

Student's Initials:	Date:	
Initial only after you	ı have had sufficient tir	ne to read and understand the information.

Job Placement Rates (includes data for the two calendar years prior to reporting)

Calendar Year	Number of Students Who Began Program	Number of Graduates	Graduates Available for Employment	Graduates Employed in the Field	Placement Rate % Employed in the Field
2021	24	24	24	0	0
2022	44	41	41	0	0

You may obtain from the institution a list of the employment positions determined to be in the field for which a student received education and training by contacting your academic advisor or a campus staff member.

Gainfully Employed Categories (includes data for the two calendar years prior to reporting)

Part-Time vs. Full-Time Employment

Calendar Year	Graduate Employed in the Field 20-29 Hours Per Week	Graduates Employed in the Field at Least 30 Hours Per Week	Total Graduates Employed in the Field
2021	0	0	0
2022	0	0	0

Single Position vs. Concurrent Aggregated Position

Calendar Year	Graduates Employed in the Field in a Single Position	Graduates Employed in the Field in Concurrent Aggregated Positions	Total Graduates Employed in the Field
2021	0	0	0
2022	0	0	0



Self-Employed / Freelance Position

Calendar Year	Graduates Employed who are Self-	Total Graduates		
	Employed or Working Freelance	Employed in the Field		
2021	0	0		
2022	0	0		

Institutional Employment

Calendar Year	Graduates Employed in the Field who are Employed by the Institution, an Employer Owned by the Institution, or an Employer who Shares Ownership with the Institution.	Total Graduates Employed in the Field
2021	0	0
2022	0	0

Student's Initials	:Date:	
Initial only after y	ou have had suff	ficient time to read and understand the information.

License Examination Passage Rates (includes data for the two calendar years prior to reporting)

Calendar Year	Number of Graduates in Calendar Year	Number of Graduates Taking Exam	Number Who Passed First Available Exam	Number Who Failed First Available Exam	Passage Rate
2021	0	0	0	0	N/A
2022	0	0	0	0	N/A

	Licensure examination passage data is	not available from t	the state agency ac	dministering the	examination. \	We are
ı	unable to collect data from # graduates	3.				

Student's Initials:	Date:	
Initial only after yo	ou have had sufficient time	to read and understand the information.

Salary and Wage Information (includes data for the two calendar years prior to reporting)

Annual salary and wages reported for graduates employed in the field.

Calendar Year	Graduates Available for Employment	Graduates Employed in Field	\$20,001 - \$25,000	•	•	. ,	No Salary Information Reported
2021	0	0	0	0	0	0	0
2022	0	0	0	0	0	0	0

A list of sources used to substantiate salary disclosures is available from the school by contacting your academic advisor or a campus staff member.

Student's Initials:Date: Initial only after you have had sufficient time to read and understand the information.
Cost of Educational Program
Total charges for the program for students completing on-time in 2021: \$85,268. Additional charges may be incurred if the program is not completed on-time.
Total charges for the program for students completing on-time in 2022: \$89,532. Additional charges may be incurred if the program is not completed on-time.
Student's Initials:Date: Initial only after you have had sufficient time to read and understand the information.



Federal Student Loan Debt

Calendar Year(s)	Most recent three year cohort default rate, as reported by the United State Department of Educatio n.1	The percentage of enrolled students receiving federal student loans to pay for this program.	The average amount of federal student loan debt of graduates who took out federal student loans at this institution.	The percentage of graduates who took out federal student loans to pay for this program.
2021	0.1%	43%	\$62,530	51%
2022	0%	41%	\$62,764	60%

	2022	070	1170	Ψ02,701	3070
i	the percentage of	f this school's students wh	o were more than 270 o	days (9 months) behind	phort Default Rate (CDR). It shows on their federal student loans within the U.S. Department of Education.
(is fact sheet is file	r you have had sufficien d with the Bureau for Priva placement rates, starting	ite Postsecondary Educ	cation. Regardless of any	on. y information you may have relating fact sheet contains the information
)(e directed to the E		condary Education at 25	535 Capitol Oaks Drive,	ily answered by the institution may Suite 400, Sacramento, CA 95833
	Student Name - Pr	rint			
	Student Signature			Date	
	20				
	Jeff Dayton-J	Johnson		11/19/2023	

School Official	Date	
		Page 7 of 9
		i aye i Ui 3



Definitions

- "Number of Students Who Began the Program" means the number of students who began a program who were scheduled to complete the program within 100% of the published program length within the reporting calendar year and excludes all students who cancelled during the cancellation period.
- "Students Available for Graduation" is the number of students who began the program minus the number of students who have died, been incarcerated, or been called to active military duty.
- "Number of On-time Graduates" is the number of students who completed the program within 100% of the published program length within the reporting calendar year.
- "On-time Completion Rate" is the number of on-time graduates divided by the number of students available for graduation.
- "150% Graduates" is the number of students who completed the program within 150% of the program length (includes on-time graduates).
- "150% Completion Rate" is the number of students who completed the program in the reported calendar year within 150% of the published program length, including on-time graduates, divided by the number of students available for graduation.
- "Graduates Available for Employment" means the number of graduates minus the number of graduates unavailable for employment.
- "Graduates Unavailable for Employment" means the graduates who, after graduation, die, become incarcerated, are
 called to active military duty, are international students that leave the United States or do not have a visa allowing
 employment in the United States, or are continuing their education in an accredited or bureau-approved
 postsecondary institution.
- "Graduates Employed in the Field" means graduates who beginning within six months after a student completes the
 applicable educational program are gainfully employed, whose employment has been reported, and for whom the
 institution has documented verification of employment. For occupations for which the state requires passing an
 examination, the six months period begins after the announcement of the examination results for the first examination
 available after a student completes an applicable educational program.
- "Placement Rate Employed in the Field" is calculated by dividing the number of graduates gainfully employed in the field by the number of graduates available for employment.
- "Number of Graduates Taking Exam" is the number of graduates who took the first available exam in the reported calendar year.



- student completed a program.
- "Passage Rate" is calculated by dividing the number of graduates who passed the exam by the number of graduates who took the reported licensing exam.
- "Number Who Passed First Available Exam" is the number of graduates who took and passed the first available licensing exam after completing the program.
- "Salary" is as reported by graduate or graduate's employer.
- "No Salary Information Reported" is the number of graduates for whom, after making reasonable attempts, the school was not able to obtain salary information.

STUDENT'S RIGHT TO CANCEL

STUDENT'S RIGHT TO CANCEL

Students have the right to cancel their enrollment without any penalty or obligations and receive a full refund of charges paid through attendance at the first class session, or the seventh day after enrollment, whichever is later. After the end of the cancellation period, you also have the right to stop school at any time; and you have the right to receive a pro rata refund if you have completed 60 per cent or less of the scheduled days in the current payment period in your program through the last day of attendance.

A student who wishes to withdraw from the Middlebury Institute for academic or personal reasons may petition to do so at any time before the end of any semester. The petition may be obtained from the Records Office. Any refund of tuition will be based on the date of withdrawal. If you are using federal student financial aid funds to pay any portion of your tuition, you are only entitled to a refund of moneys not paid from federal student financial aid program funds. Cancellation shall occur when the student gives a dated, written notice of cancellation to MIIS. The written notice of cancellation, if sent by mail, is effective when deposited in the mail, properly addressed with postage prepaid, and does not require any particular form, so long as it is signed and dated. The student should keep proof of delivery from the post office until any tuition refund is received. If you are using federal student financial aid funds to pay any portion of your tuition, you are only entitled to a refund of moneys not paid from federal student financial aid program funds.

For the purpose of determining a refund under this section, a student shall be deemed to have withdrawn from a program of instruction when any of the following occurs:

- The student notifies the institution of the student's withdrawal or as of the date of the student's withdrawal, whichever is later.
- The institution terminates the student's enrollment for failure to maintain satisfactory progress; failure to abide by the rules and regulations of the institution; absences in excess of maximum set forth by the institution; and/or failure to meet financial obligations to the School.

NOTICE: YOU MAY ASSERT AGAINST THE HOLDER OF THE PROMISSORY NOTE YOU SIGNED IN ORDER TO FINANCE THE COST OF THE EDUCATIONAL PROGRAM ALL OF THE CLAIMS AND DEFENSES THAT YOU COULD ASSERT AGAINST THIS INSTITUTION, UP TO THE AMOUNT YOU HAVE ALREADY PAID UNDER THE PROMISSORY NOTE.

SCHOOL PERFORMANCE FACT SHEET CALENDAR YEARS 2021 & 2022

Master of Arts, International Policy and Development 3 semesters

On-Time Completion Rates (Graduation Rates)

Includes data for the two calendar years prior to reporting.

Calendar Year	Number of Students Who Began the Program	Students Available for Graduation	Number of On- Time Graduates	On-Time Completion Rate
2021	28	28	20	71%
2022	32	32	2	6%

Student's Initials:	Date:	
Initial only after you have	had suff	icient time to read and understand the information.

Job Placement Rates (includes data for the two calendar years prior to reporting)

Calendar Year	Number of Students Who Began Program	Number of Graduates	Graduates Available for Employment	Graduates Employed in the Field	Placement Rate % Employed in the Field
2021	28	28	28	0	0
2022	32	30	30	0	0

You may obtain from the institution a list of the employment positions determined to be in the field for which a student received education and training by contacting your academic advisor or a campus staff member.

Gainfully Employed Categories (includes data for the two calendar years prior to reporting)

Part-Time vs. Full-Time Employment

Calendar Year	Graduate Employed in the Field 20-29 Hours Per Week	Graduates Employed in the Field at Least 30 Hours Per Week	Total Graduates Employed in the Field
2021	0	0	0
2022	0	0	0

Single Position vs. Concurrent Aggregated Position

Calendar Year	Graduates Employed in the Field in a Single Position	Graduates Employed in the Field in Concurrent Aggregated Positions	Total Graduates Employed in the Field
2021	0	0	0
2022	0	0	0



Self-Employed / Freelance Position

Calendar Year	Graduates Employed who are Self-	Total Graduates
	Employed or Working Freelance	Employed in the Field
2021	0	0
2022	0	0

Institutional Employment

(Calendar Year	Graduates Employed in the Field who are Employed by the Institution, an Employer Owned by the Institution, or an Employer who Shares Ownership with the Institution.	Total Graduates Employed in the Field
	2021	0	0
	2022	0	0

Student's Initials:	Date:		
Initial only after vol	u have had sufficient ti	ime to read and understand	the information.

License Examination Passage Rates (includes data for the two calendar years prior to reporting)

Calendar Year	Number of Graduates in Calendar Year	Number of Graduates Taking Exam	Number Who Passed First Available Exam	Number Who Failed First Available Exam	Passage Rate
2021	0	0	0	0	N/A
2022	0	0	0	0	N/A

Licensure examination passage data is not available from the state agency administering the examination.	We are
unable to collect data from # graduates.	

Student's Initials:	Date:	
Initial only after you	u have had sufficient time	to read and understand the information.


Salary and Wage Information (includes data for the two calendar years prior to reporting)

Annual salary and wages reported for graduates employed in the field.

	, ,		. ,				
Calendar	Graduates	Graduates	\$20,001	\$35,001	\$40,001	\$45,001	No Salary
Year	Available for	Employed in	-	-	-	-	Information
	Employment	Field	\$25,000	\$40,000	\$45,000	\$50,000	Reported
2021	0	0	0	0	0	0	0
2022	0	0	0	0	0	0	0

A list of sources used to substantiate salary disclosures is available from the school by contacting your academic advisor or a campus staff member.

Student's Initials:Date: Initial only after you have had sufficient time to read and understand the information.
Cost of Educational Program
Total charges for the program for students completing on-time in 2021: \$85,268. Additional charges may be incurred if the program is not completed on-time.
Total charges for the program for students completing on-time in 2022: \$60,766. Additional charges may be incurred if the program is not completed on-time.
Student's Initials:Date: Initial only after you have had sufficient time to read and understand the information.



Federal Student Loan Debt

Calendar Year(s)	Most recent three year cohort default rate, as reported by the United State Department of Educatio n.1	The percentage of enrolled students receiving federal student loans to pay for this program.	The average amount of federal student loan debt of graduates who took out federal student loans at this institution.	The percentage of graduates who took out federal student loans to pay for this program.
2020	0.1%	43%	\$62,530	51%
2021	0%	41%	\$70,386	64%

the percentage of this school's students who were more the	eral student loans is called the Cohort Default Rate (CDR). It shows than 270 days (9 months) behind on their federal student loans within e most recent CDR reported by the U.S. Department of Education.
Student's Initials:Date: Initial only after you have had sufficient time to read	and understand the information.
	econdary Education. Regardless of any information you may have aries, or license exam passage rates, this fact sheet contains the
	et that have not been satisfactorily answered by the institution may ation at 2535 Capitol Oaks Drive, Suite 400, Sacramento, CA 95833, 589 or by fax (916) 263-1897.
Student Name - Print	
Student Signature	Date
Jeff Dayton-Johnson	11/19/2023
School Official	Date



Definitions

- "Number of Students Who Began the Program" means the number of students who began a program who were scheduled to complete the program within 100% of the published program length within the reporting calendar year and excludes all students who cancelled during the cancellation period.
- "Students Available for Graduation" is the number of students who began the program minus the number of students who have died, been incarcerated, or been called to active military duty.
- "Number of On-time Graduates" is the number of students who completed the program within 100% of the published program length within the reporting calendar year.
- "On-time Completion Rate" is the number of on-time graduates divided by the number of students available for graduation.
- "150% Graduates" is the number of students who completed the program within 150% of the program length (includes on-time graduates).
- "150% Completion Rate" is the number of students who completed the program in the reported calendar year within 150% of the published program length, including on-time graduates, divided by the number of students available for graduation.
- "Graduates Available for Employment" means the number of graduates minus the number of graduates unavailable for employment.
- "Graduates Unavailable for Employment" means the graduates who, after graduation, die, become incarcerated, are
 called to active military duty, are international students that leave the United States or do not have a visa allowing
 employment in the United States, or are continuing their education in an accredited or bureau-approved
 postsecondary institution.
- "Graduates Employed in the Field" means graduates who beginning within six months after a student completes the
 applicable educational program are gainfully employed, whose employment has been reported, and for whom the
 institution has documented verification of employment. For occupations for which the state requires passing an
 examination, the six months period begins after the announcement of the examination results for the first examination
 available after a student completes an applicable educational program.
- "Placement Rate Employed in the Field" is calculated by dividing the number of graduates gainfully employed in the field by the number of graduates available for employment.
- "Number of Graduates Taking Exam" is the number of graduates who took the first available exam in the reported calendar year.



- student completed a program.
- "Passage Rate" is calculated by dividing the number of graduates who passed the exam by the number of graduates who took the reported licensing exam.
- "Number Who Passed First Available Exam" is the number of graduates who took and passed the first available licensing exam after completing the program.
- "Salary" is as reported by graduate or graduate's employer.
- "No Salary Information Reported" is the number of graduates for whom, after making reasonable attempts, the school was not able to obtain salary information.

STUDENT'S RIGHT TO CANCEL

STUDENT'S RIGHT TO CANCEL

Students have the right to cancel their enrollment without any penalty or obligations and receive a full refund of charges paid through attendance at the first class session, or the seventh day after enrollment, whichever is later. After the end of the cancellation period, you also have the right to stop school at any time; and you have the right to receive a pro rata refund if you have completed 60 per cent or less of the scheduled days in the current payment period in your program through the last day of attendance.

A student who wishes to withdraw from the Middlebury Institute for academic or personal reasons may petition to do so at any time before the end of any semester. The petition may be obtained from the Records Office. Any refund of tuition will be based on the date of withdrawal. If you are using federal student financial aid funds to pay any portion of your tuition, you are only entitled to a refund of moneys not paid from federal student financial aid program funds. Cancellation shall occur when the student gives a dated, written notice of cancellation to MIIS. The written notice of cancellation, if sent by mail, is effective when deposited in the mail, properly addressed with postage prepaid, and does not require any particular form, so long as it is signed and dated. The student should keep proof of delivery from the post office until any tuition refund is received. If you are using federal student financial aid funds to pay any portion of your tuition, you are only entitled to a refund of moneys not paid from federal student financial aid program funds.

For the purpose of determining a refund under this section, a student shall be deemed to have withdrawn from a program of instruction when any of the following occurs:

- The student notifies the institution of the student's withdrawal or as of the date of the student's withdrawal, whichever is later.
- The institution terminates the student's enrollment for failure to maintain satisfactory progress; failure to abide by the rules and regulations of the institution; absences in excess of maximum set forth by the institution; and/or failure to meet financial obligations to the School.

NOTICE: YOU MAY ASSERT AGAINST THE HOLDER OF THE PROMISSORY NOTE YOU SIGNED IN ORDER TO FINANCE THE COST OF THE EDUCATIONAL PROGRAM ALL OF THE CLAIMS AND DEFENSES THAT YOU COULD ASSERT AGAINST THIS INSTITUTION, UP TO THE AMOUNT YOU HAVE ALREADY PAID UNDER THE PROMISSORY NOTE.

SCHOOL PERFORMANCE FACT SHEET CALENDAR YEARS 2021 & 2022

Master of Arts, International Trade and Economic
Diplomacy
3 semesters

On-Time Completion Rates (Graduation Rates)

Includes data for the two calendar years prior to reporting.

Calendar Year	Number of Students Who Began the	Students Available for	Number of On- Time	On-Time Completion Rate
rcai	Program	Graduation	Graduates	Completion Rate
2021	13	13	11	85%
2022	5	5	5	100%

Student's Initials:	:Date: _	
Initial only after y	ou have had suffi	icient time to read and understand the information.

Job Placement Rates (includes data for the two calendar years prior to reporting)

Calendar Year	Number of Students Who Began	Number of Graduates	Graduates Available for Employment	Graduates Employed in the Field	Placement Rate % Employed in the Field
	Program				
2021	13	13	13	0	0
2022	5	5	5	0	0

You may obtain from the institution a list of the employment positions determined to be in the field for which a student received education and training by contacting your academic advisor or a campus staff member.

Gainfully Employed Categories (includes data for the two calendar years prior to reporting)

Part-Time vs. Full-Time Employment

Calendar Year	Graduate Employed in the Field 20-29 Hours Per Week	Graduates Employed in the Field at Least 30 Hours Per Week	Total Graduates Employed in the Field
2021	0	0	0
2022	0	0	0

Single Position vs. Concurrent Aggregated Position

Calendar Year	Graduates Employed in the Field in a Single Position	Graduates Employed in the Field in Concurrent Aggregated Positions	Total Graduates Employed in the Field
2021	0	0	0
2022	0	0	0



Self-Employed / Freelance Position

Calendar Year	Graduates Employed who are Self-	Total Graduates
	Employed or Working Freelance	Employed in the Field
2021	0	0
2022	0	0

Institutional Employment

Calendar Year	Graduates Employed in the Field who are Employed by the Institution, an Employer Owned by the Institution, or an Employer who Shares Ownership with the Institution.	Total Graduates Employed in the Field
2021	0	0
2022	0	0

Student's Initials:	Date: _	
Initial only after y	ou have had suffi	icient time to read and understand the information.

License Examination Passage Rates (includes data for the two calendar years prior to reporting)

Calendar	Number of	Number of	Number Who	Number Who	Passage
Year	Graduates in	Graduates Taking Even	Passed First	Failed First	Rate
	Calendar Year	Taking Exam	Available Exam	Available Exam	
2021	0	0	0	0	N/A
2022	0	0	0	0	N/A

Licensure examination passage data is not available from the state agency administering the examination. We are unable to collect data from # graduates.

Student's Initials:	Date:	
Initial only after you h	nave had sufficie	nt time to read and understand the information.

Salary and Wage Information (includes data for the two calendar years prior to reporting)

Annual salary and wages reported for graduates employed in the field.

	, ,		. ,				
Calendar	Graduates	Graduates	\$20,001	\$35,001	\$40,001	\$45,001	No Salary
Year	Available for	Employed in	-	-	-	-	Information
	Employment	Field	\$25,000	\$40,000	\$45,000	\$50,000	Reported
2021	0	0	0	0	0	0	0
2022	0	0	0	0	0	0	0

A list of sources used to substantiate salary disclosures is available from the school by contacting your academic advisor or a campus staff member.

Student's Initials:Date:
Initial only after you have had sufficient time to read and understand the information.
Cost of Educational Program
Total charges for the program for students completing on-time in 2021: \$63,951. Additional charges may be incurred if the program is not completed on-time.
Total charges for the program for students completing on-time in 2022: \$60,766. Additional charges may be incurred if the program is not completed on-time.
Student's Initials:Date: Initial only after you have had sufficient time to read and understand the information.



Federal Student Loan Debt

Calendar Year(s)	Most recent three year cohort default rate, as reported by the United State Department of Educatio n.1	The percentage of enrolled students in receiving federal student loans to pay for this program.	The average amount of federal student loan debt of graduates who took out federal student loans at this institution.	The percentage of graduates who took out federal student loans to pay for this program.
2021	0.1%	43%	\$62,350	51%
2022	0%	41%	\$64,740	46%

Student Signature Jeff Dayton-Johnson School Official	Date 11/19/2023
Student Signature	Date
Student Signature	Date
Student Name - Print	
	t that have not been satisfactorily answered by the institution may ion at 2535 Capitol Oaks Drive, Suite 400, Sacramento, CA 95833, 39 or by fax (916) 263-1897.
	condary Education. Regardless of any information you may have ries, or license exam passage rates, this fact sheet contains the
Student's Initials:Date: Initial only after you have had sufficient time to read a	and understand the information.



Definitions

- "Number of Students Who Began the Program" means the number of students who began a program who were scheduled to complete the program within 100% of the published program length within the reporting calendar year and excludes all students who cancelled during the cancellation period.
- "Students Available for Graduation" is the number of students who began the program minus the number of students who have died, been incarcerated, or been called to active military duty.
- "Number of On-time Graduates" is the number of students who completed the program within 100% of the published program length within the reporting calendar year.
- "On-time Completion Rate" is the number of on-time graduates divided by the number of students available for graduation.
- "150% Graduates" is the number of students who completed the program within 150% of the program length (includes on-time graduates).
- "150% Completion Rate" is the number of students who completed the program in the reported calendar year within 150% of the published program length, including on-time graduates, divided by the number of students available for graduation.
- "Graduates Available for Employment" means the number of graduates minus the number of graduates unavailable for employment.
- "Graduates Unavailable for Employment" means the graduates who, after graduation, die, become incarcerated, are
 called to active military duty, are international students that leave the United States or do not have a visa allowing
 employment in the United States, or are continuing their education in an accredited or bureau-approved
 postsecondary institution.
- "Graduates Employed in the Field" means graduates who beginning within six months after a student completes the
 applicable educational program are gainfully employed, whose employment has been reported, and for whom the
 institution has documented verification of employment. For occupations for which the state requires passing an
 examination, the six months period begins after the announcement of the examination results for the first examination
 available after a student completes an applicable educational program.
- "Placement Rate Employed in the Field" is calculated by dividing the number of graduates gainfully employed in the field by the number of graduates available for employment.
- "Number of Graduates Taking Exam" is the number of graduates who took the first available exam in the reported calendar year.



- student completed a program.
- "Passage Rate" is calculated by dividing the number of graduates who passed the exam by the number of graduates who took the reported licensing exam.
- "Number Who Passed First Available Exam" is the number of graduates who took and passed the first available licensing exam after completing the program.
- "Salary" is as reported by graduate or graduate's employer.
- "No Salary Information Reported" is the number of graduates for whom, after making reasonable attempts, the school was not able to obtain salary information.

STUDENT'S RIGHT TO CANCEL

STUDENT'S RIGHT TO CANCEL

Students have the right to cancel their enrollment without any penalty or obligations and receive a full refund of charges paid through attendance at the first class session, or the seventh day after enrollment, whichever is later. After the end of the cancellation period, you also have the right to stop school at any time; and you have the right to receive a pro rata refund if you have completed 60 per cent or less of the scheduled days in the current payment period in your program through the last day of attendance.

A student who wishes to withdraw from the Middlebury Institute for academic or personal reasons may petition to do so at any time before the end of any semester. The petition may be obtained from the Records Office. Any refund of tuition will be based on the date of withdrawal. If you are using federal student financial aid funds to pay any portion of your tuition, you are only entitled to a refund of moneys not paid from federal student financial aid program funds. Cancellation shall occur when the student gives a dated, written notice of cancellation to MIIS. The written notice of cancellation, if sent by mail, is effective when deposited in the mail, properly addressed with postage prepaid, and does not require any particular form, so long as it is signed and dated. The student should keep proof of delivery from the post office until any tuition refund is received. If you are using federal student financial aid funds to pay any portion of your tuition, you are only entitled to a refund of moneys not paid from federal student financial aid program funds.

For the purpose of determining a refund under this section, a student shall be deemed to have withdrawn from a program of instruction when any of the following occurs:

- The student notifies the institution of the student's withdrawal or as of the date of the student's withdrawal, whichever is later.
- The institution terminates the student's enrollment for failure to maintain satisfactory progress; failure to abide by the rules and regulations of the institution; absences in excess of maximum set forth by the institution; and/or failure to meet financial obligations to the School.

NOTICE: YOU MAY ASSERT AGAINST THE HOLDER OF THE PROMISSORY NOTE YOU SIGNED IN ORDER TO FINANCE THE COST OF THE EDUCATIONAL PROGRAM ALL OF THE CLAIMS AND DEFENSES THAT YOU COULD ASSERT AGAINST THIS INSTITUTION, UP TO THE AMOUNT YOU HAVE ALREADY PAID UNDER THE PROMISSORY NOTE.

SCHOOL PERFORMANCE FACT SHEET CALENDAR YEARS 2020 & 2021

Master of Public Administration- 3 semesters

On-Time Completion Rates (Graduation Rates)

Includes data for the two calendar years prior to reporting.


Calendar Year	Number of Students Who Began the Program	Students Available for Graduation	Number of On- Time Graduates	On-Time Completion Rate
2021	26	26	20	77%
2022	16	16	2	13%

Student's Initials	s:Date:			
Initial only after	you have had sufficie	nt time to read and	d understand	the information.

Job Placement Rates (includes data for the two calendar years prior to reporting)

Calendar Year	Number of Students Who Began Program	Number of Graduates	Graduates Available for Employment	Graduates Employed in the Field	Placement Rate % Employed in the Field	
2021	26	26	26	0	0]
2022	16	15	15	0	0	Ī

You may obtain from the institution a list of the employment positions determined to be in the field for which a student received education and training by contacting your academic advisor or a campus staff member.



Gainfully Employed Categories (includes data for the two calendar years prior to reporting)

Part-Time vs. Full-Time Employment

Calendar Year	Graduate Employed in the Field 20-29 Hours Per Week	Graduates Employed in the Field at Least 30 Hours Per Week	Total Graduates Employed in the Field
2021	0	0	0
2022	0	0	0

Single Position vs. Concurrent Aggregated Position

		•		
Calendar Year		Graduates	Graduates Employed in the	Total Graduates
		Employed in the	Field in Concurrent	Employed in the
		Field in a Single	Aggregated Positions	Field
		Position		
ĺ	2021	0	0	0
	2022	0	0	0



Self-Employed / Freelance Position

Calendar Year	Graduates Employed who are Self-	Total Graduates
	Employed or Working Freelance	Employed in the Field
2021	0	0
2022	0	0

Institutional Employment

Calendar Year	Graduates Employed in the Field who are Employed by the Institution, an Employer Owned by the Institution, or an Employer who Shares Ownership with the Institution.	Total Graduates Employed in the Field
2021	0	0
2022	0	0

Student's Initials:	:Date: _		_	
Initial only after v	ou have had suffi	cient time to read a	and understand	the information.

License Examination Passage Rates (includes data for the two calendar years prior to reporting)

Calendar Year	Number of Graduates in Calendar Year	Number of Graduates Taking Exam	Number Who Passed First Available Exam	Number Who Failed First Available Exam	Passage Rate
2021	0	0	0	0	N/A
2022	0	0	0	0	N/A

Licensure examination passage data is not available from the state agency administering the examination.	We are
unable to collect data from # graduates.	

Student's Initials:	Date:	
Initial only after yo	ou have had sufficient tim	e to read and understand the information.

Salary and Wage Information (includes data for the two calendar years prior to reporting)

Annual salary and wages reported for graduates employed in the field.

	, ,		. ,				
Calendar	Graduates	Graduates	\$20,001	\$35,001	\$40,001	\$45,001	No Salary
Year	Available for	Employed in	-	-	-	-	Information
	Employment	Field	\$25,000	\$40,000	\$45,000	\$50,000	Reported
2021	0	0	0	0	0	0	0
2022	0	0	0	0	0	0	0

A list of sources used to substantiate salary disclosures is available from the school by contacting your academic advisor or a campus staff member.


Student's Initials:Date:	
Initial only after you have had sufficient	nt time to read and understand the information.
	Cost of Educational Program
	COST OF Educational Flogram
Total charges for the program for studen program is not completed on-time.	ts completing on-time in 2021: \$85,268. Additional charges may be incurred if the
Total charges for the program for studen program is not completed on-time.	ts completing on-time in 2022: \$60,766. Additional charges may be incurred if the
Student's Initials:Date: Initial only after you have had sufficient	nt time to read and understand the information.



Federal Student Loan Debt

Calendar Year(s)	Most recent three year cohort default rate, as reported by the United State Department of Educatio n.1	The percentage of enrolled students receiving federal student loans to pay for this program.	The average amount of federal student loan debt of graduates who took out federal student loans at this institution.	The percentage of graduates who took out federal student loans to pay for this program.
2021	0.1%	43%	\$62,350	51%
2022	0%	41%	\$63,842	82%

the percentage of this school's students who were more than	l student loans is called the Cohort Default Rate (CDR). It shows n 270 days (9 months) behind on their federal student loans within most recent CDR reported by the U.S. Department of Education.
Student's Initials:Date: Initial only after you have had sufficient time to read a	nd understand the information.
	ondary Education. Regardless of any information you may have es, or license exam passage rates, this fact sheet contains the
	that have not been satisfactorily answered by the institution may on at 2535 Capitol Oaks Drive, Suite 400, Sacramento, CA 95833, 9 or by fax (916) 263-1897.
Student Name - Print	
Student Signature	Date
Jeff Dayton-Johnson	11/19/2023
School Official	Date



Definitions

- "Number of Students Who Began the Program" means the number of students who began a program who were scheduled to complete the program within 100% of the published program length within the reporting calendar year and excludes all students who cancelled during the cancellation period.
- "Students Available for Graduation" is the number of students who began the program minus the number of students who have died, been incarcerated, or been called to active military duty.
- "Number of On-time Graduates" is the number of students who completed the program within 100% of the published program length within the reporting calendar year.
- "On-time Completion Rate" is the number of on-time graduates divided by the number of students available for graduation.
- "150% Graduates" is the number of students who completed the program within 150% of the program length (includes on-time graduates).
- "150% Completion Rate" is the number of students who completed the program in the reported calendar year within 150% of the published program length, including on-time graduates, divided by the number of students available for graduation.
- "Graduates Available for Employment" means the number of graduates minus the number of graduates unavailable for employment.
- "Graduates Unavailable for Employment" means the graduates who, after graduation, die, become incarcerated, are
 called to active military duty, are international students that leave the United States or do not have a visa allowing
 employment in the United States, or are continuing their education in an accredited or bureau-approved
 postsecondary institution.
- "Graduates Employed in the Field" means graduates who beginning within six months after a student completes the
 applicable educational program are gainfully employed, whose employment has been reported, and for whom the
 institution has documented verification of employment. For occupations for which the state requires passing an
 examination, the six months period begins after the announcement of the examination results for the first examination
 available after a student completes an applicable educational program.
- "Placement Rate Employed in the Field" is calculated by dividing the number of graduates gainfully employed in the field by the number of graduates available for employment.
- "Number of Graduates Taking Exam" is the number of graduates who took the first available exam in the reported calendar year.



- student completed a program.
- "Passage Rate" is calculated by dividing the number of graduates who passed the exam by the number of graduates who took the reported licensing exam.
- "Number Who Passed First Available Exam" is the number of graduates who took and passed the first available licensing exam after completing the program.
- "Salary" is as reported by graduate or graduate's employer.
- "No Salary Information Reported" is the number of graduates for whom, after making reasonable attempts, the school was not able to obtain salary information.

STUDENT'S RIGHT TO CANCEL

STUDENT'S RIGHT TO CANCEL

Students have the right to cancel their enrollment without any penalty or obligations and receive a full refund of charges paid through attendance at the first class session, or the seventh day after enrollment, whichever is later. After the end of the cancellation period, you also have the right to stop school at any time; and you have the right to receive a pro rata refund if you have completed 60 per cent or less of the scheduled days in the current payment period in your program through the last day of attendance.

A student who wishes to withdraw from the Middlebury Institute for academic or personal reasons may petition to do so at any time before the end of any semester. The petition may be obtained from the Records Office. Any refund of tuition will be based on the date of withdrawal. If you are using federal student financial aid funds to pay any portion of your tuition, you are only entitled to a refund of moneys not paid from federal student financial aid program funds. Cancellation shall occur when the student gives a dated, written notice of cancellation to MIIS. The written notice of cancellation, if sent by mail, is effective when deposited in the mail, properly addressed with postage prepaid, and does not require any particular form, so long as it is signed and dated. The student should keep proof of delivery from the post office until any tuition refund is received. If you are using federal student financial aid funds to pay any portion of your tuition, you are only entitled to a refund of moneys not paid from federal student financial aid program funds.

For the purpose of determining a refund under this section, a student shall be deemed to have withdrawn from a program of instruction when any of the following occurs:

- The student notifies the institution of the student's withdrawal or as of the date of the student's withdrawal, whichever is later.
- The institution terminates the student's enrollment for failure to maintain satisfactory progress; failure to abide by the rules and regulations of the institution; absences in excess of maximum set forth by the institution; and/or failure to meet financial obligations to the School.

NOTICE: YOU MAY ASSERT AGAINST THE HOLDER OF THE PROMISSORY NOTE YOU SIGNED IN ORDER TO FINANCE THE COST OF THE EDUCATIONAL PROGRAM ALL OF THE CLAIMS AND DEFENSES THAT YOU COULD ASSERT AGAINST THIS INSTITUTION, UP TO THE AMOUNT YOU HAVE ALREADY PAID UNDER THE PROMISSORY NOTE.

SCHOOL PERFORMANCE FACT SHEET CALENDAR YEARS 2021 & 2022

Master of Arts, Nonproliferation and Terrorism Studies 4 semesters

On-Time Completion Rates (Graduation Rates)

Includes data for the two calendar years prior to reporting.

Calendar Year	Number of Students Who Began the Program	Students Available for Graduation	Number of On- Time Graduates	On-Time Completion Rate
2021	51	51	40	78%
2022	41	41	36	88%

Student's Initials	:Date: _	
Initial only after y	ou have had suffice	cient time to read and understand the information.

Job Placement Rates (includes data for the two calendar years prior to reporting)

Calendar Year	Number of Students Who Began Program	Number of Graduates	Graduates Available for Employment	Graduates Employed in the Field	Placement Rate % Employed in the Field
2021	51	51	51	0	0
2022	41	38	38	0	0

You may obtain from the institution a list of the employment positions determined to be in the field for which a student received education and training by contacting your academic advisor or a campus staff member.

Gainfully Employed Categories (includes data for the two calendar years prior to reporting)

Part-Time vs. Full-Time Employment

Calendar Year	Graduate Employed in the Field 20-29 Hours Per Week	Graduates Employed in the Field at Least 30 Hours Per Week	Total Graduates Employed in the Field
2021	0	0	0
2022	0	0	0

Single Position vs. Concurrent Aggregated Position

Calendar Year	Graduates Employed in the Field in a Single Position	Graduates Employed in the Field in Concurrent Aggregated Positions	Total Graduates Employed in the Field
2021	0	0	0
2022	0	0	0



Self-Employed / Freelance Position

Calendar Year	Graduates Employed who are Self-	Total Graduates
	Employed or Working Freelance	Employed in the Field
2021	0	0
2022	0	0

Institutional Employment

Calendar Year	Graduates Employed in the Field who are Employed by the Institution, an Employer Owned by the Institution, or an Employer who Shares Ownership with the Institution.	Total Graduates Employed in the Field
2021	0	0
2022	0	0

Student's Initials:	Date:		
Initial only after you l	nave had sufficient t	time to read and understand the information	n.

License Examination Passage Rates (includes data for the two calendar years prior to reporting)

Calendar Year	Number of Graduates in Calendar Year	Number of Graduates Taking Exam	Number Who Passed First Available Exam	Number Who Failed First Available Exam	Passage Rate
2021	0	0	0	0	N/A
2022	0	0	0	0	N/A

	Licensure examination passage data is	s not available from	the state agency a	administering the	examination. \	We are
ı	unable to collect data from # graduates	S .				

Student's Initials:	Date:	
Initial only after yo	ou have had sufficient time	to read and understand the information.

Salary and Wage Information (includes data for the two calendar years prior to reporting)

Annual salary and wages reported for graduates employed in the field.

	, ,		. ,				
Calendar	Graduates	Graduates	\$20,001	\$35,001	\$40,001	\$45,001	No Salary
Year	Available for	Employed in	-	-	-	-	Information
	Employment	Field	\$25,000	\$40,000	\$45,000	\$50,000	Reported
2021	0	0	0	0	0	0	0
2022	0	0	0	0	0	0	0

A list of sources used to substantiate salary disclosures is available from the school by contacting your academic advisor or a campus staff member.


Student's Initials:Date: Initial only after you have had sufficient time to read and understand the information.
Cost of Educational Program
Total charges for the program for students completing on-time in 2021: \$85,268. Additional charges may be incurred if the program is not completed on-time.
Total charges for the program for students completing on-time in 2022: \$89,532. Additional charges may be incurred if the program is not completed on-time.
Student's Initials:Date: Initial only after you have had sufficient time to read and understand the information.



Federal Student Loan Debt

Calendar Year(s)	Most recent three year cohort default rate, as reported by the United State Department of Educatio n.1	The percentage of enrolled students receiving federal student loans to pay for this program.	The average amount of federal student loan debt of graduates who took out federal student loans at this institution.	The percentage of graduates who took out federal student loans to pay for this program.	
2021	0.1%	43%	\$62,530	51%	
2022	0%	41%	\$64,452	66%	

¹ The percentage of students wh the percentage of this school's st				,	,
three years of when the first pay	ment was due. This is the	most recent CI	OR reported by t	he U.S. Department o	of Education.
Student's Initials:E Initial only after you have had	ate: I sufficient time to read	_ and understan	d the information	on.	
This fact sheet is filed with the Brelating to completion rates, placenformation as calculated pursuan	ement rates, starting sala		=		
Any questions a student may have directed to the Bureau for Privative	te Postsecondary Educat	ion at 2535 Cap	oitol Oaks Drive,	•	•
Student Name - Print					
Student Signature			Date		
20					
Jeff Dayton-Johnson			11/19/2	2023	
	School Official		Date		
					Page 6 of 9



Definitions

- "Number of Students Who Began the Program" means the number of students who began a program who were
 scheduled to complete the program within 100% of the published program length within the reporting calendar year
 and excludes all students who cancelled during the cancellation period.
- "Students Available for Graduation" is the number of students who began the program minus the number of students who have died, been incarcerated, or been called to active military duty.
- "Number of On-time Graduates" is the number of students who completed the program within 100% of the published program length within the reporting calendar year.
- "On-time Completion Rate" is the number of on-time graduates divided by the number of students available for graduation.
- "150% Graduates" is the number of students who completed the program within 150% of the program length (includes on-time graduates).
- "150% Completion Rate" is the number of students who completed the program in the reported calendar year within 150% of the published program length, including on-time graduates, divided by the number of students available for graduation.
- "Graduates Available for Employment" means the number of graduates minus the number of graduates unavailable for employment.
- "Graduates Unavailable for Employment" means the graduates who, after graduation, die, become incarcerated, are
 called to active military duty, are international students that leave the United States or do not have a visa allowing
 employment in the United States, or are continuing their education in an accredited or bureau-approved
 postsecondary institution.
- "Graduates Employed in the Field" means graduates who beginning within six months after a student completes the
 applicable educational program are gainfully employed, whose employment has been reported, and for whom the
 institution has documented verification of employment. For occupations for which the state requires passing an
 examination, the six months period begins after the announcement of the examination results for the first examination
 available after a student completes an applicable educational program.
- "Placement Rate Employed in the Field" is calculated by dividing the number of graduates gainfully employed in the field by the number of graduates available for employment.
- "Number of Graduates Taking Exam" is the number of graduates who took the first available exam in the reported calendar year.



- student completed a program.
- "Passage Rate" is calculated by dividing the number of graduates who passed the exam by the number of graduates who took the reported licensing exam.
- "Number Who Passed First Available Exam" is the number of graduates who took and passed the first available licensing exam after completing the program.
- "Salary" is as reported by graduate or graduate's employer.
- "No Salary Information Reported" is the number of graduates for whom, after making reasonable attempts, the school was not able to obtain salary information.

STUDENT'S RIGHT TO CANCEL

STUDENT'S RIGHT TO CANCEL

Students have the right to cancel their enrollment without any penalty or obligations and receive a full refund of charges paid through attendance at the first class session, or the seventh day after enrollment, whichever is later. After the end of the cancellation period, you also have the right to stop school at any time; and you have the right to receive a pro rata refund if you have completed 60 per cent or less of the scheduled days in the current payment period in your program through the last day of attendance.

A student who wishes to withdraw from the Middlebury Institute for academic or personal reasons may petition to do so at any time before the end of any semester. The petition may be obtained from the Records Office. Any refund of tuition will be based on the date of withdrawal. If you are using federal student financial aid funds to pay any portion of your tuition, you are only entitled to a refund of moneys not paid from federal student financial aid program funds. Cancellation shall occur when the student gives a dated, written notice of cancellation to MIIS. The written notice of cancellation, if sent by mail, is effective when deposited in the mail, properly addressed with postage prepaid, and does not require any particular form, so long as it is signed and dated. The student should keep proof of delivery from the post office until any tuition refund is received. If you are using federal student financial aid funds to pay any portion of your tuition, you are only entitled to a refund of moneys not paid from federal student financial aid program funds.

For the purpose of determining a refund under this section, a student shall be deemed to have withdrawn from a program of instruction when any of the following occurs:

- The student notifies the institution of the student's withdrawal or as of the date of the student's withdrawal, whichever is later.
- The institution terminates the student's enrollment for failure to maintain satisfactory progress; failure to abide by the rules and regulations of the institution; absences in excess of maximum set forth by the institution; and/or failure to meet financial obligations to the School.

NOTICE: YOU MAY ASSERT AGAINST THE HOLDER OF THE PROMISSORY NOTE YOU SIGNED IN ORDER TO FINANCE THE COST OF THE EDUCATIONAL PROGRAM ALL OF THE CLAIMS AND DEFENSES THAT YOU COULD ASSERT AGAINST THIS INSTITUTION, UP TO THE AMOUNT YOU HAVE ALREADY PAID UNDER THE PROMISSORY NOTE.

SCHOOL PERFORMANCE FACT SHEET CALENDAR YEARS 2021 & 2022

Master of Arts, Teaching English to Speakers of Other Languages
3 semesters

On-Time Completion Rates (Graduation Rates)

Includes data for the two calendar years prior to reporting.

Calendar Year	Number of Students Who Began the Program	Students Available for Graduation	Number of On- Time Graduates	On-Time Completion Rate
2021	18	18	8	44%
2022	16	16	6	38%

Student's Initials	s:Date:	
Initial only after	you have had sufficient tir	me to read and understand the information.

Job Placement Rates (includes data for the two calendar years prior to reporting)

Calendar	Number of	Number of	Graduates	Graduates	Placement Rate %
Year	Students Who	Graduates	Available for Employment	Employed in the Field	Employed in the Field
	Began		Limploymont	T TOTA	1 lold
	Program				
2021	18	18	18	0	0
2022	16	14	14	0	0

You may obtain from the institution a list of the employment positions determined to be in the field for which a student received education and training by contacting your academic advisor or a campus staff member.

Gainfully Employed Categories (includes data for the two calendar years prior to reporting)

Part-Time vs. Full-Time Employment

	Calendar Year	Graduate Employed in the Field 20-29 Hours Per Week	Graduates Employed in the Field at Least 30 Hours Per Week	Total Graduates Employed in the Field
Ī	2021	0	0	0
Ī	2022	0	0	0

Single Position vs. Concurrent Aggregated Position

	Calendar Year	Graduates Employed in the Field in a Single Position	Graduates Employed in the Field in Concurrent Aggregated Positions	Total Graduates Employed in the Field
Ī	2021	0	0	0
Ī	2022	0	0	0



Self-Employed / Freelance Position

Calendar Year	Graduates Employed who are Self-	Total Graduates
	Employed or Working Freelance	Employed in the Field
2021	0	0
2022	0	0

Institutional Employment

Calendar Year	Graduates Employed in the Field who are Employed by the Institution, an Employer Owned by the Institution, or an Employer who Shares Ownership with the Institution.	Total Graduates Employed in the Field
2021	0	0
2022	0	0

Student's Initials:	Date:	
Initial only after v	ou have had sufficie	ent time to read and understand the information.

License Examination Passage Rates (includes data for the two calendar years prior to reporting)

Calendar	Number of	Number of	Number Who	Number Who	Passage
Year	Graduates in Calendar Year	Graduates Taking Exam	Passed First Available Exam	Failed First Available	Rate
		_		Exam	
2021	0	0	0	0	N/A
2022	0	0	0	0	N/A

Licensure examination passage data is not available from the state agency administering the examination. We are unable to collect data from # graduates.

Student's Initials:	Date:	
Initial only after y	ou have had sufficient t	time to read and understand the information.

Salary and Wage Information (includes data for the two calendar years prior to reporting)

Annual salary and wages reported for graduates employed in the field.

	, ,		. ,				
Calendar	Graduates	Graduates	\$20,001	\$35,001	\$40,001	\$45,001	No Salary
Year	Available for	Employed in	-	-	-	-	Information
	Employment	Field	\$25,000	\$40,000	\$45,000	\$50,000	Reported
2021	0	0	0	0	0	0	0
2022	0	0	0	0	0	0	0

A list of sources used to substantiate salary disclosures is available from the school by contacting your academic advisor or a campus staff member.

Student's Initials: Date:
Initial only after you have had sufficient time to read and understand the information.
Cost of Educational Program
Total charges for the program for students completing on-time in 2021: \$56,850. Additional charges may be incurred if the program is not completed on-time.
Total charges for the program for students completing on-time in 2022: \$57,566. Additional charges may be incurred if the program is not completed on-time.
Student's Initials:Date: Initial only after you have had sufficient time to read and understand the information.



Federal Student Loan Debt

Calendar Year(s)	Most recent three year cohort default rate, as reported by the United State Department of Educatio n.1	The percentage of enrolled students receiving federal student loans to pay for this program.	The average amount of federal student loan debt of graduates who took out federal student loans at this institution.	The percentage of graduates who took out federal student loans to pay for this program.
2021	0.1%	43%	\$62,350	51%
2022	0%	41%	\$53,530	56%

the percentage of this school's students who were more than 2	tudent loans is called the Cohort Default Rate (CDR). It shows 270 days (9 months) behind on their federal student loans within st recent CDR reported by the U.S. Department of Education.
Student's Initials:Date: Initial only after you have had sufficient time to read and	understand the information.
	dary Education. Regardless of any information you may have s, or license exam passage rates, this fact sheet contains the
	at have not been satisfactorily answered by the institution may at 2535 Capitol Oaks Drive, Suite 400, Sacramento, CA 95833, or by fax (916) 263-1897.
Student Name - Print	
Student Signature	Date
20	
Jeff Dayton-Johnson	11/19/2023
School Official	Date



Definitions

- "Number of Students Who Began the Program" means the number of students who began a program who were scheduled to complete the program within 100% of the published program length within the reporting calendar year and excludes all students who cancelled during the cancellation period.
- "Students Available for Graduation" is the number of students who began the program minus the number of students who have died, been incarcerated, or been called to active military duty.
- "Number of On-time Graduates" is the number of students who completed the program within 100% of the published program length within the reporting calendar year.
- "On-time Completion Rate" is the number of on-time graduates divided by the number of students available for graduation.
- "150% Graduates" is the number of students who completed the program within 150% of the program length (includes on-time graduates).
- "150% Completion Rate" is the number of students who completed the program in the reported calendar year within 150% of the published program length, including on-time graduates, divided by the number of students available for graduation.
- "Graduates Available for Employment" means the number of graduates minus the number of graduates unavailable for employment.
- "Graduates Unavailable for Employment" means the graduates who, after graduation, die, become incarcerated, are
 called to active military duty, are international students that leave the United States or do not have a visa allowing
 employment in the United States, or are continuing their education in an accredited or bureau-approved
 postsecondary institution.
- "Graduates Employed in the Field" means graduates who beginning within six months after a student completes the
 applicable educational program are gainfully employed, whose employment has been reported, and for whom the
 institution has documented verification of employment. For occupations for which the state requires passing an
 examination, the six months period begins after the announcement of the examination results for the first examination
 available after a student completes an applicable educational program.
- "Placement Rate Employed in the Field" is calculated by dividing the number of graduates gainfully employed in the field by the number of graduates available for employment.
- "Number of Graduates Taking Exam" is the number of graduates who took the first available exam in the reported calendar year.



- student completed a program.
- "Passage Rate" is calculated by dividing the number of graduates who passed the exam by the number of graduates who took the reported licensing exam.
- "Number Who Passed First Available Exam" is the number of graduates who took and passed the first available licensing exam after completing the program.
- "Salary" is as reported by graduate or graduate's employer.
- "No Salary Information Reported" is the number of graduates for whom, after making reasonable attempts, the school was not able to obtain salary information.

STUDENT'S RIGHT TO CANCEL

STUDENT'S RIGHT TO CANCEL

Students have the right to cancel their enrollment without any penalty or obligations and receive a full refund of charges paid through attendance at the first class session, or the seventh day after enrollment, whichever is later. After the end of the cancellation period, you also have the right to stop school at any time; and you have the right to receive a pro rata refund if you have completed 60 per cent or less of the scheduled days in the current payment period in your program through the last day of attendance.

A student who wishes to withdraw from the Middlebury Institute for academic or personal reasons may petition to do so at any time before the end of any semester. The petition may be obtained from the Records Office. Any refund of tuition will be based on the date of withdrawal. If you are using federal student financial aid funds to pay any portion of your tuition, you are only entitled to a refund of moneys not paid from federal student financial aid program funds. Cancellation shall occur when the student gives a dated, written notice of cancellation to MIIS. The written notice of cancellation, if sent by mail, is effective when deposited in the mail, properly addressed with postage prepaid, and does not require any particular form, so long as it is signed and dated. The student should keep proof of delivery from the post office until any tuition refund is received. If you are using federal student financial aid funds to pay any portion of your tuition, you are only entitled to a refund of moneys not paid from federal student financial aid program funds.

For the purpose of determining a refund under this section, a student shall be deemed to have withdrawn from a program of instruction when any of the following occurs:

- The student notifies the institution of the student's withdrawal or as of the date of the student's withdrawal, whichever is later.
- The institution terminates the student's enrollment for failure to maintain satisfactory progress; failure to abide by the rules and regulations of the institution; absences in excess of maximum set forth by the institution; and/or failure to meet financial obligations to the School.

NOTICE: YOU MAY ASSERT AGAINST THE HOLDER OF THE PROMISSORY NOTE YOU SIGNED IN ORDER TO FINANCE THE COST OF THE EDUCATIONAL PROGRAM ALL OF THE CLAIMS AND DEFENSES THAT YOU COULD ASSERT AGAINST THIS INSTITUTION, UP TO THE AMOUNT YOU HAVE ALREADY PAID UNDER THE PROMISSORY NOTE.

SCHOOL PERFORMANCE FACT SHEET CALENDAR YEARS 2021 & 2022

Master of Arts, Teaching Foreign Language 3 semesters

On-Time Completion Rates (Graduation Rates)

Includes data for the two calendar years prior to reporting.

Calendar Year	Number of Students Who Began the Program	Students Available for Graduation	Number of On- Time Graduates	On-Time Completion Rate
2021	9	9	3	33%
2022	8	8	4	50%

Student's Initials	:Date:	
Initial only after y	ou have had sufficie	nt time to read and understand the information.

Job Placement Rates (includes data for the two calendar years prior to reporting)

Calendar	Number of	Number of	Graduates	Graduates	Placement Rate %
Year	Students	Graduates	Available for	Employed in the	Employed in the
	Who		Employment	Field	Field
	Began				
	Program				
2021	9	9	9	0	0
2022	8	8	8	0	0

You may obtain from the institution a list of the employment positions determined to be in the field for which a student received education and training by contacting your academic advisor or a campus staff member.

Gainfully Employed Categories (includes data for the two calendar years prior to reporting)

Part-Time vs. Full-Time Employment

Calendar Year	Graduate Employed in the Field 20-29 Hours Per Week	Graduates Employed in the Field at Least 30 Hours Per Week	Total Graduates Employed in the Field
2021	0	0	0
2022	0	0	0

Single Position vs. Concurrent Aggregated Position

Calendar Year	Graduates Employed in the Field in a Single Position	Graduates Employed in the Field in Concurrent Aggregated Positions	Total Graduates Employed in the Field
2021	0	0	0
2022	0	0	0

Self-Employed / Freelance Position

Calendar Year	Graduates Employed who are Self-	Total Graduates
	Employed or Working Freelance	Employed in the Field
2021	0	0
2022	0	0

Institutional Employment

Calendar Year	Graduates Employed in the Field who are Employed by the Institution, an Employer Owned by the Institution, or an Employer who Shares Ownership with the Institution.	Total Graduates Employed in the Field
2021	0	0
2022	0	0

Student's Initials:	_Date:
Initial only after you have ha	ad sufficient time to read and understand the information.

License Examination Passage Rates (includes data for the two calendar years prior to reporting)

Calendar Year	Number of Graduates in Calendar Year	Number of Graduates Taking Exam	Number Who Passed First Available Exam	Number Who Failed First Available Exam	Passage Rate
2021	0	0	0	0	N/A
2022	0	0	0	0	N/A

Licensure examination passage data is not available from the state agency administering the examination. We are unable to collect data from # graduates.

Student's Initials	:Date:	
Initial only after	you have had sufficient	time to read and understand the information.


Salary and Wage Information (includes data for the two calendar years prior to reporting)

Annual salary and wages reported for graduates employed in the field.

	, ,		. ,				
Calendar	Graduates	Graduates	\$20,001	\$35,001	\$40,001	\$45,001	No Salary
Year	Available for	Employed in	-	-	-	-	Information
	Employment	Field	\$25,000	\$40,000	\$45,000	\$50,000	Reported
2021	0	0	0	0	0	0	0
2022	0	0	0	0	0	0	0

A list of sources used to substantiate salary disclosures is available from the school by contacting your academic advisor or a campus staff member.

Student's Initials:Date:Date:
initial only after you have had sufficient time to read and understand the information.
Cost of Educational Program
Total charges for the program for students completing on-time in 2021: \$63,951. Additional charges may be incurred if the program is not completed on-time.
Total charges for the program for students completing on-time in 2022: \$60,766. Additional charges may be incurred if the program is not completed on-time.
Student's Initials:Date: Initial only after you have had sufficient time to read and understand the information.



Federal Student Loan Debt

Calendar Year(s)	Most recent three year cohort default rate, as reported by the United State Department of Educatio n.1	The percentage of enrolled students receiving federal student loans to pay for this program.	The average amount of federal student loan debt of graduates who took out federal student loans at this institution.	The percentage of graduates who took out federal student loans to pay for this program.
2021	0.1%	43%	\$62,530	51%
2022	0%	41%	\$65,413	33%

	2022			, , , ,	
	the percentage of	f this school's students wh	o were more than 270 o	days (9 months) behind	Dhort Default Rate (CDR). It shows on their federal student loans within the U.S. Department of Education.
	Student's Initia Initial only afte	lls:Date: r you have had sufficient	t time to read and und	derstand the information	on.
re	elating to complet		s, starting salaries, or	•	of any information you may have rates, this fact sheet contains the
b	e directed to the E	, ,	condary Education at 25	535 Capitol Oaks Drive,	ily answered by the institution may Suite 400, Sacramento, CA 95833,
	Student Name - P	rint			
	Student Signature			Date	
	20				
	Jeff Dayton-Johns	on		11/19/2	2023
		School O	fficial	Date	
					Page 6 of 9



Definitions

- "Number of Students Who Began the Program" means the number of students who began a program who were scheduled to complete the program within 100% of the published program length within the reporting calendar year and excludes all students who cancelled during the cancellation period.
- "Students Available for Graduation" is the number of students who began the program minus the number of students who have died, been incarcerated, or been called to active military duty.
- "Number of On-time Graduates" is the number of students who completed the program within 100% of the published program length within the reporting calendar year.
- "On-time Completion Rate" is the number of on-time graduates divided by the number of students available for graduation.
- "150% Graduates" is the number of students who completed the program within 150% of the program length (includes on-time graduates).
- "150% Completion Rate" is the number of students who completed the program in the reported calendar year within 150% of the published program length, including on-time graduates, divided by the number of students available for graduation.
- "Graduates Available for Employment" means the number of graduates minus the number of graduates unavailable for employment.
- "Graduates Unavailable for Employment" means the graduates who, after graduation, die, become incarcerated, are
 called to active military duty, are international students that leave the United States or do not have a visa allowing
 employment in the United States, or are continuing their education in an accredited or bureau-approved
 postsecondary institution.
- "Graduates Employed in the Field" means graduates who beginning within six months after a student completes the
 applicable educational program are gainfully employed, whose employment has been reported, and for whom the
 institution has documented verification of employment. For occupations for which the state requires passing an
 examination, the six months period begins after the announcement of the examination results for the first examination
 available after a student completes an applicable educational program.
- "Placement Rate Employed in the Field" is calculated by dividing the number of graduates gainfully employed in the field by the number of graduates available for employment.
- "Number of Graduates Taking Exam" is the number of graduates who took the first available exam in the reported calendar year.



- student completed a program.
- "Passage Rate" is calculated by dividing the number of graduates who passed the exam by the number of graduates who took the reported licensing exam.
- "Number Who Passed First Available Exam" is the number of graduates who took and passed the first available licensing exam after completing the program.
- "Salary" is as reported by graduate or graduate's employer.
- "No Salary Information Reported" is the number of graduates for whom, after making reasonable attempts, the school was not able to obtain salary information.

STUDENT'S RIGHT TO CANCEL

STUDENT'S RIGHT TO CANCEL

Students have the right to cancel their enrollment without any penalty or obligations and receive a full refund of charges paid through attendance at the first class session, or the seventh day after enrollment, whichever is later. After the end of the cancellation period, you also have the right to stop school at any time; and you have the right to receive a pro rata refund if you have completed 60 per cent or less of the scheduled days in the current payment period in your program through the last day of attendance.

A student who wishes to withdraw from the Middlebury Institute for academic or personal reasons may petition to do so at any time before the end of any semester. The petition may be obtained from the Records Office. Any refund of tuition will be based on the date of withdrawal. If you are using federal student financial aid funds to pay any portion of your tuition, you are only entitled to a refund of moneys not paid from federal student financial aid program funds. Cancellation shall occur when the student gives a dated, written notice of cancellation to MIIS. The written notice of cancellation, if sent by mail, is effective when deposited in the mail, properly addressed with postage prepaid, and does not require any particular form, so long as it is signed and dated. The student should keep proof of delivery from the post office until any tuition refund is received. If you are using federal student financial aid funds to pay any portion of your tuition, you are only entitled to a refund of moneys not paid from federal student financial aid program funds.

For the purpose of determining a refund under this section, a student shall be deemed to have withdrawn from a program of instruction when any of the following occurs:

- The student notifies the institution of the student's withdrawal or as of the date of the student's withdrawal, whichever is later.
- The institution terminates the student's enrollment for failure to maintain satisfactory progress; failure to abide by the rules and regulations of the institution; absences in excess of maximum set forth by the institution; and/or failure to meet financial obligations to the School.

NOTICE: YOU MAY ASSERT AGAINST THE HOLDER OF THE PROMISSORY NOTE YOU SIGNED IN ORDER TO FINANCE THE COST OF THE EDUCATIONAL PROGRAM ALL OF THE CLAIMS AND DEFENSES THAT YOU COULD ASSERT AGAINST THIS INSTITUTION, UP TO THE AMOUNT YOU HAVE ALREADY PAID UNDER THE PROMISSORY NOTE.

SCHOOL PERFORMANCE FACT SHEET CALENDAR YEARS 2021 & 2022

Master of Arts, Translation and Interpretation 4 semesters

On-Time Completion Rates (Graduation Rates)

Includes data for the two calendar years prior to reporting.

Calendar	Number of Students	Students	Number of On-	On-Time
Year	Who Began the	Available for	Time	Completion Rate
	Program	Graduation	Graduates	
2021	32	32	15	47%
2022	22	22	16	73%

Student's Initials	:Date:	
Initial only after y	ou have had sufficier	t time to read and understand the information.

Job Placement Rates (includes data for the two calendar years prior to reporting)

Calendar Year	Number of Students Who Began Program	Number of Graduates	Graduates Available for Employment	Graduates Employed in the Field	Placement Rate % Employed in the Field
2021	32	32	32	0	0
2022	22	21	21	0	0

You may obtain from the institution a list of the employment positions determined to be in the field for which a student received education and training by contacting your academic advisor or a campus staff member.

Gainfully Employed Categories (includes data for the two calendar years prior to reporting)

Part-Time vs. Full-Time Employment

Calendar Year	Graduate Employed	Graduates Employed in the	Total Graduates
	in the Field	Field at Least 30 Hours Per	Employed in the
	20-29 Hours Per	Week	Field
	Week		
2021	0	0	0
2022	0	0	0

Single Position vs. Concurrent Aggregated Position

Calendar Year	Graduates Employed in the Field in a Single Position	Graduates Employed in the Field in Concurrent Aggregated Positions	Total Graduates Employed in the Field
2021	0	0	0
2022	0	0	0

Self-Employed / Freelance Position

Calendar Year	Graduates Employed who are Self-	Total Graduates
	Employed or Working Freelance	Employed in the Field
2021	0	0
2022	0	0

Institutional Employment

Calendar Year	Graduates Employed in the Field who are Employed by the Institution, an Employer Owned by the Institution, or an Employer who Shares Ownership with the Institution.	Total Graduates Employed in the Field
2021	0	0
2022	0	0

Student's Initials	:Date:	
Initial only after y	ou have had suff	ficient time to read and understand the information.

License Examination Passage Rates (includes data for the two calendar years prior to reporting)

Calendar Year	Number of Graduates in Calendar Year	Number of Graduates Taking Exam	Number Who Passed First Available Exam	Number Who Failed First Available Exam	Passage Rate
2021	0	0	0	0	N/A
2022	0	0	0	0	N/A

Licensure examination passage data is not available from the state agency administering the examination.	We are
unable to collect data from # graduates.	

Student's Initials:	Date:	
Initial only after yo	u have had sufficient time to r	ead and understand the information.

Student's Initials:

Middlebury Institute of International Studies at Monterey 460 Pierce Street Monterey, CA 93940 831-647-4000 | www.middlebury.edu/institute

Salary and Wage Information (includes data for the two calendar years prior to reporting)

Annual salary and wages reported for graduates employed in the field.

Date:

Calendar Year	Graduates Available for Employment	Graduates Employed in Field	\$20,001 - \$25,000	•	•		No Salary Information Reported
2021	0	0	0	0	0	0	0
2022	0	0	0	0	0	0	0

A list of sources used to substantiate salary disclosures is available from the school by contacting your academic advisor or a campus staff member.

Initial only after you have had sufficient time to read and understand the information.				
Cost of Educational Program				
Total charges for the program for students completing on-time in 2021: \$85,268. Additional charges may be incurred if the program is not completed on-time.				
Total charges for the program for students completing on-time in 2022: \$89,532. Additional charges may be incurred if the program is not completed on-time.				
Student's Initials:Date: Initial only after you have had sufficient time to read and understand the information.				



Most recent three

year cohort default

Calendar

Year(s)

Jeff Dayton-Johnson

School Official

Middlebury Institute of International Studies at Monterey 460 Pierce Street Monterey, CA 93940 831-647-4000 | www.middlebury.edu/institute

The average amount

of federal student

Federal Student Loan Debt

The percentage of graduates

who took out federal student

		rate, as reported by the United State Department of Educatio n. ¹	students receiving federal student loans to pay for this program.	loan debt of graduates who took out federal student loans at this institution.	loans to pay for this program.		
ľ	2021	0.1%	43%	\$62,350	51%		
-	2022	0%	41%	\$67,706	19%		
The interpretation of the second seco	¹The percentage of students who defaulted on their federal student loans is called the Cohort Default Rate (CDR). It shows the percentage of this school's students who were more than 270 days (9 months) behind on their federal student loans within three years of when the first payment was due. This is the most recent CDR reported by the U.S. Department of Education. Student's Initials:						
	Student Name - P	rint					
	Student Signature			Date			
	20						

The percentage

of enrolled

11/19/2023

Date



Definitions

- "Number of Students Who Began the Program" means the number of students who began a program who were scheduled to complete the program within 100% of the published program length within the reporting calendar year and excludes all students who cancelled during the cancellation period.
- "Students Available for Graduation" is the number of students who began the program minus the number of students who have died, been incarcerated, or been called to active military duty.
- "Number of On-time Graduates" is the number of students who completed the program within 100% of the published program length within the reporting calendar year.
- "On-time Completion Rate" is the number of on-time graduates divided by the number of students available for graduation.
- "150% Graduates" is the number of students who completed the program within 150% of the program length (includes on-time graduates).
- "150% Completion Rate" is the number of students who completed the program in the reported calendar year within 150% of the published program length, including on-time graduates, divided by the number of students available for graduation.
- "Graduates Available for Employment" means the number of graduates minus the number of graduates unavailable for employment.
- "Graduates Unavailable for Employment" means the graduates who, after graduation, die, become incarcerated, are
 called to active military duty, are international students that leave the United States or do not have a visa allowing
 employment in the United States, or are continuing their education in an accredited or bureau-approved
 postsecondary institution.
- "Graduates Employed in the Field" means graduates who beginning within six months after a student completes the
 applicable educational program are gainfully employed, whose employment has been reported, and for whom the
 institution has documented verification of employment. For occupations for which the state requires passing an
 examination, the six months period begins after the announcement of the examination results for the first examination
 available after a student completes an applicable educational program.
- "Placement Rate Employed in the Field" is calculated by dividing the number of graduates gainfully employed in the field by the number of graduates available for employment.
- "Number of Graduates Taking Exam" is the number of graduates who took the first available exam in the reported calendar year.



- student completed a program.
- "Passage Rate" is calculated by dividing the number of graduates who passed the exam by the number of graduates who took the reported licensing exam.
- "Number Who Passed First Available Exam" is the number of graduates who took and passed the first available licensing exam after completing the program.
- "Salary" is as reported by graduate or graduate's employer.
- "No Salary Information Reported" is the number of graduates for whom, after making reasonable attempts, the school was not able to obtain salary information.

STUDENT'S RIGHT TO CANCEL

STUDENT'S RIGHT TO CANCEL

Students have the right to cancel their enrollment without any penalty or obligations and receive a full refund of charges paid through attendance at the first class session, or the seventh day after enrollment, whichever is later. After the end of the cancellation period, you also have the right to stop school at any time; and you have the right to receive a pro rata refund if you have completed 60 per cent or less of the scheduled days in the current payment period in your program through the last day of attendance.

A student who wishes to withdraw from the Middlebury Institute for academic or personal reasons may petition to do so at any time before the end of any semester. The petition may be obtained from the Records Office. Any refund of tuition will be based on the date of withdrawal. If you are using federal student financial aid funds to pay any portion of your tuition, you are only entitled to a refund of moneys not paid from federal student financial aid program funds. Cancellation shall occur when the student gives a dated, written notice of cancellation to MIIS. The written notice of cancellation, if sent by mail, is effective when deposited in the mail, properly addressed with postage prepaid, and does not require any particular form, so long as it is signed and dated. The student should keep proof of delivery from the post office until any tuition refund is received. If you are using federal student financial aid funds to pay any portion of your tuition, you are only entitled to a refund of moneys not paid from federal student financial aid program funds.

For the purpose of determining a refund under this section, a student shall be deemed to have withdrawn from a program of instruction when any of the following occurs:

- The student notifies the institution of the student's withdrawal or as of the date of the student's withdrawal, whichever is later.
- The institution terminates the student's enrollment for failure to maintain satisfactory progress; failure to abide by the rules and regulations of the institution; absences in excess of maximum set forth by the institution; and/or failure to meet financial obligations to the School.

NOTICE: YOU MAY ASSERT AGAINST THE HOLDER OF THE PROMISSORY NOTE YOU SIGNED IN ORDER TO FINANCE THE COST OF THE EDUCATIONAL PROGRAM ALL OF THE CLAIMS AND DEFENSES THAT YOU COULD ASSERT AGAINST THIS INSTITUTION, UP TO THE AMOUNT YOU HAVE ALREADY PAID UNDER THE PROMISSORY NOTE.

SCHOOL PERFORMANCE FACT SHEET CALENDAR YEARS 2021 & 2022

Master of Arts, Translation and Localization
Management
4 semesters

On-Time Completion Rates (Graduation Rates)

Includes data for the two calendar years prior to reporting.

Calendar Year	Number of Students Who Began the Program	Students Available for Graduation	Number of On- Time Graduates	On-Time Completion Rate
2021	74	74	55	74%
2022	68	68	63	93%

Student's Initials	:Date:			
Initial only after y	ou have had sufficient	time to read and	d understand	the information.

Job Placement Rates (includes data for the two calendar years prior to reporting)

Calendar	Number of	Number of	Graduates	Graduates	Placement Rate %
Year	Students	Graduates	Available for	Employed in the	Employed in the
	Who		Employment	Field	Field
	Began				
	Program				
2021	74	74	74	0	0
2022	68	65	65	0	0

You may obtain from the institution a list of the employment positions determined to be in the field for which a student received education and training by contacting your academic advisor or a campus staff member.

Gainfully Employed Categories (includes data for the two calendar years prior to reporting)

Part-Time vs. Full-Time Employment

	Calendar Year	Graduate Employed in the Field 20-29 Hours Per Week	Graduates Employed in the Field at Least 30 Hours Per Week	Total Graduates Employed in the Field
Ī	2021	0	0	0
Ī	2022	0	0	0

Single Position vs. Concurrent Aggregated Position

Calendar Yea	r Graduates Employed in the Field in a Single Position	Graduates Employed in the Field in Concurrent Aggregated Positions	Total Graduates Employed in the Field
2021	0	0	0
2022	0	0	0



Self-Employed / Freelance Position

Calendar Year	Graduates Employed who are Self-	Total Graduates
	Employed or Working Freelance	Employed in the Field
2021	0	0
2022	0	0

Institutional Employment

Calendar Year	Graduates Employed in the Field who are Employed by the Institution, an Employer Owned by the Institution, or an Employer who Shares Ownership with the Institution.	Total Graduates Employed in the Field
2021	0	0
2022	0	0

Student's Initials	:Date:	
Initial only after y	ou have had suff	ficient time to read and understand the information.

License Examination Passage Rates (includes data for the two calendar years prior to reporting)

Calendar Year	Number of Graduates in Calendar Year	Number of Graduates Taking Exam	Number Who Passed First Available Exam	Number Who Failed First Available Exam	Passage Rate
2021	0	0	0	0	N/A
2022	0	0	0	0	N/A

	Licensure examination passage data is	s not available from	the state agency a	administering the	examination. \	We are
ı	unable to collect data from # graduates	S .				

Student's Initials:	Date:	
Initial only after yo	ou have had sufficient time	to read and understand the information.

Salary and Wage Information (includes data for the two calendar years prior to reporting)

Annual salary and wages reported for graduates employed in the field.

	, ,		. ,				
Calendar	Graduates	Graduates	\$20,001	\$35,001	\$40,001	\$45,001	No Salary
Year	Available for	Employed in	-	-	-	-	Information
	Employment	Field	\$25,000	\$40,000	\$45,000	\$50,000	Reported
2021	0	0	0	0	0	0	0
2022	0	0	0	0	0	0	0

A list of sources used to substantiate salary disclosures is available from the school by contacting your academic advisor or a campus staff member.

Student's Initials:Date:
Initial only after you have had sufficient time to read and understand the information.
0 ((5) (1)
Cost of Educational Program
Total charges for the program for students completing on-time in 2021: \$85,268. Additional charges may be incurred if the program is not completed on-time.
Total charges for the program for students completing on-time in 2022: \$89,532. Additional charges may be incurred if the program is not completed on-time.
Student's Initials:Date: Initial only after you have had sufficient time to read and understand the information.



Federal Student Loan Debt

Calendar Year(s)	Most recent three year cohort default rate, as reported by the United State Department of Educatio n.1	The percentage of enrolled students receiving federal student loans to pay for this program.	The average amount of federal student loan debt of graduates who took out federal student loans at this institution.	The percentage of graduates who took out federal student loans to pay for this program.		
2021	0.1%	43%	\$62,530	51%		
2022	0%	45%	\$0	0%		
¹ The percentage of students who defaulted on their federal student loans is called the Cohort Default Rate (CDR). It shows the percentage of this school's students who were more than 270 days (9 months) behind on their federal student loans within three years of when the first payment was due. This is the most recent CDR reported by the U.S. Department of Education.						
Student's Initia	als:Date:					



Definitions

- "Number of Students Who Began the Program" means the number of students who began a program who were scheduled to complete the program within 100% of the published program length within the reporting calendar year and excludes all students who cancelled during the cancellation period.
- "Students Available for Graduation" is the number of students who began the program minus the number of students who have died, been incarcerated, or been called to active military duty.
- "Number of On-time Graduates" is the number of students who completed the program within 100% of the published program length within the reporting calendar year.
- "On-time Completion Rate" is the number of on-time graduates divided by the number of students available for graduation.
- "150% Graduates" is the number of students who completed the program within 150% of the program length (includes on-time graduates).
- "150% Completion Rate" is the number of students who completed the program in the reported calendar year within 150% of the published program length, including on-time graduates, divided by the number of students available for graduation.
- "Graduates Available for Employment" means the number of graduates minus the number of graduates unavailable for employment.
- "Graduates Unavailable for Employment" means the graduates who, after graduation, die, become incarcerated, are
 called to active military duty, are international students that leave the United States or do not have a visa allowing
 employment in the United States, or are continuing their education in an accredited or bureau-approved
 postsecondary institution.
- "Graduates Employed in the Field" means graduates who beginning within six months after a student completes the
 applicable educational program are gainfully employed, whose employment has been reported, and for whom the
 institution has documented verification of employment. For occupations for which the state requires passing an
 examination, the six months period begins after the announcement of the examination results for the first examination
 available after a student completes an applicable educational program.
- "Placement Rate Employed in the Field" is calculated by dividing the number of graduates gainfully employed in the field by the number of graduates available for employment.
- "Number of Graduates Taking Exam" is the number of graduates who took the first available exam in the reported calendar year.



- student completed a program.
- "Passage Rate" is calculated by dividing the number of graduates who passed the exam by the number of graduates who took the reported licensing exam.
- "Number Who Passed First Available Exam" is the number of graduates who took and passed the first available licensing exam after completing the program.
- "Salary" is as reported by graduate or graduate's employer.
- "No Salary Information Reported" is the number of graduates for whom, after making reasonable attempts, the school was not able to obtain salary information.

STUDENT'S RIGHT TO CANCEL

STUDENT'S RIGHT TO CANCEL

Students have the right to cancel their enrollment without any penalty or obligations and receive a full refund of charges paid through attendance at the first class session, or the seventh day after enrollment, whichever is later. After the end of the cancellation period, you also have the right to stop school at any time; and you have the right to receive a pro rata refund if you have completed 60 per cent or less of the scheduled days in the current payment period in your program through the last day of attendance.

A student who wishes to withdraw from the Middlebury Institute for academic or personal reasons may petition to do so at any time before the end of any semester. The petition may be obtained from the Records Office. Any refund of tuition will be based on the date of withdrawal. If you are using federal student financial aid funds to pay any portion of your tuition, you are only entitled to a refund of moneys not paid from federal student financial aid program funds. Cancellation shall occur when the student gives a dated, written notice of cancellation to MIIS. The written notice of cancellation, if sent by mail, is effective when deposited in the mail, properly addressed with postage prepaid, and does not require any particular form, so long as it is signed and dated. The student should keep proof of delivery from the post office until any tuition refund is received. If you are using federal student financial aid funds to pay any portion of your tuition, you are only entitled to a refund of moneys not paid from federal student financial aid program funds.

For the purpose of determining a refund under this section, a student shall be deemed to have withdrawn from a program of instruction when any of the following occurs:

- The student notifies the institution of the student's withdrawal or as of the date of the student's withdrawal, whichever is later.
- The institution terminates the student's enrollment for failure to maintain satisfactory progress; failure to abide by the rules and regulations of the institution; absences in excess of maximum set forth by the institution; and/or failure to meet financial obligations to the School.

NOTICE: YOU MAY ASSERT AGAINST THE HOLDER OF THE PROMISSORY NOTE YOU SIGNED IN ORDER TO FINANCE THE COST OF THE EDUCATIONAL PROGRAM ALL OF THE CLAIMS AND DEFENSES THAT YOU COULD ASSERT AGAINST THIS INSTITUTION, UP TO THE AMOUNT YOU HAVE ALREADY PAID UNDER THE PROMISSORY NOTE.

SCHOOL PERFORMANCE FACT SHEET CALENDAR YEARS 2021 & 2022

Master of Arts, Translation 4 semesters

On-Time Completion Rates (Graduation Rates)

Includes data for the two calendar years prior to reporting.

Calendar Year	Number of Students Who Began the Program	Students Available for Graduation	Number of On- Time Graduates	On-Time Completion Rate
2021	6	6	4	67%
2022	17	17	17	100%

Student's	Initials	:Date: _	
Initial only	after y	you have had suff	cient time to read and understand the information.

Job Placement Rates (includes data for the two calendar years prior to reporting)

Calendar	Number of	Number of	Graduates	Graduates	Placement Rate %
Year	Students Who Began Program	Graduates	Available for Employment	Employed in the Field	Employed in the Field
2021	6	6	6	0	0
2022	17	17	17	0	0

You may obtain from the institution a list of the employment positions determined to be in the field for which a student received education and training by contacting your academic advisor or a campus staff member.

Gainfully Employed Categories (includes data for the two calendar years prior to reporting)

Part-Time vs. Full-Time Employment

Calendar Year	Graduate Employed in the Field 20-29 Hours Per Week	Graduates Employed in the Field at Least 30 Hours Per Week	Total Graduates Employed in the Field
2021	0	0	0
2022	0	0	0

Single Position vs. Concurrent Aggregated Position

Calendar Year	Graduates Employed in the Field in a Single Position	Graduates Employed in the Field in Concurrent Aggregated Positions	Total Graduates Employed in the Field
2021	0	0	0
2022	0	0	0

Self-Employed / Freelance Position

Calendar Year	Graduates Employed who are Self-	Total Graduates	
	Employed or Working Freelance	Employed in the Field	
2021	0	0	
2022	0	0	

Institutional Employment

Calendar Year	Graduates Employed in the Field who are Employed by the Institution, an Employer Owned by the Institution, or an Employer who Shares Ownership with the Institution.	Total Graduates Employed in the Field
2021	0	0
2022	0	0

Student's Initials:	Date:	
Initial only after v	ou have had sufficie	ent time to read and understand the information.

License Examination Passage Rates (includes data for the two calendar years prior to reporting)

Calendar	Number of	Number of	Number Who	Number Who	Passage
Year	Graduates in	Graduates	Passed First	Failed First	Rate
	Calendar Year	Taking Exam	Available Exam	Available Exam	
2021	0	0	0	0	N/A
2022	0	0	0	0	N/A

Licensure examination passage data is not available from the state agency administering the examination. We are unable to collect data from # graduates.

Student's Initials:	Date:	
Initial only after yo	ou have had sufficient time	to read and understand the information.


Salary and Wage Information (includes data for the two calendar years prior to reporting)

Annual salary and wages reported for graduates employed in the field.

Calendar Year	Graduates Available for Employment	Graduates Employed in Field	\$20,001 - \$25,000	•	•		No Salary Information Reported
2021	0	0	0	0	0	0	0
2022	0	0	0	0	0	0	0

A list of sources used to substantiate salary disclosures is available from the school by contacting your academic advisor or a campus staff member.

Student's Initials:	Date: d sufficient time to read and	understand the information.	
	<u>(</u>	Sost of Educational Program	
Total charges for the program program is not completed on-	•	e in 2021: <mark>\$85,268</mark> . Additional charges ma	ау be incurred if the
Total charges for the program program is not completed on-	, ,	e in 2022: \$89,532. Additional charges ma	ау be incurred if the
Student's Initials: Initial only after you have ha	Date: Id sufficient time to read and	understand the information.	



Federal Student Loan Debt

Calendar Year(s)	Most recent three year cohort default rate, as reported by the United State Department of Educatio n.1	The percentage of enrolled students in 2021-22 receiving federal student loans to pay for this program.	The average amount of federal student loan debt of 2021 graduates who took out federal student loans at this institution.	The percentage of graduates in 2021 who took out federal student loans to pay for this program.
2021	0.1%	43%	\$62,530	51%
2022	0%	41%	\$56,562	25%

¹The percentage of students who defaulted on their federal student loans is called the Cohort Default Rate (CDR). It shows

Student's Initials:Date:	•		270 days (9 months) behind on their federal student loans with ost recent CDR reported by the U.S. Department of Education	
relating to completion rates, placement rates, starting salaries, or license exam passage rates, this fact sheet contains information as calculated pursuant to state law. Any questions a student may have regarding this fact sheet that have not been satisfactorily answered by the institution be directed to the Bureau for Private Postsecondary Education at 2535 Capitol Oaks Drive, Suite 400, Sacramento, CA 95 www.bppe.ca.gov, toll-free telephone number (888) 370-7589 or by fax (916) 263-1897. Student Name - Print Student Signature Date Date			d understand the information.	
be directed to the Bureau for Private Postsecondary Education at 2535 Capitol Oaks Drive, Suite 400, Sacramento, CA 95 www.bppe.ca.gov, toll-free telephone number (888) 370-7589 or by fax (916) 263-1897. Student Name - Print Student Signature Date Jeff Dayton-Johnson	relating to completion rates,	, placement rates, starting salarie		
Student Signature Date Jeff Dayton-Johnson 11/19/2023	be directed to the Bureau for	Private Postsecondary Education	n at 2535 Capitol Oaks Drive, Suite 400, Sacramento, CA 9583	•
Jeff Dayton-Johnson	Student Name - Print			
	Student Signature		Date	
	loff Dayton, Johnson			
		School Official	Date 11/19/2023	-



Definitions

- "Number of Students Who Began the Program" means the number of students who began a program who were scheduled to complete the program within 100% of the published program length within the reporting calendar year and excludes all students who cancelled during the cancellation period.
- "Students Available for Graduation" is the number of students who began the program minus the number of students who have died, been incarcerated, or been called to active military duty.
- "Number of On-time Graduates" is the number of students who completed the program within 100% of the published program length within the reporting calendar year.
- "On-time Completion Rate" is the number of on-time graduates divided by the number of students available for graduation.
- "150% Graduates" is the number of students who completed the program within 150% of the program length (includes on-time graduates).
- "150% Completion Rate" is the number of students who completed the program in the reported calendar year within 150% of the published program length, including on-time graduates, divided by the number of students available for graduation.
- "Graduates Available for Employment" means the number of graduates minus the number of graduates unavailable for employment.
- "Graduates Unavailable for Employment" means the graduates who, after graduation, die, become incarcerated, are
 called to active military duty, are international students that leave the United States or do not have a visa allowing
 employment in the United States, or are continuing their education in an accredited or bureau-approved
 postsecondary institution.
- "Graduates Employed in the Field" means graduates who beginning within six months after a student completes the
 applicable educational program are gainfully employed, whose employment has been reported, and for whom the
 institution has documented verification of employment. For occupations for which the state requires passing an
 examination, the six months period begins after the announcement of the examination results for the first examination
 available after a student completes an applicable educational program.
- "Placement Rate Employed in the Field" is calculated by dividing the number of graduates gainfully employed in the field by the number of graduates available for employment.
- "Number of Graduates Taking Exam" is the number of graduates who took the first available exam in the reported calendar year.



- student completed a program.
- "Passage Rate" is calculated by dividing the number of graduates who passed the exam by the number of graduates who took the reported licensing exam.
- "Number Who Passed First Available Exam" is the number of graduates who took and passed the first available licensing exam after completing the program.
- "Salary" is as reported by graduate or graduate's employer.
- "No Salary Information Reported" is the number of graduates for whom, after making reasonable attempts, the school was not able to obtain salary information.

STUDENT'S RIGHT TO CANCEL

STUDENT'S RIGHT TO CANCEL

Students have the right to cancel their enrollment without any penalty or obligations and receive a full refund of charges paid through attendance at the first class session, or the seventh day after enrollment, whichever is later. After the end of the cancellation period, you also have the right to stop school at any time; and you have the right to receive a pro rata refund if you have completed 60 per cent or less of the scheduled days in the current payment period in your program through the last day of attendance.

A student who wishes to withdraw from the Middlebury Institute for academic or personal reasons may petition to do so at any time before the end of any semester. The petition may be obtained from the Records Office. Any refund of tuition will be based on the date of withdrawal. If you are using federal student financial aid funds to pay any portion of your tuition, you are only entitled to a refund of moneys not paid from federal student financial aid program funds. Cancellation shall occur when the student gives a dated, written notice of cancellation to MIIS. The written notice of cancellation, if sent by mail, is effective when deposited in the mail, properly addressed with postage prepaid, and does not require any particular form, so long as it is signed and dated. The student should keep proof of delivery from the post office until any tuition refund is received. If you are using federal student financial aid funds to pay any portion of your tuition, you are only entitled to a refund of moneys not paid from federal student financial aid program funds.

For the purpose of determining a refund under this section, a student shall be deemed to have withdrawn from a program of instruction when any of the following occurs:

- The student notifies the institution of the student's withdrawal or as of the date of the student's withdrawal, whichever is later.
- The institution terminates the student's enrollment for failure to maintain satisfactory progress; failure to abide by the rules and regulations of the institution; absences in excess of maximum set forth by the institution; and/or failure to meet financial obligations to the School.

NOTICE: YOU MAY ASSERT AGAINST THE HOLDER OF THE PROMISSORY NOTE YOU SIGNED IN ORDER TO FINANCE THE COST OF THE EDUCATIONAL PROGRAM ALL OF THE CLAIMS AND DEFENSES THAT YOU COULD ASSERT AGAINST THIS INSTITUTION, UP TO THE AMOUNT YOU HAVE ALREADY PAID UNDER THE PROMISSORY NOTE.

SCHOOL PERFORMANCE FACT SHEET CALENDAR YEARS 2021 & 2022

Joint Master of Arts, International Education
Management and Master of Public Administration
4 semesters

On-Time Completion Rates (Graduation Rates)

Includes data for the two calendar years prior to reporting.

Calendar Year	Number of Students Who Began the Program	Students Available for Graduation	Number of On- Time Graduates	On-Time Completion Rate
2021	0	0	0	0%
2022	10	10	0	0%

Student's Initials:	_Date:
Initial only after you have ha	ad sufficient time to read and understand the information.

Job Placement Rates (includes data for the two calendar years prior to reporting)

Calendar	Number of	Number of	Graduates	Graduates	Placement Rate %
Year	Students	Graduates	Available for	Employed in the	Employed in the
	Who		Employment	Field	Field
	Began				
	Program				
2021	0	0	0	0	0
2022	10	10	10	0	0

You may obtain from the institution a list of the employment positions determined to be in the field for which a student received education and training by contacting your academic advisor or a campus staff member.

Gainfully Employed Categories (includes data for the two calendar years prior to reporting)

Part-Time vs. Full-Time Employment

		_	
Calendar Year	Graduate Employed	Graduates Employed in the	Total Graduates
	in the Field	Field at Least 30 Hours Per	Employed in the
	20-29 Hours Per	Week	Field
	Week		
2021	0	0	0
2022	0	0	0

Single Position vs. Concurrent Aggregated Position

Calendar Year	Graduates Employed in the Field in a Single Position	Graduates Employed in the Field in Concurrent Aggregated Positions	Total Graduates Employed in the Field
2021	0	0	0
2022	0	0	0



Self-Employed / Freelance Position

Calendar Year	Graduates Employed who are Self-	Total Graduates
	Employed or Working Freelance	Employed in the Field
2021	0	0
2022	0	0

Institutional Employment

Calendar Year	Graduates Employed in the Field who are Employed by the Institution, an Employer Owned by the Institution, or an Employer who Shares Ownership with the Institution.	Total Graduates Employed in the Field
2021	0	0
2022	0	0

Student's Initials	:Date:	
Initial only after y	ou have had suff	ficient time to read and understand the information.

License Examination Passage Rates (includes data for the two calendar years prior to reporting)

Calendar Year	Number of Graduates in Calendar Year	Number of Graduates Taking Exam	Number Who Passed First Available Exam	Number Who Failed First Available Exam	Passage Rate
2021	0	0	0	0	N/A
2022	0	0	0	0	N/A

	Licensure examination passage data is	s not available from	the state agency a	administering the	examination. \	We are
ı	unable to collect data from # graduates	S .				

Student's Initials:	Date:	
Initial only after yo	ou have had sufficient time	to read and understand the information.

Salary and Wage Information (includes data for the two calendar years prior to reporting)

Annual salary and wages reported for graduates employed in the field.

Calendar Year	Graduates Available for Employment	Graduates Employed in Field	\$20,001 - \$25,000	•	•		No Salary Information Reported
2021	0	0	0	0	0	0	0
2022	0	0	0	0	0	0	0

A list of sources used to substantiate salary disclosures is available from the school by contacting your academic advisor or a campus staff member.

Student's Initials:Date:Date:Initial only after you have had sufficient time to read and understand the information.
Cost of Educational Program
Total charges for the program for students completing on-time in 2021: \$85,268. Additional charges may be incurred if the program is not completed on-time.
Total charges for the program for students completing on-time in 2022: \$89,532. Additional charges may be incurred if the program is not completed on-time.
Student's Initials:Date: Initial only after you have had sufficient time to read and understand the information.



Federal Student Loan Debt

Calendar Year(s)	Most recent three year cohort default rate, as reported by the United State Department of Educatio n.1	The percentage of enrolled students receiving federal student loans to pay for this program.	The average amount of federal student loan debt of graduates who took out federal student loans at this institution.	The percentage of graduates who took out federal student loans to pay for this program.
2021	0.1%	43%	\$62,530	51%
2022	0%	41%	\$64,289	48%

the percentage o	f this school's students wh	o were more than 270 o	days (9 months) behind	ohort Default Rate (CDR). It shows on their federal student loans within he U.S. Department of Education.
nis fact sheet is file	r you have had sufficiented with the Bureau for Private placement rates, starting	ate Postsecondary Educ	cation. Regardless of any	on. y information you may have relating fact sheet contains the information
pe directed to the I	, ,	condary Education at 2	535 Capitol Oaks Drive,	ily answered by the institution may Suite 400, Sacramento, CA 95833
Student Name - P	rint			
Student Signature			Date	
20				
Jeff Dayton-	Johnson		1 <u>1/19/2023</u>	

School Official	Date	
		Page 7 of 9
		i aye i Ui 3



Definitions

- "Number of Students Who Began the Program" means the number of students who began a program who were scheduled to complete the program within 100% of the published program length within the reporting calendar year and excludes all students who cancelled during the cancellation period.
- "Students Available for Graduation" is the number of students who began the program minus the number of students who have died, been incarcerated, or been called to active military duty.
- "Number of On-time Graduates" is the number of students who completed the program within 100% of the published program length within the reporting calendar year.
- "On-time Completion Rate" is the number of on-time graduates divided by the number of students available for graduation.
- "150% Graduates" is the number of students who completed the program within 150% of the program length (includes on-time graduates).
- "150% Completion Rate" is the number of students who completed the program in the reported calendar year within 150% of the published program length, including on-time graduates, divided by the number of students available for graduation.
- "Graduates Available for Employment" means the number of graduates minus the number of graduates unavailable for employment.
- "Graduates Unavailable for Employment" means the graduates who, after graduation, die, become incarcerated, are
 called to active military duty, are international students that leave the United States or do not have a visa allowing
 employment in the United States, or are continuing their education in an accredited or bureau-approved
 postsecondary institution.
- "Graduates Employed in the Field" means graduates who beginning within six months after a student completes the
 applicable educational program are gainfully employed, whose employment has been reported, and for whom the
 institution has documented verification of employment. For occupations for which the state requires passing an
 examination, the six months period begins after the announcement of the examination results for the first examination
 available after a student completes an applicable educational program.
- "Placement Rate Employed in the Field" is calculated by dividing the number of graduates gainfully employed in the field by the number of graduates available for employment.
- "Number of Graduates Taking Exam" is the number of graduates who took the first available exam in the reported calendar year.



- student completed a program.
- "Passage Rate" is calculated by dividing the number of graduates who passed the exam by the number of graduates who took the reported licensing exam.
- "Number Who Passed First Available Exam" is the number of graduates who took and passed the first available licensing exam after completing the program.
- "Salary" is as reported by graduate or graduate's employer.
- "No Salary Information Reported" is the number of graduates for whom, after making reasonable attempts, the school was not able to obtain salary information.

STUDENT'S RIGHT TO CANCEL

STUDENT'S RIGHT TO CANCEL

Students have the right to cancel their enrollment without any penalty or obligations and receive a full refund of charges paid through attendance at the first class session, or the seventh day after enrollment, whichever is later. After the end of the cancellation period, you also have the right to stop school at any time; and you have the right to receive a pro rata refund if you have completed 60 per cent or less of the scheduled days in the current payment period in your program through the last day of attendance.

A student who wishes to withdraw from the Middlebury Institute for academic or personal reasons may petition to do so at any time before the end of any semester. The petition may be obtained from the Records Office. Any refund of tuition will be based on the date of withdrawal. If you are using federal student financial aid funds to pay any portion of your tuition, you are only entitled to a refund of moneys not paid from federal student financial aid program funds. Cancellation shall occur when the student gives a dated, written notice of cancellation to MIIS. The written notice of cancellation, if sent by mail, is effective when deposited in the mail, properly addressed with postage prepaid, and does not require any particular form, so long as it is signed and dated. The student should keep proof of delivery from the post office until any tuition refund is received. If you are using federal student financial aid funds to pay any portion of your tuition, you are only entitled to a refund of moneys not paid from federal student financial aid program funds.

For the purpose of determining a refund under this section, a student shall be deemed to have withdrawn from a program of instruction when any of the following occurs:

- The student notifies the institution of the student's withdrawal or as of the date of the student's withdrawal, whichever is later.
- The institution terminates the student's enrollment for failure to maintain satisfactory progress; failure to abide by the rules and regulations of the institution; absences in excess of maximum set forth by the institution; and/or failure to meet financial obligations to the School.

NOTICE: YOU MAY ASSERT AGAINST THE HOLDER OF THE PROMISSORY NOTE YOU SIGNED IN ORDER TO FINANCE THE COST OF THE EDUCATIONAL PROGRAM ALL OF THE CLAIMS AND DEFENSES THAT YOU COULD ASSERT AGAINST THIS INSTITUTION, UP TO THE AMOUNT YOU HAVE ALREADY PAID UNDER THE PROMISSORY NOTE.

SCHOOL PERFORMANCE FACT SHEET CALENDAR YEARS 2021 & 2022

Joint Master of Arts, International Policy & Development and International Trade and Economic Diplomacy 4 semesters

On-Time Completion Rates (Graduation Rates)

Includes data for the two calendar years prior to reporting.

Calendar Year	Number of Students Who Began the Program	Students Available for Graduation	Number of On- Time Graduates	On-Time Completion Rate
2021	0	0	0	0%
2022	5	5	2	40%

Student's Initials:	_Date:
Initial only after you have ha	ad sufficient time to read and understand the information.

Job Placement Rates (includes data for the two calendar years prior to reporting)

Calendar Year	Number of Students Who Began Program	Number of Graduates	Graduates Available for Employment	Graduates Employed in the Field	Placement Rate % Employed in the Field
2021	0	0	0	0	0
2022	5	4	4	0	0

You may obtain from the institution a list of the employment positions determined to be in the field for which a student received education and training by contacting your academic advisor or a campus staff member.

Gainfully Employed Categories (includes data for the two calendar years prior to reporting)

Part-Time vs. Full-Time Employment

Calendar Year	Graduate Employed in the Field 20-29 Hours Per Week	Graduates Employed in the Field at Least 30 Hours Per Week	Total Graduates Employed in the Field
2021	0	0	0
2022	0	0	0

Single Position vs. Concurrent Aggregated Position

Calendar Year	Graduates Employed in the Field in a Single Position	Graduates Employed in the Field in Concurrent Aggregated Positions	Total Graduates Employed in the Field
2021	0	0	0
2022	0	0	0



Self-Employed / Freelance Position

Calendar Year	Graduates Employed who are Self-	Total Graduates	
	Employed or Working Freelance	Employed in the Field	
2021	0	0	
2022	0	0	

Institutional Employment

Calendar Year	Graduates Employed in the Field who are Employed by the Institution, an Employer Owned by the Institution, or an Employer who Shares Ownership with the Institution.	Total Graduates Employed in the Field
2021	0	0
2022	0	0

Student's Initials	:Date:	
Initial only after y	ou have had suff	ficient time to read and understand the information.

License Examination Passage Rates (includes data for the two calendar years prior to reporting)

Calendar Year	Number of Graduates in Calendar Year	Number of Graduates Taking Exam	Number Who Passed First Available Exam	Number Who Failed First Available Exam	Passage Rate
2021	0	0	0	0	N/A
2022	0	0	0	0	N/A

	Licensure examination passage data is	s not available from	the state agency a	administering the	examination. \	We are
ı	unable to collect data from # graduates	S .				

Student's Initials:	Date:	
Initial only after yo	ou have had sufficient time	to read and understand the information.

Salary and Wage Information (includes data for the two calendar years prior to reporting)

Annual salary and wages reported for graduates employed in the field.

Calendar Year	Graduates Available for Employment	Graduates Employed in Field	\$20,001 - \$25,000	•	•		No Salary Information Reported
2021	0	0	0	0	0	0	0
2022	0	0	0	0	0	0	0

A list of sources used to substantiate salary disclosures is available from the school by contacting your academic advisor or a campus staff member.

Student's Initials:Date: Initial only after you have had sufficient time to read and understand the information.
Cost of Educational Program
Total charges for the program for students completing on-time in 2021: \$85,268. Additional charges may be incurred if the program is not completed on-time.
Total charges for the program for students completing on-time in 2022: \$89,532. Additional charges may be incurred if the program is not completed on-time.
Student's Initials:Date: Initial only after you have had sufficient time to read and understand the information.



Federal Student Loan Debt

Calendar Year(s)	Most recent three year cohort default rate, as reported by the United State Department of Educatio n.1	The percentage of enrolled students receiving federal student loans to pay for this program.	The average amount of federal student loan debt of graduates who took out federal student loans at this institution.	The percentage of graduates who took out federal student loans to pay for this program.
2021	0.1%	43%	\$62,530	51%
2022	0%	41%	\$64,289	48%

	2022			, , , , ,	
	the percentage of	f this school's students wh	o were more than 270 o	days (9 months) behind	phort Default Rate (CDR). It shows on their federal student loans within he U.S. Department of Education.
1	is fact sheet is file	r you have had sufficien d with the Bureau for Priva placement rates, starting	ate Postsecondary Educ	cation. Regardless of any	on. y information you may have relating fact sheet contains the information
)(e directed to the E	•	condary Education at 2	535 Capitol Oaks Drive,	ily answered by the institution may Suite 400, Sacramento, CA 95833
	Student Name - Pr	rint			
	Student Signature			Date	
	20				
	Jeff Dayton-J	lohnson		1 <u>1/19/2023</u>	

School Official	Date	
		Page 7 of 9
		i aye i Ui 3



Definitions

- "Number of Students Who Began the Program" means the number of students who began a program who were scheduled to complete the program within 100% of the published program length within the reporting calendar year and excludes all students who cancelled during the cancellation period.
- "Students Available for Graduation" is the number of students who began the program minus the number of students who have died, been incarcerated, or been called to active military duty.
- "Number of On-time Graduates" is the number of students who completed the program within 100% of the published program length within the reporting calendar year.
- "On-time Completion Rate" is the number of on-time graduates divided by the number of students available for graduation.
- "150% Graduates" is the number of students who completed the program within 150% of the program length (includes on-time graduates).
- "150% Completion Rate" is the number of students who completed the program in the reported calendar year within 150% of the published program length, including on-time graduates, divided by the number of students available for graduation.
- "Graduates Available for Employment" means the number of graduates minus the number of graduates unavailable for employment.
- "Graduates Unavailable for Employment" means the graduates who, after graduation, die, become incarcerated, are
 called to active military duty, are international students that leave the United States or do not have a visa allowing
 employment in the United States, or are continuing their education in an accredited or bureau-approved
 postsecondary institution.
- "Graduates Employed in the Field" means graduates who beginning within six months after a student completes the
 applicable educational program are gainfully employed, whose employment has been reported, and for whom the
 institution has documented verification of employment. For occupations for which the state requires passing an
 examination, the six months period begins after the announcement of the examination results for the first examination
 available after a student completes an applicable educational program.
- "Placement Rate Employed in the Field" is calculated by dividing the number of graduates gainfully employed in the field by the number of graduates available for employment.
- "Number of Graduates Taking Exam" is the number of graduates who took the first available exam in the reported calendar year.



- student completed a program.
- "Passage Rate" is calculated by dividing the number of graduates who passed the exam by the number of graduates who took the reported licensing exam.
- "Number Who Passed First Available Exam" is the number of graduates who took and passed the first available licensing exam after completing the program.
- "Salary" is as reported by graduate or graduate's employer.
- "No Salary Information Reported" is the number of graduates for whom, after making reasonable attempts, the school was not able to obtain salary information.

STUDENT'S RIGHT TO CANCEL

STUDENT'S RIGHT TO CANCEL

Students have the right to cancel their enrollment without any penalty or obligations and receive a full refund of charges paid through attendance at the first class session, or the seventh day after enrollment, whichever is later. After the end of the cancellation period, you also have the right to stop school at any time; and you have the right to receive a pro rata refund if you have completed 60 per cent or less of the scheduled days in the current payment period in your program through the last day of attendance.

A student who wishes to withdraw from the Middlebury Institute for academic or personal reasons may petition to do so at any time before the end of any semester. The petition may be obtained from the Records Office. Any refund of tuition will be based on the date of withdrawal. If you are using federal student financial aid funds to pay any portion of your tuition, you are only entitled to a refund of moneys not paid from federal student financial aid program funds. Cancellation shall occur when the student gives a dated, written notice of cancellation to MIIS. The written notice of cancellation, if sent by mail, is effective when deposited in the mail, properly addressed with postage prepaid, and does not require any particular form, so long as it is signed and dated. The student should keep proof of delivery from the post office until any tuition refund is received. If you are using federal student financial aid funds to pay any portion of your tuition, you are only entitled to a refund of moneys not paid from federal student financial aid program funds.

For the purpose of determining a refund under this section, a student shall be deemed to have withdrawn from a program of instruction when any of the following occurs:

- The student notifies the institution of the student's withdrawal or as of the date of the student's withdrawal, whichever is later.
- The institution terminates the student's enrollment for failure to maintain satisfactory progress; failure to abide by the rules and regulations of the institution; absences in excess of maximum set forth by the institution; and/or failure to meet financial obligations to the School.

NOTICE: YOU MAY ASSERT AGAINST THE HOLDER OF THE PROMISSORY NOTE YOU SIGNED IN ORDER TO FINANCE THE COST OF THE EDUCATIONAL PROGRAM ALL OF THE CLAIMS AND DEFENSES THAT YOU COULD ASSERT AGAINST THIS INSTITUTION, UP TO THE AMOUNT YOU HAVE ALREADY PAID UNDER THE PROMISSORY NOTE.

SCHOOL PERFORMANCE FACT SHEET CALENDAR YEARS 2021 & 2022

Joint Master of Arts, International Trade & Economic Diplomacy and Master of Public Administration 4 semesters

On-Time Completion Rates (Graduation Rates)

Includes data for the two calendar years prior to reporting.

Calendar Year	Number of Students Who Began the Program	o Began the Available for		On-Time Completion Rate	
2021	0	0	0	0%	
2022	3	3	0	0%	

Student's Initials:	Date:		
Initial only after yo	ou have had sufficie	nt time to read and understand the informa	tion.

Job Placement Rates (includes data for the two calendar years prior to reporting)

Calendar	Number of	Number of	Graduates	Graduates	Placement Rate %
Year	Students Who	Graduates	Available for Employment	Employed in the Field	Employed in the Field
	Began Program				
2021	0	0	0	0	0
2022	3	3	3 0		0

You may obtain from the institution a list of the employment positions determined to be in the field for which a student received education and training by contacting your academic advisor or a campus staff member.

Gainfully Employed Categories (includes data for the two calendar years prior to reporting)

Part-Time vs. Full-Time Employment

Calendar Year	Graduate Employed in the Field 20-29 Hours Per Week	Graduates Employed in the Field at Least 30 Hours Per Week	Total Graduates Employed in the Field
2021	0	0	0
2022	0	0	0

Single Position vs. Concurrent Aggregated Position

Calendar Year	Graduates Employed in the Field in a Single Position	Graduates Employed in the Field in Concurrent Aggregated Positions	Total Graduates Employed in the Field
2021	0	0	0
2022	0	0	0



Self-Employed / Freelance Position

Calendar Year	Graduates Employed who are Self-	Total Graduates
	Employed or Working Freelance	Employed in the Field
2021	0	0
2022	0	0

Institutional Employment

Calendar Year	Graduates Employed in the Field who are Employed by the Institution, an Employer Owned by the Institution, or an Employer who Shares Ownership with the Institution.	Total Graduates Employed in the Field
2021	0	0
2022	0	0

Student's Initials	:Date:	
Initial only after y	ou have had suff	ficient time to read and understand the information.

License Examination Passage Rates (includes data for the two calendar years prior to reporting)

Calendar Year	Number of Graduates in Calendar Year	Number of Graduates Taking Exam	Number Who Passed First Available Exam	Number Who Failed First Available Exam	Passage Rate
2021	0	0	0	0	N/A
2022	0	0	0	0	N/A

	Licensure examination passage data is	s not available from	the state agency a	administering the	examination. \	We are
ı	unable to collect data from # graduates	S .				

Student's Initials:	Date:	
Initial only after yo	ou have had sufficient time	to read and understand the information.

Salary and Wage Information (includes data for the two calendar years prior to reporting)

Annual salary and wages reported for graduates employed in the field.

Calendar Year	Graduates Available for Employment	Graduates Employed in Field	\$20,001 - \$25,000	•	•		No Salary Information Reported
2021	0	0	0	0	0	0	0
2022	0	0	0	0	0	0	0

A list of sources used to substantiate salary disclosures is available from the school by contacting your academic advisor or a campus staff member.

Student's Initials:Date: Initial only after you have had sufficient time to read and understand the information.
Cost of Educational Program
Total charges for the program for students completing on-time in 2021: \$85,268. Additional charges may be incurred if the program is not completed on-time.
Total charges for the program for students completing on-time in 2022: \$89,532. Additional charges may be incurred if the program is not completed on-time.
Student's Initials:Date: Initial only after you have had sufficient time to read and understand the information.



Federal Student Loan Debt

Calendar Year(s)	Most recent three year cohort default rate, as reported by the United State Department of Educatio n.1	The percentage of enrolled students receiving federal student loans to pay for this program.	The average amount of federal student loan debt of graduates who took out federal student loans at this institution.	The percentage of graduates who took out federal student loans to pay for this program.
2021	0.1%	43%	\$62,530	51%
2022	0%	41%	\$64,289	48%

	2022			, , , , ,	
	the percentage of	f this school's students wh	o were more than 270 o	days (9 months) behind	phort Default Rate (CDR). It shows on their federal student loans within he U.S. Department of Education.
1	is fact sheet is file	r you have had sufficien d with the Bureau for Priva placement rates, starting	ate Postsecondary Educ	cation. Regardless of any	on. y information you may have relating fact sheet contains the information
)(e directed to the E	•	condary Education at 2	535 Capitol Oaks Drive,	ily answered by the institution may Suite 400, Sacramento, CA 95833
	Student Name - Pr	rint			
	Student Signature			Date	
	20				
	Jeff Dayton-J	lohnson		1 <u>1/19/2023</u>	

School Official	Date	
		Page 7 of 9
		i aye i Ui 3



Definitions

- "Number of Students Who Began the Program" means the number of students who began a program who were scheduled to complete the program within 100% of the published program length within the reporting calendar year and excludes all students who cancelled during the cancellation period.
- "Students Available for Graduation" is the number of students who began the program minus the number of students who have died, been incarcerated, or been called to active military duty.
- "Number of On-time Graduates" is the number of students who completed the program within 100% of the published program length within the reporting calendar year.
- "On-time Completion Rate" is the number of on-time graduates divided by the number of students available for graduation.
- "150% Graduates" is the number of students who completed the program within 150% of the program length (includes on-time graduates).
- "150% Completion Rate" is the number of students who completed the program in the reported calendar year within 150% of the published program length, including on-time graduates, divided by the number of students available for graduation.
- "Graduates Available for Employment" means the number of graduates minus the number of graduates unavailable for employment.
- "Graduates Unavailable for Employment" means the graduates who, after graduation, die, become incarcerated, are
 called to active military duty, are international students that leave the United States or do not have a visa allowing
 employment in the United States, or are continuing their education in an accredited or bureau-approved
 postsecondary institution.
- "Graduates Employed in the Field" means graduates who beginning within six months after a student completes the
 applicable educational program are gainfully employed, whose employment has been reported, and for whom the
 institution has documented verification of employment. For occupations for which the state requires passing an
 examination, the six months period begins after the announcement of the examination results for the first examination
 available after a student completes an applicable educational program.
- "Placement Rate Employed in the Field" is calculated by dividing the number of graduates gainfully employed in the field by the number of graduates available for employment.
- "Number of Graduates Taking Exam" is the number of graduates who took the first available exam in the reported calendar year.



- student completed a program.
- "Passage Rate" is calculated by dividing the number of graduates who passed the exam by the number of graduates who took the reported licensing exam.
- "Number Who Passed First Available Exam" is the number of graduates who took and passed the first available licensing exam after completing the program.
- "Salary" is as reported by graduate or graduate's employer.
- "No Salary Information Reported" is the number of graduates for whom, after making reasonable attempts, the school was not able to obtain salary information.

STUDENT'S RIGHT TO CANCEL

STUDENT'S RIGHT TO CANCEL

Students have the right to cancel their enrollment without any penalty or obligations and receive a full refund of charges paid through attendance at the first class session, or the seventh day after enrollment, whichever is later. After the end of the cancellation period, you also have the right to stop school at any time; and you have the right to receive a pro rata refund if you have completed 60 per cent or less of the scheduled days in the current payment period in your program through the last day of attendance.

A student who wishes to withdraw from the Middlebury Institute for academic or personal reasons may petition to do so at any time before the end of any semester. The petition may be obtained from the Records Office. Any refund of tuition will be based on the date of withdrawal. If you are using federal student financial aid funds to pay any portion of your tuition, you are only entitled to a refund of moneys not paid from federal student financial aid program funds. Cancellation shall occur when the student gives a dated, written notice of cancellation to MIIS. The written notice of cancellation, if sent by mail, is effective when deposited in the mail, properly addressed with postage prepaid, and does not require any particular form, so long as it is signed and dated. The student should keep proof of delivery from the post office until any tuition refund is received. If you are using federal student financial aid funds to pay any portion of your tuition, you are only entitled to a refund of moneys not paid from federal student financial aid program funds.

For the purpose of determining a refund under this section, a student shall be deemed to have withdrawn from a program of instruction when any of the following occurs:

- The student notifies the institution of the student's withdrawal or as of the date of the student's withdrawal, whichever is later.
- The institution terminates the student's enrollment for failure to maintain satisfactory progress; failure to abide by the rules and regulations of the institution; absences in excess of maximum set forth by the institution; and/or failure to meet financial obligations to the School.

NOTICE: YOU MAY ASSERT AGAINST THE HOLDER OF THE PROMISSORY NOTE YOU SIGNED IN ORDER TO FINANCE THE COST OF THE EDUCATIONAL PROGRAM ALL OF THE CLAIMS AND DEFENSES THAT YOU COULD ASSERT AGAINST THIS INSTITUTION, UP TO THE AMOUNT YOU HAVE ALREADY PAID UNDER THE PROMISSORY NOTE.



SCHOOL PERFORMANCE FACT SHEET CALENDAR YEARS 2021 & 2022

Joint Bachelor of Arts, Master of Public Administration 6 semesters

On-Time Completion Rates (Graduation Rates)

Includes data for the two calendar years prior to reporting.

Calendar Year	Number of Students Who Began the Program	Students Available for Graduation	Number of On- Time Graduates	On-Time Completion Rate
2021	0	0	0	0
2022	6	6	5	83%

Student's Initials:	
Initial only after you have ha	ad sufficient time to read and understand the information.

Job Placement Rates (includes data for the two calendar years prior to reporting)

Calendar	Number of	Number of	Graduates	Graduates	Placement Rate %
Year	Students Who	Graduates	Available for Employment	Employed in the Field	Employed in the Field
	Began				
	Program				
2021	0	0	0	0	0
2022	6	5	5	0	0

You may obtain from the institution a list of the employment positions determined to be in the field for which a student received education and training by contacting your academic advisor or a campus staff member.

Gainfully Employed Categories (includes data for the two calendar years prior to reporting)

Part-Time vs. Full-Time Employment

Calendar Year	Graduate Employed in the Field 20-29 Hours Per Week	Graduates Employed in the Field at Least 30 Hours Per Week	Total Graduates Employed in the Field
2021	0	0	0
2022	0	0	0

Single Position vs. Concurrent Aggregated Position

Calendar Year	Graduates Employed in the Field in a Single Position	Graduates Employed in the Field in Concurrent Aggregated Positions	Total Graduates Employed in the Field
2021	0	0	0
2022	0	0	0



Self-Employed / Freelance Position

Calendar Year	Graduates Employed who are Self-	Total Graduates
	Employed or Working Freelance	Employed in the Field
2021	0	0
2022	0	0

Institutional Employment

Calendar Year	Graduates Employed in the Field who are Employed by the Institution, an Employer Owned by the Institution, or an Employer who Shares Ownership with the Institution.	Total Graduates Employed in the Field
2021	0	0
2022	0	0

Student's Initials	:Date:	
Initial only after y	ou have had suff	ficient time to read and understand the information.

License Examination Passage Rates (includes data for the two calendar years prior to reporting)

Calendar Year	Number of Graduates in Calendar Year	Number of Graduates Taking Exam	Number Who Passed First Available Exam	Number Who Failed First Available Exam	Passage Rate
2021	0	0	0	0	N/A
2022	0	0	0	0	N/A

	Licensure examination passage data is	s not available from	the state agency ac	dministering the	examination. \	We are
ı	unable to collect data from # graduates	3 .				

Student's Initials:	Date:	
Initial only after yo	ou have had sufficient time	to read and understand the information.

Salary and Wage Information (includes data for the two calendar years prior to reporting)

Annual salary and wages reported for graduates employed in the field.

	, ,		. ,				
Calendar	Graduates	Graduates	\$20,001	\$35,001	\$40,001	\$45,001	No Salary
Year	Available for	Employed in	-	-	-	-	Information
	Employment	Field	\$25,000	\$40,000	\$45,000	\$50,000	Reported
2021	0	0	0	0	0	0	0
2022	0	0	0	0	0	0	0

A list of sources used to substantiate salary disclosures is available from the school by contacting your academic advisor or a campus staff member.

Student's Initials:Date: Initial only after you have had sufficient time to read and understand the information.
Cost of Educational Program
Total charges for the program for students completing on-time in 2021: \$127,902. Additional charges may be incurred if the program is not completed on-time.
Total charges for the program for students completing on-time in 2022: \$134,298. Additional charges may be incurred if the program is not completed on-time.
Student's Initials:Date: Initial only after you have had sufficient time to read and understand the information.



Federal Student Loan Debt

Calendar Year(s)	Most recent three year cohort default rate, as reported by the United State Department of Educatio n.1	The percentage of enrolled students receiving federal student loans to pay for this program.	The average amount of federal student loan debt of graduates who took out federal student loans at this institution.	The percentage of graduates who took out federal student loans to pay for this program.
2021	0.1%	43%	\$62,530	51%
2022	0%	45%	\$93,431	60%
Student's Initia				
his fact sheet is elating to comple of the complete of	filed with the Bureau for tion rates, placement rate culated pursuant to state la tudent may have regarding	Private Postsecondary es, starting salaries, or aw. g this fact sheet that he condary Education at 2	ave not been satisfactori	n. of any information you may hav rates, this fact sheet contains the ly answered by the institution massuite 400, Sacramento, CA 95833
his fact sheet is elating to comple of the complete of	filed with the Bureau for tion rates, placement rate culated pursuant to state la tudent may have regarding Bureau for Private Postsec , toll-free telephone number	Private Postsecondary es, starting salaries, or aw. g this fact sheet that he condary Education at 2	Education. Regardless license exam passage ave not been satisfactori 535 Capitol Oaks Drive,	of any information you may hav rates, this fact sheet contains th
his fact sheet is elating to comple of the formation as calculated as the complex of the formation as the fo	filed with the Bureau for tion rates, placement rate culated pursuant to state lated tudent may have regarding Bureau for Private Postsec, toll-free telephone number	Private Postsecondary es, starting salaries, or aw. g this fact sheet that he condary Education at 2	Education. Regardless license exam passage ave not been satisfactori 535 Capitol Oaks Drive,	of any information you may hav rates, this fact sheet contains th
his fact sheet is elating to comple formation as calc ny questions a se directed to the ww.bppe.ca.gov	filed with the Bureau for tion rates, placement rate culated pursuant to state lated tudent may have regarding Bureau for Private Postsec, toll-free telephone number	Private Postsecondary es, starting salaries, or aw. g this fact sheet that he condary Education at 2	Education. Regardless license exam passage ave not been satisfactori 535 Capitol Oaks Drive, 9 fax (916) 263-1897.	of any information you may hav rates, this fact sheet contains th

Date

School Official



Definitions

- "Number of Students Who Began the Program" means the number of students who began a program who were scheduled to complete the program within 100% of the published program length within the reporting calendar year and excludes all students who cancelled during the cancellation period.
- "Students Available for Graduation" is the number of students who began the program minus the number of students who have died, been incarcerated, or been called to active military duty.
- "Number of On-time Graduates" is the number of students who completed the program within 100% of the published program length within the reporting calendar year.
- "On-time Completion Rate" is the number of on-time graduates divided by the number of students available for graduation.
- "150% Graduates" is the number of students who completed the program within 150% of the program length (includes on-time graduates).
- "150% Completion Rate" is the number of students who completed the program in the reported calendar year within 150% of the published program length, including on-time graduates, divided by the number of students available for graduation.
- "Graduates Available for Employment" means the number of graduates minus the number of graduates unavailable for employment.
- "Graduates Unavailable for Employment" means the graduates who, after graduation, die, become incarcerated, are
 called to active military duty, are international students that leave the United States or do not have a visa allowing
 employment in the United States, or are continuing their education in an accredited or bureau-approved
 postsecondary institution.
- "Graduates Employed in the Field" means graduates who beginning within six months after a student completes the
 applicable educational program are gainfully employed, whose employment has been reported, and for whom the
 institution has documented verification of employment. For occupations for which the state requires passing an
 examination, the six months period begins after the announcement of the examination results for the first examination
 available after a student completes an applicable educational program.
- "Placement Rate Employed in the Field" is calculated by dividing the number of graduates gainfully employed in the field by the number of graduates available for employment.
- "Number of Graduates Taking Exam" is the number of graduates who took the first available exam in the reported calendar year.



- student completed a program.
- "Passage Rate" is calculated by dividing the number of graduates who passed the exam by the number of graduates who took the reported licensing exam.
- "Number Who Passed First Available Exam" is the number of graduates who took and passed the first available licensing exam after completing the program.
- "Salary" is as reported by graduate or graduate's employer.
- "No Salary Information Reported" is the number of graduates for whom, after making reasonable attempts, the school was not able to obtain salary information.

STUDENT'S RIGHT TO CANCEL

STUDENT'S RIGHT TO CANCEL

Students have the right to cancel their enrollment without any penalty or obligations and receive a full refund of charges paid through attendance at the first class session, or the seventh day after enrollment, whichever is later. After the end of the cancellation period, you also have the right to stop school at any time; and you have the right to receive a pro rata refund if you have completed 60 per cent or less of the scheduled days in the current payment period in your program through the last day of attendance.

A student who wishes to withdraw from the Middlebury Institute for academic or personal reasons may petition to do so at any time before the end of any semester. The petition may be obtained from the Records Office. Any refund of tuition will be based on the date of withdrawal. If you are using federal student financial aid funds to pay any portion of your tuition, you are only entitled to a refund of moneys not paid from federal student financial aid program funds. Cancellation shall occur when the student gives a dated, written notice of cancellation to MIIS. The written notice of cancellation, if sent by mail, is effective when deposited in the mail, properly addressed with postage prepaid, and does not require any particular form, so long as it is signed and dated. The student should keep proof of delivery from the post office until any tuition refund is received. If you are using federal student financial aid funds to pay any portion of your tuition, you are only entitled to a refund of moneys not paid from federal student financial aid program funds.

For the purpose of determining a refund under this section, a student shall be deemed to have withdrawn from a program of instruction when any of the following occurs:

- The student notifies the institution of the student's withdrawal or as of the date of the student's withdrawal, whichever is later.
- The institution terminates the student's enrollment for failure to maintain satisfactory progress; failure to abide by the rules and regulations of the institution; absences in excess of maximum set forth by the institution; and/or failure to meet financial obligations to the School.

NOTICE: YOU MAY ASSERT AGAINST THE HOLDER OF THE PROMISSORY NOTE YOU SIGNED IN ORDER TO FINANCE THE COST OF THE EDUCATIONAL PROGRAM ALL OF THE CLAIMS AND DEFENSES THAT YOU COULD ASSERT AGAINST THIS INSTITUTION, UP TO THE AMOUNT YOU HAVE ALREADY PAID UNDER THE PROMISSORY NOTE.



SCHOOL PERFORMANCE FACT SHEET CALENDAR YEARS 2021 & 2022

Joint Bachelor of Arts, International Policy and Development 6 semesters

On-Time Completion Rates (Graduation Rates)

Includes data for the two calendar years prior to reporting.

Calendar Year	Number of Students Who Began the Program	Students Available for Graduation	Number of On- Time Graduates	On-Time Completion Rate
2021	0	0	0	0
2022	6	6	5	83%

Student's Initials:	:Date:			
Initial only after y	ou have had sufficie	nt time to read and	understand t	the information.

Job Placement Rates (includes data for the two calendar years prior to reporting)

Calendar	Number of	Number of	Graduates	Graduates	Placement Rate %
Year	Students Who Began	Graduates	Available for Employment	Employed in the Field	Employed in the Field
	Program				
2021	0	0	0	0	0
2022	6	5	5	0	0

You may obtain from the institution a list of the employment positions determined to be in the field for which a student received education and training by contacting your academic advisor or a campus staff member.

Gainfully Employed Categories (includes data for the two calendar years prior to reporting)

Part-Time vs. Full-Time Employment

Calendar Year	Graduate Employed in the Field 20-29 Hours Per Week	Graduates Employed in the Field at Least 30 Hours Per Week	Total Graduates Employed in the Field
2021	0	0	0
2022	0	0	0

Single Position vs. Concurrent Aggregated Position

Calendar Year	Graduates Employed in the Field in a Single Position	Graduates Employed in the Field in Concurrent Aggregated Positions	Total Graduates Employed in the Field
2021	0	0	0
2022	0	0	0



Self-Employed / Freelance Position

Calendar Year	Graduates Employed who are Self-	Total Graduates
	Employed or Working Freelance	Employed in the Field
2021	0	0
2022	0	0

Institutional Employment

Calendar Year	Graduates Employed in the Field who are Employed by the Institution, an Employer Owned by the Institution, or an Employer who Shares Ownership with the Institution.	Total Graduates Employed in the Field
2021	0	0
2022	0	0

Student's Initials	:Date:	
Initial only after y	ou have had suff	ficient time to read and understand the information.

License Examination Passage Rates (includes data for the two calendar years prior to reporting)

Calendar Year	Number of Graduates in Calendar Year	Number of Graduates Taking Exam	Number Who Passed First Available Exam	Number Who Failed First Available Exam	Passage Rate
2021	0	0	0	0	N/A
2022	0	0	0	0	N/A

	Licensure examination passage data is	s not available from	the state agency a	administering the	examination. \	We are
ı	unable to collect data from # graduates	S .				

Student's Initials:	Date:	
Initial only after yo	ou have had sufficient time	to read and understand the information.

Salary and Wage Information (includes data for the two calendar years prior to reporting)

Annual salary and wages reported for graduates employed in the field.

	, ,		. ,				
Calendar	Graduates	Graduates	\$20,001	\$35,001	\$40,001	\$45,001	No Salary
Year	Available for	Employed in	-	-	-	-	Information
	Employment	Field	\$25,000	\$40,000	\$45,000	\$50,000	Reported
2021	0	0	0	0	0	0	0
2022	0	0	0	0	0	0	0

A list of sources used to substantiate salary disclosures is available from the school by contacting your academic advisor or a campus staff member.

Student's Initials:Date: Initial only after you have had sufficient time to read and understand the information.
Cost of Educational Program
Total charges for the program for students completing on-time in 2021: \$127,902. Additional charges may be incurred if the program is not completed on-time.
Total charges for the program for students completing on-time in 2022: \$134,298. Additional charges may be incurred if the program is not completed on-time.
Student's Initials:Date: Initial only after you have had sufficient time to read and understand the information.



Federal Student Loan Debt

Calendar Year(s)	Most recent three year cohort default rate, as reported by the United State Department of Educatio n.1	The percentage of enrolled students receiving federal student loans to pay for this program.	The average amount of federal student loan debt of graduates who took out federal student loans at this institution.	The percentage of graduates who took out federal student loans to pay for this program.			
2021	0.1%	43%	\$62,530	51%			
2022	0%	45%	\$86,303	100%			
¹The percentage of students who defaulted on their federal student loans is called the Cohort Default Rate (CDR). It shows the percentage of this school's students who were more than 270 days (9 months) behind on their federal student loans within three years of when the first payment was due. This is the most recent CDR reported by the U.S. Department of Education. Student's Initials:							
Student Name - P	rint						
Student Signature Date							
20							
Jeff Dayton-John	son		11/19/2	023			
	School C	Official	Date				



Definitions

- "Number of Students Who Began the Program" means the number of students who began a program who were scheduled to complete the program within 100% of the published program length within the reporting calendar year and excludes all students who cancelled during the cancellation period.
- "Students Available for Graduation" is the number of students who began the program minus the number of students who have died, been incarcerated, or been called to active military duty.
- "Number of On-time Graduates" is the number of students who completed the program within 100% of the published program length within the reporting calendar year.
- "On-time Completion Rate" is the number of on-time graduates divided by the number of students available for graduation.
- "150% Graduates" is the number of students who completed the program within 150% of the program length (includes on-time graduates).
- "150% Completion Rate" is the number of students who completed the program in the reported calendar year within 150% of the published program length, including on-time graduates, divided by the number of students available for graduation.
- "Graduates Available for Employment" means the number of graduates minus the number of graduates unavailable for employment.
- "Graduates Unavailable for Employment" means the graduates who, after graduation, die, become incarcerated, are
 called to active military duty, are international students that leave the United States or do not have a visa allowing
 employment in the United States, or are continuing their education in an accredited or bureau-approved
 postsecondary institution.
- "Graduates Employed in the Field" means graduates who beginning within six months after a student completes the
 applicable educational program are gainfully employed, whose employment has been reported, and for whom the
 institution has documented verification of employment. For occupations for which the state requires passing an
 examination, the six months period begins after the announcement of the examination results for the first examination
 available after a student completes an applicable educational program.
- "Placement Rate Employed in the Field" is calculated by dividing the number of graduates gainfully employed in the field by the number of graduates available for employment.
- "Number of Graduates Taking Exam" is the number of graduates who took the first available exam in the reported calendar year.



- student completed a program.
- "Passage Rate" is calculated by dividing the number of graduates who passed the exam by the number of graduates who took the reported licensing exam.
- "Number Who Passed First Available Exam" is the number of graduates who took and passed the first available licensing exam after completing the program.
- "Salary" is as reported by graduate or graduate's employer.
- "No Salary Information Reported" is the number of graduates for whom, after making reasonable attempts, the school was not able to obtain salary information.

STUDENT'S RIGHT TO CANCEL

STUDENT'S RIGHT TO CANCEL

Students have the right to cancel their enrollment without any penalty or obligations and receive a full refund of charges paid through attendance at the first class session, or the seventh day after enrollment, whichever is later. After the end of the cancellation period, you also have the right to stop school at any time; and you have the right to receive a pro rata refund if you have completed 60 per cent or less of the scheduled days in the current payment period in your program through the last day of attendance.

A student who wishes to withdraw from the Middlebury Institute for academic or personal reasons may petition to do so at any time before the end of any semester. The petition may be obtained from the Records Office. Any refund of tuition will be based on the date of withdrawal. If you are using federal student financial aid funds to pay any portion of your tuition, you are only entitled to a refund of moneys not paid from federal student financial aid program funds. Cancellation shall occur when the student gives a dated, written notice of cancellation to MIIS. The written notice of cancellation, if sent by mail, is effective when deposited in the mail, properly addressed with postage prepaid, and does not require any particular form, so long as it is signed and dated. The student should keep proof of delivery from the post office until any tuition refund is received. If you are using federal student financial aid funds to pay any portion of your tuition, you are only entitled to a refund of moneys not paid from federal student financial aid program funds.

For the purpose of determining a refund under this section, a student shall be deemed to have withdrawn from a program of instruction when any of the following occurs:

- The student notifies the institution of the student's withdrawal or as of the date of the student's withdrawal, whichever is later.
- The institution terminates the student's enrollment for failure to maintain satisfactory progress; failure to abide by the rules and regulations of the institution; absences in excess of maximum set forth by the institution; and/or failure to meet financial obligations to the School.

NOTICE: YOU MAY ASSERT AGAINST THE HOLDER OF THE PROMISSORY NOTE YOU SIGNED IN ORDER TO FINANCE THE COST OF THE EDUCATIONAL PROGRAM ALL OF THE CLAIMS AND DEFENSES THAT YOU COULD ASSERT AGAINST THIS INSTITUTION, UP TO THE AMOUNT YOU HAVE ALREADY PAID UNDER THE PROMISSORY NOTE.

SCHOOL PERFORMANCE FACT SHEET CALENDAR YEARS 2021 & 2022

Master of Arts, Conference Interpretation 4 semesters

On-Time Completion Rates (Graduation Rates)

Includes data for the two calendar years prior to reporting.

Calendar Year	Number of Students Who Began the Program	gan the Available for		On-Time Completion Rate	
2021	27	27	20	74%	
2022	24	24	16	67%	

Student's Initials	:Date:	
Initial only after y	ou have had sufficient t	time to read and understand the information.

Job Placement Rates (includes data for the two calendar years prior to reporting)

Calendar	Number of	Number of	Graduates	Graduates	Placement Rate %
Year	Students	Graduates	luates		Employed in the
	Who		Employment Field		Field
	Began				
	Program				
2021	18	18	18	0	0
2022	24	22	22	0	0

You may obtain from the institution a list of the employment positions determined to be in the field for which a student received education and training by contacting your academic advisor or a campus staff member.

Gainfully Employed Categories (includes data for the two calendar years prior to reporting)

Part-Time vs. Full-Time Employment

Calendar Year	Graduate Employed in the Field 20-29 Hours Per Week	Graduates Employed in the Field at Least 30 Hours Per Week	Total Graduates Employed in the Field
2021	0	0	0
2022	0	0	0

Single Position vs. Concurrent Aggregated Position

Calendar Year	Graduates Employed in the Field in a Single Position	Graduates Employed in the Field in Concurrent Aggregated Positions	Total Graduates Employed in the Field
2021	0	0	0
2022	0	0	0



Self-Employed / Freelance Position

Calendar Year	Graduates Employed who are Self-	Total Graduates
	Employed or Working Freelance	Employed in the Field
2021	0	0
2022	0	0

Institutional Employment

Calendar Year	Graduates Employed in the Field who are Employed by the Institution, an Employer Owned by the Institution, or an Employer who Shares Ownership with the Institution.	Total Graduates Employed in the Field
2021	0	0
2022	0	0

Student's Initials:	_Date:
Initial only after you have ha	ad sufficient time to read and understand the information.

License Examination Passage Rates (includes data for the two calendar years prior to reporting)

Calendar Year	Number of Graduates in Calendar Year	Number of Graduates Taking Exam	Number Who Passed First Available Exam	Number Who Failed First Available Exam	Passage Rate
2021	0	0	0	0	N/A
2022	0	0	0	0	N/A

Licensure examination passage data is not available from the state agency administering the examination. We are unable to collect data from # graduates.

Student's Initials:	Date:	
Initial only after y	ou have had sufficient tir	me to read and understand the information.

Salary and Wage Information (includes data for the two calendar years prior to reporting)

Annual salary and wages reported for graduates employed in the field.

Calendar Year	Graduates Available for Employment	Graduates Employed in Field	\$20,001 - \$25,000	•	•		No Salary Information Reported
2021	0	0	0	0	0	0	0
2022	0	0	0	0	0	0	0

A list of sources used to substantiate salary disclosures is available from the school by contacting your academic advisor or a campus staff member.

Student's Initials:Date: Initial only after you have had sufficient time to read and understand the information.
Cost of Educational Program
Oost of Eddcational Frogram
Total charges for the program for students completing on-time in 2020: \$85,268. Additional charges may be incurred if the program is not completed on-time.
Total charges for the program for students completing on-time in 2021: \$89,532. Additional charges may be incurred if the program is not completed on-time.
Student's Initials:Date: Initial only after you have had sufficient time to read and understand the information.



Federal Student Loan Debt

Calendar Year(s)	Most recent three year cohort default rate, as reported by the United State Department of Educatio n.1	The percentage of enrolled students receiving federal student loans to pay for this program.	The average amount of federal student loan debt of graduates who took out federal student loans at this institution.	The percentage of graduates who took out federal student loans to pay for this program.
2021	0.1%	43%	\$62,530	51%
2022	0%	45%	\$39,929	18%

	2022	070	1 370	Ψ37,727	1070
	the percentage of	f this school's students wh	o were more than 270	days (9 months) behind	I ohort Default Rate (CDR). It shows on their federal student loans within he U.S. Department of Education.
	Student's Initial Initial only after	lls:Date: r you have had sufficien	t time to read and und	derstand the information	on.
re	elating to complet		s, starting salaries, or		of any information you may have rates, this fact sheet contains the
be	e directed to the E	•	condary Education at 2	535 Capitol Oaks Drive,	ily answered by the institution may Suite 400, Sacramento, CA 95833
	Student Name - Pr	rint			
	Student Signature			Date	
	20				
	Jeff Dayton-Johns	on		11/19/2	2023
		School O	fficial	Date	
					Page 6 of 9



Definitions

- "Number of Students Who Began the Program" means the number of students who began a program who were scheduled to complete the program within 100% of the published program length within the reporting calendar year and excludes all students who cancelled during the cancellation period.
- "Students Available for Graduation" is the number of students who began the program minus the number of students who have died, been incarcerated, or been called to active military duty.
- "Number of On-time Graduates" is the number of students who completed the program within 100% of the published program length within the reporting calendar year.
- "On-time Completion Rate" is the number of on-time graduates divided by the number of students available for graduation.
- "150% Graduates" is the number of students who completed the program within 150% of the program length (includes on-time graduates).
- "150% Completion Rate" is the number of students who completed the program in the reported calendar year within 150% of the published program length, including on-time graduates, divided by the number of students available for graduation.
- "Graduates Available for Employment" means the number of graduates minus the number of graduates unavailable for employment.
- "Graduates Unavailable for Employment" means the graduates who, after graduation, die, become incarcerated, are
 called to active military duty, are international students that leave the United States or do not have a visa allowing
 employment in the United States, or are continuing their education in an accredited or bureau-approved
 postsecondary institution.
- "Graduates Employed in the Field" means graduates who beginning within six months after a student completes the
 applicable educational program are gainfully employed, whose employment has been reported, and for whom the
 institution has documented verification of employment. For occupations for which the state requires passing an
 examination, the six months period begins after the announcement of the examination results for the first examination
 available after a student completes an applicable educational program.
- "Placement Rate Employed in the Field" is calculated by dividing the number of graduates gainfully employed in the field by the number of graduates available for employment.
- "Number of Graduates Taking Exam" is the number of graduates who took the first available exam in the reported calendar year.



- student completed a program.
- "Passage Rate" is calculated by dividing the number of graduates who passed the exam by the number of graduates who took the reported licensing exam.
- "Number Who Passed First Available Exam" is the number of graduates who took and passed the first available licensing exam after completing the program.
- "Salary" is as reported by graduate or graduate's employer.
- "No Salary Information Reported" is the number of graduates for whom, after making reasonable attempts, the school was not able to obtain salary information.

STUDENT'S RIGHT TO CANCEL

STUDENT'S RIGHT TO CANCEL

Students have the right to cancel their enrollment without any penalty or obligations and receive a full refund of charges paid through attendance at the first class session, or the seventh day after enrollment, whichever is later. After the end of the cancellation period, you also have the right to stop school at any time; and you have the right to receive a pro rata refund if you have completed 60 per cent or less of the scheduled days in the current payment period in your program through the last day of attendance.

A student who wishes to withdraw from the Middlebury Institute for academic or personal reasons may petition to do so at any time before the end of any semester. The petition may be obtained from the Records Office. Any refund of tuition will be based on the date of withdrawal. If you are using federal student financial aid funds to pay any portion of your tuition, you are only entitled to a refund of moneys not paid from federal student financial aid program funds. Cancellation shall occur when the student gives a dated, written notice of cancellation to MIIS. The written notice of cancellation, if sent by mail, is effective when deposited in the mail, properly addressed with postage prepaid, and does not require any particular form, so long as it is signed and dated. The student should keep proof of delivery from the post office until any tuition refund is received. If you are using federal student financial aid funds to pay any portion of your tuition, you are only entitled to a refund of moneys not paid from federal student financial aid program funds.

For the purpose of determining a refund under this section, a student shall be deemed to have withdrawn from a program of instruction when any of the following occurs:

- The student notifies the institution of the student's withdrawal or as of the date of the student's withdrawal, whichever is later.
- The institution terminates the student's enrollment for failure to maintain satisfactory progress; failure to abide by the rules and regulations of the institution; absences in excess of maximum set forth by the institution; and/or failure to meet financial obligations to the School.

NOTICE: YOU MAY ASSERT AGAINST THE HOLDER OF THE PROMISSORY NOTE YOU SIGNED IN ORDER TO FINANCE THE COST OF THE EDUCATIONAL PROGRAM ALL OF THE CLAIMS AND DEFENSES THAT YOU COULD ASSERT AGAINST THIS INSTITUTION, UP TO THE AMOUNT YOU HAVE ALREADY PAID UNDER THE PROMISSORY NOTE.



SCHOOL PERFORMANCE FACT SHEET CALENDAR YEARS 2021 & 2022

Certificate, Conflict Resolution
1 semester

On-Time Completion Rates (Graduation Rates)

Includes data for the two calendar years prior to reporting.

Calendar Year	Number of Students Who Began the Program	Students Available for Graduation	Number of On- Time Graduates	On-Time Completion Rate
2021	0	0	0	0%
2022	0	0	0	0%

Student's Initials:	Date:		
Initial only after voi	u have had sufficient t	time to read and understand	I the information.

Job Placement Rates (includes data for the two calendar years prior to reporting)

Calendar	Number of	Number of	Graduates	Graduates	Placement Rate %
Year	Students Who Began Program	Graduates	Available for Employment	Employed in the Field	Employed in the Field
2021	0	0	0	0	0
2022	0	0	0	0	0

You may obtain from the institution a list of the employment positions determined to be in the field for which a student received education and training by contacting your academic advisor or a campus staff member.

Gainfully Employed Categories (includes data for the two calendar years prior to reporting)

Part-Time vs. Full-Time Employment

Calendar Year	Graduate Employed in the Field 20-29 Hours Per Week	Graduates Employed in the Field at Least 30 Hours Per Week	Total Graduates Employed in the Field
2021	0	0	0
2022	0	0	0

Single Position vs. Concurrent Aggregated Position

Calendar Year	Graduates Employed in the Field in a Single Position	Graduates Employed in the Field in Concurrent Aggregated Positions	Total Graduates Employed in the Field
2021	0	0	0
2022	0	0	0



Self-Employed / Freelance Position

Calendar Year	Graduates Employed who are Self-	Total Graduates
	Employed or Working Freelance	Employed in the Field
2021	0	0
2022	0	0

Institutional Employment

Calendar Year	Graduates Employed in the Field who are Employed by the Institution, an Employer Owned by the Institution, or an Employer who Shares Ownership with the Institution.	Total Graduates Employed in the Field
2021	0	0
2022	0	0

Student's Initials:	Date:		
Initial only after you	have had sufficient t	time to read and underst	and the information.

License Examination Passage Rates (includes data for the two calendar years prior to reporting)

Calendar Year	Number of Graduates in Calendar Year	Number of Graduates Taking Exam	Number Who Passed First Available Exam	Number Who Failed First Available Exam	Passage Rate
2021	0	0	0	0	N/A
2022	0	0	0	0	N/A

Licensure examination passage data is not available from the state agency administering the examination.	We are
unable to collect data from # graduates.	

Student's Initials:	Date:	
Initial only after yo	ou have had sufficient time	to read and understand the information.

Salary and Wage Information (includes data for the two calendar years prior to reporting)

Annual salary and wages reported for graduates employed in the field.

Calendar Year	Graduates Available for Employment	Graduates Employed in Field	\$20,001 - \$25,000	•	•		No Salary Information Reported
2021	0	0	0	0	0	0	0
2022	0	0	0	0	0	0	0

A list of sources used to substantiate salary disclosures is available from the school by contacting your academic advisor or a campus staff member.

Student's Initials:Date:	
Initial only after you have had sufficient	ent time to read and understand the information.
	Cost of Educational Program
Total charges for the program for stude program is not completed on-time.	nts completing on-time in 2021: \$21,317. Additional charges may be incurred if the
Total charges for the program for stude program is not completed on-time.	nts completing on-time in 2022: \$22,383. Additional charges may be incurred if the
Student's Initials:Date: Initial only after you have had sufficient	ent time to read and understand the information.



Federal Student Loan Debt

Calendar Year(s)	Most recent three year cohort default rate, as reported by the United State Department of Educatio n.1	The percentage of enrolled students receiving federal student loans to pay for this program.	The average amount of federal student loan debt of graduates who took out federal student loans at this institution.	The percentage of graduates who took out federal student loans to pay for this program.
2021	0.1%	n/a	n/a	n/a
2022	0%	n/a	n/a	n/a

the percentage of this school's students who were more than	student loans is called the Cohort Default Rate (CDR). It shows 270 days (9 months) behind on their federal student loans within ost recent CDR reported by the U.S. Department of Education.
Student's Initials:Date: Initial only after you have had sufficient time to read and	d understand the information.
	dary Education. Regardless of any information you may have s, or license exam passage rates, this fact sheet contains the
	nat have not been satisfactorily answered by the institution may at 2535 Capitol Oaks Drive, Suite 400, Sacramento, CA 95833, or by fax (916) 263-1897.
Student Name - Print	
Student Signature	Date
20	
Jeff Dayton-Johnson	11/19/2023
School Official	Date
	Page 6 of 9



Definitions

- "Number of Students Who Began the Program" means the number of students who began a program who were scheduled to complete the program within 100% of the published program length within the reporting calendar year and excludes all students who cancelled during the cancellation period.
- "Students Available for Graduation" is the number of students who began the program minus the number of students who have died, been incarcerated, or been called to active military duty.
- "Number of On-time Graduates" is the number of students who completed the program within 100% of the published program length within the reporting calendar year.
- "On-time Completion Rate" is the number of on-time graduates divided by the number of students available for graduation.
- "150% Graduates" is the number of students who completed the program within 150% of the program length (includes on-time graduates).
- "150% Completion Rate" is the number of students who completed the program in the reported calendar year within 150% of the published program length, including on-time graduates, divided by the number of students available for graduation.
- "Graduates Available for Employment" means the number of graduates minus the number of graduates unavailable for employment.
- "Graduates Unavailable for Employment" means the graduates who, after graduation, die, become incarcerated, are
 called to active military duty, are international students that leave the United States or do not have a visa allowing
 employment in the United States, or are continuing their education in an accredited or bureau-approved
 postsecondary institution.
- "Graduates Employed in the Field" means graduates who beginning within six months after a student completes the
 applicable educational program are gainfully employed, whose employment has been reported, and for whom the
 institution has documented verification of employment. For occupations for which the state requires passing an
 examination, the six months period begins after the announcement of the examination results for the first examination
 available after a student completes an applicable educational program.
- "Placement Rate Employed in the Field" is calculated by dividing the number of graduates gainfully employed in the field by the number of graduates available for employment.
- "Number of Graduates Taking Exam" is the number of graduates who took the first available exam in the reported calendar year.



- student completed a program.
- "Passage Rate" is calculated by dividing the number of graduates who passed the exam by the number of graduates who took the reported licensing exam.
- "Number Who Passed First Available Exam" is the number of graduates who took and passed the first available licensing exam after completing the program.
- "Salary" is as reported by graduate or graduate's employer.
- "No Salary Information Reported" is the number of graduates for whom, after making reasonable attempts, the school was not able to obtain salary information.

STUDENT'S RIGHT TO CANCEL

STUDENT'S RIGHT TO CANCEL

Students have the right to cancel their enrollment without any penalty or obligations and receive a full refund of charges paid through attendance at the first class session, or the seventh day after enrollment, whichever is later. After the end of the cancellation period, you also have the right to stop school at any time; and you have the right to receive a pro rata refund if you have completed 60 per cent or less of the scheduled days in the current payment period in your program through the last day of attendance.

A student who wishes to withdraw from the Middlebury Institute for academic or personal reasons may petition to do so at any time before the end of any semester. The petition may be obtained from the Records Office. Any refund of tuition will be based on the date of withdrawal. If you are using federal student financial aid funds to pay any portion of your tuition, you are only entitled to a refund of moneys not paid from federal student financial aid program funds. Cancellation shall occur when the student gives a dated, written notice of cancellation to MIIS. The written notice of cancellation, if sent by mail, is effective when deposited in the mail, properly addressed with postage prepaid, and does not require any particular form, so long as it is signed and dated. The student should keep proof of delivery from the post office until any tuition refund is received. If you are using federal student financial aid funds to pay any portion of your tuition, you are only entitled to a refund of moneys not paid from federal student financial aid program funds.

For the purpose of determining a refund under this section, a student shall be deemed to have withdrawn from a program of instruction when any of the following occurs:

- The student notifies the institution of the student's withdrawal or as of the date of the student's withdrawal, whichever is later.
- The institution terminates the student's enrollment for failure to maintain satisfactory progress; failure to abide by the rules and regulations of the institution; absences in excess of maximum set forth by the institution; and/or failure to meet financial obligations to the School.

NOTICE: YOU MAY ASSERT AGAINST THE HOLDER OF THE PROMISSORY NOTE YOU SIGNED IN ORDER TO FINANCE THE COST OF THE EDUCATIONAL PROGRAM ALL OF THE CLAIMS AND DEFENSES THAT YOU COULD ASSERT AGAINST THIS INSTITUTION, UP TO THE AMOUNT YOU HAVE ALREADY PAID UNDER THE PROMISSORY NOTE.



SCHOOL PERFORMANCE FACT SHEET CALENDAR YEARS 2021 & 2022

Certificate, Financial Crime
Management
1 semester

On-Time Completion Rates (Graduation Rates)

Includes data for the two calendar years prior to reporting.

Calendar Year	Number of Students Who Began the Program	Students Available for Graduation	Number of On- Time Graduates	On-Time Completion Rate
2021	0	0	0	0%
2022	0	0	0	0%

Student's Initials:	_Date:
Initial only after you have ha	ad sufficient time to read and understand the information.

Job Placement Rates (includes data for the two calendar years prior to reporting)

Calendar Year	Number of Students Who Began Program	Number of Graduates	Graduates Available for Employment	Graduates Employed in the Field	Placement Rate % Employed in the Field
2021	0	0	0	0	0
2022	0	0	0	0	0

You may obtain from the institution a list of the employment positions determined to be in the field for which a student received education and training by contacting your academic advisor or a campus staff member.

Gainfully Employed Categories (includes data for the two calendar years prior to reporting)

Part-Time vs. Full-Time Employment

Calendar Year	Graduate Employed in the Field 20-29 Hours Per Week	Graduates Employed in the Field at Least 30 Hours Per Week	Total Graduates Employed in the Field
2021	0	0	0
2022	0	0	0

Single Position vs. Concurrent Aggregated Position

Calendar Year	Graduates Employed in the Field in a Single Position	Graduates Employed in the Field in Concurrent Aggregated Positions	Total Graduates Employed in the Field
2021	0	0	0
2022	0	0	0



Self-Employed / Freelance Position

Calendar Year	Graduates Employed who are Self-	Total Graduates
	Employed or Working Freelance	Employed in the Field
2021	0	0
2022	0	0

Institutional Employment

Calendar Year	Graduates Employed in the Field who are Employed by the Institution, an Employer Owned by the Institution, or an Employer who Shares Ownership with the Institution.	Total Graduates Employed in the Field
2021	0	0
2022	0	0

Student's Initials	:Date:	
Initial only after y	ou have had suff	ficient time to read and understand the information.

License Examination Passage Rates (includes data for the two calendar years prior to reporting)

Calendar Year	Number of Graduates in Calendar Year	Number of Graduates Taking Exam	Number Who Passed First Available Exam	Number Who Failed First Available Exam	Passage Rate
2021	0	0	0	0	N/A
2022	0	0	0	0	N/A

	Licensure examination passage data is	not available from t	the state agency ac	dministering the	examination. \	We are
ı	unable to collect data from # graduates	3.				

Student's Initials:	Date:	
Initial only after yo	ou have had sufficient time	to read and understand the information.


Salary and Wage Information (includes data for the two calendar years prior to reporting)

Annual salary and wages reported for graduates employed in the field.

Calendar Year	Graduates Available for Employment	Graduates Employed in Field	\$20,001 - \$25,000	•	•	. ,	No Salary Information Reported
2021	0	0	0	0	0	0	0
2022	0	0	0	0	0	0	0

A list of sources used to substantiate salary disclosures is available from the school by contacting your academic advisor or a campus staff member.

Student's Initials:Date: Initial only after you have had sufficient time to read and understand the information.
0 ((5) (1)
Cost of Educational Program
Total charges for the program for students completing on-time in 2021: \$21,317. Additional charges may be incurred if the program is not completed on-time.
Total charges for the program for students completing on-time in 2022: \$22,383. Additional charges may be incurred if the program is not completed on-time.
Student's Initials:Date: Initial only after you have had sufficient time to read and understand the information.



Federal Student Loan Debt

Calendar Year(s)	Most recent three year cohort default rate, as reported by the United State Department of Educatio n.1	The percentage of enrolled students receiving federal student loans to pay for this program.	The average amount of federal student loan debt of graduates who took out federal student loans at this institution.	The percentage of graduates who took out federal student loans to pay for this program.
2021	0.1%	n/a	n/a	n/a
2022	0%	n/a	n/a	n/a

Student Name - Print Student Signature	Date
	Date
Student Name - Print	
Any questions a student may have regarding this fact sheet that the directed to the Bureau for Private Postsecondary Education as www.bppe.ca.gov, toll-free telephone number (888) 370-7589 or	at 2535 Capitol Oaks Drive, Suite 400, Sacramento, CA 95833,
This fact sheet is filed with the Bureau for Private Postsecond elating to completion rates, placement rates, starting salaries information as calculated pursuant to state law.	
Student's Initials:Date: Initial only after you have had sufficient time to read and	understand the information.
three years of when the first payment was due. This is the most	70 days (9 months) behind on their federal student loans within st recent CDR reported by the U.S. Department of Education.
•	tudent loans is called the Cohort Default Rate (CDR). It shows



Definitions

- "Number of Students Who Began the Program" means the number of students who began a program who were scheduled to complete the program within 100% of the published program length within the reporting calendar year and excludes all students who cancelled during the cancellation period.
- "Students Available for Graduation" is the number of students who began the program minus the number of students who have died, been incarcerated, or been called to active military duty.
- "Number of On-time Graduates" is the number of students who completed the program within 100% of the published program length within the reporting calendar year.
- "On-time Completion Rate" is the number of on-time graduates divided by the number of students available for graduation.
- "150% Graduates" is the number of students who completed the program within 150% of the program length (includes on-time graduates).
- "150% Completion Rate" is the number of students who completed the program in the reported calendar year within 150% of the published program length, including on-time graduates, divided by the number of students available for graduation.
- "Graduates Available for Employment" means the number of graduates minus the number of graduates unavailable for employment.
- "Graduates Unavailable for Employment" means the graduates who, after graduation, die, become incarcerated, are
 called to active military duty, are international students that leave the United States or do not have a visa allowing
 employment in the United States, or are continuing their education in an accredited or bureau-approved
 postsecondary institution.
- "Graduates Employed in the Field" means graduates who beginning within six months after a student completes the
 applicable educational program are gainfully employed, whose employment has been reported, and for whom the
 institution has documented verification of employment. For occupations for which the state requires passing an
 examination, the six months period begins after the announcement of the examination results for the first examination
 available after a student completes an applicable educational program.
- "Placement Rate Employed in the Field" is calculated by dividing the number of graduates gainfully employed in the field by the number of graduates available for employment.
- "Number of Graduates Taking Exam" is the number of graduates who took the first available exam in the reported calendar year.



- student completed a program.
- "Passage Rate" is calculated by dividing the number of graduates who passed the exam by the number of graduates who took the reported licensing exam.
- "Number Who Passed First Available Exam" is the number of graduates who took and passed the first available licensing exam after completing the program.
- "Salary" is as reported by graduate or graduate's employer.
- "No Salary Information Reported" is the number of graduates for whom, after making reasonable attempts, the school was not able to obtain salary information.

STUDENT'S RIGHT TO CANCEL

STUDENT'S RIGHT TO CANCEL

Students have the right to cancel their enrollment without any penalty or obligations and receive a full refund of charges paid through attendance at the first class session, or the seventh day after enrollment, whichever is later. After the end of the cancellation period, you also have the right to stop school at any time; and you have the right to receive a pro rata refund if you have completed 60 per cent or less of the scheduled days in the current payment period in your program through the last day of attendance.

A student who wishes to withdraw from the Middlebury Institute for academic or personal reasons may petition to do so at any time before the end of any semester. The petition may be obtained from the Records Office. Any refund of tuition will be based on the date of withdrawal. If you are using federal student financial aid funds to pay any portion of your tuition, you are only entitled to a refund of moneys not paid from federal student financial aid program funds. Cancellation shall occur when the student gives a dated, written notice of cancellation to MIIS. The written notice of cancellation, if sent by mail, is effective when deposited in the mail, properly addressed with postage prepaid, and does not require any particular form, so long as it is signed and dated. The student should keep proof of delivery from the post office until any tuition refund is received. If you are using federal student financial aid funds to pay any portion of your tuition, you are only entitled to a refund of moneys not paid from federal student financial aid program funds.

For the purpose of determining a refund under this section, a student shall be deemed to have withdrawn from a program of instruction when any of the following occurs:

- The student notifies the institution of the student's withdrawal or as of the date of the student's withdrawal, whichever is later.
- The institution terminates the student's enrollment for failure to maintain satisfactory progress; failure to abide by the rules and regulations of the institution; absences in excess of maximum set forth by the institution; and/or failure to meet financial obligations to the School.

NOTICE: YOU MAY ASSERT AGAINST THE HOLDER OF THE PROMISSORY NOTE YOU SIGNED IN ORDER TO FINANCE THE COST OF THE EDUCATIONAL PROGRAM ALL OF THE CLAIMS AND DEFENSES THAT YOU COULD ASSERT AGAINST THIS INSTITUTION, UP TO THE AMOUNT YOU HAVE ALREADY PAID UNDER THE PROMISSORY NOTE.

SCHOOL PERFORMANCE FACT SHEET CALENDAR YEARS 2021 & 2022

Master of Arts, International Education Management 3 semesters

On-Time Completion Rates (Graduation Rates)

Includes data for the two calendar years prior to reporting.

Calendar Year	Number of Students Who Began the Program	Students Available for Graduation	Number of On- Time Graduates	On-Time Completion Rate
2021	30	30	26	87%
2022	19	19	16	84%

Student's Initials:	Date:	
Initial only after y	ou have had sufficient tim	e to read and understand the information.

Job Placement Rates (includes data for the two calendar years prior to reporting)

Calendar Year	Number of Students	Number of Graduates	Graduates Available for	Graduates Employed in the	•
	Who Began Program		Employment	Field	Field
2021	30	30	30	0	0
2022	19	19	17	0	0

You may obtain from the institution a list of the employment positions determined to be in the field for which a student received education and training by contacting your academic advisor or a campus staff member.

Gainfully Employed Categories (includes data for the two calendar years prior to reporting)

Part-Time vs. Full-Time Employment

Calendar Year	Graduate Employed in the Field 20-29 Hours Per Week	Graduates Employed in the Field at Least 30 Hours Per Week	Total Graduates Employed in the Field
2021	0	0	0
2022	0	0	0

Single Position vs. Concurrent Aggregated Position

Calendar Year	Graduates Employed in the Field in a Single Position	Graduates Employed in the Field in Concurrent Aggregated Positions	Total Graduates Employed in the Field
2021	0	0	0
2022	0	0	0



Self-Employed / Freelance Position

Calendar Year	Graduates Employed who are Self-	Total Graduates
	Employed or Working Freelance	Employed in the Field
2021	0	0
2022	0	0

Institutional Employment

Calendar Year	Graduates Employed in the Field who are Employed by the Institution, an Employer Owned by the Institution, or an Employer who Shares Ownership with the Institution.	Total Graduates Employed in the Field
2021	0	0
2022	0	0

Student's Initials:	Date:		
Initial only after you l	nave had sufficient t	time to read and understand the information	n.

License Examination Passage Rates (includes data for the two calendar years prior to reporting)

Calendar	Number of	Number of	Number Who	Number Who	Passage
Year	Graduates in Calendar Year	Graduates Taking Exam	Passed First Available Exam	Failed First Available	Rate
	Calellual Teal	Taking Exam	Available Exam	Exam	
2021	0	0	0	0	N/A
2022	0	0	0	0	N/A

Licensure examination passage data is not available from the state agency administering the examination. We are unable to collect data from # graduates.

Student's Initials:	Date:	
Initial only after y	ou have had sufficient	time to read and understand the information.

Salary and Wage Information (includes data for the two calendar years prior to reporting)

Annual salary and wages reported for graduates employed in the field.

	<u>, </u>		. ,				
Calendar	Graduates	Graduates	\$20,001	\$35,001	\$40,001	\$45,001	No Salary
Year	Available for	Employed in	-	-	-	-	Information
	Employment	Field	\$25,000	\$40,000	\$45,000	\$50,000	Reported
2021	0	0	0	0	0	0	0
2022	0	0	0	0	0	0	0

A list of sources used to substantiate salary disclosures is available from the school by contacting your academic advisor or a campus staff member.

Student's Initials:Date: Initial only after you have had sufficient time to read and understand the information.
Cost of Educational Program
Total charges for the program for students completing on-time in 2021: \$63,951. Additional charges may be incurred if the program is not completed on-time.
Total charges for the program for students completing on-time in 2022: \$67,149. Additional charges may be incurred if the program is not completed on-time.
Student's Initials:Date: Initial only after you have had sufficient time to read and understand the information.



Federal Student Loan Debt

Calendar Year(s)	Most recent three year cohort default rate, as reported by the United State Department of Educatio n.1	The percentage of enrolled students receiving federal student loans to pay for this program.	The average amount of federal student loan debt of graduates who took out federal student loans at this institution.	The percentage of graduates who took out federal student loans to pay for this program.
2021	0.1%	43%	\$62,350	51%
2022	0%	45%	\$69,360	63%

						_
t	the percentage o	f this school's students wh	o were more than 270 o	days (9 months) behind	phort Default Rate (CDR). It show on their federal student loans within he U.S. Department of Education.	n
	Student's Initia Initial only afte	als:Date: r you have had sufficien	t time to read and und	derstand the information	on.	
re	lating to comple		s, starting salaries, or	_	of any information you may have rates, this fact sheet contains the	
be	e directed to the I		condary Education at 25	535 Capitol Oaks Drive,	ily answered by the institution ma Suite 400, Sacramento, CA 95833	-
	Student Name - P	rint				
	Student Signature			Date		
	20					
	Jeff Dayton-Johns	son		11/19/2	2023	
		School O	fficial	Date		
					Page 6 of	9



Definitions

- "Number of Students Who Began the Program" means the number of students who began a program who were scheduled to complete the program within 100% of the published program length within the reporting calendar year and excludes all students who cancelled during the cancellation period.
- "Students Available for Graduation" is the number of students who began the program minus the number of students who have died, been incarcerated, or been called to active military duty.
- "Number of On-time Graduates" is the number of students who completed the program within 100% of the published program length within the reporting calendar year.
- "On-time Completion Rate" is the number of on-time graduates divided by the number of students available for graduation.
- "150% Graduates" is the number of students who completed the program within 150% of the program length (includes on-time graduates).
- "150% Completion Rate" is the number of students who completed the program in the reported calendar year within 150% of the published program length, including on-time graduates, divided by the number of students available for graduation.
- "Graduates Available for Employment" means the number of graduates minus the number of graduates unavailable for employment.
- "Graduates Unavailable for Employment" means the graduates who, after graduation, die, become incarcerated, are
 called to active military duty, are international students that leave the United States or do not have a visa allowing
 employment in the United States, or are continuing their education in an accredited or bureau-approved
 postsecondary institution.
- "Graduates Employed in the Field" means graduates who beginning within six months after a student completes the
 applicable educational program are gainfully employed, whose employment has been reported, and for whom the
 institution has documented verification of employment. For occupations for which the state requires passing an
 examination, the six months period begins after the announcement of the examination results for the first examination
 available after a student completes an applicable educational program.
- "Placement Rate Employed in the Field" is calculated by dividing the number of graduates gainfully employed in the field by the number of graduates available for employment.
- "Number of Graduates Taking Exam" is the number of graduates who took the first available exam in the reported calendar year.



- student completed a program.
- "Passage Rate" is calculated by dividing the number of graduates who passed the exam by the number of graduates who took the reported licensing exam.
- "Number Who Passed First Available Exam" is the number of graduates who took and passed the first available licensing exam after completing the program.
- "Salary" is as reported by graduate or graduate's employer.
- "No Salary Information Reported" is the number of graduates for whom, after making reasonable attempts, the school was not able to obtain salary information.

STUDENT'S RIGHT TO CANCEL

STUDENT'S RIGHT TO CANCEL

Students have the right to cancel their enrollment without any penalty or obligations and receive a full refund of charges paid through attendance at the first class session, or the seventh day after enrollment, whichever is later. After the end of the cancellation period, you also have the right to stop school at any time; and you have the right to receive a pro rata refund if you have completed 60 per cent or less of the scheduled days in the current payment period in your program through the last day of attendance.

A student who wishes to withdraw from the Middlebury Institute for academic or personal reasons may petition to do so at any time before the end of any semester. The petition may be obtained from the Records Office. Any refund of tuition will be based on the date of withdrawal. If you are using federal student financial aid funds to pay any portion of your tuition, you are only entitled to a refund of moneys not paid from federal student financial aid program funds. Cancellation shall occur when the student gives a dated, written notice of cancellation to MIIS. The written notice of cancellation, if sent by mail, is effective when deposited in the mail, properly addressed with postage prepaid, and does not require any particular form, so long as it is signed and dated. The student should keep proof of delivery from the post office until any tuition refund is received. If you are using federal student financial aid funds to pay any portion of your tuition, you are only entitled to a refund of moneys not paid from federal student financial aid program funds.

For the purpose of determining a refund under this section, a student shall be deemed to have withdrawn from a program of instruction when any of the following occurs:

- The student notifies the institution of the student's withdrawal or as of the date of the student's withdrawal, whichever is later.
- The institution terminates the student's enrollment for failure to maintain satisfactory progress; failure to abide by the rules and regulations of the institution; absences in excess of maximum set forth by the institution; and/or failure to meet financial obligations to the School.

NOTICE: YOU MAY ASSERT AGAINST THE HOLDER OF THE PROMISSORY NOTE YOU SIGNED IN ORDER TO FINANCE THE COST OF THE EDUCATIONAL PROGRAM ALL OF THE CLAIMS AND DEFENSES THAT YOU COULD ASSERT AGAINST THIS INSTITUTION, UP TO THE AMOUNT YOU HAVE ALREADY PAID UNDER THE PROMISSORY NOTE.

SCHOOL PERFORMANCE FACT SHEET CALENDAR YEARS 2021 & 2022

Joint Master of Arts, International Education
Management and Master of Public Administration
4 semesters

On-Time Completion Rates (Graduation Rates)

Includes data for the two calendar years prior to reporting.

Calendar Year	Number of Students Who Began the Program	Students Available for Graduation	Number of On- Time Graduates	On-Time Completion Rate	
2021	0	0	0	0%	
2022	10	10	0	0%	

Student's	Initials	:Date:	
Initial only	after y	ou have had suf	ficient time to read and understand the information.

Job Placement Rates (includes data for the two calendar years prior to reporting)

Calendar	Number of	Number of	Graduates	Graduates	Placement Rate %
Year	Students	Graduates	Available for	Employed in the	Employed in the
	Who		Employment	Field	Field
	Began				
	Program				
2021	0	0	0	0	0
2022	10	10	10	0	0

You may obtain from the institution a list of the employment positions determined to be in the field for which a student received education and training by contacting your academic advisor or a campus staff member.

Gainfully Employed Categories (includes data for the two calendar years prior to reporting)

Part-Time vs. Full-Time Employment

		_	
Calendar Year	Graduate Employed	Graduates Employed in the	Total Graduates
	in the Field	Field at Least 30 Hours Per	Employed in the
	20-29 Hours Per	Week	Field
	Week		
2021	0	0	0
2022	0	0	0

Single Position vs. Concurrent Aggregated Position

Calendar Year	Graduates Employed in the Field in a Single Position	Graduates Employed in the Field in Concurrent Aggregated Positions	Total Graduates Employed in the Field
2021	0	0	0
2022	0	0	0



Self-Employed / Freelance Position

Calendar Year	Graduates Employed who are Self-	Total Graduates
	Employed or Working Freelance	Employed in the Field
2021	0	0
2022	0	0

Institutional Employment

Calendar Year	Graduates Employed in the Field who are Employed by the Institution, an Employer Owned by the Institution, or an Employer who Shares Ownership with the Institution.	Total Graduates Employed in the Field
2021	0	0
2022	0	0

Student's Initials	:Date:	
Initial only after y	ou have had suff	ficient time to read and understand the information.

License Examination Passage Rates (includes data for the two calendar years prior to reporting)

Calendar Year	Number of Graduates in Calendar Year	Number of Graduates Taking Exam	Number Who Passed First Available Exam	Number Who Failed First Available Exam	Passage Rate
2021	0	0	0	0	N/A
2022	0	0	0	0	N/A

	Licensure examination passage data is	s not available from	the state agency a	administering the	examination. \	We are
ı	unable to collect data from # graduates	S .				

Student's Initials:	Date:	
Initial only after yo	ou have had sufficient time	to read and understand the information.

Salary and Wage Information (includes data for the two calendar years prior to reporting)

Annual salary and wages reported for graduates employed in the field.

Calendar Year	Graduates Available for Employment	Graduates Employed in Field	\$20,001 - \$25,000	•	•		No Salary Information Reported
2021	0	0	0	0	0	0	0
2022	0	0	0	0	0	0	0

A list of sources used to substantiate salary disclosures is available from the school by contacting your academic advisor or a campus staff member.

Student's Initials:Date: Initial only after you have had sufficient time to read and understand the information.
Cost of Educational Program
Total charges for the program for students completing on-time in 2021: \$85,268. Additional charges may be incurred if the program is not completed on-time.
Total charges for the program for students completing on-time in 2022: \$89,532. Additional charges may be incurred if the program is not completed on-time.
Student's Initials:Date: Initial only after you have had sufficient time to read and understand the information.



Federal Student Loan Debt

Calendar Year(s)	Most recent three year cohort default rate, as reported by the United State Department of Educatio n.1	The percentage of enrolled students receiving federal student loans to pay for this program.	The average amount of federal student loan debt of graduates who took out federal student loans at this institution.	The percentage of graduates who took out federal student loans to pay for this program.
2021	0.1%	43%	\$62,530	51%
2022	0%	45%	\$60,082	46%

2022	0%	45%	\$60,082	46%
the percentage of	f this school's students w	ho were more than	270 days (9 months) behind o	whort Default Rate (CDR). It shows on their federal student loans within the U.S. Department of Education.
nis fact sheet is file	r you have had sufficieed with the Bureau for Priv , placement rates, startin	vate Postsecondary	•	on. or information you may have relating fact sheet contains the information
be directed to the	Bureau for Private Postse	econdary Education		ly answered by the institution may Suite 400, Sacramento, CA 95833,
Student Name - F	rint .			
Student Signature			Date	
20				
Jeff Dayton-	Johnson		1 <u>1/19/2023</u>	

School Official	Date	
		Page 7 of 9
		i aye i Ui 3



Definitions

- "Number of Students Who Began the Program" means the number of students who began a program who were scheduled to complete the program within 100% of the published program length within the reporting calendar year and excludes all students who cancelled during the cancellation period.
- "Students Available for Graduation" is the number of students who began the program minus the number of students who have died, been incarcerated, or been called to active military duty.
- "Number of On-time Graduates" is the number of students who completed the program within 100% of the published program length within the reporting calendar year.
- "On-time Completion Rate" is the number of on-time graduates divided by the number of students available for graduation.
- "150% Graduates" is the number of students who completed the program within 150% of the program length (includes on-time graduates).
- "150% Completion Rate" is the number of students who completed the program in the reported calendar year within 150% of the published program length, including on-time graduates, divided by the number of students available for graduation.
- "Graduates Available for Employment" means the number of graduates minus the number of graduates unavailable for employment.
- "Graduates Unavailable for Employment" means the graduates who, after graduation, die, become incarcerated, are
 called to active military duty, are international students that leave the United States or do not have a visa allowing
 employment in the United States, or are continuing their education in an accredited or bureau-approved
 postsecondary institution.
- "Graduates Employed in the Field" means graduates who beginning within six months after a student completes the
 applicable educational program are gainfully employed, whose employment has been reported, and for whom the
 institution has documented verification of employment. For occupations for which the state requires passing an
 examination, the six months period begins after the announcement of the examination results for the first examination
 available after a student completes an applicable educational program.
- "Placement Rate Employed in the Field" is calculated by dividing the number of graduates gainfully employed in the field by the number of graduates available for employment.
- "Number of Graduates Taking Exam" is the number of graduates who took the first available exam in the reported calendar year.



- student completed a program.
- "Passage Rate" is calculated by dividing the number of graduates who passed the exam by the number of graduates who took the reported licensing exam.
- "Number Who Passed First Available Exam" is the number of graduates who took and passed the first available licensing exam after completing the program.
- "Salary" is as reported by graduate or graduate's employer.
- "No Salary Information Reported" is the number of graduates for whom, after making reasonable attempts, the school was not able to obtain salary information.

STUDENT'S RIGHT TO CANCEL

STUDENT'S RIGHT TO CANCEL

Students have the right to cancel their enrollment without any penalty or obligations and receive a full refund of charges paid through attendance at the first class session, or the seventh day after enrollment, whichever is later. After the end of the cancellation period, you also have the right to stop school at any time; and you have the right to receive a pro rata refund if you have completed 60 per cent or less of the scheduled days in the current payment period in your program through the last day of attendance.

A student who wishes to withdraw from the Middlebury Institute for academic or personal reasons may petition to do so at any time before the end of any semester. The petition may be obtained from the Records Office. Any refund of tuition will be based on the date of withdrawal. If you are using federal student financial aid funds to pay any portion of your tuition, you are only entitled to a refund of moneys not paid from federal student financial aid program funds. Cancellation shall occur when the student gives a dated, written notice of cancellation to MIIS. The written notice of cancellation, if sent by mail, is effective when deposited in the mail, properly addressed with postage prepaid, and does not require any particular form, so long as it is signed and dated. The student should keep proof of delivery from the post office until any tuition refund is received. If you are using federal student financial aid funds to pay any portion of your tuition, you are only entitled to a refund of moneys not paid from federal student financial aid program funds.

For the purpose of determining a refund under this section, a student shall be deemed to have withdrawn from a program of instruction when any of the following occurs:

- The student notifies the institution of the student's withdrawal or as of the date of the student's withdrawal, whichever is later.
- The institution terminates the student's enrollment for failure to maintain satisfactory progress; failure to abide by the rules and regulations of the institution; absences in excess of maximum set forth by the institution; and/or failure to meet financial obligations to the School.

NOTICE: YOU MAY ASSERT AGAINST THE HOLDER OF THE PROMISSORY NOTE YOU SIGNED IN ORDER TO FINANCE THE COST OF THE EDUCATIONAL PROGRAM ALL OF THE CLAIMS AND DEFENSES THAT YOU COULD ASSERT AGAINST THIS INSTITUTION, UP TO THE AMOUNT YOU HAVE ALREADY PAID UNDER THE PROMISSORY NOTE.

SCHOOL PERFORMANCE FACT SHEET CALENDAR YEARS 2021 & 2022

Master of Arts, International Environmental Policy 4 semesters

On-Time Completion Rates (Graduation Rates)

Includes data for the two calendar years prior to reporting.

Calendar Year	Number of Students Who Began the Program	Students Available for Graduation	Number of On- Time Graduates	On-Time Completion Rate
2021	24	24	20	80%
2022	44	44	40	91%

Student's Initials:	Date:		
Initial only after you	have had sufficient	time to read and u	nderstand the information.

Job Placement Rates (includes data for the two calendar years prior to reporting)

Calendar Year	Number of Students Who Began Program	Number of Graduates	Graduates Available for Employment	Graduates Employed in the Field	Placement Rate % Employed in the Field
2021	24	24	24	0	0
2022	44	41	41	0	0

You may obtain from the institution a list of the employment positions determined to be in the field for which a student received education and training by contacting your academic advisor or a campus staff member.

Gainfully Employed Categories (includes data for the two calendar years prior to reporting)

Part-Time vs. Full-Time Employment

Calendar Year	Graduate Employed in the Field 20-29 Hours Per Week	Graduates Employed in the Field at Least 30 Hours Per Week	Total Graduates Employed in the Field
2021	0	0	0
2022	0	0	0

Single Position vs. Concurrent Aggregated Position

Calendar Year	Graduates Employed in the Field in a Single Position	Graduates Employed in the Field in Concurrent Aggregated Positions	Total Graduates Employed in the Field
2021	0	0	0
2022	0	0	0



Self-Employed / Freelance Position

Calendar Year	Graduates Employed who are Self-	Total Graduates
	Employed or Working Freelance	Employed in the Field
2021	0	0
2022	0	0

Institutional Employment

Calendar Year	Graduates Employed in the Field who are Employed by the Institution, an Employer Owned by the Institution, or an Employer who Shares Ownership with the Institution.	Total Graduates Employed in the Field
2021	0	0
2022	0	0

Student's Initials:	Date:		
Initial only after you	have had sufficient t	time to read and underst	and the information.

License Examination Passage Rates (includes data for the two calendar years prior to reporting)

Calendar Year	Number of Graduates in Calendar Year	Number of Graduates Taking Exam	Number Who Passed First Available Exam	Number Who Failed First Available Exam	Passage Rate
2021	0	0	0	0	N/A
2022	0	0	0	0	N/A

Licensure examination passage data is not available from the state agency administering the examination.	We are
unable to collect data from # graduates.	

Student's Initials:	Date:	
Initial only after yo	ou have had sufficient time	to read and understand the information.

Salary and Wage Information (includes data for the two calendar years prior to reporting)

Annual salary and wages reported for graduates employed in the field.

Calendar Year	Graduates Available for Employment	Graduates Employed in Field	\$20,001 - \$25,000	•	•		No Salary Information Reported
2021	0	0	0	0	0	0	0
2022	0	0	0	0	0	0	0

A list of sources used to substantiate salary disclosures is available from the school by contacting your academic advisor or a campus staff member.

Student's Initials:Date: Initial only after you have had sufficient time to read and understand the information.
Cost of Educational Program
Total charges for the program for students completing on-time in 2021: \$85,268. Additional charges may be incurred if the program is not completed on-time.
Total charges for the program for students completing on-time in 2022: \$89,532. Additional charges may be incurred if the program is not completed on-time.
Student's Initials:Date: Initial only after you have had sufficient time to read and understand the information.




Federal Student Loan Debt

Calendar Year(s)	Most recent three year cohort default rate, as reported by the United State Department of Educatio n.1	The percentage of enrolled students receiving federal student loans to pay for this program.	The average amount of federal student loan debt of graduates who took out federal student loans at this institution.	The percentage of graduates who took out federal student loans to pay for this program.
2021	0.1%	43%	\$62,530	51%
2022	0%	45%	\$61,932	61%

	2022	0%	45%	\$61,932	61%
	the percentage of	f this school's students wh	o were more than 270 o	days (9 months) behind	phort Default Rate (CDR). It shows on their federal student loans withir he U.S. Department of Education.
)	is fact sheet is file	r you have had sufficien d with the Bureau for Priva placement rates, starting	ite Postsecondary Educ	cation. Regardless of any	on. y information you may have relating fact sheet contains the information
)(e directed to the E	•	condary Education at 2	535 Capitol Oaks Drive,	ily answered by the institution may Suite 400, Sacramento, CA 95833
	Student Name - Pr	rint			
	Student Signature			Date	
	20				
	Jeff Dayton-J	Johnson		1 <u>1/19/2023</u>	

School Official	Date	
		Page 7 of 9
		i aye i Ui 3



Definitions

- "Number of Students Who Began the Program" means the number of students who began a program who were scheduled to complete the program within 100% of the published program length within the reporting calendar year and excludes all students who cancelled during the cancellation period.
- "Students Available for Graduation" is the number of students who began the program minus the number of students who have died, been incarcerated, or been called to active military duty.
- "Number of On-time Graduates" is the number of students who completed the program within 100% of the published program length within the reporting calendar year.
- "On-time Completion Rate" is the number of on-time graduates divided by the number of students available for graduation.
- "150% Graduates" is the number of students who completed the program within 150% of the program length (includes on-time graduates).
- "150% Completion Rate" is the number of students who completed the program in the reported calendar year within 150% of the published program length, including on-time graduates, divided by the number of students available for graduation.
- "Graduates Available for Employment" means the number of graduates minus the number of graduates unavailable for employment.
- "Graduates Unavailable for Employment" means the graduates who, after graduation, die, become incarcerated, are
 called to active military duty, are international students that leave the United States or do not have a visa allowing
 employment in the United States, or are continuing their education in an accredited or bureau-approved
 postsecondary institution.
- "Graduates Employed in the Field" means graduates who beginning within six months after a student completes the
 applicable educational program are gainfully employed, whose employment has been reported, and for whom the
 institution has documented verification of employment. For occupations for which the state requires passing an
 examination, the six months period begins after the announcement of the examination results for the first examination
 available after a student completes an applicable educational program.
- "Placement Rate Employed in the Field" is calculated by dividing the number of graduates gainfully employed in the field by the number of graduates available for employment.
- "Number of Graduates Taking Exam" is the number of graduates who took the first available exam in the reported calendar year.



- student completed a program.
- "Passage Rate" is calculated by dividing the number of graduates who passed the exam by the number of graduates who took the reported licensing exam.
- "Number Who Passed First Available Exam" is the number of graduates who took and passed the first available licensing exam after completing the program.
- "Salary" is as reported by graduate or graduate's employer.
- "No Salary Information Reported" is the number of graduates for whom, after making reasonable attempts, the school was not able to obtain salary information.

STUDENT'S RIGHT TO CANCEL

STUDENT'S RIGHT TO CANCEL

Students have the right to cancel their enrollment without any penalty or obligations and receive a full refund of charges paid through attendance at the first class session, or the seventh day after enrollment, whichever is later. After the end of the cancellation period, you also have the right to stop school at any time; and you have the right to receive a pro rata refund if you have completed 60 per cent or less of the scheduled days in the current payment period in your program through the last day of attendance.

A student who wishes to withdraw from the Middlebury Institute for academic or personal reasons may petition to do so at any time before the end of any semester. The petition may be obtained from the Records Office. Any refund of tuition will be based on the date of withdrawal. If you are using federal student financial aid funds to pay any portion of your tuition, you are only entitled to a refund of moneys not paid from federal student financial aid program funds. Cancellation shall occur when the student gives a dated, written notice of cancellation to MIIS. The written notice of cancellation, if sent by mail, is effective when deposited in the mail, properly addressed with postage prepaid, and does not require any particular form, so long as it is signed and dated. The student should keep proof of delivery from the post office until any tuition refund is received. If you are using federal student financial aid funds to pay any portion of your tuition, you are only entitled to a refund of moneys not paid from federal student financial aid program funds.

For the purpose of determining a refund under this section, a student shall be deemed to have withdrawn from a program of instruction when any of the following occurs:

- The student notifies the institution of the student's withdrawal or as of the date of the student's withdrawal, whichever is later.
- The institution terminates the student's enrollment for failure to maintain satisfactory progress; failure to abide by the rules and regulations of the institution; absences in excess of maximum set forth by the institution; and/or failure to meet financial obligations to the School.

NOTICE: YOU MAY ASSERT AGAINST THE HOLDER OF THE PROMISSORY NOTE YOU SIGNED IN ORDER TO FINANCE THE COST OF THE EDUCATIONAL PROGRAM ALL OF THE CLAIMS AND DEFENSES THAT YOU COULD ASSERT AGAINST THIS INSTITUTION, UP TO THE AMOUNT YOU HAVE ALREADY PAID UNDER THE PROMISSORY NOTE.

SCHOOL PERFORMANCE FACT SHEET CALENDAR YEARS 2021 & 2022

Certificate, Intercultural
Competence
1 semester

On-Time Completion Rates (Graduation Rates)

Includes data for the two calendar years prior to reporting.

Calendar	Number of Students	Students	Number of On-	On-Time
Year	Who Began the	Available for	Time	Completion Rate
	Program	Graduation	Graduates	
2021	0	0	0	0%
2022	0	0	0	0%

Student's Initials:	_Date:
Initial only after you have ha	ad sufficient time to read and understand the information.

Job Placement Rates (includes data for the two calendar years prior to reporting)

Calendar	Number of	Number of	Graduates	Graduates	Placement Rate %
Year	Students	Graduates	Available for	Employed in the	Employed in the
	Who		Employment	Field	Field
	Began				
	Program				
2021	0	0	0	0	0
2022	0	0	0	0	0

You may obtain from the institution a list of the employment positions determined to be in the field for which a student received education and training by contacting your academic advisor or a campus staff member.

Gainfully Employed Categories (includes data for the two calendar years prior to reporting)

Part-Time vs. Full-Time Employment

Calendar Year	Graduate Employed in the Field 20-29 Hours Per Week	Graduates Employed in the Field at Least 30 Hours Per Week	Total Graduates Employed in the Field
2021	0	0	0
2022	0	0	0

Single Position vs. Concurrent Aggregated Position

Calendar Year	Graduates Employed in the Field in a Single Position	Graduates Employed in the Field in Concurrent Aggregated Positions	Total Graduates Employed in the Field
2021	0	0	0
2022	0	0	0



Self-Employed / Freelance Position

Calendar Year	Graduates Employed who are Self-	Total Graduates
	Employed or Working Freelance	Employed in the Field
2021	0	0
2022	0	0

Institutional Employment

Calendar Year	Graduates Employed in the Field who are Employed by the Institution, an Employer Owned by the Institution, or an Employer who Shares Ownership with the Institution.	Total Graduates Employed in the Field
2021	0	0
2022	0	0

Student's Initials	:Date:	
Initial only after y	ou have had suff	ficient time to read and understand the information.

License Examination Passage Rates (includes data for the two calendar years prior to reporting)

Calendar Year	Number of Graduates in Calendar Year	Number of Graduates Taking Exam	Number Who Passed First Available Exam	Number Who Failed First Available Exam	Passage Rate
2021	0	0	0	0	N/A
2022	0	0	0	0	N/A

	Licensure examination passage data is	s not available from	the state agency a	administering the	examination. \	We are
ı	unable to collect data from # graduates	S .				

Student's Initials:	Date:	
Initial only after yo	ou have had sufficient time	to read and understand the information.

Salary and Wage Information (includes data for the two calendar years prior to reporting)

Annual salary and wages reported for graduates employed in the field.

Calendar Year	Graduates Available for Employment	Graduates Employed in Field	\$20,001 - \$25,000	•	•	. ,	No Salary Information Reported
2021	0	0	0	0	0	0	0
2022	0	0	0	0	0	0	0

A list of sources used to substantiate salary disclosures is available from the school by contacting your academic advisor or a campus staff member.

Student's Initials:Date: Initial only after you have had sufficient time to read and understand the information.
0 ((5) (1)
Cost of Educational Program
Total charges for the program for students completing on-time in 2021: \$21,317. Additional charges may be incurred if the program is not completed on-time.
Total charges for the program for students completing on-time in 2022: \$22,383. Additional charges may be incurred if the program is not completed on-time.
Student's Initials:Date: Initial only after you have had sufficient time to read and understand the information.



Federal Student Loan Debt

Calendar Year(s)	Most recent three year cohort default rate, as reported by the United State Department of Educatio n.1	The percentage of enrolled students receiving federal student loans to pay for this program.	The average amount of federal student loan debt of graduates who took out federal student loans at this institution.	The percentage of graduates who took out federal student loans to pay for this program.
2021	0.1%	n/a	n/a	n/a
2022	0%	n/a	n/a	n/a

Student Name - Print Student Signature Jeff Dayton-Johnson School Official	Date 11/19/2023
	Date
	Date
Student Name - Print	
Any questions a student may have regarding this fact sheet that be directed to the Bureau for Private Postsecondary Education a vww.bppe.ca.gov, toll-free telephone number (888) 370-7589 or	at 2535 Capitol Oaks Drive, Suite 400, Sacramento, CA 95833,
This fact sheet is filed with the Bureau for Private Postseconda elating to completion rates, placement rates, starting salaries, information as calculated pursuant to state law.	
Student's Initials:Date: Initial only after you have had sufficient time to read and or	understand the information.
three years of when the first payment was due. This is the mos	70 days (9 months) behind on their federal student loans within
1The percentage of students who defaulted on their federal stu	udent loans is called the Cohort Default Rate (CDR). It shows



Definitions

- "Number of Students Who Began the Program" means the number of students who began a program who were scheduled to complete the program within 100% of the published program length within the reporting calendar year and excludes all students who cancelled during the cancellation period.
- "Students Available for Graduation" is the number of students who began the program minus the number of students who have died, been incarcerated, or been called to active military duty.
- "Number of On-time Graduates" is the number of students who completed the program within 100% of the published program length within the reporting calendar year.
- "On-time Completion Rate" is the number of on-time graduates divided by the number of students available for graduation.
- "150% Graduates" is the number of students who completed the program within 150% of the program length (includes on-time graduates).
- "150% Completion Rate" is the number of students who completed the program in the reported calendar year within 150% of the published program length, including on-time graduates, divided by the number of students available for graduation.
- "Graduates Available for Employment" means the number of graduates minus the number of graduates unavailable for employment.
- "Graduates Unavailable for Employment" means the graduates who, after graduation, die, become incarcerated, are
 called to active military duty, are international students that leave the United States or do not have a visa allowing
 employment in the United States, or are continuing their education in an accredited or bureau-approved
 postsecondary institution.
- "Graduates Employed in the Field" means graduates who beginning within six months after a student completes the
 applicable educational program are gainfully employed, whose employment has been reported, and for whom the
 institution has documented verification of employment. For occupations for which the state requires passing an
 examination, the six months period begins after the announcement of the examination results for the first examination
 available after a student completes an applicable educational program.
- "Placement Rate Employed in the Field" is calculated by dividing the number of graduates gainfully employed in the field by the number of graduates available for employment.
- "Number of Graduates Taking Exam" is the number of graduates who took the first available exam in the reported calendar year.



- student completed a program.
- "Passage Rate" is calculated by dividing the number of graduates who passed the exam by the number of graduates who took the reported licensing exam.
- "Number Who Passed First Available Exam" is the number of graduates who took and passed the first available licensing exam after completing the program.
- "Salary" is as reported by graduate or graduate's employer.
- "No Salary Information Reported" is the number of graduates for whom, after making reasonable attempts, the school was not able to obtain salary information.

STUDENT'S RIGHT TO CANCEL

STUDENT'S RIGHT TO CANCEL

Students have the right to cancel their enrollment without any penalty or obligations and receive a full refund of charges paid through attendance at the first class session, or the seventh day after enrollment, whichever is later. After the end of the cancellation period, you also have the right to stop school at any time; and you have the right to receive a pro rata refund if you have completed 60 per cent or less of the scheduled days in the current payment period in your program through the last day of attendance.

A student who wishes to withdraw from the Middlebury Institute for academic or personal reasons may petition to do so at any time before the end of any semester. The petition may be obtained from the Records Office. Any refund of tuition will be based on the date of withdrawal. If you are using federal student financial aid funds to pay any portion of your tuition, you are only entitled to a refund of moneys not paid from federal student financial aid program funds. Cancellation shall occur when the student gives a dated, written notice of cancellation to MIIS. The written notice of cancellation, if sent by mail, is effective when deposited in the mail, properly addressed with postage prepaid, and does not require any particular form, so long as it is signed and dated. The student should keep proof of delivery from the post office until any tuition refund is received. If you are using federal student financial aid funds to pay any portion of your tuition, you are only entitled to a refund of moneys not paid from federal student financial aid program funds.

For the purpose of determining a refund under this section, a student shall be deemed to have withdrawn from a program of instruction when any of the following occurs:

- The student notifies the institution of the student's withdrawal or as of the date of the student's withdrawal, whichever is later.
- The institution terminates the student's enrollment for failure to maintain satisfactory progress; failure to abide by the rules and regulations of the institution; absences in excess of maximum set forth by the institution; and/or failure to meet financial obligations to the School.

NOTICE: YOU MAY ASSERT AGAINST THE HOLDER OF THE PROMISSORY NOTE YOU SIGNED IN ORDER TO FINANCE THE COST OF THE EDUCATIONAL PROGRAM ALL OF THE CLAIMS AND DEFENSES THAT YOU COULD ASSERT AGAINST THIS INSTITUTION, UP TO THE AMOUNT YOU HAVE ALREADY PAID UNDER THE PROMISSORY NOTE

SCHOOL PERFORMANCE FACT SHEET CALENDAR YEARS 2021 & 2022

Master of Arts, International Policy and Development 3 semesters

On-Time Completion Rates (Graduation Rates)

Includes data for the two calendar years prior to reporting.

Calendar	Number of Students	Students	Number of On-	On-Time
Year	Who Began the	Available for	Time	Completion Rate
	Program	Graduation	Graduates	
2021	28	28	20	71%
2022	32	32	2	6%

Student's Initials	:Date:		
Initial only after v	ou have had sufficient	time to read and	understand the information.

Job Placement Rates (includes data for the two calendar years prior to reporting)

Calendar	Number of	Number of	Graduates	Graduates	Placement Rate %
Year	Students Who	Graduates	Available for Employment	Employed in the Field	Employed in the Field
	Began				
	Program				
2021	28	28	28	0	0
2022	32	30	30	0	0

You may obtain from the institution a list of the employment positions determined to be in the field for which a student received education and training by contacting your academic advisor or a campus staff member.

Gainfully Employed Categories (includes data for the two calendar years prior to reporting)

Part-Time vs. Full-Time Employment

Calendar Year	Graduate Employed in the Field 20-29 Hours Per Week	Graduates Employed in the Field at Least 30 Hours Per Week	Total Graduates Employed in the Field
2021	0	0	0
2022	0	0	0

Single Position vs. Concurrent Aggregated Position

Calendar Year	Graduates Employed in the Field in a Single Position	Graduates Employed in the Field in Concurrent Aggregated Positions	Total Graduates Employed in the Field
2021	0	0	0
2022	0	0	0



Self-Employed / Freelance Position

Calendar Year	Graduates Employed who are Self-	Total Graduates
	Employed or Working Freelance	Employed in the Field
2021	0	0
2022	0	0

Institutional Employment

Calendar Year	Graduates Employed in the Field who are Employed by the Institution, an Employer Owned by the Institution, or an Employer who Shares Ownership with the Institution.	Total Graduates Employed in the Field
2021	0	0
2022	0	0

Student's Initials:	Date:		
Initial only after you l	nave had sufficient t	time to read and understand the information	n.

License Examination Passage Rates (includes data for the two calendar years prior to reporting)

Calendar Year	Number of Graduates in Calendar Year	Number of Graduates Taking Exam	Number Who Passed First Available Exam	Number Who Failed First Available Exam	Passage Rate
2021	0	0	0	0	N/A
2022	0	0	0	0	N/A

	Licensure examination passage data is	s not available from	the state agency a	administering the	examination. \	We are
ı	unable to collect data from # graduates	S .				

Student's Initials:	Date:	
Initial only after yo	ou have had sufficient time	to read and understand the information.

Salary and Wage Information (includes data for the two calendar years prior to reporting)

Annual salary and wages reported for graduates employed in the field.

	, ,		. ,				
Calendar	Graduates	Graduates	\$20,001	\$35,001	\$40,001	\$45,001	No Salary
Year	Available for	Employed in	-	-	-	-	Information
	Employment	Field	\$25,000	\$40,000	\$45,000	\$50,000	Reported
2021	0	0	0	0	0	0	0
2022	0	0	0	0	0	0	0

A list of sources used to substantiate salary disclosures is available from the school by contacting your academic advisor or a campus staff member.

Student's Initials:Date: Initial only after you have had sufficient time to read and understand the information.
Cost of Educational Program
Total charges for the program for students completing on-time in 2021: \$85,268. Additional charges may be incurred if the program is not completed on-time.
Total charges for the program for students completing on-time in 2022: \$60,766. Additional charges may be incurred if the program is not completed on-time.
Student's Initials:Date: Initial only after you have had sufficient time to read and understand the information.



Federal Student Loan Debt

Calendar Year(s)	Most recent three year cohort default rate, as reported by the United State Department of Educatio n.1	The percentage of enrolled students receiving federal student loans to pay for this program.	The average amount of federal student loan debt of graduates who took out federal student loans at this institution.	The percentage of graduates who took out federal student loans to pay for this program.
2020	0.1%	43%	\$62,530	51%
2021	0%	45%	\$67,560	58%

¹The percentage of students who defaulted on their federal student loans is called the Cohort Default Rate (CDR). It shows

		270 days (9 months) behind on their federal student loost recent CDR reported by the U.S. Department of E	
Student's Initials: Initial only after you have	Date:e had sufficient time to read and	d understand the information.	
	placement rates, starting salarie	dary Education. Regardless of any information you s, or license exam passage rates, this fact sheet co	-
be directed to the Bureau for	• •	nat have not been satisfactorily answered by the insti- at 2535 Capitol Oaks Drive, Suite 400, Sacramento, or by fax (916) 263-1897.	•
Student Name - Print			
Student Signature		Date	
30			
Jeff Dayton-Johnson		11/19/2023	
	School Official	Date	



Definitions

- "Number of Students Who Began the Program" means the number of students who began a program who were scheduled to complete the program within 100% of the published program length within the reporting calendar year and excludes all students who cancelled during the cancellation period.
- "Students Available for Graduation" is the number of students who began the program minus the number of students who have died, been incarcerated, or been called to active military duty.
- "Number of On-time Graduates" is the number of students who completed the program within 100% of the published program length within the reporting calendar year.
- "On-time Completion Rate" is the number of on-time graduates divided by the number of students available for graduation.
- "150% Graduates" is the number of students who completed the program within 150% of the program length (includes on-time graduates).
- "150% Completion Rate" is the number of students who completed the program in the reported calendar year within 150% of the published program length, including on-time graduates, divided by the number of students available for graduation.
- "Graduates Available for Employment" means the number of graduates minus the number of graduates unavailable for employment.
- "Graduates Unavailable for Employment" means the graduates who, after graduation, die, become incarcerated, are
 called to active military duty, are international students that leave the United States or do not have a visa allowing
 employment in the United States, or are continuing their education in an accredited or bureau-approved
 postsecondary institution.
- "Graduates Employed in the Field" means graduates who beginning within six months after a student completes the
 applicable educational program are gainfully employed, whose employment has been reported, and for whom the
 institution has documented verification of employment. For occupations for which the state requires passing an
 examination, the six months period begins after the announcement of the examination results for the first examination
 available after a student completes an applicable educational program.
- "Placement Rate Employed in the Field" is calculated by dividing the number of graduates gainfully employed in the field by the number of graduates available for employment.
- "Number of Graduates Taking Exam" is the number of graduates who took the first available exam in the reported calendar year.



- student completed a program.
- "Passage Rate" is calculated by dividing the number of graduates who passed the exam by the number of graduates who took the reported licensing exam.
- "Number Who Passed First Available Exam" is the number of graduates who took and passed the first available licensing exam after completing the program.
- "Salary" is as reported by graduate or graduate's employer.
- "No Salary Information Reported" is the number of graduates for whom, after making reasonable attempts, the school was not able to obtain salary information.

STUDENT'S RIGHT TO CANCEL

STUDENT'S RIGHT TO CANCEL

Students have the right to cancel their enrollment without any penalty or obligations and receive a full refund of charges paid through attendance at the first class session, or the seventh day after enrollment, whichever is later. After the end of the cancellation period, you also have the right to stop school at any time; and you have the right to receive a pro rata refund if you have completed 60 per cent or less of the scheduled days in the current payment period in your program through the last day of attendance.

A student who wishes to withdraw from the Middlebury Institute for academic or personal reasons may petition to do so at any time before the end of any semester. The petition may be obtained from the Records Office. Any refund of tuition will be based on the date of withdrawal. If you are using federal student financial aid funds to pay any portion of your tuition, you are only entitled to a refund of moneys not paid from federal student financial aid program funds. Cancellation shall occur when the student gives a dated, written notice of cancellation to MIIS. The written notice of cancellation, if sent by mail, is effective when deposited in the mail, properly addressed with postage prepaid, and does not require any particular form, so long as it is signed and dated. The student should keep proof of delivery from the post office until any tuition refund is received. If you are using federal student financial aid funds to pay any portion of your tuition, you are only entitled to a refund of moneys not paid from federal student financial aid program funds.

For the purpose of determining a refund under this section, a student shall be deemed to have withdrawn from a program of instruction when any of the following occurs:

- The student notifies the institution of the student's withdrawal or as of the date of the student's withdrawal, whichever is later.
- The institution terminates the student's enrollment for failure to maintain satisfactory progress; failure to abide by the rules and regulations of the institution; absences in excess of maximum set forth by the institution; and/or failure to meet financial obligations to the School.

NOTICE: YOU MAY ASSERT AGAINST THE HOLDER OF THE PROMISSORY NOTE YOU SIGNED IN ORDER TO FINANCE THE COST OF THE EDUCATIONAL PROGRAM ALL OF THE CLAIMS AND DEFENSES THAT YOU COULD ASSERT AGAINST THIS INSTITUTION, UP TO THE AMOUNT YOU HAVE ALREADY PAID UNDER THE PROMISSORY NOTE.

SCHOOL PERFORMANCE FACT SHEET CALENDAR YEARS 2021 & 2022

Joint Master of Arts, International Policy & Development and International Trade and Economic Diplomacy 4 semesters

On-Time Completion Rates (Graduation Rates)

Includes data for the two calendar years prior to reporting.

Calendar Year	Number of Students Who Began the Program	Students Available for Graduation	Number of On- Time Graduates	On-Time Completion Rate
2021	0	0	0	0%
2022	5	5	2	40%

Student's Initials:	_Date:
Initial only after you have ha	ad sufficient time to read and understand the information.

Job Placement Rates (includes data for the two calendar years prior to reporting)

Calendar Year	Number of Students Who Began Program	Number of Graduates	Graduates Available for Employment	Graduates Employed in the Field	Placement Rate % Employed in the Field
2021	0	0	0	0	0
2022	5	4	4	0	0

You may obtain from the institution a list of the employment positions determined to be in the field for which a student received education and training by contacting your academic advisor or a campus staff member.

Gainfully Employed Categories (includes data for the two calendar years prior to reporting)

Part-Time vs. Full-Time Employment

		_	
Calendar Year	Graduate Employed	Graduates Employed in the	Total Graduates
	in the Field	Field at Least 30 Hours Per	Employed in the
	20-29 Hours Per	Week	Field
	Week		
2021	0	0	0
2022	0	0	0

Single Position vs. Concurrent Aggregated Position

Calendar Year	Graduates Employed in the Field in a Single Position	Graduates Employed in the Field in Concurrent Aggregated Positions	Total Graduates Employed in the Field
2021	0	0	0
2022	0	0	0



Self-Employed / Freelance Position

Calendar Year	Graduates Employed who are Self-	Total Graduates
	Employed or Working Freelance	Employed in the Field
2021	0	0
2022	0	0

Institutional Employment

Calendar Year	Graduates Employed in the Field who are Employed by the Institution, an Employer Owned by the Institution, or an Employer who Shares Ownership with the Institution.	Total Graduates Employed in the Field
2021	0	0
2022	0	0

Student's Initials	:Date:	
Initial only after y	ou have had suff	ficient time to read and understand the information.

License Examination Passage Rates (includes data for the two calendar years prior to reporting)

Calendar Year	Number of Graduates in Calendar Year	Number of Graduates Taking Exam	Number Who Passed First Available Exam	Number Who Failed First Available Exam	Passage Rate
2021	0	0	0	0	N/A
2022	0	0	0	0	N/A

	Licensure examination passage data is	s not available from	the state agency a	administering the	examination. \	We are
ı	unable to collect data from # graduates	S .				

Student's Initials:	Date:	
Initial only after yo	ou have had sufficient time	to read and understand the information.

Salary and Wage Information (includes data for the two calendar years prior to reporting)

Annual salary and wages reported for graduates employed in the field.

Calendar Year	Graduates Available for Employment	Graduates Employed in Field	\$20,001 - \$25,000	•	•		No Salary Information Reported
2021	0	0	0	0	0	0	0
2022	0	0	0	0	0	0	0

A list of sources used to substantiate salary disclosures is available from the school by contacting your academic advisor or a campus staff member.

Student's Initials:Date:Date:Initial only after you have had sufficient time to read and understand the information.
Cost of Educational Program
Total charges for the program for students completing on-time in 2021: \$85,268. Additional charges may be incurred if the program is not completed on-time.
Total charges for the program for students completing on-time in 2022: \$89,532. Additional charges may be incurred if the program is not completed on-time.
Student's Initials:Date: Initial only after you have had sufficient time to read and understand the information.




Federal Student Loan Debt

Calendar Year(s)	Most recent three year cohort default rate, as reported by the United State Department of Educatio n.1	The percentage of enrolled students receiving federal student loans to pay for this program.	The average amount of federal student loan debt of graduates who took out federal student loans at this institution.	The percentage of graduates who took out federal student loans to pay for this program.
2021	0.1%	43%	\$62,530	51%
2022	0%	45%	\$60,082	46%

2022			, , , , , ,	
the percentage o	of this school's students wh	o were more than 270 o	days (9 months) behind o	phort Default Rate (CDR). It shows on their federal student loans within the U.S. Department of Education.
his fact sheet is file	er you have had sufficiented with the Bureau for Private, placement rates, starting	ate Postsecondary Educ	cation. Regardless of any	on. y information you may have relating fact sheet contains the information
be directed to the		condary Education at 25	535 Capitol Oaks Drive,	ily answered by the institution may Suite 400, Sacramento, CA 95833,
Student Name - P	Print			
Student Signature)		Date	
20				
Jeff Dayton-	Johnson		1 <u>1/19/2023</u>	

School Official	Date	
		Page 7 of 9
		i aye i Ui 3



Definitions

- "Number of Students Who Began the Program" means the number of students who began a program who were scheduled to complete the program within 100% of the published program length within the reporting calendar year and excludes all students who cancelled during the cancellation period.
- "Students Available for Graduation" is the number of students who began the program minus the number of students who have died, been incarcerated, or been called to active military duty.
- "Number of On-time Graduates" is the number of students who completed the program within 100% of the published program length within the reporting calendar year.
- "On-time Completion Rate" is the number of on-time graduates divided by the number of students available for graduation.
- "150% Graduates" is the number of students who completed the program within 150% of the program length (includes on-time graduates).
- "150% Completion Rate" is the number of students who completed the program in the reported calendar year within 150% of the published program length, including on-time graduates, divided by the number of students available for graduation.
- "Graduates Available for Employment" means the number of graduates minus the number of graduates unavailable for employment.
- "Graduates Unavailable for Employment" means the graduates who, after graduation, die, become incarcerated, are
 called to active military duty, are international students that leave the United States or do not have a visa allowing
 employment in the United States, or are continuing their education in an accredited or bureau-approved
 postsecondary institution.
- "Graduates Employed in the Field" means graduates who beginning within six months after a student completes the
 applicable educational program are gainfully employed, whose employment has been reported, and for whom the
 institution has documented verification of employment. For occupations for which the state requires passing an
 examination, the six months period begins after the announcement of the examination results for the first examination
 available after a student completes an applicable educational program.
- "Placement Rate Employed in the Field" is calculated by dividing the number of graduates gainfully employed in the field by the number of graduates available for employment.
- "Number of Graduates Taking Exam" is the number of graduates who took the first available exam in the reported calendar year.



- student completed a program.
- "Passage Rate" is calculated by dividing the number of graduates who passed the exam by the number of graduates who took the reported licensing exam.
- "Number Who Passed First Available Exam" is the number of graduates who took and passed the first available licensing exam after completing the program.
- "Salary" is as reported by graduate or graduate's employer.
- "No Salary Information Reported" is the number of graduates for whom, after making reasonable attempts, the school was not able to obtain salary information.

STUDENT'S RIGHT TO CANCEL

STUDENT'S RIGHT TO CANCEL

Students have the right to cancel their enrollment without any penalty or obligations and receive a full refund of charges paid through attendance at the first class session, or the seventh day after enrollment, whichever is later. After the end of the cancellation period, you also have the right to stop school at any time; and you have the right to receive a pro rata refund if you have completed 60 per cent or less of the scheduled days in the current payment period in your program through the last day of attendance.

A student who wishes to withdraw from the Middlebury Institute for academic or personal reasons may petition to do so at any time before the end of any semester. The petition may be obtained from the Records Office. Any refund of tuition will be based on the date of withdrawal. If you are using federal student financial aid funds to pay any portion of your tuition, you are only entitled to a refund of moneys not paid from federal student financial aid program funds. Cancellation shall occur when the student gives a dated, written notice of cancellation to MIIS. The written notice of cancellation, if sent by mail, is effective when deposited in the mail, properly addressed with postage prepaid, and does not require any particular form, so long as it is signed and dated. The student should keep proof of delivery from the post office until any tuition refund is received. If you are using federal student financial aid funds to pay any portion of your tuition, you are only entitled to a refund of moneys not paid from federal student financial aid program funds.

For the purpose of determining a refund under this section, a student shall be deemed to have withdrawn from a program of instruction when any of the following occurs:

- The student notifies the institution of the student's withdrawal or as of the date of the student's withdrawal, whichever is later.
- The institution terminates the student's enrollment for failure to maintain satisfactory progress; failure to abide by the rules and regulations of the institution; absences in excess of maximum set forth by the institution; and/or failure to meet financial obligations to the School.

NOTICE: YOU MAY ASSERT AGAINST THE HOLDER OF THE PROMISSORY NOTE YOU SIGNED IN ORDER TO FINANCE THE COST OF THE EDUCATIONAL PROGRAM ALL OF THE CLAIMS AND DEFENSES THAT YOU COULD ASSERT AGAINST THIS INSTITUTION, UP TO THE AMOUNT YOU HAVE ALREADY PAID UNDER THE PROMISSORY NOTE.

SCHOOL PERFORMANCE FACT SHEET CALENDAR YEARS 2021 & 2022

Master of Arts, International Trade and Economic
Diplomacy
3 semesters

On-Time Completion Rates (Graduation Rates)

Includes data for the two calendar years prior to reporting.

	Calendar Year	Number of Students Who Began the Program	Students Available for Graduation	Number of On- Time Graduates	On-Time Completion Rate
•	2021	13	13	11	85%
	2022	5	5	5	100%

Student's Initi	als:	Date:
Initial only aft	er you have ha	d sufficient time to read and understand the information.

Job Placement Rates (includes data for the two calendar years prior to reporting)

Calendar	Number of	Number of	Graduates	Graduates	Placement Rate %
Year	Students Who	Graduates	Available for Employment	Employed in the Field	Employed in the Field
	Began			1 1010	
	Program				
2021	13	13	13	0	0
2022	5	5	5	0	0

You may obtain from the institution a list of the employment positions determined to be in the field for which a student received education and training by contacting your academic advisor or a campus staff member.

Gainfully Employed Categories (includes data for the two calendar years prior to reporting)

Part-Time vs. Full-Time Employment

Calendar Year	Graduate Employed in the Field 20-29 Hours Per Week	Graduates Employed in the Field at Least 30 Hours Per Week	Total Graduates Employed in the Field
2021	0	0	0
2022	0	0	0

Single Position vs. Concurrent Aggregated Position

Calendar Year	Graduates Employed in the Field in a Single Position	Graduates Employed in the Field in Concurrent Aggregated Positions	Total Graduates Employed in the Field
2021	0	0	0
2022	0	0	0



Self-Employed / Freelance Position

Calendar Year	Graduates Employed who are Self-	Total Graduates
	Employed or Working Freelance	Employed in the Field
2021	0	0
2022	0	0

Institutional Employment

Calendar Year	Graduates Employed in the Field who are Employed by the Institution, an Employer Owned by the Institution, or an Employer who Shares Ownership with the Institution.	Total Graduates Employed in the Field
2021	0	0
2022	0	0

Student's Initials	:Date:	
Initial only after y	ou have had suff	ficient time to read and understand the information.

License Examination Passage Rates (includes data for the two calendar years prior to reporting)

Calendar	Number of	Number of	Number Who	Number Who	Passage
Year	Graduates in	Graduates Taking Even	Passed First	Failed First	Rate
	Calendar Year	Taking Exam	Available Exam	Available Exam	
2021	0	0	0	0	N/A
2022	0	0	0	0	N/A

Licensure examination passage data is not available from the state agency administering the examination. We are unable to collect data from # graduates.

Student's Initials:	Date:	
Initial only after yo	ou have had sufficient t	time to read and understand the information

Salary and Wage Information (includes data for the two calendar years prior to reporting)

Annual salary and wages reported for graduates employed in the field.

	, ,		. ,				
Calendar	Graduates	Graduates	\$20,001	\$35,001	\$40,001	\$45,001	No Salary
Year	Available for	Employed in	-	-	-	-	Information
	Employment	Field	\$25,000	\$40,000	\$45,000	\$50,000	Reported
2021	0	0	0	0	0	0	0
2022	0	0	0	0	0	0	0

A list of sources used to substantiate salary disclosures is available from the school by contacting your academic advisor or a campus staff member.

Student's Initials:	Date:	_
Initial only after you have	had sufficient time to read a	and understand the information.
	Cost of Edu	icational Program
Total charges for the program program is not completed o	' '	-time in 2021: \$63,951. Additional charges may be incurred if the
Total charges for the program program is not completed o	. •	-time in 2022: \$60,766. Additional charges may be incurred if the
	Date: had sufficient time to read a	- and understand the information.



Federal Student Loan Debt

Calendar Year(s)	Most recent three year cohort default rate, as reported by the United State Department of Educatio n.1	The percentage of enrolled students in receiving federal student loans to pay for this program.	The average amount of federal student loan debt of graduates who took out federal student loans at this institution.	The percentage of graduates who took out federal student loans to pay for this program.
2021	0.1%	43%	\$62,350	51%
2022	0%	45%	\$54,306	30%
, ,				hort Default Rate (CDR). It shows on their federal student loans within

the percentage of this school's students w	vho were more than 270 d	nt loans is called the Conort Default Rate (CDR). It sr days (9 months) behind on their federal student loans w ecent CDR reported by the U.S. Department of Educati	/ithin
Student's Initials:Date: Initial only after you have had sufficie	ent time to read and und	derstand the information.	
	ites, starting salaries, or	Education. Regardless of any information you may have license exam passage rates, this fact sheet contains	
, ,	econdary Education at 25	ave not been satisfactorily answered by the institution 535 Capitol Oaks Drive, Suite 400, Sacramento, CA 95 fax (916) 263-1897.	•
Student Name - Print			
Student Signature		Date	
20			
Jeff Dayton-Johnson		11/19/2023	
School	Official	Date	



Definitions

- "Number of Students Who Began the Program" means the number of students who began a program who were scheduled to complete the program within 100% of the published program length within the reporting calendar year and excludes all students who cancelled during the cancellation period.
- "Students Available for Graduation" is the number of students who began the program minus the number of students who have died, been incarcerated, or been called to active military duty.
- "Number of On-time Graduates" is the number of students who completed the program within 100% of the published program length within the reporting calendar year.
- "On-time Completion Rate" is the number of on-time graduates divided by the number of students available for graduation.
- "150% Graduates" is the number of students who completed the program within 150% of the program length (includes on-time graduates).
- "150% Completion Rate" is the number of students who completed the program in the reported calendar year within 150% of the published program length, including on-time graduates, divided by the number of students available for graduation.
- "Graduates Available for Employment" means the number of graduates minus the number of graduates unavailable for employment.
- "Graduates Unavailable for Employment" means the graduates who, after graduation, die, become incarcerated, are
 called to active military duty, are international students that leave the United States or do not have a visa allowing
 employment in the United States, or are continuing their education in an accredited or bureau-approved
 postsecondary institution.
- "Graduates Employed in the Field" means graduates who beginning within six months after a student completes the
 applicable educational program are gainfully employed, whose employment has been reported, and for whom the
 institution has documented verification of employment. For occupations for which the state requires passing an
 examination, the six months period begins after the announcement of the examination results for the first examination
 available after a student completes an applicable educational program.
- "Placement Rate Employed in the Field" is calculated by dividing the number of graduates gainfully employed in the field by the number of graduates available for employment.
- "Number of Graduates Taking Exam" is the number of graduates who took the first available exam in the reported calendar year.



- student completed a program.
- "Passage Rate" is calculated by dividing the number of graduates who passed the exam by the number of graduates who took the reported licensing exam.
- "Number Who Passed First Available Exam" is the number of graduates who took and passed the first available licensing exam after completing the program.
- "Salary" is as reported by graduate or graduate's employer.
- "No Salary Information Reported" is the number of graduates for whom, after making reasonable attempts, the school was not able to obtain salary information.

STUDENT'S RIGHT TO CANCEL

STUDENT'S RIGHT TO CANCEL

Students have the right to cancel their enrollment without any penalty or obligations and receive a full refund of charges paid through attendance at the first class session, or the seventh day after enrollment, whichever is later. After the end of the cancellation period, you also have the right to stop school at any time; and you have the right to receive a pro rata refund if you have completed 60 per cent or less of the scheduled days in the current payment period in your program through the last day of attendance.

A student who wishes to withdraw from the Middlebury Institute for academic or personal reasons may petition to do so at any time before the end of any semester. The petition may be obtained from the Records Office. Any refund of tuition will be based on the date of withdrawal. If you are using federal student financial aid funds to pay any portion of your tuition, you are only entitled to a refund of moneys not paid from federal student financial aid program funds. Cancellation shall occur when the student gives a dated, written notice of cancellation to MIIS. The written notice of cancellation, if sent by mail, is effective when deposited in the mail, properly addressed with postage prepaid, and does not require any particular form, so long as it is signed and dated. The student should keep proof of delivery from the post office until any tuition refund is received. If you are using federal student financial aid funds to pay any portion of your tuition, you are only entitled to a refund of moneys not paid from federal student financial aid program funds.

For the purpose of determining a refund under this section, a student shall be deemed to have withdrawn from a program of instruction when any of the following occurs:

- The student notifies the institution of the student's withdrawal or as of the date of the student's withdrawal, whichever is later.
- The institution terminates the student's enrollment for failure to maintain satisfactory progress; failure to abide by the rules and regulations of the institution; absences in excess of maximum set forth by the institution; and/or failure to meet financial obligations to the School.

NOTICE: YOU MAY ASSERT AGAINST THE HOLDER OF THE PROMISSORY NOTE YOU SIGNED IN ORDER TO FINANCE THE COST OF THE EDUCATIONAL PROGRAM ALL OF THE CLAIMS AND DEFENSES THAT YOU COULD ASSERT AGAINST THIS INSTITUTION, UP TO THE AMOUNT YOU HAVE ALREADY PAID UNDER THE PROMISSORY NOTE.

SCHOOL PERFORMANCE FACT SHEET CALENDAR YEARS 2021 & 2022

Joint Master of Arts, International Trade & Economic Diplomacy and Master of Public Administration 4 semesters

On-Time Completion Rates (Graduation Rates)

Includes data for the two calendar years prior to reporting.

Calendar Year	Number of Students Who Began the Program	Students Available for Graduation	Number of On- Time Graduates	On-Time Completion Rate
2021	0	0	0	0%
2022	3	3	0	0%

Student's Initials:	Date:		
Initial only after yo	ou have had sufficie	nt time to read and understand the informa	tion.

Job Placement Rates (includes data for the two calendar years prior to reporting)

Calendar	Number of	Number of	Graduates	Graduates	Placement Rate %
Year	Students Who	Graduates	Available for Employment	Employed in the Field	Employed in the Field
	Began Program				
2021	0	0	0	0	0
2022	3	3	3	0	0

You may obtain from the institution a list of the employment positions determined to be in the field for which a student received education and training by contacting your academic advisor or a campus staff member.

Gainfully Employed Categories (includes data for the two calendar years prior to reporting)

Part-Time vs. Full-Time Employment

Calendar Year	Graduate Employed in the Field 20-29 Hours Per Week	Graduates Employed in the Field at Least 30 Hours Per Week	Total Graduates Employed in the Field
2021	0	0	0
2022	0	0	0

Single Position vs. Concurrent Aggregated Position

Calendar Year	Graduates Employed in the Field in a Single Position	Graduates Employed in the Field in Concurrent Aggregated Positions	Total Graduates Employed in the Field
2021	0	0	0
2022	0	0	0



Self-Employed / Freelance Position

Calendar Year	Graduates Employed who are Self-	Total Graduates
	Employed or Working Freelance	Employed in the Field
2021	0	0
2022	0	0

Institutional Employment

Calendar Year	Graduates Employed in the Field who are Employed by the Institution, an Employer Owned by the Institution, or an Employer who Shares Ownership with the Institution.	Total Graduates Employed in the Field
2021	0	0
2022	0	0

Student's Initials	:Date:	
Initial only after y	ou have had suff	ficient time to read and understand the information.

License Examination Passage Rates (includes data for the two calendar years prior to reporting)

Calendar Year	Number of Graduates in Calendar Year	Number of Graduates Taking Exam	Number Who Passed First Available Exam	Number Who Failed First Available Exam	Passage Rate
2021	0	0	0	0	N/A
2022	0	0	0	0	N/A

	Licensure examination passage data is	s not available from	the state agency a	administering the	examination. \	We are
ı	unable to collect data from # graduates	S .				

Student's Initials:	Date:	
Initial only after yo	ou have had sufficient time	to read and understand the information.

Salary and Wage Information (includes data for the two calendar years prior to reporting)

Annual salary and wages reported for graduates employed in the field.

Calendar Year	Graduates Available for Employment	Graduates Employed in Field	\$20,001 - \$25,000	•	•		No Salary Information Reported
2021	0	0	0	0	0	0	0
2022	0	0	0	0	0	0	0

A list of sources used to substantiate salary disclosures is available from the school by contacting your academic advisor or a campus staff member.

Student's Initials:Date: Initial only after you have had sufficient time to read and understand the information.
Cost of Educational Program
Total charges for the program for students completing on-time in 2021: \$85,268. Additional charges may be incurred if the program is not completed on-time.
Total charges for the program for students completing on-time in 2022: \$89,532. Additional charges may be incurred if the program is not completed on-time.
Student's Initials:Date: Initial only after you have had sufficient time to read and understand the information.




Federal Student Loan Debt

Calendar Year(s)	Most recent three year cohort default rate, as reported by the United State Department of Educatio n.1	The percentage of enrolled students receiving federal student loans to pay for this program.	The average amount of federal student loan debt of graduates who took out federal student loans at this institution.	The percentage of graduates who took out federal student loans to pay for this program.
2021	0.1%	43%	\$62,530	51%
2022	0%	45%	\$60,082	46%

2022			, , , , , ,	
the percentage o	of this school's students wh	o were more than 270 o	days (9 months) behind o	phort Default Rate (CDR). It shows on their federal student loans within the U.S. Department of Education.
his fact sheet is file	er you have had sufficiented with the Bureau for Private, placement rates, starting	ate Postsecondary Educ	cation. Regardless of any	on. y information you may have relating fact sheet contains the information
be directed to the		condary Education at 25	535 Capitol Oaks Drive,	ily answered by the institution may Suite 400, Sacramento, CA 95833,
Student Name - P	Print			
Student Signature)		Date	
20				
Jeff Dayton-	Johnson		1 <u>1/19/2023</u>	

School Official	Date	
		Page 7 of 9
		i aye i Ui 3



Definitions

- "Number of Students Who Began the Program" means the number of students who began a program who were scheduled to complete the program within 100% of the published program length within the reporting calendar year and excludes all students who cancelled during the cancellation period.
- "Students Available for Graduation" is the number of students who began the program minus the number of students who have died, been incarcerated, or been called to active military duty.
- "Number of On-time Graduates" is the number of students who completed the program within 100% of the published program length within the reporting calendar year.
- "On-time Completion Rate" is the number of on-time graduates divided by the number of students available for graduation.
- "150% Graduates" is the number of students who completed the program within 150% of the program length (includes on-time graduates).
- "150% Completion Rate" is the number of students who completed the program in the reported calendar year within 150% of the published program length, including on-time graduates, divided by the number of students available for graduation.
- "Graduates Available for Employment" means the number of graduates minus the number of graduates unavailable for employment.
- "Graduates Unavailable for Employment" means the graduates who, after graduation, die, become incarcerated, are
 called to active military duty, are international students that leave the United States or do not have a visa allowing
 employment in the United States, or are continuing their education in an accredited or bureau-approved
 postsecondary institution.
- "Graduates Employed in the Field" means graduates who beginning within six months after a student completes the
 applicable educational program are gainfully employed, whose employment has been reported, and for whom the
 institution has documented verification of employment. For occupations for which the state requires passing an
 examination, the six months period begins after the announcement of the examination results for the first examination
 available after a student completes an applicable educational program.
- "Placement Rate Employed in the Field" is calculated by dividing the number of graduates gainfully employed in the field by the number of graduates available for employment.
- "Number of Graduates Taking Exam" is the number of graduates who took the first available exam in the reported calendar year.



- student completed a program.
- "Passage Rate" is calculated by dividing the number of graduates who passed the exam by the number of graduates who took the reported licensing exam.
- "Number Who Passed First Available Exam" is the number of graduates who took and passed the first available licensing exam after completing the program.
- "Salary" is as reported by graduate or graduate's employer.
- "No Salary Information Reported" is the number of graduates for whom, after making reasonable attempts, the school was not able to obtain salary information.

STUDENT'S RIGHT TO CANCEL

STUDENT'S RIGHT TO CANCEL

Students have the right to cancel their enrollment without any penalty or obligations and receive a full refund of charges paid through attendance at the first class session, or the seventh day after enrollment, whichever is later. After the end of the cancellation period, you also have the right to stop school at any time; and you have the right to receive a pro rata refund if you have completed 60 per cent or less of the scheduled days in the current payment period in your program through the last day of attendance.

A student who wishes to withdraw from the Middlebury Institute for academic or personal reasons may petition to do so at any time before the end of any semester. The petition may be obtained from the Records Office. Any refund of tuition will be based on the date of withdrawal. If you are using federal student financial aid funds to pay any portion of your tuition, you are only entitled to a refund of moneys not paid from federal student financial aid program funds. Cancellation shall occur when the student gives a dated, written notice of cancellation to MIIS. The written notice of cancellation, if sent by mail, is effective when deposited in the mail, properly addressed with postage prepaid, and does not require any particular form, so long as it is signed and dated. The student should keep proof of delivery from the post office until any tuition refund is received. If you are using federal student financial aid funds to pay any portion of your tuition, you are only entitled to a refund of moneys not paid from federal student financial aid program funds.

For the purpose of determining a refund under this section, a student shall be deemed to have withdrawn from a program of instruction when any of the following occurs:

- The student notifies the institution of the student's withdrawal or as of the date of the student's withdrawal, whichever is later.
- The institution terminates the student's enrollment for failure to maintain satisfactory progress; failure to abide by the rules and regulations of the institution; absences in excess of maximum set forth by the institution; and/or failure to meet financial obligations to the School.

NOTICE: YOU MAY ASSERT AGAINST THE HOLDER OF THE PROMISSORY NOTE YOU SIGNED IN ORDER TO FINANCE THE COST OF THE EDUCATIONAL PROGRAM ALL OF THE CLAIMS AND DEFENSES THAT YOU COULD ASSERT AGAINST THIS INSTITUTION, UP TO THE AMOUNT YOU HAVE ALREADY PAID UNDER THE PROMISSORY NOTE.

SCHOOL PERFORMANCE FACT SHEET CALENDAR YEARS 2021 & 2022

Certificate, Language Program
Administration
1 semester

On-Time Completion Rates (Graduation Rates)

Includes data for the two calendar years prior to reporting.

	Calendar Year	Number of Students Who Began the	Students Available for	Number of On- Time	On-Time Completion Rate
_	2021	Program 0	Graduation 0	Graduates 0	0%
ŀ	2022	0	0	0	0%

Student's Initials:	_Date:
Initial only after you have ha	ad sufficient time to read and understand the information.

Job Placement Rates (includes data for the two calendar years prior to reporting)

Calendar Year	Number of Students Who Began	Number of Graduates	Graduates Available for Employment	Graduates Employed in the Field	Placement Rate % Employed in the Field
	Program				
2021	0	0	0	0	0
2022	0	0	0	0	0

You may obtain from the institution a list of the employment positions determined to be in the field for which a student received education and training by contacting your academic advisor or a campus staff member.

Gainfully Employed Categories (includes data for the two calendar years prior to reporting)

Part-Time vs. Full-Time Employment

Calendar Year	Graduate Employed in the Field 20-29 Hours Per Week	Graduates Employed in the Field at Least 30 Hours Per Week	Total Graduates Employed in the Field
2021	0	0	0
2022	0	0	0

Single Position vs. Concurrent Aggregated Position

Calendar Year	Graduates Employed in the Field in a Single Position	Graduates Employed in the Field in Concurrent Aggregated Positions	Total Graduates Employed in the Field
2021	0	0	0
2022	0	0	0



Self-Employed / Freelance Position

Calendar Year	Graduates Employed who are Self-	Total Graduates
	Employed or Working Freelance	Employed in the Field
2021	0	0
2022	0	0

Institutional Employment

Calendar Year	Graduates Employed in the Field who are Employed by the Institution, an Employer Owned by the Institution, or an Employer who Shares Ownership with the Institution.	Total Graduates Employed in the Field
2021	0	0
2022	0	0

Student's Initials	:Date:	
Initial only after y	ou have had suff	ficient time to read and understand the information.

License Examination Passage Rates (includes data for the two calendar years prior to reporting)

Calendar Year	Number of Graduates in Calendar Year	Number of Graduates Taking Exam	Number Who Passed First Available Exam	Number Who Failed First Available Exam	Passage Rate
2021	0	0	0	0	N/A
2022	0	0	0	0	N/A

	Licensure examination passage data is	not available from t	the state agency ac	dministering the	examination. \	We are
ı	unable to collect data from # graduates	3.				

Student's Initials:	Date:	
Initial only after yo	ou have had sufficient time	to read and understand the information.

Salary and Wage Information (includes data for the two calendar years prior to reporting)

Annual salary and wages reported for graduates employed in the field.

Calendar Year	Graduates Available for Employment	Graduates Employed in Field	\$20,001 - \$25,000	•	•	. ,	No Salary Information Reported
2021	0	0	0	0	0	0	0
2022	0	0	0	0	0	0	0

A list of sources used to substantiate salary disclosures is available from the school by contacting your academic advisor or a campus staff member.

Student's Initials:Date: Initial only after you have had sufficient time to read and understand the information.
Cost of Educational Program
Total charges for the program for students completing on-time in 2021: \$21,317. Additional charges may be incurred if the program is not completed on-time.
Total charges for the program for students completing on-time in 2022: \$22,383. Additional charges may be incurred if the program is not completed on-time.
Student's Initials:Date: Initial only after you have had sufficient time to read and understand the information.



Federal Student Loan Debt

Calendar Year(s)	Most recent three year cohort default rate, as reported by the United State Department of Educatio n.1	The percentage of enrolled students receiving federal student loans to pay for this program.	The average amount of federal student loan debt of graduates who took out federal student loans at this institution.	The percentage of graduates who took out federal student loans to pay for this program.
2021	0.1%	n/a	n/a	n/a
2022	0%	n/a	n/a	n/a

Student Name - Print Student Signature Jeff Dayton-Johnson School Official	Date 11/19/2023
	Date
	Date
Student Name - Print	
Any questions a student may have regarding this fact sheet that be directed to the Bureau for Private Postsecondary Education a vww.bppe.ca.gov, toll-free telephone number (888) 370-7589 or	at 2535 Capitol Oaks Drive, Suite 400, Sacramento, CA 95833,
This fact sheet is filed with the Bureau for Private Postseconda elating to completion rates, placement rates, starting salaries, information as calculated pursuant to state law.	
Student's Initials:Date: Initial only after you have had sufficient time to read and or	understand the information.
three years of when the first payment was due. This is the mos	70 days (9 months) behind on their federal student loans within
1The percentage of students who defaulted on their federal stu	udent loans is called the Cohort Default Rate (CDR). It shows



Definitions

- "Number of Students Who Began the Program" means the number of students who began a program who were scheduled to complete the program within 100% of the published program length within the reporting calendar year and excludes all students who cancelled during the cancellation period.
- "Students Available for Graduation" is the number of students who began the program minus the number of students who have died, been incarcerated, or been called to active military duty.
- "Number of On-time Graduates" is the number of students who completed the program within 100% of the published program length within the reporting calendar year.
- "On-time Completion Rate" is the number of on-time graduates divided by the number of students available for graduation.
- "150% Graduates" is the number of students who completed the program within 150% of the program length (includes on-time graduates).
- "150% Completion Rate" is the number of students who completed the program in the reported calendar year within 150% of the published program length, including on-time graduates, divided by the number of students available for graduation.
- "Graduates Available for Employment" means the number of graduates minus the number of graduates unavailable for employment.
- "Graduates Unavailable for Employment" means the graduates who, after graduation, die, become incarcerated, are
 called to active military duty, are international students that leave the United States or do not have a visa allowing
 employment in the United States, or are continuing their education in an accredited or bureau-approved
 postsecondary institution.
- "Graduates Employed in the Field" means graduates who beginning within six months after a student completes the
 applicable educational program are gainfully employed, whose employment has been reported, and for whom the
 institution has documented verification of employment. For occupations for which the state requires passing an
 examination, the six months period begins after the announcement of the examination results for the first examination
 available after a student completes an applicable educational program.
- "Placement Rate Employed in the Field" is calculated by dividing the number of graduates gainfully employed in the field by the number of graduates available for employment.
- "Number of Graduates Taking Exam" is the number of graduates who took the first available exam in the reported calendar year.



- student completed a program.
- "Passage Rate" is calculated by dividing the number of graduates who passed the exam by the number of graduates who took the reported licensing exam.
- "Number Who Passed First Available Exam" is the number of graduates who took and passed the first available licensing exam after completing the program.
- "Salary" is as reported by graduate or graduate's employer.
- "No Salary Information Reported" is the number of graduates for whom, after making reasonable attempts, the school was not able to obtain salary information.

STUDENT'S RIGHT TO CANCEL

STUDENT'S RIGHT TO CANCEL

Students have the right to cancel their enrollment without any penalty or obligations and receive a full refund of charges paid through attendance at the first class session, or the seventh day after enrollment, whichever is later. After the end of the cancellation period, you also have the right to stop school at any time; and you have the right to receive a pro rata refund if you have completed 60 per cent or less of the scheduled days in the current payment period in your program through the last day of attendance.

A student who wishes to withdraw from the Middlebury Institute for academic or personal reasons may petition to do so at any time before the end of any semester. The petition may be obtained from the Records Office. Any refund of tuition will be based on the date of withdrawal. If you are using federal student financial aid funds to pay any portion of your tuition, you are only entitled to a refund of moneys not paid from federal student financial aid program funds. Cancellation shall occur when the student gives a dated, written notice of cancellation to MIIS. The written notice of cancellation, if sent by mail, is effective when deposited in the mail, properly addressed with postage prepaid, and does not require any particular form, so long as it is signed and dated. The student should keep proof of delivery from the post office until any tuition refund is received. If you are using federal student financial aid funds to pay any portion of your tuition, you are only entitled to a refund of moneys not paid from federal student financial aid program funds.

For the purpose of determining a refund under this section, a student shall be deemed to have withdrawn from a program of instruction when any of the following occurs:

- The student notifies the institution of the student's withdrawal or as of the date of the student's withdrawal, whichever is later.
- The institution terminates the student's enrollment for failure to maintain satisfactory progress; failure to abide by the rules and regulations of the institution; absences in excess of maximum set forth by the institution; and/or failure to meet financial obligations to the School.

NOTICE: YOU MAY ASSERT AGAINST THE HOLDER OF THE PROMISSORY NOTE YOU SIGNED IN ORDER TO FINANCE THE COST OF THE EDUCATIONAL PROGRAM ALL OF THE CLAIMS AND DEFENSES THAT YOU COULD ASSERT AGAINST THIS INSTITUTION, UP TO THE AMOUNT YOU HAVE ALREADY PAID UNDER THE PROMISSORY NOTE.

SCHOOL PERFORMANCE FACT SHEET CALENDAR YEARS 2020 & 2021

Master of Public Administration- 3 semesters

On-Time Completion Rates (Graduation Rates)

Includes data for the two calendar years prior to reporting.


Calendar Year	Number of Students Who Began the Program	Students Available for Graduation	Number of On- Time Graduates	On-Time Completion Rate
2021	26	26	20	77%
2022	16	16	2	13%

Student's Initials:	Date:	
Initial only after yo	ou have had sufficient time	to read and understand the information.

Job Placement Rates (includes data for the two calendar years prior to reporting)

Calendar	Number of	Number of	Graduates	Graduates	Placement Rate %
Year	Students	Graduates	Available for	Employed in the	•
	Who		Employment	Field	Field
	Began				
	Program				
2021	26	26	26	0	0
2022	16	15	15	0	0

You may obtain from the institution a list of the employment positions determined to be in the field for which a student received education and training by contacting your academic advisor or a campus staff member.



Gainfully Employed Categories (includes data for the two calendar years prior to reporting)

Part-Time vs. Full-Time Employment

Calendar Year	Graduate Employed in the Field 20-29 Hours Per Week	Graduates Employed in the Field at Least 30 Hours Per Week	Total Graduates Employed in the Field
2021	0	0	0
2022	0	0	0

Single Position vs. Concurrent Aggregated Position

		•		
	Calendar Year	Graduates	Graduates Employed in the	Total Graduates
		Employed in the	Field in Concurrent	Employed in the
		Field in a Single	Aggregated Positions	Field
		Position		
ĺ	2021	0	0	0
	2022	0	0	0



Self-Employed / Freelance Position

Calendar Year	Graduates Employed who are Self-	Total Graduates	
	Employed or Working Freelance	Employed in the Field	
2021	0	0	
2022	0	0	

Institutional Employment

Calendar Year	Graduates Employed in the Field who are Employed by the Institution, an Employer Owned by the Institution, or an Employer who Shares Ownership with the Institution.	Total Graduates Employed in the Field
2021	0	0
2022	0	0

Student's Initials:	:Date: _		_	
Initial only after v	ou have had suffi	cient time to read a	and understand	the information.

License Examination Passage Rates (includes data for the two calendar years prior to reporting)

Calendar Year	Number of Graduates in Calendar Year	Number of Graduates Taking Exam	Number Who Passed First Available Exam	Number Who Failed First Available Exam	Passage Rate
2021	0	0	0	0	N/A
2022	0	0	0	0	N/A

Licensure examination passage data is not available from the state agency administering the examination.	We are
unable to collect data from # graduates.	

Student's Initials:	Date:	
Initial only after yo	ou have had sufficient tim	e to read and understand the information.

Salary and Wage Information (includes data for the two calendar years prior to reporting)

Annual salary and wages reported for graduates employed in the field.

	, ,		. ,				
Calendar	Graduates	Graduates	\$20,001	\$35,001	\$40,001	\$45,001	No Salary
Year	Available for	Employed in	-	-	-	-	Information
	Employment	Field	\$25,000	\$40,000	\$45,000	\$50,000	Reported
2021	0	0	0	0	0	0	0
2022	0	0	0	0	0	0	0

A list of sources used to substantiate salary disclosures is available from the school by contacting your academic advisor or a campus staff member.

Student's Initials:Date:	
Initial only after you have had sufficient	nt time to read and understand the information.
	Cost of Educational Program
	COST OF Educational Flogram
Total charges for the program for studen program is not completed on-time.	ts completing on-time in 2021: \$85,268. Additional charges may be incurred if the
Total charges for the program for studen program is not completed on-time.	ts completing on-time in 2022: \$60,766. Additional charges may be incurred if the
Student's Initials:Date: Initial only after you have had sufficient	nt time to read and understand the information.



Federal Student Loan Debt

Calendar Year(s)	Most recent three year cohort default rate, as reported by the United State Department of Educatio n.1	The percentage of enrolled students receiving federal student loans to pay for this program.	The average amount of federal student loan debt of graduates who took out federal student loans at this institution.	The percentage of graduates who took out federal student loans to pay for this program.
2021	0.1%	43%	\$62,350	51%
2022	0%	45%	\$67,277	80%

the percentage of this school	ol's students who were more than 2	udent loans is called the Cohort Default Rate (70 days (9 months) behind on their federal student of recent CDR reported by the U.S. Department	ent loans within
Student's Initials: Initial only after you have	Date: e had sufficient time to read and	understand the information.	
	placement rates, starting salaries,	ary Education. Regardless of any information or license exam passage rates, this fact sheet	
be directed to the Bureau for	• •	t have not been satisfactorily answered by the it 2535 Capitol Oaks Drive, Suite 400, Sacrame by fax (916) 263-1897.	•
Student Name - Print			
Student Signature		Date	
30			
Jeff Dayton-Johnson		11/19/2023	
	School Official	Date	



Definitions

- "Number of Students Who Began the Program" means the number of students who began a program who were scheduled to complete the program within 100% of the published program length within the reporting calendar year and excludes all students who cancelled during the cancellation period.
- "Students Available for Graduation" is the number of students who began the program minus the number of students who have died, been incarcerated, or been called to active military duty.
- "Number of On-time Graduates" is the number of students who completed the program within 100% of the published program length within the reporting calendar year.
- "On-time Completion Rate" is the number of on-time graduates divided by the number of students available for graduation.
- "150% Graduates" is the number of students who completed the program within 150% of the program length (includes on-time graduates).
- "150% Completion Rate" is the number of students who completed the program in the reported calendar year within 150% of the published program length, including on-time graduates, divided by the number of students available for graduation.
- "Graduates Available for Employment" means the number of graduates minus the number of graduates unavailable for employment.
- "Graduates Unavailable for Employment" means the graduates who, after graduation, die, become incarcerated, are
 called to active military duty, are international students that leave the United States or do not have a visa allowing
 employment in the United States, or are continuing their education in an accredited or bureau-approved
 postsecondary institution.
- "Graduates Employed in the Field" means graduates who beginning within six months after a student completes the
 applicable educational program are gainfully employed, whose employment has been reported, and for whom the
 institution has documented verification of employment. For occupations for which the state requires passing an
 examination, the six months period begins after the announcement of the examination results for the first examination
 available after a student completes an applicable educational program.
- "Placement Rate Employed in the Field" is calculated by dividing the number of graduates gainfully employed in the field by the number of graduates available for employment.
- "Number of Graduates Taking Exam" is the number of graduates who took the first available exam in the reported calendar year.



- student completed a program.
- "Passage Rate" is calculated by dividing the number of graduates who passed the exam by the number of graduates who took the reported licensing exam.
- "Number Who Passed First Available Exam" is the number of graduates who took and passed the first available licensing exam after completing the program.
- "Salary" is as reported by graduate or graduate's employer.
- "No Salary Information Reported" is the number of graduates for whom, after making reasonable attempts, the school was not able to obtain salary information.

STUDENT'S RIGHT TO CANCEL

STUDENT'S RIGHT TO CANCEL

Students have the right to cancel their enrollment without any penalty or obligations and receive a full refund of charges paid through attendance at the first class session, or the seventh day after enrollment, whichever is later. After the end of the cancellation period, you also have the right to stop school at any time; and you have the right to receive a pro rata refund if you have completed 60 per cent or less of the scheduled days in the current payment period in your program through the last day of attendance.

A student who wishes to withdraw from the Middlebury Institute for academic or personal reasons may petition to do so at any time before the end of any semester. The petition may be obtained from the Records Office. Any refund of tuition will be based on the date of withdrawal. If you are using federal student financial aid funds to pay any portion of your tuition, you are only entitled to a refund of moneys not paid from federal student financial aid program funds. Cancellation shall occur when the student gives a dated, written notice of cancellation to MIIS. The written notice of cancellation, if sent by mail, is effective when deposited in the mail, properly addressed with postage prepaid, and does not require any particular form, so long as it is signed and dated. The student should keep proof of delivery from the post office until any tuition refund is received. If you are using federal student financial aid funds to pay any portion of your tuition, you are only entitled to a refund of moneys not paid from federal student financial aid program funds.

For the purpose of determining a refund under this section, a student shall be deemed to have withdrawn from a program of instruction when any of the following occurs:

- The student notifies the institution of the student's withdrawal or as of the date of the student's withdrawal, whichever is later.
- The institution terminates the student's enrollment for failure to maintain satisfactory progress; failure to abide by the rules and regulations of the institution; absences in excess of maximum set forth by the institution; and/or failure to meet financial obligations to the School.

NOTICE: YOU MAY ASSERT AGAINST THE HOLDER OF THE PROMISSORY NOTE YOU SIGNED IN ORDER TO FINANCE THE COST OF THE EDUCATIONAL PROGRAM ALL OF THE CLAIMS AND DEFENSES THAT YOU COULD ASSERT AGAINST THIS INSTITUTION, UP TO THE AMOUNT YOU HAVE ALREADY PAID UNDER THE PROMISSORY NOTE.

SCHOOL PERFORMANCE FACT SHEET CALENDAR YEARS 2021 & 2022

Certificate, Nonproliferation Studies 2 semesters

On-Time Completion Rates (Graduation Rates)

Includes data for the two calendar years prior to reporting.

Calendar Year	Number of Students Who Began the Program	Students Available for Graduation	Number of On- Time Graduates	On-Time Completion Rate
2021	0	0	0	0%
2022	1	1	1	100%

Student's Initials:	Date: _	
Initial only after y	ou have had suffic	cient time to read and understand the information.

Job Placement Rates (includes data for the two calendar years prior to reporting)

Calendar Year	Number of Students Who Began Program	Number of Graduates	Graduates Available for Employment	Graduates Employed in the Field	Placement Rate % Employed in the Field
2021	0	0	0	0	0
2022	1	1	1	0	0

You may obtain from the institution a list of the employment positions determined to be in the field for which a student received education and training by contacting your academic advisor or a campus staff member.

Gainfully Employed Categories (includes data for the two calendar years prior to reporting)

Part-Time vs. Full-Time Employment

Calendar Year	Graduate Employed in the Field 20-29 Hours Per Week	Graduates Employed in the Field at Least 30 Hours Per Week	Total Graduates Employed in the Field
2021	0	0	0
2022	0	0	0

Single Position vs. Concurrent Aggregated Position

Calendar Year	Graduates Employed in the Field in a Single Position	Graduates Employed in the Field in Concurrent Aggregated Positions	Total Graduates Employed in the Field
2021	0	0	0
2022	0	0	0



Self-Employed / Freelance Position

Calendar Year	Graduates Employed who are Self-	Total Graduates
	Employed or Working Freelance	Employed in the Field
2021	0	0
2022	0	0

Institutional Employment

Calendar Year	Graduates Employed in the Field who are Employed by the Institution, an Employer Owned by the Institution, or an Employer who Shares Ownership with the Institution.	Total Graduates Employed in the Field
2021	0	0
2022	0	0

Student's Initials:	Date: _		
Initial only after y	ou have had suffi	icient time to read and understand the informati	ion.

License Examination Passage Rates (includes data for the two calendar years prior to reporting)

Calendar	Number of	Number of	Number Who	Number Who	Passage
Year	Graduates in	Graduates	Passed First	Failed First	Rate
	Calendar Year	Taking Exam	Available Exam	Available Exam	
2021	0	0	0	0	N/A
2022	0	0	0	0	N/A

Licensure examination passage data is not available from the state agency administering the examination. We are unable to collect data from # graduates.

Student's Initials:	Date:	
Initial only after yo	ou have had sufficient time	to read and understand the information.


Salary and Wage Information (includes data for the two calendar years prior to reporting)

Annual salary and wages reported for graduates employed in the field.

Calendar Year	Graduates Available for Employment	Graduates Employed in Field	\$20,001 - \$25,000	•	•		No Salary Information Reported
2021	0	0	0	0	0	0	0
2022	0	0	0	0	0	0	0

A list of sources used to substantiate salary disclosures is available from the school by contacting your academic advisor or a campus staff member.

Student's Initials:Date:
Initial only after you have had sufficient time to read and understand the information.
Cost of Educational Program
Total charges for the program for students completing on-time in 2021: \$35,540. Additional charges may be incurred if the program is not completed on-time.
Total charges for the program for students completing on-time in 2022: \$32,000. Additional charges may be incurred if the program is not completed on-time.
Student's Initials:Date: Initial only after you have had sufficient time to read and understand the information.



Federal Student Loan Debt

Calendar Year(s)	Most recent three year cohort default rate, as reported by the United State Department of Educatio n.1	The percentage of enrolled students receiving federal student loans to pay for this program.	The average amount of federal student loan debt of graduates who took out federal student loans at this institution.	The percentage of graduates who took out federal student loans to pay for this program.
2021	0.1%	n/a	n/a	n/a
2022	0%	n/a	n/a	n/a

Student Name - Print Student Signature Jeff Dayton-Johnson School Official	Date 11/19/2023
	Date
	Date
Student Name - Print	
Any questions a student may have regarding this fact sheet that be directed to the Bureau for Private Postsecondary Education a vww.bppe.ca.gov, toll-free telephone number (888) 370-7589 or	at 2535 Capitol Oaks Drive, Suite 400, Sacramento, CA 95833,
This fact sheet is filed with the Bureau for Private Postseconda elating to completion rates, placement rates, starting salaries, information as calculated pursuant to state law.	
Student's Initials:Date: Initial only after you have had sufficient time to read and or	understand the information.
three years of when the first payment was due. This is the mos	70 days (9 months) behind on their federal student loans within
1The percentage of students who defaulted on their federal stu	udent loans is called the Cohort Default Rate (CDR). It shows



Definitions

- "Number of Students Who Began the Program" means the number of students who began a program who were scheduled to complete the program within 100% of the published program length within the reporting calendar year and excludes all students who cancelled during the cancellation period.
- "Students Available for Graduation" is the number of students who began the program minus the number of students who have died, been incarcerated, or been called to active military duty.
- "Number of On-time Graduates" is the number of students who completed the program within 100% of the published program length within the reporting calendar year.
- "On-time Completion Rate" is the number of on-time graduates divided by the number of students available for graduation.
- "150% Graduates" is the number of students who completed the program within 150% of the program length (includes on-time graduates).
- "150% Completion Rate" is the number of students who completed the program in the reported calendar year within 150% of the published program length, including on-time graduates, divided by the number of students available for graduation.
- "Graduates Available for Employment" means the number of graduates minus the number of graduates unavailable for employment.
- "Graduates Unavailable for Employment" means the graduates who, after graduation, die, become incarcerated, are
 called to active military duty, are international students that leave the United States or do not have a visa allowing
 employment in the United States, or are continuing their education in an accredited or bureau-approved
 postsecondary institution.
- "Graduates Employed in the Field" means graduates who beginning within six months after a student completes the
 applicable educational program are gainfully employed, whose employment has been reported, and for whom the
 institution has documented verification of employment. For occupations for which the state requires passing an
 examination, the six months period begins after the announcement of the examination results for the first examination
 available after a student completes an applicable educational program.
- "Placement Rate Employed in the Field" is calculated by dividing the number of graduates gainfully employed in the field by the number of graduates available for employment.
- "Number of Graduates Taking Exam" is the number of graduates who took the first available exam in the reported calendar year.



- student completed a program.
- "Passage Rate" is calculated by dividing the number of graduates who passed the exam by the number of graduates who took the reported licensing exam.
- "Number Who Passed First Available Exam" is the number of graduates who took and passed the first available licensing exam after completing the program.
- "Salary" is as reported by graduate or graduate's employer.
- "No Salary Information Reported" is the number of graduates for whom, after making reasonable attempts, the school was not able to obtain salary information.

e b

STUDENT'S RIGHT TO CANCEL

STUDENT'S RIGHT TO CANCEL

Students have the right to cancel their enrollment without any penalty or obligations and receive a full refund of charges paid through attendance at the first class session, or the seventh day after enrollment, whichever is later. After the end of the cancellation period, you also have the right to stop school at any time; and you have the right to receive a pro rata refund if you have completed 60 per cent or less of the scheduled days in the current payment period in your program through the last day of attendance.

A student who wishes to withdraw from the Middlebury Institute for academic or personal reasons may petition to do so at any time before the end of any semester. The petition may be obtained from the Records Office. Any refund of tuition will be based on the date of withdrawal. If you are using federal student financial aid funds to pay any portion of your tuition, you are only entitled to a refund of moneys not paid from federal student financial aid program funds. Cancellation shall occur when the student gives a dated, written notice of cancellation to MIIS. The written notice of cancellation, if sent by mail, is effective when deposited in the mail, properly addressed with postage prepaid, and does not require any particular form, so long as it is signed and dated. The student should keep proof of delivery from the post office until any tuition refund is received. If you are using federal student financial aid funds to pay any portion of your tuition, you are only entitled to a refund of moneys not paid from federal student financial aid program funds.

For the purpose of determining a refund under this section, a student shall be deemed to have withdrawn from a program of instruction when any of the following occurs:

- The student notifies the institution of the student's withdrawal or as of the date of the student's withdrawal, whichever is later.
- The institution terminates the student's enrollment for failure to maintain satisfactory progress; failure to abide
 by the rules and regulations of the institution; absences in excess of maximum set forth by the institution;
 and/or failure to meet financial obligations to the School.

NOTICE: YOU MAY ASSERT AGAINST THE HOLDER OF THE PROMISSORY NOTE YOU SIGNED IN ORDER TO FINANCE THE COST OF THE EDUCATIONAL PROGRAM ALL OF THE CLAIMS AND DEFENSES THAT YOU COULD ASSERT AGAINST THIS INSTITUTION, UP TO THE AMOUNT YOU HAVE ALREADY PAID UNDER THE PROMISSORY NOTE.

SCHOOL PERFORMANCE FACT SHEET CALENDAR YEARS 2021 & 2022

Master of Arts, Nonproliferation and Terrorism Studies 4 semesters

On-Time Completion Rates (Graduation Rates)

Includes data for the two calendar years prior to reporting.

Calendar Year	Number of Students Who Began the Program	Students Available for Graduation	Number of On- Time Graduates	On-Time Completion Rate
2021	51	51	40	78%
2022	41	41	36	88%

Student's Initials:	Date:	
Initial only after you have	had suff	icient time to read and understand the information.

Job Placement Rates (includes data for the two calendar years prior to reporting)

Calendar	Number of	Number of	Graduates	Graduates	Placement Rate %
Year	Students	Graduates	Available for	Employed in the	•
	Who Began		Employment	Field	Field
	Program				
2021	51	51	51	0	0
2022	41	38	38	0	0

You may obtain from the institution a list of the employment positions determined to be in the field for which a student received education and training by contacting your academic advisor or a campus staff member.

Gainfully Employed Categories (includes data for the two calendar years prior to reporting)

Part-Time vs. Full-Time Employment

Calendar Year	Graduate Employed in the Field 20-29 Hours Per Week	Graduates Employed in the Field at Least 30 Hours Per Week	Total Graduates Employed in the Field
2021	0	0	0
2022	0	0	0

Single Position vs. Concurrent Aggregated Position

Calendar Year	Graduates Employed in the Field in a Single Position	Graduates Employed in the Field in Concurrent Aggregated Positions	Total Graduates Employed in the Field
2021	0	0	0
2022	0	0	0



Self-Employed / Freelance Position

Calendar Year	Graduates Employed who are Self-	Total Graduates	
	Employed or Working Freelance	Employed in the Field	
2021	0	0	
2022	0	0	

Institutional Employment

Calendar Year	Graduates Employed in the Field who are Employed by the Institution, an Employer Owned by the Institution, or an Employer who Shares Ownership with the Institution.	Total Graduates Employed in the Field
2021	0	0
2022	0	0

Student's Initials:	Date:
Initial only after you have	nad sufficient time to read and understand the information.

License Examination Passage Rates (includes data for the two calendar years prior to reporting)

Calendar	Number of	Number of	Number Who	Number Who	Passage
Year	Graduates in Calendar Year	Graduates Taking Exam	Passed First Available Exam	Failed First Available	Rate
	Calellual Teal	Taking Exam	Available Exam	Exam	
2021	0	0	0	0	N/A
2022	0	0	0	0	N/A

Licensure examination passage data is not available from the state agency administering the examination. We are unable to collect data from # graduates.

Student's Initials:	Date:	
Initial only after yo	ou have had sufficient time	to read and understand the information.


Salary and Wage Information (includes data for the two calendar years prior to reporting)

Annual salary and wages reported for graduates employed in the field.

	, ,		. ,				
Calendar	Graduates	Graduates	\$20,001	\$35,001	\$40,001	\$45,001	No Salary
Year	Available for	Employed in	-	-	-	-	Information
	Employment	Field	\$25,000	\$40,000	\$45,000	\$50,000	Reported
2021	0	0	0	0	0	0	0
2022	0	0	0	0	0	0	0

A list of sources used to substantiate salary disclosures is available from the school by contacting your academic advisor or a campus staff member.

Student's Initials:Date: Initial only after you have had sufficient time to read and understand the information.
Cost of Educational Program
Total charges for the program for students completing on-time in 2021: \$85,268. Additional charges may be incurred if the program is not completed on-time.
Total charges for the program for students completing on-time in 2022: \$89,532. Additional charges may be incurred if the program is not completed on-time.
Student's Initials:Date: Initial only after you have had sufficient time to read and understand the information.



Federal Student Loan Debt

Calendar Year(s)	Most recent three year cohort default rate, as reported by the United State Department of Educatio n.1	The percentage of enrolled students receiving federal student loans to pay for this program.	The average amount of federal student loan debt of graduates who took out federal student loans at this institution.	The percentage of graduates who took out federal student loans to pay for this program.
2021	0.1%	43%	\$62,530	51%
2022	0%	45%	\$63,789	63%

the percentage of this sch	ool's students who were more than 2	udent loans is called the Cohort Default 70 days (9 months) behind on their federa at recent CDR reported by the U.S. Depa	al student loans withir
Student's Initials: Initial only after you ha	Date:ve had sufficient time to read and	understand the information.	
	s, placement rates, starting salaries	ary Education. Regardless of any inforn or license exam passage rates, this fa	•
be directed to the Bureau fo		t have not been satisfactorily answered at 2535 Capitol Oaks Drive, Suite 400, Sa by fax (916) 263-1897.	•
Student Name - Print			
Student Signature		Date	
20			
Jeff Dayton-Johnson		11/19/2023	
	School Official	Date	
			Page 6 of 9



Definitions

- "Number of Students Who Began the Program" means the number of students who began a program who were scheduled to complete the program within 100% of the published program length within the reporting calendar year and excludes all students who cancelled during the cancellation period.
- "Students Available for Graduation" is the number of students who began the program minus the number of students who have died, been incarcerated, or been called to active military duty.
- "Number of On-time Graduates" is the number of students who completed the program within 100% of the published program length within the reporting calendar year.
- "On-time Completion Rate" is the number of on-time graduates divided by the number of students available for graduation.
- "150% Graduates" is the number of students who completed the program within 150% of the program length (includes on-time graduates).
- "150% Completion Rate" is the number of students who completed the program in the reported calendar year within 150% of the published program length, including on-time graduates, divided by the number of students available for graduation.
- "Graduates Available for Employment" means the number of graduates minus the number of graduates unavailable for employment.
- "Graduates Unavailable for Employment" means the graduates who, after graduation, die, become incarcerated, are
 called to active military duty, are international students that leave the United States or do not have a visa allowing
 employment in the United States, or are continuing their education in an accredited or bureau-approved
 postsecondary institution.
- "Graduates Employed in the Field" means graduates who beginning within six months after a student completes the
 applicable educational program are gainfully employed, whose employment has been reported, and for whom the
 institution has documented verification of employment. For occupations for which the state requires passing an
 examination, the six months period begins after the announcement of the examination results for the first examination
 available after a student completes an applicable educational program.
- "Placement Rate Employed in the Field" is calculated by dividing the number of graduates gainfully employed in the field by the number of graduates available for employment.
- "Number of Graduates Taking Exam" is the number of graduates who took the first available exam in the reported calendar year.



- student completed a program.
- "Passage Rate" is calculated by dividing the number of graduates who passed the exam by the number of graduates who took the reported licensing exam.
- "Number Who Passed First Available Exam" is the number of graduates who took and passed the first available licensing exam after completing the program.
- "Salary" is as reported by graduate or graduate's employer.
- "No Salary Information Reported" is the number of graduates for whom, after making reasonable attempts, the school was not able to obtain salary information.

STUDENT'S RIGHT TO CANCEL

STUDENT'S RIGHT TO CANCEL

Students have the right to cancel their enrollment without any penalty or obligations and receive a full refund of charges paid through attendance at the first class session, or the seventh day after enrollment, whichever is later. After the end of the cancellation period, you also have the right to stop school at any time; and you have the right to receive a pro rata refund if you have completed 60 per cent or less of the scheduled days in the current payment period in your program through the last day of attendance.

A student who wishes to withdraw from the Middlebury Institute for academic or personal reasons may petition to do so at any time before the end of any semester. The petition may be obtained from the Records Office. Any refund of tuition will be based on the date of withdrawal. If you are using federal student financial aid funds to pay any portion of your tuition, you are only entitled to a refund of moneys not paid from federal student financial aid program funds. Cancellation shall occur when the student gives a dated, written notice of cancellation to MIIS. The written notice of cancellation, if sent by mail, is effective when deposited in the mail, properly addressed with postage prepaid, and does not require any particular form, so long as it is signed and dated. The student should keep proof of delivery from the post office until any tuition refund is received. If you are using federal student financial aid funds to pay any portion of your tuition, you are only entitled to a refund of moneys not paid from federal student financial aid program funds.

For the purpose of determining a refund under this section, a student shall be deemed to have withdrawn from a program of instruction when any of the following occurs:

- The student notifies the institution of the student's withdrawal or as of the date of the student's withdrawal, whichever is later.
- The institution terminates the student's enrollment for failure to maintain satisfactory progress; failure to abide by the rules and regulations of the institution; absences in excess of maximum set forth by the institution; and/or failure to meet financial obligations to the School.

NOTICE: YOU MAY ASSERT AGAINST THE HOLDER OF THE PROMISSORY NOTE YOU SIGNED IN ORDER TO FINANCE THE COST OF THE EDUCATIONAL PROGRAM ALL OF THE CLAIMS AND DEFENSES THAT YOU COULD ASSERT AGAINST THIS INSTITUTION, UP TO THE AMOUNT YOU HAVE ALREADY PAID UNDER THE PROMISSORY NOTE.

SCHOOL PERFORMANCE FACT SHEET CALENDAR YEARS 2021 & 2022

Certificate, Terrorism Studies
1 semester

On-Time Completion Rates (Graduation Rates)

Includes data for the two calendar years prior to reporting.

Calendar Year	Number of Students Who Began the Program	Students Available for Graduation	Number of On- Time Graduates	On-Time Completion Rate
2021	0	0	0	0%
2022	1	1	0	0%

Student's Initials:	Date:			
Initial only after y	ou have had sufficient	time to read and	understand the	information.

Job Placement Rates (includes data for the two calendar years prior to reporting)

Calendar	Number of	Number of	Graduates	Graduates	Placement Rate %
Year	Students	Graduates	Available for	Employed in the	Employed in the
	Who		Employment	Field	Field
	Began				
	Program				
2021	0	0	0	0	0
2022	1	0	0	0	0

You may obtain from the institution a list of the employment positions determined to be in the field for which a student received education and training by contacting your academic advisor or a campus staff member.

Gainfully Employed Categories (includes data for the two calendar years prior to reporting)

Part-Time vs. Full-Time Employment

Calendar Year	Graduate Employed in the Field 20-29 Hours Per Week	Graduates Employed in the Field at Least 30 Hours Per Week	Total Graduates Employed in the Field
2021	0	0	0
2022	0	0	0

Single Position vs. Concurrent Aggregated Position

Calendar Year	Graduates Employed in the Field in a Single Position	Graduates Employed in the Field in Concurrent Aggregated Positions	Total Graduates Employed in the Field
2021	0	0	0
2022	0	0	0



Self-Employed / Freelance Position

Calendar Year	Graduates Employed who are Self-	Total Graduates
	Employed or Working Freelance	Employed in the Field
2021	0	0
2022	0	0

Institutional Employment

Calendar Year	Graduates Employed in the Field who are Employed by the Institution, an Employer Owned by the Institution, or an Employer who Shares Ownership with the Institution.	Total Graduates Employed in the Field
2021	0	0
2022	0	0

Student's Initials	:Date:	
Initial only after y	ou have had suff	ficient time to read and understand the information.

License Examination Passage Rates (includes data for the two calendar years prior to reporting)

Calendar Year	Number of Graduates in Calendar Year	Number of Graduates Taking Exam	Number Who Passed First Available Exam	Number Who Failed First Available Exam	Passage Rate
2021	0	0	0	0	N/A
2022	0	0	0	0	N/A

	Licensure examination passage data is	s not available from	the state agency a	administering the	examination. \	We are
ı	unable to collect data from # graduates	S .				

Student's Initials:	Date:	
Initial only after yo	ou have had sufficient time	to read and understand the information.


Salary and Wage Information (includes data for the two calendar years prior to reporting)

Annual salary and wages reported for graduates employed in the field.

Calendar Year	Graduates Available for Employment	Graduates Employed in Field	\$20,001 - \$25,000	•	•		No Salary Information Reported
2021	0	0	0	0	0	0	0
2022	0	0	0	0	0	0	0

A list of sources used to substantiate salary disclosures is available from the school by contacting your academic advisor or a campus staff member.

Student's Initials:Date: Initial only after you have had sufficient time to read and understand the information.
Cost of Educational Program
Total charges for the program for students completing on-time in 2021: \$35,540. Additional charges may be incurred if the program is not completed on-time.
Total charges for the program for students completing on-time in 2022: \$32,000. Additional charges may be incurred if the program is not completed on-time.
Student's Initials:Date: Initial only after you have had sufficient time to read and understand the information.



Federal Student Loan Debt

Calendar Year(s)	Most recent three year cohort default rate, as reported by the United State Department of Educatio n.1	The percentage of enrolled students receiving federal student loans to pay for this program.	The average amount of federal student loan debt of graduates who took out federal student loans at this institution.	The percentage of graduates who took out federal student loans to pay for this program.
2021	0.1%	n/a	n/a	n/a
2022	0%	n/a	n/a	n/a

Student Name - Print Student Signature Jeff Dayton-Johnson School Official	Date 11/19/2023
	Date
	Date
Student Name - Print	
Any questions a student may have regarding this fact sheet that be directed to the Bureau for Private Postsecondary Education a vww.bppe.ca.gov, toll-free telephone number (888) 370-7589 or	at 2535 Capitol Oaks Drive, Suite 400, Sacramento, CA 95833,
This fact sheet is filed with the Bureau for Private Postseconda elating to completion rates, placement rates, starting salaries, information as calculated pursuant to state law.	
Student's Initials:Date: Initial only after you have had sufficient time to read and or	understand the information.
three years of when the first payment was due. This is the mos	70 days (9 months) behind on their federal student loans within
1The percentage of students who defaulted on their federal stu	udent loans is called the Cohort Default Rate (CDR). It shows



Definitions

- "Number of Students Who Began the Program" means the number of students who began a program who were scheduled to complete the program within 100% of the published program length within the reporting calendar year and excludes all students who cancelled during the cancellation period.
- "Students Available for Graduation" is the number of students who began the program minus the number of students who have died, been incarcerated, or been called to active military duty.
- "Number of On-time Graduates" is the number of students who completed the program within 100% of the published program length within the reporting calendar year.
- "On-time Completion Rate" is the number of on-time graduates divided by the number of students available for graduation.
- "150% Graduates" is the number of students who completed the program within 150% of the program length (includes on-time graduates).
- "150% Completion Rate" is the number of students who completed the program in the reported calendar year within 150% of the published program length, including on-time graduates, divided by the number of students available for graduation.
- "Graduates Available for Employment" means the number of graduates minus the number of graduates unavailable for employment.
- "Graduates Unavailable for Employment" means the graduates who, after graduation, die, become incarcerated, are
 called to active military duty, are international students that leave the United States or do not have a visa allowing
 employment in the United States, or are continuing their education in an accredited or bureau-approved
 postsecondary institution.
- "Graduates Employed in the Field" means graduates who beginning within six months after a student completes the
 applicable educational program are gainfully employed, whose employment has been reported, and for whom the
 institution has documented verification of employment. For occupations for which the state requires passing an
 examination, the six months period begins after the announcement of the examination results for the first examination
 available after a student completes an applicable educational program.
- "Placement Rate Employed in the Field" is calculated by dividing the number of graduates gainfully employed in the field by the number of graduates available for employment.
- "Number of Graduates Taking Exam" is the number of graduates who took the first available exam in the reported calendar year.



- student completed a program.
- "Passage Rate" is calculated by dividing the number of graduates who passed the exam by the number of graduates who took the reported licensing exam.
- "Number Who Passed First Available Exam" is the number of graduates who took and passed the first available licensing exam after completing the program.
- "Salary" is as reported by graduate or graduate's employer.
- "No Salary Information Reported" is the number of graduates for whom, after making reasonable attempts, the school was not able to obtain salary information.

STUDENT'S RIGHT TO CANCEL

STUDENT'S RIGHT TO CANCEL

Students have the right to cancel their enrollment without any penalty or obligations and receive a full refund of charges paid through attendance at the first class session, or the seventh day after enrollment, whichever is later. After the end of the cancellation period, you also have the right to stop school at any time; and you have the right to receive a pro rata refund if you have completed 60 per cent or less of the scheduled days in the current payment period in your program through the last day of attendance.

A student who wishes to withdraw from the Middlebury Institute for academic or personal reasons may petition to do so at any time before the end of any semester. The petition may be obtained from the Records Office. Any refund of tuition will be based on the date of withdrawal. If you are using federal student financial aid funds to pay any portion of your tuition, you are only entitled to a refund of moneys not paid from federal student financial aid program funds. Cancellation shall occur when the student gives a dated, written notice of cancellation to MIIS. The written notice of cancellation, if sent by mail, is effective when deposited in the mail, properly addressed with postage prepaid, and does not require any particular form, so long as it is signed and dated. The student should keep proof of delivery from the post office until any tuition refund is received. If you are using federal student financial aid funds to pay any portion of your tuition, you are only entitled to a refund of moneys not paid from federal student financial aid program funds.

For the purpose of determining a refund under this section, a student shall be deemed to have withdrawn from a program of instruction when any of the following occurs:

- The student notifies the institution of the student's withdrawal or as of the date of the student's withdrawal, whichever is later.
- The institution terminates the student's enrollment for failure to maintain satisfactory progress; failure to abide by the rules and regulations of the institution; absences in excess of maximum set forth by the institution; and/or failure to meet financial obligations to the School.

NOTICE: YOU MAY ASSERT AGAINST THE HOLDER OF THE PROMISSORY NOTE YOU SIGNED IN ORDER TO FINANCE THE COST OF THE EDUCATIONAL PROGRAM ALL OF THE CLAIMS AND DEFENSES THAT YOU COULD ASSERT AGAINST THIS INSTITUTION, UP TO THE AMOUNT YOU HAVE ALREADY PAID UNDER THE PROMISSORY NOTE.

SCHOOL PERFORMANCE FACT SHEET CALENDAR YEARS 2021 & 2022

Master of Arts, Teaching English to Speakers of Other Languages
3 semesters

On-Time Completion Rates (Graduation Rates)

Includes data for the two calendar years prior to reporting.

Calendar Year	Number of Students Who Began the Program	Students Available for Graduation	Number of On- Time Graduates	On-Time Completion Rate
2021	18	18	8	44%
2022	16	16	6	38%

Student's Initials	s:Date:	
Initial only after	you have had sufficient tir	me to read and understand the information.

Job Placement Rates (includes data for the two calendar years prior to reporting)

Calendar	Number of	Number of	Graduates	Graduates	Placement Rate %
Year	Students Who	Graduates	Available for Employment	Employed in the Field	Employed in the Field
	Began		Limploymont	1 lold	1 lold
	Program				
2021	18	18	18	0	0
2022	16	14	14	0	0

You may obtain from the institution a list of the employment positions determined to be in the field for which a student received education and training by contacting your academic advisor or a campus staff member.

Gainfully Employed Categories (includes data for the two calendar years prior to reporting)

Part-Time vs. Full-Time Employment

	Calendar Year	Graduate Employed in the Field 20-29 Hours Per Week	Graduates Employed in the Field at Least 30 Hours Per Week	Total Graduates Employed in the Field
Ī	2021	0	0	0
Ī	2022	0	0	0

Single Position vs. Concurrent Aggregated Position

	Calendar Year	Graduates Employed in the Field in a Single Position	Graduates Employed in the Field in Concurrent Aggregated Positions	Total Graduates Employed in the Field
Ī	2021	0	0	0
Ī	2022	0	0	0



Self-Employed / Freelance Position

Calendar Year	Graduates Employed who are Self-	Total Graduates
	Employed or Working Freelance	Employed in the Field
2021	0	0
2022	0	0

Institutional Employment

Calendar Year	Graduates Employed in the Field who are Employed by the Institution, an Employer Owned by the Institution, or an Employer who Shares Ownership with the Institution.	Total Graduates Employed in the Field
2021	0	0
2022	0	0

Student's Initials:	Date:	
Initial only after v	ou have had sufficie	ent time to read and understand the information.

License Examination Passage Rates (includes data for the two calendar years prior to reporting)

Calendar	Number of	Number of	Number Who	Number Who	Passage
Year	Graduates in Calendar Year	Graduates Taking Exam	Passed First Available Exam	Failed First Available	Rate
		_		Exam	
2021	0	0	0	0	N/A
2022	0	0	0	0	N/A

Licensure examination passage data is not available from the state agency administering the examination. We are unable to collect data from # graduates.

Student's Initials:	Date:	
Initial only after y	ou have had sufficient t	time to read and understand the information.

Salary and Wage Information (includes data for the two calendar years prior to reporting)

Annual salary and wages reported for graduates employed in the field.

	, ,		. ,				
Calendar	Graduates	Graduates	\$20,001	\$35,001	\$40,001	\$45,001	No Salary
Year	Available for	Employed in	-	-	-	-	Information
	Employment	Field	\$25,000	\$40,000	\$45,000	\$50,000	Reported
2021	0	0	0	0	0	0	0
2022	0	0	0	0	0	0	0

A list of sources used to substantiate salary disclosures is available from the school by contacting your academic advisor or a campus staff member.

Student's Initials: Date:
Initial only after you have had sufficient time to read and understand the information.
Cost of Educational Program
Total charges for the program for students completing on-time in 2021: \$56,850. Additional charges may be incurred if the program is not completed on-time.
Total charges for the program for students completing on-time in 2022: \$57,566. Additional charges may be incurred if the program is not completed on-time.
Student's Initials:Date: Initial only after you have had sufficient time to read and understand the information.



Federal Student Loan Debt

Calendar Year(s)	Most recent three year cohort default rate, as reported by the United State Department of Educatio n.1	The percentage of enrolled students receiving federal student loans to pay for this program.	The average amount of federal student loan debt of graduates who took out federal student loans at this institution.	who took out federal student loans to pay for this program.	
2021	0.1%	43%	\$62,350	51%	
2022	0%	45%	\$56,490	64%	

the percentage of this school	I's students who were more than	270 days (9 months) behind on their federal student loans ost recent CDR reported by the U.S. Department of Educa	within
Student's Initials: Initial only after you have	Date: had sufficient time to read and	l understand the information.	
	placement rates, starting salaries	dary Education. Regardless of any information you may s, or license exam passage rates, this fact sheet contain	
be directed to the Bureau for F		at have not been satisfactorily answered by the institution at 2535 Capitol Oaks Drive, Suite 400, Sacramento, CA Sor by fax (916) 263-1897.	•
Student Name - Print			
Student Signature		Date	
20			
Jeff Dayton-Johnson		11/19/2023	
	School Official	Date	



Definitions

- "Number of Students Who Began the Program" means the number of students who began a program who were scheduled to complete the program within 100% of the published program length within the reporting calendar year and excludes all students who cancelled during the cancellation period.
- "Students Available for Graduation" is the number of students who began the program minus the number of students who have died, been incarcerated, or been called to active military duty.
- "Number of On-time Graduates" is the number of students who completed the program within 100% of the published program length within the reporting calendar year.
- "On-time Completion Rate" is the number of on-time graduates divided by the number of students available for graduation.
- "150% Graduates" is the number of students who completed the program within 150% of the program length (includes on-time graduates).
- "150% Completion Rate" is the number of students who completed the program in the reported calendar year within 150% of the published program length, including on-time graduates, divided by the number of students available for graduation.
- "Graduates Available for Employment" means the number of graduates minus the number of graduates unavailable for employment.
- "Graduates Unavailable for Employment" means the graduates who, after graduation, die, become incarcerated, are
 called to active military duty, are international students that leave the United States or do not have a visa allowing
 employment in the United States, or are continuing their education in an accredited or bureau-approved
 postsecondary institution.
- "Graduates Employed in the Field" means graduates who beginning within six months after a student completes the
 applicable educational program are gainfully employed, whose employment has been reported, and for whom the
 institution has documented verification of employment. For occupations for which the state requires passing an
 examination, the six months period begins after the announcement of the examination results for the first examination
 available after a student completes an applicable educational program.
- "Placement Rate Employed in the Field" is calculated by dividing the number of graduates gainfully employed in the field by the number of graduates available for employment.
- "Number of Graduates Taking Exam" is the number of graduates who took the first available exam in the reported calendar year.



- student completed a program.
- "Passage Rate" is calculated by dividing the number of graduates who passed the exam by the number of graduates who took the reported licensing exam.
- "Number Who Passed First Available Exam" is the number of graduates who took and passed the first available licensing exam after completing the program.
- "Salary" is as reported by graduate or graduate's employer.
- "No Salary Information Reported" is the number of graduates for whom, after making reasonable attempts, the school was not able to obtain salary information.

STUDENT'S RIGHT TO CANCEL

STUDENT'S RIGHT TO CANCEL

Students have the right to cancel their enrollment without any penalty or obligations and receive a full refund of charges paid through attendance at the first class session, or the seventh day after enrollment, whichever is later. After the end of the cancellation period, you also have the right to stop school at any time; and you have the right to receive a pro rata refund if you have completed 60 per cent or less of the scheduled days in the current payment period in your program through the last day of attendance.

A student who wishes to withdraw from the Middlebury Institute for academic or personal reasons may petition to do so at any time before the end of any semester. The petition may be obtained from the Records Office. Any refund of tuition will be based on the date of withdrawal. If you are using federal student financial aid funds to pay any portion of your tuition, you are only entitled to a refund of moneys not paid from federal student financial aid program funds. Cancellation shall occur when the student gives a dated, written notice of cancellation to MIIS. The written notice of cancellation, if sent by mail, is effective when deposited in the mail, properly addressed with postage prepaid, and does not require any particular form, so long as it is signed and dated. The student should keep proof of delivery from the post office until any tuition refund is received. If you are using federal student financial aid funds to pay any portion of your tuition, you are only entitled to a refund of moneys not paid from federal student financial aid program funds.

For the purpose of determining a refund under this section, a student shall be deemed to have withdrawn from a program of instruction when any of the following occurs:

- The student notifies the institution of the student's withdrawal or as of the date of the student's withdrawal, whichever is later.
- The institution terminates the student's enrollment for failure to maintain satisfactory progress; failure to abide by the rules and regulations of the institution; absences in excess of maximum set forth by the institution; and/or failure to meet financial obligations to the School.

NOTICE: YOU MAY ASSERT AGAINST THE HOLDER OF THE PROMISSORY NOTE YOU SIGNED IN ORDER TO FINANCE THE COST OF THE EDUCATIONAL PROGRAM ALL OF THE CLAIMS AND DEFENSES THAT YOU COULD ASSERT AGAINST THIS INSTITUTION, UP TO THE AMOUNT YOU HAVE ALREADY PAID UNDER THE PROMISSORY NOTE.

SCHOOL PERFORMANCE FACT SHEET CALENDAR YEARS 2021 & 2022

Certificate, Teaching Foreign
Language
1 semester

On-Time Completion Rates (Graduation Rates)

Includes data for the two calendar years prior to reporting.

Calendar Year	Number of Students Who Began the Program	Students Available for Graduation	Number of On- Time Graduates	On-Time Completion Rate
2021	0	0	0	0%
2022	0	0	0	0%

Student's Initials:	_Date:
Initial only after you have ha	ad sufficient time to read and understand the information.

Job Placement Rates (includes data for the two calendar years prior to reporting)

Calendar	Number of	Number of	Graduates	Graduates	Placement Rate %
Year	Students Who Began	Graduates	Available for Employment	Employed in the Field	Employed in the Field
	Program				
2021	0	0	0	0	0
2022	0	0	0	0	0

You may obtain from the institution a list of the employment positions determined to be in the field for which a student received education and training by contacting your academic advisor or a campus staff member.

Gainfully Employed Categories (includes data for the two calendar years prior to reporting)

Part-Time vs. Full-Time Employment

Calendar Year	Graduate Employed in the Field 20-29 Hours Per Week	Graduates Employed in the Field at Least 30 Hours Per Week	Total Graduates Employed in the Field
2021	0	0	0
2022	0	0	0

Single Position vs. Concurrent Aggregated Position

Calendar Year	Graduates Employed in the Field in a Single Position	Graduates Employed in the Field in Concurrent Aggregated Positions	Total Graduates Employed in the Field
2021	0	0	0
2022	0	0	0



Self-Employed / Freelance Position

Calendar Year	Graduates Employed who are Self-	Total Graduates	
	Employed or Working Freelance	Employed in the Field	
2021	0	0	
2022	0	0	

Institutional Employment

Calendar Year	Graduates Employed in the Field who are Employed by the Institution, an Employer Owned by the Institution, or an Employer who Shares Ownership with the Institution.	Total Graduates Employed in the Field
2021	0	0
2022	0	0

Student's Initials	:Date:	
Initial only after y	ou have had suff	ficient time to read and understand the information.

License Examination Passage Rates (includes data for the two calendar years prior to reporting)

Calendar Year	Number of Graduates in Calendar Year	Number of Graduates Taking Exam	Number Who Passed First Available Exam	Number Who Failed First Available Exam	Passage Rate
2021	0	0	0	0	N/A
2022	0	0	0	0	N/A

	Licensure examination passage data is	s not available from	the state agency a	administering the	examination. \	We are
ı	unable to collect data from # graduates	S .				

Student's Initials:	Date:	
Initial only after yo	ou have had sufficient time	to read and understand the information.


Salary and Wage Information (includes data for the two calendar years prior to reporting)

Annual salary and wages reported for graduates employed in the field.

Calendar Year	Graduates Available for Employment	Graduates Employed in Field	\$20,001 - \$25,000	•	•	. ,	No Salary Information Reported
2021	0	0	0	0	0	0	0
2022	0	0	0	0	0	0	0

A list of sources used to substantiate salary disclosures is available from the school by contacting your academic advisor or a campus staff member.

Student's Initials:Date: Initial only after you have had sufficient time to read and understand the information.
0 ((5) (1)
Cost of Educational Program
Total charges for the program for students completing on-time in 2021: \$21,317. Additional charges may be incurred if the program is not completed on-time.
Total charges for the program for students completing on-time in 2022: \$22,383. Additional charges may be incurred if the program is not completed on-time.
Student's Initials:Date: Initial only after you have had sufficient time to read and understand the information.



Federal Student Loan Debt

Calendar Year(s)	Most recent three year cohort default rate, as reported by the United State Department of Educatio n.1	The percentage of enrolled students receiving federal student loans to pay for this program.	The average amount of federal student loan debt of graduates who took out federal student loans at this institution.	The percentage of graduates who took out federal student loans to pay for this program.
2021	0.1%	n/a	n/a	n/a
2022	0%	n/a	n/a	n/a

Student Name - Print Student Signature Jeff Dayton-Johnson School Official	Date 11/19/2023
	Date
	Date
Student Name - Print	
Any questions a student may have regarding this fact sheet that be directed to the Bureau for Private Postsecondary Education a vww.bppe.ca.gov, toll-free telephone number (888) 370-7589 or	at 2535 Capitol Oaks Drive, Suite 400, Sacramento, CA 95833,
This fact sheet is filed with the Bureau for Private Postseconda elating to completion rates, placement rates, starting salaries, information as calculated pursuant to state law.	
Student's Initials:Date: Initial only after you have had sufficient time to read and or	understand the information.
three years of when the first payment was due. This is the mos	70 days (9 months) behind on their federal student loans within
1The percentage of students who defaulted on their federal stu	udent loans is called the Cohort Default Rate (CDR). It shows



Definitions

- "Number of Students Who Began the Program" means the number of students who began a program who were scheduled to complete the program within 100% of the published program length within the reporting calendar year and excludes all students who cancelled during the cancellation period.
- "Students Available for Graduation" is the number of students who began the program minus the number of students who have died, been incarcerated, or been called to active military duty.
- "Number of On-time Graduates" is the number of students who completed the program within 100% of the published program length within the reporting calendar year.
- "On-time Completion Rate" is the number of on-time graduates divided by the number of students available for graduation.
- "150% Graduates" is the number of students who completed the program within 150% of the program length (includes on-time graduates).
- "150% Completion Rate" is the number of students who completed the program in the reported calendar year within 150% of the published program length, including on-time graduates, divided by the number of students available for graduation.
- "Graduates Available for Employment" means the number of graduates minus the number of graduates unavailable for employment.
- "Graduates Unavailable for Employment" means the graduates who, after graduation, die, become incarcerated, are
 called to active military duty, are international students that leave the United States or do not have a visa allowing
 employment in the United States, or are continuing their education in an accredited or bureau-approved
 postsecondary institution.
- "Graduates Employed in the Field" means graduates who beginning within six months after a student completes the
 applicable educational program are gainfully employed, whose employment has been reported, and for whom the
 institution has documented verification of employment. For occupations for which the state requires passing an
 examination, the six months period begins after the announcement of the examination results for the first examination
 available after a student completes an applicable educational program.
- "Placement Rate Employed in the Field" is calculated by dividing the number of graduates gainfully employed in the field by the number of graduates available for employment.
- "Number of Graduates Taking Exam" is the number of graduates who took the first available exam in the reported calendar year.



- student completed a program.
- "Passage Rate" is calculated by dividing the number of graduates who passed the exam by the number of graduates who took the reported licensing exam.
- "Number Who Passed First Available Exam" is the number of graduates who took and passed the first available licensing exam after completing the program.
- "Salary" is as reported by graduate or graduate's employer.
- "No Salary Information Reported" is the number of graduates for whom, after making reasonable attempts, the school was not able to obtain salary information.

STUDENT'S RIGHT TO CANCEL

STUDENT'S RIGHT TO CANCEL

Students have the right to cancel their enrollment without any penalty or obligations and receive a full refund of charges paid through attendance at the first class session, or the seventh day after enrollment, whichever is later. After the end of the cancellation period, you also have the right to stop school at any time; and you have the right to receive a pro rata refund if you have completed 60 per cent or less of the scheduled days in the current payment period in your program through the last day of attendance.

A student who wishes to withdraw from the Middlebury Institute for academic or personal reasons may petition to do so at any time before the end of any semester. The petition may be obtained from the Records Office. Any refund of tuition will be based on the date of withdrawal. If you are using federal student financial aid funds to pay any portion of your tuition, you are only entitled to a refund of moneys not paid from federal student financial aid program funds. Cancellation shall occur when the student gives a dated, written notice of cancellation to MIIS. The written notice of cancellation, if sent by mail, is effective when deposited in the mail, properly addressed with postage prepaid, and does not require any particular form, so long as it is signed and dated. The student should keep proof of delivery from the post office until any tuition refund is received. If you are using federal student financial aid funds to pay any portion of your tuition, you are only entitled to a refund of moneys not paid from federal student financial aid program funds.

For the purpose of determining a refund under this section, a student shall be deemed to have withdrawn from a program of instruction when any of the following occurs:

- The student notifies the institution of the student's withdrawal or as of the date of the student's withdrawal, whichever is later.
- The institution terminates the student's enrollment for failure to maintain satisfactory progress; failure to abide by the rules and regulations of the institution; absences in excess of maximum set forth by the institution; and/or failure to meet financial obligations to the School.

NOTICE: YOU MAY ASSERT AGAINST THE HOLDER OF THE PROMISSORY NOTE YOU SIGNED IN ORDER TO FINANCE THE COST OF THE EDUCATIONAL PROGRAM ALL OF THE CLAIMS AND DEFENSES THAT YOU COULD ASSERT AGAINST THIS INSTITUTION, UP TO THE AMOUNT YOU HAVE ALREADY PAID UNDER THE PROMISSORY NOTE.

SCHOOL PERFORMANCE FACT SHEET CALENDAR YEARS 2021 & 2022

Master of Arts, Teaching Foreign Language 3 semesters

On-Time Completion Rates (Graduation Rates)

Includes data for the two calendar years prior to reporting.

Calendar Year	Number of Students Who Began the Program	Students Available for Graduation	Number of On- Time Graduates	On-Time Completion Rate
2021	9	9	3	33%
2022	8	8	4	50%

Student's Initials	:Date:	
Initial only after y	ou have had sufficient	t time to read and understand the information.

Job Placement Rates (includes data for the two calendar years prior to reporting)

Calendar	Number of	Number of	Graduates	Graduates	Placement Rate %
Year	Students	Graduates	Available for	Employed in the	Employed in the
	Who		Employment	Field	Field
	Began				
	Program				
2021	9	9	9	0	0
2022	8	8	8	0	0

You may obtain from the institution a list of the employment positions determined to be in the field for which a student received education and training by contacting your academic advisor or a campus staff member.

Gainfully Employed Categories (includes data for the two calendar years prior to reporting)

Part-Time vs. Full-Time Employment

Calendar Year	Graduate Employed in the Field 20-29 Hours Per Week	Graduates Employed in the Field at Least 30 Hours Per Week	Total Graduates Employed in the Field
2021	0	0	0
2022	0	0	0

Single Position vs. Concurrent Aggregated Position

Calendar Year	Graduates Employed in the Field in a Single Position	Graduates Employed in the Field in Concurrent Aggregated Positions	Total Graduates Employed in the Field
2021	0	0	0
2022	0	0	0

Self-Employed / Freelance Position

Calendar Year	Graduates Employed who are Self-	Total Graduates
	Employed or Working Freelance	Employed in the Field
2021	0	0
2022	0	0

Institutional Employment

Calendar Year	Graduates Employed in the Field who are Employed by the Institution, an Employer Owned by the Institution, or an Employer who Shares Ownership with the Institution.	Total Graduates Employed in the Field
2021	0	0
2022	0	0

Student's Initials:	_Date:
Initial only after you have ha	ad sufficient time to read and understand the information.

License Examination Passage Rates (includes data for the two calendar years prior to reporting)

Calendar Year	Number of Graduates in Calendar Year	Number of Graduates Taking Exam	Number Who Passed First Available Exam	Number Who Failed First Available Exam	Passage Rate
2021	0	0	0	0	N/A
2022	0	0	0	0	N/A

Licensure examination passage data is not available from the state agency administering the examination. We are unable to collect data from # graduates.

Student's Initials	:Date:	
Initial only after	you have had sufficient	time to read and understand the information.

Salary and Wage Information (includes data for the two calendar years prior to reporting)

Annual salary and wages reported for graduates employed in the field.

	, ,		. ,				
Calendar	Graduates	Graduates	\$20,001	\$35,001	\$40,001	\$45,001	No Salary
Year	Available for	Employed in	-	-	-	-	Information
	Employment	Field	\$25,000	\$40,000	\$45,000	\$50,000	Reported
2021	0	0	0	0	0	0	0
2022	0	0	0	0	0	0	0

A list of sources used to substantiate salary disclosures is available from the school by contacting your academic advisor or a campus staff member.

Student's Initials:Date:Date:
initial only after you have had sufficient time to read and understand the information.
Cost of Educational Program
Total charges for the program for students completing on-time in 2021: \$63,951. Additional charges may be incurred if the program is not completed on-time.
Total charges for the program for students completing on-time in 2022: \$60,766. Additional charges may be incurred if the program is not completed on-time.
Student's Initials:Date: Initial only after you have had sufficient time to read and understand the information.



Federal Student Loan Debt

Calendar Year(s)	Most recent three year cohort default rate, as reported by the United State Department of Educatio n.1	The percentage of enrolled students receiving federal student loans to pay for this program.	The average amount of federal student loan debt of graduates who took out federal student loans at this institution.	The percentage of graduates who took out federal student loans to pay for this program.
2021	0.1%	43%	\$62,530	51%
2022	0%	45%	\$56,488	25%

	2022			1,	
	the percentage of	f this school's students who	were more than 270 o	days (9 months) behind	l bhort Default Rate (CDR). It shows on their federal student loans withir he U.S. Department of Education.
	Student's Initia Initial only after	lls:Date: _ r you have had sufficient	time to read and und	derstand the information	on.
re	elating to complet		s, starting salaries, or	•	of any information you may have rates, this fact sheet contains the
b	e directed to the E		ondary Education at 25	535 Capitol Oaks Drive,	ily answered by the institution may Suite 400, Sacramento, CA 95833
	Student Name - Pr	rint			
	Student Signature			Date	
	20				
	Jeff Dayton-Johns	on		11/19/2	2023
		School Of	ficial	Date	
					Page 6 of 9



Definitions

- "Number of Students Who Began the Program" means the number of students who began a program who were scheduled to complete the program within 100% of the published program length within the reporting calendar year and excludes all students who cancelled during the cancellation period.
- "Students Available for Graduation" is the number of students who began the program minus the number of students who have died, been incarcerated, or been called to active military duty.
- "Number of On-time Graduates" is the number of students who completed the program within 100% of the published program length within the reporting calendar year.
- "On-time Completion Rate" is the number of on-time graduates divided by the number of students available for graduation.
- "150% Graduates" is the number of students who completed the program within 150% of the program length (includes on-time graduates).
- "150% Completion Rate" is the number of students who completed the program in the reported calendar year within 150% of the published program length, including on-time graduates, divided by the number of students available for graduation.
- "Graduates Available for Employment" means the number of graduates minus the number of graduates unavailable for employment.
- "Graduates Unavailable for Employment" means the graduates who, after graduation, die, become incarcerated, are
 called to active military duty, are international students that leave the United States or do not have a visa allowing
 employment in the United States, or are continuing their education in an accredited or bureau-approved
 postsecondary institution.
- "Graduates Employed in the Field" means graduates who beginning within six months after a student completes the
 applicable educational program are gainfully employed, whose employment has been reported, and for whom the
 institution has documented verification of employment. For occupations for which the state requires passing an
 examination, the six months period begins after the announcement of the examination results for the first examination
 available after a student completes an applicable educational program.
- "Placement Rate Employed in the Field" is calculated by dividing the number of graduates gainfully employed in the field by the number of graduates available for employment.
- "Number of Graduates Taking Exam" is the number of graduates who took the first available exam in the reported calendar year.



- student completed a program.
- "Passage Rate" is calculated by dividing the number of graduates who passed the exam by the number of graduates who took the reported licensing exam.
- "Number Who Passed First Available Exam" is the number of graduates who took and passed the first available licensing exam after completing the program.
- "Salary" is as reported by graduate or graduate's employer.
- "No Salary Information Reported" is the number of graduates for whom, after making reasonable attempts, the school was not able to obtain salary information.

STUDENT'S RIGHT TO CANCEL

STUDENT'S RIGHT TO CANCEL

Students have the right to cancel their enrollment without any penalty or obligations and receive a full refund of charges paid through attendance at the first class session, or the seventh day after enrollment, whichever is later. After the end of the cancellation period, you also have the right to stop school at any time; and you have the right to receive a pro rata refund if you have completed 60 per cent or less of the scheduled days in the current payment period in your program through the last day of attendance.

A student who wishes to withdraw from the Middlebury Institute for academic or personal reasons may petition to do so at any time before the end of any semester. The petition may be obtained from the Records Office. Any refund of tuition will be based on the date of withdrawal. If you are using federal student financial aid funds to pay any portion of your tuition, you are only entitled to a refund of moneys not paid from federal student financial aid program funds. Cancellation shall occur when the student gives a dated, written notice of cancellation to MIIS. The written notice of cancellation, if sent by mail, is effective when deposited in the mail, properly addressed with postage prepaid, and does not require any particular form, so long as it is signed and dated. The student should keep proof of delivery from the post office until any tuition refund is received. If you are using federal student financial aid funds to pay any portion of your tuition, you are only entitled to a refund of moneys not paid from federal student financial aid program funds.

For the purpose of determining a refund under this section, a student shall be deemed to have withdrawn from a program of instruction when any of the following occurs:

- The student notifies the institution of the student's withdrawal or as of the date of the student's withdrawal, whichever is later.
- The institution terminates the student's enrollment for failure to maintain satisfactory progress; failure to abide by the rules and regulations of the institution; absences in excess of maximum set forth by the institution; and/or failure to meet financial obligations to the School.

NOTICE: YOU MAY ASSERT AGAINST THE HOLDER OF THE PROMISSORY NOTE YOU SIGNED IN ORDER TO FINANCE THE COST OF THE EDUCATIONAL PROGRAM ALL OF THE CLAIMS AND DEFENSES THAT YOU COULD ASSERT AGAINST THIS INSTITUTION, UP TO THE AMOUNT YOU HAVE ALREADY PAID UNDER THE PROMISSORY NOTE.

SCHOOL PERFORMANCE FACT SHEET CALENDAR YEARS 2021 & 2022

Master of Arts, Translation and Interpretation 4 semesters

On-Time Completion Rates (Graduation Rates)

Includes data for the two calendar years prior to reporting.

Calendar Year	Number of Students Who Began the Program	Students Available for Graduation	Number of On- Time Graduates	On-Time Completion Rate
2021	32	32	15	47%
2022	22	22	16	73%

Student's Initials	:Date:			
Initial only after y	ou have had sufficient	time to read and	d understand	the information.

Job Placement Rates (includes data for the two calendar years prior to reporting)

Calendar Year	Number of Students Who Began Program	Number of Graduates	Graduates Available for Employment	Graduates Employed in the Field	Placement Rate % Employed in the Field
2021	32	32	32	0	0
2022	22	21	21	0	0

You may obtain from the institution a list of the employment positions determined to be in the field for which a student received education and training by contacting your academic advisor or a campus staff member.

Gainfully Employed Categories (includes data for the two calendar years prior to reporting)

Part-Time vs. Full-Time Employment

Calendar Year	Graduate Employed	Graduates Employed in the	Total Graduates
	in the Field	Field at Least 30 Hours Per	Employed in the
	20-29 Hours Per	Week	Field
	Week		
2021	0	0	0
2022	0	0	0

Single Position vs. Concurrent Aggregated Position

Calendar Year	Graduates Employed in the Field in a Single Position	Graduates Employed in the Field in Concurrent Aggregated Positions	Total Graduates Employed in the Field
2021	0	0	0
2022	0	0	0

Self-Employed / Freelance Position

Calendar Year	Graduates Employed who are Self-	Total Graduates
	Employed or Working Freelance	Employed in the Field
2021	0	0
2022	0	0

Institutional Employment

Calendar Year	Graduates Employed in the Field who are Employed by the Institution, an Employer Owned by the Institution, or an Employer who Shares Ownership with the Institution.	Total Graduates Employed in the Field
2021	0	0
2022	0	0

Student's Initials	:Date:	
Initial only after y	ou have had suff	ficient time to read and understand the information.

License Examination Passage Rates (includes data for the two calendar years prior to reporting)

Calendar Year	Number of Graduates in Calendar Year	Number of Graduates Taking Exam	Number Who Passed First Available Exam	Number Who Failed First Available Exam	Passage Rate
2021	0	0	0	0	N/A
2022	0	0	0	0	N/A

Licensure examination passage data is not available from the state agency administering the examination.	We are
unable to collect data from # graduates.	

Student's Initials:	Date:	
Initial only after yo	u have had sufficient time to r	ead and understand the information.

Student's Initials:

Middlebury Institute of International Studies at Monterey 460 Pierce Street Monterey, CA 93940 831-647-4000 | www.middlebury.edu/institute

Salary and Wage Information (includes data for the two calendar years prior to reporting)

Annual salary and wages reported for graduates employed in the field.

Date:

Calendar Year	Graduates Available for Employment	Graduates Employed in Field	\$20,001 - \$25,000	•	•		No Salary Information Reported
2021	0	0	0	0	0	0	0
2022	0	0	0	0	0	0	0

A list of sources used to substantiate salary disclosures is available from the school by contacting your academic advisor or a campus staff member.

Initial only after you have had sufficient time to read and understand the information.					
Cost of Educational Program					
Total charges for the program for students completing on-time in 2021: \$85,268. Additional charges may be incurred if the program is not completed on-time.					
Total charges for the program for students completing on-time in 2022: \$89,532. Additional charges may be incurred if the program is not completed on-time.					
Student's Initials:Date: Initial only after you have had sufficient time to read and understand the information.					



Most recent three year cohort default

Calendar

Year(s)

Jeff Dayton-Johnson

School Official

Middlebury Institute of International Studies at Monterey 460 Pierce Street Monterey, CA 93940 831-647-4000 | www.middlebury.edu/institute

The average amount

of federal student

Federal Student Loan Debt

The percentage of graduates

who took out federal student

		rate, as reported by the United State Department of	students receiving federal student	loan debt of graduates who took out federal student	loans to pay for this program.				
		Educatio n.1	loans to pay for this program.	loans at this institution.					
	2021	0.1%	43%	\$62,350	51%				
	2022	0%	45%	\$67,706	25%				
	the percentage of three years of whe Student's Initial	f this school's students when the first payment was	o were more than 270 odue. This is the most re	days (9 months) behind on the cent CDR reported by the cent CDR reporte	whort Default Rate (CDR). It shows on their federal student loans within the U.S. Department of Education.				
r	elating to comple		es, starting salaries, or		of any information you may have rates, this fact sheet contains the				
k	Any questions a student may have regarding this fact sheet that have not been satisfactorily answered by the institution may be directed to the Bureau for Private Postsecondary Education at 2535 Capitol Oaks Drive, Suite 400, Sacramento, CA 95833, www.bppe.ca.gov, toll-free telephone number (888) 370-7589 or by fax (916) 263-1897.								
	Student Name - P	rint							
	Student Signature			Date					
	20								

The percentage

of enrolled

11/19/2023

Date



Definitions

- "Number of Students Who Began the Program" means the number of students who began a program who were scheduled to complete the program within 100% of the published program length within the reporting calendar year and excludes all students who cancelled during the cancellation period.
- "Students Available for Graduation" is the number of students who began the program minus the number of students who have died, been incarcerated, or been called to active military duty.
- "Number of On-time Graduates" is the number of students who completed the program within 100% of the published program length within the reporting calendar year.
- "On-time Completion Rate" is the number of on-time graduates divided by the number of students available for graduation.
- "150% Graduates" is the number of students who completed the program within 150% of the program length (includes on-time graduates).
- "150% Completion Rate" is the number of students who completed the program in the reported calendar year within 150% of the published program length, including on-time graduates, divided by the number of students available for graduation.
- "Graduates Available for Employment" means the number of graduates minus the number of graduates unavailable for employment.
- "Graduates Unavailable for Employment" means the graduates who, after graduation, die, become incarcerated, are
 called to active military duty, are international students that leave the United States or do not have a visa allowing
 employment in the United States, or are continuing their education in an accredited or bureau-approved
 postsecondary institution.
- "Graduates Employed in the Field" means graduates who beginning within six months after a student completes the
 applicable educational program are gainfully employed, whose employment has been reported, and for whom the
 institution has documented verification of employment. For occupations for which the state requires passing an
 examination, the six months period begins after the announcement of the examination results for the first examination
 available after a student completes an applicable educational program.
- "Placement Rate Employed in the Field" is calculated by dividing the number of graduates gainfully employed in the field by the number of graduates available for employment.
- "Number of Graduates Taking Exam" is the number of graduates who took the first available exam in the reported calendar year.



- student completed a program.
- "Passage Rate" is calculated by dividing the number of graduates who passed the exam by the number of graduates who took the reported licensing exam.
- "Number Who Passed First Available Exam" is the number of graduates who took and passed the first available licensing exam after completing the program.
- "Salary" is as reported by graduate or graduate's employer.
- "No Salary Information Reported" is the number of graduates for whom, after making reasonable attempts, the school was not able to obtain salary information.

STUDENT'S RIGHT TO CANCEL

STUDENT'S RIGHT TO CANCEL

Students have the right to cancel their enrollment without any penalty or obligations and receive a full refund of charges paid through attendance at the first class session, or the seventh day after enrollment, whichever is later. After the end of the cancellation period, you also have the right to stop school at any time; and you have the right to receive a pro rata refund if you have completed 60 per cent or less of the scheduled days in the current payment period in your program through the last day of attendance.

A student who wishes to withdraw from the Middlebury Institute for academic or personal reasons may petition to do so at any time before the end of any semester. The petition may be obtained from the Records Office. Any refund of tuition will be based on the date of withdrawal. If you are using federal student financial aid funds to pay any portion of your tuition, you are only entitled to a refund of moneys not paid from federal student financial aid program funds. Cancellation shall occur when the student gives a dated, written notice of cancellation to MIIS. The written notice of cancellation, if sent by mail, is effective when deposited in the mail, properly addressed with postage prepaid, and does not require any particular form, so long as it is signed and dated. The student should keep proof of delivery from the post office until any tuition refund is received. If you are using federal student financial aid funds to pay any portion of your tuition, you are only entitled to a refund of moneys not paid from federal student financial aid program funds.

For the purpose of determining a refund under this section, a student shall be deemed to have withdrawn from a program of instruction when any of the following occurs:

- The student notifies the institution of the student's withdrawal or as of the date of the student's withdrawal, whichever is later.
- The institution terminates the student's enrollment for failure to maintain satisfactory progress; failure to abide by the rules and regulations of the institution; absences in excess of maximum set forth by the institution; and/or failure to meet financial obligations to the School.

NOTICE: YOU MAY ASSERT AGAINST THE HOLDER OF THE PROMISSORY NOTE YOU SIGNED IN ORDER TO FINANCE THE COST OF THE EDUCATIONAL PROGRAM ALL OF THE CLAIMS AND DEFENSES THAT YOU COULD ASSERT AGAINST THIS INSTITUTION, UP TO THE AMOUNT YOU HAVE ALREADY PAID UNDER THE PROMISSORY NOTE.

SCHOOL PERFORMANCE FACT SHEET CALENDAR YEARS 2021 & 2022

Joint Master of Arts, Translation & Interpretation and Translation & Localization Management 4 semesters

On-Time Completion Rates (Graduation Rates)

Includes data for the two calendar years prior to reporting.

Calendar Year	Number of Students Who Began the Program	Students Available for Graduation	Number of On- Time Graduates	On-Time Completion Rate
2021	0	0	0	0%
2022	1	1	1	100%

Student's Initials:	:Date:	
Initial only after y	ou have had suffic	ient time to read and understand the information.

Job Placement Rates (includes data for the two calendar years prior to reporting)

Calendar Year	Number of Students Who	Number of Graduates	Graduates Available for Employment	Graduates Employed in the Field	Placement Rate % Employed in the Field
	Began Program				
2021	0	0	0	0	0
2022	1	1	1	0	0

You may obtain from the institution a list of the employment positions determined to be in the field for which a student received education and training by contacting your academic advisor or a campus staff member.

Gainfully Employed Categories (includes data for the two calendar years prior to reporting)

Part-Time vs. Full-Time Employment

Calendar Year	Graduate Employed in the Field 20-29 Hours Per Week	Graduates Employed in the Field at Least 30 Hours Per Week	Total Graduates Employed in the Field
2021	0	0	0
2022	0	0	0

Single Position vs. Concurrent Aggregated Position

Calendar Year	Graduates Employed in the Field in a Single Position	Graduates Employed in the Field in Concurrent Aggregated Positions	Total Graduates Employed in the Field
2021	0	0	0
2022	0	0	0



Self-Employed / Freelance Position

Calendar Year	Graduates Employed who are Self-	Total Graduates
	Employed or Working Freelance	Employed in the Field
2021	0	0
2022	0	0

Institutional Employment

Calendar Year	Graduates Employed in the Field who are Employed by the Institution, an Employer Owned by the Institution, or an Employer who Shares Ownership with the Institution.	Total Graduates Employed in the Field
2021	0	0
2022	0	0

Student's Initials	:Date:	
Initial only after y	ou have had suff	ficient time to read and understand the information.

License Examination Passage Rates (includes data for the two calendar years prior to reporting)

Calendar Year	Number of Graduates in Calendar Year	Number of Graduates Taking Exam	Number Who Passed First Available Exam	Number Who Failed First Available Exam	Passage Rate
2021	0	0	0	0	N/A
2022	0	0	0	0	N/A

	Licensure examination passage data is	not available from t	the state agency ac	dministering the	examination. \	We are
ı	unable to collect data from # graduates	3.				

Student's Initials:	Date:	
Initial only after yo	ou have had sufficient time	to read and understand the information.

Salary and Wage Information (includes data for the two calendar years prior to reporting)

Annual salary and wages reported for graduates employed in the field.

Calendar Year	Graduates Available for Employment	Graduates Employed in Field	\$20,001 - \$25,000	•	\$40,001 - \$45,000	-	No Salary Information Reported
2021	0	0	0	0	0	0	0
2022	0	0	0	0	0	0	0

A list of sources used to substantiate salary disclosures is available from the school by contacting your academic advisor or a campus staff member.

Student's Initials:Date:
Initial only after you have had sufficient time to read and understand the information.
Cost of Educational Program
Total charges for the program for students completing on-time in 2021: \$127,902. Additional charges may be incurred if the program is not completed on-time.
Total charges for the program for students completing on-time in 2022: \$134,298. Additional charges may be incurred if the program is not completed on-time.
Student's Initials:Date:




Federal Student Loan Debt

Calendar Year(s)	Most recent three year cohort default rate, as reported by the United State Department of Educatio n.1	The percentage of enrolled students receiving federal student loans to pay for this program.	The average amount of federal student loan debt of graduates who took out federal student loans at this institution.	The percentage of graduates who took out federal student loans to pay for this program.
2021	0.1%	43%	\$62,530	51%
2022	0%	45%	\$60,082	46%

2022	0%	45%	\$60,082	46%
the percentage of	f this school's students wh	o were more than 270 o	days (9 months) behind	Dhort Default Rate (CDR). It shows on their federal student loans within he U.S. Department of Education.
his fact sheet is file	r you have had sufficiented with the Bureau for Priva , placement rates, starting	te Postsecondary Educ	cation. Regardless of any	on. y information you may have relating fact sheet contains the information
oe directed to the E	, ,	condary Education at 25	535 Capitol Oaks Drive,	ily answered by the institution may Suite 400, Sacramento, CA 95833,
Student Name - Pr	rint			
Student Signature			Date	
20				
Jeff Dayton-J	Johnson		11/19/2023	

School Official	Date	
		Page 7 of 9
		i aye i Ui 3



Definitions

- "Number of Students Who Began the Program" means the number of students who began a program who were scheduled to complete the program within 100% of the published program length within the reporting calendar year and excludes all students who cancelled during the cancellation period.
- "Students Available for Graduation" is the number of students who began the program minus the number of students who have died, been incarcerated, or been called to active military duty.
- "Number of On-time Graduates" is the number of students who completed the program within 100% of the published program length within the reporting calendar year.
- "On-time Completion Rate" is the number of on-time graduates divided by the number of students available for graduation.
- "150% Graduates" is the number of students who completed the program within 150% of the program length (includes on-time graduates).
- "150% Completion Rate" is the number of students who completed the program in the reported calendar year within 150% of the published program length, including on-time graduates, divided by the number of students available for graduation.
- "Graduates Available for Employment" means the number of graduates minus the number of graduates unavailable for employment.
- "Graduates Unavailable for Employment" means the graduates who, after graduation, die, become incarcerated, are
 called to active military duty, are international students that leave the United States or do not have a visa allowing
 employment in the United States, or are continuing their education in an accredited or bureau-approved
 postsecondary institution.
- "Graduates Employed in the Field" means graduates who beginning within six months after a student completes the
 applicable educational program are gainfully employed, whose employment has been reported, and for whom the
 institution has documented verification of employment. For occupations for which the state requires passing an
 examination, the six months period begins after the announcement of the examination results for the first examination
 available after a student completes an applicable educational program.
- "Placement Rate Employed in the Field" is calculated by dividing the number of graduates gainfully employed in the field by the number of graduates available for employment.
- "Number of Graduates Taking Exam" is the number of graduates who took the first available exam in the reported calendar year.



- student completed a program.
- "Passage Rate" is calculated by dividing the number of graduates who passed the exam by the number of graduates who took the reported licensing exam.
- "Number Who Passed First Available Exam" is the number of graduates who took and passed the first available licensing exam after completing the program.
- "Salary" is as reported by graduate or graduate's employer.
- "No Salary Information Reported" is the number of graduates for whom, after making reasonable attempts, the school was not able to obtain salary information.

STUDENT'S RIGHT TO CANCEL

STUDENT'S RIGHT TO CANCEL

Students have the right to cancel their enrollment without any penalty or obligations and receive a full refund of charges paid through attendance at the first class session, or the seventh day after enrollment, whichever is later. After the end of the cancellation period, you also have the right to stop school at any time; and you have the right to receive a pro rata refund if you have completed 60 per cent or less of the scheduled days in the current payment period in your program through the last day of attendance.

A student who wishes to withdraw from the Middlebury Institute for academic or personal reasons may petition to do so at any time before the end of any semester. The petition may be obtained from the Records Office. Any refund of tuition will be based on the date of withdrawal. If you are using federal student financial aid funds to pay any portion of your tuition, you are only entitled to a refund of moneys not paid from federal student financial aid program funds. Cancellation shall occur when the student gives a dated, written notice of cancellation to MIIS. The written notice of cancellation, if sent by mail, is effective when deposited in the mail, properly addressed with postage prepaid, and does not require any particular form, so long as it is signed and dated. The student should keep proof of delivery from the post office until any tuition refund is received. If you are using federal student financial aid funds to pay any portion of your tuition, you are only entitled to a refund of moneys not paid from federal student financial aid program funds.

For the purpose of determining a refund under this section, a student shall be deemed to have withdrawn from a program of instruction when any of the following occurs:

- The student notifies the institution of the student's withdrawal or as of the date of the student's withdrawal, whichever is later.
- The institution terminates the student's enrollment for failure to maintain satisfactory progress; failure to abide by the rules and regulations of the institution; absences in excess of maximum set forth by the institution; and/or failure to meet financial obligations to the School.

NOTICE: YOU MAY ASSERT AGAINST THE HOLDER OF THE PROMISSORY NOTE YOU SIGNED IN ORDER TO FINANCE THE COST OF THE EDUCATIONAL PROGRAM ALL OF THE CLAIMS AND DEFENSES THAT YOU COULD ASSERT AGAINST THIS INSTITUTION, UP TO THE AMOUNT YOU HAVE ALREADY PAID UNDER THE PROMISSORY NOTE.

SCHOOL PERFORMANCE FACT SHEET CALENDAR YEARS 2021 & 2022

Master of Arts, Translation and Localization
Management
4 semesters

On-Time Completion Rates (Graduation Rates)

Includes data for the two calendar years prior to reporting.

Calendar Year	Number of Students Who Began the Program	Students Available for Graduation	Number of On- Time Graduates	On-Time Completion Rate
2021	74	74	55	74%
2021	68	68	63	93%

Student's Initi	als:	Date:
Initial only aft	er you have ha	d sufficient time to read and understand the information.

Job Placement Rates (includes data for the two calendar years prior to reporting)

Calendar	Number of	Number of	Graduates	Graduates	Placement Rate %
Year	Students	Graduates	Available for	Employed in the	Employed in the
	Who		Employment	Field	Field
	Began				
	Program				
2021	74	74	74	0	0
2022	68	65	65	0	0

You may obtain from the institution a list of the employment positions determined to be in the field for which a student received education and training by contacting your academic advisor or a campus staff member.

Gainfully Employed Categories (includes data for the two calendar years prior to reporting)

Part-Time vs. Full-Time Employment

Calendar Year	Graduate Employed in the Field 20-29 Hours Per Week	Graduates Employed in the Field at Least 30 Hours Per Week	Total Graduates Employed in the Field
2021	0	0	0
2022	0	0	0

Single Position vs. Concurrent Aggregated Position

Calendar Yea	r Graduates Employed in the Field in a Single Position	Graduates Employed in the Field in Concurrent Aggregated Positions	Total Graduates Employed in the Field
2021	0	0	0
2022	0	0	0



Self-Employed / Freelance Position

Calendar Year	Graduates Employed who are Self-	Total Graduates
	Employed or Working Freelance	Employed in the Field
2021	0	0
2022	0	0

Institutional Employment

Calendar Year	Graduates Employed in the Field who are Employed by the Institution, an Employer Owned by the Institution, or an Employer who Shares Ownership with the Institution.	Total Graduates Employed in the Field
2021	0	0
2022	0	0

Student's Initials	:Date:	
Initial only after y	ou have had suff	ficient time to read and understand the information.

License Examination Passage Rates (includes data for the two calendar years prior to reporting)

Calendar Year	Number of Graduates in Calendar Year	Number of Graduates Taking Exam	Number Who Passed First Available Exam	Number Who Failed First Available Exam	Passage Rate
2021	0	0	0	0	N/A
2022	0	0	0	0	N/A

	Licensure examination passage data is	s not available from	the state agency a	administering the	examination. \	We are
ı	unable to collect data from # graduates	S .				

Student's Initials:	Date:	
Initial only after yo	ou have had sufficient time	to read and understand the information.

Salary and Wage Information (includes data for the two calendar years prior to reporting)

Annual salary and wages reported for graduates employed in the field.

	, ,		. ,				
Calendar	Graduates	Graduates	\$20,001	\$35,001	\$40,001	\$45,001	No Salary
Year	Available for	Employed in	-	-	-	-	Information
	Employment	Field	\$25,000	\$40,000	\$45,000	\$50,000	Reported
2021	0	0	0	0	0	0	0
2022	0	0	0	0	0	0	0

A list of sources used to substantiate salary disclosures is available from the school by contacting your academic advisor or a campus staff member.

Student's Initials:Date:
Initial only after you have had sufficient time to read and understand the information.
0 ((5) (1) 15
Cost of Educational Program
Total charges for the program for students completing on-time in 2021: \$85,268. Additional charges may be incurred if the program is not completed on-time.
Total charges for the program for students completing on-time in 2022: \$89,532. Additional charges may be incurred if the program is not completed on-time.
Student's Initials:Date: Initial only after you have had sufficient time to read and understand the information.



Federal Student Loan Debt

Calendar Year(s)	Most recent three year cohort default rate, as reported by the United State Department of Educatio n.1	The percentage of enrolled students receiving federal student loans to pay for this program.	The average amount of federal student loan debt of graduates who took out federal student loans at this institution.	The percentage of graduates who took out federal student loans to pay for this program.
2021	0.1%	43%	\$62,530	51%
2022	0%	45%	\$60,101	28%

the percentage of this school's students who were more than 2	tudent loans is called the Cohort Default Rate (CDR). It shows 270 days (9 months) behind on their federal student loans within est recent CDR reported by the U.S. Department of Education.
Student's Initials:Date: Initial only after you have had sufficient time to read and	understand the information.
This fact sheet is filed with the Bureau for Private Postsecond relating to completion rates, placement rates, starting salaries information as calculated pursuant to state law.	
	at have not been satisfactorily answered by the institution may at 2535 Capitol Oaks Drive, Suite 400, Sacramento, CA 95833, or by fax (916) 263-1897.
Student Name - Print	
Student Signature	Date
Jeff Dayton-Johnson	11/19/2023
School Official	Date



Definitions

- "Number of Students Who Began the Program" means the number of students who began a program who were scheduled to complete the program within 100% of the published program length within the reporting calendar year and excludes all students who cancelled during the cancellation period.
- "Students Available for Graduation" is the number of students who began the program minus the number of students who have died, been incarcerated, or been called to active military duty.
- "Number of On-time Graduates" is the number of students who completed the program within 100% of the published program length within the reporting calendar year.
- "On-time Completion Rate" is the number of on-time graduates divided by the number of students available for graduation.
- "150% Graduates" is the number of students who completed the program within 150% of the program length (includes on-time graduates).
- "150% Completion Rate" is the number of students who completed the program in the reported calendar year within 150% of the published program length, including on-time graduates, divided by the number of students available for graduation.
- "Graduates Available for Employment" means the number of graduates minus the number of graduates unavailable for employment.
- "Graduates Unavailable for Employment" means the graduates who, after graduation, die, become incarcerated, are
 called to active military duty, are international students that leave the United States or do not have a visa allowing
 employment in the United States, or are continuing their education in an accredited or bureau-approved
 postsecondary institution.
- "Graduates Employed in the Field" means graduates who beginning within six months after a student completes the
 applicable educational program are gainfully employed, whose employment has been reported, and for whom the
 institution has documented verification of employment. For occupations for which the state requires passing an
 examination, the six months period begins after the announcement of the examination results for the first examination
 available after a student completes an applicable educational program.
- "Placement Rate Employed in the Field" is calculated by dividing the number of graduates gainfully employed in the field by the number of graduates available for employment.
- "Number of Graduates Taking Exam" is the number of graduates who took the first available exam in the reported calendar year.



- student completed a program.
- "Passage Rate" is calculated by dividing the number of graduates who passed the exam by the number of graduates who took the reported licensing exam.
- "Number Who Passed First Available Exam" is the number of graduates who took and passed the first available licensing exam after completing the program.
- "Salary" is as reported by graduate or graduate's employer.
- "No Salary Information Reported" is the number of graduates for whom, after making reasonable attempts, the school was not able to obtain salary information.

STUDENT'S RIGHT TO CANCEL

STUDENT'S RIGHT TO CANCEL

Students have the right to cancel their enrollment without any penalty or obligations and receive a full refund of charges paid through attendance at the first class session, or the seventh day after enrollment, whichever is later. After the end of the cancellation period, you also have the right to stop school at any time; and you have the right to receive a pro rata refund if you have completed 60 per cent or less of the scheduled days in the current payment period in your program through the last day of attendance.

A student who wishes to withdraw from the Middlebury Institute for academic or personal reasons may petition to do so at any time before the end of any semester. The petition may be obtained from the Records Office. Any refund of tuition will be based on the date of withdrawal. If you are using federal student financial aid funds to pay any portion of your tuition, you are only entitled to a refund of moneys not paid from federal student financial aid program funds. Cancellation shall occur when the student gives a dated, written notice of cancellation to MIIS. The written notice of cancellation, if sent by mail, is effective when deposited in the mail, properly addressed with postage prepaid, and does not require any particular form, so long as it is signed and dated. The student should keep proof of delivery from the post office until any tuition refund is received. If you are using federal student financial aid funds to pay any portion of your tuition, you are only entitled to a refund of moneys not paid from federal student financial aid program funds.

For the purpose of determining a refund under this section, a student shall be deemed to have withdrawn from a program of instruction when any of the following occurs:

- The student notifies the institution of the student's withdrawal or as of the date of the student's withdrawal, whichever is later.
- The institution terminates the student's enrollment for failure to maintain satisfactory progress; failure to abide by the rules and regulations of the institution; absences in excess of maximum set forth by the institution; and/or failure to meet financial obligations to the School.

NOTICE: YOU MAY ASSERT AGAINST THE HOLDER OF THE PROMISSORY NOTE YOU SIGNED IN ORDER TO FINANCE THE COST OF THE EDUCATIONAL PROGRAM ALL OF THE CLAIMS AND DEFENSES THAT YOU COULD ASSERT AGAINST THIS INSTITUTION, UP TO THE AMOUNT YOU HAVE ALREADY PAID UNDER THE PROMISSORY NOTE.

SCHOOL PERFORMANCE FACT SHEET CALENDAR YEARS 2021 & 2022

Master of Arts, Translation 4 semesters

On-Time Completion Rates (Graduation Rates)

Includes data for the two calendar years prior to reporting.

Calendar Year	Number of Students Who Began the Program	Students Available for Graduation	Number of On- Time Graduates	On-Time Completion Rate
2021	6	6	4	67%
2022	17	17	17	100%

Student's	Initials	:Date: _	
Initial only	after y	you have had suff	cient time to read and understand the information.

Job Placement Rates (includes data for the two calendar years prior to reporting)

Calendar Year	Number of Students Who Began Program	Number of Graduates	Graduates Available for Employment	Graduates Employed in the Field	Placement Rate % Employed in the Field
2021	6	6	6	0	0
2022	17	17	17	0	0

You may obtain from the institution a list of the employment positions determined to be in the field for which a student received education and training by contacting your academic advisor or a campus staff member.

Gainfully Employed Categories (includes data for the two calendar years prior to reporting)

Part-Time vs. Full-Time Employment

Calendar Year	Graduate Employed in the Field 20-29 Hours Per Week	Graduates Employed in the Field at Least 30 Hours Per Week	Total Graduates Employed in the Field
2021	0	0	0
2022	0	0	0

Single Position vs. Concurrent Aggregated Position

Calendar Year	Graduates Employed in the Field in a Single Position	Graduates Employed in the Field in Concurrent Aggregated Positions	Total Graduates Employed in the Field
2021	0	0	0
2022	0	0	0

Self-Employed / Freelance Position

Calendar Year	Graduates Employed who are Self-	Total Graduates
	Employed or Working Freelance	Employed in the Field
2021	0	0
2022	0	0

Institutional Employment

Calendar Year	Graduates Employed in the Field who are Employed by the Institution, an Employer Owned by the Institution, or an Employer who Shares Ownership with the Institution.	Total Graduates Employed in the Field
2021	0	0
2022	0	0

Student's Initials:	Date:	
Initial only after v	ou have had sufficie	ent time to read and understand the information.

License Examination Passage Rates (includes data for the two calendar years prior to reporting)

Calendar	Number of	Number of	Number Who	Number Who	Passage
Year	Graduates in	Graduates	Passed First	Failed First	Rate
	Calendar Year	Taking Exam	Available Exam	Available Exam	
2021	0	0	0	0	N/A
2022	0	0	0	0	N/A

Licensure examination passage data is not available from the state agency administering the examination. We are unable to collect data from # graduates.

Student's Initials:	Date:	
Initial only after yo	ou have had sufficient time	to read and understand the information.

Student's Initials:

Middlebury Institute of International Studies at Monterey 460 Pierce Street Monterey, CA 93940 831-647-4000 | www.middlebury.edu/institute

Salary and Wage Information (includes data for the two calendar years prior to reporting)

Annual salary and wages reported for graduates employed in the field.

Date:

Calendar Year	Graduates Available for Employment	Graduates Employed in Field	\$20,001 - \$25,000	•	•		No Salary Information Reported
2021	0	0	0	0	0	0	0
2022	0	0	0	0	0	0	0

A list of sources used to substantiate salary disclosures is available from the school by contacting your academic advisor or a campus staff member.

Initial only after you have had sufficient time to read and understand the information.					
Cost of Educational Program					
Total charges for the program for students completing on-time in 2021: \$85,268. Additional charges may be incurred if the program is not completed on-time.					
Total charges for the program for students completing on-time in 2022: \$89,532. Additional charges may be incurred if the program is not completed on-time.					
Student's Initials:Date: Initial only after you have had sufficient time to read and understand the information.					



Federal Student Loan Debt

Calendar Year(s)	Most recent three year cohort default rate, as reported by the United State Department of Educatio n.1	The percentage of enrolled students in 2021-22 receiving federal student loans to pay for this program.	The average amount of federal student loan debt of 2021 graduates who took out federal student loans at this institution.	The percentage of graduates in 2021 who took out federal student loans to pay for this program.
2021	0.1%	43%	\$62,530	51%
2022	0%	45%	\$56,562	21%

the percentage of this school's students who were more than 2 three years of when the first payment was due. This is the most	,
Student's Initials:Date: Initial only after you have had sufficient time to read and	understand the information.
This fact sheet is filed with the Bureau for Private Postsecond relating to completion rates, placement rates, starting salaries information as calculated pursuant to state law.	
Any questions a student may have regarding this fact sheet that be directed to the Bureau for Private Postsecondary Education awww.bppe.ca.gov, toll-free telephone number (888) 370-7589 o	at 2535 Capitol Oaks Drive, Suite 400, Sacramento, CA 95833,
Student Name - Print	
Student Signature	Date
20	
Jeff Dayton-Johnson	- 11/19/2023
School Official	Date 11/19/2023



Definitions

- "Number of Students Who Began the Program" means the number of students who began a program who were scheduled to complete the program within 100% of the published program length within the reporting calendar year and excludes all students who cancelled during the cancellation period.
- "Students Available for Graduation" is the number of students who began the program minus the number of students who have died, been incarcerated, or been called to active military duty.
- "Number of On-time Graduates" is the number of students who completed the program within 100% of the published program length within the reporting calendar year.
- "On-time Completion Rate" is the number of on-time graduates divided by the number of students available for graduation.
- "150% Graduates" is the number of students who completed the program within 150% of the program length (includes on-time graduates).
- "150% Completion Rate" is the number of students who completed the program in the reported calendar year within 150% of the published program length, including on-time graduates, divided by the number of students available for graduation.
- "Graduates Available for Employment" means the number of graduates minus the number of graduates unavailable for employment.
- "Graduates Unavailable for Employment" means the graduates who, after graduation, die, become incarcerated, are
 called to active military duty, are international students that leave the United States or do not have a visa allowing
 employment in the United States, or are continuing their education in an accredited or bureau-approved
 postsecondary institution.
- "Graduates Employed in the Field" means graduates who beginning within six months after a student completes the
 applicable educational program are gainfully employed, whose employment has been reported, and for whom the
 institution has documented verification of employment. For occupations for which the state requires passing an
 examination, the six months period begins after the announcement of the examination results for the first examination
 available after a student completes an applicable educational program.
- "Placement Rate Employed in the Field" is calculated by dividing the number of graduates gainfully employed in the field by the number of graduates available for employment.
- "Number of Graduates Taking Exam" is the number of graduates who took the first available exam in the reported calendar year.



- student completed a program.
- "Passage Rate" is calculated by dividing the number of graduates who passed the exam by the number of graduates who took the reported licensing exam.
- "Number Who Passed First Available Exam" is the number of graduates who took and passed the first available licensing exam after completing the program.
- "Salary" is as reported by graduate or graduate's employer.
- "No Salary Information Reported" is the number of graduates for whom, after making reasonable attempts, the school was not able to obtain salary information.

STUDENT'S RIGHT TO CANCEL

STUDENT'S RIGHT TO CANCEL

Students have the right to cancel their enrollment without any penalty or obligations and receive a full refund of charges paid through attendance at the first class session, or the seventh day after enrollment, whichever is later. After the end of the cancellation period, you also have the right to stop school at any time; and you have the right to receive a pro rata refund if you have completed 60 per cent or less of the scheduled days in the current payment period in your program through the last day of attendance.

A student who wishes to withdraw from the Middlebury Institute for academic or personal reasons may petition to do so at any time before the end of any semester. The petition may be obtained from the Records Office. Any refund of tuition will be based on the date of withdrawal. If you are using federal student financial aid funds to pay any portion of your tuition, you are only entitled to a refund of moneys not paid from federal student financial aid program funds. Cancellation shall occur when the student gives a dated, written notice of cancellation to MIIS. The written notice of cancellation, if sent by mail, is effective when deposited in the mail, properly addressed with postage prepaid, and does not require any particular form, so long as it is signed and dated. The student should keep proof of delivery from the post office until any tuition refund is received. If you are using federal student financial aid funds to pay any portion of your tuition, you are only entitled to a refund of moneys not paid from federal student financial aid program funds.

For the purpose of determining a refund under this section, a student shall be deemed to have withdrawn from a program of instruction when any of the following occurs:

- The student notifies the institution of the student's withdrawal or as of the date of the student's withdrawal, whichever is later.
- The institution terminates the student's enrollment for failure to maintain satisfactory progress; failure to abide by the rules and regulations of the institution; absences in excess of maximum set forth by the institution; and/or failure to meet financial obligations to the School.

NOTICE: YOU MAY ASSERT AGAINST THE HOLDER OF THE PROMISSORY NOTE YOU SIGNED IN ORDER TO FINANCE THE COST OF THE EDUCATIONAL PROGRAM ALL OF THE CLAIMS AND DEFENSES THAT YOU COULD ASSERT AGAINST THIS INSTITUTION, UP TO THE AMOUNT YOU HAVE ALREADY PAID UNDER THE PROMISSORY NOTE.

SCHOOL PERFORMANCE FACT SHEET CALENDAR YEARS 2021 & 2022

Certificate, Teaching English to Speakers of Other Languages 1 semester

On-Time Completion Rates (Graduation Rates)

Includes data for the two calendar years prior to reporting.

Calendar	Number of Students	Students	Number of On-	On-Time
Year	Who Began the	Available for	Time	Completion Rate
	Program	Graduation	Graduates	
2021	0	0	0	0%
2022	0	0	0	0%

Student's Initials:	_Date:
Initial only after you have ha	ad sufficient time to read and understand the information.

Job Placement Rates (includes data for the two calendar years prior to reporting)

Calendar	Number of	Number of	Graduates	Graduates	Placement Rate %
Year	Students	Graduates	Available for	Employed in the	•
	Who		Employment	Field	Field
	Began				
	Program				
2021	0	0	0	0	0
2022	0	0	0	0	0

You may obtain from the institution a list of the employment positions determined to be in the field for which a student received education and training by contacting your academic advisor or a campus staff member.

Gainfully Employed Categories (includes data for the two calendar years prior to reporting)

Part-Time vs. Full-Time Employment

Calendar Year	Graduate Employed in the Field 20-29 Hours Per Week	Graduates Employed in the Field at Least 30 Hours Per Week	Total Graduates Employed in the Field
2021	0	0	0
2022	0	0	0

Single Position vs. Concurrent Aggregated Position

Calendar Year	Graduates Employed in the Field in a Single Position	Graduates Employed in the Field in Concurrent Aggregated Positions	Total Graduates Employed in the Field
2021	0	0	0
2022	0	0	0



Self-Employed / Freelance Position

Calendar Year	Graduates Employed who are Self-	Total Graduates	
	Employed or Working Freelance	Employed in the Field	
2021	0	0	
2022	0	0	

Institutional Employment

Calendar Year	Graduates Employed in the Field who are Employed by the Institution, an Employer Owned by the Institution, or an Employer who Shares Ownership with the Institution.	Total Graduates Employed in the Field
2021	0	0
2022	0	0

Student's Initials	:Date:	
Initial only after y	ou have had suff	ficient time to read and understand the information.

License Examination Passage Rates (includes data for the two calendar years prior to reporting)

Calendar Year	Number of Graduates in Calendar Year	Number of Graduates Taking Exam	Number Who Passed First Available Exam	Number Who Failed First Available Exam	Passage Rate
2021	0	0	0	0	N/A
2022	0	0	0	0	N/A

	Licensure examination passage data is	s not available from	the state agency a	administering the	examination. \	We are
ı	unable to collect data from # graduates	S .				

Student's Initials:	Date:	
Initial only after yo	ou have had sufficient time	to read and understand the information.

Salary and Wage Information (includes data for the two calendar years prior to reporting)

Annual salary and wages reported for graduates employed in the field.

Calendar Year	Graduates Available for Employment	Graduates Employed in Field	\$20,001 - \$25,000	•	•		No Salary Information Reported
2021	0	0	0	0	0	0	0
2022	0	0	0	0	0	0	0

A list of sources used to substantiate salary disclosures is available from the school by contacting your academic advisor or a campus staff member.

Initial only after you have had sufficient time to read and understand the information.
Cost of Educational Program
Total charges for the program for students completing on-time in 2021: \$30,209. Additional charges may be incurred if the program is not completed on-time.
Total charges for the program for students completing on-time in 2022: \$27,200. Additional charges may be incurred if the program is not completed on-time.
Student's Initials:Date: Initial only after you have had sufficient time to read and understand the information.



Federal Student Loan Debt

Calendar Year(s)	Most recent three year cohort default rate, as reported by the United State Department of Educatio n.1	The percentage of enrolled students receiving federal student loans to pay for this program.	The average amount of federal student loan debt of graduates who took out federal student loans at this institution.	The percentage of graduates who took out federal student loans to pay for this program.
2021	0.1%	n/a	n/a	n/a
2022	0%	n/a	n/a	n/a

Student Name - Print Student Signature Jeff Dayton-Johnson School Official	Date 11/19/2023
	Date
	Date
Student Name - Print	
Any questions a student may have regarding this fact sheet that be directed to the Bureau for Private Postsecondary Education a vww.bppe.ca.gov, toll-free telephone number (888) 370-7589 or	at 2535 Capitol Oaks Drive, Suite 400, Sacramento, CA 95833,
This fact sheet is filed with the Bureau for Private Postseconda elating to completion rates, placement rates, starting salaries, information as calculated pursuant to state law.	
Student's Initials:Date: Initial only after you have had sufficient time to read and or	understand the information.
three years of when the first payment was due. This is the mos	70 days (9 months) behind on their federal student loans within
1The percentage of students who defaulted on their federal stu	udent loans is called the Cohort Default Rate (CDR). It shows



Definitions

- "Number of Students Who Began the Program" means the number of students who began a program who were scheduled to complete the program within 100% of the published program length within the reporting calendar year and excludes all students who cancelled during the cancellation period.
- "Students Available for Graduation" is the number of students who began the program minus the number of students who have died, been incarcerated, or been called to active military duty.
- "Number of On-time Graduates" is the number of students who completed the program within 100% of the published program length within the reporting calendar year.
- "On-time Completion Rate" is the number of on-time graduates divided by the number of students available for graduation.
- "150% Graduates" is the number of students who completed the program within 150% of the program length (includes on-time graduates).
- "150% Completion Rate" is the number of students who completed the program in the reported calendar year within 150% of the published program length, including on-time graduates, divided by the number of students available for graduation.
- "Graduates Available for Employment" means the number of graduates minus the number of graduates unavailable for employment.
- "Graduates Unavailable for Employment" means the graduates who, after graduation, die, become incarcerated, are
 called to active military duty, are international students that leave the United States or do not have a visa allowing
 employment in the United States, or are continuing their education in an accredited or bureau-approved
 postsecondary institution.
- "Graduates Employed in the Field" means graduates who beginning within six months after a student completes the
 applicable educational program are gainfully employed, whose employment has been reported, and for whom the
 institution has documented verification of employment. For occupations for which the state requires passing an
 examination, the six months period begins after the announcement of the examination results for the first examination
 available after a student completes an applicable educational program.
- "Placement Rate Employed in the Field" is calculated by dividing the number of graduates gainfully employed in the field by the number of graduates available for employment.
- "Number of Graduates Taking Exam" is the number of graduates who took the first available exam in the reported calendar year.



- student completed a program.
- "Passage Rate" is calculated by dividing the number of graduates who passed the exam by the number of graduates who took the reported licensing exam.
- "Number Who Passed First Available Exam" is the number of graduates who took and passed the first available licensing exam after completing the program.
- "Salary" is as reported by graduate or graduate's employer.
- "No Salary Information Reported" is the number of graduates for whom, after making reasonable attempts, the school was not able to obtain salary information.

STUDENT'S RIGHT TO CANCEL

STUDENT'S RIGHT TO CANCEL

Students have the right to cancel their enrollment without any penalty or obligations and receive a full refund of charges paid through attendance at the first class session, or the seventh day after enrollment, whichever is later. After the end of the cancellation period, you also have the right to stop school at any time; and you have the right to receive a pro rata refund if you have completed 60 per cent or less of the scheduled days in the current payment period in your program through the last day of attendance.

A student who wishes to withdraw from the Middlebury Institute for academic or personal reasons may petition to do so at any time before the end of any semester. The petition may be obtained from the Records Office. Any refund of tuition will be based on the date of withdrawal. If you are using federal student financial aid funds to pay any portion of your tuition, you are only entitled to a refund of moneys not paid from federal student financial aid program funds. Cancellation shall occur when the student gives a dated, written notice of cancellation to MIIS. The written notice of cancellation, if sent by mail, is effective when deposited in the mail, properly addressed with postage prepaid, and does not require any particular form, so long as it is signed and dated. The student should keep proof of delivery from the post office until any tuition refund is received. If you are using federal student financial aid funds to pay any portion of your tuition, you are only entitled to a refund of moneys not paid from federal student financial aid program funds.

For the purpose of determining a refund under this section, a student shall be deemed to have withdrawn from a program of instruction when any of the following occurs:

- The student notifies the institution of the student's withdrawal or as of the date of the student's withdrawal, whichever is later.
- The institution terminates the student's enrollment for failure to maintain satisfactory progress; failure to abide by the rules and regulations of the institution; absences in excess of maximum set forth by the institution; and/or failure to meet financial obligations to the School.

NOTICE: YOU MAY ASSERT AGAINST THE HOLDER OF THE PROMISSORY NOTE YOU SIGNED IN ORDER TO FINANCE THE COST OF THE EDUCATIONAL PROGRAM ALL OF THE CLAIMS AND DEFENSES THAT YOU COULD ASSERT AGAINST THIS INSTITUTION, UP TO THE AMOUNT YOU HAVE ALREADY PAID UNDER THE PROMISSORY NOTE.

SCHOOL PERFORMANCE FACT SHEET CALENDAR YEARS 2021 & 2022

Joint Bachelor of Arts, Master of Environmental Policy and Management 6 semesters

On-Time Completion Rates (Graduation Rates)

Includes data for the two calendar years prior to reporting.

Calendar	Number of Students	Students	Number of On-	On-Time
Year	Who Began the Program	Available for Graduation	Time Graduates	Completion Rate
	•			
2021	0	0	0	0
2022	0	0	0	0

Student's Initials	:Date:	
Initial only after y	ou have had suffic	ent time to read and understand the information.

Job Placement Rates (includes data for the two calendar years prior to reporting)

Calendar	Number of	Number of	Graduates	Graduates	Placement Rate %
Year	Students Who Began Program	Graduates	Available for Employment	Employed in the Field	Employed in the Field
2021	0	0	0	0	0
2022	0	0	0	0	

You may obtain from the institution a list of the employment positions determined to be in the field for which a student received education and training by contacting your academic advisor or a campus staff member.

Gainfully Employed Categories (includes data for the two calendar years prior to reporting)

Part-Time vs. Full-Time Employment

Calendar Year	Graduate Employed in the Field 20-29 Hours Per Week	Graduates Employed in the Field at Least 30 Hours Per Week	Total Graduates Employed in the Field
2021	0	0	0
2022	0	0	0

Single Position vs. Concurrent Aggregated Position

Calendar Year	Graduates Employed in the Field in a Single Position	Graduates Employed in the Field in Concurrent Aggregated Positions	Total Graduates Employed in the Field
2021	0	0	0
2022	0	0	0



Self-Employed / Freelance Position

Calendar Year	Graduates Employed who are Self-	Total Graduates	
	Employed or Working Freelance	Employed in the Field	
2021	0	0	
2022	0	0	

Institutional Employment

Calendar Year	Graduates Employed in the Field who are Employed by the Institution, an Employer Owned by the Institution, or an Employer who Shares Ownership with the Institution.	Total Graduates Employed in the Field
2021	0	0
2022	0	0

Student's Initials	:Date:	
Initial only after y	ou have had suff	ficient time to read and understand the information.

License Examination Passage Rates (includes data for the two calendar years prior to reporting)

Calendar Year	Number of Graduates in Calendar Year	Number of Graduates Taking Exam	Number Who Passed First Available Exam	Number Who Failed First Available Exam	Passage Rate
2021	0	0	0	0	N/A
2022	0	0	0	0	N/A

	Licensure examination passage data is	s not available from	the state agency a	administering the	examination. \	We are
ı	unable to collect data from # graduates	S .				

Student's Initials:	Date:	
Initial only after yo	ou have had sufficient time	to read and understand the information.

Salary and Wage Information (includes data for the two calendar years prior to reporting)

Annual salary and wages reported for graduates employed in the field.

	<u> </u>						
Calendar	Graduates	Graduates	\$20,001	\$35,001	\$40,001	\$45,001	No Salary
Year	Available for	Employed in	-	-	-	-	Information
	Employment	Field	\$25,000	\$40,000	\$45,000	\$50,000	Reported
2021	0	0	0	0	0	0	0
2022	0	0	0	0	0	0	0


A list of sources used to substantiate salary disclosures is available from the school by contacting your academic advisor or a campus staff member.

Student's Initials:Date:
Initial only after you have had sufficient time to read and understand the information.
Cost of Educational Program
<u>oost of Educational Frogram</u>
Total charges for the program for students completing on-time in 2021: \$127,902. Additional charges may be incurred if the program is not completed on-time.
Total charges for the program for students completing on-time in 2022: \$134,298. Additional charges may be incurred if the program is not completed on-time.
Student's Initials:Date: Initial only after you have had sufficient time to read and understand the information.



Federal Student Loan Debt

Calendar Year(s)	Most recent three year cohort default rate, as reported by the United State Department of Educatio n.1	The percentage of enrolled students receiving federal student loans to pay for this program.	The average amount of federal student loan debt of graduates who took out federal student loans at this institution.	The percentage of graduates who took out federal student loans to pay for this program.		
2021	0.1%	43%	\$62,530	51%		
2022	0%	45%	\$60,082	46%		
the percentage of this school's students who were more than 270 days (9 months) behind on their federal student loans within three years of when the first payment was due. This is the most recent CDR reported by the U.S. Department of Education. Student's Initials: Date: Initial only after you have had sufficient time to read and understand the information. This fact sheet is filed with the Bureau for Private Postsecondary Education. Regardless of any information you may have relating to completion rates, placement rates, starting salaries, or license exam passage rates, this fact sheet contains the information as calculated pursuant to state law. Any questions a student may have regarding this fact sheet that have not been satisfactorily answered by the institution may be directed to the Bureau for Private Postsecondary Education at 2535 Capitol Oaks Drive, Suite 400, Sacramento, CA 95833,						
www.bppe.ca.gov, toll-free telephone number (888) 370-7589 or by fax (916) 263-1897. Student Name - Print						
Student Signature			Date			
20						
Jeff Dayton-John	son		11/19/2	2023		
	School O	fficial	Date			



Definitions

- "Number of Students Who Began the Program" means the number of students who began a program who were scheduled to complete the program within 100% of the published program length within the reporting calendar year and excludes all students who cancelled during the cancellation period.
- "Students Available for Graduation" is the number of students who began the program minus the number of students who have died, been incarcerated, or been called to active military duty.
- "Number of On-time Graduates" is the number of students who completed the program within 100% of the published program length within the reporting calendar year.
- "On-time Completion Rate" is the number of on-time graduates divided by the number of students available for graduation.
- "150% Graduates" is the number of students who completed the program within 150% of the program length (includes on-time graduates).
- "150% Completion Rate" is the number of students who completed the program in the reported calendar year within 150% of the published program length, including on-time graduates, divided by the number of students available for graduation.
- "Graduates Available for Employment" means the number of graduates minus the number of graduates unavailable for employment.
- "Graduates Unavailable for Employment" means the graduates who, after graduation, die, become incarcerated, are
 called to active military duty, are international students that leave the United States or do not have a visa allowing
 employment in the United States, or are continuing their education in an accredited or bureau-approved
 postsecondary institution.
- "Graduates Employed in the Field" means graduates who beginning within six months after a student completes the
 applicable educational program are gainfully employed, whose employment has been reported, and for whom the
 institution has documented verification of employment. For occupations for which the state requires passing an
 examination, the six months period begins after the announcement of the examination results for the first examination
 available after a student completes an applicable educational program.
- "Placement Rate Employed in the Field" is calculated by dividing the number of graduates gainfully employed in the field by the number of graduates available for employment.
- "Number of Graduates Taking Exam" is the number of graduates who took the first available exam in the reported calendar year.



- student completed a program.
- "Passage Rate" is calculated by dividing the number of graduates who passed the exam by the number of graduates who took the reported licensing exam.
- "Number Who Passed First Available Exam" is the number of graduates who took and passed the first available licensing exam after completing the program.
- "Salary" is as reported by graduate or graduate's employer.
- "No Salary Information Reported" is the number of graduates for whom, after making reasonable attempts, the school was not able to obtain salary information.

STUDENT'S RIGHT TO CANCEL

STUDENT'S RIGHT TO CANCEL

Students have the right to cancel their enrollment without any penalty or obligations and receive a full refund of charges paid through attendance at the first class session, or the seventh day after enrollment, whichever is later. After the end of the cancellation period, you also have the right to stop school at any time; and you have the right to receive a pro rata refund if you have completed 60 per cent or less of the scheduled days in the current payment period in your program through the last day of attendance.

A student who wishes to withdraw from the Middlebury Institute for academic or personal reasons may petition to do so at any time before the end of any semester. The petition may be obtained from the Records Office. Any refund of tuition will be based on the date of withdrawal. If you are using federal student financial aid funds to pay any portion of your tuition, you are only entitled to a refund of moneys not paid from federal student financial aid program funds. Cancellation shall occur when the student gives a dated, written notice of cancellation to MIIS. The written notice of cancellation, if sent by mail, is effective when deposited in the mail, properly addressed with postage prepaid, and does not require any particular form, so long as it is signed and dated. The student should keep proof of delivery from the post office until any tuition refund is received. If you are using federal student financial aid funds to pay any portion of your tuition, you are only entitled to a refund of moneys not paid from federal student financial aid program funds.

For the purpose of determining a refund under this section, a student shall be deemed to have withdrawn from a program of instruction when any of the following occurs:

- The student notifies the institution of the student's withdrawal or as of the date of the student's withdrawal, whichever is later.
- The institution terminates the student's enrollment for failure to maintain satisfactory progress; failure to abide by the rules and regulations of the institution; absences in excess of maximum set forth by the institution; and/or failure to meet financial obligations to the School.

NOTICE: YOU MAY ASSERT AGAINST THE HOLDER OF THE PROMISSORY NOTE YOU SIGNED IN ORDER TO FINANCE THE COST OF THE EDUCATIONAL PROGRAM ALL OF THE CLAIMS AND DEFENSES THAT YOU COULD ASSERT AGAINST THIS INSTITUTION, UP TO THE AMOUNT YOU HAVE ALREADY PAID UNDER THE PROMISSORY NOTE.

SCHOOL PERFORMANCE FACT SHEET CALENDAR YEARS 2021 & 2022

Joint Bachelor of Arts, Master of Environmental Policy and Management 6 semesters

On-Time Completion Rates (Graduation Rates)

Includes data for the two calendar years prior to reporting.

Calendar	Number of Students	Students	Number of On-	On-Time
Year	Who Began the Program	Available for Graduation	Time Graduates	Completion Rate
	•			
2021	0	0	0	0
2022	0	0	0	0

Student's Initials	:Date:	
Initial only after y	ou have had suffic	ent time to read and understand the information.

Job Placement Rates (includes data for the two calendar years prior to reporting)

Calendar	Number of	Number of	Graduates	Graduates	Placement Rate %
Year	Students Who Began Program	Graduates	Available for Employment	Employed in the Field	Employed in the Field
2021	0	0	0	0	0
2022	0	0	0	0	

You may obtain from the institution a list of the employment positions determined to be in the field for which a student received education and training by contacting your academic advisor or a campus staff member.

Gainfully Employed Categories (includes data for the two calendar years prior to reporting)

Part-Time vs. Full-Time Employment

Calendar Year	Graduate Employed in the Field 20-29 Hours Per Week	Graduates Employed in the Field at Least 30 Hours Per Week	Total Graduates Employed in the Field
2021	0	0	0
2022	0	0	0

Single Position vs. Concurrent Aggregated Position

Calendar Year	Graduates Employed in the Field in a Single Position	Graduates Employed in the Field in Concurrent Aggregated Positions	Total Graduates Employed in the Field
2021	0	0	0
2022	0	0	0



Self-Employed / Freelance Position

Calendar Year	Graduates Employed who are Self-	Total Graduates
	Employed or Working Freelance	Employed in the Field
2021	0	0
2022	0	0

Institutional Employment

Calendar Year	Graduates Employed in the Field who are Employed by the Institution, an Employer Owned by the Institution, or an Employer who Shares Ownership with the Institution.	Total Graduates Employed in the Field
2021	0	0
2022	0	0

Student's Initials	:Date:	
Initial only after y	ou have had suff	ficient time to read and understand the information.

License Examination Passage Rates (includes data for the two calendar years prior to reporting)

Calendar Year	Number of Graduates in Calendar Year	Number of Graduates Taking Exam	Number Who Passed First Available Exam	Number Who Failed First Available Exam	Passage Rate
2021	0	0	0	0	N/A
2022	0	0	0	0	N/A

	Licensure examination passage data is	s not available from	the state agency a	administering the	examination. \	We are
ı	unable to collect data from # graduates	S .				

Student's Initials:	Date:	
Initial only after yo	ou have had sufficient time	to read and understand the information.

Salary and Wage Information (includes data for the two calendar years prior to reporting)

Annual salary and wages reported for graduates employed in the field.


	<u> </u>						
Calendar	Graduates	Graduates	\$20,001	\$35,001	\$40,001	\$45,001	No Salary
Year	Available for	Employed in	-	-	-	-	Information
	Employment	Field	\$25,000	\$40,000	\$45,000	\$50,000	Reported
2021	0	0	0	0	0	0	0
2022	0	0	0	0	0	0	0

A list of sources used to substantiate salary disclosures is available from the school by contacting your academic advisor or a campus staff member.



Federal Student Loan Debt

Calendar Year(s)	Most recent three year cohort default rate, as reported by the United State Department of Educatio n.1	The percentage of enrolled students receiving federal student loans to pay for this program.	The average amount of federal student loan debt of graduates who took out federal student loans at this institution.	The percentage of graduates who took out federal student loans to pay for this program.					
2021	0.1%	43%	\$62,530	51%					
2022	0%	45%	\$60,082	46%					
the percentage of this school's students who were more than 270 days (9 months) behind on their federal student loans within three years of when the first payment was due. This is the most recent CDR reported by the U.S. Department of Education. Student's Initials:									
www.bppe.ca.gov, Student Name - P	toll-free telephone numbe	er (888) 370-7589 or by 	71ax (916) 263-1897.						
Student Signature			Date						
20									
Jeff Dayton-John	son		11/19/2	2023					
	School O	fficial	Date						



Definitions

- "Number of Students Who Began the Program" means the number of students who began a program who were scheduled to complete the program within 100% of the published program length within the reporting calendar year and excludes all students who cancelled during the cancellation period.
- "Students Available for Graduation" is the number of students who began the program minus the number of students who have died, been incarcerated, or been called to active military duty.
- "Number of On-time Graduates" is the number of students who completed the program within 100% of the published program length within the reporting calendar year.
- "On-time Completion Rate" is the number of on-time graduates divided by the number of students available for graduation.
- "150% Graduates" is the number of students who completed the program within 150% of the program length (includes on-time graduates).
- "150% Completion Rate" is the number of students who completed the program in the reported calendar year within 150% of the published program length, including on-time graduates, divided by the number of students available for graduation.
- "Graduates Available for Employment" means the number of graduates minus the number of graduates unavailable for employment.
- "Graduates Unavailable for Employment" means the graduates who, after graduation, die, become incarcerated, are
 called to active military duty, are international students that leave the United States or do not have a visa allowing
 employment in the United States, or are continuing their education in an accredited or bureau-approved
 postsecondary institution.
- "Graduates Employed in the Field" means graduates who beginning within six months after a student completes the
 applicable educational program are gainfully employed, whose employment has been reported, and for whom the
 institution has documented verification of employment. For occupations for which the state requires passing an
 examination, the six months period begins after the announcement of the examination results for the first examination
 available after a student completes an applicable educational program.
- "Placement Rate Employed in the Field" is calculated by dividing the number of graduates gainfully employed in the field by the number of graduates available for employment.
- "Number of Graduates Taking Exam" is the number of graduates who took the first available exam in the reported calendar year.



- student completed a program.
- "Passage Rate" is calculated by dividing the number of graduates who passed the exam by the number of graduates who took the reported licensing exam.
- "Number Who Passed First Available Exam" is the number of graduates who took and passed the first available licensing exam after completing the program.
- "Salary" is as reported by graduate or graduate's employer.
- "No Salary Information Reported" is the number of graduates for whom, after making reasonable attempts, the school was not able to obtain salary information.

STUDENT'S RIGHT TO CANCEL

STUDENT'S RIGHT TO CANCEL

Students have the right to cancel their enrollment without any penalty or obligations and receive a full refund of charges paid through attendance at the first class session, or the seventh day after enrollment, whichever is later. After the end of the cancellation period, you also have the right to stop school at any time; and you have the right to receive a pro rata refund if you have completed 60 per cent or less of the scheduled days in the current payment period in your program through the last day of attendance.

A student who wishes to withdraw from the Middlebury Institute for academic or personal reasons may petition to do so at any time before the end of any semester. The petition may be obtained from the Records Office. Any refund of tuition will be based on the date of withdrawal. If you are using federal student financial aid funds to pay any portion of your tuition, you are only entitled to a refund of moneys not paid from federal student financial aid program funds. Cancellation shall occur when the student gives a dated, written notice of cancellation to MIIS. The written notice of cancellation, if sent by mail, is effective when deposited in the mail, properly addressed with postage prepaid, and does not require any particular form, so long as it is signed and dated. The student should keep proof of delivery from the post office until any tuition refund is received. If you are using federal student financial aid funds to pay any portion of your tuition, you are only entitled to a refund of moneys not paid from federal student financial aid program funds.

For the purpose of determining a refund under this section, a student shall be deemed to have withdrawn from a program of instruction when any of the following occurs:

- The student notifies the institution of the student's withdrawal or as of the date of the student's withdrawal, whichever is later.
- The institution terminates the student's enrollment for failure to maintain satisfactory progress; failure to abide by the rules and regulations of the institution; absences in excess of maximum set forth by the institution; and/or failure to meet financial obligations to the School.

NOTICE: YOU MAY ASSERT AGAINST THE HOLDER OF THE PROMISSORY NOTE YOU SIGNED IN ORDER TO FINANCE THE COST OF THE EDUCATIONAL PROGRAM ALL OF THE CLAIMS AND DEFENSES THAT YOU COULD ASSERT AGAINST THIS INSTITUTION, UP TO THE AMOUNT YOU HAVE ALREADY PAID UNDER THE PROMISSORY NOTE.