

SCHOOL PERFORMANCE FACT SHEET CALENDAR YEARS 2022 & 2023

Master of Business Administration (2 Years)

On-Time Completion Rates (Graduation Rates)

Includes data for the two calendar years prior to reporting.

Calendar Year	Number of Students Who Began the Program	Students Available for Graduation	Number of On- Time Graduates	On-Time Completion Rate
2022	26	26	17	65%
2023	22	22	14	64%

Student's Initials:____Date: ___

SOUTHERN STATES UNIVERSITY



Job Placement Rates (includes data for the two calendar years prior toreporting)

Calendar Year	Number of Students Who Began Program	Number of Graduates	Graduates Available for Employment	Graduates Employed in the Field	Placement Rate % Employed in the Field
2022	26	17	0	0	0
2023	22	14	0	0	0

You may obtain from the institution a list of the employment positions determined to be in the field for which a student received education and training. (careerservices@ssu.edu)

<u>Gainfully Employed Categories (includes data for the two calendar years prior to</u> <u>reporting)</u>

Part-Time vs. Full-Time Employment

Calendar Year	Graduate Employed in the Field 20-29 Hours Per Week	Graduates Employed in the Fieldat Least30 Hours Per Week	Total Graduates Employed in the Field
2022	0	0	0
2023	0	0	0

Single Position vs. Concurrent Aggregated Position

Calendar Year	Graduates Employed in the Field in a Single Position	Graduates Employed in the Field in Concurrent Aggregated Positions	Total Graduates Employed in the Field
2022	0	0	0
2023	0	0	0



Self-Employed / Freelance Positions

Calendar Year	Graduates Employed who are Self- Employed or Working Freelance	
2022	0	0
2023	0	0

Institutional Employment

Calendar Year	Graduates Employed in the Field who are Employed by the Institution, an Employer Owned by the Institution, or an Employer who Shares Ownership with the Institution.	Total Graduates Employed in the Field
2022	0	0
2023	0	0

Student's Initials:_____Date: _____ Initial only after you have had sufficient time to read and understand the information.

This program may result in freelance or self-employment.

- The work available to graduates of this program is usually for freelance or self-employment.
- This type of work may not be consistent.
- The period of employment can range from one day to weeks to several months.
- Hoursworkedinadayorweekmaybemoreorlessthanthetraditional8hourworkdayor40hourworkweek.
- You can expect to spend unpaid time expanding your networks, advertising, promoting your services, or honing your skills.
- Once graduates begin to work freelance or are self-employed, they will be asked to provide documentation that they are employed as such so that they may be counted as placed for our job placement records.
- Students initialing this disclosure understand that either a majority or all of this school's graduates are employed in this manner and understand what comprises this work style.

Student's Initials:_____Date: _____



Calendar Year	Number of Graduates in Calendar Year	Number of Graduates Taking Exam	Number Who Passed First Available Exam Exam	Number Who Failed First Available Exam	Passage Rate
2022	N/A	N/A	N/A	N/A	N/A
2023	N/A	N/A	N/A	N/A	N/A

Licensure examination passage rates – NOT APPLICABLE

Student's Initials:_____Date: _____



Salary and Wage Information (includes data for the two calendar years prior to reporting)

Annual salary and wages reported for graduates employed in the field.

Calendar Year	Graduates Available for Employment	Graduates Employed in Field	-	-	-	- \$50,000	No Salary Information Reported
2022	0	0	0	0	0	0	0
2023	0	0	0	0	0	0	0

A list of sources used to substantiate salary disclosures is available from the school. (careerservices@ssu.edu)

Student's Initials:_____Date: _____

Initial only after you have had sufficient time to read and understand the information.

Cost of Educational Program

Total charges for the program for students completing on time in 2022: \$14,261.55 Total charges may be higher for students that do not complete on time.

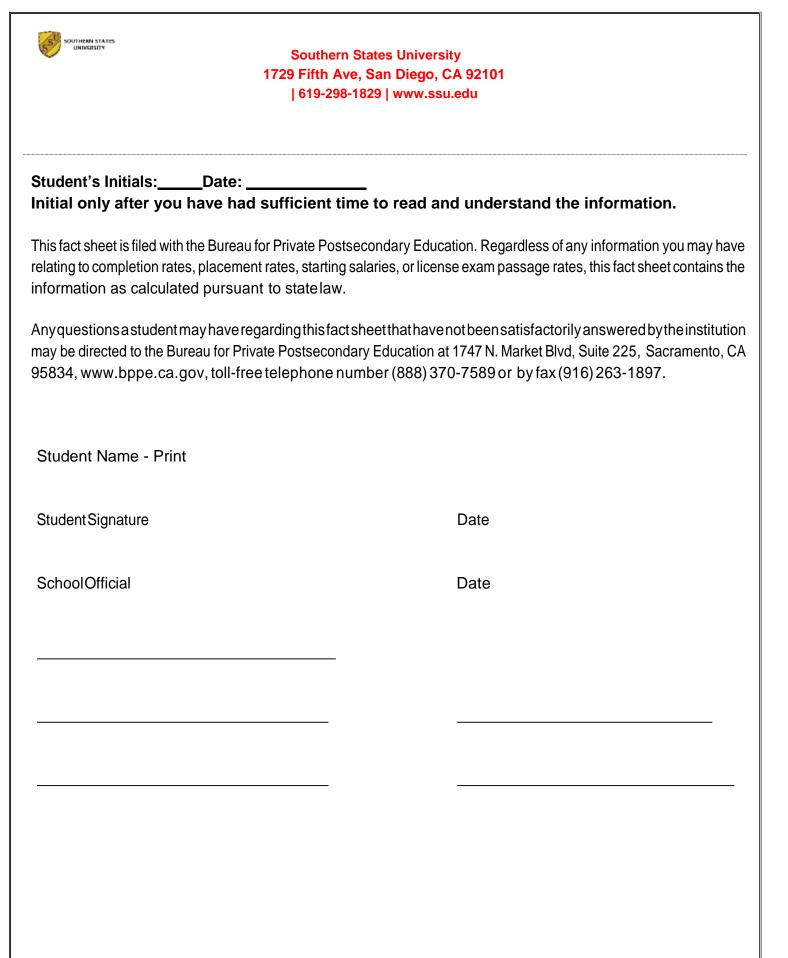
Total charges for the program for students completing on time in 2023: \$14,261.55 Total charges may be higher for students that do not complete on time.

Student's Initials:_____Date: _____ Initial only after you have had sufficient time to read and understand the information.

Federal Student Loan Debt

Calendar Year(s)	Most recent three year cohort default rate, as reportedby the United State Department of Education. ¹		Thepercentageof graduates in 2022/23 who took out federal student loans to pay for this program.	Theaverageamount of federal student loan debt of 2022/23 graduates who took out federal student loans at this institution.
2022	0	0	0	0
2023	0	0	0	0

¹The percentage of students who defaulted on their federal student loans is called the Cohort Default Rate (CDR). It shows the percentage of this school'sstudents who were more than 270 days (9 months) behindon their federal student loans within three years of when the first payment was due. This is the most recent CDR reported by the U.S. Department of Education.





Definitions

- "Number of StudentsWhoBegan theProgram" means thenumber of studentswhobegana programwho were scheduled to complete the program within 100% of the published program length within the reporting calendar year and excludes all students who cancelled during the cancellation period.
- "Students Available for Graduation" is the number of students who began the program minus the number of students who have died, been incarcerated, or been called to active military duty.
- "Number of On-time Graduates" is the number of students who completed the program within 100% of the published program length within the reporting calendar year.
- "On-time Completion Rate" is the number of on-time graduates divided by the number of students available for graduation.
- "150% Graduates" is the number of students who completed the program within 150% of the program length (includes on-time graduates).
- "150% Completion Rate" is the number of students who completed the program in the reported calendar year within 150% of the published program length, including on-time graduates, divided by the number of students available for graduation.
- "Graduates Available for Employment" means the number of graduates minus the number of graduates unavailable for employment.
- "Graduates Unavailable for Employment" means the graduates who, after graduation, die, become incarcerated, are called to active military duty, are international students that leave the United States or do not have a visa allowing employment in the United States, or are continuing their education in an accredited or bureau-approved postsecondary institution.
- "Graduates Employed in the Field" means graduates who beginning within six months after a student completes the applicable educational program are gainfully employed, whose employment has been reported, and for whom the institution has documented verification of employment. For occupations for which the state requires passing an examination, the sixmonths period begins after the announcement of the examination results for the first examination available after a student completes an applicable educational program.
- "Placement Rate Employed in the Field" is calculated by dividing the number of graduates gainfully employed in the field by the number of graduates available for employment.
- "Number of Graduates Taking Exam" is the number of graduates who took the first available exam in the reported calendar year.



- "FirstAvailableExamDate" is the date for the first available exam after a student completed a program.
- "Passage Rate" is calculated by dividing the number of graduates who passed the exam by the number of graduates who took the reported licensing exam.
- "Number Who Passed First Available Exam" is the number of graduates who took and passed the first available licensing exam after completing the program.
- "Salary" is as reported by graduate or graduate's employer.
- "No Salary Information Reported" is the number of graduates for whom, after making reasonable attempts, the school was not able to obtain salary information.



STUDENT'S RIGHT TO CANCEL

The student has the right to cancel the Enrollment Agreement and obtain a refund of charges paid for attendance through the first class session or the seventh day after enrollment, whichever is later. To cancel enrollment and/or obtain a refund, the student must provide written notice to the Office of the Registrar. If the student cancels the Agreement, the School will refund any money that s/he has paid, less any deduction for nonrefundable fees, and for any equipment not returned in good condition; within thirty days after his/her Notice of Cancellation is received.

If a student has received federal student financial aid funds, the student is entitled to a refund of moneys not paid from federal student financial aid program funds. SSU does not currently participate in federal aid programs. To cancel enrollment and/or obtain a refund, the student must provide written notice to the Office of Registrar, Southern States University, by mail at 1729 Fifth Avenue, San Diego, CA 92101, or by email at registrar@ssu.edu

Student's Initials:_____Date:_____Initial only after you have had sufficient time to read and understand the information.



SCHOOL PERFORMANCE FACT SHEET CALENDAR YEARS 2022 & 2023

Master of Science in Information Technology (2 Years)

On-Time Completion Rates (Graduation Rates)

Includes data for the two calendar years prior to reporting.

Calendar Year	Number of Students Who Began the Program	Students Available for Graduation	Number of On- Time Graduates	On-Time Completion Rate
2022	12	11	8	73%
2023	16	16	9	56%

Student's Initials:____Date: ____

SOUTHERN STATES UNIVERSITY



Job Placement Rates (includes data for the twocalendar years prior toreporting)

Calendar Year	Number of Students Who Began Program	Number of Graduates	Graduates Available for Employment	Graduates Employed in the Field	Placement Rate % Employed in the Field
2022	12	8	0	0	0
2023	16	9	1	1	100

You may obtain from the institution a list of the employment positions determined to be in the field for which a student received education and training. (careerservices@ssu.edu)

GainfullyEmployedCategories (includesdataforthetwo calendaryearspriortoreporting)

Calendar Year	Graduate Employed in the Field 20-29 Hours Per Week	Graduates Employed in the Fieldat Least 30Hours Per Week	Total Graduates Employed in the Field
2022	0	0	0
2023	0	1	1

Part-Time vs. Full-Time Employment

Single Position vs. Concurrent Aggregated Position

Calendar Year	Graduates Employed in the Field in a Single Position	Graduates Employed in the Field in Concurrent Aggregated Positions	Total Graduates Employed in the Field
2022	0	0	0
2023	1	0	1



Self-Employed / Freelance Positions

Calendar Year	Graduates Employed who are Self- Employed or Working Freelance	
2022	0	0
2023	0	0

Institutional Employment

Calendar Year	Graduates Employed in the Field who are Employed by the Institution, an Employer Owned by the Institution, or an Employer who Shares Ownership with the Institution.	Total Graduates Employed in the Field
2022	0	0
2023	0	0

Student's Initials:_____Date: _____ Initial only after you have had sufficient time to read and understand the information.

This program may result in freelance or self-employment.

- The work available to graduates of this program is usually for free lance or self-employment.
- This type of work may not be consistent.
- The period of employment can range from one day to weeks to several months.
- Hoursworkedinadayorweekmaybemoreorlessthanthetraditional8hourworkdayor40hourworkweek.
- You can expect to spend unpaid time expanding your networks, advertising, promoting your services, or honing your skills.
- Oncegraduatesbegintoworkfreelanceorareself-employed, they will be asked to provide documentation that they are employed assuch so that they may be counted as placed for our job placement records.
- Students initialing this disclosure understand that either a majority or all of this school's graduates are employed in this manner and understand what comprises this work style.

Student's Initials:____Date: ___



Calendar Year	Number of Graduates in Calendar Year	Number of Graduates Taking Exam	Number Who Passed First Available Exam Exam	Number Who Failed First Available Exam	Passage Rate
2022	N/A	N/A	N/A	N/A	N/A
2023	N/A	N/A	N/A	N/A	N/A

Licensure examination passage rates – NOT APPLICABLE

Student's Initials:_____Date: _____



Salaryand Wage Information (includes data for the two calendaryears prior toreporting)

Annual salary and wages reported for graduates employed in the field.

Calendar	Graduates	Graduates	\$20,001	\$35,001	\$40,001	\$45,001	NoSalary
Year	Available for	Employed in	-	-	-	-	Information
	Employment	Field	\$25,000	\$40,000	\$45,000	\$50,000	Reported
2022	0	0	0	0	0	0	0
2023	1	1	0	0	0	0	1

A list of sources used to substantiate salary disclosures is available from the school. (careerservices@ssu.edu)

Student's Initials:____Date:____

Initial only after you have had sufficient time to read and understand the information.

Cost of Educational Program

Total charges for the program for students completing on time in 2022: \$16,241.40 Total charges may be higher for students that do not complete on time.

Total charges for the program for students completing on time in 2023: \$16,323.40 Total charges may be higher for students that do not complete on time.

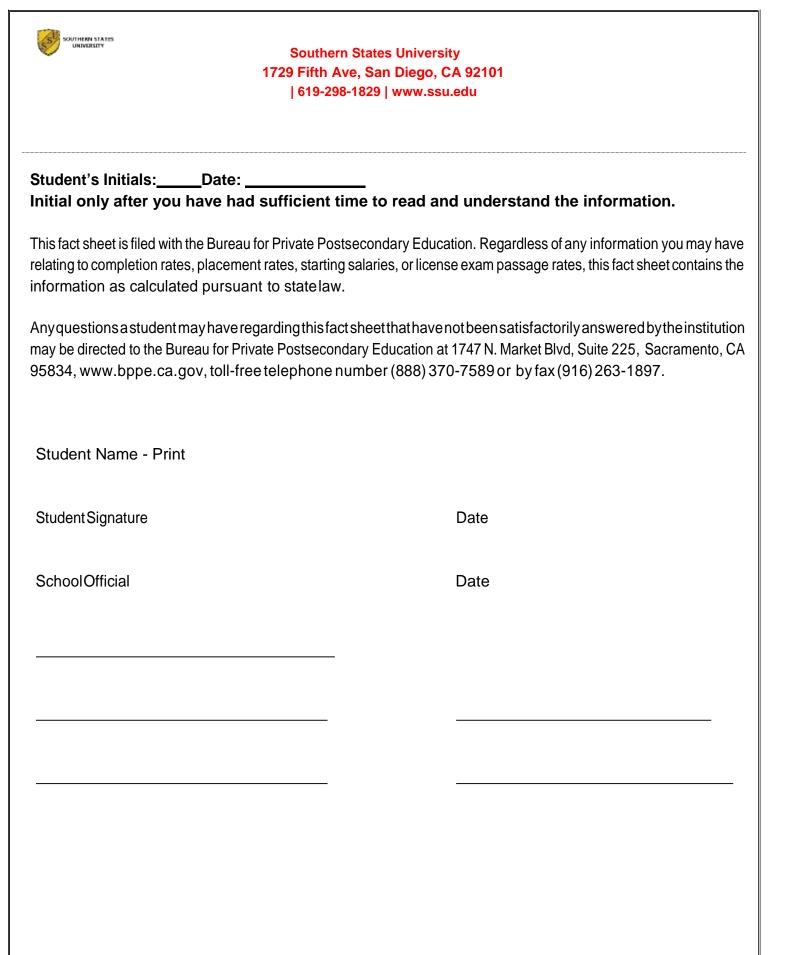
Student's Initials:_____Date: _____

Initial only after you have had sufficient time to read and understand the information.

Federal Student Loan Debt

Calendar Year(s)	Most recent three year cohort default rate,as reportedby the United State Department of Education. ¹	The percentage of enrolled students in 2022/23 receiving federal student loans to pay for this program.	Thepercentageof graduates in 2022/23 who took out federal student loans to pay for this program.	Theaverage amount of federal student loan debt of 2022/23 graduates who took out federal student loans at this institution.
2022	0	0	0	0
2023	0	0	0	0

¹The percentage of students who defaulted on their federal student loans is called the Cohort Default Rate (CDR). It shows the percentage of this school's students who were more than 270 days (9 months) behind on their federal student loans within three years of when the first payment was due. This is the most recent CDR reported by the U.S. Department of Education.



Revised: January 28, 2020 Page 6 of 9



Definitions

- "Number of StudentsWhoBegan theProgram" means thenumber of studentswhobegana programwho were scheduled to complete the program within 100% of the published program length within the reporting calendar year and excludes all students who cancelled during the cancellation period.
- "Students Available for Graduation" is the number of students who began the program minus the number of students who have died, been incarcerated, or been called to active military duty.
- "Number of On-time Graduates" is the number of students who completed the program within 100% of the published program length within the reporting calendar year.
- "On-time Completion Rate" is the number of on-time graduates divided by the number of students available for graduation.
- "150% Graduates" is the number of students who completed the program within 150% of the program length (includes on-time graduates).
- "150% Completion Rate" is the number of students who completed the program in the reported calendar year within 150% of the published program length, including on-time graduates, divided by the number of students available for graduation.
- "Graduates Available for Employment" means the number of graduates minus the number of graduates unavailable for employment.
- "Graduates Unavailable for Employment" means the graduates who, after graduation, die, become incarcerated, are called to active military duty, are international students that leave the United States or do not have a visa allowing employment in the United States, or are continuing their education in an accredited or bureau-approved postsecondary institution.
- "Graduates Employed in the Field" means graduates who beginning within six months after a student completes the applicable educational program are gainfully employed, whose employment has been reported, and for whom the institution has documented verification of employment. For occupations for which the state requires passing an examination, the sixmonths period begins after the announcement of the examination results for the first examination available after a student completes an applicable educational program.
- "Placement Rate Employed in the Field" is calculated by dividing the number of graduates gainfully employed in the field by the number of graduates available for employment.
- "Number of Graduates Taking Exam" is the number of graduates who took the first available exam in the reported calendar year.



- "First Available Exam Date" is the date for the first available exama fter as tudent completed aprogram.
- "Passage Rate" is calculated by dividing the number of graduates who passed the exam by the number of graduates who took the reported licensing exam.
- "Number Who Passed First Available Exam" is the number of graduates who took and passed the first available licensing exam after completing the program.
- "Salary" is as reported by graduate or graduate's employer.
- "No Salary Information Reported" is the number of graduates for whom, after making reasonable attempts, the school was not able to obtain salary information.



STUDENT'S RIGHT TO CANCEL

The student has the right to cancel the Enrollment Agreement and obtain a refund of charges paid for attendance through the first class session or the seventh day after enrollment, whichever is later. To cancel enrollment and/or obtain a refund, the student must provide written notice to the Office of the Registrar. If the student cancels the Agreement, the School will refund any money that s/he has paid, less any deduction for nonrefundable fees, and for any equipment not returned in good condition; within thirty days after his/her Notice of Cancellation is received.

If a student has received federal student financial aid funds, the student is entitled to a refund of moneys not paid from federal student financial aid program funds. SSU does not currently participate in federal aid programs. To cancel enrollment and/or obtain a refund, the student must provide written notice to the Office of Registrar, Southern States University, by mail at 1729 Fifth Avenue, San Diego, CA 92101, or by email at registrar@ssu.edu

Student's Initials:_____Date:_____Initial only after you have had sufficient time to read and understand the information.



SCHOOL PERFORMANCE FACT SHEET CALENDAR YEARS 2022 & 2023

Bachelor of Business Administration (4 Years)

On-Time Completion Rates (Graduation Rates)

Includes data for the two calendar years prior to reporting.

Calendar Year	Number of Students Who Began the Program	Students Available for Graduation	Number of On- Time Graduates	On-Time Completion Rate
2022	2	2	1	50%
2023	4	4	4	100%

Student's Initials:____Date: _____



Job Placement Rates (includes data for the twocalendar years prior toreporting)

Calendar Year	Number of Students Who Began Program	Number of Graduates	Graduates Available for Employment	Graduates Employed in the Field	Placement Rate % Employed in the Field
2022	2	1	0	0	0
2023	4	4	1	1	100%

You may obtain from the institution a list of the employment positions determined to be in the field for which a student received education and training. (careerservices@ssu.edu)

GainfullyEmployedCategories (includesdataforthetwo calendaryearspriortoreporting)

Calendar Year	Graduate Employed in the Field 20-29 Hours Per Week	Graduates Employed in the Fieldat Least 30Hours Per Week	Total Graduates Employed in the Field
2022	0	0	0
2023	0	1	1

Part-Time vs. Full-Time Employment

Single Position vs. Concurrent Aggregated Position

Calendar Year	Graduates Employed in the Field in a Single Position	Graduates Employed in the Field in Concurrent Aggregated Positions	Total Graduates Employed in the Field
2022	0	0	0
2023	1	0	1



Self-Employed / Freelance Positions

Calendar Year	Graduates Employed who are Self- Employed or Working Freelance	
2022	0	0
2023	0	0

Institutional Employment

Calendar Year	Graduates Employed in the Field who are Employed by the Institution, an Employer Owned by the Institution, or an Employer who Shares Ownership with the Institution.	Total Graduates Employed in the Field
2022	0	0
2023	0	0

Student's Initials:_____Date: _____ Initial only after you have had sufficient time to read and understand the information.

This program may result in freelance or self-employment.

- The work available to graduates of this program is usually for free lance or self-employment.
- This type of work may not be consistent.
- The period of employment can range from one day to weeks to several months.
- Hoursworkedinadayorweekmaybemoreorlessthanthetraditional8hourworkdayor40hourworkweek.
- You can expect to spend unpaid time expanding your networks, advertising, promoting your services, or honing your skills.
- Oncegraduatesbegintoworkfreelanceorareself-employed,theywillbeaskedto providedocumentationthat they are employed as such so that they may be counted as placed for our job placement records.
- Students initialing this disclosure understand that either a majority or all of this school's graduates are employed in this manner and understand what comprises this work style.

Student's Initials:____Date: ___



Calendar Year	Number of Graduates in Calendar Year	Number of Graduates Taking Exam	Number Who Passed First Available Exam Exam	Number Who Failed First Available Exam	Passage Rate
2022	N/A	N/A	N/A	N/A	N/A
2023	N/A	N/A	N/A	N/A	N/A

Licensure examination passage rates – NOT APPLICABLE

Student's Initials:_____Date: _____



Salary and Wage Information (includes data for the two calendar years prior to reporting)

Annual salary and wages reported for graduates employed in the field.

Calendar Year	Graduates Available for Employment	Graduates Employed in Field	-	-	-	-	NoSalary Information Reported
2022	0	0	0	0	0	0	0
2023	1	0	0	0	0	0	1

A list of sources used to substantiate salary disclosures is available from the school. (careerservices@ssu.edu)

Student's Initials:____Date:____

Initial only after you have had sufficient time to read and understand the information.

Cost of Educational Program

Total charges for the program for students completing on time in 2022: \$28,461.60 Total charges may be higher for students that do not complete on time.

Total charges for the program for students completing on time in 2023: \$29,967.60 Total charges may be higher for students that do not complete on time.


Student's Initials:_____Date: ____

Initial only after you have had sufficient time to read and understand the information.

Federal Student Loan Debt

Calendar Year(s)	Most recent three year cohort default rate,as reported by the United State Department of Education. ¹		Thepercentageof graduates in 2022/23 who took out federal student loans to pay for this program.	Theaverage amount of federal student loan debt of 2022/23 graduates who took out federal student loans at this institution.
2022	0	0	0	0
2023	0	0	0	0

¹The percentage of students who defaulted on their federal student loans is called the Cohort Default Rate (CDR). It shows the percentage of this school's students who were more than 270 days (9months) behind on their federal student loans within three years of when the first payment was due. This is the most recent CDR reported by the U.S. Department of Education.





Definitions

- "Number of Students Who Beganthe Program" means the number of students who began aprogram whowere scheduled to complete the program within 100% of the published program length within the reporting calendar year and excludes all students who cancelled during the cancellation period.
- "Students Available for Graduation" is the number of students who began the program minus the number of students who have died, been incarcerated, or been called to active military duty.
- "Number of On-time Graduates" is the number of students who completed the program within 100% of the published program length within the reporting calendar year.
- "On-time Completion Rate" is the number of on-time graduates divided by the number of students available for graduation.
- "150% Graduates" is the number of students who completed the program within 150% of the program length (includes on-time graduates).
- "150% Completion Rate" is the number of students who completed the program in the reported calendar year within 150% of the published program length, including on-time graduates, divided by the number of students available for graduation.
- "Graduates Available for Employment" means the number of graduates minus the number of graduates unavailable for employment.
- "Graduates Unavailable for Employment" means the graduates who, after graduation, die, become incarcerated, are called to active military duty, are international students that leave the United States or do not have a visa allowing employment in the United States, or are continuing their education in an accredited or bureau-approved postsecondary institution.
- "Graduates Employed in the Field" means graduates who beginning within six months after a student completes the applicable educational program are gainfully employed, whose employment has been reported, and for whom the institution has documented verification of employment. For occupations for which the state requires passing an examination, the sixmonths period begins after the announcement of the examination results for the first examination available after a student completes an applicable educational program.
- "Placement Rate Employed in the Field" is calculated by dividing the number of graduates gainfully employed in the field by the number of graduates available for employment.
- "Number of Graduates Taking Exam" is the number of graduates who took the first available exam in the reported calendar year.



- "First Available Exam Date" is the date for the first available exama fter as tudent completed aprogram.
- "Passage Rate" is calculated by dividing the number of graduates who passed the exam by the number of graduates who took the reported licensing exam.
- "Number Who Passed First Available Exam" is the number of graduates who took and passed the first available licensing exam after completing the program.
- "Salary" is as reported by graduate or graduate's employer.
- "No Salary Information Reported" is the number of graduates for whom, after making reasonable attempts, the school was not able to obtain salary information.



STUDENT'S RIGHT TO CANCEL

The student has the right to cancel the Enrollment Agreement and obtain a refund of charges paid for attendance through the first class session or the seventh day after enrollment, whichever is later. To cancel enrollment and/or obtain a refund, the student must provide written notice to the Office of the Registrar. If the student cancels the Agreement, the School will refund any money that s/he has paid, less any deduction for nonrefundable fees, and for any equipment not returned in good condition; within thirty days after his/her Notice of Cancellation is received.

If a student has received federal student financial aid funds, the student is entitled to a refund of moneys not paid from federal student financial aid program funds. SSU does not currently participate in federal aid programs. To cancel enrollment and/or obtain a refund, the student must provide written notice to the Office of Registrar, Southern States University, by mail at 1729 Fifth Avenue, San Diego, CA 92101, or by email at registrar@ssu.edu

Student's Initials:_____Date:_____Initial only after you have had sufficient time to read and understand the information.



SCHOOL PERFORMANCE FACT SHEET CALENDAR YEARS 2022 & 2023

Certificate in Business Administration (1 Year)

On-Time Completion Rates (Graduation Rates)

Includes data for the two calendar years prior to reporting.

Calendar Year	Number of Students Who Began the Program	Students Available for Graduation	Number of On- Time Graduates	On-Time Completion Rate
2022	4	4	4	100%
2023	11	11	8	73%

Student's Initials:____Date: _____



Job Placement Rates (includes data for the two calendar years prior toreporting)

Calendar Year	Number of Students Who Began Program	Number of Graduates	Graduates Available for Employment	Graduates Employed in the Field	Placement Rate % Employed in the Field
2022	4	4	0	0	0
2023	5	3	0	0	0

You may obtain from the institution a list of the employment positions determined to be in the field for which a student received education and training. (careerservices@ssu.edu)

GainfullyEmployedCategories (includesdataforthetwo calendaryearspriortoreporting)

Calendar Year	Graduate Employed in the Field 20-29 Hours Per Week	Graduates Employed in the Fieldat Least 30Hours Per Week	Total Graduates Employed in the Field
2022	0	0	0
2023	0	0	0

Part-Time vs. Full-Time Employment

Single Position vs. Concurrent Aggregated Position

Calendar Year	Graduates Employed in the Field in a Single Position	Graduates Employed in the Field in Concurrent Aggregated Positions	Total Graduates Employed in the Field
2022	0	0	0
2023	0	0	0



Self-Employed / Freelance Positions

Calendar Year	Graduates Employed who are Self- Employed or Working Freelance	
2022	0	0
2023	0	0

Institutional Employment

Calendar Year	Graduates Employed in the Field who are Employed by the Institution, an Employer Owned by the Institution, or an Employer who Shares Ownership with the Institution.	Total Graduates Employed in the Field
2022	0	0
2023	0	0

Student's Initials:_____Date: _____ Initial only after you have had sufficient time to read and understand the information.

This program may result in freelance or self-employment.

- The work available to graduates of this program is usually for freelance or self-employment.
- This type of work may not be consistent.
- The period of employment can range from one day to weeks to several months.
- Hoursworkedinadayorweekmaybemoreorlessthanthetraditional8hourworkdayor40hourworkweek.
- You can expect to spend unpaid time expanding your networks, advertising, promoting your services, or honing your skills.
- Once graduates begin to work free lance or are self-employed, they will be asked to provide documentation that they are employed as such so that they may be counted as placed for our job placement records.
- Students initialing this disclosure understand that either a majority or all of this school's graduates are employed in this manner and understand what comprises this work style.

Student's Initials:_____Date: _____



Calendar Year	Number of Graduates in Calendar Year	Number of Graduates Taking Exam	Number Who Passed First Available Exam Exam	Number Who Failed First Available Exam	Passage Rate
2022	N/A	N/A	N/A	N/A	N/A
2023	N/A	N/A	N/A	N/A	N/A

Licensure examination passage rates – NOT APPLICABLE

Student's Initials:_____Date: _____



Salaryand Wage Information (includesdatafor the two calendaryears prior toreporting)

Annual salary and wages reported for graduates employed in the field.

	Calendar Year	Graduates Available for Employment	Graduates Employed in Field	-	-	-	-	NoSalary Information Reported
ſ	2022	0	0	0	0	0	0	0
ſ	2023	0	0	0	0	0	0	0

A list of sources used to substantiate salary disclosures is available from the school. (careerservices@ssu.edu)

Student's Initials:____Date: ____

Initial only after you have had sufficient time to read and understand the information.

Cost of Educational Program

Total charges for the program for students completing on time in 2022: \$5,682.82 Total charges may be higher for students that do not complete on time.

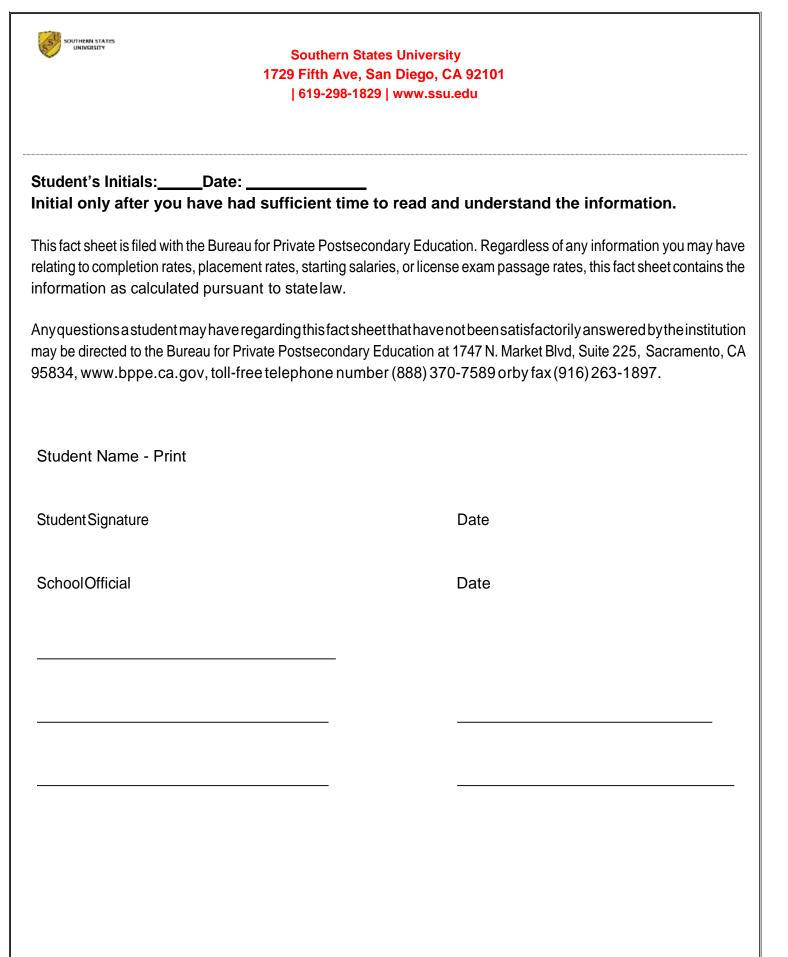
Total charges for the program for students completing on time in 2023: \$5,916.89 Total charges may be higher for students that do not complete on time.

Student's Initials:_____Date: _____ Initial only after you have had sufficient time to read and understand the information.

Federal Student Loan Debt

Calendar Year(s)	Most recent three year cohort default rate, as reported by the United State Department of Education. ¹	The percentage of enrolled students in 2022/23 receiving federal student loansto pay for this program.	Thepercentageof graduates in 2022/23 who took out federal student loans to pay for this program.	Theaverage amount of federal student loan debt of 2022/23 graduates who took out federal student loans at this institution.
2022	0	0	0	0
2023	0	0	0	0

¹The percentage of students who defaulted on their federal student loans is called the Cohort Default Rate (CDR). It shows the percentage of this school's students who were more than 270 days (9 months) behind on their federal student loans within three years of when the first payment was due. This is the most recent CDR reported by the U.S. Department of Education.





Definitions

- "Number of StudentsWhoBegan theProgram" means thenumber of studentswhobegana programwho were scheduled to complete the program within 100% of the published program length within the reporting calendar year and excludes all students who cancelled during the cancellation period.
- "Students Available for Graduation" is the number of students who began the program minus the number of students who have died, been incarcerated, or been called to active military duty.
- "Number of On-time Graduates" is the number of students who completed the program within 100% of the published program length within the reporting calendar year.
- "On-time Completion Rate" is the number of on-time graduates divided by the number of students available for graduation.
- "150% Graduates" is the number of students who completed the program within 150% of the program length (includes on-time graduates).
- "150% Completion Rate" is the number of students who completed the program in the reported calendar year within 150% of the published program length, including on-time graduates, divided by the number of students available for graduation.
- "Graduates Available for Employment" means the number of graduates minus the number of graduates unavailable for employment.
- "Graduates Unavailable for Employment" means the graduates who, after graduation, die, become incarcerated, are called to active military duty, are international students that leave the United States or do not have a visa allowing employment in the United States, or are continuing their education in an accredited or bureau-approved postsecondary institution.
- "Graduates Employed in the Field" means graduates who beginning within six months after a student completes the applicable educational program are gainfully employed, whose employment has been reported, and for whom the institution has documented verification of employment. For occupations for which the state requires passing an examination, the sixmonths period begins after the announcement of the examination results for the first examination available after a student completes an applicable educational program.
- "Placement Rate Employed in the Field" is calculated by dividing the number of graduates gainfully employed in the field by the number of graduates available for employment.
- "Number of Graduates Taking Exam" is the number of graduates who took the first available exam in the reported calendar year.



- "First Available Exam Date" is the date for the first available exama fter as tudent completed aprogram.
- "Passage Rate" is calculated by dividing the number of graduates who passed the exam by the number of graduates who took the reported licensing exam.
- "Number Who Passed First Available Exam" is the number of graduates who took and passed the first available licensing exam after completing the program.
- "Salary" is as reported by graduate or graduate's employer.
- "No Salary Information Reported" is the number of graduates for whom, after making reasonable attempts, the school was not able to obtain salary information.



STUDENT'S RIGHT TO CANCEL

The student has the right to cancel the Enrollment Agreement and obtain a refund of charges paid for attendance through the first class session or the seventh day after enrollment, whichever is later. To cancel enrollment and/or obtain a refund, the student must provide written notice to the Office of the Registrar. If the student cancels the Agreement, the School will refund any money that s/he has paid, less any deduction for nonrefundable fees, and for any equipment not returned in good condition; within thirty days after his/her Notice of Cancellation is received.

If a student has received federal student financial aid funds, the student is entitled to a refund of moneys not paid from federal student financial aid program funds. SSU does not currently participate in federal aid programs. To cancel enrollment and/or obtain a refund, the student must provide written notice to the Office of Registrar, Southern States University, by mail at 1729 Fifth Avenue, San Diego, CA 92101, or by email at registrar@ssu.edu

Student's Initials:_____Date:_____Initial only after you have had sufficient time to read and understand the information.



SCHOOL PERFORMANCE FACT SHEET CALENDAR YEARS 2022 & 2023

Certificate in Information Technology (1 Year)

On-Time Completion Rates (Graduation Rates)

Includes data for the two calendar years prior to reporting.

Calendar Year	Number of Students Who Began the Program	Students Available for Graduation	Number of On- Time Graduates	On-Time Completion Rate
2022	4	4	3	75%
2023	7	7	6	86%

Student's Initials:____Date: ___



Job Placement Rates (includes data for the twocalendar years prior toreporting)

Calendar Year	Number of Students Who Began Program	Number of Graduates	Graduates Available for Employment	Graduates Employed in the Field	Placement Rate % Employed in the Field
2022	4	3	0	0	0
2023	7	6	0	0	0

You may obtain from the institution a list of the employment positions determined to be in the field for which a student received education and training. (careerservices@ssu.edu)

GainfullyEmployedCategories (includes data for the two calendaryearspriortoreporting)

Calendar Year	Graduate Employed in the Field 20-29 Hours Per Week	Graduates Employed in the Fieldat Least 30Hours Per Week	Total Graduates Employed in the Field
2022	N/A	N/A	N/A
2023	N/A	N/A	N/A

Part-Time vs. Full-Time Employment

Single Position vs. Concurrent Aggregated Position

Calendar Year	Graduates Employed in the Field in a Single Position	Graduates Employed in the Field in Concurrent Aggregated Positions	Total Graduates Employed in the Field
2022	N/A	N/A	N/A
2023	N/A	N/A	N/A



Self-Employed / Freelance Positions

Calendar Year	Graduates Employed who are Self- Employed or Working Freelance	
2022	0	0
2023	0	0

Institutional Employment

Calendar Year	Graduates Employed in the Field who are Employed by the Institution, an Employer Owned by the Institution, or an Employer who Shares Ownership with the Institution.	Total Graduates Employed in the Field
2022	0	0
2023	0	0

Student's Initials:_____Date: _____ Initial only after you have had sufficient time to read and understand the information.

This program may result in freelance or self-employment.

- The work available to graduates of this program is usually for free lance or self-employment.
- This type of work may not be consistent.
- The period of employment can range from one day to weeks to several months.
- Hoursworkedinadayorweekmaybemoreorlessthanthetraditional8hourworkdayor40hourworkweek.
- You can expect to spend unpaid time expanding your networks, advertising, promoting your services, or honing your skills.
- Once graduates begin to work freelance or are self-employed, they will be asked to provide documentation that they are employed as such so that they may be counted as placed for our job placement records.
- Students initialing this disclosure understand that either a majority or all of this school's graduates are employed in this manner and understand what comprises this work style.

Student's Initials:_____Date: _____



Calendar Year	Number of Graduates in Calendar Year	Number of Graduates Taking Exam	Number Who Passed First Available Exam Exam	Number Who Failed First Available Exam	Passage Rate
2022	N/A	N/A	N/A	N/A	N/A
2023	N/A	N/A	N/A	N/A	N/A

Licensure examination passage rates – NOT APPLICABLE

Student's Initials:_____Date: _____



Salaryand Wage Information (includesdatafor the two calendaryears prior toreporting)

Annual salary and wages reported for graduates employed in the field.

Calendar	Graduates	Graduates	\$20,001	\$35,001	\$40,001	\$45,001	NoSalary
Year	Available for	Employed in	-	-	-	-	Information
	Employment	Field	\$25,000	\$40,000	\$45,000	\$50,000	Reported
2022	0	0	0	0	0	0	0
2023	0	0	0	0	0	0	0

A list of sources used to substantiate salary disclosures is available from the school. (careerservices@ssu.edu)

Student's Initials:_____Date:_____

Initial only after you have had sufficient time to read and understand the information.

Cost of Educational Program

Total charges for the program for students completing on time in 2022: \$7,491.90 Total charges may be higher for students that do not complete on time.

Total charges for the program for students completing on time in 2023: \$7,533.90 Total charges may be higher for students that do not complete on time.


Student's Initials:_____Date: _____

Initial only after you have had sufficient time to read and understand the information.

Federal Student Loan Debt

Calendar Year(s)	Most recent three year cohort default rate, as reported by the United State Department of Education. ¹	The percentage of enrolled students in 2022/23 receiving federal student loansto pay for this program.	Thepercentageof graduates in 2022/23 who took out federal student loans to pay for this program.	Theaverage amount of federal student loan debt of 2022/23 graduates who took out federal student loans at this institution.
2022	0	0	0	0
2023	0	0	0	0

¹The percentage of students who defaulted on their federal student loans is called the Cohort Default Rate (CDR). It shows the percentage of this school's students who were more than 270 days (9 months) behind on their federal student loans within three years of when the first payment was due. This is the most recent CDR reported by the U.S. Department of Education.





Definitions

- "Number of StudentsWhoBegan theProgram" means thenumber of studentswhobegana programwho were scheduled to complete the program within 100% of the published program length within the reporting calendar year and excludes all students who cancelled during the cancellation period.
- "Students Available for Graduation" is the number of students who began the program minus the number of students who have died, been incarcerated, or been called to active military duty.
- "Number of On-time Graduates" is the number of students who completed the program within 100% of the published program length within the reporting calendar year.
- "On-time Completion Rate" is the number of on-time graduates divided by the number of students available for graduation.
- "150% Graduates" is the number of students who completed the program within 150% of the program length (includes on-time graduates).
- "150% Completion Rate" is the number of students who completed the program in the reported calendar year within 150% of the published program length, including on-time graduates, divided by the number of students available for graduation.
- "Graduates Available for Employment" means the number of graduates minus the number of graduates unavailable for employment.
- "Graduates Unavailable for Employment" means the graduates who, after graduation, die, become incarcerated, are called to active military duty, are international students that leave the United States or do not have a visa allowing employment in the United States, or are continuing their education in an accredited or bureau-approved postsecondary institution.
- "Graduates Employed in the Field" means graduates who beginning within six months after a student completes the applicable educational program are gainfully employed, whose employment has been reported, and for whom the institution has documented verification of employment. For occupations for which the state requires passing an examination, the sixmonths period begins after the announcement of the examination results for the first examination available after a student completes an applicable educational program.
- "Placement Rate Employed in the Field" is calculated by dividing the number of graduates gainfully employed in the field by the number of graduates available for employment.
- "Number of Graduates Taking Exam" is the number of graduates who took the first available exam in the reported calendar year.



- "First Available Exam Date" is the date for the first available exama fter as tudent completed aprogram.
- "Passage Rate" is calculated by dividing the number of graduates who passed the exam by the number of graduates who took the reported licensing exam.
- "Number Who Passed First Available Exam" is the number of graduates who took and passed the first available licensing exam after completing the program.
- "Salary" is as reported by graduate or graduate's employer.
- "No Salary Information Reported" is the number of graduates for whom, after making reasonable attempts, the school was not able to obtain salary information.



STUDENT'S RIGHT TO CANCEL

The student has the right to cancel the Enrollment Agreement and obtain a refund of charges paid for attendance through the first class session or the seventh day after enrollment, whichever is later. To cancel enrollment and/or obtain a refund, the student must provide written notice to the Office of the Registrar. If the student cancels the Agreement, the School will refund any money that s/he has paid, less any deduction for nonrefundable fees, and for any equipment not returned in good condition; within thirty days after his/her Notice of Cancellation is received.

If a student has received federal student financial aid funds, the student is entitled to a refund of moneys not paid from federal student financial aid program funds. SSU does not currently participate in federal aid programs. To cancel enrollment and/or obtain a refund, the student must provide written notice to the Office of Registrar, Southern States University, by mail at 1729 Fifth Avenue, San Diego, CA 92101, or by email at registrar@ssu.edu

Student's Initials:_____Date:_____Initial only after you have had sufficient time to read and understand the information.



SCHOOL PERFORMANCE FACT SHEET CALENDAR YEARS 2022 & 2023

Certificate in Marketing (1 Year)

On-Time Completion Rates (Graduation Rates)

Includes data for the two calendar years prior to reporting.

Calendar Year	Number of Students Who Began the Program	Students Available for Graduation	Number of On- Time Graduates	On-Time Completion Rate
2022	23	22	19	86%
2023	12	12	10	83%

Student's Initials:____Date: ___

SOUTHERN STATES UNIVERSITY



Job Placement Rates (includes data for the two calendar years prior toreporting)

Calendar Year	Number of Students Who Began Program	Number of Graduates	Graduates Available for Employment	Graduates Employed in the Field	Placement Rate % Employed in the Field
2022	23	19	0	0	0
2023	10	8	0	0	0

You may obtain from the institution a list of the employment positions determined to be in the field for which a student received education and training. (careerservices@ssu.edu)

Gainfully Employed Categories (includes data for thetwo calendar years prior to reporting)

Part-Time vs. Full-Time Employment

Calendar Year	Graduate Employed in the Field 20-29 Hours Per Week	Graduates Employed in the Fieldat Least 30Hours Per Week	Total Graduates Employed in the Field
2022	0	0	0
2023	0	0	0

Single Position vs. Concurrent Aggregated Position

Calendar Year	Graduates Employed in the Field in a Single Position	Graduates Employed in the Field in Concurrent Aggregated Positions	Total Graduates Employed in the Field
2022	0	0	0
2023	0	0	0



Self-Employed / Freelance Positions

Calendar Year	Graduates Employed who are Self- Employed or Working Freelance	
2022	0	0
2023	0	0

Institutional Employment

Calendar Year	Graduates Employed in the Field who are Employed by the Institution, an Employer Owned by the Institution, or an Employer who Shares Ownership with the Institution.	Total Graduates Employed in the Field
2022	0	0
2023	0	0

Student's Initials:_____Date: _____ Initial only after you have had sufficient time to read and understand the information.

This program may result in freelance or self-employment.

- The work available to graduates of this program is usually for free lance or self-employment.
- This type of work may not be consistent.
- The period of employment can range from one day to weeks to several months.
- Hoursworkedinadayorweekmaybemoreorlessthanthetraditional8hourworkdayor40hourworkweek.
- You can expect to spend unpaid time expanding your networks, advertising, promoting your services, or honing your skills.
- Oncegraduatesbegintoworkfreelanceorareself-employed,theywillbeaskedto providedocumentationthat they are employed as such so that they may be counted as placed for our job placement records.
- Students initialing this disclosure understand that either a majority or all of this school's graduates are employed in this manner and understand what comprises this work style.

Student's Initials:____Date: ___



Calendar Year	Number of Graduates in Calendar Year	Number of Graduates Taking Exam	Number Who Passed First Available Exam Exam	Number Who Failed First Available Exam	Passage Rate
2022	N/A	N/A	N/A	N/A	N/A
2023	N/A	N/A	N/A	N/A	N/A

Licensure examination passage rates – NOT APPLICABLE

Student's Initials:_____Date: _____



Salaryand Wage Information (includesdatafor the two calendaryears prior toreporting)

Annual salary and wages reported for graduates employed in the field.

Calenda Year		Graduates Employed in Field	-	-	-	-	NoSalary Information Reported
2022	0	0	0	0	0	0	0
2023	0	0	0	0	0	0	0

A list of sources used to substantiate salary disclosures is available from the school. (careerservices@ssu.edu)

Student's Initials:____Date:____

Initial only after you have had sufficient time to read and understand the information.

Cost of Educational Program

Total charges for the program for students completing on time in 2022: \$6,988.86 Total charges may be higher for students that do not complete on time.


Total charges for the program for students completing on time in 2023: \$7,029.86 Total charges may be higher for students that do not complete on time.

Student's Initials:_____Date: _____ Initial only after you have had sufficient time to read and understand the information.

Federal Student Loan Debt

Calendar Year(s)	Most recent three year cohort default rate, as reported by the United State Department of Education. ¹	The percentage of enrolled students in 2022/23 receiving federal student loans to pay for this program.	The percentage of graduates in 2022/23 who took out federal student loans to pay for this program.	The average amount of federal student loan debt of 2022/23 graduates who took out federal student loan sat this institution.
2022	0	0	0	0
2023	0	0	0	0

¹The percentage of students who defaulted on their federal student loans is called the Cohort Default Rate (CDR). It shows the percentage of this school's students who were more than 270 days (9months) behind on their federal student loans within three years of when the first payment was due. This is the most recent CDR reported by the U.S. Department of Education.





Definitions

- "Number of StudentsWhoBegan theProgram" means thenumber of studentswhobegana programwho were scheduled to complete the program within 100% of the published program length within the reporting calendar year and excludes all students who cancelled during the cancellation period.
- "Students Available for Graduation" is the number of students who began the program minus the number of students who have died, been incarcerated, or been called to active military duty.
- "Number of On-time Graduates" is the number of students who completed the program within 100% of the published program length within the reporting calendar year.
- "On-time Completion Rate" is the number of on-time graduates divided by the number of students available for graduation.
- "150% Graduates" is the number of students who completed the program within 150% of the program length (includes on-time graduates).
- "150% Completion Rate" is the number of students who completed the program in the reported calendar year within 150% of the published program length, including on-time graduates, divided by the number of students available for graduation.
- "Graduates Available for Employment" means the number of graduates minus the number of graduates unavailable for employment.
- "Graduates Unavailable for Employment" means the graduates who, after graduation, die, become incarcerated, are called to active military duty, are international students that leave the United States or do not have a visa allowing employment in the United States, or are continuing their education in an accredited or bureau-approved postsecondary institution.
- "Graduates Employed in the Field" means graduates who beginning within six months after a student completes the applicable educational program are gainfully employed, whose employment has been reported, and for whom the institution has documented verification of employment. For occupations for which the state requires passing an examination, the sixmonths period begins after the announcement of the examination results for the first examination available after a student completes an applicable educational program.
- "Placement Rate Employed in the Field" is calculated by dividing the number of graduates gainfully employed in the field by the number of graduates available for employment.
- "Number of Graduates Taking Exam" is the number of graduates who took the first available exam in the reported calendar year.



- "First Available Exam Date" is the date for the first available exama fter as tudent completed aprogram.
- "Passage Rate" is calculated by dividing the number of graduates who passed the exam by the number of graduates who took the reported licensing exam.
- "Number Who Passed First Available Exam" is the number of graduates who took and passed the first available licensing exam after completing the program.
- "Salary" is as reported by graduate or graduate's employer.
- "No Salary Information Reported" is the number of graduates for whom, after making reasonable attempts, the school was not able to obtain salary information.



STUDENT'S RIGHT TO CANCEL

The student has the right to cancel the Enrollment Agreement and obtain a refund of charges paid for attendance through the first class session or the seventh day after enrollment, whichever is later. To cancel enrollment and/or obtain a refund, the student must provide written notice to the Office of the Registrar. If the student cancels the Agreement, the School will refund any money that s/he has paid, less any deduction for nonrefundable fees, and for any equipment not returned in good condition; within thirty days after his/her Notice of Cancellation is received.

If a student has received federal student financial aid funds, the student is entitled to a refund of moneys not paid from federal student financial aid program funds. SSU does not currently participate in federal aid programs. To cancel enrollment and/or obtain a refund, the student must provide written notice to the Office of Registrar, Southern States University, by mail at 1729 Fifth Avenue, San Diego, CA 92101, or by email at registrar@ssu.edu

Student's Initials:_____Date:_____Initial only after you have had sufficient time to read and understand the information.



SCHOOL PERFORMANCE FACT SHEET CALENDAR YEARS 2020 & 2022

Master of Business Administration (2 Years)

On-Time Completion Rates (Graduation Rates)

Includes data for the two calendar years prior to reporting.

Calendar Year	Number of Students Who Began the Program	Students Available for Graduation	Number of On- Time Graduates	On-Time Completion Rate
2022	27	26	16	62%
2023	33	33	22	67%

Student's Initials:____Date: _____



Job Placement Rates (includes data for the two calendar years prior toreporting)

Calendar Year	Number of Students Who Began Program	Number of Graduates	Graduates Available for Employment	Graduates Employed in the Field	Placement Rate % Employed in the Field
2022	27	16	2	2	100%
2023	33	22	0	0	N/A

You may obtain from the institution a list of the employment positions determined to be in the field for which a student received education and training. (careerservices@ssu.edu)

GainfullyEmployedCategories (includesdataforthetwo calendaryearspriortoreporting)

Calendar Year	Graduate Employed in the Field 20-29 Hours Per Week	Graduates Employed in the Fieldat Least 30Hours Per Week	Total Graduates Employed in the Field
2022	0	2	2
2023	0	0	0

Part-Time vs. Full-Time Employment

Single Position vs. Concurrent Aggregated Position

Calendar Year	Graduates Employed in the Field in a Single Position	Graduates Employed in the Field in Concurrent Aggregated Positions	Total Graduates Employed in the Field
2022	2	0	2
2023	0	0	0



Self-Employed / Freelance Positions

Calendar Year	Graduates Employed who are Self- Employed or Working Freelance	
2022	0	0
2023	0	0

Institutional Employment

Calendar Year	Graduates Employed in the Field who are Employed by the Institution, an Employer Owned by the Institution, or an Employer who Shares Ownership with the Institution.	Total Graduates Employed in the Field
2022	0	0
2023	0	0

Student's Initials:_____Date: _____ Initial only after you have had sufficient time to read and understand the information.

This program may result in freelance or self-employment.

- The work available to graduates of this program is usually for free lance or self-employment.
- This type of work may not be consistent.
- The period of employment can range from one day to weeks to several months.
- Hoursworkedinadayorweekmaybemoreorlessthanthetraditional8hourworkdayor40hourworkweek.
- You can expect to spend unpaid time expanding your networks, advertising, promoting your services, or honing your skills.
- Once graduates begin to work free lance or are self-employed, they will be asked to provide documentation that they are employed as such so that they may be counted as placed for our job placement records.
- Students initialing this disclosure understand that either a majority or all of this school's graduates are employed in this manner and understand what comprises this work style.

Student's Initials: _____Date: _



Calendar Year	Number of Graduates in Calendar Year	Number of Graduates Taking Exam	Number Who Passed First Available Exam Exam	Number Who Failed First Available Exam	Passage Rate
2022	N/A	N/A	N/A	N/A	N/A
2023	N/A	N/A	N/A	N/A	N/A

Licensure examination passage rates – NOT APPLICABLE

Student's Initials:____Date: _____



Salaryand Wage Information (includesdatafor the two calendaryears prior toreporting)

Annual salary and wages reported for graduates employed in the field.

Calendar Year	Graduates Available for Employment	Graduates Employed in Field	-	-	-	-	NoSalary Information Reported
2022	2	2	0	0	0	0	0
2023	0	0	0	0	0	0	0

A list of sources used to substantiate salary disclosures is available from the school. (careerservices@ssu.edu)

Student's Initials:_____Date: ____

Initial only after you have had sufficient time to read and understand the information.

Cost of Educational Program

Total charges for the program for students completing on time in 2022: \$14,261.55 Total charges may be higher for students that do not complete on time.

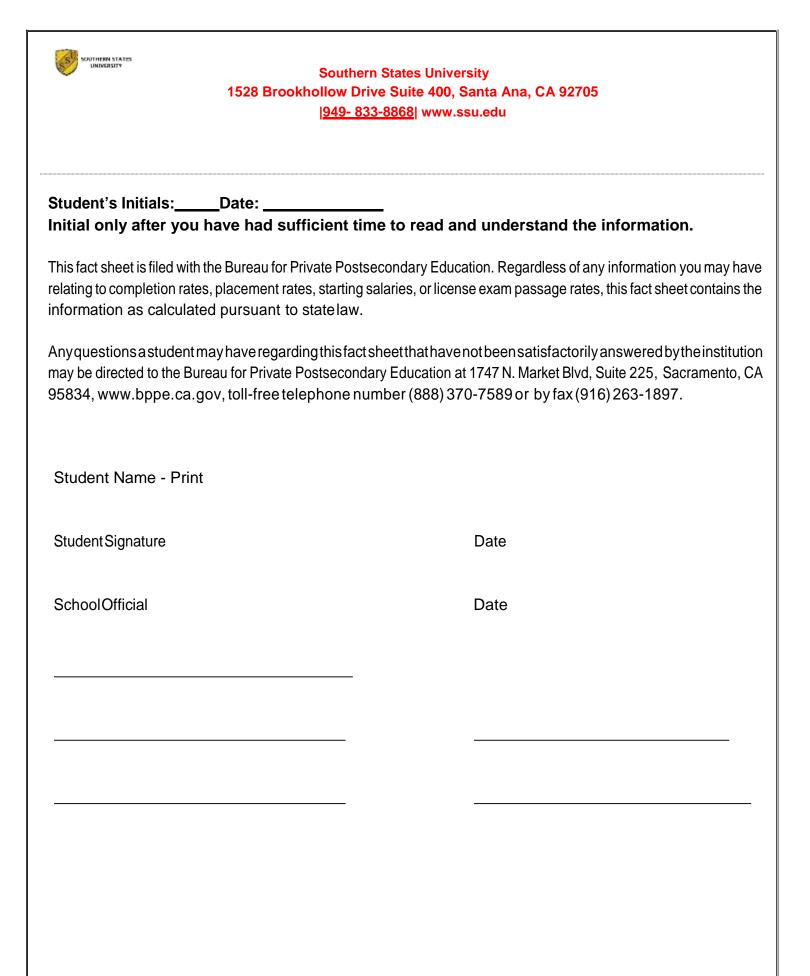
Total charges for the program for students completing on time in 2023: \$14,261.55 Total charges may be higher for students that do not complete on time.

Student's Initials:_____Date: _____ Initial only after you have had sufficient time to read and understand the information.

Federal Student Loan Debt

Calendar Year(s)	Most recent three year cohort default rate, as reported by the United State Department of Education. ¹	The percentage of enrolled students in 2022/23 receiving federal student loanstopayforthis program.	Thepercentageof graduates in 2022/23 who took out federal student loans to pay for this program.	Theaverage amount of federal student loan debt of 2022/23 graduates who took out federal student loans at this institution.
2022	0	0	0	0
2023	0	0	0	0

¹The percentage of students who defaulted on their federal student loans is called the Cohort Default Rate (CDR). It shows the percentage of this school's students who were more than 270 days (9 months) behind on their federal student loans within three years of when the first payment was due. This is the most recent CDR reported by the U.S. Department of Education.



Revised: January28,2020 Page 6 of 9



Definitions

- "Number of StudentsWhoBegan theProgram" means thenumber of studentswhobegana programwho were scheduled to complete the program within 100% of the published program length within the reporting calendar year and excludes all students who cancelled during the cancellation period.
- "Students Available for Graduation" is the number of students who began the program minus the number of students who have died, been incarcerated, or been called to active military duty.
- "Number of On-time Graduates" is the number of students who completed the program within 100% of the published program length within the reporting calendar year.
- "On-time Completion Rate" is the number of on-time graduates divided by the number of students available for graduation.
- "150% Graduates" is the number of students who completed the program within 150% of the program length (includes on-time graduates).
- "150% Completion Rate" is the number of students who completed the program in the reported calendar year within 150% of the published program length, including on-time graduates, divided by the number of students available for graduation.
- "Graduates Available for Employment" means the number of graduates minus the number of graduates unavailable for employment.
- "Graduates Unavailable for Employment" means the graduates who, after graduation, die, become incarcerated, are called to active military duty, are international students that leave the United States or do not have a visa allowing employment in the United States, or are continuing their education in an accredited or bureau-approved postsecondary institution.
- "Graduates Employed in the Field" means graduates who beginning within six months after a student completes the applicable educational program are gainfully employed, whose employment has been reported, and for whom the institution has documented verification of employment. For occupations for which the state requires passing an examination, the sixmonths period begins after the announcement of the examination results for the first examination available after a student completes an applicable educational program.
- "Placement Rate Employed in the Field" is calculated by dividing the number of graduates gainfully employed in the field by the number of graduates available for employment.
- "Number of Graduates Taking Exam" is the number of graduates who took the first available exam in the reported calendar year.



- "FirstAvailableExamDate" is the date for the first available exama fter as tudent completed aprogram.
- "Passage Rate" is calculated by dividing the number of graduates who passed the exam by the number of graduates who took the reported licensing exam.
- "Number Who Passed First Available Exam" is the number of graduates who took and passed the first available licensing exam after completing the program.
- "Salary" is as reported by graduate or graduate's employer.
- "No Salary Information Reported" is the number of graduates for whom, after making reasonable attempts, the school was not able to obtain salary information.



STUDENT'S RIGHT TO CANCEL

The student has the right to cancel the Enrollment Agreement and obtain a refund of charges paid for attendance through the first class session or the seventh day after enrollment, whichever is later. To cancel enrollment and/or obtain a refund, the student must provide written notice to the Office of the Registrar. If the student cancels the Agreement, the School will refund any money that s/he has paid, less any deduction for nonrefundable fees, and for any equipment not returned in good condition; within thirty days after his/her Notice of Cancellation is received.

If a student has received federal student financial aid funds, the student is entitled to a refund of moneys not paid from federal student financial aid program funds. SSU does not currently participate in federal aid programs. To cancel enrollment and/or obtain a refund, the student must provide written notice to the Office of Registrar, Southern States University, by mail at 1729 Fifth Avenue, San Diego, CA 92101, or by email at registrar@ssu.edu

Student's Initials:_____Date:_____Initial only after you have had sufficient time to read and understand the information.



SCHOOL PERFORMANCE FACT SHEET CALENDAR YEARS 2022 & 2023

Master of Science in Information Technology (2 Years)

On-Time Completion Rates (Graduation Rates)

Includes data for the two calendar years prior to reporting.

Calendar Year	Number of Students Who Began the Program	Students Available for Graduation	Number of On- Time Graduates	On-Time Completion Rate
2022	22	20	14	64%
2023	23	23	14	61%

Student's Initials:____Date: _____



Job Placement Rates (includes data for the twocalendar years prior toreporting)

Calendar Year	Number of Students Who Began Program	Number of Graduates	Graduates Available for Employment	Graduates Employed in the Field	Placement Rate % Employed in the Field
2022	22	14	0	0	0
2023	23	14	1	1	100%

You may obtain from the institution a list of the employment positions determined to be in the field for which a student received education and training. (careerservices@ssu.edu)

GainfullyEmployedCategories (includesdataforthetwo calendaryearspriortoreporting)

Calendar Year	Graduate Employed in the Field 20-29 Hours Per Week	Graduates Employed in the Fieldat Least 30Hours Per Week	Total Graduates Employed in the Field
2022	0	0	0
2023	0	1	1

Part-Time vs. Full-Time Employment

Single Position vs. Concurrent Aggregated Position

Calendar Year	Graduates Employed in the Field in a Single Position	Graduates Employed in the Field in Concurrent Aggregated Positions	Total Graduates Employed in the Field
2022	0	0	0
2023	1	0	1



Self-Employed / Freelance Positions

Calendar Year	Graduates Employed who are Self- Employed or Working Freelance	
2022	0	0
2023	0	0

Institutional Employment

Calendar Year	Graduates Employed in the Field who are Employed by the Institution, an Employer Owned by the Institution, or an Employer who Shares Ownership with the Institution.	Total Graduates Employed in the Field
2022	0	0
2023	0	0

Student's Initials:_____Date: _____ Initial only after you have had sufficient time to read and understand the information.

This program may result in freelance or self-employment.

- The work available to graduates of this program is usually for free lance or self-employment.
- This type of work may not be consistent.
- The period of employment can range from one day to weeks to several months.
- Hoursworkedinadayorweekmaybemoreorlessthanthetraditional8hourworkdayor40hourworkweek.
- You can expect to spend unpaid time expanding your networks, advertising, promoting your services, or honing your skills.
- Once graduates begin to work freelance or are self-employed, they will be asked to provide documentation that they are employed as such so that they may be counted as placed for our job placement records.
- Students initialing this disclosure understand that either a majority or all of this school's graduates are employed in this manner and understand what comprises this work style.

Student's Initials: _____Date: _



Calendar Year	Number of Graduates in Calendar Year	Number of Graduates Taking Exam	Number Who Passed First Available Exam Exam	Number Who Failed First Available Exam	Passage Rate
2022	N/A	N/A	N/A	N/A	N/A
2023	N/A	N/A	N/A	N/A	N/A

Licensure examination passage rates – NOT APPLICABLE

Student's Initials:_____Date: _____



Salary and Wage Information (includes data for the two calendaryears prior toreporting)

Annual salary and wages reported for graduates employed in the field.

Calendar Year	Graduates Available for Employment	Graduates Employed in Field	\$20,001 - \$25,000	-	-	-	NoSalary Information Reported
2022	0	0	0	0	0	0	0
2023	1	1	0	0	0	0	1

A list of sources used to substantiate salary disclosures is available from the school. (careerservices@ssu.edu)

Student's Initials:_____Date: ____

Initial only after you have had sufficient time to read and understand the information.

Cost of Educational Program

Total charges for the program for students completing on time in 2022: \$16,241.40 Total charges may be higher for students that do not complete on time.

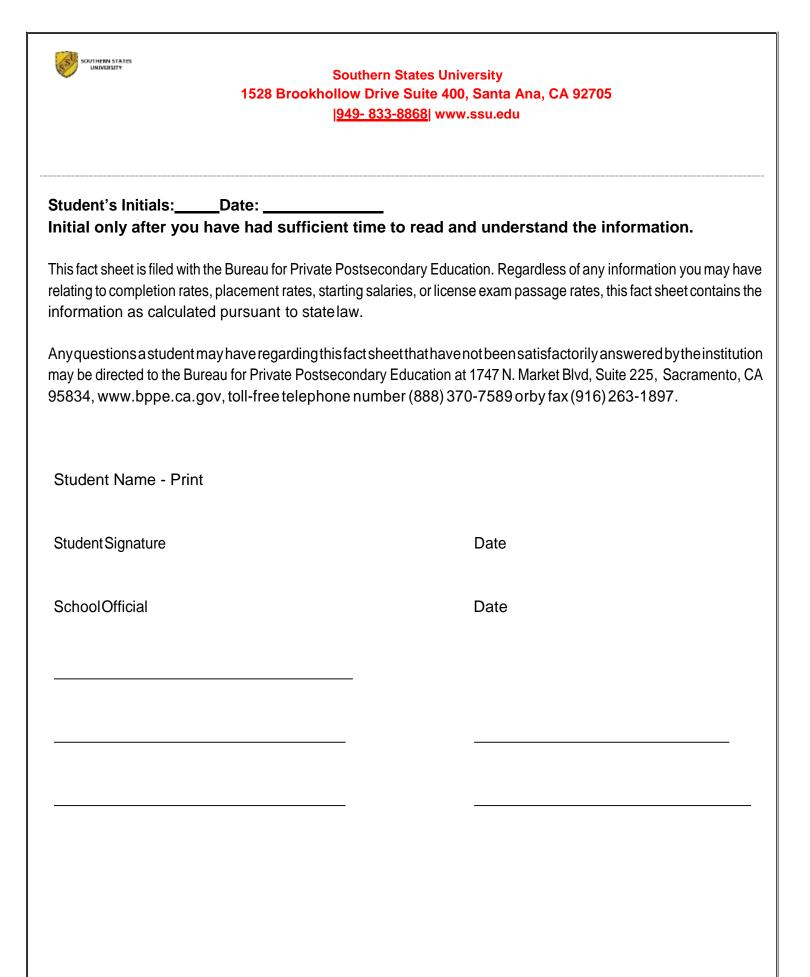
Total charges for the program for students completing on time in 2023: \$16,323.40 Total charges may be higher for students that do not complete on time.

Student's Initials:_____Date: _____ Initial only after you have had sufficient time to read and understand the information.

Federal Student Loan Debt

Calendar Year(s)	Most recent three year cohort default rate, as reportedby the United State Department of Education. ¹	The percentage of enrolled students in 2022/23 receiving federal student loanstopayforthis program.	Thepercentageof graduates in 2022/23 who took out federal student loans to pay for this program.	Theaverage amount of federal student loan debt of 2022/23 graduates who took out federal student loans at this institution.
2022	0	0	0	0
2023	0	0	0	0

¹The percentage of students who defaulted on their federal student loans is called the Cohort Default Rate (CDR). It shows the percentage of this school's students who were more than 270 days (9 months) behind on their federal student loans within three years of when the first payment was due. This is the most recent CDR reported by the U.S. Department of Education.





Definitions

- "Number of StudentsWhoBegan theProgram" means thenumber of studentswhobegana programwho were scheduled to complete the program within 100% of the published program length within the reporting calendar year and excludes all students who cancelled during the cancellation period.
- "Students Available for Graduation" is the number of students who began the program minus the number of students who have died, been incarcerated, or been called to active military duty.
- "Number of On-time Graduates" is the number of students who completed the program within 100% of the published program length within the reporting calendar year.
- "On-time Completion Rate" is the number of on-time graduates divided by the number of students available for graduation.
- "150% Graduates" is the number of students who completed the program within 150% of the program length (includes on-time graduates).
- "150% Completion Rate" is the number of students who completed the program in the reported calendar year within 150% of the published program length, including on-time graduates, divided by the number of students available for graduation.
- "Graduates Available for Employment" means the number of graduates minus the number of graduates unavailable for employment.
- "Graduates Unavailable for Employment" means the graduates who, after graduation, die, become incarcerated, are called to active military duty, are international students that leave the United States or do not have a visa allowing employment in the United States, or are continuing their education in an accredited or bureau-approved postsecondary institution.
- "Graduates Employed in the Field" means graduates who beginning within six months after a student completes the applicable educational program are gainfully employed, whose employment has been reported, and for whom the institution has documented verification of employment. For occupations for which the state requires passing an examination, the sixmonths period begins after the announcement of the examination results for the first examination available after a student completes an applicable educational program.
- "Placement Rate Employed in the Field" is calculated by dividing the number of graduates gainfully employed in the field by the number of graduates available for employment.
- "Number of Graduates Taking Exam" is the number of graduates who took the first available exam in the reported calendar year.



- "FirstAvailableExamDate" is the date for the first available exama fter as tudent completed approgram.
- "Passage Rate" is calculated by dividing the number of graduates who passed the exam by the number of graduates who took the reported licensing exam.
- "Number Who Passed First Available Exam" is the number of graduates who took and passed the first available licensing exam after completing the program.
- "Salary" is as reported by graduate or graduate's employer.
- "No Salary Information Reported" is the number of graduates for whom, after making reasonable attempts, the school was not able to obtain salary information.



STUDENT'S RIGHT TO CANCEL

The student has the right to cancel the Enrollment Agreement and obtain a refund of charges paid for attendance through the first class session or the seventh day after enrollment, whichever is later. To cancel enrollment and/or obtain a refund, the student must provide written notice to the Office of the Registrar. If the student cancels the Agreement, the School will refund any money that s/he has paid, less any deduction for nonrefundable fees, and for any equipment not returned in good condition; within thirty days after his/her Notice of Cancellation is received.

If a student has received federal student financial aid funds, the student is entitled to a refund of moneys not paid from federal student financial aid program funds. SSU does not currently participate in federal aid programs. To cancel enrollment and/or obtain a refund, the student must provide written notice to the Office of Registrar, Southern States University, by mail at 1729 Fifth Avenue, San Diego, CA 92101, or by email at registrar@ssu.edu

Student's Initials:_____Date:_____Initial only after you have had sufficient time to read and understand the information.



SCHOOL PERFORMANCE FACT SHEET CALENDAR YEARS 2022 & 2023

Bachelor of Business Administration (4 Years)

On-Time Completion Rates (Graduation Rates)

Includes data for the two calendar years prior to reporting.

Calendar Year	Number of Students Who Began the Program	Students Available for Graduation	Number of On- Time Graduates	On-Time Completion Rate
2022	14	13	7	54%
2023	9	9	4	44%

Student's Initials:____Date:____



Job Placement Rates (includes data for the twocalendar years prior toreporting)

Calendar Year	Number of Students Who Began Program	Number of Graduates	Graduates Available for Employment	Graduates Employed in the Field	Placement Rate % Employed in the Field
2022	14	7	1	1	100%
2023	9	4	1	1	100%

You may obtain from the institution a list of the employment positions determined to be in the field for which a student received education and training. (careerservices@ssu.edu)

Gainfully Employed Categories (includesdataforthetwo calendaryearspriortoreporting)

Calendar Year	Graduate Employed in the Field 20-29 Hours Per Week	Graduates Employed in the Fieldat Least 30Hours Per Week	Total Graduates Employed in the Field
2022	0	1	1
2023	0	1	1

Part-Time vs. Full-Time Employment

Single Position vs. Concurrent Aggregated Position

Calendar Year	Graduates Employed in the Field in a Single Position	Graduates Employed in the Field in Concurrent Aggregated Positions	Total Graduates Employed in the Field
2022	1	0	1
2023	1	0	1



Self-Employed / Freelance Positions

Calendar Year	Graduates Employed who are Self- Employed or Working Freelance	
2022	0	0
2023	0	0

Institutional Employment

Calendar Year	Graduates Employed in the Field who are Employed by the Institution, an Employer Owned by the Institution, or an Employer who Shares Ownership with the Institution.	Total Graduates Employed in the Field
2022	0	0
2023	0	0

Student's Initials:_____Date: _____ Initial only after you have had sufficient time to read and understand the information.

This program may result in freelance or self-employment.

- The work available to graduates of this program is usually for free lance or self-employment.
- This type of work may not be consistent.
- The period of employment can range from one day to weeks to several months.
- Hoursworkedinadayorweekmaybemoreorlessthanthetraditional8hourworkdayor40hourworkweek.
- You can expect to spend unpaid time expanding your networks, advertising, promoting your services, or honing your skills.
- Once graduates begin to work free lance or are self-employed, they will be askedto provide documentation that they are employed as such so that they may be counted as placed for our job placement records.
- Students initialing this disclosure understand that either a majority or all of this school's graduates are employed in this manner and understand what comprises this work style.

Student's Initials:_____Date: _



Calendar Year	Number of Graduates in Calendar Year	Number of Graduates Taking Exam	Number Who Passed First Available Exam Exam	Number Who Failed First Available Exam	Passage Rate
2022	N/A	N/A	N/A	N/A	N/A
2023	N/A	N/A	N/A	N/A	N/A

Licensure examination passage rates – NOT APPLICABLE

Student's Initials:____Date: _____



Salaryand Wage Information (includesdatafor the two calendaryears prior toreporting)

Annual salary and wages reported for graduates employed in the field.

Calendar Year	Graduates Available for Employment	Graduates Employed in Field	-	-	-	-	NoSalary Information Reported
2022	1	0	0	0	0	0	1
2023	1	0	0	0	0	0	1

A list of sources used to substantiate salary disclosures is available from the school. (careerservices@ssu.edu)

Student's Initials:____Date: ____

Initial only after you have had sufficient time to read and understand the information.

Cost of Educational Program

Total charges for the program for students completing on time in 2022: \$28,461.60Total charges may be higher for students that do not complete on time.

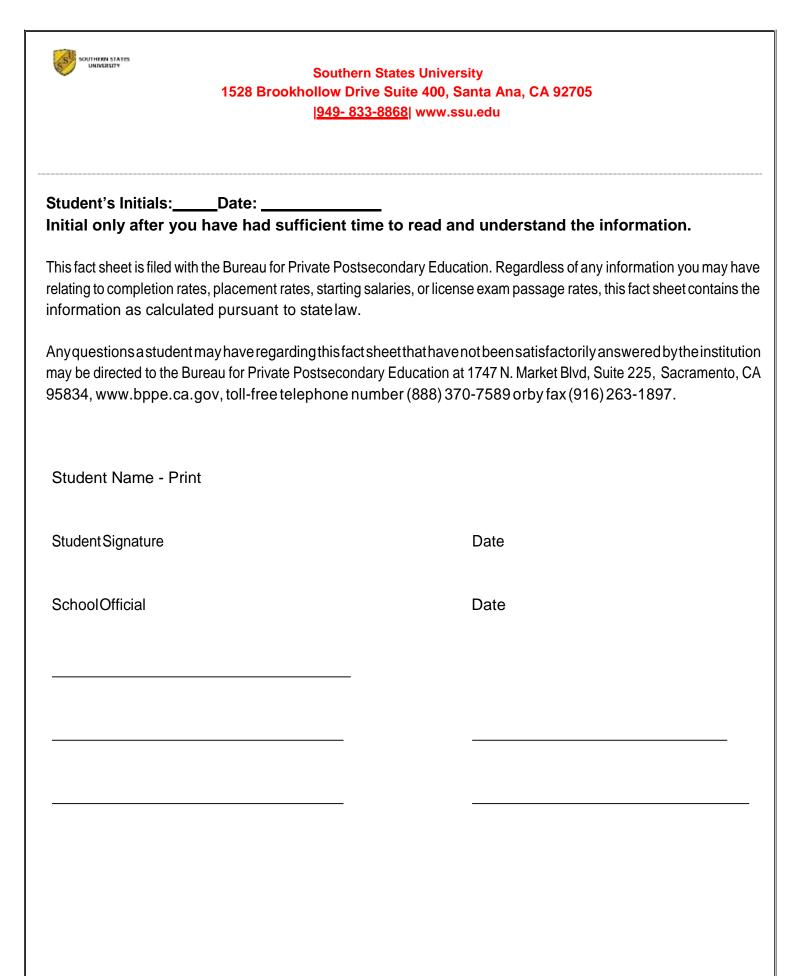
Total charges for the program for students completing on time in 2023: \$29,967.60 Total charges may be higher for students that do not complete on time.

Student's Initials:_____Date: _____ Initial only after you have had sufficient time to read and understand the information.

Federal Student Loan Debt

Calendar Year(s)	Most recent three year cohort default rate, as reportedby the United State Department of Education. ¹		Thepercentageof graduates in 2022/23 who took out federal student loans to pay for this program.	Theaverage amount of federal student loan debt of 2022/23 graduates who took out federal student loans at this institution.
2022	0	0	0	0
2023	0	0	0	0

¹The percentage of students who defaulted on their federal student loans is called the Cohort Default Rate (CDR). It shows the percentage of this school's students who were more than 270 days (9 months) behind on their federal student loans within three years of when the first payment was due. This is the most recent CDR reported by the U.S. Department of Education.





Definitions

- "Number of Students Who Beganthe Program" means the number of students who began aprogram whowere scheduled to complete the program within 100% of the published program length within the reporting calendar year and excludes all students who cancelled during the cancellation period.
- "Students Available for Graduation" is the number of students who began the program minus the number of students who have died, been incarcerated, or been called to active military duty.
- "Number of On-time Graduates" is the number of students who completed the program within 100% of the published program length within the reporting calendar year.
- "On-time Completion Rate" is the number of on-time graduates divided by the number of students available for graduation.
- "150% Graduates" is the number of students who completed the program within 150% of the program length (includes on-time graduates).
- "150% Completion Rate" is the number of students who completed the program in the reported calendar year within 150% of the published program length, including on-time graduates, divided by the number of students available for graduation.
- "Graduates Available for Employment" means the number of graduates minus the number of graduates unavailable for employment.
- "Graduates Unavailable for Employment" means the graduates who, after graduation, die, become incarcerated, are called to active military duty, are international students that leave the United States or do not have a visa allowing employment in the United States, or are continuing their education in an accredited or bureau-approved postsecondary institution.
- "Graduates Employed in the Field" means graduates who beginning within six months after a student completes the applicable educational program are gainfully employed, whose employment has been reported, and for whom the institution has documented verification of employment. For occupations for which the state requires passing an examination, the sixmonths period begins after the announcement of the examination results for the first examination available after a student completes an applicable educational program.
- "Placement Rate Employed in the Field" is calculated by dividing the number of graduates gainfully employed in the field by the number of graduates available for employment.
- "Number of Graduates Taking Exam" is the number of graduates who took the first available exam in the reported calendar year.



- "FirstAvailableExamDate" is the date for the first available exama fter as tudent completed aprogram.
- "Passage Rate" is calculated by dividing the number of graduates who passed the exam by the number of graduates who took the reported licensing exam.
- "Number Who Passed First Available Exam" is the number of graduates who took and passed the first available licensing exam after completing the program.
- "Salary" is as reported by graduate or graduate's employer.
- "No Salary Information Reported" is the number of graduates for whom, after making reasonable attempts, the school was not able to obtain salary information.



STUDENT'S RIGHT TO CANCEL

The student has the right to cancel the Enrollment Agreement and obtain a refund of charges paid for attendance through the first class session or the seventh day after enrollment, whichever is later. To cancel enrollment and/or obtain a refund, the student must provide written notice to the Office of the Registrar. If the student cancels the Agreement, the School will refund any money that s/he has paid, less any deduction for nonrefundable fees, and for any equipment not returned in good condition; within thirty days after his/her Notice of Cancellation is received.

If a student has received federal student financial aid funds, the student is entitled to a refund of moneys not paid from federal student financial aid program funds. SSU does not currently participate in federal aid programs. To cancel enrollment and/or obtain a refund, the student must provide written notice to the Office of Registrar, Southern States University, by mail at 1729 Fifth Avenue, San Diego, CA 92101, or by email at registrar@ssu.edu

Student's Initials:_____Date:_____Initial only after you have had sufficient time to read and understand the information.



SCHOOL PERFORMANCE FACT SHEET CALENDAR YEARS 2022 & 2023

Certificate in Business Administration (1 Year)

On-Time Completion Rates (Graduation Rates)

Includes data for the two calendar years prior to reporting.

Calendar Year	Number of Students Who Began the Program	Students Available for Graduation	Number of On- Time Graduates	On-Time Completion Rate
2022	1	0	0	0%
2023	7	7	4	57%

Student's Initials:____Date:____



Job Placement Rates (includes data for the twocalendar years prior toreporting)

Calendar Year	Number of Students Who Began Program	Number of Graduates	Graduates Available for Employment	Graduates Employed in the Field	Placement Rate % Employed in the Field
2022	1	0	0	0	0
2023	6	3	0	0	0

You may obtain from the institution a list of the employment positions determined to be in the field for which a student received education and training. (careerservices@ssu.edu)

GainfullyEmployedCategories (includesdataforthetwo calendaryearspriortoreporting)

Calendar Year	Graduate Employed in the Field 20-29 Hours Per Week	Graduates Employed in the Fieldat Least 30Hours Per Week	Total Graduates Employed in the Field
2022	0	0	0
2023	0	0	0

Part-Time vs. Full-Time Employment

Single Position vs. Concurrent Aggregated Position

Calendar Year	Graduates Employed in the Field in a Single Position	Graduates Employed in the Field in Concurrent Aggregated Positions	Total Graduates Employed in the Field
2022	0	0	0
2023	0	0	0



Self-Employed / Freelance Positions

Calendar Year	Graduates Employed who are Self- Employed or Working Freelance	
2022	0	0
2023	0	0

Institutional Employment

Calendar Year	Graduates Employed in the Field who are Employed by the Institution, an Employer Owned by the Institution, or an Employer who Shares Ownership with the Institution.	Total Graduates Employed in the Field
2022	0	0
2023	0	0

Student's Initials:_____Date: _____ Initial only after you have had sufficient time to read and understand the information.

This program may result in freelance or self-employment.

- The work available to graduates of this program is usually for freelance or self-employment.
- This type of work may not be consistent.
- The period of employment can range from one day to weeks to several months.
- Hoursworkedinadayorweekmaybemoreorlessthanthetraditional8hourworkdayor40hourworkweek.
- You can expect to spend unpaid time expanding your networks, advertising, promoting your services, or honing your skills.
- Oncegraduatesbegintoworkfreelanceorareself-employed, they will be asked to provide documentation that they are employed assuch so that they may be counted as placed for our job placement records.
- Students initialing this disclosure understand that either a majority or all of this school's graduates are employed in this manner and understand what comprises this work style.

Student's Initials: _____Date: _____ Only initial after you have had sufficient time to read and understand the information.



Calendar Year	Number of Graduates in Calendar Year	Number of Graduates Taking Exam	Number Who Passed First Available Exam Exam	Number Who Failed First Available Exam	Passage Rate
2022	N/A	N/A	N/A	N/A	N/A
2023	N/A	N/A	N/A	N/A	N/A

Licensure examination passage rates – NOT APPLICABLE

Student's Initials:____Date: _____



Salaryand Wage Information (includesdatafor the two calendaryears prior toreporting)

Annual salary and wages reported for graduates employed in the field.

Calendar Year	Graduates Available for Employment	Graduates Employed in Field	-	\$35,001 - \$40,000	-	-	NoSalary Information Reported
2022	0	0	0	0	0	0	0
2023	0	0	0	0	0	0	0

A list of sources used to substantiate salary disclosures is available from the school. (careerservices@ssu.edu)

Student's Initials:____Date:___

Initial only after you have had sufficient time to read and understand the information.

Cost of Educational Program

Total charges for the program for students completing on time in 2022: \$5,682.89 Total charges may be higher for students that do not complete on time.

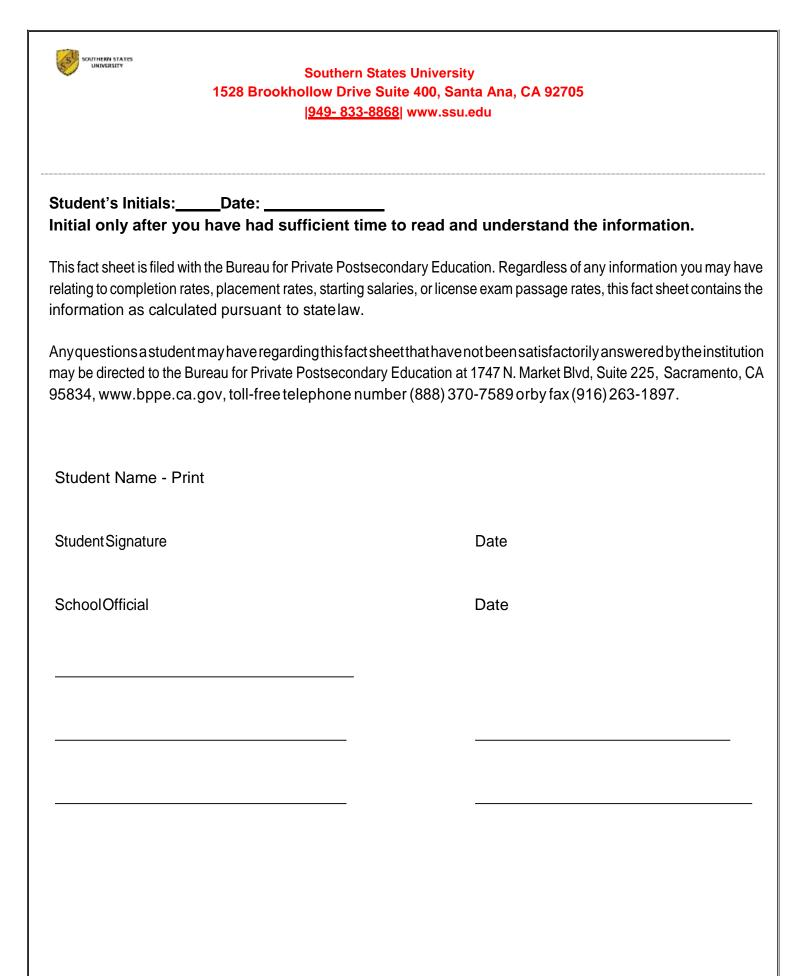
Total charges for the program for students completing on time in 2023: \$5,916.89 Total charges may be higher for students that do not complete on time.

Student's Initials:_____Date: _____ Initial only after you have had sufficient time to read and understand the information.

Federal Student Loan Debt

Calendar Year(s)	Most recent three year cohort default rate, as reportedby the United State Department of Education. ¹	The percentage of enrolled students in 2022/23 receiving federal student loansto pay for this program.	Thepercentageof graduates in 2022/23 who took out federal student loans to pay for this program.	Theaverage amount of federal student loan debt of 2022/23 graduates who took out federal student loan sat this institution.
2022	0	0	0	0
2023	0	0	0	0

¹The percentage of students who defaulted on their federal student loans is called the Cohort Default Rate (CDR). It shows the percentage of this school's students who were more than 270 days (9 months) behind on their federal student loans within three years of when the first payment was due. This is the most recent CDR reported by the U.S. Department of Education.



Revised: January28,2020 Page 6 of 9



Definitions

- "Number of Students Who Beganthe Program" means the number of students who began aprogram whowere scheduled to complete the program within 100% of the published program length within the reporting calendar year and excludes all students who cancelled during the cancellation period.
- "Students Available for Graduation" is the number of students who began the program minus the number of students who have died, been incarcerated, or been called to active military duty.
- "Number of On-time Graduates" is the number of students who completed the program within 100% of the published program length within the reporting calendar year.
- "On-time Completion Rate" is the number of on-time graduates divided by the number of students available for graduation.
- "150% Graduates" is the number of students who completed the program within 150% of the program length (includes on-time graduates).
- "150% Completion Rate" is the number of students who completed the program in the reported calendar year within 150% of the published program length, including on-time graduates, divided by the number of students available for graduation.
- "Graduates Available for Employment" means the number of graduates minus the number of graduates unavailable for employment.
- "Graduates Unavailable for Employment" means the graduates who, after graduation, die, become incarcerated, are called to active military duty, are international students that leave the United States or do not have a visa allowing employment in the United States, or are continuing their education in an accredited or bureau-approved postsecondary institution.
- "Graduates Employed in the Field" means graduates who beginning within six months after a student completes the applicable educational program are gainfully employed, whose employment has been reported, and for whom the institution has documented verification of employment. For occupations for which the state requires passing an examination, the sixmonths period begins after the announcement of the examination results for the first examination available after a student completes an applicable educational program.
- "Placement Rate Employed in the Field" is calculated by dividing the number of graduates gainfully employed in the field by the number of graduates available for employment.
- "Number of Graduates Taking Exam" is the number of graduates who took the first available exam in the reported calendar year.



- "FirstAvailableExamDate" is the date for the first available exama fter as tudent completed aprogram.
- "Passage Rate" is calculated by dividing the number of graduates who passed the exam by the number of graduates who took the reported licensing exam.
- "Number Who Passed First Available Exam" is the number of graduates who took and passed the first available licensing exam after completing the program.
- "Salary" is as reported by graduate or graduate's employer.
- "No Salary Information Reported" is the number of graduates for whom, after making reasonable attempts, the school was not able to obtain salary information.



STUDENT'S RIGHT TO CANCEL

The student has the right to cancel the Enrollment Agreement and obtain a refund of charges paid for attendance through the first class session or the seventh day after enrollment, whichever is later. To cancel enrollment and/or obtain a refund, the student must provide written notice to the Office of the Registrar. If the student cancels the Agreement, the School will refund any money that s/he has paid, less any deduction for nonrefundable fees, and for any equipment not returned in good condition; within thirty days after his/her Notice of Cancellation is received.

If a student has received federal student financial aid funds, the student is entitled to a refund of moneys not paid from federal student financial aid program funds. SSU does not currently participate in federal aid programs. To cancel enrollment and/or obtain a refund, the student must provide written notice to the Office of Registrar, Southern States University, by mail at 1729 Fifth Avenue, San Diego, CA 92101, or by email at registrar@ssu.edu

Student's Initials:_____Date:_____Initial only after you have had sufficient time to read and understand the information.



SCHOOL PERFORMANCE FACT SHEET CALENDAR YEARS 2022 & 2023

Certificate in Information Technology (1 Year)

On-Time Completion Rates (Graduation Rates)

Includes data for the two calendar years prior to reporting.

Calendar Year	Number of Students Who Began the Program	Students Available for Graduation	Number of On- Time Graduates	On-Time Completion Rate
2022	2	2	1	50%
2023	3	3	2	67%

Student's Initials:____Date:____



Job Placement Rates (includes data for the twocalendar years prior toreporting)

Calendar Year	Number of Students Who Began Program	Number of Graduates	Graduates Available for Employment	Graduates Employed in the Field	Placement Rate % Employed in the Field
2022	2	1	0	0	0
2023	2	1	0	0	0

You may obtain from the institution a list of the employment positions determined to be in the field for which a student received education and training. (careerservices@ssu.edu)

GainfullyEmployedCategories (includesdataforthetwo calendaryearspriortoreporting)

Calendar Year	Graduate Employed in the Field 20-29 Hours Per Week	Graduates Employed in the Fieldat Least 30Hours Per Week	Total Graduates Employed in the Field
2022	0	0	0
2023	0	0	0

Part-Time vs. Full-Time Employment

Single Position vs. Concurrent Aggregated Position

Calendar Year	Graduates Employed in the Field in a Single Position	Graduates Employed in the Field in Concurrent Aggregated Positions	Total Graduates Employed in the Field
2022	0	0	0
2023	0	0	0



Self-Employed / Freelance Positions

Calendar Year	Graduates Employed who are Self- Employed or Working Freelance	
2022	0	0
2023	0	0

Institutional Employment

Calendar Year	Graduates Employed in the Field who are Employed by the Institution, an Employer Owned by the Institution, or an Employer who Shares Ownership with the Institution.	Total Graduates Employed in the Field
2022	0	0
2023	0	0

Student's Initials:_____Date: _____ Initial only after you have had sufficient time to read and understand the information.

This program may result in freelance or self-employment.

- The work available to graduates of this program is usually for freelance or self-employment.
- This type of work may not be consistent.
- The period of employment can range from one day to weeks to several months.
- Hoursworkedinadayorweekmaybemoreorlessthanthetraditional8hourworkdayor40hourworkweek.
- You can expect to spend unpaid time expanding your networks, advertising, promoting your services, or honing your skills.
- Oncegraduatesbegintoworkfreelanceorareself-employed,theywillbeaskedto providedocumentationthat they are employed as such so that they may be counted as placed for our job placement records.
- Students initialing this disclosure understand that either a majority or all of this school's graduates are employed in this manner and understand what comprises this work style.

Student's Initials:____Date: _____



Calendar Year	Number of Graduates in Calendar Year	Number of Graduates Taking Exam	Number Who Passed First Available Exam Exam	Number Who Failed First Available Exam	Passage Rate
2022	N/A	N/A	N/A	N/A	N/A
2023	N/A	N/A	N/A	N/A	N/A

Licensure examination passage rates – NOT APPLICABLE

Student's Initials:____Date: _____



Salaryand Wage Information (includesdatafor the two calendaryears prior toreporting)

Annual salary and wages reported for graduates employed in the field.

Calendar Year	Available for	Graduates Employed in	-	-	-	-	NoSalary Information
	Employment	Field	\$25,000	\$40,000	\$45,000	\$50,000	Reported
2022	0	0	0	0	0	0	0
2023	0	0	0	0	0	0	0

A list of sources used to substantiate salary disclosures is available from the school. (careerservices@ssu.edu)

Student's Initials:____Date: ___

Initial only after you have had sufficient time to read and understand the information.

Cost of Educational Program

Total charges for the program for students completing on time in 2022: \$7,491.90 Total charges may be higher for students that do not complete on time.

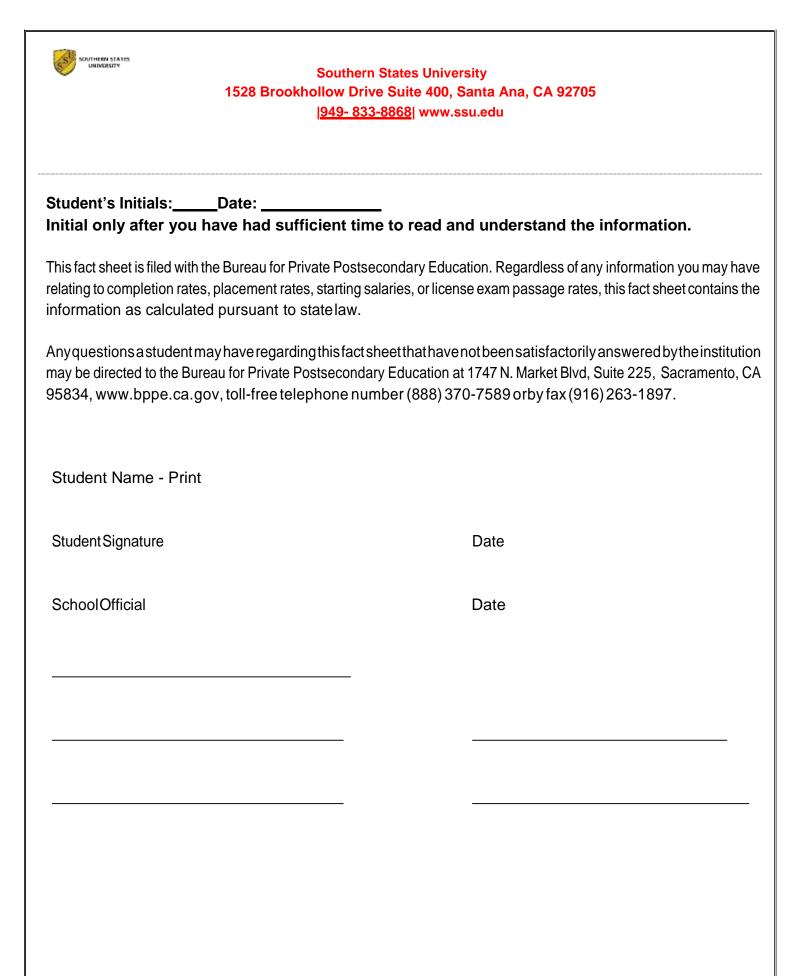
Total charges for the program for students completing on time in 2023: \$7,533.90 Total charges may be higher for students that do not complete on time.

Student's Initials:_____Date: _____ Initial only after you have had sufficient time to read and understand the information.

Federal Student Loan Debt

Calendar Year(s)	Most recent three year cohort default rate, as reportedby the United State Department of Education. ¹		Thepercentageof graduates in 2022/23 who took out federal student loans to pay for this program.	Theaverageamount of federal student loan debt of 2022/23 graduates who took out federal student loans at this institution.
2022	0	0	0	0
2023	0	0	0	0

¹The percentage of students who defaulted on their federal student loans is called the Cohort Default Rate (CDR). It shows the percentage of this school's students who were more than 270 days (9 months) behind on their federal student loans within three years of when the first payment was due. This is the most recent CDR reported by the U.S. Department of Education.





Definitions

- "Number of Students Who Beganthe Program" means the number of students who began aprogram whowere scheduled to complete the program within 100% of the published program length within the reporting calendar year and excludes all students who cancelled during the cancellation period.
- "Students Available for Graduation" is the number of students who began the program minus the number of students who have died, been incarcerated, or been called to active military duty.
- "Number of On-time Graduates" is the number of students who completed the program within 100% of the published program length within the reporting calendar year.
- "On-time Completion Rate" is the number of on-time graduates divided by the number of students available for graduation.
- "150% Graduates" is the number of students who completed the program within 150% of the program length (includes on-time graduates).
- "150% Completion Rate" is the number of students who completed the program in the reported calendar year within 150% of the published program length, including on-time graduates, divided by the number of students available for graduation.
- "Graduates Available for Employment" means the number of graduates minus the number of graduates unavailable for employment.
- "Graduates Unavailable for Employment" means the graduates who, after graduation, die, become incarcerated, are called to active military duty, are international students that leave the United States or do not have a visa allowing employment in the United States, or are continuing their education in an accredited or bureau-approved postsecondary institution.
- "Graduates Employed in the Field" means graduates who beginning within six months after a student completes the applicable educational program are gainfully employed, whose employment has been reported, and for whom the institution has documented verification of employment. For occupations for which the state requires passing an examination, the sixmonths period begins after the announcement of the examination results for the first examination available after a student completes an applicable educational program.
- "Placement Rate Employed in the Field" is calculated by dividing the number of graduates gainfully employed in the field by the number of graduates available for employment.
- "Number of Graduates Taking Exam" is the number of graduates who took the first available exam in the reported calendar year.



- "FirstAvailableExamDate" is the date for the first available exama fter as tudent completed aprogram.
- "Passage Rate" is calculated by dividing the number of graduates who passed the exam by the number of graduates who took the reported licensing exam.
- "Number Who Passed First Available Exam" is the number of graduates who took and passed the first available licensing exam after completing the program.
- "Salary" is as reported by graduate or graduate's employer.
- "No Salary Information Reported" is the number of graduates for whom, after making reasonable attempts, the school was not able to obtain salary information.



STUDENT'S RIGHT TO CANCEL

The student has the right to cancel the Enrollment Agreement and obtain a refund of charges paid for attendance through the first class session or the seventh day after enrollment, whichever is later. To cancel enrollment and/or obtain a refund, the student must provide written notice to the Office of the Registrar. If the student cancels the Agreement, the School will refund any money that s/he has paid, less any deduction for nonrefundable fees, and for any equipment not returned in good condition; within thirty days after his/her Notice of Cancellation is received.

If a student has received federal student financial aid funds, the student is entitled to a refund of moneys not paid from federal student financial aid program funds. SSU does not currently participate in federal aid programs. To cancel enrollment and/or obtain a refund, the student must provide written notice to the Office of Registrar, Southern States University, by mail at 1729 Fifth Avenue, San Diego, CA 92101, or by email at registrar@ssu.edu

Student's Initials:_____Date:_____Initial only after you have had sufficient time to read and understand the information.



SCHOOL PERFORMANCE FACT SHEET CALENDAR YEARS 2022 & 2023

Certificate in Marketing (1 Year)

On-Time Completion Rates (Graduation Rates)

Includes data for the two calendar years prior to reporting.

Calendar Year	Number of Students Who Began the Program	Students Available for Graduation	Number of On- Time Graduates	On-Time Completion Rate
2022	10	10	8	80%
2023	13	13	8	67%

Student's Initials:____Date: _____



Job Placement Rates (includes data for the twocalendar years prior toreporting)

Calendar Year	Number of Students Who Began Program	Number of Graduates	Graduates Available for Employment	Graduates Employed in the Field	Placement Rate % Employed in the Field
2022	10	8	0	0	0
2023	13	8	0	0	0

You may obtain from the institution a list of the employment positions determined to be in the field for which a student received education and training. (careerservices@ssu.edu)

GainfullyEmployedCategories (includesdataforthetwo calendaryearspriortoreporting)

Calendar Year	Graduate Employed in the Field 20-29 Hours Per Week	Graduates Employed in the Fieldat Least 30Hours Per Week	Total Graduates Employed in the Field
2022	0	0	0
2023	0	0	0

Part-Time vs. Full-Time Employment

Single Position vs. Concurrent Aggregated Position

Calendar Year	Graduates Employed in the Field in a Single Position	Graduates Employed in the Field in Concurrent Aggregated Positions	Total Graduates Employed in the Field
2022	0	0	0
2023	0	0	0



Self-Employed / Freelance Positions

Calendar Year	Graduates Employed who are Self- Employed or Working Freelance	
2022	0	0
2023	0	0

Institutional Employment

Calendar Year	Graduates Employed in the Field who are Employed by the Institution, an Employer Owned by the Institution, or an Employer who Shares Ownership with the Institution.	Total Graduates Employed in the Field
2022	0	0
2023	0	0

Student's Initials:_____Date: _____ Initial only after you have had sufficient time to read and understand the information.

This program may result in freelance or self-employment.

- The work available to graduates of this program is usually for free lance or self-employment.
- This type of work may not be consistent.
- The period of employment can range from one day to weeks to several months.
- Hoursworkedinadayorweekmaybemoreorlessthanthetraditional8hourworkdayor40hourworkweek.
- You can expect to spend unpaid time expanding your networks, advertising, promoting your services, or honing your skills.
- Once graduates begin to work freelance or are self-employed, they will be asked to provide documentation that they are employed as such so that they may be counted as placed for our job placement records.
- Students initialing this disclosure understand that either a majority or all of this school's graduates are employed in this manner and understand what comprises this work style.

Student's Initials:_____Date: _



Calendar Year	Number of Graduates in Calendar Year	Number of Graduates Taking Exam	Number Who Passed First Available Exam Exam	Number Who Failed First Available Exam	Passage Rate
2022	N/A	N/A	N/A	N/A	N/A
2023	N/A	N/A	N/A	N/A	N/A

Licensure examination passage rates – NOT APPLICABLE

Student's Initials:_____Date: _____



Salary and Wage Information (includesdatafor the two calendaryears prior toreporting)

Annual salary and wages reported for graduates employed in the field.

	Calendar Year	Graduates Available for	Graduates Employed in	\$20,001 -	\$35,001 -	\$40,001 -		NoSalary Information
		Employment	Field	\$25,000	\$40,000	\$45,000	\$50,000	Reported
ľ	2022	0	0	0	0	0	0	0
ĺ	2023	0	0	0	0	0	0	0

A list of sources used to substantiate salary disclosures is available from the school. (careerservices@ssu.edu)

Student's Initials:____Date:___

Initial only after you have had sufficient time to read and understand the information.

Cost of Educational Program

Total charges for the program for students completing on time in 2022: \$6,988.86 Total charges may be higher for students that do not complete on time.

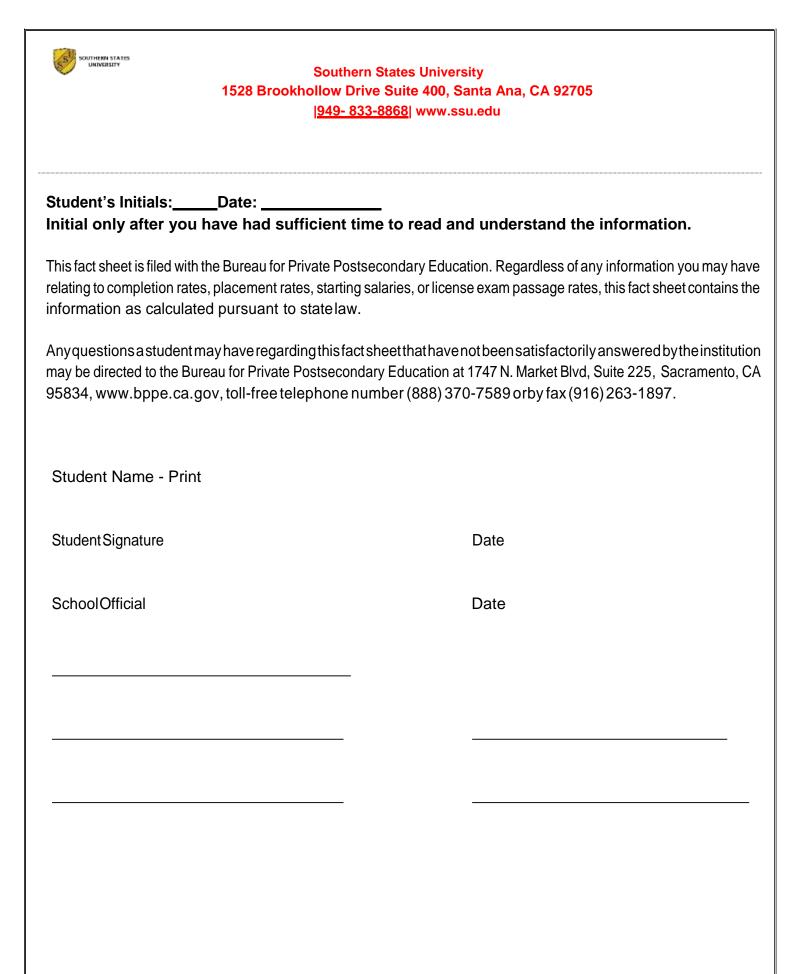
Total charges for the program for students completing on time in 2023: \$7029.86 Total charges may be higher for students that do not complete on time.

Student's Initials:_____Date: _____ Initial only after you have had sufficient time to read and understand the information.

Federal Student Loan Debt

Calendar Year(s)	Most recent three year cohort default rate, as reportedby the United State Department of Education. ¹		Thepercentageof graduates in 2022/23 who took out federal student loans to pay for this program.	Theaverage amount of federal student loan debt of 2022/23 graduates who took out federal student loans at this institution.
2022	0	0	0	0
2023	0	0	0	0

¹The percentage of students who defaulted on their federal student loans is called the Cohort Default Rate (CDR). It shows the percentage of this school's students who were more than 270 days (9 months) behind on their federal student loans within three years of when the first payment was due. This is the most recent CDR reported by the U.S. Department of Education.





Definitions

- "Number of Students Who Beganthe Program" means the number of students who began aprogram whowere scheduled to complete the program within 100% of the published program length within the reporting calendar year and excludes all students who cancelled during the cancellation period.
- "Students Available for Graduation" is the number of students who began the program minus the number of students who have died, been incarcerated, or been called to active military duty.
- "Number of On-time Graduates" is the number of students who completed the program within 100% of the published program length within the reporting calendar year.
- "On-time Completion Rate" is the number of on-time graduates divided by the number of students available for graduation.
- "150% Graduates" is the number of students who completed the program within 150% of the program length (includes on-time graduates).
- "150% Completion Rate" is the number of students who completed the program in the reported calendar year within 150% of the published program length, including on-time graduates, divided by the number of students available for graduation.
- "Graduates Available for Employment" means the number of graduates minus the number of graduates unavailable for employment.
- "Graduates Unavailable for Employment" means the graduates who, after graduation, die, become incarcerated, are called to active military duty, are international students that leave the United States or do not have a visa allowing employment in the United States, or are continuing their education in an accredited or bureau-approved postsecondary institution.
- "Graduates Employed in the Field" means graduates who beginning within six months after a student completes the applicable educational program are gainfully employed, whose employment has been reported, and for whom the institution has documented verification of employment. For occupations for which the state requires passing an examination, the sixmonths period begins after the announcement of the examination results for the first examination available after a student completes an applicable educational program.
- "Placement Rate Employed in the Field" is calculated by dividing the number of graduates gainfully employed in the field by the number of graduates available for employment.
- "Number of Graduates Taking Exam" is the number of graduates who took the first available exam in the reported calendar year.



- "FirstAvailableExamDate" is the date for the first available exama fter as tudent completed aprogram.
- "Passage Rate" is calculated by dividing the number of graduates who passed the exam by the number of graduates who took the reported licensing exam.
- "Number Who Passed First Available Exam" is the number of graduates who took and passed the first available licensing exam after completing the program.
- "Salary" is as reported by graduate or graduate's employer.
- "No Salary Information Reported" is the number of graduates for whom, after making reasonable attempts, the school was not able to obtain salary information.



STUDENT'S RIGHT TO CANCEL

The student has the right to cancel the Enrollment Agreement and obtain a refund of charges paid for attendance through the first class session or the seventh day after enrollment, whichever is later. To cancel enrollment and/or obtain a refund, the student must provide written notice to the Office of the Registrar. If the student cancels the Agreement, the School will refund any money that s/he has paid, less any deduction for nonrefundable fees, and for any equipment not returned in good condition; within thirty days after his/her Notice of Cancellation is received.

If a student has received federal student financial aid funds, the student is entitled to a refund of moneys not paid from federal student financial aid program funds. SSU does not currently participate in federal aid programs. To cancel enrollment and/or obtain a refund, the student must provide written notice to the Office of Registrar, Southern States University, by mail at 1729 Fifth Avenue, San Diego, CA 92101, or by email at registrar@ssu.edu

Student's Initials:_____Date:_____Initial only after you have had sufficient time to read and understand the information.