

School Performance Fact Sheet Calendar Years 2022 & 2023

Educational Program: Bachelor of Science in Nursing **Program Lengths:** 36 months

On-Time Completion Rates (Graduation Rates)

Includes data for the two calendar years prior to reporting.

Calendar Year	Number of Students Who Began the Program	Students Available for Graduation	Number of On- Time Graduates	On-Time Completion Rate
2022	59	59	47	80%
2023	75	75	54	72%

Student's Initials:	Date:
Initial only after you have had suffic	cient time to read and understand the information.

Students Completing Within 150% of the Published Program Length

Calendar	Number of Students	Students Available	150% Graduates	150% Completion	
Year	Who Began the Program	for Graduation		Rate	
2022	59	59	51	86%	
2023	75	75	61	81%	

Student's Initials:	Date:	
Initial only after you have h	d sufficient time to read and understand the information	n.

Job Placement Rates (includes data for the two calendar years prior to reporting)

Calendar Year	Number of Students Who Began the Program	Number of Graduates	Graduates Available for Employment	Graduates Employed in the Field	Placement Rate % Employed in the Field
2022	59	51	51	13	26%
2023	75	61	61	52	85%

The following information is available upon request from the Career Services Department or Campus Director: a list of the employment positions determined to be within this program's field of study, and used to calculate job placement rates.



Gainfully Employed Categories (includes data for the two calendar years prior to reporting)

Part-Time vs. Full-Time Employment

Calendar Year	Graduate Employed in the Field 20-29 Hours Per Week	Graduates Employed in the Field at Least 30 Hours Per Week	Total Graduates Employed in the Field
2022	0	13	13
2023	2	50	52

Single Position vs. Concurrent Aggregated Position

Calendar Year	Graduates Employed in the Field in a Single Position	Graduates Employed in the Field in Concurrent Aggregated Positions	Total Graduates Employed in the Field
2022	13	0	13
2023	52	0	0

Self-Employed / Freelance Position

Calendar	Graduates Employed who are Self Employed	Total Graduates Employed in the
Year	or Working Freelance	Field
2022	0	13
2023	0	52

Institution Employment

Calendar	Graduates Employed in the Field who are Employed by the	Total Graduates
Year	Institution, an Employer Owned by the Institution, or an	Employed in the
	Employer who Shares Ownership with the Institution	Field
2022	0	13
2023	0	52

Student's Initials: _	Date:	
Initial only after you	u have had sufficient time to read	and understand the information



License Examination Pass Rates (includes data for the two calendar year prior to reporting)

Calendar Year	Number of Graduates in Calendar Year	Number of Graduates Taking Exam	Number Who Passed First Available Exam	Number Who Failed First Available Exam	Pass Rate
2022	51	52	49	3	94%
2023	61	62	60	2	97%

Licensure examination passage data is not available from the state agency administering the examination. We are unable to collect data from 0 graduates.

Student's Initials:	Date:	
Initial only after you ha	ave had sufficient time to read	and understand the information.

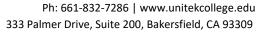
Salary and Wage Information (includes data for the two calendar years prior to reporting)

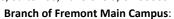
Calendar Year	Graduates Available for	Graduates Employed in	\$60,001	\$65,001	\$70,001 -	\$75,001	\$80,001
2022	Employment 51	Field 13	\$65,000 1	\$70,000	\$75,000	\$80,000	\$85,000 2
2023	61	52	0	1	0	6	16

Calendar	Graduates	Graduates	\$85,001	\$90,001	\$95,001	\$100,001	No Salary
Year	Available for Employment	Employed in Field	\$90,000	\$95,000	- \$100,000	-	Information Reported
	Employment	rieiu	330,000	333,000	\$100,000	т	Reported
2022	51	13	2	3	1	3	0
2023	61	52	5	4	3	17	0

A list of sources used to substantiate salary disclosures is available from the school. This information can be obtained upon request from the Career Services Department or Campus Director.

Student's Initials:	Date:	
Initial only after you have	e had sufficient time to read	and understand the information.







Cost of Education Program

Total charges for the program for students completing on-time in 2022: \$143,392.50. Additional charges may be incurred if the program is not completed on-time.

Total charges for the progran is be incurred if the program is	•	 \$143,302.30.	Additional charges may
Student's Initials:	Date:		

Initial only after you have had sufficient time to read and understand the information.



Federal Student Loan Debt

Calendar Years	Most recent three year cohort default rate, as reported by the United State Department of Education ¹	The average amount of federal student loan debt of 2022/2023 graduates who took out federal student loans at this institution	The percentage of graduates in 2022/2023 who took out federal student loans to pay for this program	The percentage of enrolled students in 2022/2023 receiving federal student loans to pay for this program
2022	0%	\$28,930	88%	86%
2023	0%	\$37,531	97%	96%

¹The percentage of students who defaulted on their federal student loans is called the Cohort Default Rate (CDR). It shows the percentage of this school's students who were more than 270 days (9 months) behind on their federal student loans within three years of when the first payment was due. This is the most recent CDR reported by the U.S. Department of Education for the OPEID of this institution.

This fact sheet is filed with the Bureau for Private Postsecondary Education. Regardless of any information you may have relating to completion rates, placement rates, starting salaries, or license exam passage rates, this fact sheet contains the information as calculated pursuant to state law.

Any questions a student may have regarding this fact sheet that have not been satisfactorily answered by the institution may be directed to the Bureau for Private Postsecondary Education at 1747 N. Market Blvd. Ste 225 Sacramento, CA 95834 or P.O. Box 980818, West Sacramento, CA 95798-0818, www.bppe.ca.gov, toll-free phone number (888) 370-7589 or fax (916) 263-1897.

Student Name – Print		
Student Signature	Date	
School Official		





Definitions:

- "Number of Students Who Began the Program" means the number of students who began a program who were scheduled to complete the program within 100% of the published program length within the reporting calendar year and excludes all students who cancelled during the cancellation period.
- "Students Available for Graduation" is the number of students who began the program minus the number of students who have died, been incarcerated, or been called to active military duty.
- "Number of On-time Graduates" is the number of students who completed the program within 100% of the published program length within the reporting calendar year.
- "On-time Completion Rate" is the number of on-time graduates divided by the number of students available for graduation.
- "150% Graduates" is the number of students who completed the program within 150% of the program length (includes on-time graduates).
- "150% Completion Rate" is the number of students who completed the program in the reported calendar year within 150% of the published program length, including on-time graduates, divided by the number of students available for graduation.
- "Graduates Available for Employment" means the number of graduates minus the number of graduates unavailable for employment.
- "Graduates Unavailable for Employment" means the graduates who, after graduation, die, become incarcerated, are called to active military duty, are international students that leave the United States or do not have a visa allowing employment in the United States, or are continuing their education in an accredited or bureau-approved postsecondary institution.
- "Graduates Employed in the Field" means graduates who beginning within six months after a student
 completes the applicable educational program are gainfully employed, whose employment has been
 reported, and for whom the institution has documented verification of employment. For occupations for
 which the state requires passing an examination, the six months period begins after the announcement of
 the examination results for the first examination available after a student completes an applicable
 educational program.
- "Placement Rate Employed in the Field" is calculated by dividing the number of graduates gainfully employed in the field by the number of graduates available for employment.
- "Number of Graduates Taking Exam" is the number of graduates who took the first available exam in the reported calendar year.
- "First Available Exam Date" is the date for the first available exam after a student completed a program.
- "Passage Rate" is calculated by dividing the number of graduates who passed the exam by the number of graduates who took the reported licensing exam.
- "Number Who Passed First Available Exam" is the number of graduates who took and passed the first available licensing exam after completing the program.
- "Salary" is as reported by graduate or graduate's employer.
- "No Salary Information Reported" is the number of graduates for whom, after making reasonable attempts, the school was not able to obtain salary information.



STUDENT'S RIGHT TO CANCEL

- 1. The student has the right to cancel and obtain a refund of charges paid (as described in the Refund Policy section) through attendance at the first class session, or by 11:59PST on the seventh (7th) day after enrollment, whichever is later.
- 2. "Enrollment" as stated in No. 1 above is defined as the execution of an enrollment agreement signed by all required parties.
- 3. To provide all students in the same class with equal time to cancel after beginning the educational program, the College extends the cancellation period and requires that students exercise the right to cancel by 11:59PST on the seventh (7th) calendar day after their scheduled program start date.
- 4. Students may withdraw from the School at any time after the cancellation period and may receive a pro rata refund as described in the Refund Policy section.
- 5. Cancellation shall occur when the student provides notice of cancellation at the address of their respective campus. This can be communicated by mail, email or hand delivery.
- 6. A cancellation notice, if sent by mail, is effective when deposited in the mail properly addressed with proper postage.
- 7. A cancellation notice need not take any particular form and, however expressed, it is effective if it shows that the student no longer wishes to be bound by the Enrollment Agreement.
- 8. Upon cancellation, if the student has received Federal Student Financial Aid funds, the student is entitled to a refund of monies not paid from Federal Student Financial Aid program funds.



School Performance Fact Sheet Calendar Years 2022 & 2023

Educational Program: Medical Assisting **Program Length:** 9 months

On-Time Completion Rates (Graduation Rates)

Includes data for the two calendar years prior to reporting.

Calendar Year	Number of Students Who Began the Program	Students Available for Graduation	Number of On- Time Graduates	On-Time Completion Rate
2022	46	46	21	46%
2023	44	44	18	41%

Student's Initials:	Date:	
Initial only after you have	had sufficient time to read a	and understand the information.

Students Completing Within 150% of the Published Program Length

Calendar	Number of Students	Students Available	150% Graduates	150% Completion
Year	Who Began the Program	for Graduation		Rate
2022	46	46	28	61%
2023	44	44	22	50%

Student's Initials:	Date:
Initial only after you have had suffici	ent time to read and understand the information.

Job Placement Rates (includes data for the two calendar years prior to reporting)

Calendar Year	Number of Students Who Began the Program	Number of Graduates	Graduates Available for Employment	Graduates Employed in the Field	Placement Rate % Employed in the Field
2022	46	31	28	15	54%
2023	44	23	23	15	65%

The following information is available upon request from the Career Services Department or Campus Director: a list of the employment positions determined to be within this program's field of study, and used to calculate job placement rates.



Gainfully Employed Categories (includes data for the two calendar years prior to reporting)

Part-Time vs. Full-Time Employment

Calendar Year	Graduate Employed in the Field 20-29 Hours Per Week	Graduates Employed in the Field at Least 30 Hours Per Week	Total Graduates Employed in the Field
2022	0	15	15
2023	0	15	15

Single Position vs. Concurrent Aggregated Position

Calendar Year	Graduates Employed in the Field in a Single Position	Graduates Employed in the Field in Concurrent Aggregated Positions	Total Graduates Employed in the Field
2022	15	0	15
2023	15	0	15

Self-Employed / Freelance Position

Calendar Year	Graduates Employed who are Self Employed or Working Freelance	Total Graduates Employed in the Field
2022	0	15
2023	0	15

Institution Employment

Calendar Year	Graduates Employed in the Field who are Employed by the Institution, an Employer Owned by the Institution, or an Employer who Shares Ownership with the Institution	Total Graduates Employed in the Field
2022	0	15
2023	0	15

Student's Initials:	Date:
---------------------	-------

Initial only after you have had sufficient time to read and understand the information



License Examination Pass Rates (includes data for the two calendar year prior to reporting)

Calendar Year	Number of Graduates in Calendar Year	Number of Graduates Taking Exam	Number Who Passed First Available Exam	Number Who Failed First Available Exam	Pass Rate
2022	**	**	**	**	**
2023	**	**	**	**	**

^{**}This program does not lead to employment requiring licensure.

Student's Initials:	Date:
Initial only after you have had suffic	cient time to read and understand the information.

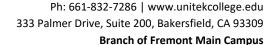
Salary and Wage Information (includes data for the two calendar years prior to reporting)

Calendar Year	Graduates Available for Employment	Graduates Employed in Field	\$25,001 - \$30,000	\$30,001 - \$35,000	\$35,001 - \$40,000	\$40,001 - \$45,000
2022	28	15	0	9	3	2
2023	23	15	0	4	7	1

Calendar Year	Graduates Available for Employment	Graduates Employed in Field	\$45,001 - \$50,000	\$50,001 - \$55,000	No Salary Information Reported
2022	28	15	0	1	0
2023	23	15	0	0	3

A list of sources used to substantiate salary disclosures is available from the school. This information can be
obtained upon request from the Career Services Department or Campus Director.

Student's Initials	: Date:	
Initial only after	you have had sufficient time to read and understand the in	formation.





Student's Initials: _____

Cost of Education Program

Total charges for the program for students completing on-time in 2022: \$13,360.50. Additional charges may be incurred if the program is not completed on-time.

Total charges for the program for students completing on-time in 2023:	\$13,334.50.	Additional c	harges may
be incurred if the program is not completed on-time.			

Initial only after you have had sufficient time to read and understand the information.

Date: _____



Federal Student Loan Debt

Calendar	Most recent	The average amount	The percentage	The percentage of
Year	three year cohort	of federal student	of graduates in	enrolled students
	default rate, as	loan debt of	an debt of 2022/2023 who	
	reported by the	2022/2023 graduates	took out federal	receiving federal
	United State	who took out federal	student loans to	student loans to
	Department of	student loans at this	pay for this	pay for this
	Education ¹	institution	program	program
2022	0%	\$6,197	94%	80%
2023	0%	\$6,550	96%	59%

¹The percentage of students who defaulted on their federal student loans is called the Cohort Default Rate (CDR). It shows the percentage of this school's students who were more than 270 days (9 months) behind on their federal student loans within three years of when the first payment was due. This is the most recent CDR reported by the U.S. Department of Education for the OPEID of this institution.

This fact sheet is filed with the Bureau for Private Postsecondary Education. Regardless of any information you may have relating to completion rates, placement rates, starting salaries, or license exam passage rates, this fact sheet contains the information as calculated pursuant to state law.

Any questions a student may have regarding this fact sheet that have not been satisfactorily answered by the institution may be directed to the Bureau for Private Postsecondary Education at 1747 N. Market Blvd. Ste 225 Sacramento, CA 95834 or P.O. Box 980818, West Sacramento, CA 95798-0818, www.bppe.ca.gov, toll-free phone number (888) 370-7589 or fax (916) 263-1897.

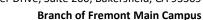
Student Name – Print	_	
Student Signature		
School Official		





Definitions:

- "Number of Students Who Began the Program" means the number of students who began a program who were scheduled to complete the program within 100% of the published program length within the reporting calendar year and excludes all students who cancelled during the cancellation period.
- "Students Available for Graduation" is the number of students who began the program minus the number of students who have died, been incarcerated, or been called to active military duty.
- "Number of On-time Graduates" is the number of students who completed the program within 100% of the published program length within the reporting calendar year.
- "On-time Completion Rate" is the number of on-time graduates divided by the number of students available for graduation.
- "150% Graduates" is the number of students who completed the program within 150% of the program length (includes on-time graduates).
- "150% Completion Rate" is the number of students who completed the program in the reported calendar year within 150% of the published program length, including on-time graduates, divided by the number of students available for graduation.
- "Graduates Available for Employment" means the number of graduates minus the number of graduates unavailable for employment.
- "Graduates Unavailable for Employment" means the graduates who, after graduation, die, become incarcerated, are called to active military duty, are international students that leave the United States or do not have a visa allowing employment in the United States, or are continuing their education in an accredited or bureau-approved postsecondary institution.
- "Graduates Employed in the Field" means graduates who beginning within six months after a student
 completes the applicable educational program are gainfully employed, whose employment has been
 reported, and for whom the institution has documented verification of employment. For occupations for
 which the state requires passing an examination, the six months period begins after the announcement of
 the examination results for the first examination available after a student completes an applicable
 educational program.
- "Placement Rate Employed in the Field" is calculated by dividing the number of graduates gainfully employed in the field by the number of graduates available for employment.
- "Number of Graduates Taking Exam" is the number of graduates who took the first available exam in the reported calendar year.
- "First Available Exam Date" is the date for the first available exam after a student completed a program.
- "Passage Rate" is calculated by dividing the number of graduates who passed the exam by the number of graduates who took the reported licensing exam.
- "Number Who Passed First Available Exam" is the number of graduates who took and passed the first available licensing exam after completing the program.
- "Salary" is as reported by graduate or graduate's employer.
- "No Salary Information Reported" is the number of graduates for whom, after making reasonable attempts, the school was not able to obtain salary information.





STUDENT'S RIGHT TO CANCEL

- 1. The student has the right to cancel and obtain a refund of charges paid (as described in the Refund Policy section) through attendance at the first class session, or by 11:59PST on the seventh (7th) day after enrollment, whichever is later.
- 2. "Enrollment" as stated in No. 1 above is defined as the execution of an enrollment agreement signed by all required parties.
- 3. To provide all students in the same class with equal time to cancel after beginning the educational program, the College extends the cancellation period and requires that students exercise the right to cancel by 11:59PST on the seventh (7th) calendar day after their scheduled program start date.
- 4. Students may withdraw from the School at any time after the cancellation period and may receive a pro rata refund as described in the Refund Policy section.
- 5. Cancellation shall occur when the student provides notice of cancellation at the address of their respective campus. This can be communicated by mail, email or hand delivery.
- 6. A cancellation notice, if sent by mail, is effective when deposited in the mail properly addressed with proper postage.
- 7. A cancellation notice need not take any particular form and, however expressed, it is effective if it shows that the student no longer wishes to be bound by the Enrollment Agreement.
- 8. Upon cancellation, if the student has received Federal Student Financial Aid funds, the student is entitled to a refund of monies not paid from Federal Student Financial Aid program funds.



School Performance Fact Sheet Calendar Years 2022 & 2023

Educational Program: Vocational Nursing **Program Lengths:** 1620 Hours

On-Time Completion Rates (Graduation Rates)

Includes data for the two calendar years prior to reporting.

Calendar Year	Number of Students Who Began the Program	Students Available for Graduation	Number of On- Time Graduates	On-Time Completion Rate	
2022	161	161	108	67%	
2023	222	222	163	73%	

Student's Initials:	Date:	
Initial only after you ha	ave had sufficient time to read	and understand the information

Students Completing Within 150% of the Published Program Length

Calendar Year	Number of Students Who Began the Program	Students Available for Graduation	150% Graduates	150% Completion Rate	
2022	161	161	115	71%	
2023	222	222	179	81%	

Student's Initials:	Date:	
Initial only after you	have had sufficient time to read ar	nd understand the information.

Job Placement Rates (includes data for the two calendar years prior to reporting)

Calendar Year	Number of Students Who Began the Program	Number of Graduates	Graduates Available for Employment	Graduates Employed in the Field	Placement Rate % Employed in the Field
2022	161	115	114	60	53%
2023	222	184	182	120	66%

The following information is available upon request from the Career Services Department or Campus Director: a list of the employment positions determined to be within this program's field of study, and used to calculate job placement rates.



Gainfully Employed Categories (includes data for the two calendar years prior to reporting)

Part-Time vs. Full-Time Employment

Calendar Year	Graduate Employed in the Field 20-29 Hours Per Week	Graduates Employed in the Field at Least 30 Hours Per Week	Total Graduates Employed in the Field	
2022	1	59	60	
2023	1	119	120	

Single Position vs. Concurrent Aggregated Position

Calendar Year	Graduates Employed in the Field in a Single Position	Graduates Employed in the Field in Concurrent Aggregated Positions	Total Graduates Employed in the Field
2022	60	0	60
2023	120	0	120

Self-Employed / Freelance Position

Calendar Year	Graduates Employed who are Self Employed or Working Freelance	Total Graduates Employed in the Field
2022	0	60
2023	0	120

Institution Employment

Calendar	Graduates Employed in the Field who are Employed by the	Total Graduates
Year	Institution, an Employer Owned by the Institution, or an	Employed in the
	Employer who Shares Ownership with the Institution	Field
2022	0	60
2023	0	120

Student's	Initials:	 Date:	
	,		

Initial only after you have had sufficient time to read and understand the information



License Examination Pass Rates (includes data for the two calendar year prior to reporting)

Calendar Year	Number of Graduates in Calendar Year	Number of Graduates Taking Exam	Number Who Passed First Available Exam	Number Who Failed First Available Exam	Pass Rate
2022	115	113	101	12	89%
2023	184	179	159	20	89%

Licensure examination passage data is not available from the state agency administering the examination. We are unable to collect data from 5 graduates.

Student's Initials:	Date:	
Initial only after you have had su	ficient time to read and understand the informa	tion.



Salary and Wage Information (includes data for the two calendar years prior to reporting)

Calendar Year	Graduates Available for Employment	Graduates Employed in Field	\$25,001 - \$30,000	\$30,001 - \$35,000	\$35,001 - \$40,000	\$40,001 - \$45,000
2022	114	60	0	0	0	3
2023	182	120	0	0	0	4

Calendar Year	Graduates Available for Employment	Graduates Employed in Field	\$45,001 - \$50,000	\$50,001 - \$55,000	\$55,001 - \$60,000	\$60,001 - \$65,000
2022	114	60	6	14	19	6
2023	182	120	1	13	34	34

Calendar Year	Graduates Available for Employment	Graduates Employed in Field	\$65,001 - \$70,000	\$70,001 - \$75,000	\$75,001 - \$80,000	\$80,001 - \$85,000
2022	114	60	2	2	1	1
2023	182	120	13	2	6	2

Calendar Year	Graduates Available for	Graduates Employed	\$85,001 -	\$90,001 -	\$95,001 -	\$100,001 -	No Salary Information
· cai	Employment	in Field	\$90,000	\$95,000	\$100,000	+	Reported
2022	114	60	0	0	0	0	6
2023	182	120	1	0	0	1	9

A list of sources used to substantiate salary disclosures is available from the school. This information can be obtained upon request from the Career Services Department or Campus Director.

Student's Initials:	Date:

Initial only after you have had sufficient time to read and understand the information.



Cost of Education Program

Total charges for the program for students completing on-time in 2022: \$35,758.00. Additional charges may be incurred if the program is not completed on-time.

Student's Initials:	Date:		
Total charges for the program for be incurred if the program is no	•	. ,	04.00. Additional charges may

Initial only after you have had sufficient time to read and understand the information.





Federal Student Loan Debt

Calendar	Most recent three	The average amount	The percentage of	The percentage of
Year	year cohort default	of federal student loan	graduates in	enrolled students in
	rate, as reported by	debt of 2022/2023	2022/2023 who took	2022/2023 receiving
	the United State	graduates who took	out federal student	federal student
	Department of	out federal student	loans to pay for this	loans to pay for this
	Education ¹	loans at this institution	program	program
2022	0%	\$16,052	96%	89%
2023	0%	\$13,917	85%	80%

¹The percentage of students who defaulted on their federal student loans is called the Cohort Default Rate (CDR). It shows the percentage of this school's students who were more than 270 days (9 months) behind on their federal student loans within three years of when the first payment was due. This is the most recent CDR reported by the U.S. Department of Education for the OPEID of this institution.

This fact sheet is filed with the Bureau for Private Postsecondary Education. Regardless of any information you may have relating to completion rates, placement rates, starting salaries, or license exam passage rates, this fact sheet contains the information as calculated pursuant to state law.

Any questions a student may have regarding this fact sheet that have not been satisfactorily answered by the institution may be directed to the Bureau for Private Postsecondary Education at 1747 N. Market Blvd. Ste 225 Sacramento, CA 95834 or P.O. Box 980818, West Sacramento, CA 95798-0818, www.bppe.ca.gov, toll-free phone number (888) 370-7589 or fax (916) 263-1897.

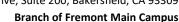
Student Name – Print	-
Student Signature	Date
School Official	 Date

Branch of Fremont Main Campus



Definitions:

- "Number of Students Who Began the Program" means the number of students who began a program who were scheduled to complete the program within 100% of the published program length within the reporting calendar year and excludes all students who cancelled during the cancellation period.
- "Students Available for Graduation" is the number of students who began the program minus the number of students who have died, been incarcerated, or been called to active military duty.
- "Number of On-time Graduates" is the number of students who completed the program within 100% of the published program length within the reporting calendar year.
- "On-time Completion Rate" is the number of on-time graduates divided by the number of students available for graduation.
- "150% Graduates" is the number of students who completed the program within 150% of the program length (includes on-time graduates).
- "150% Completion Rate" is the number of students who completed the program in the reported calendar year within 150% of the published program length, including on-time graduates, divided by the number of students available for graduation.
- "Graduates Available for Employment" means the number of graduates minus the number of graduates unavailable for employment.
- "Graduates Unavailable for Employment" means the graduates who, after graduation, die, become
 incarcerated, are called to active military duty, are international students that leave the United States or
 do not have a visa allowing employment in the United States, or are continuing their education in an
 accredited or bureau-approved postsecondary institution.
- "Graduates Employed in the Field" means graduates who beginning within six months after a student
 completes the applicable educational program are gainfully employed, whose employment has been
 reported, and for whom the institution has documented verification of employment. For occupations for
 which the state requires passing an examination, the six months period begins after the announcement of
 the examination results for the first examination available after a student completes an applicable
 educational program.
- "Placement Rate Employed in the Field" is calculated by dividing the number of graduates gainfully employed in the field by the number of graduates available for employment.
- "Number of Graduates Taking Exam" is the number of graduates who took the first available exam in the reported calendar year.
- "First Available Exam Date" is the date for the first available exam after a student completed a program.
- "Passage Rate" is calculated by dividing the number of graduates who passed the exam by the number of graduates who took the reported licensing exam.
- "Number Who Passed First Available Exam" is the number of graduates who took and passed the first available licensing exam after completing the program.
- "Salary" is as reported by graduate or graduate's employer.
- "No Salary Information Reported" is the number of graduates for whom, after making reasonable attempts, the school was not able to obtain salary information.





STUDENT'S RIGHT TO CANCEL

- 1. The student has the right to cancel and obtain a refund of charges paid (as described in the Refund Policy section) through attendance at the first class session, or by 11:59PST on the seventh (7th) day after enrollment, whichever is later.
- 2. "Enrollment" as stated in No. 1 above is defined as the execution of an enrollment agreement signed by all required parties.
- 3. To provide all students in the same class with equal time to cancel after beginning the educational program, the College extends the cancellation period and requires that students exercise the right to cancel by by 11:59PST on the seventh (7th) calendar day after their scheduled program start date.
- 4. Students may withdraw from the School at any time after the cancellation period and may receive a pro rata refund as described in the Refund Policy section.
- 5. Cancellation shall occur when the student provides notice of cancellation at the address of their respective campus. This can be communicated by mail, email or hand delivery.
- 6. A cancellation notice, if sent by mail, is effective when deposited in the mail properly addressed with proper postage.
- 7. A cancellation notice need not take any particular form and, however expressed, it is effective if it shows that the student no longer wishes to be bound by the Enrollment Agreement.
- 8. Upon cancellation, if the student has received Federal Student Financial Aid funds, the student is entitled to a refund of monies not paid from Federal Student Financial Aid program funds.



School Performance Fact Sheet Calendar Years 2022 & 2023

Educational Program: Vocational Nursing Prerequisite Course Program Length: 1 month

On-Time Completion Rates (Graduation Rates)

Includes data for the two calendar years prior to reporting.

Calendar Year	Number of Students Who Began the Program	Students Available for Graduation	Number of On- Time Graduates	On-Time Completion Rate
2022	276	273	226	82%
2023	272	272	207	76%

Student's Initials:	Date:	
Initial only after you have	had sufficient time to read a	and understand the information.

Students Completing Within 150% of the Published Program Length

Calendar	Number of Students	Students Available	150% Graduates	150% Completion
Year	Who Began the Program	for Graduation		Rate
2022	276	276	58	21%
2023	272	272	0	0%

Student's Initials:	Date:
Initial only after you have had suffice	cient time to read and understand the information.

Job Placement Rates (includes data for the two calendar years prior to reporting)

Calendar Year	Number of Students Who Began the Program	Number of Graduates	Graduates Available for Employment	Graduates Employed in the Field	Placement Rate % Employed in the Field
2022	276	228	228	0	0
2023	272	207	207	0	0

As an avocational course required for admission to the Vocational Nursing program, this course does not lead to employment. The following information is available upon request from the Career Services Department or Campus Director: a list of the employment positions determined to be within this program's field of study, and used to calculate job placement rates.



Gainfully Employed Categories (includes data for the two calendar years prior to reporting)

Part-Time vs. Full-Time Employment

Calendar Year	Graduate Employed in the Field 20-29 Hours Per Week	Graduates Employed in the Field at Least 30 Hours Per Week	Total Graduates Employed in the Field
2022	0	0	0
2023	0	0	0

Single Position vs. Concurrent Aggregated Position

Calendar Year	Graduates Employed in the Field in a Single Position	Graduates Employed in the Field in Concurrent Aggregated Positions	Total Graduates Employed in the Field
2022	0	0	0
2023	0	0	0

Self-Employed / Freelance Position

Calendar	Graduates Employed who are Self Employed	Total Graduates Employed in the
Year	or Working Freelance	Field
2022	0	0
2023	0	0

Institution Employment

Calendar Year	Graduates Employed in the Field who are Employed by the Institution, an Employer Owned by the Institution, or an Employer who Shares Ownership with the Institution	Total Graduates Employed in the Field
2022	0	0
2023	0	0

Student's initials:	Date:	
Initial only after you ha	wo had sufficient time to re	ad and understand the information



License Examination Pass Rates (includes data for the two calendar year prior to reporting)

Calendar Year	Number of Graduates in Calendar Year	Number of Graduates Taking Exam	Number Who Passed First Available Exam	Number Who Failed First Available Exam	Pass Rate
2022	**	**	**	**	**
2023	**	**	**	**	**

2023				**		**	**
	**	**		**		**	**
	am does not lead						
	fter you have ha				tand the ir	nformation	
lary and \	Nage Informat	tion (includes	data for	the two	calendar	years prid	or to reporting)
	Graduates	Graduates	\$20,001	\$25,001	\$30,001	\$35,001	No Salary
Calendar	Available for	Employed in	-	-	-	-	Information
Year	Employment	Field	\$25,000	\$30,000	\$35,000	\$45,000	Reported
2022	212	0	0	0	0	0	0
2023	212	0	0	0	0	0	0
nformation	can be obtained	upon request fr	om the Ca	reer Servic			n the school. This npus Director.
nformation tudent's In		upon request fr Date:	om the Ca	reer Servic	es Departn	nent or Car	npus Director.
nformation Student's In	can be obtained	upon request fr Date: id sufficient tim	om the Ca	reer Servic	es Departn	nent or Car	npus Director.
nformation Student's In nitial only a	can be obtained itials: fter you have ha	upon request fr Date: nd sufficient tim Cost control for students control	e to read a	neer Service	es Departn tand the in	nent or Car	npus Director.
nformation Student's In nitial only a Total charge ncurred if the Total charge	can be obtained itials: fter you have hat s for the progran he program is not	upon request fr Date: Ind sufficient tim Cost of the completed on- In for students control of the completed on- In for students control of the completed on-	e to read and the calculation of Education o	ion Progr	es Departn tand the in am 2022: \$1,0	nent or Car	npus Director.



Federal Student Loan Debt

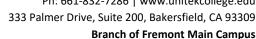
Calendar	Most recent three	The average amount	The percentage of	The percentage of
Year	year cohort default	of federal student loan	graduates in	enrolled students in
	rate, as reported by	debt of 2022/2022	2022/2022 who took	2022/2022 receiving
	the United State	graduates who took	out federal student	federal student
	Department of	out federal student	loans to pay for this	loans to pay for this
	Education ¹	loans at this institution	program	program
2022	0%	0	0	0
2023	0%	0	0	0

¹The percentage of students who defaulted on their federal student loans is called the Cohort Default Rate (CDR). It shows the percentage of this school's students who were more than 270 days (9 months) behind on their federal student loans within three years of when the first payment was due. This is the most recent CDR reported by the U.S. Department of Education for the OPEID of this institution.

This fact sheet is filed with the Bureau for Private Postsecondary Education. Regardless of any information you may have relating to completion rates, placement rates, starting salaries, or license exam passage rates, this fact sheet contains the information as calculated pursuant to state law.

Any questions a student may have regarding this fact sheet that have not been satisfactorily answered by the institution may be directed to the Bureau for Private Postsecondary Education at 2535 Capitol Oaks Drive, Suite 400, Sacramento, CA 95833, www.bppe.ca.gov, toll-free phone number (888) 370-7589 or fax (916) 263-1897.

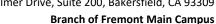
Student Name – Print		
Student Signature	 Date	
School Official	Date	





Definitions:

- "Number of Students Who Began the Program" means the number of students who began a program who were scheduled to complete the program within 100% of the published program length within the reporting calendar year and excludes all students who cancelled during the cancellation period.
- "Students Available for Graduation" is the number of students who began the program minus the number of students who have died, been incarcerated, or been called to active military duty.
- "Number of On-time Graduates" is the number of students who completed the program within 100% of the published program length within the reporting calendar year.
- "On-time Completion Rate" is the number of on-time graduates divided by the number of students available for graduation.
- "150% Graduates" is the number of students who completed the program within 150% of the program length (includes on-time graduates).
- "150% Completion Rate" is the number of students who completed the program in the reported calendar year within 150% of the published program length, including on-time graduates, divided by the number of students available for graduation.
- "Graduates Available for Employment" means the number of graduates minus the number of graduates unavailable for employment.
- "Graduates Unavailable for Employment" means the graduates who, after graduation, die, become incarcerated, are called to active military duty, are international students that leave the United States or do not have a visa allowing employment in the United States, or are continuing their education in an accredited or bureau-approved postsecondary institution.
- "Graduates Employed in the Field" means graduates who beginning within six months after a student completes the applicable educational program are gainfully employed, whose employment has been reported, and for whom the institution has documented verification of employment. For occupations for which the state requires passing an examination, the six months period begins after the announcement of the examination results for the first examination available after a student completes an applicable educational program.
- "Placement Rate Employed in the Field" is calculated by dividing the number of graduates gainfully employed in the field by the number of graduates available for employment.
- "Number of Graduates Taking Exam" is the number of graduates who took the first available exam in the reported calendar year.
- "First Available Exam Date" is the date for the first available exam after a student completed a program.
- "Passage Rate" is calculated by dividing the number of graduates who passed the exam by the number of graduates who took the reported licensing exam.
- "Number Who Passed First Available Exam" is the number of graduates who took and passed the first available licensing exam after completing the program.
- "Salary" is as reported by graduate or graduate's employer.
- "No Salary Information Reported" is the number of graduates for whom, after making reasonable attempts, the school was not able to obtain salary information.





STUDENT'S RIGHT TO CANCEL

- 1. The student has the right to cancel and obtain a refund of charges paid (as described in the Refund Policy section) through attendance at the first class session, or by 11:59PST on the seventh (7th) day after enrollment, whichever is later.
- 2. "Enrollment" as stated in No. 1 above is defined as the execution of an enrollment agreement signed by all required parties.
- 3. To provide all students in the same class with equal time to cancel after beginning the educational program, the College extends the cancellation period and requires that students exercise the right to cancel by 11:59PST on the seventh (7th) calendar day after their scheduled program start date.
- 4. Students may withdraw from the School at any time after the cancellation period and may receive a pro rata refund as described in the Refund Policy section.
- 5. Cancellation shall occur when the student provides notice of cancellation at the address of their respective campus. This can be communicated by mail, email or hand delivery.
- 6. A cancellation notice, if sent by mail, is effective when deposited in the mail properly addressed with proper postage.
- 7. A cancellation notice need not take any particular form and, however expressed, it is effective if it shows that the student no longer wishes to be bound by the Enrollment Agreement.
- 8. Upon cancellation, if the student has received Federal Student Financial Aid funds, the student is entitled to a refund of monies not paid from Federal Student Financial Aid program funds.



School Performance Fact Sheet Calendar Years 2022 & 2023

Educational Program: Medical Assisting **Program Length:** 9 months

On-Time Completion Rates (Graduation Rates)

Includes data for the two calendar years prior to reporting.

Calendar Year	Number of Students Who Began the Program	Students Available for Graduation	Number of On- Time Graduates	On-Time Completion Rate
2022	152	152	101	67%
2023	330	329	147	45%

Student's Initials:	Date:	
Initial only after you have had	ufficient time to read and understand the informat	tion

Students Completing Within 150% of the Published Program Length

Calendar	Number of Students	Students Available	150% Graduates	150% Completion
Year	Who Began the Program	for Graduation		Rate
2022	152	152	119	78%
2023	330	329	191	58%

Student's Initials:	Date:
Initial only after you have had suffic	cient time to read and understand the information.

Job Placement Rates (includes data for the two calendar years prior to reporting)

Calendar Year	Number of Students Who Began the Program	Number of Graduates	Graduates Available for Employment	Graduates Employed in the Field	Placement Rate % Employed in the Field
2022	152	121	119	76	64%
2023	330	196	193	107	55%

The following information is available upon request from the Career Services Department or Campus Director: a list of the employment positions determined to be within this program's field of study, and used to calculate job placement rates.



Gainfully Employed Categories (includes data for the two calendar years prior to reporting)

Part-Time vs. Full-Time Employment

Calendar Year	Graduate Employed in the Field 20-29 Hours Per Week	Graduates Employed in the Field at Least 30 Hours Per Week	Total Graduates Employed in the Field	
2022	2	74	76	
2023	6	101	107	

Single Position vs. Concurrent Aggregated Position

Calendar Year	Graduates Employed in the Field in a Single Position	Graduates Employed in the Field in Concurrent Aggregated Positions	Total Graduates Employed in the Field
2022	76	0	76
2023	107	0	107

Self-Employed / Freelance Position

Calendar	Graduates Employed who are Self Employed	Total Graduates Employed in the
Year	or Working Freelance	Field
2022	0	76
2023	0	107

Institution Employment

Calendar Year	Graduates Employed in the Field who are Employed by the Institution, an Employer Owned by the Institution, or an Employer who Shares Ownership with the Institution	Total Graduates Employed in the Field
2022	0	76
2023	0	107

Student's Initials:	Date:	

Initial only after you have had sufficient time to read and understand the information



License Examination Pass Rates (includes data for the two calendar year prior to reporting)

Calendar Year	Number of Graduates in Calendar Year	Number of Graduates Taking Exam	Number Who Passed First Available Exam	Number Who Failed First Available Exam	Pass Rate
2022	**	**	**	**	**
2023	**	**	**	**	**

^{**}This program does not lead to employment requiring licensure.

Student's Initials:	Date:	
Initial only after you have	e had sufficient time to re:	ad and understand the information

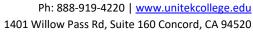
Salary and Wage Information (includes data for the two calendar years prior to reporting)

Calendar Year	Graduates Available for Employment	Graduates Employed in Field	\$25,001 - \$30,000	\$30,001 - \$35,000	\$35,001 - \$40,000	\$40,001 - \$45,000	\$45,001 - \$50,000	\$50,001 - \$55,000
2022	121	76	0	6	24	19	19	3
2023	193	107	0	3	32	35	16	4

Calendar	Graduates Available for	Graduates Employed in	\$55,001 -	\$60,001	\$65,001 -	No Salary Information Reported
Year	Employment	Field	\$60,000	\$65,000	\$70,000	
2022	121	76	3	1	1	0
2023	193	107	3	4	5	5

A list of sources used to substantiate salary disclosures is available from the school. This information can be obtained upon request from the Career Services Department or Campus Director.

Student's Initials:	Date:
Initial only after you have had suffic	cient time to read and understand the information.







Cost of Education Program

Total charges for the program for students completing on-time in 2022: \$14,403.00. Additional charges may be incurred if the program is not completed on-time.

Total charges for the program for stube incurred if the program is not con		\$14,377.00.	Additional charges may
Student's Initials:	Date:		

Initial only after you have had sufficient time to read and understand the information.



Federal Student Loan Debt

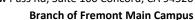
Calendar	Most recent	The average amount	The percentage	The percentage
Year	three year	of federal student	of graduates in	of enrolled
	cohort default	loan debt of	2022/2023	students in
	rate, as	2022/2023	who took out	2022/2023
	reported by the	graduates who took	federal student	receiving federal
	United State	out federal student	loans to pay for	student loans to
	Department of	loans at this	this program	nov for this
	Department of	idans at this	this program	pay for this
	Education ¹	institution	this program	program
2022	•		55%	

¹The percentage of students who defaulted on their federal student loans is called the Cohort Default Rate (CDR). It shows the percentage of this school's students who were more than 270 days (9 months) behind on their federal student loans within three years of when the first payment was due. This is the most recent CDR reported by the U.S. Department of Education for the OPEID of this institution.

This fact sheet is filed with the Bureau for Private Postsecondary Education. Regardless of any information you may have relating to completion rates, placement rates, starting salaries, or license exam passage rates, this fact sheet contains the information as calculated pursuant to state law.

Any questions a student may have regarding this fact sheet that have not been satisfactorily answered by the institution may be directed to the Bureau for Private Postsecondary Education at 1747 N. Market Blvd. Ste 225 Sacramento, CA 95834 or P.O. Box 980818, West Sacramento, CA 95798-0818, www.bppe.ca.gov, toll-free phone number (888) 370-7589 or fax (916) 263-1897.

Student Name – Print	_	
Student Signature	Date	
School Official	 Date	





Definitions:

- "Number of Students Who Began the Program" means the number of students who began a program who were scheduled to complete the program within 100% of the published program length within the reporting calendar year and excludes all students who cancelled during the cancellation period.
- "Students Available for Graduation" is the number of students who began the program minus the number of students who have died, been incarcerated, or been called to active military duty.
- "Number of On-time Graduates" is the number of students who completed the program within 100% of the published program length within the reporting calendar year.
- "On-time Completion Rate" is the number of on-time graduates divided by the number of students available for graduation.
- "150% Graduates" is the number of students who completed the program within 150% of the program length (includes on-time graduates).
- "150% Completion Rate" is the number of students who completed the program in the reported calendar year within 150% of the published program length, including on-time graduates, divided by the number of students available for graduation.
- "Graduates Available for Employment" means the number of graduates minus the number of graduates unavailable for employment.
- "Graduates Unavailable for Employment" means the graduates who, after graduation, die, become
 incarcerated, are called to active military duty, are international students that leave the United States or
 do not have a visa allowing employment in the United States, or are continuing their education in an
 accredited or bureau-approved postsecondary institution.
- "Graduates Employed in the Field" means graduates who beginning within six months after a student
 completes the applicable educational program are gainfully employed, whose employment has been
 reported, and for whom the institution has documented verification of employment. For occupations for
 which the state requires passing an examination, the six months period begins after the announcement of
 the examination results for the first examination available after a student completes an applicable
 educational program.
- "Placement Rate Employed in the Field" is calculated by dividing the number of graduates gainfully employed in the field by the number of graduates available for employment.
- "Number of Graduates Taking Exam" is the number of graduates who took the first available exam in the reported calendar year.
- "First Available Exam Date" is the date for the first available exam after a student completed a program.
- "Passage Rate" is calculated by dividing the number of graduates who passed the exam by the number of graduates who took the reported licensing exam.
- "Number Who Passed First Available Exam" is the number of graduates who took and passed the first available licensing exam after completing the program.
- "Salary" is as reported by graduate or graduate's employer.
- "No Salary Information Reported" is the number of graduates for whom, after making reasonable attempts, the school was not able to obtain salary information.



STUDENT'S RIGHT TO CANCEL

- 1. The student has the right to cancel and obtain a refund of charges paid (as described in the Refund Policy section) through attendance at the first class session, or by 11:59PST on the seventh (7th) day after enrollment, whichever is later.
- 2. "Enrollment" as stated in No. 1 above is defined as the execution of an enrollment agreement signed by all required parties.
- 3. To provide all students in the same class with equal time to cancel after beginning the educational program, the College extends the cancellation period and requires that students exercise the right to cancel by by 11:59PST on the seventh (7th) calendar day after their scheduled program start date.
- 4. Students may withdraw from the School at any time after the cancellation period and may receive a pro rata refund as described in the Refund Policy section.
- 5. Cancellation shall occur when the student provides notice of cancellation at the address of their respective campus. This can be communicated by mail, email or hand delivery.
- 6. A cancellation notice, if sent by mail, is effective when deposited in the mail properly addressed with proper postage.
- 7. A cancellation notice need not take any particular form and, however expressed, it is effective if it shows that the student no longer wishes to be bound by the Enrollment Agreement.
- 8. Upon cancellation, if the student has received Federal Student Financial Aid funds, the student is entitled to a refund of monies not paid from Federal Student Financial Aid program funds.

School Performance Fact Sheet Calendar Years 2022 & 2023

Educational Program: Medical Office Administration Program Length: 9 months

On-Time Completion Rates (Graduation Rates)

Includes data for the two calendar years prior to reporting.

Calendar	Number of Students	Students Available	Number of On-	On-Time
Year	Who Began the Program	for Graduation	Time Graduates	Completion Rate
2022	11	11	6	55%
2023	6	6	0	0%

Student's Initials:	Date:
Initial only after you have had suffici	ent time to read and understand the information.

Students Completing Within 150% of the Published Program Length

Calendar	Number of Students	Students Available	150% Graduates	150% Completion
Year	Who Began the Program	for Graduation		Rate
2022	11	11	9	82%
2023	6	6	3	50%

Student's Initials:	Date:
Initial only after you have had suffic	ient time to read and understand the information.

<u>Job Placement Rates (includes data for the two calendar years prior to reporting)</u>

Calendar Year	Number of Students Who Began the Program	Number of Graduates	Graduates Available for Employment	Graduates Employed in the Field	Placement Rate % Employed in the Field
2022	11	9	9	6	67%
2023	6	4	4	3	75%

The following information is available upon request from the Career Services Department or Campus Director: a list of the employment positions determined to be within this program's field of study, and used to calculate job placement rates.

Gainfully Employed Categories (includes data for the two calendar years prior to reporting)

Part-Time vs. Full-Time Employment

Calendar Year	Graduate Employed in the Field 20-29 Hours Per Week	Graduates Employed in the Field at Least 30 Hours Per Week	Total Graduates Employed in the Field
2022	0	6	6
2023	1	2	3

Single Position vs. Concurrent Aggregated Position

Calendar Year	Graduates Employed in the Field in a Single Position	Graduates Employed in the Field in Concurrent Aggregated Positions	Total Graduates Employed in the Field
2022	6	0	6
2023	3	0	3

Self-Employed / Freelance Position

Calendar	Graduates Employed who are Self Employed	Total Graduates Employed in the
Year	or Working Freelance	Field
2022	0	6
2023	0	3

Institution Employment

Calendar	Graduates Employed in the Field who are Employed by the	Total Graduates
Year	Institution, an Employer Owned by the Institution, or an	Employed in the
	Employer who Shares Ownership with the Institution	Field
2022	0	6
2023	0	3

Student's Initials:	Date:
---------------------	-------

Initial only after you have had sufficient time to read and understand the information

License Examination Pass Rates (includes data for the two calendar year prior to reporting)

Calendar Year	Number of Graduates in Calendar Year	Number of Graduates Taking Exam	Number Who Passed First Available Exam	Number Who Failed First Available Exam	Pass Rate
2022	**	**	**	**	**
2023	**	**	**	**	**

^{**}This program does not lead to employment requiring licensure.

Student's Initials:	Date:
Initial only after you have had suffi	icient time to read and understand the information.

Salary and Wage Information (includes data for the two calendar years prior to reporting)

Calendar Year	Graduates Available for Employment	Graduates Employed in Field	\$20,001 - \$25,000	\$25,001 - \$30,000	\$30,001 - \$35,000	\$35,001 - \$40,000
2022	9	6	0	0	0	3
2023	4	3	0	0	0	2

Calendar Year	Graduates Available for Employment	Graduates Employed in Field	\$40,001 - \$45,000	\$45,001 - \$50,000	\$50,001 - \$55,000	No Salary Information Reported
2022	9	6	3	0	0	0
2023	4	3	0	1	0	0

A list of sources used to substantiate salary disclosures is available from the school. This information can be obtained upon request from the Career Services Department or Campus Director.

Student's Initials:	Date:	
Initial only after you	have had sufficient time to read and	understand the information.

Cost of Education Program

Total charges for the program for students completing on-time in 2022: \$13,720.00. Additional charges may be incurred if the program is not completed on-time.

Total charges for the program for students completing on-time in 2023: \$13,557.00.	Additional charges may
be incurred if the program is not completed on-time.	

Student's Initials:	Date:	
Initial only after you	have had sufficient time to read	and understand the information.



Federal Student Loan Debt

Calendar	Most recent three	The average amount	The percentage of	The percentage of
Year	year cohort default	of federal student loan	graduates in	enrolled students in
	rate, as reported by	debt of 2022/2023	2022/2023 who took	2022/2023 receiving
	the United State	graduates who took	out federal student	federal student
	Department of	out federal student	loans to pay for this	loans to pay for this
	Education ¹	loans at this institution	program	program
2022	0%	\$6,494	89%	91%
2023	0%	\$6,903	75%	83%

¹The percentage of students who defaulted on their federal student loans is called the Cohort Default Rate (CDR). It shows the percentage of this school's students who were more than 270 days (9 months) behind on their federal student loans within three years of when the first payment was due. This is the most recent CDR reported by the U.S. Department of Education for the OPEID of this institution.

This fact sheet is filed with the Bureau for Private Postsecondary Education. Regardless of any information you may have relating to completion rates, placement rates, starting salaries, or license exam passage rates, this fact sheet contains the information as calculated pursuant to state law.

Any questions a student may have regarding this fact sheet that have not been satisfactorily answered by the institution may be directed to the Bureau for Private Postsecondary Education at 1747 N. Market Blvd. Ste 225 Sacramento, CA 95834 or P.O. Box 980818, West Sacramento, CA 95798-0818, www.bppe.ca.gov, toll-free phone number (888) 370-7589 or fax (916) 263-1897.

Student Name – Print	-	
Student Signature	Date	
School Official	 Date	

Definitions:

- "Number of Students Who Began the Program" means the number of students who began a program
 who were scheduled to complete the program within 100% of the published program length within the
 reporting calendar year and excludes all students who cancelled during the cancellation period.
- "Students Available for Graduation" is the number of students who began the program minus the number of students who have died, been incarcerated, or been called to active military duty.
- "Number of On-time Graduates" is the number of students who completed the program within 100% of the published program length within the reporting calendar year.
- "On-time Completion Rate" is the number of on-time graduates divided by the number of students available for graduation.
- "150% Graduates" is the number of students who completed the program within 150% of the program length (includes on-time graduates).
- "150% Completion Rate" is the number of students who completed the program in the reported calendar year within 150% of the published program length, including on-time graduates, divided by the number of students available for graduation.
- "Graduates Available for Employment" means the number of graduates minus the number of graduates unavailable for employment.
- "Graduates Unavailable for Employment" means the graduates who, after graduation, die, become
 incarcerated, are called to active military duty, are international students that leave the United States or
 do not have a visa allowing employment in the United States, or are continuing their education in an
 accredited or bureau-approved postsecondary institution.
- "Graduates Employed in the Field" means graduates who beginning within six months after a student
 completes the applicable educational program are gainfully employed, whose employment has been
 reported, and for whom the institution has documented verification of employment. For occupations for
 which the state requires passing an examination, the six months period begins after the announcement of
 the examination results for the first examination available after a student completes an applicable
 educational program.
- "Placement Rate Employed in the Field" is calculated by dividing the number of graduates gainfully employed in the field by the number of graduates available for employment.
- "Number of Graduates Taking Exam" is the number of graduates who took the first available exam in the reported calendar year.
- "First Available Exam Date" is the date for the first available exam after a student completed a program.
- "Passage Rate" is calculated by dividing the number of graduates who passed the exam by the number of graduates who took the reported licensing exam.
- "Number Who Passed First Available Exam" is the number of graduates who took and passed the first available licensing exam after completing the program.
- "Salary" is as reported by graduate or graduate's employer.
- "No Salary Information Reported" is the number of graduates for whom, after making reasonable attempts, the school was not able to obtain salary information.

Ph: 888-919-4220 | www.unitekcollege.edu

STUDENT'S RIGHT TO CANCEL

- 1. The student has the right to cancel and obtain a refund of charges paid (as described in the Refund Policy section) through attendance at the first class session, or by 11:59PST on the seventh (7th) day after enrollment, whichever is later.
- 2. "Enrollment" as stated in No. 1 above is defined as the execution of an enrollment agreement signed by all required parties.
- 3. To provide all students in the same class with equal time to cancel after beginning the educational program, the College extends the cancellation period and requires that students exercise the right to cancel by by 11:59PST on the seventh (7th) calendar day after their scheduled program start date.
- 4. Students may withdraw from the School at any time after the cancellation period and may receive a pro rata refund as described in the Refund Policy section.
- 5. Cancellation shall occur when the student provides notice of cancellation at the address of their respective campus. This can be communicated by mail, email or hand delivery.
- 6. A cancellation notice, if sent by mail, is effective when deposited in the mail properly addressed with proper postage.
- 7. A cancellation notice need not take any particular form and, however expressed, it is effective if it shows that the student no longer wishes to be bound by the Enrollment Agreement.
- 8. Upon cancellation, if the student has received Federal Student Financial Aid funds, the student is entitled to a refund of monies not paid from Federal Student Financial Aid program funds.



School Performance Fact Sheet Calendar Years 2022 & 2023

Educational Program: Vocational Nursing **Program Lengths:** 1620 Hours

On-Time Completion Rates (Graduation Rates)

Includes data for the two calendar years prior to reporting.

Calendar Year	Number of Students Who Began the Program	Students Available for Graduation	Number of On- Time Graduates	On-Time Completion Rate
2022	255	255	162	64%
2023	251	251	171	68%

Student's Initials:	Date:	
Initial only after you have	had sufficient time to read a	nd understand the information.

Students Completing Within 150% of the Published Program Length

Calendar	Number of Students	Students Available	150% Graduates	150% Completion
Year	Who Began the Program	for Graduation		Rate
2022	255	255	170	67%
2023	251	251	188	75%

Student's Initials:	Date:
Initial only after you have had suffici	ent time to read and understand the information.

Job Placement Rates (includes data for the two calendar years prior to reporting)

Calendar Year	Number of Students Who Began the Program	Number of Graduates	Graduates Available for Employment	Graduates Employed in the Field	Placement Rate % Employed in the Field
2022	255	175	174	121	70%
2023	251	189	188	152	81%

The following information is available upon request from the Career Services Department or Campus Director: a list of the employment positions determined to be within this program's field of study, and used to calculate job placement rates.



Gainfully Employed Categories (includes data for the two calendar years prior to reporting)

Part-Time vs. Full-Time Employment

Calendar Year	Graduate Employed in the Field 20-29 Hours Per Week	Graduates Employed in the Field at Least 30 Hours Per Week	Total Graduates Employed in the Field
2022	4	117	121
2023	8	144	152

Single Position vs. Concurrent Aggregated Position

Calendar Year	Graduates Employed in the Field in a Single Position	Graduates Employed in the Field in Concurrent Aggregated Positions	Total Graduates Employed in the Field
2022	121	0	121
2023	152	0	152

Self-Employed / Freelance Position

Calendar Year	Graduates Employed who are Self Employed or Working Freelance	Total Graduates Employed in the Field
2022	0	121
2023	0	152

Institution Employment

Calendar	Graduates Employed in the Field who are Employed by the	Total Graduates
Year	Institution, an Employer Owned by the Institution, or an Employer who Shares Ownership with the Institution	Employed in the Field
2022	0	121
2023	0	152

Student's initials:	 Date:	

Initial only after you have had sufficient time to read and understand the information



License Examination Pass Rates (includes data for the two calendar year prior to reporting)

Calendar Year	Number of Graduates in Calendar Year	Number of Graduates Taking Exam	Number Who Passed First Available Exam	Number Who Failed First Available Exam	Pass Rate
2022	175	173	164	9	95%
2023	189	188	183	5	97%

Licensure examination passage data is not available from the state agency administering the examination. We are unable to collect data from 1 graduate.

Student's Initials:	Date:	
Initial only after y	u have had sufficient time to read and understand the informati	on.

Salary and Wage Information (includes data for the two calendar years prior to reporting)

Calendar Year	Graduates Available for Employment	Graduates Employed in Field	\$40,001 - \$45,000	\$45,001 - \$50,000	\$50,001 - \$55,000	\$55,001 - \$60,000	\$60,001 - \$65,000
2022	174	121	0	0	1	3	15
2023	188	152	0	0	0	1	5

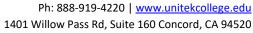
Calendar Year	Graduates Available for Employment	Graduates Employed in Field	\$65,001 - \$70,000	\$70,001 - \$75,000	\$75,001 - \$80,000	\$80,001 - \$85,000	\$85,001 - \$90,000
2022	174	121	11	34	12	20	16
2023	188	152	19	51	24	16	19

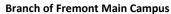
Calendar Year	Graduates Available for Employment	Graduates Employed in Field	\$90,001 - \$95,000	\$95,001 - \$100,000	\$100,001 - +	No Salary Information Reported
2022	174	121	5	1	1	2
2023	188	152	8	6	2	1

A list of sources used to substantiate salary disclosures is available from the school. This information can be obtained upon request from the Career Services Department or Campus Director.

Student's Initials: Date:	
---------------------------	--

Initial only after you have had sufficient time to read and understand the information.







Cost of Education Program

Total charges for the program for students completing on-time in 2022: \$37,953.00. Additional charges may be incurred if the program is not completed on-time.

Total charges for the prog be incurred if the program	•	•	\$38,507.00.	Additional charges ma
Student's Initials:	Date:			
Initial only after you have	had sufficient time to	read and understand	the informati	on.



Federal Student Loan Debt

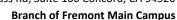
Calendar	Most recent three	The average amount	The percentage of	The percentage of
Year	year cohort default	of federal student loan	graduates in	enrolled students in
	rate, as reported by	debt of 2022/2023	2022/2023 who took	2022/2023 receiving
	the United State	graduates who took	out federal student	federal student
	Department of	out federal student	loans to pay for this	loans to pay for this
	Education ¹	loans at this institution	program	program
2022	0%	\$16,080	91%	82%
2023	0%	\$14,441	79%	71%

¹The percentage of students who defaulted on their federal student loans is called the Cohort Default Rate (CDR). It shows the percentage of this school's students who were more than 270 days (9 months) behind on their federal student loans within three years of when the first payment was due. This is the most recent CDR reported by the U.S. Department of Education for the OPEID of this institution.

This fact sheet is filed with the Bureau for Private Postsecondary Education. Regardless of any information you may have relating to completion rates, placement rates, starting salaries, or license exam passage rates, this fact sheet contains the information as calculated pursuant to state law.

Any questions a student may have regarding this fact sheet that have not been satisfactorily answered by the institution may be directed to the Bureau for Private Postsecondary Education at 1747 N. Market Blvd. Ste 225 Sacramento, CA 95834 or P.O. Box 980818, West Sacramento, CA 95798-0818, www.bppe.ca.gov, toll-free phone number (888) 370-7589 or fax (916) 263-1897.

Student Name – Print	-	
Student Signature	Date	
School Official	 Date	





Definitions:

- "Number of Students Who Began the Program" means the number of students who began a program who were scheduled to complete the program within 100% of the published program length within the reporting calendar year and excludes all students who cancelled during the cancellation period.
- "Students Available for Graduation" is the number of students who began the program minus the number of students who have died, been incarcerated, or been called to active military duty.
- "Number of On-time Graduates" is the number of students who completed the program within 100% of the published program length within the reporting calendar year.
- "On-time Completion Rate" is the number of on-time graduates divided by the number of students available for graduation.
- "150% Graduates" is the number of students who completed the program within 150% of the program length (includes on-time graduates).
- "150% Completion Rate" is the number of students who completed the program in the reported calendar year within 150% of the published program length, including on-time graduates, divided by the number of students available for graduation.
- "Graduates Available for Employment" means the number of graduates minus the number of graduates unavailable for employment.
- "Graduates Unavailable for Employment" means the graduates who, after graduation, die, become
 incarcerated, are called to active military duty, are international students that leave the United States or
 do not have a visa allowing employment in the United States, or are continuing their education in an
 accredited or bureau-approved postsecondary institution.
- "Graduates Employed in the Field" means graduates who beginning within six months after a student
 completes the applicable educational program are gainfully employed, whose employment has been
 reported, and for whom the institution has documented verification of employment. For occupations for
 which the state requires passing an examination, the six months period begins after the announcement of
 the examination results for the first examination available after a student completes an applicable
 educational program.
- "Placement Rate Employed in the Field" is calculated by dividing the number of graduates gainfully employed in the field by the number of graduates available for employment.
- "Number of Graduates Taking Exam" is the number of graduates who took the first available exam in the reported calendar year.
- "First Available Exam Date" is the date for the first available exam after a student completed a program.
- "Passage Rate" is calculated by dividing the number of graduates who passed the exam by the number of graduates who took the reported licensing exam.
- "Number Who Passed First Available Exam" is the number of graduates who took and passed the first available licensing exam after completing the program.
- "Salary" is as reported by graduate or graduate's employer.
- "No Salary Information Reported" is the number of graduates for whom, after making reasonable attempts, the school was not able to obtain salary information.



STUDENT'S RIGHT TO CANCEL

- 1. The student has the right to cancel and obtain a refund of charges paid (as described in the Refund Policy section) through attendance at the first class session, or by 11:59PST on the seventh (7th) day after enrollment, whichever is later.
- 2. "Enrollment" as stated in No. 1 above is defined as the execution of an enrollment agreement signed by all required parties.
- 3. To provide all students in the same class with equal time to cancel after beginning the educational program, the College extends the cancellation period and requires that students exercise the right to cancel by by 11:59PST on the seventh (7th) calendar day after their scheduled program start date.
- 4. Students may withdraw from the School at any time after the cancellation period and may receive a pro rata refund as described in the Refund Policy section.
- 5. Cancellation shall occur when the student provides notice of cancellation at the address of their respective campus. This can be communicated by mail, email or hand delivery.
- 6. A cancellation notice, if sent by mail, is effective when deposited in the mail properly addressed with proper postage.
- 7. A cancellation notice need not take any particular form and, however expressed, it is effective if it shows that the student no longer wishes to be bound by the Enrollment Agreement.
- 8. Upon cancellation, if the student has received Federal Student Financial Aid funds, the student is entitled to a refund of monies not paid from Federal Student Financial Aid program funds.

School Performance Fact Sheet Calendar Years 2022 & 2023

Educational Program: Vocational Nursing Prerequisite Course **Program Length:** 1 month

On-Time Completion Rates (Graduation Rates)

Includes data for the two calendar years prior to reporting.

Calendar	Number of Students	Students Available	Number of On-	On-Time
Year	Who Began the Program	for Graduation	Time Graduates	Completion Rate
2022	384	384	327	85%
2023	340	340	278	82%

Student's Initials:	:: Date:	
Initial only after y	you have had sufficient time to read and understand the inforn	nation.

Students Completing Within 150% of the Published Program Length

Calendar	Number of Students	Students Available	150% Graduates	150% Completion
Year	Who Began the Program	for Graduation		Rate
2022	384	384	108	28%
2023	340	340	0%	0%

Student's Initials:	Date:
nitial only after you have had sufficie	ent time to read and understand the information.

Job Placement Rates (includes data for the two calendar years prior to reporting)

Calendar Year	Number of Students Who Began the Program	Number of Graduates	Graduates Available for Employment	Graduates Employed in the Field	Placement Rate % Employed in the Field
2022	284	229	329	0	0
2023	340	278	278	0	0

As an avocational course required for admission to the Vocational Nursing program, this course does not lead to employment. The following information is available upon request from the Career Services Department or Campus Director: a list of the employment positions determined to be within this program's field of study, and used to calculate job placement rates.

Gainfully Employed Categories (includes data for the two calendar years prior to reporting)

Part-Time vs. Full-Time Employment

Calendar Year	Graduate Employed in the Field 20-29 Hours Per Week	Graduates Employed in the Field at Least 30 Hours Per Week	Total Graduates Employed in the Field
2022	0	0	0
2023	0	0	0

Single Position vs. Concurrent Aggregated Position

Calendar Year	Graduates Employed in the Field in a Single Position	Graduates Employed in the Field in Concurrent Aggregated Positions	Total Graduates Employed in the Field
2022	0	0	0
2023	0	0	0

Self-Employed / Freelance Position

Calendar	Graduates Employed who are Self Employed	Total Graduates Employed in the
Year	or Working Freelance	Field
2022	0	0
2023	0	0

Institution Employment

Calendar	Graduates Employed in the Field who are Employed by the	Total Graduates
Year	Institution, an Employer Owned by the Institution, or an	Employed in the
	Employer who Shares Ownership with the Institution	Field
2022	0	0
2023	0	0

Student's Initials:	Date:
staaciit s iiiitiais.	Date.

Initial only after you have had sufficient time to read and understand the information



License Examination Pass Rates (includes data for the two calendar year prior to reporting)

Calendar Year	Number of Graduates in Calendar Year	Number of Graduates Taking Exam	Number Who Passed First Available Exam	Number Who Failed First Available Exam	Pass Rate
2022	**	**	**	**	**
2023	**	**	**	**	**

^{**}This program does not lead to employment requiring licensure. Student's Initials: _____ Date: _____ Initial only after you have had sufficient time to read and understand the information. Salary and Wage Information (includes data for the two calendar years prior to reporting) **Graduates** Graduates \$20,001 \$25,001 \$30,001 \$35,001 **No Salary** Calendar Available for **Employed** in Information Year **Employment** Field \$25,000 \$30,000 \$35,000 \$45,000 Reported 2022 329 0 0 2023 278 0 0 0 0 0 0 As an avocational course required for admission to the Vocational Nursing program, this course does not lead to employment. A list of sources used to substantiate salary disclosures is available from the school. This information can be obtained upon request from the Career Services Department or Campus Director. Date: ____ Student's Initials: _____ Initial only after you have had sufficient time to read and understand the information. **Cost of Education Program** Total charges for the program for students completing on-time in 2022: \$1,703.00. Additional charges may be incurred if the program is not completed on-time. Total charges for the program for students completing on-time in 2023: \$1,800.00. Additional charges may be incurred if the program is not completed on-time. Student's Initials: Date: Initial only after you have had sufficient time to read and understand the information.



Federal Student Loan Debt

Calendar	Most recent three	The average amount	The percentage	The percentage of
Year	year cohort default	of federal student	of graduates in	enrolled students
	rate, as reported by	loan debt of	2022/2023 who	in 2021/2023
	the United State	2022/2023 graduates	took out federal	receiving federal
	Department of	who took out federal	student loans to	student loans to
	Education ¹	student loans at this	pay for this	pay for this
		institution	program	program
2022	0%	\$0	0%	0%
2023	0%	\$0	0%	0%

¹The percentage of students who defaulted on their federal student loans is called the Cohort Default Rate (CDR). It shows the percentage of this school's students who were more than 270 days (9 months) behind on their federal student loans within three years of when the first payment was due. This is the most recent CDR reported by the U.S. Department of Education for the OPEID of this institution.

This fact sheet is filed with the Bureau for Private Postsecondary Education. Regardless of any information you may have relating to completion rates, placement rates, starting salaries, or license exam passage rates, this fact sheet contains the information as calculated pursuant to state law.

Any questions a student may have regarding this fact sheet that have not been satisfactorily answered by the institution may be directed to the Bureau for Private Postsecondary Education at 1747 N. Market Blvd. Ste 225 Sacramento, CA 95834 or P.O. Box 980818, West Sacramento, CA 95798-0818, www.bppe.ca.gov, toll-free phone number (888) 370-7589 or fax (916) 263-1897.

Student Name – Print	_	
Student Signature	 Date	
School Official	 Date	

Definitions:

- "Number of Students Who Began the Program" means the number of students who began a program
 who were scheduled to complete the program within 100% of the published program length within the
 reporting calendar year and excludes all students who cancelled during the cancellation period.
- "Students Available for Graduation" is the number of students who began the program minus the number of students who have died, been incarcerated, or been called to active military duty.
- "Number of On-time Graduates" is the number of students who completed the program within 100% of the published program length within the reporting calendar year.
- "On-time Completion Rate" is the number of on-time graduates divided by the number of students available for graduation.
- "150% Graduates" is the number of students who completed the program within 150% of the program length (includes on-time graduates).
- "150% Completion Rate" is the number of students who completed the program in the reported calendar year within 150% of the published program length, including on-time graduates, divided by the number of students available for graduation.
- "Graduates Available for Employment" means the number of graduates minus the number of graduates unavailable for employment.
- "Graduates Unavailable for Employment" means the graduates who, after graduation, die, become
 incarcerated, are called to active military duty, are international students that leave the United States or
 do not have a visa allowing employment in the United States, or are continuing their education in an
 accredited or bureau-approved postsecondary institution.
- "Graduates Employed in the Field" means graduates who beginning within six months after a student
 completes the applicable educational program are gainfully employed, whose employment has been
 reported, and for whom the institution has documented verification of employment. For occupations for
 which the state requires passing an examination, the six months period begins after the announcement of
 the examination results for the first examination available after a student completes an applicable
 educational program.
- "Placement Rate Employed in the Field" is calculated by dividing the number of graduates gainfully employed in the field by the number of graduates available for employment.
- "Number of Graduates Taking Exam" is the number of graduates who took the first available exam in the reported calendar year.
- "First Available Exam Date" is the date for the first available exam after a student completed a program.
- "Passage Rate" is calculated by dividing the number of graduates who passed the exam by the number of graduates who took the reported licensing exam.
- "Number Who Passed First Available Exam" is the number of graduates who took and passed the first available licensing exam after completing the program.
- "Salary" is as reported by graduate or graduate's employer.
- "No Salary Information Reported" is the number of graduates for whom, after making reasonable attempts, the school was not able to obtain salary information.

Ph: 888-919-4220 | www.unitekcollege.edu

STUDENT'S RIGHT TO CANCEL

- 1. The student has the right to cancel and obtain a refund of charges paid (as described in the Refund Policy section) through attendance at the first class session, or by 11:59PST on the seventh (7th) day after enrollment, whichever is later.
- 2. "Enrollment" as stated in No. 1 above is defined as the execution of an enrollment agreement signed by all required parties.
- 3. To provide all students in the same class with equal time to cancel after beginning the educational program, the College extends the cancellation period and requires that students exercise the right to cancel by by 11:59PST on the seventh (7th) calendar day after their scheduled program start date.
- 4. Students may withdraw from the School at any time after the cancellation period and may receive a pro rata refund as described in the Refund Policy section.
- 5. Cancellation shall occur when the student provides notice of cancellation at the address of their respective campus. This can be communicated by mail, email or hand delivery.
- 6. A cancellation notice, if sent by mail, is effective when deposited in the mail properly addressed with proper postage.
- 7. A cancellation notice need not take any particular form and, however expressed, it is effective if it shows that the student no longer wishes to be bound by the Enrollment Agreement.
- 8. Upon cancellation, if the student has received Federal Student Financial Aid funds, the student is entitled to a refund of monies not paid from Federal Student Financial Aid program funds.



School Performance Fact Sheet Calendar Years 2022 & 2023

Educational Program: Bachelor of Science in Nursing Program Lengths: 36 months

On-Time Completion Rates (Graduation Rates)

Includes data for the two calendar years prior to reporting.

Calendar Year	Number of Students Who Began the Program	Students Available for Graduation	Number of On- Time Graduates	On-Time Completion Rate
2022	0	0	0	0
2023	106	106	80	76%

Student's Initials:	Date:
Initial only after you have had suffici	ent time to read and understand the information.

Students Completing Within 150% of the Published Program Length

Calendar	Number of Students	Students Available	150% Graduates	150% Completion	
Year	Who Began the Program	for Graduation		Rate	
2022	0	0	0	0	
2023	106	106	94	89%	

Student's initials:	Date:

Initial only after you have had sufficient time to read and understand the information.

Job Placement Rates (includes data for the two calendar years prior to reporting)

Calendar Year	Number of Students Who Began the Program	Number of Graduates	Graduates Available for Employment	Graduates Employed in the Field	Placement Rate % Employed in the Field
2022	0	0	0	0	0
2023	106	94	94	50	53%

The following information is available upon request from the Career Services Department or Campus Director: a list of the employment positions determined to be within this program's field of study, and used to calculate job placement rates.



Gainfully Employed Categories (includes data for the two calendar years prior to reporting)

Part-Time vs. Full-Time Employment

Calendar Year	Graduate Employed in the Field 20-29 Hours Per Week	Graduates Employed in the Field at Least 30 Hours Per Week	Total Graduates Employed in the Field
2022	0	0	0
2023	4	46	50

Single Position vs. Concurrent Aggregated Position

Calendar Year	Graduates Employed in the Field in a Single Position	Graduates Employed in the Field in Concurrent Aggregated Positions	Total Graduates Employed in the Field
2022	0	0	0
2023	50	0	0

Self-Employed / Freelance Position

Calendar	Graduates Employed who are Self Employed	Total Graduates Employed in the
Year	or Working Freelance	Field
2022	0	0
2023	0	50

Institution Employment

Calendar	Graduates Employed in the Field who are Employed by the	Total Graduates
Year	Institution, an Employer Owned by the Institution, or an Employer who Shares Ownership with the Institution	Employed in the Field
2022	0	0
2023	0	50

Student's Initials:	 Date:	 	

Initial only after you have had sufficient time to read and understand the information



License Examination Pass Rates (includes data for the two calendar year prior to reporting)

Calendar Year	Number of Graduates in Calendar Year	Number of Graduates Taking Exam	Number Who Passed First Available Exam	Number Who Failed First Available Exam	Pass Rate
2022	0	0	0	0	0
2023	94	94	94	0	100%

Licensure examination passage data is not available from the state agency administering the examination. We are unable to collect data from 0 graduates.

Student's Initials:	Date:	
Initial only after you	have had sufficient time to read an	d understand the information.

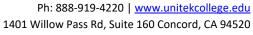
Salary and Wage Information (includes data for the two calendar years prior to reporting)

Calendar Year	Graduates Available for Employment	Graduates Employed in Field	80,001 - 85,000	\$85,001 - \$90,000	\$90,001 - \$95,000
2022	0	0	0	0	0
2023	94	50	2	3	4

Calendar Year	Graduates Available for Employment	Graduates Employed in Field	95,001 - \$100,000	\$100,001 - +	No Salary Information Reported
2022	0	0	0	0	0
2023	94	50	4	34	3

A list of sources used to substantiate salary disclosures is available from the school. This information can be obtained upon request from the Career Services Department or Campus Director.

Student's Initials:	Date:	
Initial only after you hav	ve had sufficient time to read	and understand the information.







Cost of Education Program

Total charges for the program for students completing on-time in 2022: \$0.00. Additional charges may be incurred if the program is not completed on-time.

Total charges for the program for stube incurred if the program is not con		\$143,502.50.	Additional charges may
Student's Initials:	Date:		

Initial only after you have had sufficient time to read and understand the information.



Federal Student Loan Debt

Calendar Years	Most recent three year cohort default rate, as reported by the United State Department of Education ¹	The average amount of federal student loan debt of 2022/2023 graduates who took out federal student loans at this institution	The percentage of graduates in 2022/2023 who took out federal student loans to pay for this program	The percentage of enrolled students in 2022/2023 receiving federal student loans to pay for this program
2022	0%	\$0	0%	0%
2023	0%	\$31,004	95%	89%

¹The percentage of students who defaulted on their federal student loans is called the Cohort Default Rate (CDR). It shows the percentage of this school's students who were more than 270 days (9 months) behind on their federal student loans within three years of when the first payment was due. This is the most recent CDR reported by the U.S. Department of Education for the OPEID of this institution.

This fact sheet is filed with the Bureau for Private Postsecondary Education. Regardless of any information you may have relating to completion rates, placement rates, starting salaries, or license exam passage rates, this fact sheet contains the information as calculated pursuant to state law.


Any questions a student may have regarding this fact sheet that have not been satisfactorily answered by the institution may be directed to the Bureau for Private Postsecondary Education at 1747 N. Market Blvd. Ste 225 Sacramento, CA 95834 or P.O. Box 980818, West Sacramento, CA 95798-0818, www.bppe.ca.gov, toll-free phone number (888) 370-7589 or fax (916) 263-1897.

 Student Name – Print		
Student Signature	Date	
School Official	 Date	



Definitions:

- "Number of Students Who Began the Program" means the number of students who began a program
 who were scheduled to complete the program within 100% of the published program length within the
 reporting calendar year and excludes all students who cancelled during the cancellation period.
- "Students Available for Graduation" is the number of students who began the program minus the number of students who have died, been incarcerated, or been called to active military duty.
- "Number of On-time Graduates" is the number of students who completed the program within 100% of the published program length within the reporting calendar year.
- "On-time Completion Rate" is the number of on-time graduates divided by the number of students available for graduation.
- "150% Graduates" is the number of students who completed the program within 150% of the program length (includes on-time graduates).
- "150% Completion Rate" is the number of students who completed the program in the reported calendar
 year within 150% of the published program length, including on-time graduates, divided by the number of
 students available for graduation.
- "Graduates Available for Employment" means the number of graduates minus the number of graduates unavailable for employment.
- "Graduates Unavailable for Employment" means the graduates who, after graduation, die, become
 incarcerated, are called to active military duty, are international students that leave the United States or
 do not have a visa allowing employment in the United States, or are continuing their education in an
 accredited or bureau-approved postsecondary institution.
- "Graduates Employed in the Field" means graduates who beginning within six months after a student
 completes the applicable educational program are gainfully employed, whose employment has been
 reported, and for whom the institution has documented verification of employment. For occupations for
 which the state requires passing an examination, the six months period begins after the announcement of
 the examination results for the first examination available after a student completes an applicable
 educational program.
- "Placement Rate Employed in the Field" is calculated by dividing the number of graduates gainfully employed in the field by the number of graduates available for employment.
- "Number of Graduates Taking Exam" is the number of graduates who took the first available exam in the reported calendar year.
- "First Available Exam Date" is the date for the first available exam after a student completed a program.
- "Passage Rate" is calculated by dividing the number of graduates who passed the exam by the number of graduates who took the reported licensing exam.
- "Number Who Passed First Available Exam" is the number of graduates who took and passed the first available licensing exam after completing the program.
- "Salary" is as reported by graduate or graduate's employer.
- "No Salary Information Reported" is the number of graduates for whom, after making reasonable attempts, the school was not able to obtain salary information.





STUDENT'S RIGHT TO CANCEL

- 1. The student has the right to cancel and obtain a refund of charges paid (as described in the Refund Policy section) through attendance at the first class session, or by 11:59PST on the seventh (7th) day after enrollment, whichever is later.
- 2. "Enrollment" as stated in No. 1 above is defined as the execution of an enrollment agreement signed by all required parties.
- 3. To provide all students in the same class with equal time to cancel after beginning the educational program, the College extends the cancellation period and requires that students exercise the right to cancel by 11:59PST on the seventh (7th) calendar day after their scheduled program start date.
- 4. Students may withdraw from the School at any time after the cancellation period and may receive a pro rata refund as described in the Refund Policy section.
- 5. Cancellation shall occur when the student provides notice of cancellation at the address of their respective campus. This can be communicated by mail, email or hand delivery.
- 6. A cancellation notice, if sent by mail, is effective when deposited in the mail properly addressed with proper postage.
- 7. A cancellation notice need not take any particular form and, however expressed, it is effective if it shows that the student no longer wishes to be bound by the Enrollment Agreement.
- 8. Upon cancellation, if the student has received Federal Student Financial Aid funds, the student is entitled to a refund of monies not paid from Federal Student Financial Aid program funds.



School Performance Fact Sheet Calendar Years 2022 & 2023

Educational Program: Dental Assisting Program Length: 10 months

On-Time Completion Rates (Graduation Rates)

Includes data for the two calendar years prior to reporting.

Calendar Year	Number of Students Who Began the Program	Students Available for Graduation	Number of On- Time Graduates	On-Time Completion Rate
2022	35	35	23	66%
2023	20	20	11	55%

2023 20		20	11	55%
Student's Initials:	Date:			

Initial only after you have had sufficient time to read and understand the information.

Students Completing Within 150% of the Published Program Length

Calendar	Number of Students	Students Available	150% Graduates	150% Completion
Year	Who Began the Program	for Graduation		Rate
2022	35	35	25	71%
2023	20	20	16	80%

Student's Initials:	Date:	

Initial only after you have had sufficient time to read and understand the information.

Job Placement Rates (includes data for the two calendar years prior to reporting)

Calendar Year	Number of Students Who Began the Program	Number of Graduates	Graduates Available for Employment	Graduates Employed in the Field	Placement Rate % Employed in the Field
2022	35	25	25	24	96%
2023	20	16	16	11	69%

The following information is available upon request from the Career Services Department or Campus Director: a list of the employment positions determined to be within this program's field of study, and used to calculate job placement rates.



Gainfully Employed Categories (includes data for the two calendar years prior to reporting)

Part-Time vs. Full-Time Employment

Calendar Year	Graduates Employed in the Field 20-29 Hours Per Week	Graduates Employed in the Field at Least 30 Hours Per Week	Total Graduates Employed in the Field
2022	0	24	24
2023	0	11	11

Single Position vs. Concurrent Aggregated Position

Calendar Year	Graduates Employed in the Field in a Single Position	Graduates Employed in the Field in Concurrent Aggregated Positions	Total Graduates Employed in the Field
2022	24	0	24
2023	11	0	11

Self-Employed / Freelance Position

Calendar Year	Graduates Employed who are Self Employed or Working Freelance	Total Graduates Employed in the Field
2022	0	24
2023	0	11

Institution Employment

Calendar Year	Graduates Employed in the Field who are Employed by the Institution, an Employer Owned by the Institution, or an Employer who Shares Ownership with the Institution	Total Graduates Employed in the Field
2022	0	24
2023	0	11

Student's Initials:	Date:	

Initial only after you have had sufficient time to read and understand the information



License Examination Pass Rates (includes data for the two calendar year prior to reporting)

Calendar Year	Number of Graduates in Calendar Year	Number of Graduates Taking Exam	Number Who Passed First Available Exam	Number Who Failed First Available Exam	Pass Rate
2022	**	**	**	**	**
2023	**	**	**	**	**

^{**}This program does not lead to employment requiring licensure.

Student's initials	s: Date: _	
Initial only after	you have had sufficient tir	ne to read and understand the information.

Salary and Wage Information (includes data for the two calendar years prior to reporting)

Calendar Year	Graduates Available for Employment	Graduates Employed in Field	\$20,001 - \$25,000	\$25,001 - \$30,000	\$30,001 - \$35,000	\$35,001 - \$40,000
2022	25	24	0	0	3	9
2023	16	11	0	0	1	3

Calendar Year	Graduates Available for Employment	Graduates Employed in Field	\$40,001 - \$45,000	\$45,001 - \$50,000	\$50,001 - \$55,000	No Salary Information Reported
2022	25	24	5	5	2	0
2023	16	11	4	2	1	0

A list of sources used to substantiate salary disclosures is available from the school. This information can be obtained upon request from the Career Services Department or Campus Director.

Student's Initials:	: Date:	
Initial only after y	you have had sufficient time to read and understand the in	formation.





Cost of Education Program

Total charges for the program for students completing on-time in 2022: \$16,590.50. Additional charges may be incurred if the program is not completed on-time.

Total charges for the program for students completing on-time in 2023: \$16,617.50.	Additional charges may
be incurred if the program is not completed on-time.	

Student's Initials:	Date:	
Initial only after you have	had sufficient time to rea	ed and understand the information.



Federal Student Loan Debt


Calendar	Most recent three	The average amount	The percentage of	The percentage of
Year	year cohort default	of federal student loan	graduates in	enrolled students in
	rate, as reported by	debt of 2022/2023	2022/2023 who took	2022/2023 receiving
	the United State	graduates who took	out federal student	federal student
	Department of	out federal student	loans to pay for this	loans to pay for this
	Education ¹	loans at this institution	program	program
2022	0%	\$5,436.28	68%	71%
2023	0%	\$7,228	88%	85%

¹The percentage of students who defaulted on their federal student loans is called the Cohort Default Rate (CDR). It shows the percentage of this school's students who were more than 270 days (9 months) behind on their federal student loans within three years of when the first payment was due. This is the most recent CDR reported by the U.S. Department of Education for the OPEID of this institution.

This fact sheet is filed with the Bureau for Private Postsecondary Education. Regardless of any information you may have relating to completion rates, placement rates, starting salaries, or license exam passage rates, this fact sheet contains the information as calculated pursuant to state law.

Any questions a student may have regarding this fact sheet that have not been satisfactorily answered by the institution may be directed to the Bureau for Private Postsecondary Education at 1747 N. Market Blvd. Ste 225 Sacramento, CA 95834 or P.O. Box 980818, West Sacramento, CA 95798-0818, www.bppe.ca.gov, toll-free phone number (888) 370-7589 or fax (916) 263-1897.

Student Name – Print		
Student Signature	 Date	
School Official	 Date	





Definitions:

- "Number of Students Who Began the Program" means the number of students who began a program who were scheduled to complete the program within 100% of the published program length within the reporting calendar year and excludes all students who cancelled during the cancellation period.
- "Students Available for Graduation" is the number of students who began the program minus the number of students who have died, been incarcerated, or been called to active military duty.
- "Number of On-time Graduates" is the number of students who completed the program within 100% of the published program length within the reporting calendar year.
- "On-time Completion Rate" is the number of on-time graduates divided by the number of students available for graduation.
- "150% Graduates" is the number of students who completed the program within 150% of the program length (includes on-time graduates).
- "150% Completion Rate" is the number of students who completed the program in the reported calendar year within 150% of the published program length, including on-time graduates, divided by the number of students available for graduation.
- "Graduates Available for Employment" means the number of graduates minus the number of graduates unavailable for employment.
- "Graduates Unavailable for Employment" means the graduates who, after graduation, die, become
 incarcerated, are called to active military duty, are international students that leave the United States or
 do not have a visa allowing employment in the United States, or are continuing their education in an
 accredited or bureau-approved postsecondary institution.
- "Graduates Employed in the Field" means graduates who beginning within six months after a student
 completes the applicable educational program are gainfully employed, whose employment has been
 reported, and for whom the institution has documented verification of employment. For occupations for
 which the state requires passing an examination, the six months period begins after the announcement of
 the examination results for the first examination available after a student completes an applicable
 educational program.
- "Placement Rate Employed in the Field" is calculated by dividing the number of graduates gainfully employed in the field by the number of graduates available for employment.
- "Number of Graduates Taking Exam" is the number of graduates who took the first available exam in the reported calendar year.
- "First Available Exam Date" is the date for the first available exam after a student completed a program.
- "Passage Rate" is calculated by dividing the number of graduates who passed the exam by the number of graduates who took the reported licensing exam.
- "Number Who Passed First Available Exam" is the number of graduates who took and passed the first available licensing exam after completing the program.
- "Salary" is as reported by graduate or graduate's employer.
- "No Salary Information Reported" is the number of graduates for whom, after making reasonable attempts, the school was not able to obtain salary information.



STUDENT'S RIGHT TO CANCEL

- 1. The student has the right to cancel and obtain a refund of charges paid (as described in the Refund Policy section) through attendance at the first class session, or by 11:59PST on the seventh (7th) day after enrollment, whichever is later.
- 2. "Enrollment" as stated in No. 1 above is defined as the execution of an enrollment agreement signed by all required parties.
- 3. To provide all students in the same class with equal time to cancel after beginning the educational program, the College extends the cancellation period and requires that students exercise the right to cancel by by 11:59PST on the seventh (7th) calendar day after their scheduled program start date.
- 4. Students may withdraw from the School at any time after the cancellation period and may receive a pro rata refund as described in the Refund Policy section.
- 5. Cancellation shall occur when the student provides notice of cancellation at the address of their respective campus. This can be communicated by mail, email or hand delivery.
- 6. A cancellation notice, if sent by mail, is effective when deposited in the mail properly addressed with proper postage.
- 7. A cancellation notice need not take any particular form and, however expressed, it is effective if it shows that the student no longer wishes to be bound by the Enrollment Agreement.
- 8. Upon cancellation, if the student has received Federal Student Financial Aid funds, the student is entitled to a refund of monies not paid from Federal Student Financial Aid program funds.





School Performance Fact Sheet Calendar Years 2022 & 2023

Educational Program: Associate of Science in Nursing Program Lengths: 24 months

This program is new, therefore the number of students who graduate, the number who gain employment, and the salaries earned after finishing the program are unknown at this time. Information regarding general salary and placement statistics may be available from government sources or from the institution but is not equivalent to actual performance data. Data for this program is expected to be available for reporting as of 12/1/2026.

On-Time Completion Rates (Graduation Rates)

Includes data for the two calendar years prior to reporting.

Calendar Year	Number of Students Who Began the Program	Students Available for Graduation	Number of On- Time Graduates	On-Time Completion Rate
2022	0	0	0	0
2023	0	0	0	0

Student's Initials:	Date:	
Initial only after y	ou have had sufficient time to read and understand the information	ո.

Students Completing Within 150% of the Published Program Length

Calendar	Number of Students	Students Available	150% Graduates	150% Completion
Year	Who Began the Program	for Graduation		Rate
2022	0	0	0	0
2023	0	0	0	0

Student's Initials:	Date:	
Initial only after yo	have had sufficient time to read and understand the information	n.



Job Placement Rates (includes data for the two calendar years prior to reporting)

Calendar Year	Number of Students Who Began the Program	Number of Graduates	Graduates Available for Employment	Graduates Employed in the Field	Placement Rate % Employed in the Field
2022	0	0	0	0	0
2023	0	0	0	0	0

The following information is available upon request from the Career Services Department or Campus Director: a list of the employment positions determined to be within this program's field of study, and used to calculate job placement rates.





Gainfully Employed Categories (includes data for the two calendar years prior to reporting)

Part-Time vs. Full-Time Employment

Calendar	Graduate Employed in the	Graduates Employed in the Field	Total Graduates
Year	Field 20-29 Hours Per Week	at Least 30 Hours Per Week	Employed in the Field
2022	0	0	0
2023	0	0	0

Single Position vs. Concurrent Aggregated Position

Calendar Year	Graduates Employed in the Field in a Single Position	Graduates Employed in the Field in Concurrent Aggregated Positions	Total Graduates Employed in the Field
2022	0	0	0
2023	0	0	0

Self-Employed / Freelance Position

Calendar Year	Graduates Employed who are Self Employed or Working Freelance	Total Graduates Employed in the Field
2022	0	0
2023	0	0

Institution Employment

Calendar	Graduates Employed in the Field who are Employed by the	Total Graduates
Year	Institution, an Employer Owned by the Institution, or an Employer who Shares Ownership with the Institution	Employed in the Field
2022	0	0
2023	0	0

Student's Initials:	Date:
Jiuuciii 5 iiiiliais.	Date.

Initial only after you have had sufficient time to read and understand the information



<u>License Examination Pass Rates (includes data for the two calendar year prior to reporting)</u>

Calendar Year	Number of Graduates in Calendar Year	Number of Graduates Taking Exam	Number Who Passed First Available Exam	Number Who Failed First Available Exam	Pass Rate
2022	0	0	0	0	0
2023	0	0	0	0	0

	amination passa o collect data fro	_	ailable fro	m the state	e agency a	dministerin	g the examinat
tudent's In	itials:	Date:					
nitial only a	ifter you have ha	nd sufficient tim	e to read a	and unders	stand the i	nformation	ı.
Calendar Year	Graduates Available for Employment	Graduates Employed in Field	\$20,001 - \$25,000	\$35,001 -	\$40,001 - \$45,000	\$45,001 -	No Salary Information Reported
2022	0	0	0	0	0	0	0
2023	0	0	0	0	0	0	0
tudent's In	on request from itials: Ifter you have ha	Date:	·		·		1.
		Cost o	of Educati	ion Progr	am		
_	s for the progran	n for students co	ompleting	_		0. Addition	nal charges may
_	s for the program			on-time in	2023: \$0.0	00. Additio	nal charges ma

incurred if the program is not completed on-time.

Student's Initials:	Date:
---------------------	-------

Initial only after you have had sufficient time to read and understand the information.



Federal Student Loan Debt

Calendar Years	Most recent three year cohort default rate, as reported by the United State Department of Education ¹	The average amount of federal student loan debt of 2022/2023 graduates who took out federal student loans at this institution	The percentage of graduates in 2022/2023 who took out federal student loans to pay for this program	The percentage of enrolled students in 2022/2023 receiving federal student loans to pay for this program
2022	0%	\$0	0%	0%
2023	0%	\$0	0%	0%

¹The percentage of students who defaulted on their federal student loans is called the Cohort Default Rate (CDR). It shows the percentage of this school's students who were more than 270 days (9 months) behind on their federal student loans within three years of when the first payment was due. This is the most recent CDR reported by the U.S. Department of Education for the OPEID of this institution.

This fact sheet is filed with the Bureau for Private Postsecondary Education. Regardless of any information you may have relating to completion rates, placement rates, starting salaries, or license exam passage rates, this fact sheet contains the information as calculated pursuant to state law.

Any questions a student may have regarding this fact sheet that have not been satisfactorily answered by the institution may be directed to the Bureau for Private Postsecondary Education at 1747 N. Market Blvd. Ste 225 Sacramento, CA 95834 or P.O. Box 980818, West Sacramento, CA 95798-0818, www.bppe.ca.gov, toll-free phone number (888) 370-7589 or fax (916) 263-1897.

	<u>_</u>	
Student Name – Print		
Student Signature	Date	
School Official	Date	





Definitions:

- "Number of Students Who Began the Program" means the number of students who began a program
 who were scheduled to complete the program within 100% of the published program length within the
 reporting calendar year and excludes all students who cancelled during the cancellation period.
- "Students Available for Graduation" is the number of students who began the program minus the number of students who have died, been incarcerated, or been called to active military duty.
- "Number of On-time Graduates" is the number of students who completed the program within 100% of the published program length within the reporting calendar year.
- "On-time Completion Rate" is the number of on-time graduates divided by the number of students available for graduation.
- "150% Graduates" is the number of students who completed the program within 150% of the program length (includes on-time graduates).
- "150% Completion Rate" is the number of students who completed the program in the reported calendar year within 150% of the published program length, including on-time graduates, divided by the number of students available for graduation.
- "Graduates Available for Employment" means the number of graduates minus the number of graduates unavailable for employment.
- "Graduates Unavailable for Employment" means the graduates who, after graduation, die, become
 incarcerated, are called to active military duty, are international students that leave the United States or
 do not have a visa allowing employment in the United States, or are continuing their education in an
 accredited or bureau-approved postsecondary institution.
- "Graduates Employed in the Field" means graduates who beginning within six months after a student
 completes the applicable educational program are gainfully employed, whose employment has been
 reported, and for whom the institution has documented verification of employment. For occupations for
 which the state requires passing an examination, the six months period begins after the announcement of
 the examination results for the first examination available after a student completes an applicable
 educational program.
- "Placement Rate Employed in the Field" is calculated by dividing the number of graduates gainfully employed in the field by the number of graduates available for employment.
- "Number of Graduates Taking Exam" is the number of graduates who took the first available exam in the reported calendar year.
- "First Available Exam Date" is the date for the first available exam after a student completed a program.
- "Passage Rate" is calculated by dividing the number of graduates who passed the exam by the number of graduates who took the reported licensing exam.
- "Number Who Passed First Available Exam" is the number of graduates who took and passed the first available licensing exam after completing the program.
- "Salary" is as reported by graduate or graduate's employer.
- "No Salary Information Reported" is the number of graduates for whom, after making reasonable attempts, the school was not able to obtain salary information.



STUDENT'S RIGHT TO CANCEL

- 1. The student has the right to cancel and obtain a refund of charges paid (as described in the Refund Policy section) through attendance at the first class session, or by 11:59PST on the seventh (7th) day after enrollment, whichever is later.
- 2. "Enrollment" as stated in No. 1 above is defined as the execution of an enrollment agreement signed by all required parties.
- 3. To provide all students in the same class with equal time to cancel after beginning the educational program, the College extends the cancellation period and requires that students exercise the right to cancel by by 11:59PST on the seventh (7th) calendar day after their scheduled program start date.
- 4. Students may withdraw from the School at any time after the cancellation period and may receive a pro rata refund as described in the Refund Policy section.
- 5. Cancellation shall occur when the student provides notice of cancellation at the address of their respective campus. This can be communicated by mail, email or hand delivery.
- 6. A cancellation notice, if sent by mail, is effective when deposited in the mail properly addressed with proper postage.
- 7. A cancellation notice need not take any particular form and, however expressed, it is effective if it shows that the student no longer wishes to be bound by the Enrollment Agreement.
- 8. Upon cancellation, if the student has received Federal Student Financial Aid funds, the student is entitled to a refund of monies not paid from Federal Student Financial Aid program funds.



School Performance Fact Sheet Calendar Years 2022 & 2023

Educational Program: Associate of Science, Vocational Nursing **Program Length:** 12 months

On-Time Completion Rates (Graduation Rates)

Includes data for the two calendar years prior to reporting.

Calendar Year	Number of Students Who Began the Program	Students Available for Graduation	Number of On- Time Graduates	On-Time Completion Rate
2022	472	472	312	66%
2023	570	570	381	67%

Student's Initials:	Date:	
Initial only after you have h	nad sufficient time to read and u	inderstand the information.

Students Completing Within 150% of the Published Program Length

Calendar Year	Number of Students Who Began the Program	Students Available for Graduation	150% Graduates	150% Completion Rate
2022	472	472	231	68%
2023	570	570	398	70%

Student's Initials:	Date:
Initial only after you have had	sufficient time to read and understand the information.

Job Placement Rates (includes data for the two calendar years prior to reporting)

Calendar Year	Number of Students Who Began the Program	Number of Graduates	Graduates Available for Employment	Graduates Employed in the Field	Placement Rate % Employed in the Field
2022	472	321	287	195	68%
2023	570	402	379	246	65%

The following information is available upon request from the Career Services Department or Campus Director: a list of the employment positions determined to be within this program's field of study, and used to calculate job placement rates.



Gainfully Employed Categories (includes data for the two calendar years prior to reporting)

Part-Time vs. Full-Time Employment

Calendar Year	Graduates Employed in the Field 20-29 Hours Per Week	Graduates Employed in the Field at Least 30 Hours Per Week	Total Graduates Employed in the Field
2022	16	179	195
2023	21	225	246

Single Position vs. Concurrent Aggregated Position

Calendar Year	Graduates Employed in the Field in a Single Position	Graduates Employed in the Field in Concurrent Aggregated Positions	Total Graduates Employed in the Field
2022	195	0	195
2023	246	0	246

Self-Employed / Freelance Position

Calendar	Graduates Employed who are Self Employed	Total Graduates Employed in the
Year	or Working Freelance	Field
2022	0	195
2023	0	246

Institution Employment

Calendar Year	Graduates Employed in the Field who are Employed by the Institution, an Employer Owned by the Institution, or an Employer who Shares Ownership with the Institution	Total Graduates Employed in the Field
2022	0	195
2023	2	246

Student's Initials:	 Date:	

Initial only after you have had sufficient time to read and understand the information



License Examination Pass Rates (includes data for the two calendar year prior to reporting)

Calendar Year	Number of Graduates in Calendar Year	Number of Graduates Taking Exam	Number Who Passed First Available Exam	Number Who Failed First Available Exam	Pass Rate
2022	**	**	**	**	**
2023	**	**	**	**	**

^{**}This is a post-licensure nursing program.

Student's Initials:	Date:
Initial only after you have had suffi	cient time to read and understand the information.

Salary and Wage Information (includes data for the two calendar years prior to reporting)

Calendar Year	Graduates Available for Employment	Graduates Employed in Field	\$35,001 - \$40,000	\$40,001 - \$45,000	\$45,001 - \$50,000	\$50,001 - \$55,000	\$55,001 - \$60,000
2022	287	195	0	0	1	4	7
2023	379	246	0	0	0	2	12

Calendar Year	Graduates Available for Employment	Graduates Employed in Field	\$60,001 - \$65,000	\$65,001 - \$70,000	\$70,001 - \$75,000	\$75,001 - \$80,000	\$80,001 - \$85,000
2022	287	195	20	19	38	22	19
2023	379	246	12	20	24	26	33

Calendar Year	Graduates Available for Employment	Graduates Employed in Field	\$85,001 - \$90,000	\$90,001 - \$95,000	\$95,001 - \$100,000	\$100,001 - +	No Salary Information Reported
2022	287	195	18	10	6	14	17
2023	379	246	33	18	18	23	25

A list of sources used to substantiate salary disclosures is available from the school. This information can be obtained upon request from the Career Services Department or Campus Director.

Student's Initials:	Date:
---------------------	-------

Initial only after you have had sufficient time to read and understand the information.



Cost of Education Program

Total charges for the program for students completing on-time in 2022: \$18,961.50. Additional charges may be incurred if the program is not completed on-time.

Total charges for the program for students completing on-time	e in 2023: \$17,781.00.	Additional charges may
be incurred if the program is not completed on-time.		

Student's Initials:	Date:	
Initial only after you have had su	ufficient time	to read and understand the information.



Federal Student Loan Debt

Calendar	Most recent	The average	The percentage	The percentage
Year	three year	amount of federal	of graduates in	of enrolled
	cohort default	student loan debt	2022/2023 who	students in
	rate, as	of 2022/2023	took out	2022/2023
	reported by the	graduates who took	federal student	receiving
	United State	out federal student	loans to pay for	federal student
	Department of	loans at this	this program	loans to pay for
	Education ¹	institution		this program
2022	0%	\$9,166	85%	78%
2023	0%			

¹The percentage of students who defaulted on their federal student loans is called the Cohort Default Rate (CDR). It shows the percentage of this school's students who were more than 270 days (9 months) behind on their federal student loans within three years of when the first payment was due. This is the most recent CDR reported by the U.S. Department of Education for the OPEID of this institution.

This fact sheet is filed with the Bureau for Private Postsecondary Education. Regardless of any information you may have relating to completion rates, placement rates, starting salaries, or license exam passage rates, this fact sheet contains the information as calculated pursuant to state law.

Any questions a student may have regarding this fact sheet that have not been satisfactorily answered by the institution may be directed to the Bureau for Private Postsecondary Education at 1747 N. Market Blvd. Ste 225 Sacramento, CA 95834 or P.O. Box 980818, West Sacramento, CA 95798-0818, www.bppe.ca.gov, toll-free phone number (888) 370-7589 or fax (916) 263-1897.

Student Name – Print		
Student Signature	Date	
School Official	 Date	



Definitions:

- "Number of Students Who Began the Program" means the number of students who began a program who were scheduled to complete the program within 100% of the published program length within the reporting calendar year and excludes all students who cancelled during the cancellation period.
- "Students Available for Graduation" is the number of students who began the program minus the number
 of students who have died, been incarcerated, or been called to active military duty.
- "Number of On-time Graduates" is the number of students who completed the program within 100% of the published program length within the reporting calendar year.
- "On-time Completion Rate" is the number of on-time graduates divided by the number of students available for graduation.
- "150% Graduates" is the number of students who completed the program within 150% of the program length (includes on-time graduates).
- "150% Completion Rate" is the number of students who completed the program in the reported calendar year within 150% of the published program length, including on-time graduates, divided by the number of students available for graduation.
- "Graduates Available for Employment" means the number of graduates minus the number of graduates unavailable for employment.
- "Graduates Unavailable for Employment" means the graduates who, after graduation, die, become
 incarcerated, are called to active military duty, are international students that leave the United States or
 do not have a visa allowing employment in the United States, or are continuing their education in an
 accredited or bureau-approved postsecondary institution.
- "Graduates Employed in the Field" means graduates who beginning within six months after a student
 completes the applicable educational program are gainfully employed, whose employment has been
 reported, and for whom the institution has documented verification of employment. For occupations for
 which the state requires passing an examination, the six months period begins after the announcement of
 the examination results for the first examination available after a student completes an applicable
 educational program.
- "Placement Rate Employed in the Field" is calculated by dividing the number of graduates gainfully employed in the field by the number of graduates available for employment.
- "Number of Graduates Taking Exam" is the number of graduates who took the first available exam in the reported calendar year.
- "First Available Exam Date" is the date for the first available exam after a student completed a program.
- "Passage Rate" is calculated by dividing the number of graduates who passed the exam by the number of graduates who took the reported licensing exam.
- "Number Who Passed First Available Exam" is the number of graduates who took and passed the first available licensing exam after completing the program.
- "Salary" is as reported by graduate or graduate's employer.
- "No Salary Information Reported" is the number of graduates for whom, after making reasonable attempts, the school was not able to obtain salary information.



STUDENT'S RIGHT TO CANCEL

- 1. The student has the right to cancel and obtain a refund of charges paid (as described in the Refund Policy section) through attendance at the first class session, or by 11:59PST on the seventh (7th) day after enrollment, whichever is later.
- 2. "Enrollment" as stated in No. 1 above is defined as the execution of an enrollment agreement signed by all required parties.
- 3. To provide all students in the same class with equal time to cancel after beginning the educational program, the College extends the cancellation period and requires that students exercise the right to cancel by by 11:59PST on the seventh (7th) calendar day after their scheduled program start date.
- 4. Students may withdraw from the School at any time after the cancellation period and may receive a pro rata refund as described in the Refund Policy section.
- 5. Cancellation shall occur when the student provides notice of cancellation at the address of their respective campus. This can be communicated by mail, email or hand delivery.
- 6. A cancellation notice, if sent by mail, is effective when deposited in the mail properly addressed with proper postage.
- 7. A cancellation notice need not take any particular form and, however expressed, it is effective if it shows that the student no longer wishes to be bound by the Enrollment Agreement.
- 8. Upon cancellation, if the student has received Federal Student Financial Aid funds, the student is entitled to a refund of monies not paid from Federal Student Financial Aid program funds.



School Performance Fact Sheet Calendar Years 2022 & 2023

Educational Program: Bachelor of Science in Nursing Program Lengths: 36 months

On-Time Completion Rates (Graduation Rates)

Includes data for the two calendar years prior to reporting.

Calendar	Number of Students	Students Available	Number of On-	On-Time
Year	Who Began the Program	for Graduation	Time Graduates	Completion Rate
2022	160	160	112	70%
2023	123	123	67	55%

Student's Initials:	Date:
Initial only after you have had suffi	cient time to read and understand the information.

Students Completing Within 150% of the Published Program Length

Calendar	Number of Students	Students Available	150% Graduates	150% Completion
Year	Who Began the Program	for Graduation		Rate
2022	160	160	146	91%
2023	123	123	95	77%

Student's Initials:	Date:
Initial only after you have had suffici	ent time to read and understand the information.

Job Placement Rates (includes data for the two calendar years prior to reporting)

Calendar Year	Number of Students Who Began the Program	Number of Graduates	Graduates Available for Employment	Graduates Employed in the Field	Placement Rate % Employed in the Field
2022	160	146	146	29	20%
2023	123	95	95	49	52%

The following information is available upon request from the Career Services Department or Campus Director: a list of the employment positions determined to be within this program's field of study, and used to calculate job placement rates.



Gainfully Employed Categories (includes data for the two calendar years prior to reporting)

Part-Time vs. Full-Time Employment

Calendar Year	Graduate Employed in the Field 20-29 Hours Per Week	• • • • • • • • • • • • • • • • • • • •	
2022	1	28	29
2023	1	48	49

Single Position vs. Concurrent Aggregated Position

Calendar Year	Graduates Employed in the Field in a Single Position	Graduates Employed in the Field in Concurrent Aggregated Positions	Total Graduates Employed in the Field
2022	29	0	29
2023	49	0	48

Self-Employed / Freelance Position

Calendar	Graduates Employed who are Self Employed	Total Graduates Employed in the
Year	or Working Freelance	Field
2022	0	29
2023	0	49

Institution Employment

Calendar	Graduates Employed in the Field who are Employed by the	Total Graduates
Year	Institution, an Employer Owned by the Institution, or an	Employed in the
	Employer who Shares Ownership with the Institution	Field
2022	0	29
2023	0	49

Student's Initials:	Date:	

Initial only after you have had sufficient time to read and understand the information



<u>License Examination Pass Rates (includes data for the two calendar year prior to reporting)</u>

Calendar Year	Number of Graduates in Calendar Year	Number of Graduates Taking Exam	Number Who Passed First Available Exam	Number Who Failed First Available Exam	Pass Rate
2022	146	146	141	5	97%
2023	95	97	89	8	92%

Licensure examination passage data is not available from the state agency administering the examination. We are unable to collect data from 0 graduates.

Student's Initials:	Date:	
Initial only after you h	nave had sufficient time to read	and understand the information.

Salary and Wage Information (includes data for the two calendar years prior to reporting)

Calendar	Graduates Available for	Graduates Employed in	\$60,000	\$65,000 -	\$70,001 -	\$75,001 -	\$80,001	\$85,001 -
Year	Employment	Field	\$65,001	\$70,001	\$75,000	\$80,000	\$85,000	\$90,000
2022	146	29	1	0	0	0	0	0
2023								

Calendar Year	Graduates Available for	Graduates Employed in	\$85,001	\$90,001 -	\$95,001 -	\$100,001 -	No Salary Information
rear	Employment	Field	\$90,000	\$95,000	\$100,000	+	Reported
2022	146	29	0	1	1	26	0

A list of sources used to substantiate salary disclosures is available from the school. This information can be obtained upon request from the Career Services Department or Campus Director.

Student's Initials:	Date:	
Initial only after you have	had sufficient time to read a	nd understand the information.



Cost of Education Program

Total charges for the program for students completing on-time in 2022: \$143,392.00. Additional charges may be incurred if the program is not completed on-time.

Total charges for the progr be incurred if the program	•	ting on-time in 2023: \$143,502.50. ne.	Additional charges may
Student's Initials:	Date:		
Initial only after you have	had sufficient time to re	ead and understand the information	on.



Federal Student Loan Debt

Calendar Years	Most recent three year cohort default rate, as reported by the United State Department of Education ¹	The average amount of federal student loan debt of 2022/2022 graduates who took out federal student loans at this institution	The percentage of graduates in 2022/2022 who took out federal student loans to pay for this program	The percentage of enrolled students in 2022/2022 receiving federal student loans to pay for this program
2022	0%	\$33,957	94%	92%
2023	0%	\$		

¹The percentage of students who defaulted on their federal student loans is called the Cohort Default Rate (CDR). It shows the percentage of this school's students who were more than 270 days (9 months) behind on their federal student loans within three years of when the first payment was due. This is the most recent CDR reported by the U.S. Department of Education for the OPEID of this institution.

This fact sheet is filed with the Bureau for Private Postsecondary Education. Regardless of any information you may have relating to completion rates, placement rates, starting salaries, or license exam passage rates, this fact sheet contains the information as calculated pursuant to state law.

Any questions a student may have regarding this fact sheet that have not been satisfactorily answered by the institution may be directed to the Bureau for Private Postsecondary Education at 1747 N. Market Blvd. Ste 225 Sacramento, CA 95834 or P.O. Box 980818, West Sacramento, CA 95798-0818, www.bppe.ca.gov, toll-free phone number (888) 370-7589 or fax (916) 263-1897.

Student Name – Print	-	
Student Signature	 Date	
School Official	 Date	



Definitions:

- "Number of Students Who Began the Program" means the number of students who began a program who were scheduled to complete the program within 100% of the published program length within the reporting calendar year and excludes all students who cancelled during the cancellation period.
- "Students Available for Graduation" is the number of students who began the program minus the number
 of students who have died, been incarcerated, or been called to active military duty.
- "Number of On-time Graduates" is the number of students who completed the program within 100% of the published program length within the reporting calendar year.
- "On-time Completion Rate" is the number of on-time graduates divided by the number of students available for graduation.
- "150% Graduates" is the number of students who completed the program within 150% of the program length (includes on-time graduates).
- "150% Completion Rate" is the number of students who completed the program in the reported calendar year within 150% of the published program length, including on-time graduates, divided by the number of students available for graduation.
- "Graduates Available for Employment" means the number of graduates minus the number of graduates unavailable for employment.
- "Graduates Unavailable for Employment" means the graduates who, after graduation, die, become
 incarcerated, are called to active military duty, are international students that leave the United States or
 do not have a visa allowing employment in the United States, or are continuing their education in an
 accredited or bureau-approved postsecondary institution.
- "Graduates Employed in the Field" means graduates who beginning within six months after a student
 completes the applicable educational program are gainfully employed, whose employment has been
 reported, and for whom the institution has documented verification of employment. For occupations for
 which the state requires passing an examination, the six months period begins after the announcement of
 the examination results for the first examination available after a student completes an applicable
 educational program.
- "Placement Rate Employed in the Field" is calculated by dividing the number of graduates gainfully employed in the field by the number of graduates available for employment.
- "Number of Graduates Taking Exam" is the number of graduates who took the first available exam in the reported calendar year.
- "First Available Exam Date" is the date for the first available exam after a student completed a program.
- "Passage Rate" is calculated by dividing the number of graduates who passed the exam by the number of graduates who took the reported licensing exam.
- "Number Who Passed First Available Exam" is the number of graduates who took and passed the first available licensing exam after completing the program.
- "Salary" is as reported by graduate or graduate's employer.
- "No Salary Information Reported" is the number of graduates for whom, after making reasonable attempts, the school was not able to obtain salary information.

STUDENT'S RIGHT TO CANCEL

- 1. The student has the right to cancel and obtain a refund of charges paid (as described in the Refund Policy section) through attendance at the first class session, or by 11:59PST on the seventh (7th) day after enrollment, whichever is later.
- 2. "Enrollment" as stated in No. 1 above is defined as the execution of an enrollment agreement signed by all required parties.
- 3. To provide all students in the same class with equal time to cancel after beginning the educational program, the College extends the cancellation period and requires that students exercise the right to cancel by by 11:59PST on the seventh (7th) calendar day after their scheduled program start date.
- 4. Students may withdraw from the School at any time after the cancellation period and may receive a pro rata refund as described in the Refund Policy section.
- 5. Cancellation shall occur when the student provides notice of cancellation at the address of their respective campus. This can be communicated by mail, email or hand delivery.
- 6. A cancellation notice, if sent by mail, is effective when deposited in the mail properly addressed with proper postage.
- 7. A cancellation notice need not take any particular form and, however expressed, it is effective if it shows that the student no longer wishes to be bound by the Enrollment Agreement.
- 8. Upon cancellation, if the student has received Federal Student Financial Aid funds, the student is entitled to a refund of monies not paid from Federal Student Financial Aid program funds.

School Performance Fact Sheet Calendar Years 2022 & 2023

Educational Program: Medical Assisting **Program Length:** 9 months

On-Time Completion Rates (Graduation Rates)

Includes data for the two calendar years prior to reporting.

Calendar	Number of Students	Students Available	Number of On-	On-Time
Year	Who Began the Program	for Graduation	Time Graduates	Completion Rate
2022	86	86	55	64%
2023	131	131	60	46%

Student's Initials:	Date:
Initial only after you have had suffici	ient time to read and understand the information.

Students Completing Within 150% of the Published Program Length

Calendar	Number of Students	Students Available	150% Graduates	150% Completion
Year	Who Began the Program	for Graduation		Rate
2022	86	86	69	80%
2023	131	131	65	50%

Student's Initials:	Date:	-
Initial only after you	a have had sufficient time to read and unde	rstand the information.

Job Placement Rates (includes data for the two calendar years prior to reporting)

Calendar Year	Number of Students Who Began the Program	Number of Graduates	Graduates Available for Employment	Graduates Employed in the Field	Placement Rate % Employed in the Field
2022	86	70	69	55	80%
2023	131	65	65	48	74%

The following information is available upon request from the Career Services Department or Campus Director: a list of the employment positions determined to be within this program's field of study, and used to calculate job placement rates.



Ctudont's Initials.

Gainfully Employed Categories (includes data for the two calendar years prior to reporting)

Part-Time vs. Full-Time Employment

Calendar Year	Graduates Employed in the Field 20-29 Hours Per Week	Graduates Employed in the Field at Least 30 Hours Per Week	Total Graduates Employed in the Field
2022	2	53	55
2023	0	48	48

Single Position vs. Concurrent Aggregated Position

Calendar Year	Graduates Employed in the Field in a Single Position	Graduates Employed in the Field in Concurrent Aggregated Positions	Total Graduates Employed in the Field
2022	55	0	55
2023	48	0	48

Self-Employed / Freelance Position

Calendar	Graduates Employed who are Self Employed	Total Graduates Employed in the
Year	or Working Freelance	Field
2022	0	55
2023	0	48

Institution Employment

Calendar	Graduates Employed in the Field who are Employed by the	Total Graduates
Year	Institution, an Employer Owned by the Institution, or an	Employed in the
	Employer who Shares Ownership with the Institution	Field
2022	0	55
2023	0	48

Student's initials: _	Date:	
Initial only after vo	ou have had sufficient time t	o read and understand the information



License Examination Pass Rates (includes data for the two calendar year prior to reporting)

Calendar Year	Number of Graduates in Calendar Year	Number of Graduates Taking Exam	Number Who Passed First Available Exam	Number Who Failed First Available Exam	Pass Rate
2022	**	**	**	**	**
2023	**	**	**	**	**

^{**}This program does not lead to employment requiring licensure.

Student's Initials:	Date:	<u> </u>
Initial only after you	have had sufficient time to read and un	derstand the information

Salary and Wage Information (includes data for the two calendar years prior to reporting)

Calendar Year	Graduates Available for Employment	Graduates Employed in Field	\$25,001 - \$30,000	\$30,001 - \$35,000	\$35,001 - \$40,000	\$40,001 - \$45,000	\$45,001 - \$50,000
2022	69	55	0	0	19	12	15
2023	65	48	0	0	1	9	26

Calendar Year	Graduates Available for Employment	Graduates Employed in Field	\$50,001 - \$55,000	\$55,001 - \$60,000	\$60,001 - \$65,000	No Salary Information Reported
2022	69	55	6	2	1	0
2023	65	48	2	7	2	1

A list of sources used to substantiate salary disclosures is available from the school. This information can be obtained upon request from the Career Services Department or Campus Director.

Student's Initials:	Date:	
Initial only after you have h	and sufficient time to read	l and understand the information



Cost of Education Program

Total charges for the program for students completing on-time in 2022: \$14,403.00. Additional charges may be incurred if the program is not completed on-time.

Total charges for the program for students completing on-time in 2022: \$14,377.00. Additional charges may be incurred if the program is not completed on-time.

Student's Initia	s:	Date:	
Initial only afte	you have had suffici	ent time to read an	d understand the information.



Federal Student Loan Debt

Calendar Year	Most recent three year cohort default rate, as reported by the United State Department of Education ¹	The average amount of federal student loan debt of 2022/2023 graduates who took out federal student loans at this	The percentage of graduates in 2022/2023 who took out federal student loans to pay for	The percentage of enrolled students in 2022/2023 receiving federal student loans to pay for this program
		institution	this program	
2022	0%	\$4,789	67%	62%
2023	0%	\$5,596	79%	47%

¹The percentage of students who defaulted on their federal student loans is called the Cohort Default Rate (CDR). It shows the percentage of this school's students who were more than 270 days (9 months) behind on their federal student loans within three years of when the first payment was due. This is the most recent CDR reported by the U.S. Department of Education for the OPEID of this institution.

This fact sheet is filed with the Bureau for Private Postsecondary Education. Regardless of any information you may have relating to completion rates, placement rates, starting salaries, or license exam passage rates, this fact sheet contains the information as calculated pursuant to state law.

Any questions a student may have regarding this fact sheet that have not been satisfactorily answered by the institution may be directed to the Bureau for Private Postsecondary Education at 1747 N. Market Blvd. Ste 225 Sacramento, CA 95834 or P.O. Box 980818, West Sacramento, CA 95798-0818, www.bppe.ca.gov, toll-free phone number (888) 370-7589 or fax (916) 263-1897.

Student Name – Print	-	
Student Signature	Date	
School Official	 Date	



Definitions:

- "Number of Students Who Began the Program" means the number of students who began a program who were scheduled to complete the program within 100% of the published program length within the reporting calendar year and excludes all students who cancelled during the cancellation period.
- "Students Available for Graduation" is the number of students who began the program minus the number
 of students who have died, been incarcerated, or been called to active military duty.
- "Number of On-time Graduates" is the number of students who completed the program within 100% of the published program length within the reporting calendar year.
- "On-time Completion Rate" is the number of on-time graduates divided by the number of students available for graduation.
- "150% Graduates" is the number of students who completed the program within 150% of the program length (includes on-time graduates).
- "150% Completion Rate" is the number of students who completed the program in the reported calendar year within 150% of the published program length, including on-time graduates, divided by the number of students available for graduation.
- "Graduates Available for Employment" means the number of graduates minus the number of graduates unavailable for employment.
- "Graduates Unavailable for Employment" means the graduates who, after graduation, die, become
 incarcerated, are called to active military duty, are international students that leave the United States or
 do not have a visa allowing employment in the United States, or are continuing their education in an
 accredited or bureau-approved postsecondary institution.
- "Graduates Employed in the Field" means graduates who beginning within six months after a student
 completes the applicable educational program are gainfully employed, whose employment has been
 reported, and for whom the institution has documented verification of employment. For occupations for
 which the state requires passing an examination, the six months period begins after the announcement of
 the examination results for the first examination available after a student completes an applicable
 educational program.
- "Placement Rate Employed in the Field" is calculated by dividing the number of graduates gainfully employed in the field by the number of graduates available for employment.
- "Number of Graduates Taking Exam" is the number of graduates who took the first available exam in the reported calendar year.
- "First Available Exam Date" is the date for the first available exam after a student completed a program.
- "Passage Rate" is calculated by dividing the number of graduates who passed the exam by the number of graduates who took the reported licensing exam.
- "Number Who Passed First Available Exam" is the number of graduates who took and passed the first available licensing exam after completing the program.
- "Salary" is as reported by graduate or graduate's employer.
- "No Salary Information Reported" is the number of graduates for whom, after making reasonable attempts, the school was not able to obtain salary information.



STUDENT'S RIGHT TO CANCEL

- 1. The student has the right to cancel and obtain a refund of charges paid (as described in the Refund Policy section) through attendance at the first class session, or by 11:59PST on the seventh (7th) day after enrollment, whichever is later.
- 2. "Enrollment" as stated in No. 1 above is defined as the execution of an enrollment agreement signed by all required parties.
- 3. To provide all students in the same class with equal time to cancel after beginning the educational program, the College extends the cancellation period and requires that students exercise the right to cancel by 11:59PST on the seventh (7th) calendar day after their scheduled program start date.
- 4. Students may withdraw from the School at any time after the cancellation period and may receive a pro rata refund as described in the Refund Policy section.
- 5. Cancellation shall occur when the student provides notice of cancellation at the address of their respective campus. This can be communicated by mail, email or hand delivery.
- 6. A cancellation notice, if sent by mail, is effective when deposited in the mail properly addressed with proper postage.
- 7. A cancellation notice need not take any particular form and, however expressed, it is effective if it shows that the student no longer wishes to be bound by the Enrollment Agreement.
- 8. Upon cancellation, if the student has received Federal Student Financial Aid funds, the student is entitled to a refund of monies not paid from Federal Student Financial Aid program funds.



School Performance Fact Sheet Calendar Years 2022 & 2023

Educational Program: Medical Office Administration Program Length: 9 months

On-Time Completion Rates (Graduation Rates)

Includes data for the two calendar years prior to reporting.

Calendar	Number of Students	Students Available Number of On-		On-Time
Year	Who Began the Program	for Graduation	Time Graduates	Completion Rate
2022	6	6	1	17%
2023	14	14	5	36%

Student's Initials:	Date:	
Initial only after you have had	sufficient time to	read and understand the information

Students Completing Within 150% of the Published Program Length

Calendar	Number of Students	Students Available	150% Graduates	150% Completion
Year	Who Began the Program	for Graduation		Rate
2022	6	6	1	17%
2023	14	14	5	36%

Student's Initials:	Date:	
Initial only after you l	have had sufficient time to read	and understand the information.

Job Placement Rates (includes data for the two calendar years prior to reporting)

Calendar Year	Number of Students Who Began the Program	Number of Graduates	Graduates Available for Employment	Graduates Employed in the Field	Placement Rate % Employed in the Field
2022	6	1	1	1	100%
2023	14	6	6	6	100%

The following information is available upon request from the Career Services Department or Campus Director: a list of the employment positions determined to be within this program's field of study, and used to calculate job placement rates.



Gainfully Employed Categories (includes data for the two calendar years prior to reporting)

Part-Time vs. Full-Time Employment

Calendar Year	Graduate Employed in the Field 20-29 Hours Per Week	Graduates Employed in the Field at Least 30 Hours Per Week	Total Graduates Employed in the Field
2022	0	1	1
2023	0	6	6

Single Position vs. Concurrent Aggregated Position

Calendar Year	Graduates Employed in the Field in a Single Position	Graduates Employed in the Field in Concurrent Aggregated Positions	Total Graduates Employed in the Field
2022	1	0	1
2023	6	0	6

Self-Employed / Freelance Position

Calendar Year	Graduates Employed who are Self Employed or Working Freelance	Total Graduates Employed in the Field	
2022	0	1	
2023	0	6	

Institution Employment

Calendar	Graduates Employed in the Field who are Employed by the	Total Graduates
Year	Institution, an Employer Owned by the Institution, or an	Employed in the
	Employer who Shares Ownership with the Institution	Field
2022	0	1
2023	0	6

Student's Initials:	Date:	

Initial only after you have had sufficient time to read and understand the information



License Examination Pass Rates (includes data for the two calendar year prior to reporting)

Calendar Year	Number of Graduates in Calendar Year	Number of Graduates Taking Exam	Number Who Passed First Available Exam	Number Who Failed First Available Exam	Pass Rate
2022	**	**	**	**	**
2023	**	**	**	**	**

^{**}This program does not lead to employment requiring licensure.

Student's Initials:	Date:	
Initial only after you have had s	ufficient time to read and understand the information.	

Salary and Wage Information (includes data for the two calendar years prior to reporting)

Calendar Year	Graduates Available for Employment	Graduates Employed in Field	\$30,001 - \$35,000	\$35,001 - \$40,000	\$40,001 - \$45,000
2022	1	1	0	1	0
2023	6	6	1	0	3

Calendar Year	Graduates Available for Employment	Graduates Employed in Field	\$45,001 - \$50,000	\$50,001 - \$55,000	\$55,001 - \$60,000
2022	1	1	0	1	0
2023	6	6	1	0	1

A list of sources used to substantiate salary disclosures is available from the school. This information can be obtained upon request from the Career Services Department or Campus Director.

Student's Ini	tials:	 	Date	:	 		
	_	 _	 _	_			_

Initial only after you have had sufficient time to read and understand the information.



Cost of Education Program

Total charges for the program for students completing on-time in 2022: \$13,720.00. Additional charges may be incurred if the program is not completed on-time.

Total charges for the prog be incurred if the program	•	•	\$13,557.00.	Additional charges may
Student's Initials:	Date:			

Initial only after you have had sufficient time to read and understand the information.



Federal Student Loan Debt

Calendar	Most recent	The average amount	The percentage	The percentage of
Year	three year cohort	of federal student	of graduates in	enrolled students
	default rate, as	loan debt of	2022/2023 who	in 2022/2023
	reported by the	2022/2023 graduates	took out federal	receiving federal
	United State	who took out federal	student loans to	student loans to
	Department of	student loans at this	pay for this	pay for this
	Education ¹	institution	program	program
2022	0%	\$9,500	100%	83%
2023	0%	\$7,098	100%	79%

¹The percentage of students who defaulted on their federal student loans is called the Cohort Default Rate (CDR). It shows the percentage of this school's students who were more than 270 days (9 months) behind on their federal student loans within three years of when the first payment was due. This is the most recent CDR reported by the U.S. Department of Education for the OPEID of this institution.

This fact sheet is filed with the Bureau for Private Postsecondary Education. Regardless of any information you may have relating to completion rates, placement rates, starting salaries, or license exam passage rates, this fact sheet contains the information as calculated pursuant to state law.

Any questions a student may have regarding this fact sheet that have not been satisfactorily answered by the institution may be directed to the Bureau for Private Postsecondary Education at 1747 N. Market Blvd. Ste 225 Sacramento, CA 95834 or P.O. Box 980818, West Sacramento, CA 95798-0818, www.bppe.ca.gov, toll-free phone number (888) 370-7589 or fax (916) 263-1897.

Student Name – Print	_	
Student Signature	Date	
School Official		



Definitions:

- "Number of Students Who Began the Program" means the number of students who began a program who were scheduled to complete the program within 100% of the published program length within the reporting calendar year and excludes all students who cancelled during the cancellation period.
- "Students Available for Graduation" is the number of students who began the program minus the number
 of students who have died, been incarcerated, or been called to active military duty.
- "Number of On-time Graduates" is the number of students who completed the program within 100% of the published program length within the reporting calendar year.
- "On-time Completion Rate" is the number of on-time graduates divided by the number of students available for graduation.
- "150% Graduates" is the number of students who completed the program within 150% of the program length (includes on-time graduates).
- "150% Completion Rate" is the number of students who completed the program in the reported calendar year within 150% of the published program length, including on-time graduates, divided by the number of students available for graduation.
- "Graduates Available for Employment" means the number of graduates minus the number of graduates unavailable for employment.
- "Graduates Unavailable for Employment" means the graduates who, after graduation, die, become
 incarcerated, are called to active military duty, are international students that leave the United States or
 do not have a visa allowing employment in the United States, or are continuing their education in an
 accredited or bureau-approved postsecondary institution.
- "Graduates Employed in the Field" means graduates who beginning within six months after a student
 completes the applicable educational program are gainfully employed, whose employment has been
 reported, and for whom the institution has documented verification of employment. For occupations for
 which the state requires passing an examination, the six months period begins after the announcement of
 the examination results for the first examination available after a student completes an applicable
 educational program.
- "Placement Rate Employed in the Field" is calculated by dividing the number of graduates gainfully employed in the field by the number of graduates available for employment.
- "Number of Graduates Taking Exam" is the number of graduates who took the first available exam in the reported calendar year.
- "First Available Exam Date" is the date for the first available exam after a student completed a program.
- "Passage Rate" is calculated by dividing the number of graduates who passed the exam by the number of graduates who took the reported licensing exam.
- "Number Who Passed First Available Exam" is the number of graduates who took and passed the first available licensing exam after completing the program.
- "Salary" is as reported by graduate or graduate's employer.
- "No Salary Information Reported" is the number of graduates for whom, after making reasonable attempts, the school was not able to obtain salary information.



STUDENT'S RIGHT TO CANCEL

- 1. The student has the right to cancel and obtain a refund of charges paid (as described in the Refund Policy section) through attendance at the first class session, or by 11:59PST on the seventh (7th) day after enrollment, whichever is later.
- 2. "Enrollment" as stated in No. 1 above is defined as the execution of an enrollment agreement signed by all required parties.
- 3. To provide all students in the same class with equal time to cancel after beginning the educational program, the College extends the cancellation period and requires that students exercise the right to cancel by 11:59PST on the seventh (7th) calendar day after their scheduled program start date.
- 4. Students may withdraw from the School at any time after the cancellation period and may receive a pro rata refund as described in the Refund Policy section.
- 5. Cancellation shall occur when the student provides notice of cancellation at the address of their respective campus. This can be communicated by mail, email or hand delivery.
- 6. A cancellation notice, if sent by mail, is effective when deposited in the mail properly addressed with proper postage.
- 7. A cancellation notice need not take any particular form and, however expressed, it is effective if it shows that the student no longer wishes to be bound by the Enrollment Agreement.
- 8. Upon cancellation, if the student has received Federal Student Financial Aid funds, the student is entitled to a refund of monies not paid from Federal Student Financial Aid program funds.



School Performance Fact Sheet Calendar Years 2022 & 2023

Educational Program: Vocational Nursing Program Lengths: 1620 Hours

On-Time Completion Rates (Graduation Rates)

Includes data for the two calendar years prior to reporting.

Calendar Year	Number of Students Who Began the Program	Students Available for Graduation	Number of On- Time Graduates	On-Time Completion Rate
2022	344	344	214	62%
2023	331	331	247	75%

i Cai	Wild began the Plugrain	ioi Graduation	Tille Graduates	Completion Rate
2022	344	344	214	62%
2023	331	331	247	75%

Student's Initials:	 Date:	

Initial only after you have had sufficient time to read and understand the information.

Students Completing Within 150% of the Published Program Length

Calendar Year	Number of Students Who Began the Program	Students Available for Graduation	150% Graduates	150% Completion Rate
2022	344	344	234	68%
2023	331	331	255	77%

Student's Initials:	Date:
Staatit 3 iiitiais.	Date.

Initial only after you have had sufficient time to read and understand the information.

Job Placement Rates (includes data for the two calendar years prior to reporting)

Calendar Year	Number of Students Who Began the Program	Number of Graduates	Graduates Available for Employment	Graduates Employed in the Field	Placement Rate % Employed in the Field
2022	344	244	241	115	48%
2023	331	265	257	174	68%

The following information is available upon request from the Career Services Department or Campus Director: a list of the employment positions determined to be within this program's field of study, and used to calculate job placement rates.



Gainfully Employed Categories (includes data for the two calendar years prior to reporting)

Part-Time vs. Full-Time Employment

Calendar Year	Graduate Employed in the Field 20-29 Hours Per Week	Graduates Employed in the Field at Least 30 Hours Per Week	Total Graduates Employed in the Field
2022	6	109	115
2023	8	166	174

Single Position vs. Concurrent Aggregated Position

Calendar Year	Graduates Employed in the Field in a Single Position	Graduates Employed in the Field in Concurrent Aggregated Positions	Total Graduates Employed in the Field
2022	115	0	115
2023	174	0	174

Self-Employed / Freelance Position

Calendar	Graduates Employed who are Self Employed	Total Graduates Employed in the
Year	or Working Freelance	Field
2022	0	115
2023	0	174

Institution Employment

Calendar Year	Graduates Employed in the Field who are Employed by the Institution, an Employer Owned by the Institution, or an Employer who Shares Ownership with the Institution	Total Graduates Employed in the Field
2022	0	115
2023	0	174

Student's Initials:	Date:

Initial only after you have had sufficient time to read and understand the information



License Examination Pass Rates (includes data for the two calendar year prior to reporting)

Calendar Year	Number of Graduates in Calendar Year	Number of Graduates Taking Exam	Number Who Passed First Available Exam	Number Who Failed First Available Exam	Pass Rate
2022	244	223	198	25	89%
2023	265	255	239	16	94%

Licensure examination passage data is not available from the state agency administering the examination. We are unable to collect data from 10 graduates.

Student's Initials:	Date:	
Initial only after you have h	sufficient time to read and understand the inform	nation



Salary and Wage Information (includes data for the two calendar years prior to reporting)

Calendar	Graduates	Graduates	\$40,001	\$45,001	\$50,001	\$55,001	\$60,001
Year	Available for	Employed in	-	-	-	-	-
rear	Employment	Field	\$45,000	\$50,000	\$55,000	\$60,000	\$65,000
2022	241	115	0	0	0	4	7
2023	257	174	0	0	0	4	8

Calendar Year	Graduates Available for Employment	Graduates Employed in Field	\$65,001 - \$70,000	\$70,001 - \$75,000	\$75,001 - \$80,000	\$80,001 - \$85,000	\$85,001 - \$90,000
2022	241	115	15	22	16	37	7
2023	257	174	9	19	18	36	50

Calendar Year	Graduates Available for Employment	Graduates Employed in Field	\$90,001 - \$95,000	\$95,001 - \$100,000	\$100,00 - +	No Salary Information
2022	241	115	4	0	2	Reported 1
2023	257	174	17	5	0	8

A list of sources used to substantiate salary disclosures is available from the school. This information can be obtained upon request from the Career Services Department or Campus Director.

Student's Initials:	Date:	
Initial only after you have	had sufficient time to re	ad and understand the information.



Cost of Education Program

Total charges for the program for students completing on-time in 2022: \$37,953.00. Additional charges may be incurred if the program is not completed on-time.

Total charges for the program for st be incurred if the program is not co	udents completing on-time in 2023: \$38,507.00. Additional charges may mpleted on-time.
Student's Initials:	Date:

Initial only after you have had sufficient time to read and understand the information.



Federal Student Loan Debt

Calendar	Most recent	The average	The percentage	The percentage
Year	three year	amount of federal	of graduates in	of enrolled
	cohort default	student loan debt of	2022/2023 who	students in
	rate, as	2022/2023	took out	2022/2023
	reported by the	graduates who took	federal student	receiving federal
	United State	out federal student	loans to pay for	student loans to
	Department of	loans at this	this program	pay for this
	Education ¹	institution		program
2022	0%	\$12,217	78%	72%
2023	0%	\$14,875	83%	79%

¹The percentage of students who defaulted on their federal student loans is called the Cohort Default Rate (CDR). It shows the percentage of this school's students who were more than 270 days (9 months) behind on their federal student loans within three years of when the first payment was due. This is the most recent CDR reported by the U.S. Department of Education for the OPEID of this institution.

This fact sheet is filed with the Bureau for Private Postsecondary Education. Regardless of any information you may have relating to completion rates, placement rates, starting salaries, or license exam passage rates, this fact sheet contains the information as calculated pursuant to state law.

Any questions a student may have regarding this fact sheet that have not been satisfactorily answered by the institution may be directed to the Bureau for Private Postsecondary Education at 1747 N. Market Blvd. Ste 225 Sacramento, CA 95834 or P.O. Box 980818, West Sacramento, CA 95798-0818, www.bppe.ca.gov, toll-free phone number (888) 370-7589 or fax (916) 263-1897.

Student Name – Print		
Student Signature	Date	
School Official	 Date	



Definitions:

- "Number of Students Who Began the Program" means the number of students who began a program who were scheduled to complete the program within 100% of the published program length within the reporting calendar year and excludes all students who cancelled during the cancellation period.
- "Students Available for Graduation" is the number of students who began the program minus the number of students who have died, been incarcerated, or been called to active military duty.
- "Number of On-time Graduates" is the number of students who completed the program within 100% of the published program length within the reporting calendar year.
- "On-time Completion Rate" is the number of on-time graduates divided by the number of students available for graduation.
- "150% Graduates" is the number of students who completed the program within 150% of the program length (includes on-time graduates).
- "150% Completion Rate" is the number of students who completed the program in the reported calendar year within 150% of the published program length, including on-time graduates, divided by the number of students available for graduation.
- "Graduates Available for Employment" means the number of graduates minus the number of graduates unavailable for employment.
- "Graduates Unavailable for Employment" means the graduates who, after graduation, die, become
 incarcerated, are called to active military duty, are international students that leave the United States or
 do not have a visa allowing employment in the United States, or are continuing their education in an
 accredited or bureau-approved postsecondary institution.
- "Graduates Employed in the Field" means graduates who beginning within six months after a student
 completes the applicable educational program are gainfully employed, whose employment has been
 reported, and for whom the institution has documented verification of employment. For occupations for
 which the state requires passing an examination, the six months period begins after the announcement of
 the examination results for the first examination available after a student completes an applicable
 educational program.
- "Placement Rate Employed in the Field" is calculated by dividing the number of graduates gainfully employed in the field by the number of graduates available for employment.
- "Number of Graduates Taking Exam" is the number of graduates who took the first available exam in the reported calendar year.
- "First Available Exam Date" is the date for the first available exam after a student completed a program.
- "Passage Rate" is calculated by dividing the number of graduates who passed the exam by the number of graduates who took the reported licensing exam.
- "Number Who Passed First Available Exam" is the number of graduates who took and passed the first available licensing exam after completing the program.
- "Salary" is as reported by graduate or graduate's employer.
- "No Salary Information Reported" is the number of graduates for whom, after making reasonable attempts, the school was not able to obtain salary information.



STUDENT'S RIGHT TO CANCEL

- 1. The student has the right to cancel and obtain a refund of charges paid (as described in the Refund Policy section) through attendance at the first class session, or by 11:59PST on the seventh (7th) day after enrollment, whichever is later.
- 2. "Enrollment" as stated in No. 1 above is defined as the execution of an enrollment agreement signed by all required parties.
- 3. To provide all students in the same class with equal time to cancel after beginning the educational program, the College extends the cancellation period and requires that students exercise the right to cancel by 11:59PST on the seventh (7th) calendar day after their scheduled program start date.
- 4. Students may withdraw from the School at any time after the cancellation period and may receive a pro rata refund as described in the Refund Policy section.
- 5. Cancellation shall occur when the student provides notice of cancellation at the address of their respective campus. This can be communicated by mail, email or hand delivery.
- 6. A cancellation notice, if sent by mail, is effective when deposited in the mail properly addressed with proper postage.
- 7. A cancellation notice need not take any particular form and, however expressed, it is effective if it shows that the student no longer wishes to be bound by the Enrollment Agreement.
- 8. Upon cancellation, if the student has received Federal Student Financial Aid funds, the student is entitled to a refund of monies not paid from Federal Student Financial Aid program funds.



School Performance Fact Sheet Calendar Years 2022 & 2023

Educational Program: Vocational Nursing Prerequisite Course Program Length: 1 month

On-Time Completion Rates (Graduation Rates)

Includes data for the two calendar years prior to reporting.

Calendar	Number of Students	Students Available	Number of On-	On-Time Completion Rate
Year	Who Began the Program	for Graduation	Time Graduates	Completion Rate
2022	430	430	371	86%
2023	341	341	266	78%

Student's Initials:	Date:	
Initial only after you have had suff	icient time to read and understand the information.	

Students Completing Within 150% of the Published Program Length

Calendar	Number of Students	Students Available	150% Graduates	150% Completion
Year	Who Began the Program	for Graduation		Rate
2022	430	430	134	31%
2023	341	241	0%	0%

Student's Initials:	Date:	
Initial only after you have had s	ufficient time t	o read and understand the information.

Job Placement Rates (includes data for the two calendar years prior to reporting)

Calendar Year	Number of Students Who Began the Program	Number of Graduates	Graduates Available for Employment	Graduates Employed in the Field	Placement Rate % Employed in the Field
2022	430	372	372	0	0
2023	341	267	267	0	0

As an avocational course required for admission to the Vocational Nursing program, this course does not lead to employment. The following information is available upon request from the Career Services Department or Campus Director: a list of the employment positions determined to be within this program's field of study, and used to calculate job placement rates.



Gainfully Employed Categories (includes data for the two calendar years prior to reporting)

Part-Time vs. Full-Time Employment

Calendar Year	Graduate Employed in the Field 20-29 Hours Per Week	Graduates Employed in the Field at Least 30 Hours Per Week	Total Graduates Employed in the Field
2022	0	0	0
2023	0	0	0

Single Position vs. Concurrent Aggregated Position

Calendar Year	Graduates Employed in the Field in a Single Position	Graduates Employed in the Field in Concurrent Aggregated Positions	Total Graduates Employed in the Field
2022	0	0	0
2023	0	0	0

Self-Employed / Freelance Position

Calendar Year	Graduates Employed who are Self Employed or Working Freelance	Total Graduates Employed in the Field
2022	0	0
2023	0	0

Institution Employment

Calendar Year	Graduates Employed in the Field who are Employed by the Institution, an Employer Owned by the Institution, or an Employer who Shares Ownership with the Institution	Total Graduates Employed in the Field
2022	0	0
2023	0	0

Student's Initials:	Date:	
Initial only after you have	had sufficient time to read	and understand the information



**This program does not lead to employment requiring licensure.

License Examination Pass Rates (includes data for the two calendar year prior to reporting)

Calendar Year	Number of Graduates in Calendar Year	Number of Graduates Taking Exam	Number Who Passed First Available Exam	Number Who Failed First Available Exam	Pass Rate
2022	**	**	**	**	**
2023	**	**	**	**	**

Student's Initials: Date: Initial only after you have had sufficient time to read and understand the information. Salary and Wage Information (includes data for the two calendar years prior to reporting) Graduates \$20,001 Graduates \$35,001 \$40,001 \$45,001 No Salary Calendar **Available for Employed** in Information Year **Field** \$35,000 \$40,000 \$45,000 \$50,000 **Employment** Reported 2022 372 0 0 0 0 0 0 2023 267 0 0 0 0 0 0 As an avocational course required for admission to the Vocational Nursing program, this course does not lead to employment. A list of the objective sources of information used to substantiate the salary disclosures is available upon request from the Career Services Department or Campus Director Student's Initials: _____ Date: _____ Initial only after you have had sufficient time to read and understand the information. **Cost of Education Program** Total charges for the program for students completing on-time in 2022: \$1,703.00. Additional charges may be incurred if the program is not completed on-time. Total charges for the program for students completing on-time in 2023: \$1,800.00. Additional charges may be incurred if the program is not completed on-time. Student's Initials: Date:

Initial only after you have had sufficient time to read and understand the information.



Federal Student Loan Debt

Calendar	Most recent	The average	The percentage of	The percentage of
Year	three year	amount of federal	graduates in	enrolled students
	cohort default	student loan debt	2022/2023 who	in 2022/2023
	rate, as reported	of 2022/2023	took out federal	receiving federal
	by the United	graduates who	student loans to	student loans to
	State	took out federal	pay for this	pay for this
	Department of	student loans at	program	program
	Education ¹	this institution		
2022	0%	\$0	0%	0%
2023	0%	\$0	0%	0%

¹The percentage of students who defaulted on their federal student loans is called the Cohort Default Rate (CDR). It shows the percentage of this school's students who were more than 270 days (9 months) behind on their federal student loans within three years of when the first payment was due. This is the most recent CDR reported by the U.S. Department of Education for the OPEID of this institution.

This fact sheet is filed with the Bureau for Private Postsecondary Education. Regardless of any information you may have relating to completion rates, placement rates, starting salaries, or license exam passage rates, this fact sheet contains the information as calculated pursuant to state law.

Any questions a student may have regarding this fact sheet that have not been satisfactorily answered by the institution may be directed to the Bureau for Private Postsecondary Education at 1747 N. Market Blvd. Ste 225 Sacramento, CA 95834 or P.O. Box 980818, West Sacramento, CA 95798-0818, www.bppe.ca.gov, toll-free phone number (888) 370-7589 or fax (916) 263-1897.

Student Name – Print		
Student Signature	Date	
School Official	 Date	



Definitions:

- "Number of Students Who Began the Program" means the number of students who began a program
 who were scheduled to complete the program within 100% of the published program length within the
 reporting calendar year and excludes all students who cancelled during the cancellation period.
- "Students Available for Graduation" is the number of students who began the program minus the number of students who have died, been incarcerated, or been called to active military duty.
- "Number of On-time Graduates" is the number of students who completed the program within 100% of the published program length within the reporting calendar year.
- "On-time Completion Rate" is the number of on-time graduates divided by the number of students available for graduation.
- "150% Graduates" is the number of students who completed the program within 150% of the program length (includes on-time graduates).
- "150% Completion Rate" is the number of students who completed the program in the reported calendar year within 150% of the published program length, including on-time graduates, divided by the number of students available for graduation.
- "Graduates Available for Employment" means the number of graduates minus the number of graduates unavailable for employment.
- "Graduates Unavailable for Employment" means the graduates who, after graduation, die, become
 incarcerated, are called to active military duty, are international students that leave the United States or
 do not have a visa allowing employment in the United States, or are continuing their education in an
 accredited or bureau-approved postsecondary institution.
- "Graduates Employed in the Field" means graduates who beginning within six months after a student
 completes the applicable educational program are gainfully employed, whose employment has been
 reported, and for whom the institution has documented verification of employment. For occupations for
 which the state requires passing an examination, the six months period begins after the announcement of
 the examination results for the first examination available after a student completes an applicable
 educational program.
- "Placement Rate Employed in the Field" is calculated by dividing the number of graduates gainfully employed in the field by the number of graduates available for employment.
- "Number of Graduates Taking Exam" is the number of graduates who took the first available exam in the reported calendar year.
- "First Available Exam Date" is the date for the first available exam after a student completed a program.
- "Passage Rate" is calculated by dividing the number of graduates who passed the exam by the number of graduates who took the reported licensing exam.
- "Number Who Passed First Available Exam" is the number of graduates who took and passed the first available licensing exam after completing the program.
- "Salary" is as reported by graduate or graduate's employer.
- "No Salary Information Reported" is the number of graduates for whom, after making reasonable attempts, the school was not able to obtain salary information.



STUDENT'S RIGHT TO CANCEL

- 1. The student has the right to cancel and obtain a refund of charges paid (as described in the Refund Policy section) through attendance at the first class session, or by 11:59PST on the seventh (7th) day after enrollment, whichever is later.
- 2. "Enrollment" as stated in No. 1 above is defined as the execution of an enrollment agreement signed by all required parties.
- 3. To provide all students in the same class with equal time to cancel after beginning the educational program, the College extends the cancellation period and requires that students exercise the right to cancel by 11:59PST on the seventh (7th) calendar day after their scheduled program start date.
- 4. Students may withdraw from the School at any time after the cancellation period and may receive a prorata refund as described in the Refund Policy section.
- 5. Cancellation shall occur when the student provides notice of cancellation at the address of their respective campus. This can be communicated by mail, email or hand delivery.
- 6. A cancellation notice, if sent by mail, is effective when deposited in the mail properly addressed with proper postage.
- 7. A cancellation notice need not take any particular form and, however expressed, it is effective if it shows that the student no longer wishes to be bound by the Enrollment Agreement.
- 8. Upon cancellation, if the student has received Federal Student Financial Aid funds, the student is entitled to a refund of monies not paid from Federal Student Financial Aid program funds.



School Performance Fact Sheet Calendar Years 2022 & 2023

Educational Program: Dental Assisting Program Length: 10 months

On-Time Completion Rates (Graduation Rates)

Includes data for the two calendar years prior to reporting.

Calendar Year	Number of Students Who Began the Program	Students Available for Graduation	Number of On- Time Graduates	On-Time Completion Rate
2022	28	28	16	54%
2023	32	32	21	65%

Student's Initials:	Date:	
Initial only after you have had s	ficient time to read and understand the info	rmation

Students Completing Within 150% of the Published Program Length

Calendar	Number of Students	Students Available	150% Graduates	150% Completion
Year	Who Began the Program	for Graduation		Rate
2022	28	28	21	75%
2023	32	32	23	72%

Student's Initials:	Date:	
Initial only after you	have had sufficient time to read and understand the information.	

Job Placement Rates (includes data for the two calendar years prior to reporting)

Calendar Year	Number of Students Who Began the Program	Number of Graduates	Graduates Available for Employment	Graduates Employed in the Field	Placement Rate % Employed in the Field
2022	28	21	21	18	86%
2023	32	23	22	15	68%

The following information is available upon request from the Career Services Department or Campus Director: a list of the employment positions determined to be within this program's field of study, and used to calculate job placement rates.



Gainfully Employed Categories (includes data for the two calendar years prior to reporting)

Part-Time vs. Full-Time Employment

Calendar Year	Graduates Employed in the Field 20-29 Hours Per Week	Graduates Employed in the Field at Least 30 Hours Per Week	Total Graduates Employed in the Field
2022	2	16	18
2023	1	14	15

Single Position vs. Concurrent Aggregated Position

Calendar Year	Graduates Employed in the Field in a Single Position	Graduates Employed in the Field in Concurrent Aggregated Positions	Total Graduates Employed in the Field
2022	18	0	18
2023	15	0	15

Self-Employed / Freelance Position

Calendar	Graduates Employed who are Self Employed	Total Graduates Employed in the
Year	or Working Freelance	Field
2022	0	18
2023	0	15

Institution Employment

Calendar	Graduates Employed in the Field who are Employed by the	Total Graduates
Year	Institution, an Employer Owned by the Institution, or an	Employed in the
	Employer who Shares Ownership with the Institution	Field
2022	0	18
2023	0	15

Student's Initials: Date:

Initial only after you have had sufficient time to read and understand the information



License Examination Pass Rates (includes data for the two calendar year prior to reporting)

Calendar Year	Number of Graduates in Calendar Year	Number of Graduates Taking Exam	Number Who Passed First Available Exam	Number Who Failed First Available Exam	Pass Rate
2022	**	**	**	**	**
2023	**	**	**	**	**

^{**}This program does not lead to employment requiring licensure. Student's Initials: _____ Date: _____ Initial only after you have had sufficient time to read and understand the information. Salary and Wage Information (includes data for the two calendar years prior to reporting) **Graduates Graduates** \$25,001 \$30,001 \$35,001 \$40,001 \$45,001 **No Salary** Calendar Available for Information **Employed** in Year \$40,000 Field \$30,000 \$35,000 \$45,000 \$50,000 Reported **Employment** 18 2022 21 0 2 8 5 3 0 7 22 15 6 2 2023 0 0 0 A list of sources used to substantiate salary disclosures is available from the school. This information can be obtained upon request from the Career Services Department or Campus Director. Date: ____ Student's Initials: _____ Initial only after you have had sufficient time to read and understand the information. **Cost of Education Program** Total charges for the program for students completing on-time in 2022: \$16,590.50. Additional charges may be incurred if the program is not completed on-time. Total charges for the program for students completing on-time in 2023: \$16,617.50. Additional charges may be incurred if the program is not completed on-time. Student's Initials: _____ Date: _____

Initial only after you have had sufficient time to read and understand the information.



Federal Student Loan Debt

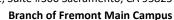
Calendar	Most recent three	The average amount	The percentage of	The percentage of
Year	year cohort default	of federal student loan	graduates in	enrolled students in
	rate, as reported by	debt of 2022/2023	2022/2023 who took	2022/2023 receiving
	the United State	graduates who took	out federal student	federal student
	Department of	out federal student	loans to pay for this	loans to pay for this
	Education ¹	loans at this institution	program	program
2022	0%	\$6,106	81%	75%
2023	0%	\$4,609	61%	69%

¹The percentage of students who defaulted on their federal student loans is called the Cohort Default Rate (CDR). It shows the percentage of this school's students who were more than 270 days (9 months) behind on their federal student loans within three years of when the first payment was due. This is the most recent CDR reported by the U.S. Department of Education for the OPEID of this institution

This fact sheet is filed with the Bureau for Private Postsecondary Education. Regardless of any information you may have relating to completion rates, placement rates, starting salaries, or license exam passage rates, this fact sheet contains the information as calculated pursuant to state law.

Any questions a student may have regarding this fact sheet that have not been satisfactorily answered by the institution may be directed to the Bureau for Private Postsecondary Education at 1747 N. Market Blvd. Ste 225 Sacramento, CA 95834 or P.O. Box 980818, West Sacramento, CA 95798-0818, www.bppe.ca.gov, toll-free phone number (888) 370-7589 or fax (916) 263-1897.

Student Name – Print		
Student Signature	Date	
School Official	 Date	





Definitions:

- "Number of Students Who Began the Program" means the number of students who began a program
 who were scheduled to complete the program within 100% of the published program length within the
 reporting calendar year and excludes all students who cancelled during the cancellation period.
- "Students Available for Graduation" is the number of students who began the program minus the number of students who have died, been incarcerated, or been called to active military duty.
- "Number of On-time Graduates" is the number of students who completed the program within 100% of the published program length within the reporting calendar year.
- "On-time Completion Rate" is the number of on-time graduates divided by the number of students available for graduation.
- "150% Graduates" is the number of students who completed the program within 150% of the program length (includes on-time graduates).
- "150% Completion Rate" is the number of students who completed the program in the reported calendar year within 150% of the published program length, including on-time graduates, divided by the number of students available for graduation.
- "Graduates Available for Employment" means the number of graduates minus the number of graduates unavailable for employment.
- "Graduates Unavailable for Employment" means the graduates who, after graduation, die, become
 incarcerated, are called to active military duty, are international students that leave the United States or
 do not have a visa allowing employment in the United States, or are continuing their education in an
 accredited or bureau-approved postsecondary institution.
- "Graduates Employed in the Field" means graduates who beginning within six months after a student
 completes the applicable educational program are gainfully employed, whose employment has been
 reported, and for whom the institution has documented verification of employment. For occupations for
 which the state requires passing an examination, the six months period begins after the announcement of
 the examination results for the first examination available after a student completes an applicable
 educational program.
- "Placement Rate Employed in the Field" is calculated by dividing the number of graduates gainfully employed in the field by the number of graduates available for employment.
- "Number of Graduates Taking Exam" is the number of graduates who took the first available exam in the reported calendar year.
- "First Available Exam Date" is the date for the first available exam after a student completed a program.
- "Passage Rate" is calculated by dividing the number of graduates who passed the exam by the number of graduates who took the reported licensing exam.
- "Number Who Passed First Available Exam" is the number of graduates who took and passed the first available licensing exam after completing the program.
- "Salary" is as reported by graduate or graduate's employer.
- "No Salary Information Reported" is the number of graduates for whom, after making reasonable attempts, the school was not able to obtain salary information.





STUDENT'S RIGHT TO CANCEL

- 1. The student has the right to cancel and obtain a refund of charges paid (as described in the Refund Policy section) through attendance at the first class session, or by 11:59PST on the seventh (7th) day after enrollment, whichever is later.
- 2. "Enrollment" as stated in No. 1 above is defined as the execution of an enrollment agreement signed by all required parties.
- 3. To provide all students in the same class with equal time to cancel after beginning the educational program, the College extends the cancellation period and requires that students exercise the right to cancel by by 11:59PST on the seventh (7th) calendar day after their scheduled program start date.
- 4. Students may withdraw from the School at any time after the cancellation period and may receive a pro rata refund as described in the Refund Policy section.
- 5. Cancellation shall occur when the student provides notice of cancellation at the address of their respective campus. This can be communicated by mail, email or hand delivery.
- 6. A cancellation notice, if sent by mail, is effective when deposited in the mail properly addressed with proper postage.
- 7. A cancellation notice need not take any particular form and, however expressed, it is effective if it shows that the student no longer wishes to be bound by the Enrollment Agreement.
- 8. Upon cancellation, if the student has received Federal Student Financial Aid funds, the student is entitled to a refund of monies not paid from Federal Student Financial Aid program funds.



School Performance Fact Sheet Calendar Years 2022 & 2023

Educational Program: Medical Assisting **Program Length:** 9 months

On-Time Completion Rates (Graduation Rates)

Includes data for the two calendar years prior to reporting.

Calendar Year	Number of Students Who Began the Program	Students Available for Graduation	Number of On- Time Graduates	On-Time Completion Rate
2022	172	172	88	51%
2023	290	288	126	44%

Student's Initials:	Date:	
Initial only after you have had s	fficient time to read and understand the informa	ation

Students Completing Within 150% of the Published Program Length

Calendar	Number of Students	Students Available	150% Graduates	150% Completion
Year	Who Began the Program	for Graduation		Rate
2022	172	172	103	60%
2023	290	288	155	54%

Student's Initials:	Date:	
Initial only after you	have had sufficient time to read an	d understand the information.

Job Placement Rates (includes data for the two calendar years prior to reporting)

Calendar Year	Number of Students Who Began the Program	Number of Graduates	Graduates Available for Employment	Graduates Employed in the Field	Placement Rate % Employed in the Field
2022	172	106	106	79	75%
2023	290	155	152	89	59%

The following information is available upon request from the Career Services Department or Campus Director: a list of the employment positions determined to be within this program's field of study, and used to calculate job placement rates.



Gainfully Employed Categories (includes data for the two calendar years prior to reporting)

Part-Time vs. Full-Time Employment

Calendar Year	Graduates Employed in the Field 20-29 Hours Per Week	Graduates Employed in the Field at Least 30 Hours Per Week	Total Graduates Employed in the Field
2022	4	75	79
2023	3	86	89

Single Position vs. Concurrent Aggregated Position

Calendar Year	Graduates Employed in the Field in a Single Position	Graduates Employed in the Field in Concurrent Aggregated Positions	Total Graduates Employed in the Field
2022	79	0	79
2023	89	0	89

Self-Employed / Freelance Position

Calendar Year	Graduates Employed who are Self Employed or Working Freelance	Total Graduates Employed in the Field
2022	0	79
2023	0	89

Institution Employment

Calendar Year	Graduates Employed in the Field who are Employed by the Institution, an Employer Owned by the Institution, or an Employer who Shares Ownership with the Institution	Total Graduates Employed in the Field
2022	0	79
2023	0	89

Student's Initials:	Date:
---------------------	-------

Initial only after you have had sufficient time to read and understand the information



License Examination Pass Rates (includes data for the two calendar year prior to reporting)

Calendar Year	Number of Graduates in Calendar Year	Number of Graduates Taking Exam	Number Who Passed First Available Exam	Number Who Failed First Available Exam	Pass Rate
2022	**	**	**	**	**
2023	**	**	**	**	**

^{**}This program does not lead to employment requiring licensure.

Student's Initials:	Date:	
Initial only after you	ou have had sufficient time to read and understa	nd the information.

Salary and Wage Information (includes data for the two calendar years prior to reporting)

Calendar Year	Graduates Available for Employment	Graduates Employed in Field	\$20,001 - \$25,000	\$25,001 - \$30,000	\$30,001 - \$35,000	\$35,001 - \$40,000	\$40,001 - \$45,000
2022	106	79	0	0	23	41	13
2023	152	89	0	0	10	29	21

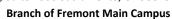
Calendar Year	Graduates Available for Employment	Graduates Employed in Field	\$45,001 - \$50,000	\$50,001 - \$55,000	\$55,001 - \$60,000	\$60,001 - \$65,000	\$65,001 - \$70,000
2022	106	79	1	1	0	0	0
2023	152	89	12	9	2	2	1

Calendar Year	Graduates Available for Employment	Graduates Employed in Field	\$70,001 - \$75,000	\$75,001 - \$80,000	\$80,001 - \$85,000	\$85,001 - \$90,000	\$90,001 - \$95,000
2022	106	79	0	0	0	0	0
2023	152	89	0	0	0	0	0

Calendar Year	Graduates Available for Employment	Graduates Employed in Field	\$95,001 - \$100,000	\$100,000 - +	No Salary Information Reported
2022	106	79	0	0	0
2023	152	89	0	0	3

A list of sources used to substantiate salary disclosures is available from the school. This information can be obtained upon request from the Career Services Department or Campus Director.

Student's Initials:	Date:	
Initial only after you have	had sufficient time to read	d and understand the information





Cost of Education Program

Total charges for the program for students completing on-time in 2022: \$13,360.50.
Additional charges may be incurred if the program is not completed on-time.

Total charges for the program for stu	udents completing on-time in 2023: \$13,334.50.				
Additional charges may be incurred if the program is not completed on-time.					
Student's Initials:	Date:				
Initial only after you have had suffic	cient time to read and understand the information.				



Federal Student Loan Debt

Calendar Year	Most recent three year cohort default rate, as reported by the United State Department of Education ¹	The average amount of federal student loan debt of 2022/2023 graduates who took out federal student loans at this institution	The percentage of graduates in 2022/2023 who took out federal student loans to pay for this program	The percentage of enrolled students in 2022/2023 receiving federal student loans to pay for this program
2022	0%	\$5,430	78%	67%
2023	0%	\$3,373	53%	41%

¹The percentage of students who defaulted on their federal student loans is called the Cohort Default Rate (CDR). It shows the percentage of this school's students who were more than 270 days (9 months) behind on their federal student loans within three years of when the first payment was due. This is the most recent CDR reported by the U.S. Department of Education for the OPEID of this institution.

This fact sheet is filed with the Bureau for Private Postsecondary Education. Regardless of any information you may have relating to completion rates, placement rates, starting salaries, or license exam passage rates, this fact sheet contains the information as calculated pursuant to state law.

Any questions a student may have regarding this fact sheet that have not been satisfactorily answered by the institution may be directed to the Bureau for Private Postsecondary Education at 1747 N. Market Blvd. Ste 225 Sacramento, CA 95834 or P.O. Box 980818, West Sacramento, CA 95798-0818, www.bppe.ca.gov, toll-free phone number (888) 370-7589 or fax (916) 263-1897.

Student Name – Print	_	
Student Signature	Date	
School Official		





Definitions:

- "Number of Students Who Began the Program" means the number of students who began a program
 who were scheduled to complete the program within 100% of the published program length within the
 reporting calendar year and excludes all students who cancelled during the cancellation period.
- "Students Available for Graduation" is the number of students who began the program minus the number of students who have died, been incarcerated, or been called to active military duty.
- "Number of On-time Graduates" is the number of students who completed the program within 100% of the published program length within the reporting calendar year.
- "On-time Completion Rate" is the number of on-time graduates divided by the number of students available for graduation.
- "150% Graduates" is the number of students who completed the program within 150% of the program length (includes on-time graduates).
- "150% Completion Rate" is the number of students who completed the program in the reported calendar year within 150% of the published program length, including on-time graduates, divided by the number of students available for graduation.
- "Graduates Available for Employment" means the number of graduates minus the number of graduates unavailable for employment.
- "Graduates Unavailable for Employment" means the graduates who, after graduation, die, become
 incarcerated, are called to active military duty, are international students that leave the United States or
 do not have a visa allowing employment in the United States, or are continuing their education in an
 accredited or bureau-approved postsecondary institution.
- "Graduates Employed in the Field" means graduates who beginning within six months after a student
 completes the applicable educational program are gainfully employed, whose employment has been
 reported, and for whom the institution has documented verification of employment. For occupations for
 which the state requires passing an examination, the six months period begins after the announcement of
 the examination results for the first examination available after a student completes an applicable
 educational program.
- "Placement Rate Employed in the Field" is calculated by dividing the number of graduates gainfully employed in the field by the number of graduates available for employment.
- "Number of Graduates Taking Exam" is the number of graduates who took the first available exam in the reported calendar year.
- "First Available Exam Date" is the date for the first available exam after a student completed a program.
- "Passage Rate" is calculated by dividing the number of graduates who passed the exam by the number of graduates who took the reported licensing exam.
- "Number Who Passed First Available Exam" is the number of graduates who took and passed the first available licensing exam after completing the program.
- "Salary" is as reported by graduate or graduate's employer.
- "No Salary Information Reported" is the number of graduates for whom, after making reasonable attempts, the school was not able to obtain salary information.





STUDENT'S RIGHT TO CANCEL

- 1. The student has the right to cancel and obtain a refund of charges paid (as described in the Refund Policy section) through attendance at the first class session, or by 11:59PST on the seventh (7th) day after enrollment, whichever is later.
- 2. "Enrollment" as stated in No. 1 above is defined as the execution of an enrollment agreement signed by all required parties.
- 3. To provide all students in the same class with equal time to cancel after beginning the educational program, the College extends the cancellation period and requires that students exercise the right to cancel by by 11:59PST on the seventh (7th) calendar day after their scheduled program start date.
- 4. Students may withdraw from the School at any time after the cancellation period and may receive a pro rata refund as described in the Refund Policy section.
- 5. Cancellation shall occur when the student provides notice of cancellation at the address of their respective campus. This can be communicated by mail, email or hand delivery.
- 6. A cancellation notice, if sent by mail, is effective when deposited in the mail properly addressed with proper postage.
- 7. A cancellation notice need not take any particular form and, however expressed, it is effective if it shows that the student no longer wishes to be bound by the Enrollment Agreement.
- 8. Upon cancellation, if the student has received Federal Student Financial Aid funds, the student is entitled to a refund of monies not paid from Federal Student Financial Aid program funds.





School Performance Fact Sheet Calendar Years 2022 & 2023

Educational Program: Medical Office Administration **Program Length:** 9 months

On-Time Completion Rates (Graduation Rates)

Includes data for the two calendar years prior to reporting.

Calendar Year	Number of Students Who Began the Program	Students Available for Graduation	Number of On- Time Graduates	On-Time Completion Rate
2022	9	9	7	78%
2023	7	7	3	43%

Student's Initials:	Date:
Initial only after you have had suffici	ent time to read and understand the information.

Students Completing Within 150% of the Published Program Length

Calendar	Number of Students	Students Available	150% Graduates	150% Completion
Year	Who Began the Program	for Graduation		Rate
2022	9	9	7	78%
2023	7	7	4	57%

Student's Initials:	Date:	
Initial only after you have	had sufficient time to read	l and understand the information.

Job Placement Rates (includes data for the two calendar years prior to reporting)

Calendar Year	Number of Students Who Began the Program	Number of Graduates	Graduates Available for Employment	Graduates Employed in the Field	Placement Rate % Employed in the Field
2022	9	7	7	4	57%
2023	7	5	5	3	60%

The following information is available upon request from the Career Services Department or Campus Director: a list of the employment positions determined to be within this program's field of study, and used to calculate job placement rates.



Gainfully Employed Categories (includes data for the two calendar years prior to reporting)

Part-Time vs. Full-Time Employment

Calendar Year	Graduate Employed in the Field 20-29 Hours Per Week	Graduates Employed in the Field at Least 30 Hours Per Week	Total Graduates Employed in the Field
2022	0	4	4
2023	0	3	3

Single Position vs. Concurrent Aggregated Position

Calendar Year	Graduates Employed in the Field in a Single Position	Graduates Employed in the Field in Concurrent Aggregated Positions	Total Graduates Employed in the Field
2022	4	0	4
2023	3	0	3

Self-Employed / Freelance Position

Calendar	Graduates Employed who are Self Employed	Total Graduates Employed in the
Year	or Working Freelance	Field
2022	0	4
2023	0	3

Institution Employment

Calendar	Graduates Employed in the Field who are Employed by the	Total Graduates
Year	Institution, an Employer Owned by the Institution, or an Employer who Shares Ownership with the Institution	Employed in the Field
2022	0	4
2023	0	3

Student's Initials:	 Date:	

Initial only after you have had sufficient time to read and understand the information



License Examination Pass Rates (includes data for the two calendar year prior to reporting)

Calendar Year	Number of Graduates in Calendar Year	Number of Graduates Taking Exam	Number Who Passed First Available Exam	Number Who Failed First Available Exam	Pass Rate
2022	**	**	**	**	**
2023	**	**	**	**	**

Student's Initials: _____ Date: ____

Initial only after you have had sufficient time to read and understand the information.

**This program does not lead to employment requiring licensure.

Salary and Wage Information (includes data for the two calendar years prior to reporting)

Calendar Year	Graduates Available for Employment	Graduates Employed in Field	\$20,001 - \$25,000	\$25,001 - \$30,000	\$30,001 - \$35,000	\$35,001 - \$40,000	\$40,001 - \$45,000
2022	7	4	0	0	0	2	1
2023	5	3	0	0	1	2	0

Calendar Year	Graduates Available for Employment	Graduates Employed in Field	\$45,001 - \$50,000	\$50,001 - \$55,000	\$55,001 - \$60,000	\$60,001 - \$55,000	No Salary Information Reported
2022	7	4	0	0	0	1	0
2023	5	3	0	0	0	0	0

A list of sources used to substantiate salary disclosures is available from the school. This information can be obtained upon request from the Career Services Department or Campus Director.

Student's Initials:	Date:	
Initial only after you have	had sufficient time to rea	ad and understand the information.

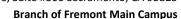




Cost of Education Program

Total cha	rges for the	e program fo	or students	s complet	ing on-time	e in 2022:	\$12,677.50.
Additiona	al charges r	nay be incur	red if the	program i	s not comp	leted on-t	ime.

	for students completing on-time in 2023: \$12,512.00. urred if the program is not completed on-time.	
Student's Initials:	Date:	
Initial only after you have had	sufficient time to read and understand the information	•





Federal Student Loan Debt

Calendar	Most recent three	The average amount	The percentage of	The percentage of
Year	year cohort default	of federal student loan	graduates in	enrolled students in
	rate, as reported by	debt of 2022/2023	2022/2023 who took	2022/2023 receiving
	the United State	graduates who took	out federal student	federal student
	Department of	out federal student	loans to pay for this	loans to pay for this
	Education ¹	loans at this institution	program	program
2022	0%	\$4,866	86%	67%
2023	0%	\$7,280	100%	86%

¹The percentage of students who defaulted on their federal student loans is called the Cohort Default Rate (CDR). It shows the percentage of this school's students who were more than 270 days (9 months) behind on their federal student loans within three years of when the first payment was due. This is the most recent CDR reported by the U.S. Department of Education for the OPEID of this institution.

This fact sheet is filed with the Bureau for Private Postsecondary Education. Regardless of any information you may have relating to completion rates, placement rates, starting salaries, or license exam passage rates, this fact sheet contains the information as calculated pursuant to state law.

Any questions a student may have regarding this fact sheet that have not been satisfactorily answered by the institution may be directed to the Bureau for Private Postsecondary Education at 1747 N. Market Blvd. Ste 225 Sacramento, CA 95834 or P.O. Box 980818, West Sacramento, CA 95798-0818, www.bppe.ca.gov, toll-free phone number (888) 370-7589 or fax (916) 263-1897.

Student Name – Print		
Student Signature	Date	
School Official	 Date	





Definitions:

- "Number of Students Who Began the Program" means the number of students who began a program
 who were scheduled to complete the program within 100% of the published program length within the
 reporting calendar year and excludes all students who cancelled during the cancellation period.
- "Students Available for Graduation" is the number of students who began the program minus the number of students who have died, been incarcerated, or been called to active military duty.
- "Number of On-time Graduates" is the number of students who completed the program within 100% of the published program length within the reporting calendar year.
- "On-time Completion Rate" is the number of on-time graduates divided by the number of students available for graduation.
- "150% Graduates" is the number of students who completed the program within 150% of the program length (includes on-time graduates).
- "150% Completion Rate" is the number of students who completed the program in the reported calendar
 year within 150% of the published program length, including on-time graduates, divided by the number of
 students available for graduation.
- "Graduates Available for Employment" means the number of graduates minus the number of graduates unavailable for employment.
- "Graduates Unavailable for Employment" means the graduates who, after graduation, die, become
 incarcerated, are called to active military duty, are international students that leave the United States or
 do not have a visa allowing employment in the United States, or are continuing their education in an
 accredited or bureau-approved postsecondary institution.
- "Graduates Employed in the Field" means graduates who beginning within six months after a student
 completes the applicable educational program are gainfully employed, whose employment has been
 reported, and for whom the institution has documented verification of employment. For occupations for
 which the state requires passing an examination, the six months period begins after the announcement of
 the examination results for the first examination available after a student completes an applicable
 educational program.
- "Placement Rate Employed in the Field" is calculated by dividing the number of graduates gainfully employed in the field by the number of graduates available for employment.
- "Number of Graduates Taking Exam" is the number of graduates who took the first available exam in the reported calendar year.
- "First Available Exam Date" is the date for the first available exam after a student completed a program.
- "Passage Rate" is calculated by dividing the number of graduates who passed the exam by the number of graduates who took the reported licensing exam.
- "Number Who Passed First Available Exam" is the number of graduates who took and passed the first available licensing exam after completing the program.
- "Salary" is as reported by graduate or graduate's employer.
- "No Salary Information Reported" is the number of graduates for whom, after making reasonable attempts, the school was not able to obtain salary information.





STUDENT'S RIGHT TO CANCEL

- 1. The student has the right to cancel and obtain a refund of charges paid (as described in the Refund Policy section) through attendance at the first class session, or by 11:59PST on the seventh (7th) day after enrollment, whichever is later.
- 2. "Enrollment" as stated in No. 1 above is defined as the execution of an enrollment agreement signed by all required parties.
- 3. To provide all students in the same class with equal time to cancel after beginning the educational program, the College extends the cancellation period and requires that students exercise the right to cancel by by 11:59PST on the seventh (7th) calendar day after their scheduled program start date.
- 4. Students may withdraw from the School at any time after the cancellation period and may receive a pro rata refund as described in the Refund Policy section.
- 5. Cancellation shall occur when the student provides notice of cancellation at the address of their respective campus. This can be communicated by mail, email or hand delivery.
- 6. A cancellation notice, if sent by mail, is effective when deposited in the mail properly addressed with proper postage.
- 7. A cancellation notice need not take any particular form and, however expressed, it is effective if it shows that the student no longer wishes to be bound by the Enrollment Agreement.
- 8. Upon cancellation, if the student has received Federal Student Financial Aid funds, the student is entitled to a refund of monies not paid from Federal Student Financial Aid program funds.



School Performance Fact Sheet Calendar Years 2022 & 2023

Educational Program: Vocational Nursing **Program Lengths:** 1620 Hours

On-Time Completion Rates (Graduation Rates)

Includes data for the two calendar years prior to reporting.

Calendar Year	Number of Students Who Began the Program	Students Available for Graduation	Number of On- Time Graduates	On-Time Completion Rate
2022	326	326	172	53%
2023	318	318	221	70%

Student's Initials:	Date:
Initial only after you have had suffi	icient time to read and understand the information.

Students Completing Within 150% of the Published Program Length

Calendar Year	Number of Students Who Began the Program	Students Available for Graduation	150% Graduates	150% Completion Rate
2022	326	326	195	60%
2023	318	318	227	71%

Student's Initials:	Date:	
Initial only after you	have had sufficient time to read ar	nd understand the information.

Job Placement Rates (includes data for the two calendar years prior to reporting)

Calendar Year	Number of Students Who Began the Program	Number of Graduates	Graduates Available for Employment	Graduates Employed in the Field	Placement Rate % Employed in the Field
2022	326	200	198	131	66%
2023	318	231	230	184	80%

The following information is available upon request from the Career Services Department or Campus Director: a list of the employment positions determined to be within this program's field of study, and used to calculate job placement rates.



Gainfully Employed Categories (includes data for the two calendar years prior to reporting)

Part-Time vs. Full-Time Employment

Calendar Year	Graduate Employed in the Field 20-29 Hours Per Week	Graduates Employed in the Field at Least 30 Hours Per Week	Total Graduates Employed in the Field
2022	7	124	131
2023	7	177	184

Single Position vs. Concurrent Aggregated Position

Calendar Year	Graduates Employed in the Field in a Single Position	Graduates Employed in the Field in Concurrent Aggregated Positions	Total Graduates Employed in the Field
2022	131	0	131
2023	184	0	184

Self-Employed / Freelance Position

Calendar	Graduates Employed who are Self Employed	Total Graduates Employed in the
Year	or Working Freelance	Field
2022	0	131
2023	0	184

Institution Employment

Calendar	Graduates Employed in the Field who are Employed by the	Total Graduates
Year	Institution, an Employer Owned by the Institution, or an	Employed in the
	Employer who Shares Ownership with the Institution	Field
2022	0	131
2023	0	184

Student's Initials:	Date:	

Initial only after you have had sufficient time to read and understand the information



License Examination Pass Rates (includes data for the two calendar year prior to reporting)

Calendar Year	Number of Graduates in Calendar Year	Number of Graduates Taking Exam	Number Who Passed First Available Exam	Number Who Failed First Available Exam	Pass Rate
2022	200	196	184	12	94%
2023	231	228	220	8	96%

Licensure examination passage data is not available from the state agency administering the examination. We are unable to collect data from 4 graduates.

Student's Initials:	Date:	
Initial only after you have	had sufficient time to re	ad and understand the information.

Salary and Wage Information (includes data for the two calendar years prior to reporting)

Calendar	Graduates Available for	Graduates Employed in	\$40,001	\$45,001 -	\$50,001 -	\$55,001 -	\$60,001 -
Year	Employment	Field	\$45,000	\$50,000	\$55,000	\$60,000	\$65,000
2022	198	131	0	3	3	4	20
2023	230	184	0	0	1	2	17

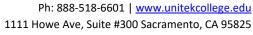
Calendar Year	Graduates Available for Employment	Graduates Employed in Field	\$65,001 - \$70,000	\$70,001 - \$75,000	\$75,001 - \$80,000	\$80,001 - \$85,000	\$85,001 - \$90,000
2022	198	131	28	33	11	19	3
2023	230	184	28	55	27	30	10

Calendar Year	Graduates Available for Employment	Graduates Employed in Field	\$90,001 - \$95,000	\$95,001 - \$100,000	\$100,000	No Salary Information Reported
2022	198	131	2	2	0	3
2023	230	184	3	8	1	2

A list of sources used to substantiate salary disclosures is available from the school. This information can be obtained upon request from the Career Services Department or Campus Director.

Student's Initials:	Date:	
---------------------	-------	--

Initial only after you have had sufficient time to read and understand the information.



Branch of Fremont Main Campus



Cost of Education Program

Total charges for the program for students completing on-time in 2022: \$37,047.50. Additional charges may be incurred if the program is not completed on-time.	
Fotal charges for the program for students completing on-time in 2023: \$37,604.00. Additional charges may be incurred if the program is not completed on-time.	

Student's Initials: _____ Initial only after you have had sufficient time to read and understand the information.

Date: _____



Federal Student Loan Debt

Calendar	Most recent three	The average	The percentage of	The percentage of
Year	year cohort	amount of federal	graduates in	enrolled students in
	default rate, as	student loan debt	2023/2023 who took	2022/2023 receiving
	reported by the	of 2022/2023	out federal student	federal student
	United State	graduates who	loans to pay for this	loans to pay for this
	Department of	took out federal	program	program
	Education ¹	student loans at		
		this institution		
2022	0%	\$15,473	91%	87%
2023	0%	\$14,482	87%	84%

¹The percentage of students who defaulted on their federal student loans is called the Cohort Default Rate (CDR). It shows the percentage of this school's students who were more than 270 days (9 months) behind on their federal student loans within three years of when the first payment was due. This is the most recent CDR reported by the U.S. Department of Education for the OPEID of this institution.

This fact sheet is filed with the Bureau for Private Postsecondary Education. Regardless of any information you may have relating to completion rates, placement rates, starting salaries, or license exam passage rates, this fact sheet contains the information as calculated pursuant to state law.

Any questions a student may have regarding this fact sheet that have not been satisfactorily answered by the institution may be directed to the Bureau for Private Postsecondary Education at 1747 N. Market Blvd. Ste 225 Sacramento, CA 95834 or P.O. Box 980818, West Sacramento, CA 95798-0818, www.bppe.ca.gov, toll-free phone number (888) 370-7589 or fax (916) 263-1897.

Student Name – Print	_	
Student Signature		
School Official		





Definitions:

- "Number of Students Who Began the Program" means the number of students who began a program
 who were scheduled to complete the program within 100% of the published program length within the
 reporting calendar year and excludes all students who cancelled during the cancellation period.
- "Students Available for Graduation" is the number of students who began the program minus the number of students who have died, been incarcerated, or been called to active military duty.
- "Number of On-time Graduates" is the number of students who completed the program within 100% of the published program length within the reporting calendar year.
- "On-time Completion Rate" is the number of on-time graduates divided by the number of students available for graduation.
- "150% Graduates" is the number of students who completed the program within 150% of the program length (includes on-time graduates).
- "150% Completion Rate" is the number of students who completed the program in the reported calendar year within 150% of the published program length, including on-time graduates, divided by the number of students available for graduation.
- "Graduates Available for Employment" means the number of graduates minus the number of graduates unavailable for employment.
- "Graduates Unavailable for Employment" means the graduates who, after graduation, die, become
 incarcerated, are called to active military duty, are international students that leave the United States or
 do not have a visa allowing employment in the United States, or are continuing their education in an
 accredited or bureau-approved postsecondary institution.
- "Graduates Employed in the Field" means graduates who beginning within six months after a student
 completes the applicable educational program are gainfully employed, whose employment has been
 reported, and for whom the institution has documented verification of employment. For occupations for
 which the state requires passing an examination, the six months period begins after the announcement of
 the examination results for the first examination available after a student completes an applicable
 educational program.
- "Placement Rate Employed in the Field" is calculated by dividing the number of graduates gainfully employed in the field by the number of graduates available for employment.
- "Number of Graduates Taking Exam" is the number of graduates who took the first available exam in the reported calendar year.
- "First Available Exam Date" is the date for the first available exam after a student completed a program.
- "Passage Rate" is calculated by dividing the number of graduates who passed the exam by the number of graduates who took the reported licensing exam.
- "Number Who Passed First Available Exam" is the number of graduates who took and passed the first available licensing exam after completing the program.
- "Salary" is as reported by graduate or graduate's employer.
- "No Salary Information Reported" is the number of graduates for whom, after making reasonable attempts, the school was not able to obtain salary information.





STUDENT'S RIGHT TO CANCEL

- 1. The student has the right to cancel and obtain a refund of charges paid (as described in the Refund Policy section) through attendance at the first class session, or by 11:59PST on the seventh (7th) day after enrollment, whichever is later.
- 2. "Enrollment" as stated in No. 1 above is defined as the execution of an enrollment agreement signed by all required parties.
- 3. To provide all students in the same class with equal time to cancel after beginning the educational program, the College extends the cancellation period and requires that students exercise the right to cancel by by 11:59PST on the seventh (7th) calendar day after their scheduled program start date.
- 4. Students may withdraw from the School at any time after the cancellation period and may receive a pro rata refund as described in the Refund Policy section.
- 5. Cancellation shall occur when the student provides notice of cancellation at the address of their respective campus. This can be communicated by mail, email or hand delivery.
- 6. A cancellation notice, if sent by mail, is effective when deposited in the mail properly addressed with proper postage.
- 7. A cancellation notice need not take any particular form and, however expressed, it is effective if it shows that the student no longer wishes to be bound by the Enrollment Agreement.
- 8. Upon cancellation, if the student has received Federal Student Financial Aid funds, the student is entitled to a refund of monies not paid from Federal Student Financial Aid program funds.





School Performance Fact Sheet Calendar Years 2022 & 2023

Educational Program: Vocational Nursing Prerequisite Course Program Length: 1 month

On-Time Completion Rates (Graduation Rates)

Includes data for the two calendar years prior to reporting.

Calendar Year	Number of Students Who Began the Program	Students Available for Graduation	Number of On- Time Graduates	On-Time Completion Rate
2022	519	519	453	87%
2023	474	474	406	86%

	TTTTO DOGULIT TITO TO TO TO THE		Time Graduates	Compication nate
2022	519	519	453	87%
2023	474	474	406	86%

Student's Initials: _____ Date: _____

Initial only after you have had sufficient time to read and understand the information.

Students Completing Within 150% of the Published Program Length

Calendar	Number of Students	Students Available	150% Graduates	150% Completion
Year	Who Began the Program	for Graduation		Rate
2022	519	519	148	29%
2023	474	474	5	1%

Student's Initials: Date	e:
--------------------------	----

Initial only after you have had sufficient time to read and understand the information.

Job Placement Rates (includes data for the two calendar years prior to reporting)

Calendar Year	Number of Students Who Began the Program	Number of Graduates	Graduates Available for Employment	Graduates Employed in the Field	Placement Rate % Employed in the Field
2022	519	459	459	0	0
2023	474	406	406	0	0

As an avocational course required for admission to the Vocational Nursing program, this course does not lead to employment. The following information is available upon request from the Career Services Department or Campus Director: a list of the employment positions determined to be within this program's field of study, and used to calculate job placement rates.



Gainfully Employed Categories (includes data for the two calendar years prior to reporting)

Part-Time vs. Full-Time Employment

Calendar Year	Graduate Employed in the Field 20-29 Hours Per Week	Graduates Employed in the Field at Least 30 Hours Per Week	Total Graduates Employed in the Field
2022	0	0	0
2023	0	0	0

Single Position vs. Concurrent Aggregated Position

Calendar Year	Graduates Employed in the Field in a Single Position	Graduates Employed in the Field in Concurrent Aggregated Positions	Total Graduates Employed in the Field
2022	0	0	0
2023	0	0	0

Self-Employed / Freelance Position

Calendar Year	Graduates Employed who are Self Employed or Working Freelance	Total Graduates Employed in the Field
	or working freelance	n ieid
2022	0	0
2023	0	0

Institution Employment

Calendar Year	Graduates Employed in the Field who are Employed by the Institution, an Employer Owned by the Institution, or an	Total Graduates Employed in the
	Employer who Shares Ownership with the Institution	Field
2022	0	0
2023	0	0

Student's initials:	Date:	
Initial only after you have	had sufficient time to rea	d and understand the information



License Examination Pass Rates (includes data for the two calendar year prior to reporting)

Calendar Year	Number of Graduates in Calendar Year	Number of Graduates Taking Exam	Number Who Passed First Available Exam	Number Who Failed First Available Exam	Pass Rate
2022	**	**	**	**	**
2023	**	**	**	**	**

^{**}This program does not lead to employment requiring licensure. Student's Initials: Date: Initial only after you have had sufficient time to read and understand the information. Salary and Wage Information (includes data for the two calendar years prior to reporting) **Graduates** Graduates \$20,001 \$25,001 \$30,001 No Salary \$35,001 Calendar **Available for Employed** in Information Year \$25,000 \$30,000 \$35,000 \$40,000 **Employment** Field Reported 2022 459 0 0 0 0 0 0 0 2023 474 0 0 0 0 0 As an avocational course required for admission to the Vocational Nursing program, this course does not lead to employment. A list of sources used to substantiate salary disclosures is available from the school. This information can be obtained upon request from the Career Services Department or Campus Director. Student's Initials: _____ Date: ____ Initial only after you have had sufficient time to read and understand the information. **Cost of Education Program** Total charges for the program for students completing on-time in 2022: \$1,703.00. Additional charges may be incurred if the program is not completed on-time. Total charges for the program for students completing on-time in 2023: \$1,800.00. Additional charges may be incurred if the program is not completed on-time. Student's Initials: _____ Date: Initial only after you have had sufficient time to read and understand the information.





Federal Student Loan Debt


Calendar	Most recent three	The average amount	The percentage of	The percentage of	
Year	year cohort default	of federal student	graduates in	enrolled students	
	rate, as reported by	loan debt of	2022/2023 who	in 2022/2023	
	the United State	2022/2023 graduates	took out federal	receiving federal	
	Department of	who took out federal	student loans to	student loans to	
	Education ¹	student loans at this	pay for this	pay for this	
		institution	program	program	
2022	0%	\$0	0%	0%	
2023	0%	\$0	0%	0%	

¹The percentage of students who defaulted on their federal student loans is called the Cohort Default Rate (CDR). It shows the percentage of this school's students who were more than 270 days (9 months) behind on their federal student loans within three years of when the first payment was due. This is the most recent CDR reported by the U.S. Department of Education for the OPEID of this institution.

This fact sheet is filed with the Bureau for Private Postsecondary Education. Regardless of any information you may have relating to completion rates, placement rates, starting salaries, or license exam passage rates, this fact sheet contains the information as calculated pursuant to state law.

Any questions a student may have regarding this fact sheet that have not been satisfactorily answered by the institution may be directed to the Bureau for Private Postsecondary Education at 1747 N. Market Blvd. Ste 225 Sacramento, CA 95834 or P.O. Box 980818, West Sacramento, CA 95798-0818, www.bppe.ca.gov, toll-free phone number (888) 370-7589 or fax (916) 263-1897.

Student Name – Print	
Student Signature	
School Official	





Definitions:

- "Number of Students Who Began the Program" means the number of students who began a program
 who were scheduled to complete the program within 100% of the published program length within the
 reporting calendar year and excludes all students who cancelled during the cancellation period.
- "Students Available for Graduation" is the number of students who began the program minus the number of students who have died, been incarcerated, or been called to active military duty.
- "Number of On-time Graduates" is the number of students who completed the program within 100% of the published program length within the reporting calendar year.
- "On-time Completion Rate" is the number of on-time graduates divided by the number of students available for graduation.
- "150% Graduates" is the number of students who completed the program within 150% of the program length (includes on-time graduates).
- "150% Completion Rate" is the number of students who completed the program in the reported calendar year within 150% of the published program length, including on-time graduates, divided by the number of students available for graduation.
- "Graduates Available for Employment" means the number of graduates minus the number of graduates unavailable for employment.
- "Graduates Unavailable for Employment" means the graduates who, after graduation, die, become
 incarcerated, are called to active military duty, are international students that leave the United States or
 do not have a visa allowing employment in the United States, or are continuing their education in an
 accredited or bureau-approved postsecondary institution.
- "Graduates Employed in the Field" means graduates who beginning within six months after a student
 completes the applicable educational program are gainfully employed, whose employment has been
 reported, and for whom the institution has documented verification of employment. For occupations for
 which the state requires passing an examination, the six months period begins after the announcement of
 the examination results for the first examination available after a student completes an applicable
 educational program.
- "Placement Rate Employed in the Field" is calculated by dividing the number of graduates gainfully employed in the field by the number of graduates available for employment.
- "Number of Graduates Taking Exam" is the number of graduates who took the first available exam in the reported calendar year.
- "First Available Exam Date" is the date for the first available exam after a student completed a program.
- "Passage Rate" is calculated by dividing the number of graduates who passed the exam by the number of graduates who took the reported licensing exam.
- "Number Who Passed First Available Exam" is the number of graduates who took and passed the first available licensing exam after completing the program.
- "Salary" is as reported by graduate or graduate's employer.
- "No Salary Information Reported" is the number of graduates for whom, after making reasonable attempts, the school was not able to obtain salary information.





STUDENT'S RIGHT TO CANCEL

- 1. The student has the right to cancel and obtain a refund of charges paid (as described in the Refund Policy section) through attendance at the first class session, or by 11:59PST on the seventh (7th) day after enrollment, whichever is later.
- 2. "Enrollment" as stated in No. 1 above is defined as the execution of an enrollment agreement signed by all required parties.
- 3. To provide all students in the same class with equal time to cancel after beginning the educational program, the College extends the cancellation period and requires that students exercise the right to cancel by by 11:59PST on the seventh (7th) calendar day after their scheduled program start date.
- 4. Students may withdraw from the School at any time after the cancellation period and may receive a pro rata refund as described in the Refund Policy section.
- 5. Cancellation shall occur when the student provides notice of cancellation at the address of their respective campus. This can be communicated by mail, email or hand delivery.
- 6. A cancellation notice, if sent by mail, is effective when deposited in the mail properly addressed with proper postage.
- 7. A cancellation notice need not take any particular form and, however expressed, it is effective if it shows that the student no longer wishes to be bound by the Enrollment Agreement.
- 8. Upon cancellation, if the student has received Federal Student Financial Aid funds, the student is entitled to a refund of monies not paid from Federal Student Financial Aid program funds.



School Performance Fact Sheet Calendar Years 2022 & 2023

Educational Program: Bachelor of Science in Nursing Program Lengths: 36 months

This program is new, therefore the number of students who graduate, the number who gain employment, and the salaries earned after finishing the program are unknown at this time. Information regarding general salary and placement statistics may be available from government sources or from the institution but is not equivalent to actual performance data. Data for this program is expected to be available for reporting as of 12/1/2025.

On-Time Completion Rates (Graduation Rates)

Includes data for the two calendar years prior to reporting.

Calendar Year	Number of Students Who Began the Program	Students Available for Graduation	Number of On- Time Graduates	On-Time Completion Rate
2022	0	0	0	0
2023	0	0	0	0

Student's Initials:	Date:
Initial only after you have had suffici	ent time to read and understand the information.

Students Completing Within 150% of the Published Program Length

Calendar Year	Number of Students Who Began the Program	Students Available for Graduation	150% Graduates	150% Completion Rate
2022	0	0	0	0
2023	0	0	0	0

Student	's initials:		Dat	e:				
Initial only	y after you	u have had	sufficient tii	ne to read	and und	erstand t	he inforn	nation.

Job Placement Rates (includes data for the two calendar years prior to reporting)

Calendar Year	Number of Students Who Began the Program	Number of Graduates	Graduates Available for Employment	Graduates Employed in the Field	Placement Rate % Employed in the Field
2022	0	0	0	0	0
2023	0	0	0	0	0

The following information is available upon request from the Career Services Department or Campus Director: a list of the employment positions determined to be within this program's field of study, and used to calculate job placement rates.



Gainfully Employed Categories (includes data for the two calendar years prior to reporting)

Part-Time vs. Full-Time Employment

Calendar Year	Graduate Employed in the Field 20-29 Hours Per Week	Graduates Employed in the Field at Least 30 Hours Per Week	Total Graduates Employed in the Field
2022	0	0	0
2023	0	0	0

Single Position vs. Concurrent Aggregated Position

Calendar Year	Graduates Employed in the Field in a Single Position	Graduates Employed in the Field in Concurrent Aggregated Positions	Total Graduates Employed in the Field
2022	0	0	0
2023	0	0	0

Self-Employed / Freelance Position

Calendar Year	Graduates Employed who are Self Employed or Working Freelance	Total Graduates Employed in the Field
2022	0	0
2023	0	0

Institution Employment

Calendar	Graduates Employed in the Field who are Employed by the	Total Graduates
Year	Institution, an Employer Owned by the Institution, or an Employer who Shares Ownership with the Institution	Employed in the Field
2022	0	0
2023	0	0

Initial only after you have had sufficient time to read and understand the information



Student's Initials: _____

<u>License Examination Pass Rates (includes data for the two calendar year prior to reporting)</u>

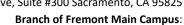
Calendar Year	Number of Graduates in Calendar Year	Number of Graduates Taking Exam	Number Who Passed First Available Exam	Number Who Failed First Available Exam	Pass Rate
2022	0	0	0	0	0
2023	0	0	0	0	0

Licensure examination passage data is not available from the state agency administering the examination. We are unable to collect data from 0 graduates.

	itials:	Date: _					
nitial only a	fter you have ha	ad sufficient tim	e to read a	and unders	tand the ir	nformation	ı .
arv and \	Nage Informat	tion <i>(includes</i>	data for	the two	calendar	vears prid	or to reporting
			<u></u>			y conception	
0.1	Graduates	Graduates	\$20,001	\$35,001	\$40,001	\$45,001	No Salary
Calendar	Available for	Employed in	-	-	-	-	Information
	Employment	Field	\$25,000	\$40,000	\$45,000	\$50,000	Reported
Year	Employment						
	0	0	0	0	0	0	0
2022	0	0	0	0	0	0	0
2022 2023	0	0	0	0	0	0	0

Date: _____







Cost of Education Program

Total charges for the program for students completing on-time in 2022: \$0.00. Additional charges may be incurred if the program is not completed on-time.

Total charges for the progra incurred if the program is n	•	_	\$0.00. Ad	dditional charge	s may be
Student's Initials:	Date:				
Initial only after you have	nad sufficient time to r	ead and understand t	he inform	ation.	



Federal Student Loan Debt

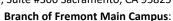
Calendar Years	Most recent three year cohort default rate, as reported by the United State Department of Education ¹	The average amount of federal student loan debt of 2021/2022 graduates who took out federal student loans at this institution	The percentage of graduates in 2021/2022 who took out federal student loans to pay for this program	The percentage of enrolled students in 2021/2022 receiving federal student loans to pay for this program
2022	0%	\$0	0%	0%
2023	0%	\$0	0%	0%

¹The percentage of students who defaulted on their federal student loans is called the Cohort Default Rate (CDR). It shows the percentage of this school's students who were more than 270 days (9 months) behind on their federal student loans within three years of when the first payment was due. This is the most recent CDR reported by the U.S. Department of Education for the OPEID of this institution.

This fact sheet is filed with the Bureau for Private Postsecondary Education. Regardless of any information you may have relating to completion rates, placement rates, starting salaries, or license exam passage rates, this fact sheet contains the information as calculated pursuant to state law.

Any questions a student may have regarding this fact sheet that have not been satisfactorily answered by the institution may be directed to the Bureau for Private Postsecondary Education at 1747 N. Market Blvd. Ste 225 Sacramento, CA 95834 or P.O. Box 980818, West Sacramento, CA 95798-0818, www.bppe.ca.gov, toll-free phone number (888) 370-7589 or fax (916) 263-1897.

Student Name – Print		
Student Signature	Date	
School Official	 Date	





Definitions:

- "Number of Students Who Began the Program" means the number of students who began a program who were scheduled to complete the program within 100% of the published program length within the reporting calendar year and excludes all students who cancelled during the cancellation period.
- "Students Available for Graduation" is the number of students who began the program minus the number of students who have died, been incarcerated, or been called to active military duty.
- "Number of On-time Graduates" is the number of students who completed the program within 100% of the published program length within the reporting calendar year.
- "On-time Completion Rate" is the number of on-time graduates divided by the number of students available for graduation.
- "150% Graduates" is the number of students who completed the program within 150% of the program length (includes on-time graduates).
- "150% Completion Rate" is the number of students who completed the program in the reported calendar year within 150% of the published program length, including on-time graduates, divided by the number of students available for graduation.
- "Graduates Available for Employment" means the number of graduates minus the number of graduates unavailable for employment.
- "Graduates Unavailable for Employment" means the graduates who, after graduation, die, become incarcerated, are called to active military duty, are international students that leave the United States or do not have a visa allowing employment in the United States, or are continuing their education in an accredited or bureau-approved postsecondary institution.
- "Graduates Employed in the Field" means graduates who beginning within six months after a student completes the applicable educational program are gainfully employed, whose employment has been reported, and for whom the institution has documented verification of employment. For occupations for which the state requires passing an examination, the six months period begins after the announcement of the examination results for the first examination available after a student completes an applicable educational program.
- "Placement Rate Employed in the Field" is calculated by dividing the number of graduates gainfully employed in the field by the number of graduates available for employment.
- "Number of Graduates Taking Exam" is the number of graduates who took the first available exam in the reported calendar year.
- "First Available Exam Date" is the date for the first available exam after a student completed a program.
- "Passage Rate" is calculated by dividing the number of graduates who passed the exam by the number of graduates who took the reported licensing exam.
- "Number Who Passed First Available Exam" is the number of graduates who took and passed the first available licensing exam after completing the program.
- "Salary" is as reported by graduate or graduate's employer.
- "No Salary Information Reported" is the number of graduates for whom, after making reasonable attempts, the school was not able to obtain salary information.





STUDENT'S RIGHT TO CANCEL

- 1. The student has the right to cancel and obtain a refund of charges paid (as described in the Refund Policy section) through attendance at the first class session, or by 11:59PST on the seventh (7th) day after enrollment, whichever is later.
- 2. "Enrollment" as stated in No. 1 above is defined as the execution of an enrollment agreement signed by all required parties.
- 3. To provide all students in the same class with equal time to cancel after beginning the educational program, the College extends the cancellation period and requires that students exercise the right to cancel by by 11:59PST on the seventh (7th) calendar day after their scheduled program start date.
- 4. Students may withdraw from the School at any time after the cancellation period and may receive a pro rata refund as described in the Refund Policy section.
- 5. Cancellation shall occur when the student provides notice of cancellation at the address of their respective campus. This can be communicated by mail, email or hand delivery.
- 6. A cancellation notice, if sent by mail, is effective when deposited in the mail properly addressed with proper postage.
- 7. A cancellation notice need not take any particular form and, however expressed, it is effective if it shows that the student no longer wishes to be bound by the Enrollment Agreement.
- 8. Upon cancellation, if the student has received Federal Student Financial Aid funds, the student is entitled to a refund of monies not paid from Federal Student Financial Aid program funds.



Caudanala Initiala.

School Performance Fact Sheet Calendar Years 2022 & 2023

Educational Program: Occupational Associate of Science in Physical Therapist Assistant **Program Lengths:** 20 months

This program is new, therefore the number of students who graduate, the number who gain employment, and the salaries earned after finishing the program are unknown at this time. Information regarding general salary and placement statistics may be available from government sources or from the institution but is not equivalent to actual performance data. Data for this program is expected to be available for reporting as of 12/1/2026.

On-Time Completion Rates (Graduation Rates)

Includes data for the two calendar years prior to reporting.

Calendar Year	Number of Students Who Began the Program	Students Available for Graduation	Number of On- Time Graduates	On-Time Completion Rate
2022	0	0	0	0
2023	0	0	0	0

Student's Initials:	Date:
Initial only after you have had suffici	ient time to read and understand the information.

Students Completing Within 150% of the Published Program Length

Calendar	Number of Students	Students Available	150% Graduates	150% Completion
Year	Who Began the Program	for Graduation		Rate
2022	0	0	0	0
2023	0	0	0	0

Student's initials:	Date:	
Initial only after you hav	ve had sufficient time to read a	and understand the information.

Data.



Job Placement Rates (includes data for the two calendar years prior to reporting)

Calendar Year	Number of Students Who Began the Program	Number of Graduates	Graduates Available for Employment	Graduates Employed in the Field	Placement Rate % Employed in the Field
2022	0	0	0	0	0
2023	0	0	0	0	0

The following information is available upon request from the Career Services Department or Campus Director: a list of the employment positions determined to be within this program's field of study, and used to calculate job placement rates.



Gainfully Employed Categories (includes data for the two calendar years prior to reporting)

Part-Time vs. Full-Time Employment

Calendar Year	Graduate Employed in the Field 20-29 Hours Per Week	Graduates Employed in the Field at Least 30 Hours Per Week	Total Graduates Employed in the Field
2022	0	0	0
2023	0	0	0

Single Position vs. Concurrent Aggregated Position

Calendar Year	Graduates Employed in the Field in a Single Position	Graduates Employed in the Field in Concurrent Aggregated Positions	Total Graduates Employed in the Field
2022	0	0	0
2023	0	0	0

Self-Employed / Freelance Position

Calendar Year	Graduates Employed who are Self Employed or Working Freelance	Total Graduates Employed in the Field
2022	0	0
2023	0	0

Institution Employment

Calendar	Graduates Employed in the Field who are Employed by the	Total Graduates
Year	Institution, an Employer Owned by the Institution, or an Employer who Shares Ownership with the Institution	Employed in the Field
2022	0	0
2023	0	0

Student's Initials:	Date:
Student Similais:	Date:

Initial only after you have had sufficient time to read and understand the information



License Examination Pass Rates (includes data for the two calendar year prior to reporting)

Calendar Year	Number of Graduates in Calendar Year	Number of Graduates Taking Exam	Number Who Passed First Available Exam	Number Who Failed First Available Exam	Pass Rate
2022	0	0	0	0	0
2023	0	0	0	0	0

2023	0	0		0		0	0
Licensure ex	amination passa	ge data is not av	ailable fro	m the state	e agency ac	dministerin	g the examinati
are unable to	o collect data fro	m 0 graduates.					
Student's In	itials:	Date: _					
nitial only a	fter you have ha	d sufficient tim	e to read a	and unders	tand the in	nformation	1.
-	-						
alary and V	Vage Informat	ion <i>(includes</i>	data for	the two	calendar	years prid	or to reportin
			400.004	40= 004	4.0.004	4	
Calendar	Graduates	Graduates	\$20,001	\$35,001	\$40,001	\$45,001	No Salary
Year	Available for	Employed in	- 635.000	- 640.000	-	- ¢=0.000	Information
2022	Employment	Field	\$25,000	-	\$45,000	\$50,000	Reported
2022	0	0	0	0	0	0	0
2023	0	0	0	0	0	0	0
	ces used to subs on request from						s information ca
Student's Ini	itials:	Date:					
nitial only a	fter you have ha	d sufficient tim	e to read :	and unders	tand the i	nformation	•
initial Office	iter you have no	a sufficient tim	e to read t	and unders	tana the n	iioiiiiatioii	1•
			C = 1				
		<u>Cost c</u>	of Educat	ion Progr	<u>am</u>		

Total charges for the program for students completing on-time in 2022: \$0.00. Additional charges may be incurred if the program is not completed on-time.

Total charges for the program for students completing on-time in 2023: \$0.00. Additional charges may be incurred if the program is not completed on-time.

Student's Initials:	Date:
Initial only after you have had suffic	cient time to read and understand the information.



Federal Student Loan Debt

Calendar Years	Most recent three year cohort default rate, as reported by the United State Department of Education ¹	The average amount of federal student loan debt of 2021/2022 graduates who took out federal student loans at this institution	The percentage of graduates in 2021/2022 who took out federal student loans to pay for this program	The percentage of enrolled students in 2021/2022 receiving federal student loans to pay for this program
2022	0%	\$0	0%	0%
2023	0%	\$0	0%	0%

¹The percentage of students who defaulted on their federal student loans is called the Cohort Default Rate (CDR). It shows the percentage of this school's students who were more than 270 days (9 months) behind on their federal student loans within three years of when the first payment was due. This is the most recent CDR reported by the U.S. Department of Education for the OPEID of this institution.

This fact sheet is filed with the Bureau for Private Postsecondary Education. Regardless of any information you may have relating to completion rates, placement rates, starting salaries, or license exam passage rates, this fact sheet contains the information as calculated pursuant to state law.

Any questions a student may have regarding this fact sheet that have not been satisfactorily answered by the institution may be directed to the Bureau for Private Postsecondary Education at 1747 N. Market Blvd. Ste 225 Sacramento, CA 95834 or P.O. Box 980818, West Sacramento, CA 95798-0818, www.bppe.ca.gov, toll-free phone number (888) 370-7589 or fax (916) 263-1897.

Student Name – Print		
Student Signature	Date	
School Official		





Definitions:

- "Number of Students Who Began the Program" means the number of students who began a program
 who were scheduled to complete the program within 100% of the published program length within the
 reporting calendar year and excludes all students who cancelled during the cancellation period.
- "Students Available for Graduation" is the number of students who began the program minus the number of students who have died, been incarcerated, or been called to active military duty.
- "Number of On-time Graduates" is the number of students who completed the program within 100% of the published program length within the reporting calendar year.
- "On-time Completion Rate" is the number of on-time graduates divided by the number of students available for graduation.
- "150% Graduates" is the number of students who completed the program within 150% of the program length (includes on-time graduates).
- "150% Completion Rate" is the number of students who completed the program in the reported calendar year within 150% of the published program length, including on-time graduates, divided by the number of students available for graduation.
- "Graduates Available for Employment" means the number of graduates minus the number of graduates unavailable for employment.
- "Graduates Unavailable for Employment" means the graduates who, after graduation, die, become
 incarcerated, are called to active military duty, are international students that leave the United States or
 do not have a visa allowing employment in the United States, or are continuing their education in an
 accredited or bureau-approved postsecondary institution.
- "Graduates Employed in the Field" means graduates who beginning within six months after a student
 completes the applicable educational program are gainfully employed, whose employment has been
 reported, and for whom the institution has documented verification of employment. For occupations for
 which the state requires passing an examination, the six months period begins after the announcement of
 the examination results for the first examination available after a student completes an applicable
 educational program.
- "Placement Rate Employed in the Field" is calculated by dividing the number of graduates gainfully employed in the field by the number of graduates available for employment.
- "Number of Graduates Taking Exam" is the number of graduates who took the first available exam in the reported calendar year.
- "First Available Exam Date" is the date for the first available exam after a student completed a program.
- "Passage Rate" is calculated by dividing the number of graduates who passed the exam by the number of graduates who took the reported licensing exam.
- "Number Who Passed First Available Exam" is the number of graduates who took and passed the first available licensing exam after completing the program.
- "Salary" is as reported by graduate or graduate's employer.
- "No Salary Information Reported" is the number of graduates for whom, after making reasonable attempts, the school was not able to obtain salary information.





STUDENT'S RIGHT TO CANCEL

- 1. The student has the right to cancel and obtain a refund of charges paid (as described in the Refund Policy section) through attendance at the first class session, or by 11:59PST on the seventh (7th) day after enrollment, whichever is later.
- 2. "Enrollment" as stated in No. 1 above is defined as the execution of an enrollment agreement signed by all required parties.
- 3. To provide all students in the same class with equal time to cancel after beginning the educational program, the College extends the cancellation period and requires that students exercise the right to cancel by by 11:59PST on the seventh (7th) calendar day after their scheduled program start date.
- 4. Students may withdraw from the School at any time after the cancellation period and may receive a pro rata refund as described in the Refund Policy section.
- 5. Cancellation shall occur when the student provides notice of cancellation at the address of their respective campus. This can be communicated by mail, email or hand delivery.
- 6. A cancellation notice, if sent by mail, is effective when deposited in the mail properly addressed with proper postage.
- 7. A cancellation notice need not take any particular form and, however expressed, it is effective if it shows that the student no longer wishes to be bound by the Enrollment Agreement.
- 8. Upon cancellation, if the student has received Federal Student Financial Aid funds, the student is entitled to a refund of monies not paid from Federal Student Financial Aid program funds.



School Performance Fact Sheet Calendar Years 2022 & 2023

Educational Program: Dental Assisting Program Length: 10 months

On-Time Completion Rates (Graduation Rates)

Includes data for the two calendar years prior to reporting.

Calendar Year	Number of Students Who Began the Program	Students Available for Graduation	Number of On- Time Graduates	On-Time Completion Rate	
2022	30	30	14	47%	
2023	26	26	16	62%	

2023	26	26	16	62%
Student's In	nitials:	Date:		

Initial only after you have had sufficient time to read and understand the information.

Students Completing Within 150% of the Published Program Length

Calendar	Number of Students	Students Available	150% Graduates	150% Completion
Year	Who Began the Program	for Graduation		Rate
2022	30	30	20	67%
2023	26	26	18	69%

Student's Initials:	Date:	_	
Initial only after you have h	ad sufficient time to read and under	rstand the information	

Job Placement Rates (includes data for the two calendar years prior to reporting)

Calendar Year	Number of Students Who Began the Program	Number of Graduates	Graduates Available for Employment	Graduates Employed in the Field	Placement Rate % Employed in the Field
2022	30	20	19	19	100%
2023	26	20	20	18	90%

The following information is available upon request from the Career Services Department or Campus Director: a list of the employment positions determined to be within this program's field of study, and used to calculate job placement rates.



Gainfully Employed Categories (includes data for the two calendar years prior to reporting)

Part-Time vs. Full-Time Employment

Calendar Year	Graduate Employed in the Field 20-29 Hours Per Week	Graduates Employed in the Field at Least 30 Hours Per Week	Total Graduates Employed in the Field
2022	3	16	19
2023	1	17	18

Single Position vs. Concurrent Aggregated Position

Calendar Year	Graduates Employed in the Field in a Single Position	Graduates Employed in the Field in Concurrent Aggregated Positions	Total Graduates Employed in the Field
2022	19	0	19
2023	18	0	18

Self-Employed / Freelance Position

Calendar Year	Graduates Employed who are Self Employed or Working Freelance	Total Graduates Employed in the Field
2022	0	19
2023	0	18

Institution Employment

Calendar Year	Graduates Employed in the Field who are Employed by the Institution, an Employer Owned by the Institution, or an Employer who Shares Ownership with the Institution	Total Graduates Employed in the Field
2022	0	19
2023	0	18

Student's Initials:	Date:	
_	 	

Initial only after you have had sufficient time to read and understand the information



<u>License Examination Pass Rates (includes data for the two calendar year prior to reporting)</u>

Calendar Year	Number of Graduates in Calendar Year	Number of Graduates Taking Exam	Number Who Passed First Available Exam	Number Who Failed First Available Exam	Pass Rate
2022	**	**	**	**	**
2023	**	**	**	**	**

^{**}This program does not lead to employment requiring licensure.

Student's Initials:	Date:
Initial only after you have had suffic	cient time to read and understand the information.

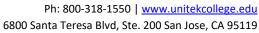
Salary and Wage Information (includes data for the two calendar years prior to reporting)

Calendar Year	Graduates Available for Employment	Graduates Employed in Field	\$30,001 - \$35,000	\$35,001 - \$40,000	\$40,001 - \$45,000	\$45,001 - \$50,000
2022	19	19	0	4	3	7
2023	20	18	0	0	7	9

Calendar Year	Graduates Available for Employment	Graduates Employed in Field	\$50,001 - \$55,000	\$55,001 - \$60,000	\$60,001 - \$65,000	No Salary Information Reported
2022	19	19	3	1	0	1
2023	20	18	2	0	0	0

A list of sources used to substantiate salary disclosures is available from the school. This information can be obtained upon request from the Career Services Department or Campus Director.

Student's Initials:	Date:	
Initial only after you	have had sufficient time to read and un	derstand the information.








Cost of Education Program

Initial only after you have had suffi	icient time to read and understand the information.				
Student's Initials:	Date:				
	tudents completing on-time in 2023: \$16,617.50. If the program is not completed on-time.				
Total charges for the program for students completing on-time in 2022: \$16,590.50. Additional charges may be incurred if the program is not completed on-time.					





Federal Student Loan Debt


Calendar	Most recent three	The average amount	The percentage of	The percentage of
Year	year cohort default	of federal student loan	graduates in	enrolled students in
	rate, as reported by	debt of 2022/2023	2022/2023 who took	2022/2023 receiving
	the United State	graduates who took	out federal student	federal student
	Department of	out federal student	loans to pay for this	loans to pay for this
	Education ¹	loans at this institution	program	program
2022	0%	\$6,635	85%	73%
2023	0%	\$5,803	70%	65%

¹The percentage of students who defaulted on their federal student loans is called the Cohort Default Rate (CDR). It shows the percentage of this school's students who were more than 270 days (9 months) behind on their federal student loans within three years of when the first payment was due. This is the most recent CDR reported by the U.S. Department of Education for the OPEID of this institution.

This fact sheet is filed with the Bureau for Private Postsecondary Education. Regardless of any information you may have relating to completion rates, placement rates, starting salaries, or license exam passage rates, this fact sheet contains the information as calculated pursuant to state law.

Any questions a student may have regarding this fact sheet that have not been satisfactorily answered by the institution may be directed to the Bureau for Private Postsecondary Education at 1747 N. Market Blvd. Ste 225 Sacramento, CA 95834 or P.O. Box 980818, West Sacramento, CA 95798-0818, www.bppe.ca.gov, toll-free phone number (888) 370-7589 or fax (916) 263-1897.


Student Name – Print		
Student Signature	Date	
 School Official	 Date	





Definitions:

- "Number of Students Who Began the Program" means the number of students who began a program who were scheduled to complete the program within 100% of the published program length within the reporting calendar year and excludes all students who cancelled during the cancellation period.
- "Students Available for Graduation" is the number of students who began the program minus the number of students who have died, been incarcerated, or been called to active military duty.
- "Number of On-time Graduates" is the number of students who completed the program within 100% of the published program length within the reporting calendar year.
- "On-time Completion Rate" is the number of on-time graduates divided by the number of students available for graduation.
- "150% Graduates" is the number of students who completed the program within 150% of the program length (includes on-time graduates).
- "150% Completion Rate" is the number of students who completed the program in the reported calendar year within 150% of the published program length, including on-time graduates, divided by the number of students available for graduation.
- "Graduates Available for Employment" means the number of graduates minus the number of graduates unavailable for employment.
- "Graduates Unavailable for Employment" means the graduates who, after graduation, die, become
 incarcerated, are called to active military duty, are international students that leave the United States or
 do not have a visa allowing employment in the United States, or are continuing their education in an
 accredited or bureau-approved postsecondary institution.
- "Graduates Employed in the Field" means graduates who beginning within six months after a student
 completes the applicable educational program are gainfully employed, whose employment has been
 reported, and for whom the institution has documented verification of employment. For occupations for
 which the state requires passing an examination, the six months period begins after the announcement of
 the examination results for the first examination available after a student completes an applicable
 educational program.
- "Placement Rate Employed in the Field" is calculated by dividing the number of graduates gainfully employed in the field by the number of graduates available for employment.
- "Number of Graduates Taking Exam" is the number of graduates who took the first available exam in the reported calendar year.
- "First Available Exam Date" is the date for the first available exam after a student completed a program.
- "Passage Rate" is calculated by dividing the number of graduates who passed the exam by the number of graduates who took the reported licensing exam.
- "Number Who Passed First Available Exam" is the number of graduates who took and passed the first available licensing exam after completing the program.
- "Salary" is as reported by graduate or graduate's employer.
- "No Salary Information Reported" is the number of graduates for whom, after making reasonable attempts, the school was not able to obtain salary information.





STUDENT'S RIGHT TO CANCEL

- 1. The student has the right to cancel and obtain a refund of charges paid (as described in the Refund Policy section) through attendance at the first class session, or by 11:59PST on the seventh (7th) day after enrollment, whichever is later.
- 2. "Enrollment" as stated in No. 1 above is defined as the execution of an enrollment agreement signed by all required parties.
- 3. To provide all students in the same class with equal time to cancel after beginning the educational program, the College extends the cancellation period and requires that students exercise the right to cancel by by 11:59PST on the seventh (7th) calendar day after their scheduled program start date.
- 4. Students may withdraw from the School at any time after the cancellation period and may receive a pro rata refund as described in the Refund Policy section.
- 5. Cancellation shall occur when the student provides notice of cancellation at the address of their respective campus. This can be communicated by mail, email or hand delivery.
- 6. A cancellation notice, if sent by mail, is effective when deposited in the mail properly addressed with proper postage.
- 7. A cancellation notice need not take any particular form and, however expressed, it is effective if it shows that the student no longer wishes to be bound by the Enrollment Agreement.
- 8. Upon cancellation, if the student has received Federal Student Financial Aid funds, the student is entitled to a refund of monies not paid from Federal Student Financial Aid program funds.



School Performance Fact Sheet Calendar Years 2022 & 2023

Educational Program: Medical Assisting **Program Length:** 9 months

On-Time Completion Rates (Graduation Rates)

Includes data for the two calendar years prior to reporting.

Calendar Year	Number of Students Who Began the Program	Students Available for Graduation	Number of On- Time Graduates	On-Time Completion Rate
2022	254	254	198	78%
2023	318	318	162	51%

Student's Initials:	Date:
Initial only after you have had suffici	ent time to read and understand the information.

Students Completing Within 150% of the Published Program Length

Calendar	Number of Students	Students Available	150% Graduates	150% Completion
Year	Who Began the Program	for Graduation		Rate
2022	254	254	214	84%
2023	318	318	182	57%

Student's Initials:	Date:	
Initial only after you have h	had sufficient time to read and	understand the information

Job Placement Rates (includes data for the two calendar years prior to reporting)

Calendar Year	Number of Students Who Began the Program	Number of Graduates	Graduates Available for Employment	Graduates Employed in the Field	Placement Rate % Employed in the Field
2022	254	217	214	161	75%
2023	318	185	182	123	68%

The following information is available upon request from the Career Services Department or Campus Director: a list of the employment positions determined to be within this program's field of study, and used to calculate job placement rates.



Gainfully Employed Categories (includes data for the two calendar years prior to reporting)

Part-Time vs. Full-Time Employment

Calendar Year	Graduate Employed in the Field 20-29 Hours Per Week	Graduates Employed in the Field at Least 30 Hours Per Week	Total Graduates Employed in the Field
2022	5	156	161
2023	2	121	123

Single Position vs. Concurrent Aggregated Position

Calendar Year	Graduates Employed in the Field in a Single Position	Graduates Employed in the Field in Concurrent Aggregated Positions	Total Graduates Employed in the Field
2022	161	0	161
2023	123	0	123

Self-Employed / Freelance Position

Calendar	Graduates Employed who are Self Employed	Total Graduates Employed in the
Year	or Working Freelance	Field
2022	0	161
2023	0	123

Institution Employment

Calendar Year	Graduates Employed in the Field who are Employed by the Institution, an Employer Owned by the Institution, or an Employer who Shares Ownership with the Institution	Total Graduates Employed in the Field
2022	0	161
2023	0	123

Student's Initials	: Date: _		
Initial only after	you have had sufficient tim	ne to read and understand	d the information



License Examination Pass Rates (includes data for the two calendar year prior to reporting)

Calendar Year	Number of Graduates in Calendar Year	Number of Graduates Taking Exam	Number Who Passed First Available Exam	Number Who Failed First Available Exam	Pass Rate
2022	**	**	**	**	**
2023	**	**	**	**	**

^{**}This program does not lead to employment requiring licensure.

Student's Initials:	Date:

Initial only after you have had sufficient time to read and understand the information.

Salary and Wage Information (includes data for the two calendar years prior to reporting)

Calendar Year	Graduates Available for Employment	Graduates Employed in Field	\$25,001 - \$30,000	\$30,001 - \$35,000	\$35,001 - \$40,000	\$40,001 - \$45,000	\$45,001 - \$50,000
2022	214	161	0	9	38	53	21
2023	182	123	0	1	14	27	38

Calendar Year	Graduates Available for Employment	Graduates Employed in Field	\$50,001 - \$55,000	\$55,001 - \$60,000	\$60,001 - \$65,000	\$65,001 - \$70,000	\$70,001 - \$75,000
2022	214	161	15	8	9	1	1
2023	182	123	16	10	10	5	0

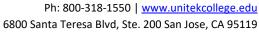
Calendar Year	Graduates Available for Employment	Graduates Employed in Field	\$75,001 - \$80,000	\$80,001 - \$85,000	\$85,001 - \$90,000	\$90,001 - \$95,000	\$95,001 - \$100,000
2022	214	161	0	1	0	0	0
2023	182	123	0	0	0	0	0

Calendar	Graduates	Graduates	\$100,001	No Salary
Year	Available for	Employed in	-	Information
	Employment	Field	+	Reported
2022	214	161	1	4
2023	182	123	0	2

A list of sources used to substantiate salary disclosures is available from the school. This information can be obtained upon request from the Career Services Department or Campus Director.

Student's Initials:	D	ate:

Initial only after you have had sufficient time to read and understand the information.



Branch of Fremont Main Campus



Cost of Education Program

Total charges for the program for students completing on-time in 2022: \$14,403.00. Additional charges may be incurred if the program is not completed on-time.

	tudents completing on-time in 2023: \$14,377.00 If the program is not completed on-time.
Student's Initials:	Date:
Initial only after you have had suff	icient time to read and understand the information.



Federal Student Loan Debt


Calendar	Most recent three	The average amount	The percentage of	The percentage of
Year	year cohort default	of federal student loan	graduates in	enrolled students
	rate, as reported by	debt of 2022/2023	2022/2023 who took	in 2022/2023
	the United State	graduates who took	out federal student	receiving federal
	Department of	out federal student	loans to pay for this	student loans to
	Education ¹	loans at this institution	program	pay for this
				program
2022	0%	\$3,104	42%	40%
2023	0%	\$3,399	49%	37%

¹The percentage of students who defaulted on their federal student loans is called the Cohort Default Rate (CDR). It shows the percentage of this school's students who were more than 270 days (9 months) behind on their federal student loans within three years of when the first payment was due. This is the most recent CDR reported by the U.S. Department of Education for the OPEID of this institution.

This fact sheet is filed with the Bureau for Private Postsecondary Education. Regardless of any information you may have relating to completion rates, placement rates, starting salaries, or license exam passage rates, this fact sheet contains the information as calculated pursuant to state law.

Any questions a student may have regarding this fact sheet that have not been satisfactorily answered by the institution may be directed to the Bureau for Private Postsecondary Education at 1747 N. Market Blvd. Ste 225 Sacramento, CA 95834 or P.O. Box 980818, West Sacramento, CA 95798-0818, www.bppe.ca.gov, toll-free phone number (888) 370-7589 or fax (916) 263-1897.

Student Name – Print	_	
Student Signature	Date	
School Official	 Date	





Definitions:

- "Number of Students Who Began the Program" means the number of students who began a program who were scheduled to complete the program within 100% of the published program length within the reporting calendar year and excludes all students who cancelled during the cancellation period.
- "Students Available for Graduation" is the number of students who began the program minus the number of students who have died, been incarcerated, or been called to active military duty.
- "Number of On-time Graduates" is the number of students who completed the program within 100% of the published program length within the reporting calendar year.
- "On-time Completion Rate" is the number of on-time graduates divided by the number of students available for graduation.
- "150% Graduates" is the number of students who completed the program within 150% of the program length (includes on-time graduates).
- "150% Completion Rate" is the number of students who completed the program in the reported calendar year within 150% of the published program length, including on-time graduates, divided by the number of students available for graduation.
- "Graduates Available for Employment" means the number of graduates minus the number of graduates unavailable for employment.
- "Graduates Unavailable for Employment" means the graduates who, after graduation, die, become
 incarcerated, are called to active military duty, are international students that leave the United States or
 do not have a visa allowing employment in the United States, or are continuing their education in an
 accredited or bureau-approved postsecondary institution.
- "Graduates Employed in the Field" means graduates who beginning within six months after a student
 completes the applicable educational program are gainfully employed, whose employment has been
 reported, and for whom the institution has documented verification of employment. For occupations for
 which the state requires passing an examination, the six months period begins after the announcement of
 the examination results for the first examination available after a student completes an applicable
 educational program.
- "Placement Rate Employed in the Field" is calculated by dividing the number of graduates gainfully employed in the field by the number of graduates available for employment.
- "Number of Graduates Taking Exam" is the number of graduates who took the first available exam in the reported calendar year.
- "First Available Exam Date" is the date for the first available exam after a student completed a program.
- "Passage Rate" is calculated by dividing the number of graduates who passed the exam by the number of graduates who took the reported licensing exam.
- "Number Who Passed First Available Exam" is the number of graduates who took and passed the first available licensing exam after completing the program.
- "Salary" is as reported by graduate or graduate's employer.
- "No Salary Information Reported" is the number of graduates for whom, after making reasonable attempts, the school was not able to obtain salary information.



Branch of Fremont Main Campus

STUDENT'S RIGHT TO CANCEL

- 1. The student has the right to cancel and obtain a refund of charges paid (as described in the Refund Policy section) through attendance at the first class session, or by 11:59PST on the seventh (7th) day after enrollment, whichever is later.
- 2. "Enrollment" as stated in No. 1 above is defined as the execution of an enrollment agreement signed by all required parties.
- 3. To provide all students in the same class with equal time to cancel after beginning the educational program, the College extends the cancellation period and requires that students exercise the right to cancel by by 11:59PST on the seventh (7th) calendar day after their scheduled program start date.
- 4. Students may withdraw from the School at any time after the cancellation period and may receive a pro rata refund as described in the Refund Policy section.
- 5. Cancellation shall occur when the student provides notice of cancellation at the address of their respective campus. This can be communicated by mail, email or hand delivery.
- 6. A cancellation notice, if sent by mail, is effective when deposited in the mail properly addressed with proper postage.
- 7. A cancellation notice need not take any particular form and, however expressed, it is effective if it shows that the student no longer wishes to be bound by the Enrollment Agreement.
- 8. Upon cancellation, if the student has received Federal Student Financial Aid funds, the student is entitled to a refund of monies not paid from Federal Student Financial Aid program funds.





School Performance Fact Sheet Calendar Years 2022 & 2023

Educational Program: Medical Office Administration **Program Length:** 9 months

On-Time Completion Rates (Graduation Rates)

Includes data for the two calendar years prior to reporting.

Calendar Year	Number of Students Who Began the Program	Students Available for Graduation	Number of On- Time Graduates	On-Time Completion Rate
2022	10	10	7	70%
2023	7	7	2	29%

Student's Initials:	Date:
Initial only after you have had suffice	cient time to read and understand the information.

Students Completing Within 150% of the Published Program Length

Calendar Year	Number of Students Who Began the Program	Students Available for Graduation	150% Graduates	150% Completion Rate
2022	10	10	7	70%
2023	7	7	4	57%

Student's Initials:	Date:	
Initial only after you	have had sufficient time to read a	and understand the information.

Job Placement Rates (includes data for the two calendar years prior to reporting)

Calendar Year	Number of Students Who Began the Program	Number of Graduates	Graduates Available for Employment	Graduates Employed in the Field	Placement Rate % Employed in the Field
2022	10	7	7	6	86%
2023	7	4	4	1	25%

The following information is available upon request from the Career Services Department or Campus Director: a list of the employment positions determined to be within this program's field of study, and used to calculate job placement rates.



C4...d.a...4/a.l.a.!4!a.l.a.

Gainfully Employed Categories (includes data for the two calendar years prior to reporting)

Part-Time vs. Full-Time Employment

Calendar Year	Graduate Employed in the Field 20-29 Hours Per Week	Graduates Employed in the Field at Least 30 Hours Per Week	Total Graduates Employed in the Field
2022	0	6	6
2023	0	1	1

Single Position vs. Concurrent Aggregated Position

Calendar Year	Graduates Employed in the Field in a Single Position	Graduates Employed in the Field in Concurrent Aggregated Positions	Total Graduates Employed in the Field
2022	6	0	6
2023	1	0	1

Self-Employed / Freelance Position

Calendar	Graduates Employed who are Self Employed	Total Graduates Employed in the
Year	or Working Freelance	Field
2022	0	6
2023	0	1

Institution Employment

Calendar	Graduates Employed in the Field who are Employed by the	Total Graduates
Year	Institution, an Employer Owned by the Institution, or an	Employed in the
	Employer who Shares Ownership with the Institution	Field
2022	0	6
2023	0	1

Student's initials:	Date:	
Initial only after you have	had sufficient time to re	ad and understand the information

D-4--



License Examination Pass Rates (includes data for the two calendar year prior to reporting)

Calendar Year	Number of Graduates in Calendar Year	Number of Graduates Taking Exam	Number Who Passed First Available Exam	Number Who Failed First Available Exam	Pass Rate
2022	**	**	**	**	**
2023	**	**	**	**	**

^{**}This program does not lead to employment requiring licensure.

Student's Initials: _____ Date: _____
Initial only after you have had sufficient time to read and understand the information.

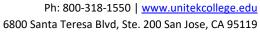
Salary and Wage Information (includes data for the two calendar years prior to reporting)

Calendar Year	Graduates Available for Employment	Graduates Employed in Field	\$20,001 - \$25,000	\$25,001 - \$30,000	\$30,001 - \$35,000	\$35,001 - \$40,000
2022	7	6	0	0	0	3
2023	4	1	0	0	0	0

Calendar Year	Graduates Available for Employment	Graduates Employed in Field	\$40,001 - \$45,000	\$45,001 - \$50,000	No Salary Information Reported
2022	7	6	2	1	0
2023	4	1	1	0	0

A list of sources used to substantiate salary disclosures is available from the school. This information can be obtained upon request from the Career Services Department or Campus Director.

Student's Initials:	Date:	
Initial only after you have	ve had sufficient time to rea	nd and understand the information.



Branch of Fremont Main Campus



Cost of Education Program

Total charges for the program for students completing on-time in 2022: \$13,720.00. Additional charges may be incurred if the program is not completed on-time.

Total charges for the progr Additional charges may be	•	ting on-time in 2023: \$13,557.00. is not completed on-time.	
Student's Initials:	Date:		
Initial only after you have	had sufficient time to re	ead and understand the information	



Federal Student Loan Debt


Calendar	Most recent three	The average	The percentage	The percentage of
Year	year cohort default	amount of federal	of graduates in	enrolled students
	rate, as reported by	student loan debt	2022/2023 who	in 2022/2023
	the United State	of 2022/2023	took out federal	receiving federal
	Department of	graduates who	student loans to	student loans to
	Education ¹	took out federal	pay for this	pay for this
		student loans at	program	program
		this institution		
2022	0%	\$4,532	57%	50%
2023	0%	\$6,767	100%	86%

¹The percentage of students who defaulted on their federal student loans is called the Cohort Default Rate (CDR). It shows the percentage of this school's students who were more than 270 days (9 months) behind on their federal student loans within three years of when the first payment was due. This is the most recent CDR reported by the U.S. Department of Education for the OPEID of this institution.

This fact sheet is filed with the Bureau for Private Postsecondary Education. Regardless of any information you may have relating to completion rates, placement rates, starting salaries, or license exam passage rates, this fact sheet contains the information as calculated pursuant to state law.

Any questions a student may have regarding this fact sheet that have not been satisfactorily answered by the institution may be directed to the Bureau for Private Postsecondary Education at 1747 N. Market Blvd. Ste 225 Sacramento, CA 95834 or P.O. Box 980818, West Sacramento, CA 95798-0818, www.bppe.ca.gov, toll-free phone number (888) 370-7589 or fax (916) 263-1897.


Student Name – Print	_
Student Signature	
School Official	





Definitions:

- "Number of Students Who Began the Program" means the number of students who began a program who were scheduled to complete the program within 100% of the published program length within the reporting calendar year and excludes all students who cancelled during the cancellation period.
- "Students Available for Graduation" is the number of students who began the program minus the number of students who have died, been incarcerated, or been called to active military duty.
- "Number of On-time Graduates" is the number of students who completed the program within 100% of the published program length within the reporting calendar year.
- "On-time Completion Rate" is the number of on-time graduates divided by the number of students available for graduation.
- "150% Graduates" is the number of students who completed the program within 150% of the program length (includes on-time graduates).
- "150% Completion Rate" is the number of students who completed the program in the reported calendar year within 150% of the published program length, including on-time graduates, divided by the number of students available for graduation.
- "Graduates Available for Employment" means the number of graduates minus the number of graduates unavailable for employment.
- "Graduates Unavailable for Employment" means the graduates who, after graduation, die, become
 incarcerated, are called to active military duty, are international students that leave the United States or
 do not have a visa allowing employment in the United States, or are continuing their education in an
 accredited or bureau-approved postsecondary institution.
- "Graduates Employed in the Field" means graduates who beginning within six months after a student
 completes the applicable educational program are gainfully employed, whose employment has been
 reported, and for whom the institution has documented verification of employment. For occupations for
 which the state requires passing an examination, the six months period begins after the announcement of
 the examination results for the first examination available after a student completes an applicable
 educational program.
- "Placement Rate Employed in the Field" is calculated by dividing the number of graduates gainfully employed in the field by the number of graduates available for employment.
- "Number of Graduates Taking Exam" is the number of graduates who took the first available exam in the reported calendar year.
- "First Available Exam Date" is the date for the first available exam after a student completed a program.
- "Passage Rate" is calculated by dividing the number of graduates who passed the exam by the number of graduates who took the reported licensing exam.
- "Number Who Passed First Available Exam" is the number of graduates who took and passed the first available licensing exam after completing the program.
- "Salary" is as reported by graduate or graduate's employer.
- "No Salary Information Reported" is the number of graduates for whom, after making reasonable attempts, the school was not able to obtain salary information.





STUDENT'S RIGHT TO CANCEL

- 1. The student has the right to cancel and obtain a refund of charges paid (as described in the Refund Policy section) through attendance at the first class session, or by 11:59PST on the seventh (7th) day after enrollment, whichever is later.
- 2. "Enrollment" as stated in No. 1 above is defined as the execution of an enrollment agreement signed by all required parties.
- 3. To provide all students in the same class with equal time to cancel after beginning the educational program, the College extends the cancellation period and requires that students exercise the right to cancel by by 11:59PST on the seventh (7th) calendar day after their scheduled program start date.
- 4. Students may withdraw from the School at any time after the cancellation period and may receive a pro rata refund as described in the Refund Policy section.
- 5. Cancellation shall occur when the student provides notice of cancellation at the address of their respective campus. This can be communicated by mail, email or hand delivery.
- 6. A cancellation notice, if sent by mail, is effective when deposited in the mail properly addressed with proper postage.
- 7. A cancellation notice need not take any particular form and, however expressed, it is effective if it shows that the student no longer wishes to be bound by the Enrollment Agreement.
- 8. Upon cancellation, if the student has received Federal Student Financial Aid funds, the student is entitled to a refund of monies not paid from Federal Student Financial Aid program funds.



School Performance Fact Sheet Calendar Years 2022 & 2023

Educational Program: Vocational Nursing **Program Lengths:** 1620 Hours

On-Time Completion Rates (Graduation Rates)

Includes data for the two calendar years prior to reporting.

Calendar Year	Number of Students Who Began the Program	Students Available for Graduation	Number of On- Time Graduates	On-Time Completion Rate
2022	327	327	238	73%
2023	311	311	239	77%

Student's Initials:	Date:	
Initial only after you have	had sufficient time to read a	and understand the information.

Students Completing Within 150% of the Published Program Length

Calendar Year	Number of Students Who Began the Program	Students Available for Graduation	150% Graduates	150% Completion Rate
2022	327	327	242	74%
2023	311	311	249	80%

Student's Initials:	Date:
Initial only after you have had suffici	ent time to read and understand the information.

Job Placement Rates (includes data for the two calendar years prior to reporting)

Calendar Year	Number of Students Who Began the Program	Number of Graduates	Graduates Available for Employment	Graduates Employed in the Field	Placement Rate % Employed in the Field
2022	327	243	240	136	57%
2023	311	249	246	158	64%

The following information is available upon request from the Career Services Department or Campus Director: a list of the employment positions determined to be within this program's field of study, and used to calculate job placement rates.



Gainfully Employed Categories (includes data for the two calendar years prior to reporting)

Part-Time vs. Full-Time Employment

Calendar Year	Graduate Employed in the Field 20-29 Hours Per Week	Graduates Employed in the Field at Least 30 Hours Per Week	Total Graduates Employed in the Field
	Field 20-29 Hours Per Week		• •
2022	1	135	136
2023	7	151	158

Single Position vs. Concurrent Aggregated Position

Calendar Year	Graduates Employed in the Field in a Single Position	Graduates Employed in the Field in Concurrent Aggregated Positions	Total Graduates Employed in the Field
2022	136	0	136
2023	158	0	158

Self-Employed / Freelance Position

Calendar Year	Graduates Employed who are Self Employed or Working Freelance	Total Graduates Employed in the Field
2022	0	136
2023	0	158

Institution Employment

Calendar Year	Graduates Employed in the Field who are Employed by the Institution, an Employer Owned by the Institution, or an Employer who Shares Ownership with the Institution	Total Graduates Employed in the Field
2022	0	136
2023	0	158

Student's Initials: _	 Date:		

Initial only after you have had sufficient time to read and understand the information



License Examination Pass Rates (includes data for the two calendar year prior to reporting)

Calendar Year	Number of Graduates in Calendar Year	Number of Graduates Taking Exam	Number Who Passed First Available Exam	Number Who Failed First Available Exam	Pass Rate
2022	243	209	183	26	88%
2023	249	237	223	14	94%

Licensure examination passage data is not available from the state agency administering the examination. We are unable to collect data from 34 graduates.

Student's Initials:	Date:	
Initial only after you ha	ve had sufficient time to read a	and understand the information

Salary and Wage Information (includes data for the two calendar years prior to reporting)

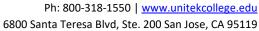
Calendar Year	Graduates Available for Employment	Graduates Employed in Field	\$30,001 - \$35,000	\$35,001 - \$40,000	\$45,001 - \$50,000	\$50,001 - \$55,000	\$55,001 - \$60,000	\$60,001 - \$65,000
2022	240	136	0	0	0	0	3	2
2023	246	158	0	0	0	0	2	5

Calendar Year	Graduates Available for Employment	Graduates Employed in Field	\$65,001 - \$70,000	\$70,001 - \$75,000	\$75,001 - \$80,000	\$80,001 - \$85,000	\$85,001 - \$90,000
2022	240	136	2	20	24	47	25
2023	246	158	4	9	16	29	43

Calendar Year	Graduates Available for Employment	Graduates Employed in Field	\$90,001 - \$95,000	\$95,001 - \$100,000	\$100,000 - +	No Salary Information Reported
2022	240	136	6	0	1	6
2023	246	158	16	1	1	32

A list of sources used to substantiate salary disclosures is available from the school. This information can be obtained upon request from the Career Services Department or Campus Director.

Student's Initials:	Date:	
Initial only after you	u have had sufficient time to read a	and understand the information.

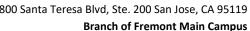






Cost of Education Program

Total charges for the program for students completing on-tin Additional charges may be incurred if the program is not cor	. ,
Total charges for the program for students completing on-tin Additional charges may be incurred if the program is not cor	• •
Student's Initials: Date:	
Initial only after you have had sufficient time to read and u	nderstand the information.





Federal Student Loan Debt


Calendar	Most recent three	The average amount	The percentage of	The percentage of
Year	year cohort default	of federal student loan	graduates in	enrolled students in
	rate, as reported by	debt of 2022/2023	2022/2023 who took	2022/2023 receiving
	the United State	graduates who took	out federal student	federal student
	Department of	out federal student	loans to pay for this	loans to pay for this
	Education ¹	loans at this institution	program	program
2022	0%	\$13,126	82%	77%
2023	0%	\$13,263	78%	74%

¹The percentage of students who defaulted on their federal student loans is called the Cohort Default Rate (CDR). It shows the percentage of this school's students who were more than 270 days (9 months) behind on their federal student loans within three years of when the first payment was due. This is the most recent CDR reported by the U.S. Department of Education for the OPEID of this institution.

This fact sheet is filed with the Bureau for Private Postsecondary Education. Regardless of any information you may have relating to completion rates, placement rates, starting salaries, or license exam passage rates, this fact sheet contains the information as calculated pursuant to state law.

Any questions a student may have regarding this fact sheet that have not been satisfactorily answered by the institution may be directed to the Bureau for Private Postsecondary Education at 1747 N. Market Blvd. Ste 225 Sacramento, CA 95834 or P.O. Box 980818, West Sacramento, CA 95798-0818, www.bppe.ca.gov, toll-free phone number (888) 370-7589 or fax (916) 263-1897.

Student Name – Print		
Student Signature	Date	
School Official	 Date	





Definitions:

- "Number of Students Who Began the Program" means the number of students who began a program who were scheduled to complete the program within 100% of the published program length within the reporting calendar year and excludes all students who cancelled during the cancellation period.
- "Students Available for Graduation" is the number of students who began the program minus the number of students who have died, been incarcerated, or been called to active military duty.
- "Number of On-time Graduates" is the number of students who completed the program within 100% of the published program length within the reporting calendar year.
- "On-time Completion Rate" is the number of on-time graduates divided by the number of students available for graduation.
- "150% Graduates" is the number of students who completed the program within 150% of the program length (includes on-time graduates).
- "150% Completion Rate" is the number of students who completed the program in the reported calendar year within 150% of the published program length, including on-time graduates, divided by the number of students available for graduation.
- "Graduates Available for Employment" means the number of graduates minus the number of graduates unavailable for employment.
- "Graduates Unavailable for Employment" means the graduates who, after graduation, die, become
 incarcerated, are called to active military duty, are international students that leave the United States or
 do not have a visa allowing employment in the United States, or are continuing their education in an
 accredited or bureau-approved postsecondary institution.
- "Graduates Employed in the Field" means graduates who beginning within six months after a student
 completes the applicable educational program are gainfully employed, whose employment has been
 reported, and for whom the institution has documented verification of employment. For occupations for
 which the state requires passing an examination, the six months period begins after the announcement of
 the examination results for the first examination available after a student completes an applicable
 educational program.
- "Placement Rate Employed in the Field" is calculated by dividing the number of graduates gainfully employed in the field by the number of graduates available for employment.
- "Number of Graduates Taking Exam" is the number of graduates who took the first available exam in the reported calendar year.
- "First Available Exam Date" is the date for the first available exam after a student completed a program.
- "Passage Rate" is calculated by dividing the number of graduates who passed the exam by the number of graduates who took the reported licensing exam.
- "Number Who Passed First Available Exam" is the number of graduates who took and passed the first available licensing exam after completing the program.
- "Salary" is as reported by graduate or graduate's employer.
- "No Salary Information Reported" is the number of graduates for whom, after making reasonable attempts, the school was not able to obtain salary information.



Branch of Fremont Main Campus

STUDENT'S RIGHT TO CANCEL

- 1. The student has the right to cancel and obtain a refund of charges paid (as described in the Refund Policy section) through attendance at the first class session, or by 11:59PST on the seventh (7th) day after enrollment, whichever is later.
- 2. "Enrollment" as stated in No. 1 above is defined as the execution of an enrollment agreement signed by all required parties.
- 3. To provide all students in the same class with equal time to cancel after beginning the educational program, the College extends the cancellation period and requires that students exercise the right to cancel by by 11:59PST on the seventh (7th) calendar day after their scheduled program start date.
- 4. Students may withdraw from the School at any time after the cancellation period and may receive a pro rata refund as described in the Refund Policy section.
- 5. Cancellation shall occur when the student provides notice of cancellation at the address of their respective campus. This can be communicated by mail, email or hand delivery.
- 6. A cancellation notice, if sent by mail, is effective when deposited in the mail properly addressed with proper postage.
- 7. A cancellation notice need not take any particular form and, however expressed, it is effective if it shows that the student no longer wishes to be bound by the Enrollment Agreement.
- 8. Upon cancellation, if the student has received Federal Student Financial Aid funds, the student is entitled to a refund of monies not paid from Federal Student Financial Aid program funds.



School Performance Fact Sheet Calendar Years 2022 & 2023

Educational Program: Vocational Nursing Prerequisite Course Program Length: 1 month

On-Time Completion Rates (Graduation Rates)

Includes data for the two calendar years prior to reporting.

Calendar Year	Number of Students Who Began the Program	Students Available for Graduation	Number of On- Time Graduates	On-Time Completion Rate
2022	511	511	436	85%
2023	454	454	366	81%

Student's Initials:	Date:
Initial only after you have had suffici	ent time to read and understand the information.

Students Completing Within 150% of the Published Program Length

Calendar	Number of Students	Students Available	150% Graduates	150% Completion
Year	Who Began the Program	for Graduation		Rate
2022	511	511	156	31%
2023	454	454	0	0%

Student's Initials:	Date:
Initial only after you have had suffic	ient time to read and understand the information.

Job Placement Rates (includes data for the two calendar years prior to reporting)

Calendar Year	Number of Students Who Began the Program	Number of Graduates	Graduates Available for Employment	Graduates Employed in the Field	Placement Rate % Employed in the Field
2022	511	437	437	0	0
2023	454	366	366	0	0

As an avocational course required for admission to the Vocational Nursing program, this course does not lead to employment. The following information is available upon request from the Career Services Department or Campus Director: a list of the employment positions determined to be within this program's field of study, and used to calculate job placement rates.





Gainfully Employed Categories (includes data for the two calendar years prior to reporting)

Part-Time vs. Full-Time Employment

Calendar Year	Graduate Employed in the Field 20-29 Hours Per Week	Graduates Employed in the Field at Least 30 Hours Per Week	Total Graduates Employed in the Field
2022	0	0	0
2023	0	0	0

Single Position vs. Concurrent Aggregated Position

Calendar Year	Graduates Employed in the Field in a Single Position	Graduates Employed in the Field in Concurrent Aggregated Positions	Total Graduates Employed in the Field
2022	0	0	0
2023	0	0	0

Self-Employed / Freelance Position

Calendar	Graduates Employed who are Self Employed	Total Graduates Employed in the
Year	or Working Freelance	Field
2022	0	0
2023	0	0

Institution Employment

Calendar Year	Graduates Employed in the Field who are Employed by the Institution, an Employer Owned by the Institution, or an Employer who Shares Ownership with the Institution	Total Graduates Employed in the Field
2022	0	0
2023	0	0

Student's Initials	: Date:	
Initial only after	you have had sufficient time to read and	understand the information



License Examination Pass Rates (includes data for the two calendar year prior to reporting)

Calendar Year	Number of Graduates in Calendar Year	Number of Graduates Taking Exam	Number Who Passed First Available Exam	Number Who Failed First Available Exam	Pass Rate
2022	**	**	**	**	**
2023	**	**	**	**	**

^{**}This program does not lead to employment requiring licensure. Student's Initials: ____ Date: _____ Initial only after you have had sufficient time to read and understand the information. Salary and Wage Information (includes data for the two calendar years prior to reporting) Graduates Graduates \$20,001 \$25,001 \$30,001 \$35,001 No Salary Calendar Available for Information **Employed** in Year \$35,000 **Employment** Field \$25,000 \$30,000 \$40,000 Reported 2022 437 0 0 0 0 0 2023 366 0 0 0 0 0 0 As an avocational course required for admission to the Vocational Nursing program, this course does not lead to employment A list of sources used to substantiate salary disclosures is available from the school. This information can be obtained upon request from the Career Services Department or Campus Director. Student's Initials: _____ Date: _____ Initial only after you have had sufficient time to read and understand the information. **Cost of Education Program** Total charges for the program for students completing on-time in 2022: \$1,703.00. Additional charges may be incurred if the program is not completed on-time. Total charges for the program for students completing on-time in 2023: \$1,800.00. Additional charges may be incurred if the program is not completed on-time. Student's Initials: Date: ____ Initial only after you have had sufficient time to read and understand the information.



UnitekCOLLEGE

Federal Student Loan Debt


Calendar	Most recent three	The average amount	The percentage of	The percentage of
Year	year cohort default	of federal student loan	graduates in	enrolled students in
	rate, as reported by	debt of 2022/2023	2022/2023 who took	2022/2023 receiving
	the United State	graduates who took	out federal student	federal student
	Department of	out federal student	loans to pay for this	loans to pay for this
	Education ¹	loans at this institution	program	program
2022	0%	\$0	0%	0%
2023	0%	\$0	0%	0%

¹The percentage of students who defaulted on their federal student loans is called the Cohort Default Rate (CDR). It shows the percentage of this school's students who were more than 270 days (9 months) behind on their federal student loans within three years of when the first payment was due. This is the most recent CDR reported by the U.S. Department of Education for the OPEID of this institution.

This fact sheet is filed with the Bureau for Private Postsecondary Education. Regardless of any information you may have relating to completion rates, placement rates, starting salaries, or license exam passage rates, this fact sheet contains the information as calculated pursuant to state law.

Any questions a student may have regarding this fact sheet that have not been satisfactorily answered by the institution may be directed to the Bureau for Private Postsecondary Education at 1747 N. Market Blvd. Ste 225 Sacramento, CA 95834 or P.O. Box 980818, West Sacramento, CA 95798-0818, www.bppe.ca.gov, toll-free phone number (888) 370-7589 or fax (916) 263-1897.

Student Name – Print		
Student Signature	 Date	
School Official	Date	





Definitions:

- "Number of Students Who Began the Program" means the number of students who began a program who were scheduled to complete the program within 100% of the published program length within the reporting calendar year and excludes all students who cancelled during the cancellation period.
- "Students Available for Graduation" is the number of students who began the program minus the number of students who have died, been incarcerated, or been called to active military duty.
- "Number of On-time Graduates" is the number of students who completed the program within 100% of the published program length within the reporting calendar year.
- "On-time Completion Rate" is the number of on-time graduates divided by the number of students available for graduation.
- "150% Graduates" is the number of students who completed the program within 150% of the program length (includes on-time graduates).
- "150% Completion Rate" is the number of students who completed the program in the reported calendar year within 150% of the published program length, including on-time graduates, divided by the number of students available for graduation.
- "Graduates Available for Employment" means the number of graduates minus the number of graduates unavailable for employment.
- "Graduates Unavailable for Employment" means the graduates who, after graduation, die, become
 incarcerated, are called to active military duty, are international students that leave the United States or
 do not have a visa allowing employment in the United States, or are continuing their education in an
 accredited or bureau-approved postsecondary institution.
- "Graduates Employed in the Field" means graduates who beginning within six months after a student
 completes the applicable educational program are gainfully employed, whose employment has been
 reported, and for whom the institution has documented verification of employment. For occupations for
 which the state requires passing an examination, the six months period begins after the announcement of
 the examination results for the first examination available after a student completes an applicable
 educational program.
- "Placement Rate Employed in the Field" is calculated by dividing the number of graduates gainfully employed in the field by the number of graduates available for employment.
- "Number of Graduates Taking Exam" is the number of graduates who took the first available exam in the reported calendar year.
- "First Available Exam Date" is the date for the first available exam after a student completed a program.
- "Passage Rate" is calculated by dividing the number of graduates who passed the exam by the number of graduates who took the reported licensing exam.
- "Number Who Passed First Available Exam" is the number of graduates who took and passed the first available licensing exam after completing the program.
- "Salary" is as reported by graduate or graduate's employer.
- "No Salary Information Reported" is the number of graduates for whom, after making reasonable attempts, the school was not able to obtain salary information.





STUDENT'S RIGHT TO CANCEL

- 1. The student has the right to cancel and obtain a refund of charges paid (as described in the Refund Policy section) through attendance at the first class session, or by 11:59PST on the seventh (7th) day after enrollment, whichever is later.
- 2. "Enrollment" as stated in No. 1 above is defined as the execution of an enrollment agreement signed by all required parties.
- 3. To provide all students in the same class with equal time to cancel after beginning the educational program, the College extends the cancellation period and requires that students exercise the right to cancel by by 11:59PST on the seventh (7th) calendar day after their scheduled program start date.
- 4. Students may withdraw from the School at any time after the cancellation period and may receive a pro rata refund as described in the Refund Policy section.
- 5. Cancellation shall occur when the student provides notice of cancellation at the address of their respective campus. This can be communicated by mail, email or hand delivery.
- 6. A cancellation notice, if sent by mail, is effective when deposited in the mail properly addressed with proper postage.
- 7. A cancellation notice need not take any particular form and, however expressed, it is effective if it shows that the student no longer wishes to be bound by the Enrollment Agreement.
- 8. Upon cancellation, if the student has received Federal Student Financial Aid funds, the student is entitled to a refund of monies not paid from Federal Student Financial Aid program funds.