

Presbyterian Theological Seminary in America Institution Code: 1919861

15605 Carmenita Rd., Santa Fe Springs, CA. 90670 Office: 562-926-1023, Fax: 562-926-1025, www.ptsa.edu

# School Performance Fact Sheet 2022 & 2023 Calendar Years

English Language Studies Program (ELSP): (2 yeas, 6 trimesters)

## **On-Time Completion Rates**

Calendar Year	Number of Students Who Began the Program <sup>1</sup>	Students Available for Graduation <sup>2</sup>	Number of On-Time Graduates <sup>3</sup>	On-Time Completion Rate <sup>4</sup>
2022	0	0	0	0%
2023	0	0	0	0%

Student's Initials:	Date:
Initial only after you have h	ad sufficient time to read and understand the information

### **Job Placement Rates**

Calendar Year	Number of Students Who Began theProgram <sup>1</sup>	Number of Graduates <sup>3</sup>	Graduates Available for Employment <sup>7</sup>	Graduates Employed in the Field <sup>8</sup>	Placement Rate % Employed in the Field <sup>9</sup>
2022	0	0	0	0	0%
2023	0	0	0	0	0%

<sup>\*</sup> You may obtain from the institution a list of the employment positions determined to be in the field for which a student received education and training from the main office.

#### • EMPLOYMENT POSITION/TITLES

General office worker/clerk, TESOL instructor, Translator

# **Gainfully Employed Categories**

# Part-Time vs. Full-Time Employment

Calendar Year	Graduates Employed in the Field 20-29 Hours Per Week <sup>8</sup>	Graduates Employed in the Field at Least 30 Hours Per Week	Total Graduates Employed in the Field
2022	0	0	0
2023	0	0	0

# **Single Position vs. Concurrent Aggregated Position**

Calendar Year	Graduates Employed in the Field in a Single Position	Graduates Employed in the Field in Concurrent Aggregated Position	Total Graduates Employed in the Field
2022	0	0	0
2023	0	0	0

## **Self-Employed / Freelance Positions**

Calendar Year	Graduates Employed who are Self-Employed or Working Freelance	Total Graduates Employed in the Field
2022	0	0
2023	0	0

## **Institutional Employment**

Calendar Year	Graduates Employed in the Field who are Employed by the Institution, an Employer Owned by the Institution, or an Employer who shares  Ownership with the Institution.	Total Graduates Employed in the Field
2022	0	0
2023	0	0

Student's Initials:	Date:	<u></u>
Initial only after you hav	e had sufficient	time to read and understand the information.
<b>License Examination F</b>	Passage Rates	
PTSA does not offer any p	program for passi	ing any licensure examination.
Student's Initials:	Date:	<u> </u>
Initial only after you hav	e had sufficient	time to read and understand the information.

## **Salary and Wage Information**

Ctudont's Initials

Annual Salary and wages reported for graduates employed in the field.

Data

Calendar Year	Graduates Available for Employment <sup>7</sup>	Graduates Employed in the Field <sup>8</sup>	\$20,001 to \$25,000	\$25,001 to \$30,000	\$35,001 to \$40,000	\$40,001 to \$45,000	No Salary Information Reported	
2022	0	0	0	0	0	0	0	
2023	0	0	0	0	0	0	0	Ì

<sup>\*</sup>Students are entitled to a list of the objective sources of information used to substantiate the salary disclosure. To obtain this list, please ask an institutional representative where to view this list.

<b>Student's Initials:</b>	Date:	


Initial only after you have had sufficient time to read and understand the information.

#### **Cost of Education Program**

School Official

Total charges for the program for students completing on time in 2022: \$14,517.50 Total charges may be higher for students that do not complete on time. Total charges for the program for students completing on time in 2023: \$14,547.50 Total charges may be higher for students that do not complete on time. Student's Initials: \_\_\_\_\_ Date: \_\_\_\_ Initial only after you have had sufficient time to read and understand the information. Federal Student Loan Debt This program is not eligible for Federal student Loan. **Student's Initials:** Date: Initial only after you have had sufficient time to read and understand the information. This fact sheet is filed with the Bureau for Private Postsecondary Education. Regardless of any information you may have relating to completion rates, placement rates, starting salaries, or license exam passage rates, this fact sheet contains the information as calculated pursuant to state law. Any questions a student may have regarding this fact sheet that have not been satisfactorily answered by the institution may be directed to the Bureau for Private Postsecondary Education at: 1747 N. Market Blvd. Suite 225, Sacramento, CA 95834, www.bppe.ca.gov, toll free telephone number (888)370-7589 or by fax (916)263-1897. **Student Name - Print Student Signature** Date

Date



#### **Definitions**

- "Number of Students Who Began the Program" means the number of students who began a program who were scheduled to complete the program within 100% of the published program length within the reporting calendar year and excludes all students who cancelled during the cancellation period.
- "Students Available for Graduation" is the number of students who began the program minus the number of students who have died, been incarcerated, or been called to active military duty.
- "Number of On-time Graduates" is the number of students who completed the program within 100% of the published program length within the reporting calendar year.
- "On-time Completion Rate" is the number of on-time graduates divided by the number of students available for graduation.
- "150% Graduates" is the number of students who completed the program within 150% of the program length (includes on-time graduates).
- "150% Completion Rate" is the number of students who completed the program in the reported calendar year within 150% of the published program length, including on-time graduates, divided by the number of students available for graduation
- . "Graduates Available for Employment" means the number of graduates minus the number of graduates unavailable for employment.
- "Graduates Unavailable for Employment" means the graduates who, after graduation, die, become incarcerated, are called to active military duty, are international students that leave the United States or do not have a visa allowing employment in the United States, or are continuing their education in an accredited or bureau-approved postsecondary institution.
- "Graduates Employed in the Field" means graduates who beginning within six months after a student completes the applicable educational program are gainfully employed, whose employment has been reported, and for whom the institution has documented verification of employment. For occupations for which the state requires passing an examination, the six months period begins after the announcement of the examination results for the first examination available after a student completes an applicable educational program.
- "Placement Rate Employed in the Field" is calculated by dividing the number of graduates gainfully employed in the field by the number of graduates available for employment.
- "Number of Graduates Taking Exam" is the number of graduates who took the first available exam in the reported calendar year.
- "First Available Exam Date" is the date for the first available exam after a student completed a program.
- "Passage Rate" is calculated by dividing the number of graduates who passed the exam by the number of graduates who took the reported licensing exam.
- "Number Who Passed First Available Exam" is the number of graduates who took and passed the first available licensing exam after completing the program.
- "Salary" is as reported by graduate or graduate's employer.
- "No Salary Information Reported" is the number of graduates for whom, after making reasonable attempts, the school was not able to obtain salary information

## STUDENT'S RIGHT TO CANCEL

The student has the right to cancel the enrollment agreement and obtain a refund of charges paid through attendance at the first-class session, or the seventh day after enrollment, whichever is later. Thereafter, you also have the right to stop school at any time; and you have the right to receive a pro rata refund if you have completed 60 percent or less of the scheduled hours in the current payment period in your program through the last day of attendance.

The notice of cancellation shall be in writing and submitted directly to the Administration office, a withdrawal may be initiated by the student's written notice or by the institution due to student's academics or conduct, including, but not necessarily limited to, a student's lack of attendance.



Presbyterian Theological Seminary in America Institution Code: 1919861

15605 Carmenita Rd., Santa Fe Springs, CA. 90670 Office: 562-926-1023, Fax: 562-926-1025, www.ptsa.edu

# **School Performance Fact Sheet 2022 & 2023 Calendar Years**

# Certificate of Professional Chaplaincy: (2 yeas, 4 semesters)

\* This program is new. Therefore, the number of students who graduate, the number of students who are placed, or the starting salary you can earn after finishing the educational program are unknown at this time. Information regarding general salary and placement statistics may be available from government sources or from the institution but is not equivalent to actual performance data. This program was approved by the Bureau on 05/19/2022. As of 07/01/2025, two full years of data for this program will be available.

## **On-Time Completion Rates**

Calendar Year	Number of Students Who Began the Program <sup>1</sup>	Students Available for Graduation <sup>2</sup>	Number of On-Time Graduates <sup>3</sup>	On-Time Completion Rate <sup>4</sup>
2022	N/A	N/A	N/A	N/A
2023	N/A	N/A	N/A	N/A

Student's Initials:	Date:
Initial only after you have h	ad sufficient time to read and understand the information.

#### **Job Placement Rates**

Calendar Year	Number of Students Who Began theProgram <sup>1</sup>	Number of Graduates <sup>3</sup>	Graduates Available for Employment <sup>7</sup>	Graduates Employed in the Field <sup>8</sup>	Placement Rate % Employed in the Field <sup>9</sup>
2022	N/A	N/A	N/A	N/A	N/A
2023	N/A	N/A	N/A	N/A	N/A

<sup>\*</sup> You may obtain from the institution a list of the employment positions determined to be in the field for which a student received education and training from the main office.

## • EMPLOYMENT POSITION/TITLES

Hospital Chaplaincy

# **Gainfully Employed Categories**

# Part-Time vs. Full-Time Employment

Calendar Year	Graduates Employed in the Field 20-29 Hours Per Week <sup>8</sup>	Graduates Employed in the Field at Least 30 Hours Per Week	Total Graduates Employed in the Field
2022	N/A	N/A	N/A
2023	N/A	N/A	N/A

# Single Position vs. Concurrent Aggregated Position

Calendar Year	Graduates Employed in the Field in a Single Position	Graduates Employed in the Field in Concurrent Aggregated Position	Total Graduates Employed in the Field
2022	N/A	N/A	N/A
2023	N/A	N/A	N/A

# **Self-Employed / Freelance Positions**

Calendar Year	Graduates Employed who are Self-Employed or Working Freelance	Total Graduates Employed in the Field
2022	N/A	N/A
2023	N/A	N/A

# **Institutional Employment**

Calendar Year	Graduates Employed in the Field who are Employed by the Institution, an Employer Owned by the Institution, or an Employer who shares  Ownership with the Institution.	Total Graduates Employed in the Field
2022	N/A	N/A
2023	N/A	N/A

Student's Initials:	Date:
Initial only after you hav	had sufficient time to read and understand the information.

# **License Examination Passage Rates**

Calendar Year	Number of Graduates in Calendar Year	Number of Graduates Taking Exam	Number Who Passed First Available Exam	Number Who Failed First Available Exam	Passage Rate
2022	N/A	N/A	N/A	N/A	N/A
2023	N/A	N/A	N/A	N/A	N/A

Licensure examination passage data is not available from the state agency administering the examination.

We are unable to collect data from # graduates. PTSA does not offer any program for passing any licensure examination. PTSA does not offer any program for passing any licensure examination. Student's Initials: Date: Initial only after you have had sufficient time to read and understand the information. **Salary and Wage Information** Annual Salary and wages reported for graduates employed in the field. No Salary \$20,001 \$25,001 \$35,001 \$40,001 Graduates Graduates Calendar Information Available for Employed in to to to to Year the Field<sup>8</sup> \$25,000 \$30,000 \$40,000 \$45,000 Employment<sup>7</sup> Reported N/A 2022 N/A 2023 \*Students are entitled to a list of the objective sources of information used to substantiate the salary disclosure. To obtain this list, please ask an institutional representative where to view this list. Student's Initials: Date: Initial only after you have had sufficient time to read and understand the information. **Cost of Education Program** Total charges for the program for students completing on time in 2022: \$4,710.00 Total charges may be higher for students that do not complete on time. Total charges for the program for students completing on time in 2023: \$4,710.00 Total charges may be higher for students that do not complete on time. Student's Initials: Date: Initial only after you have had sufficient time to read and understand the information.


#### Federal Student Loan Debt

This program is not eligible for Federal student Loan.

Student's Initials: \_\_\_\_\_ Date: \_\_\_\_ Initial only after you have had sufficient time to read and understand the information. This fact sheet is filed with the Bureau for Private Postsecondary Education. Regardless of any information you may have relating to completion rates, placement rates, starting salaries, or license exam passage rates, this fact sheet contains the information as calculated pursuant to state law.


Any questions a student may have regarding this fact sheet that have not been satisfactorily answered by the institution may be directed to the Bureau for Private Postsecondary Education at: 1747 N. Market Blvd. Suite 225, Sacramento, CA 95834, <a href="https://www.bppe.ca.gov">www.bppe.ca.gov</a>, toll free telephone number (888)370-7589 or by fax (916)263-1897.

Student Name – Print		
Student Signature	Date	
School Official		



#### **Definitions**

- "Number of Students Who Began the Program" means the number of students who began a program who were scheduled to complete the program within 100% of the published program length within the reporting calendar year and excludes all students who cancelled during the cancellation period.
- "Students Available for Graduation" is the number of students who began the program minus the number of students who have died, been incarcerated, or been called to active military duty.
- "Number of On-time Graduates" is the number of students who completed the program within 100% of the published program length within the reporting calendar year.
- "On-time Completion Rate" is the number of on-time graduates divided by the number of students available for graduation.
- "150% Graduates" is the number of students who completed the program within 150% of the program length (includes on-time graduates).
- "150% Completion Rate" is the number of students who completed the program in the reported calendar year within 150% of the published program length, including on-time graduates, divided by the number of students available for graduation
- . "Graduates Available for Employment" means the number of graduates minus the number of graduates unavailable for employment.
- "Graduates Unavailable for Employment" means the graduates who, after graduation, die, become incarcerated, are called to active military duty, are international students that leave the United States or do not have a visa allowing employment in the United States, or are continuing their education in an accredited or bureau-approved postsecondary institution.
- "Graduates Employed in the Field" means graduates who beginning within six months after a student completes the applicable educational program are gainfully employed, whose employment has been reported, and for whom the institution has documented verification of employment. For occupations for which the state requires passing an examination, the six months period begins after the announcement of the examination results for the first examination available after a student completes an applicable educational program.
- "Placement Rate Employed in the Field" is calculated by dividing the number of graduates gainfully employed in the field by the number of graduates available for employment.
- "Number of Graduates Taking Exam" is the number of graduates who took the first available exam in the reported calendar year.
- "First Available Exam Date" is the date for the first available exam after a student completed a program.
- "Passage Rate" is calculated by dividing the number of graduates who passed the exam by the number of graduates who took the reported licensing exam.
- "Number Who Passed First Available Exam" is the number of graduates who took and passed the first available licensing exam after completing the program.
- "Salary" is as reported by graduate or graduate's employer.
- "No Salary Information Reported" is the number of graduates for whom, after making reasonable attempts, the school was not able to obtain salary information



## **STUDENT'S RIGHT TO CANCEL**

The student has the right to cancel the enrollment agreement and obtain a refund of charges paid through attendance at the first-class session, or the seventh day after enrollment, whichever is later. Thereafter, you also have the right to stop school at any time; and you have the right to receive a pro rata refund if you have completed 60 percent or less of the scheduled hours in the current payment period in your program through the last day of attendance.

The notice of cancellation shall be in writing and submitted directly to the Administration office, a withdrawal may be initiated by the student's written notice or by the institution due to student's academics or conduct, including, but not necessarily limited to, a student's lack of attendance.



Presbyterian Theological Seminary in America

**Institution Code: 1919861** 

15605 Carmenita Rd., Santa Fe Springs, CA. 90670 Office: 562-926-1023, Fax: 562-926-1025, www.ptsa.edu

# School Performance Fact Sheet 2022 & 2023 Calendar Years

Bachelor of Arts in Theology (B.A. Th.): (4 years, 8 semesters)

## **On-Time Completion Rates(Graduation Rates)**

Calendar Year	Number of Students Who Began the Program <sup>1</sup>	Students Available for Graduation <sup>2</sup>	Number of on-time Graduates <sup>3</sup>	On-Time Completion Rate <sup>4</sup>
2022	17	17	4	24%
2023	12	12	3	25%

<b>Student's Initials:</b>	Date:	

Initial only after you have had sufficient time to read and understand the information.

#### **Job Placement Rates**

Cale ndar Year	Number of Students Who Began Program <sup>1</sup>	Number of Graduates <sup>3</sup>	Graduates Available for Employment <sup>7</sup>	Graduates Employed in the Field <sup>8</sup>	Placement Rate % Employed in the Field <sup>9</sup>
2022	17	4	1	0	0%
2023	12	3	0	0	0%

<sup>\*</sup> You may obtain from the institution a list of the employment positions determined to be in the field for which a student received education and training from the main office.

#### EMPLOYMENT POSITION/TITLES

### Clergy

Clergy which includes employment position(s) with following title(s):

Associate Pastor, Teaching Pastor, English Ministry Pastor, Youth Pastor, Children's Ministry Pastor, and Praise & Worship Pastor.

#### **Religious Workers**

Religious Workers which includes employment position(s) with following title(s): Missionaries, Mobilizer for Mission



2023

# **Gainfully Employed Categories** Part-Time vs. Full-Time Employment

Calendar	Graduates Employed in the Field	Graduates Employed in the Field	Total Graduates
Year	20-29 Hours Per Week	at Least 30 Hours Per Week	Employed in the Field
2022	0	0	0

## Single Position vs. Concurrent Aggregated Position

0

0

Calendar Year	Graduates Employed in the Field in a Single Position	Graduates Employed in the Field in Concurrent Aggregated Position	Total Graduates Employed in the Field
2022	0	0	0
2023	0	0	0

## **Self-Employed / Freelance Positions**

Calendar Year	Graduates Employed who are Self-Employed or Working Freelance	Total Graduates Employed in the Field
2022	0	0
2023	0	0

# **Institutional Employment**

Calendar Year	Graduates Employed in the Field who are Employed by the Institution, an Employer Owned by the Institution, or an Employer who shares Ownership with the Institution.	Total Graduates Employed in the Field	
2022	0	0	
2023	0	0	

Student's Initials: \_\_\_\_\_ Date: \_\_\_\_

Initial only after you have had sufficient time to read and understand the information.

# **License Examination Passage Rates**

Calendar Year	Number of Graduates in Calendar Year	Number of Graduates Taking Exam	Number Who Passed First Available Exam	Number Who Failed First Available Exam	Passage Rate
2022	N/A	N/A	N/A	N/A	N/A
2023	N/A	N/A	N/A	N/A	N/A

Licensure examination passage data is not available from the state agency administering the examination.

We are unable to collect data from # graduates. PTSA does not offer any program for passing any licensure examination.

Student's Initials: _	Date:	_		
Initial only after yo	u have had sufficient ti	me to read and	understand t	he information.

# **Salary and Wage Information**

Annual Salary and wages reported for graduates employed in the field.

Calendar Year	Graduates Available for Employment <sup>7</sup>	Graduates Employed in the Field <sup>8</sup>	\$20,001 to \$25,000	\$25,001 to \$30,000	\$35,001 to \$40,000	\$40,001 to \$45,000	No Salary Information Reported
2022	1	0	0	0	0	0	0
2023	0	0	0	0	0	0	0

<sup>\*</sup>A list of sources used to substantiate salary disclosures is available from the school. To obtain this list, please ask the main office.

Student's Initials: \_\_\_\_\_ Date: \_\_\_\_\_

## **Cost of Education Program**

Cost of Education 110gram
Total charges for the program for students completing on time in 2022: <u>\$35,397.50</u> Total charges may be higher for students that do not complete on time.
Total charges for the program for students completing on time in <b>2023</b> : <b>§ 35,397.50</b> Total charges may be higher for students that do not complete on time.
Student's Initials: Date: Initial only after you have had sufficient time to read and understand the information.

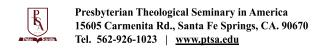
Initial only after you have had sufficient time to read and understand the information.

## **Federal Student Loan Debt**

Calendar Year(s)	Most recent three year cohort default rate, as reported by the United State Department of Education. <sup>1</sup>	The percentage of enrolled students in 2022/2023 receiving federal student loans to pay for this program.	The percentage of graduates in 2022/2023 who took out federal student loans to pay for this program	The average amount of federal student loan debt of 2022/2023 graduates who took out federal student loans at this institution.
2022	N/A	0%	0%	\$12,500
2023	0	4%	0%	0

<sup>1</sup> The percentage of students who defaulted on their federal student loans is called the Cohort Default Rate(CDR). It shows the
percentage of this school's students who were more than 270 days(9 months) behind on their federal student loans within three
vears of when the first payment was due. This is the most recent CDR reported by the U.S. Department of Education.

Student's Initials:	Date:	
Initial only after you ha	ve had sufficient time to rea	nd and understand the information.




**School Official** 

This fact sheet is filed with the Bureau for Private Postsecondary Education. Regardless of any information you may have relating to completion rates, placement rates, starting salaries, or license exam passage rates, this fact sheet contains the information as calculated pursuant to state law.


institution may be directed t	have regarding this fact sheet of the Bureau for Private Postson.  w.bppe.ca.gov, toll free telephore.	econdary Education	n at: 1747 N. Market Blvd	l. Suite 225,
	Student Signature	 Date		
Student Ivanie – Frint	Student Signature	Date		

**Date** 



#### **Definitions**

- "Number of Students Who Began the Program" means the number of students who began a program who were scheduled to complete the program within 100% of the published program length within the reporting calendar year and excludes all students who cancelled during the cancellation period.
- "Students Available for Graduation" is the number of students who began the program minus the number of students who have died, been incarcerated, or been called to active military duty.
- "Number of On-time Graduates" is the number of students who completed the program within 100% of the published program length within the reporting calendar year.
- "On-time Completion Rate" is the number of on-time graduates divided by the number of students available for graduation.
- "150% Graduates" is the number of students who completed the program within 150% of the program length (includes on-time graduates).
- "150% Completion Rate" is the number of students who completed the program in the reported calendar year within 150% of the published program length, including on-time graduates, divided by the number of students available for graduation
- "Graduates Available for Employment" means the number of graduates minus the number of graduates unavailable for employment.
- "Graduates Unavailable for Employment" means the graduates who, after graduation, die, become incarcerated, are called to active military duty, are international students that leave the United States or do not have a visa allowing employment in the United States, or are continuing their education in an accredited or bureau-approved postsecondary institution.
- "Graduates Employed in the Field" means graduates who beginning within six months after a student completes the applicable educational program are gainfully employed, whose employment has been reported, and for whom the institution has documented verification of employment. For occupations for which the state requires passing an examination, the six months period begins after the announcement of the examination results for the first examination available after a student completes an applicable educational program.
- "Placement Rate Employed in the Field" is calculated by dividing the number of graduates gainfully employed in the field by the number of graduates available for employment.
- "Number of Graduates Taking Exam" is the number of graduates who took the first available exam in the reported calendar year.
- "First Available Exam Date" is the date for the first available exam after a student completed a program.
- "Passage Rate" is calculated by dividing the number of graduates who passed the exam by the number of graduates who took the reported licensing exam.
- "Number Who Passed First Available Exam" is the number of graduates who took and passed the first available licensing exam after completing the program.
- "Salary" is as reported by graduate or graduate's employer.
- "No Salary Information Reported" is the number of graduates for whom, after making reasonable attempts, the school was not able to obtain salary information



## STUDENT'S RIGHT TO CANCEL

The student has the right to cancel the enrollment agreement and obtain a refund of charges paid through attendance at the first class session, or the seventh day after enrollment, whichever is later. Thereafter, you also have the right to stop school at any time; and you have the right to receive a pro rata refund if you have completed 60 percent or less of the scheduled hours in the current payment period in your program through the last day of attendance.

The notice of cancellation shall be in writing and submitted directly to the Administration office, a withdrawal may be initiated by the student's written notice or by the institution due to student's academics or conduct, including, but not necessarily limited to, a student's lack of attendance.



Presbyterian Theological Seminary in America

**Institution Code: 1919861** 

15605 Carmenita Rd., Santa Fe Springs, CA. 90670 Office: 562-926-1023, Fax: 562-926-1025, www.ptsa.edu

# School Performance Fact Sheet 2022 & 2023 Calendar Years

## Bachelor of Arts in Education (4 years, 8 semesters)

\* = This program is new. Therefore, the number of students who graduate, the number of students who are placed, or the starting salary you can earn after finishing the educational program are unknown at this time. Information regarding general salary and placement statistics may be available from government sources or from the institution, but is not equivalent to actual performance data. This program was approved by the Bureau on 07/14/2022. As of 09/01/2025, two full years of data for this program will be available.

## **On-Time Completion Rates(Graduation Rates)**

Calendar Year	Number of Students Who Began the Program <sup>1</sup>	Students Available for Graduation <sup>2</sup>	Number of on-time Graduates <sup>3</sup>	On-Time Completion Rate <sup>4</sup>
2022	N/A	N/A	N/A	N/A
2023	N/A	N/A	N/A	N/A

Student's Initials:	Date:				
Initial only after you h	ave had sufficient	time to read and	understand	the information	l.

#### **Job Placement Rates**

Calendar Year	Number of Students Who Began Program <sup>1</sup>	Number of Graduates <sup>3</sup>	Graduates Available for Employment <sup>7</sup>	Graduates Employed in the Field <sup>8</sup>	Placement Rate % Employed in the Field <sup>9</sup>
2022	N/A	N/A	N/A	N/A	N/A
2023	N/A	N/A	N/A	N/A	N/A

<sup>\*</sup> You may obtain from the institution a list of the employment positions determined to be in the field for which a student received education and training from the main office.

### EMPLOYMENT POSITION/TITLES

Sunday school teacher, Teacher, Educator

# **Gainfully Employed Categories**

# Part-Time vs. Full-Time Employment

Calendar Year	Graduates Employed in the Field 20-29 Hours Per Week	Graduates Employed in the Field at Least 30 Hours Per Week	Total Graduates Employed in the Field
2022	N/A	N/A	N/A
2023	N/A	N/A	N/A

# Single Position vs. Concurrent Aggregated Position

Calendar Year	Graduates Employed in the Field in a Single Position	Graduates Employed in the Field in Concurrent Aggregated Position	Total Graduates Employed in the Field
2022	N/A	N/A	N/A
2023	N/A	N/A	N/A

# **Self-Employed / Freelance Positions**

Calendar Year	Graduates Employed who are Self-Employed or Working Freelance	Total Graduates Employed in the Field
2022	N/A	N/A
2023	N/A	N/A

# **Institutional Employment**

Calendar Year	Graduates Employed in the Field who are Employed by the Institution, an Employer Owned by the Institution, or an Employer who shares Ownership with the Institution.	Total Graduates Employed in the Field
2022	N/A	N/A
2023	N/A	N/A

Student's Initials: \_\_\_\_\_ Date: \_\_\_\_

Initial only after you have had sufficient time to read and understand the information.

## **License Examination Passage Rates**

Calendar Year	Number of Graduates in Calendar Year	Number of Graduates Taking Exam	Number Who Passed First Available Exam	Number Who Failed First Available Exam	Passage Rate
2022	N/A	N/A	N/A	N/A	N/A
2023	N/A	N/A	N/A	N/A	N/A

## **Salary and Wage Information**

Annual Salary and wages reported for graduates employed in the field.

Calend Year	Available for	Graduates Employed in the Field <sup>8</sup>	\$20,001 to \$25,000	\$35,001 to \$40,000	\$40,001 to \$45,000	\$45,001 to \$50,000	No Salary Information Reported
2022	N/A	N/A	N/A	N/A	N/A	N/A	N/A
2023	N/A	N/A	N/A	N/A	N/A	N/A	N/A

<sup>\*</sup>A list of sources used to substantiate salary disclosures is available from the school. To obtain this list, please ask the main office.

<b>Student's Initials:</b>	Date:	_
Initial only after yo	ou have had sufficient tir	me to read and understand the information.

# **Cost of Education Program**

Total charges for the program for students completing on time in 2022: 33,835.00 Total charges may be higher for students that do not complete on time.

Total charges for the program for students completing on time in **2023**: \$33,835.00 Total charges may be higher for students that do not complete on time.

Student's Initials:	Date:
T '4' 1 1 64 1	1 1 600 1 441 4 1 1 1

Initial only after you have had sufficient time to read and understand the information.

# Federal Student Loan Debt

**School Official** 

Calendar Year(s)	Most recent three year cohort default rate, as reported by the United States Department of Education. <sup>1</sup>	The percentage of enrolled students in 2022/2023 receiving federal student loans to pay for this program.	The percentage of graduates in 2022/2023 who took out federal student loans to pay for this program	The average amount of federal student loan debt of 2022/2023 graduates who took out federal student loans at this institution.
2022	N/A	0%	0%	0
2023	0	0%	0%	0

	Education.	pay for this program.	unis program	
2022	N/A	0%	0%	0
2023	0	0%	0%	0
-	· ·			fault Rate(CDR). It shows the
		• 1	· ·	eral student loans within three
years of wh	en the first payment was d	ue. This is the most recent CI	OR reported by the U.S. Depa	ertment of Education.
	Initials: Dat ly after you have had s	te:sufficient time to read an	d understand the inform	nation.
may have	relating to completion		tarting salaries, or license	ardless of any information you e exam passage rates, this fact
institution	may be directed to the	Bureau for Private Posts	econdary Education at: 17	satisfactorily answered by the 747 N. Market Blvd. Suite 225, 9 or by fax (916)263-1897.
Student N	Name – Print	Student Signa	nture E	Date

Date

#### **Definitions**

- "Number of Students Who Began the Program" means the number of students who began a program who were scheduled to complete the program within 100% of the published program length within the reporting calendar year and excludes all students who cancelled during the cancellation period.
- "Students Available for Graduation" is the number of students who began the program minus the number of students who have died, been incarcerated, or been called to active military duty.
- "Number of On-time Graduates" is the number of students who completed the program within 100% of the published program length within the reporting calendar year.
- "On-time Completion Rate" is the number of on-time graduates divided by the number of students available for graduation.
- "150% Graduates" is the number of students who completed the program within 150% of the program length (includes on-time graduates).
- "150% Completion Rate" is the number of students who completed the program in the reported calendar year within 150% of the published program length, including on-time graduates, divided by the number of students available for graduation
- . "Graduates Available for Employment" means the number of graduates minus the number of graduates unavailable for employment.
- "Graduates Unavailable for Employment" means the graduates who, after graduation, die, become incarcerated, are called to active military duty, are international students that leave the United States or do not have a visa allowing employment in the United States, or are continuing their education in an accredited or bureau-approved postsecondary institution.
- "Graduates Employed in the Field" means graduates who beginning within six months after a student completes the applicable educational program are gainfully employed, whose employment has been reported, and for whom the institution has documented verification of employment. For occupations for which the state requires passing an examination, the six months period begins after the announcement of the examination results for the first examination available after a student completes an applicable educational program.
- "Placement Rate Employed in the Field" is calculated by dividing the number of graduates gainfully employed in the field by the number of graduates available for employment.
- "Number of Graduates Taking Exam" is the number of graduates who took the first available exam in the reported calendar year.
- "First Available Exam Date" is the date for the first available exam after a student completed a program.
- "Passage Rate" is calculated by dividing the number of graduates who passed the exam by the number of graduates who took the reported licensing exam.
- "Number Who Passed First Available Exam" is the number of graduates who took and passed the first available licensing exam after completing the program.
- "Salary" is as reported by graduate or graduate's employer.
- "No Salary Information Reported" is the number of graduates for whom, after making reasonable attempts, the school was not able to obtain salary information

## STUDENT'S RIGHT TO CANCEL

The student has the right to cancel the enrollment agreement and obtain a refund of charges paid through attendance at the first-class session, or the seventh day after enrollment, whichever is later. Thereafter, you also have the right to stop school at any time; and you have the right to receive a pro rata refund if you have completed 60 percent or less of the scheduled hours in the current payment period in your program through the last day of attendance.

The notice of cancellation shall be in writing and submitted directly to the Administration office, a withdrawal may be initiated by the student's written notice or by the institution due to student's academics or conduct, including, but not necessarily limited to, a student's lack of attendance.



Presbyterian Theological Seminary in America Institution Code: 1919861

15605 Carmenita Rd., Santa Fe Springs, CA. 90670 Office: 562-926-1023, Fax: 562-926-1025, www.ptsa.edu

# School Performance Fact Sheet 2022 & 2023 Calendar Years

### Bachelor of Arts in Family Counseling (4 years, 8 semesters)

\* = This program is new. Therefore, the number of students who graduate, the number of students who are placed, or the starting salary you can earn after finishing the educational program are unknown at this time. Information regarding general salary and placement statistics may be available from government sources or from the institution, but is not equivalent to actual performance data. This program was approved by the Bureau on 08/05/2021. As of 09/01/2025, two full years of data for this program will be available.

# **On-Time Completion Rates(Graduation Rates)**

	Calendar Year	Number of Students Who Began the Program <sup>1</sup>	Students Available for Graduation <sup>2</sup>	Number of on-time Graduates <sup>3</sup>	On-Time Completion Rate <sup>4</sup>
ſ	2022	N/A	N/A	N/A	N/A
Ī	2023	N/A	N/A	N/A	N/A

Student's Initials	: Date:			
Initial only after	you have had suffici	ent time to read and	l understand	the information.

#### **Job Placement Rates**

Calendar Year	Number of Students Who Began Program <sup>1</sup>	Number of Graduates <sup>3</sup>	Graduates Available for Employment <sup>7</sup>	Graduates Employed in the Field <sup>8</sup>	Placement Rate % Employed in the Field <sup>9</sup>
2022	N/A	N/A	N/A	N/A	N/A
2023	N/A	N/A	N/A	N/A	N/A

<sup>\*</sup> You may obtain from the institution a list of the employment positions determined to be in the field for which a student received education and training from the main office.

#### • EMPLOYMENT POSITION/TITLES

Marriage and Family Therapist, Mental Health counselor, Rehabilitation counselor, School counselor, Substance abuse counselor

# **Gainfully Employed Categories**

# Part-Time vs. Full-Time Employment

Calendar Year	Graduates Employed in the Field 20-29 Hours Per Week	Graduates Employed in the Field at Least 30 Hours Per Week	Total Graduates Employed in the Field
2022	N/A	N/A	N/A
2023	N/A	N/A	N/A

**Single Position vs. Concurrent Aggregated Position** 

Calendar Year	Graduates Employed in the Field in a Single Position	Graduates Employed in the Field in Concurrent Aggregated Position	Total Graduates Employed in the Field
2022	N/A	N/A	N/A
2023	N/A	N/A	N/A

# **Self-Employed / Freelance Positions**

Calendar Year	Graduates Employed who are Self-Employed or Working Freelance	Total Graduates Employed in the Field	
2022	N/A	N/A	
2023	N/A	N/A	

## **Institutional Employment**

Calendar Yea	Graduates Employed in the Field who are Employed by the Institution, an Employer Owned by the Institution, or an Employer who shares Ownership with the Institution.	Total Graduates Employed in the Field
2022	N/A	N/A
2023	N/A	N/A

Student's Initials: Date:


Initial only after you have had sufficient time to read and understand the information.

# **License Examination Passage Rates**

Calendar Year	Number of Graduates in Calendar Year	Number of Graduates Taking Exam	Number Who Passed First Available Exam	Number Who Failed First Available Exam	Passage Rate
2022	N/A	N/A	N/A	N/A	N/A
2023	N/A	N/A	N/A	N/A	N/A

Licensure examination passage data is not available from the state agency administering the examination.

We are unable to collect data from # graduates. PTSA does not offer any program for passing any licensure examination.



Student's Initials:	Date:	<u></u>		
Initial only after yo	ou have had sufficient	time to read and	understand	the information.

## **Salary and Wage Information**

Annual Salary and wages reported for graduates employed in the field.

Calendar Year	Graduates Available for Employment <sup>7</sup>	Graduates Employed in the Field <sup>8</sup>	\$20,001 to \$25,000	\$35,001 to \$40,000	\$40,001 to \$45,000	\$45,001 to \$50,000	No Salary Information Reported
2022	N/A	N/A	N/A	N/A	N/A	N/A	N/A
2023	N/A	N/A	N/A	N/A	N/A	N/A	N/A

2023	N/A	N/A	N/A	N/A	N/A	N/A	N/A
2023	1071	1 1/11	1071	1 1/1 1	1 1/11	1 1/11	1 1/1 1
*A list of s	ources used to subst	antiate salary disc	losures is ava	ilable from t	he school. To	o obtain thi	s list, please as
main offic		<i>j</i>					, r
mam ome	С.						
Student's	Initials:	Date:					
Initial onl	y after you have l	had sufficient ti	ma to road	and unders	tand tha in	formation	
IIIItiai VIII	y after you have	nau sumerent u	ine to reau	and unders	tanu tne m	ioi iliatioii	•
		Cost	of Educati	on Progra	m		
		Cost	or Educati	un i iugia	<u> 1111</u>		
otal charges	for the program for	or students comp	leting on tin	ne in <b>2022</b> :	<u>\$31,326.00</u>		
otal charges	may be higher for	students that do	not comple	te on time.			

Total charges for the program for students completing on time in **2023**: **\$33,835.00** Total charges may be higher for students that do not complete on time.

Student's Initials: \_\_\_\_\_ Date: \_\_\_\_

Initial only after you have had sufficient time to read and understand the information.


## Federal Student Loan Debt

Calendar Year(s)	Most recent three year cohort default rate, as reported by the United State Department of Education. <sup>1</sup>	The percentage of enrolled students in 2022/2023 receiving federal student loans to pay for this program.	The percentage of graduates in 2022/2023 who took out federal student loans to pay for this program	The average amount of federal student loan debt of 2022/2023 graduates who took out federal student loans at this institution.
2022	N/A	N/A	N/A	N/A
2023	0	0%	0%	0

<sup>&</sup>lt;sup>1</sup>The percentage of students who defaulted on their federal student loans is called the Cohort Default Rate(CDR). It shows the percentage of this school's students who were more than 270 days(9 months) behind on their federal student loans within three years of when the first payment was due. This is the most recent CDR reported by the U.S. Department of Education.



Student's Initials: Date Initial only after you have had suf		nd the information.	
This fact sheet is filed with the Bumay have relating to completion rasheet contains the information as ca	ates, placement rates, starting salar	•	•
Any questions a student may have institution may be directed to the E Sacramento, CA 95834, www.bppe.	Bureau for Private Postsecondary Ed	ucation at: 1747 N. Market	Blvd. Suite 225,
Student Name – Print	Student Signature	Date	
School Official		<u>te</u>	



#### **Definitions**

- "Number of Students Who Began the Program" means the number of students who began a program who were scheduled to complete the program within 100% of the published program length within the reporting calendar year and excludes all students who cancelled during the cancellation period.
- "Students Available for Graduation" is the number of students who began the program minus the number of students who have died, been incarcerated, or been called to active military duty.
- "Number of On-time Graduates" is the number of students who completed the program within 100% of the published program length within the reporting calendar year.
- "On-time Completion Rate" is the number of on-time graduates divided by the number of students available for graduation.
- "150% Graduates" is the number of students who completed the program within 150% of the program length (includes on-time graduates).
- "150% Completion Rate" is the number of students who completed the program in the reported calendar year within 150% of the published program length, including on-time graduates, divided by the number of students available for graduation
- "Graduates Available for Employment" means the number of graduates minus the number of graduates unavailable for employment.
- "Graduates Unavailable for Employment" means the graduates who, after graduation, die, become incarcerated, are called to active military duty, are international students that leave the United States or do not have a visa allowing employment in the United States, or are continuing their education in an accredited or bureau-approved postsecondary institution.
- "Graduates Employed in the Field" means graduates who beginning within six months after a student completes the applicable educational program are gainfully employed, whose employment has been reported, and for whom the institution has documented verification of employment. For occupations for which the state requires passing an examination, the six months period begins after the announcement of the examination results for the first examination available after a student completes an applicable educational program.
- "Placement Rate Employed in the Field" is calculated by dividing the number of graduates gainfully employed in the field by the number of graduates available for employment.
- "Number of Graduates Taking Exam" is the number of graduates who took the first available exam in the reported calendar year.
- "First Available Exam Date" is the date for the first available exam after a student completed a program.
- "Passage Rate" is calculated by dividing the number of graduates who passed the exam by the number of graduates who took the reported licensing exam.
- "Number Who Passed First Available Exam" is the number of graduates who took and passed the first available licensing exam after completing the program.
- "Salary" is as reported by graduate or graduate's employer.
- "No Salary Information Reported" is the number of graduates for whom, after making reasonable attempts, the school was not able to obtain salary information

# **STUDENT'S RIGHT TO CANCEL**

The student has the right to cancel the enrollment agreement and obtain a refund of charges paid through attendance at the first-class session, or the seventh day after enrollment, whichever is later. Thereafter, you also have the right to stop school at any time; and you have the right to receive a pro rata refund if you have completed 60 percent or less of the scheduled hours in the current payment period in your program through the last day of attendance.

The notice of cancellation shall be in writing and submitted directly to the Administration office, a withdrawal may be initiated by the student's written notice or by the institution due to student's academics or conduct, including, but not necessarily limited to, a student's lack of attendance.



Presbyterian Theological Seminary in America

**Institution Code: 1919861** 

15605 Carmenita Rd., Santa Fe Springs, CA. 90670 Office: 562-926-1023, Fax: 562-926-1025, www.ptsa.edu

# School Performance Fact Sheet 2022 & 2023 Calendar Years

## Bachelor of Arts in Global Business Administration (4 years, 8 semesters)

\* This program is new. Therefore, the number of students who graduate, the number of students who are placed, or the starting salary you can earn after finishing the educational program are unknown at this time. Information regarding general salary and placement statistics may be available from government sources or from the institution but is not equivalent to actual performance data. This program was approved by the Bureau on 11/16/2020. As of 02/01/2026, two full years of data for this program will be available.

## **On-Time Completion Rates(Graduation Rates)**

Calendar Year	Number of Students Who Began the Program <sup>1</sup>	Students Available for Graduation <sup>2</sup>	Number of on-time Graduates <sup>3</sup>	On-Time Completion Rate <sup>4</sup>
2022	N/A	N/A	N/A	N/A
2023	N/A	N/A	N/A	N/A

Student's Initials:	Date:			
Initial only after yo	ou have had sufficient	time to read and	understand t	he information.

#### **Job Placement Rates**

Calendar Year	Number of Students Who Began Program <sup>1</sup>	Number of Graduates <sup>3</sup>	Graduates Available for Employment <sup>7</sup>	Graduates Employed in the Field <sup>8</sup>	Placement Rate % Employed in the Field <sup>9</sup>
2022	N/A	N/A	N/A	N/A	N/A
2023	N/A	N/A	N/A	N/A	N/A

<sup>\*</sup> You may obtain from the institution a list of the employment positions determined to be in the field for which a student received education and training from the main office.

#### EMPLOYMENT POSITION/TITLES

Business which includes employment position(s) with following title(s):

Office clerk, Accountant, Management consultant, HR clerk, financial planner, Business Analyst, Logistics Specialist, Retail buyer, Financial Service sales representative, Human Resources specialist, Internal Auditor, Account manager, corporate event planner, Insurance agent, Credit counselor

# **Gainfully Employed Categories**

## Part-Time vs. Full-Time Employment

Calendar	Graduates Employed in the Field	Graduates Employed in the Field	Total Graduates
Year	20-29 Hours Per Week	at Least 30 Hours Per Week	Employed in the Field
2022	N/A	N/A	N/A
2023	N/A	N/A	N/A

## **Single Position vs. Concurrent Aggregated Position**

Calendar Year	Graduates Employed in the Field in a Single Position	Graduates Employed in the Field in Concurrent Aggregated Position	Total Graduates Employed in the Field
2022	N/A	N/A	N/A
2023	N/A	N/A	N/A

## **Self-Employed / Freelance Positions**

Calendar Year	Graduates Employed who are Self-Employed or Working Freelance	Total Graduates Employed in the Field
2022	N/A	N/A
2023	N/A	N/A

# **Institutional Employment**

Calendar Year	Graduates Employed in the Field who are Employed by the Institution, an Employer Owned by the Institution, or an Employer who shares Ownership with the Institution.	Total Graduates Employed in the Field
2022	N/A	N/A
2023	N/A	N/A

Student's Initials: \_\_\_\_ Date: \_\_\_\_

Initial only after you have had sufficient time to read and understand the information.

# **License Examination Passage Rates**

Calendar Year	Number of Graduates in Calendar Year	Number of Graduates Taking Exam	Number Who Passed First Available Exam	Number Who Failed First Available Exam	Passage Rate
2022	N/A	N/A	N/A	N/A	N/A
2023	N/A	N/A	N/A	N/A	N/A

Licensure examination passage data is not available from the state agency administering the examination. We are unable to collect data from # graduates. PTSA does not offer any program for passing any licensure examination.

Student's Initials:	Date:			
Initial only after vo	ou have had suff	icient time to read and	understand	the information.

## **Salary and Wage Information**

Annual Salary and wages reported for graduates employed in the field.

Calendar Year	Graduates Available for Employment <sup>7</sup>	Graduates Employed in the Field <sup>8</sup>	\$20,001 to \$25,000	\$35,001 to \$40,000	\$40,001 to \$45,000	\$45,001 to \$50,000	No Salary Information Reported
2022	N/A	N/A	N/A	N/A	N/A	N/A	N/A
2023	N/A	N/A	N/A	N/A	N/A	N/A	N/A

<sup>\*</sup>A list of sources used to substantiate salary disclosures is available from the school. To obtain this list, please ask the main office.

Student's Initials:

Date:

Initial only after y	you have had	sufficient time t	to read and u	ınderstand t	he information.

## **Cost of Education Program**

Total charges for the program for students completing on time in 2022: \$34,877.50 Total charges may be higher for students that do not complete on time.

Total charges for the program for students completing on time in **2023**: **§34,877.50** Total charges may be higher for students that do not complete on time.

Student's Initials:	Date:
Initial only after you have h	ad sufficient time to read and understand the information

### **Federal Student Loan Debt**

Calendar Year(s)	Most recent three year cohort default rate, as reported by the United State Department of Education. 1	The percentage of enrolled students in 2022/2023 receiving federal student loans to pay for this program.	The percentage of graduates in 2022/2023 who took out federal student loans to pay for this program	The average amount of federal student loan debt of 2022/2023 graduates who took out federal student loans at this institution.
2022	N/A	N/A	N/A	N/A
2023	0	13%	0%	0

<sup>&</sup>lt;sup>1</sup>The percentage of students who defaulted on their federal student loans is called the Cohort Default Rate(CDR). It shows the percentage of this school's students who were more than 270 days(9 months) behind on their federal student loans within three years of when the first payment was due. This is the most recent CDR reported by the U.S. Department of Education.

Student's Initials:	Date:			
Initial only after you	have had sufficie	nt time to read	and understand	I the information.

This fact sheet is filed with the Bureau for Private Postsecondary Education. Regardless of any information you may have relating to completion rates, placement rates, starting salaries, or license exam passage rates, this fact sheet contains the information as calculated pursuant to state law.

Any questions a student may have regarding this fact sheet that have not been satisfactorily answered by the institution may be directed to the Bureau for Private Postsecondary Education at: 1747 N. Market Blvd. Suite 225, Sacramento, CA 95834, <a href="https://www.bppe.ca.gov">www.bppe.ca.gov</a>, toll free telephone number (888)370-7589 or by fax (916)263-1897.

Student Name – Print	Student Signature	Date
School Official	 Date	



#### **Definitions**

- "Number of Students Who Began the Program" means the number of students who began a program who were scheduled to complete the program within 100% of the published program length within the reporting calendar year and excludes all students who cancelled during the cancellation period.
- "Students Available for Graduation" is the number of students who began the program minus the number of students who have died, been incarcerated, or been called to active military duty.
- "Number of On-time Graduates" is the number of students who completed the program within 100% of the published program length within the reporting calendar year.
- "On-time Completion Rate" is the number of on-time graduates divided by the number of students available for graduation.
- "150% Graduates" is the number of students who completed the program within 150% of the program length (includes on-time graduates).
- "150% Completion Rate" is the number of students who completed the program in the reported calendar year within 150% of the published program length, including on-time graduates, divided by the number of students available for graduation
- "Graduates Available for Employment" means the number of graduates minus the number of graduates unavailable for employment.
- "Graduates Unavailable for Employment" means the graduates who, after graduation, die, become incarcerated, are called to active military duty, are international students that leave the United States or do not have a visa allowing employment in the United States, or are continuing their education in an accredited or bureau-approved postsecondary institution.
- "Graduates Employed in the Field" means graduates who beginning within six months after a student completes the applicable educational program are gainfully employed, whose employment has been reported, and for whom the institution has documented verification of employment. For occupations for which the state requires passing an examination, the six months period begins after the announcement of the examination results for the first examination available after a student completes an applicable educational program.
- "Placement Rate Employed in the Field" is calculated by dividing the number of graduates gainfully employed in the field by the number of graduates available for employment.
- "Number of Graduates Taking Exam" is the number of graduates who took the first available exam in the reported calendar year.
- "First Available Exam Date" is the date for the first available exam after a student completed a program.
- "Passage Rate" is calculated by dividing the number of graduates who passed the exam by the number of graduates who took the reported licensing exam.
- "Number Who Passed First Available Exam" is the number of graduates who took and passed the first available licensing exam after completing the program.
- "Salary" is as reported by graduate or graduate's employer.
- "No Salary Information Reported" is the number of graduates for whom, after making reasonable attempts, the school was not able to obtain salary information

## STUDENT'S RIGHT TO CANCEL

The student has the right to cancel the enrollment agreement and obtain a refund of charges paid through attendance at the first-class session, or the seventh day after enrollment, whichever is later. Thereafter, you also have the right to stop school at any time; and you have the right to receive a pro rata refund if you have completed 60 percent or less of the scheduled hours in the current payment period in your program through the last day of attendance.

The notice of cancellation shall be in writing and submitted directly to the Administration office, a withdrawal may be initiated by the student's written notice or by the institution due to student's academics or conduct, including, but not necessarily limited to, a student's lack of attendance.



Presbyterian Theological Seminary in America

**Institution Code: 1919861** 

15605 Carmenita Rd., Santa Fe Springs, CA. 90670 Office: 562-926-1023, Fax: 562-926-1025, www.ptsa.edu

# School Performance Fact Sheet 2022 & 2023 Calendar Years

### Bachelor of Arts in Social Work (4 years, 8 semesters)

\* This program is new. Therefore, the number of students who graduate, the number of students who are placed, or the starting salary you can earn after finishing the educational program are unknown at this time. Information regarding general salary and placement statistics may be available from government sources or from the institution but is not equivalent to actual performance data. This program was approved by the Bureau on 03/09/2021. As of 01/01/2025, two full years of data for this program will be available.

## **On-Time Completion Rates(Graduation Rates)**

Calendar Year	Number of Students Who Began the Program <sup>1</sup>	Students Available for Graduation <sup>2</sup>	Number of on-time Graduates <sup>3</sup>	On-Time Completion Rate <sup>4</sup>
2022	N/A	N/A	N/A	N/A
2023	N/A	N/A	N/A	N/A

Student's	Initials:	Date:	

Initial only after you have had sufficient time to read and understand the information.

#### **Job Placement Rates**

Cale ndar Year	Number of Students Who Began Program <sup>1</sup>	Number of Graduates <sup>3</sup>	Graduates Available for Employment <sup>7</sup>	Graduates Employed in the Field <sup>8</sup>	Placement Rate % Employed in the Field <sup>9</sup>
2022	N/A	N/A	N/A	N/A	N/A
2023	N/A	N/A	N/A	N/A	N/A

<sup>\*</sup> You may obtain from the institution a list of the employment positions determined to be in the field for which a student received education and training from the main office.

#### • EMPLOYMENT POSITION/TITLES

Social Worker assistant, Medical Social Worker, Health Educator and community Health workers, Marriage and Family Therapist, Rehabilitation counselor, Probation officers and correctional treatment specialist, school and career counselor, social and community service manager.

# **Gainfully Employed Categories**

## Part-Time vs. Full-Time Employment

Calendar	Graduates Employed in the Field	Graduates Employed in the Field	Total Graduates
Year	20-29 Hours Per Week	at Least 30 Hours Per Week	Employed in the Field
2022	N/A	N/A	N/A
2023	N/A	N/A	N/A

# **Single Position vs. Concurrent Aggregated Position**

Calendar Year	Graduates Employed in the Field in a Single Position	Graduates Employed in the Field in Concurrent Aggregated Position	Total Graduates Employed in the Field
2022	N/A	N/A	N/A
2023	N/A	N/A	N/A

# **Self-Employed / Freelance Positions**

Calendar Year	Graduates Employed who are Self-Employed or Working Freelance	Total Graduates Employed in the Field	
2022	N/A	N/A	
2023	N/A	N/A	

# **Institutional Employment**

Calendar Year	Graduates Employed in the Field who are Employed by the Institution, an Employer Owned by the Institution, or an Employer who shares Ownership with the Institution.	Total Graduates Employed in the Field	
2022	N/A	N/A	
2023	N/A	N/A	

Student's Initials. Date.	Student's Initial	ls:	Date:
---------------------------	-------------------	-----	-------

Initial only after you have had sufficient time to read and understand the information.

## **License Examination Passage Rates**

Calendar Year	Number of Graduates in Calendar Year	Number of Graduates Taking Exam	Number Who Passed First Available Exam	Number Who Failed First Available Exam	Passage Rate
2022	N/A	N/A	N/A	N/A	N/A
2023	N/A	N/A	N/A	N/A	N/A

<u>Licensure examination passage data is not available from the state agency administering the examination.</u>

<u>We are unable to collect data from # graduates.</u> PTSA does not offer any program for passing any licensure examination.

Student's Initials:	Date:
Initial only after you have h	ad sufficient time to read and understand the information.

#### **Salary and Wage Information**

Annual Salary and wages reported for graduates employed in the field.

Calendar Year	Graduates Available for Employment <sup>7</sup>	Graduates Employed in the Field <sup>8</sup>	\$20,001 to \$25,000	\$35,001 to \$40,000	\$40,001 to \$45,000	\$45,001 to \$50,000	No Salary Information Reported
2022	N/A	N/A	N/A	N/A	N/A	N/A	N/A
2023	N/A	N/A	N/A	N/A	N/A	N/A	N/A

<sup>\*</sup>A list of sources used to substantiate salary disclosures is available from the school. To obtain this list, please ask the main office.

Student's Initials:	Date:			
Initial only after you ha	ve had suffici	ent time to read	d and understand	d the information

### **Cost of Education Program**

Total charges for the program for students completing on time in **2022**: **§35,660.00** Total charges may be higher for students that do not complete on time.

Total charges for the program for students completing on time in **2023**: **\$35,660.00** Total charges may be higher for students that do not complete on time.

Student's Initials:	Date:			
Initial only after you	have had sufficient	time to read and	understand	the information.

#### **Federal Student Loan Debt**

	Calendar Year(s)	Most recent three year cohort default rate, as reported by the United State Department of	The percentage of enrolled students in 2022/2023 receiving federal student loans to	The percentage of graduates in 2022/2023 who took out federal student loans to pay for	The average amount of federal student loan debt of 2022/2023 graduates who took out federal student
		Education. <sup>1</sup>	pay for this program.	this program	loans at this institution.
	2022	N/A	N/A	N/A	N/A
-	2023	N/A	0%	0%	0


<sup>&</sup>lt;sup>1</sup>The percentage of students who defaulted on their federal student loans is called the Cohort Default Rate(CDR). It shows the percentage of this school's students who were more than 270 days(9 months) behind on their federal student loans within three years of when the first payment was due. This is the most recent CDR reported by the U.S. Department of Education.

<b>Student's Initials:</b>	Date:	_		
Initial only after yo	ou have had sufficient t	me to read and u	inderstand the	information

This fact sheet is filed with the Bureau for Private Postsecondary Education. Regardless of any information you may have relating to completion rates, placement rates, starting salaries, or license exam passage rates, this fact sheet contains the information as calculated pursuant to state law.

Any questions a student may have regarding this fact sheet that have not been satisfactorily answered by the institution may be directed to the Bureau for Private Postsecondary Education at: 1747 N. Market Blvd. Suite 225, Sacramento, CA 95834, <a href="https://www.bppe.ca.gov">www.bppe.ca.gov</a>, toll free telephone number (888)370-7589 or by fax (916)263-1897.

Student Name – Print	Student Signature	Date	
School Official	Date		



#### **Definitions**

- "Number of Students Who Began the Program" means the number of students who began a program who were scheduled to complete the program within 100% of the published program length within the reporting calendar year and excludes all students who cancelled during the cancellation period.
- "Students Available for Graduation" is the number of students who began the program minus the number of students who have died, been incarcerated, or been called to active military duty.
- "Number of On-time Graduates" is the number of students who completed the program within 100% of the published program length within the reporting calendar year.
- "On-time Completion Rate" is the number of on-time graduates divided by the number of students available for graduation.
- "150% Graduates" is the number of students who completed the program within 150% of the program length (includes on-time graduates).
- "150% Completion Rate" is the number of students who completed the program in the reported calendar year within 150% of the published program length, including on-time graduates, divided by the number of students available for graduation
- "Graduates Available for Employment" means the number of graduates minus the number of graduates unavailable for employment.
- "Graduates Unavailable for Employment" means the graduates who, after graduation, die, become incarcerated, are called to active military duty, are international students that leave the United States or do not have a visa allowing employment in the United States, or are continuing their education in an accredited or bureau-approved postsecondary institution.
- "Graduates Employed in the Field" means graduates who beginning within six months after a student completes the applicable educational program are gainfully employed, whose employment has been reported, and for whom the institution has documented verification of employment. For occupations for which the state requires passing an examination, the six months period begins after the announcement of the examination results for the first examination available after a student completes an applicable educational program.
- "Placement Rate Employed in the Field" is calculated by dividing the number of graduates gainfully employed in the field by the number of graduates available for employment.
- "Number of Graduates Taking Exam" is the number of graduates who took the first available exam in the reported calendar year.
- "First Available Exam Date" is the date for the first available exam after a student completed a program.
- "Passage Rate" is calculated by dividing the number of graduates who passed the exam by the number of graduates who took the reported licensing exam.
- "Number Who Passed First Available Exam" is the number of graduates who took and passed the first available licensing exam after completing the program.
- "Salary" is as reported by graduate or graduate's employer.
- "No Salary Information Reported" is the number of graduates for whom, after making reasonable attempts, the school was not able to obtain salary information

## **STUDENT'S RIGHT TO CANCEL**

The student has the right to cancel the enrollment agreement and obtain a refund of charges paid through attendance at the first-class session, or the seventh day after enrollment, whichever is later. Thereafter, you also have the right to stop school at any time; and you have the right to receive a pro rata refund if you have completed 60 percent or less of the scheduled hours in the current payment period in your program through the last day of attendance.

The notice of cancellation shall be in writing and submitted directly to the Administration office, a withdrawal may be initiated by the student's written notice or by the institution due to student's academics or conduct, including, but not necessarily limited to, a student's lack of attendance.



Presbyterian Theological Seminary in America

**Institution Code: 1919861** 

15605 Carmenita Rd., Santa Fe Springs, CA. 90670 Office: 562-926-1023, Fax: 562-926-1025, <a href="https://www.ptsa.edu">www.ptsa.edu</a>

# School Performance Fact Sheet 2022 & 2023 Calendar Years

Master of Art in Intercultural Studies (M.A.I.C.S.): (2 years, 4 semesters)

## **On-Time Completion Rates**

Calendar Year	Number of Students Who Began the Program <sup>1</sup>	Students Available for Graduation <sup>2</sup>	Number of On-Time Graduates <sup>3</sup>	On-Time Completion Rate <sup>4</sup>
2022	19	19	1	5%
2023	6	0	0	0%

Student's Initials	<b>:</b>	Date:
Initial only after	you have ha	d sufficient time to read and understand the information.

#### **Job Placement Rates**

Calendar Year	Number of Students Who Began the Program <sup>1</sup>	Number of Graduates <sup>3</sup>	Graduates Available for Employment <sup>7</sup>	Graduates Employed in the Field <sup>8</sup>	Placement Rate % Employed in the Field <sup>9</sup>
2022	19	1	0	0	0%
2023	6	0	0	0	0%

<sup>\*</sup> You may obtain from the institution a list of the employment positions determined to be in the field for which a student received education and training from the main office.

#### EMPLOYMENT POSITION/TITLES

Missionaries, Instructor.

# **Gainfully Employed Categories**

# Part-Time vs. Full-Time Employment

Calendar	Graduates Employed in the Field	Graduates Employed in the Field	Total Graduates
Year	20-29 Hours Per Week	at Least 30 Hours Per Week	Employed in the Field
2022	0	0	0
2023	0	0	0

# Single Position vs. Concurrent Aggregated Position

Calendar Year	Graduates Employed in the Field in a Single Position	Graduates Employed in the Field in Concurrent Aggregated Position	Total Graduates Employed in the Field
2022	0	0	0
2023	0	0	0

# **Self-Employed / Freelance Positions**

Calendar Year	Graduates Employed who are Self-Employed or Working Freelance	Total Graduates Employed in the Field	
2022	0	0	
2023	0	0	

# **Institutional Employment**

Calendar Year  Calendar Year  Graduates Employed in the Field who are Employed by the Institution, an Employer Owned by the Institution, or an Employer who shares Ownership with the Institution.		Total Graduates Employed in the Field
2022	0	0
2023	0	0

Student's Initials:	_ Date:
Initial only after you have h	nad sufficient time to read and understand the information.

## **License Examination Passage Rates**

Calendar Year	Number of Graduates in Calendar Year	Number of Graduates Taking Exam	Number Who Passed First Available Exam	Number Who Failed First Available Exam	Passage Rate
2022	N/A	N/A	N/A	N/A	2021
2023	N/A	N/A	N/A	N/A	2022

Licensure examination passage data is not available from the state agency administering the examination.

We are unable to collect data from # graduates. PTSA does not offer any program for passing any licensure examination.


Student's Initials:	Date:
Initial only after you have h	ad sufficient time to read and understand the information.

# **Salary and Wage Information**

Annual Salary and wages reported for graduates employed in the field.

Calendar Year	Graduates Available for Employment <sup>7</sup>	Graduates Employed in the Field <sup>8</sup>	\$20,001 to \$25,000	\$25,001 to \$30,000	\$35,001 to \$40,000	\$40,001 to \$45,000	No Salary Information Reported
2022	0	0	0	0	0	0	0
2023	0	0	0	0	0	0	0


*A list of smain offic		e salary disclosures is availa	able from the school. To obta	ain this list, please ask the			
	Initials: Dat ly after you have had s	· · · · · · · · · · · · · · · · · · ·	nd understand the inform	ation.			
Total charge Total charge Total charge	ges may be higher for st	students completing on ti cudents that do not completing on-ticudents that do not completing on the co	me in <b>2023</b> : <u>\$13,362.50</u>				
Initial onl	Initials: Dat ly after you have had s Student Loan Debt		nd understand the inform	ation.			
Calendar Year(s)	Most recent three year cohort default rate, as reported by the United State Department of Education. <sup>1</sup>	The percentage of enrolled students in 2022/2023 receiving federal student loans to pay for this program.	The percentage of graduates in 2022/2023 who took out federal student loans to pay for this program	The average amount of federa student loan debt of 2022/2022 graduates who took out federa student loans at this institution			
2022	N/A	N/A	N/A	N/A			
	2023 N/A 4% 0% 0						
percentage	of this school's students wh	o were more than 270 days(9	loans is called the Cohort Def Definition months) behind on their fede DR reported by the U.S. Depa	eral student loans within three			
Student's Initials: Date:							
Initial onl	ly after you have had s	ufficient time to read an	d understand the inform	ation.			



This fact sheet is filed with the Bureau for Private Postsecondary Education. Regardless of any information you may have relating to completion rates, placement rates, starting salaries, or license exam passage rates, this fact sheet contains the information as calculated pursuant to state law.


Any questions a student may have regarding this fact sheet that have not been satisfactorily answered by the institution may be directed to the Bureau for Private Postsecondary Education at: 1747 N. Market Blvd. Suite 225, Sacramento, CA 95834, <a href="https://www.bppe.ca.gov">www.bppe.ca.gov</a>, toll free telephone number (888)370-7589 or by fax (916)263-1897.

Student Name	Student Signature	Date
School Official	Date	



#### **Definitions**

- · "Number of Students Who Began the Program" means the number of students who began a program who were scheduled to complete the program within 100% of the published program length within the reporting calendar year and excludes all students who cancelled during the cancellation period.
- · "Students Available for Graduation" is the number of students who began the program minus the number of students who have died, been incarcerated, or been called to active military duty.
- · "Number of On-time Graduates" is the number of students who completed the program within 100% of the published program length within the reporting calendar year.
- · "On-time Completion Rate" is the number of on-time graduates divided by the number of students available for graduation.
- · "150% Graduates" is the number of students who completed the program within 150% of the program length (includes on-time graduates).
- · "150% Completion Rate" is the number of students who completed the program in the reported calendar year within 150% of the published program length, including on-time graduates, divided by the number of students available for graduation.
- · "Graduates Available for Employment" means the number of graduates minus the number of graduates unavailable for employment.
- · "Graduates Unavailable for Employment" means the graduates who, after graduation, die, become incarcerated, are called to active military duty, are international students that leave the United States or do not have a visa allowing employment in the United States, or are continuing their education in an accredited or bureau-approved postsecondary institution.
- · "Graduates Employed in the Field" means graduates who beginning within six months after a student completes the applicable educational program are gainfully employed, whose employment has been reported, and for whom the institution has documented verification of employment. For occupations for which the state requires passing an examination, the six months period begins after the announcement of the examination results for the first examination available after a student completes an applicable educational program.
- · "Placement Rate Employed in the Field" is calculated by dividing the number of graduates gainfully employed in the field by the number of graduates available for employment.
- · "Number of Graduates Taking Exam" is the number of graduates who took the first available exam in the reported calendar year.
- · "First Available Exam Date" is the date for the first available exam after a student completed a program.
- · "Passage Rate" is calculated by dividing the number of graduates who passed the exam by the number of graduates who took the reported licensing exam.
- · "Number Who Passed First Available Exam" is the number of graduates who took and passed the first available licensing exam after completing the program.
- · "Salary" is as reported by graduate or graduate's employer.
- · "No Salary Information Reported" is the number of graduates for whom, after making reasonable attempts, the school was not able to obtain salary information.



### STUDENT'S RIGHT TO CANCEL

The student has the right to cancel the enrollment agreement and obtain a refund of charges paid through attendance at the first-class session, or the seventh day after enrollment, whichever is later. Thereafter, you also have the right to stop school at any time; and you have the right to receive a pro rata refund if you have completed 60 percent or less of the scheduled hours in the current payment period in your program through the last day of attendance.

The notice of cancellation shall be in writing and submitted directly to the Administration office, a withdrawal may be initiated by the student's written notice or by the institution due to student's academics or conduct, including, but not necessarily limited to, a student's lack of attendance.



Presbyterian Theological Seminary in America

**Institution Code: 1919861** 

15605 Carmenita Rd., Santa Fe Springs, CA. 90670 Office: 562-926-1023, Fax: 562-926-1025, <a href="https://www.ptsa.edu">www.ptsa.edu</a>

# School Performance Fact Sheet 2022 & 2023 Calendar Years

## Master of Art in Marriage Family Therapy (M.A.M.F.T.): (3 years, 6 semesters)

\* = This program is new. Therefore, the number of students who graduate, the number of students who are placed, or the starting salary you can earn after finishing the educational program are unknown at this time. Information regarding general salary and placement statistics may be available from government sources or from the institution, but is not equivalent to actual performance data. This program was approved by the Bureau on 05/13/2022. As of 09/01/2026, two full years of data for this program will be available.

### **On-Time Completion Rates**

Calendar Year	Number of Students Who Began the Program <sup>1</sup>	Students Available for Graduation <sup>2</sup>	Number of On-Time Graduates <sup>3</sup>	On-Time Completion Rate <sup>4</sup>
2022	N/A	N/A	N/A	N/A
2023	N/A	N/A	N/A	N/A

Student's Initials:	Date:	<u> </u>	
Initial only after you	ı have had sufficient t	time to read and understan	d the information.

#### **Job Placement Rates**

Calendar Year	Number of Students Who Began the Program <sup>1</sup>	Number of Graduates <sup>3</sup>	Graduates Available for Employment <sup>7</sup>	Graduates Employed in the Field <sup>8</sup>	Placement Rate % Employed in the Field <sup>9</sup>
2022	N/A	N/A	N/A	N/A	N/A
2023	N/A	N/A	N/A	N/A	N/A

<sup>\*</sup> You may obtain from the institution a list of the employment positions determined to be in the field for which a student received education and training from the main office.

#### EMPLOYMENT POSITION/TITLES

#### **Family Therapist**

Counselor which includes employment position(s) with following title(s): Family Therapist, Mental Health Therapist,

# **Gainfully Employed Categories**

# Part-Time vs. Full-Time Employment

Calendar	Graduates Employed in the Field	Graduates Employed in the Field	Total Graduates
Year	20-29 Hours Per Week	at Least 30 Hours Per Week	Employed in the Field
2022	N/A	N/A	N/A
2023	N/A	N/A	N/A

Single Position vs. Concurrent Aggregated Position

Calendar Year	Graduates Employed in the Field in a Single Position	Graduates Employed in the Field in Concurrent Aggregated Position	Total Graduates Employed in the Field
2022	N/A	N/A	N/A
2023	N/A	N/A	N/A

# **Self-Employed / Freelance Positions**

Calendar Year	Graduates Employed who are Self-Employed or Working Freelance	Total Graduates Employed in the Field
2022	N/A	N/A
2023	N/A	N/A

# **Institutional Employment**

	Calendar Year	Graduates Employed in the Field who are Employed by the Institution, an Employer Owned by the Institution, or an Employer who shares Ownership with the Institution.	Total Graduates Employed in the Field
	2022	N/A	N/A
Ī	2023	N/A	N/A

Student's Initials:	_ Date:
Initial only after you have h	and sufficient time to read and understand the information

## **License Examination Passage Rates**

Calendar Year	Number of Graduates in Calendar Year	Number of Graduates Taking Exam	Number Who Passed First Available Exam	Number Who Failed First Available Exam	Passage Rate
2022	N/A	N/A	N/A	N/A	N/A
2023	N/A	N/A	N/A	N/A	N/A

Licensure examination passage data is not available from the state agency administering the examination.

Tel. 562-926-1023   <u>www.ptsa.edu</u>	
We are	unable to
collect	data from
# graduates. PTSA does not offer any program for passing any licensure examination.	
Student's Initials: Date:	
Initial only after you have had sufficient time to read and understand the information.	

### **Salary and Wage Information**

Annual Salary and wages reported for graduates employed in the field.

 	way with wages repor	ten jor grunnines	empreyen.	in the free				
Calen	Graduates	Graduates	\$15,000	\$20,001	\$25,001	\$35,001	\$40,001	No Salary
dar	Available for	Employed in	to	to	to	to	to	Information
Year	Employment <sup>7</sup>	the Field <sup>8</sup>	\$20,000	\$25,000	\$30,000	\$40,000	\$45,000	Reported
2022	N/A	N/A	N/A	N/A	N/A	N/A	N/A	N/A
2023	N/A	N/A	N/A	N/A	N/A	N/A	N/A	N/A

*A list of sources used to subst	tantiate salary disclosures is	available from the school.	To obtain this list, please ask the	
main office.				

Student's In	itials:	Date:
Initial only a	after you have h	ad sufficient time to read and understand the information.

## **Cost of Education Program**

Total charges for the program for students completing on time in **2022**: **\$21,875.00** Total charges may be higher for students that do not complete on time.

Total charges for the program for students completing on-time in **2023**: **\$21,875.00** Total charges may be higher for students that do not complete on time.


Student's Initials:	Date:	
Initial only after you ha	ve had sufficient time to read and understa	nd the information

#### **Federal Student Loan Debt**

Calendar Year(s)	Most recent three year cohort default rate, as reported by the United State Department of Education. <sup>1</sup>	The percentage of enrolled students in 2022/2023 receiving federal student loans to pay for this program.	The percentage of graduates in 2022/2023 who took out federal student loans to pay for this program	The average amount of federal student loan debt of 2022/2023 graduates who took out federal student loans at this institution.
2022	N/A	N/A	N/A	N/A
2023	N/A	N/A	N/A	N/A


<sup>&</sup>lt;sup>1</sup>The percentage of students who defaulted on their federal student loans is called the Cohort Default Rate(CDR). It shows the percentage of this school's students who were more than 270 days(9 months) behind on their federal student loans within three

years of when the first payment was due. This is the most recent CDR reported by the U.S. Department of Education.					
Student's Initials: Date: Initial only after you have had suff		I the information.			
This fact sheet is filed with the Bu may have relating to completion ra sheet contains the information as cal-	tes, placement rates, starting salarie	•	•		
Any questions a student may have institution may be directed to the Br Sacramento, CA 95834, www.bppe.c	ureau for Private Postsecondary Edu	cation at: 1747 N. Market B	lvd. Suite 225,		
Student Name	Student Signature	Date			
School Official		<u> </u>			



#### **Definitions**

- "Number of Students Who Began the Program" means the number of students who began a program who were scheduled to complete the program within 100% of the published program length within the reporting calendar year and excludes all students who cancelled during the cancellation period.
- "Students Available for Graduation" is the number of students who began the program minus the number of students who have died, been incarcerated, or been called to active military duty.
- "Number of On-time Graduates" is the number of students who completed the program within 100% of the published program length within the reporting calendar year.
- "On-time Completion Rate" is the number of on-time graduates divided by the number of students available for graduation.
- "150% Graduates" is the number of students who completed the program within 150% of the program length (includes on-time graduates).
- "150% Completion Rate" is the number of students who completed the program in the reported calendar year within 150% of the published program length, including on-time graduates, divided by the number of students available for graduation
- "Graduates Available for Employment" means the number of graduates minus the number of graduates unavailable for employment.
- "Graduates Unavailable for Employment" means the graduates who, after graduation, die, become incarcerated, are called to active military duty, are international students that leave the United States or do not have a visa allowing employment in the United States, or are continuing their education in an accredited or bureau-approved postsecondary institution.
- "Graduates Employed in the Field" means graduates who beginning within six months after a student completes the applicable educational program are gainfully employed, whose employment has been reported, and for whom the institution has documented verification of employment. For occupations for which the state requires passing an examination, the six months period begins after the announcement of the examination results for the first examination available after a student completes an applicable educational program.
- "Placement Rate Employed in the Field" is calculated by dividing the number of graduates gainfully employed in the field by the number of graduates available for employment.
- "Number of Graduates Taking Exam" is the number of graduates who took the first available exam in the reported calendar year.
- "First Available Exam Date" is the date for the first available exam after a student completed a program.
- "Passage Rate" is calculated by dividing the number of graduates who passed the exam by the number of graduates who took the reported licensing exam.
- "Number Who Passed First Available Exam" is the number of graduates who took and passed the first available licensing exam after completing the program.
- "Salary" is as reported by graduate or graduate's employer.
- "No Salary Information Reported" is the number of graduates for whom, after making reasonable attempts, the school was not able to obtain salary information



### STUDENT'S RIGHT TO CANCEL

The student has the right to cancel the enrollment agreement and obtain a refund of charges paid through attendance at the first-class session, or the seventh day after enrollment, whichever is later. Thereafter, you also have the right to stop school at any time; and you have the right to receive a pro rata refund if you have completed 60 percent or less of the scheduled hours in the current payment period in your program through the last day of attendance.

The notice of cancellation shall be in writing and submitted directly to the Administration office, a withdrawal may be initiated by the student's written notice or by the institution due to student's academics or conduct, including, but not necessarily limited to, a student's lack of attendance.



Presbyterian Theological Seminary in America

**Institution Code: 1919861** 

15605 Carmenita Rd., Santa Fe Springs, CA. 90670 Office: 562-926-1023, Fax: 562-926-1025, <a href="https://www.ptsa.edu">www.ptsa.edu</a>

# School Performance Fact Sheet 2022 & 2023 Calendar Years

Master of Art in Counseling Psychology (M.A.C.P.): (2 years, 4 semesters)

#### **On-Time Completion Rates**

Calendar Year	Number of Students Who Began the Program <sup>1</sup>	Students Available for Graduation <sup>2</sup>	Number of On-Time Graduates <sup>3</sup>	On-Time Completion Rate <sup>4</sup>
2022	12	12	0	0%
2023	14	14	1	7%

Student's Initials:	Date:
Initial only after you have	had sufficient time to read and understand the information

#### **Job Placement Rates**

Calendar Year	Number of Students Who Began the Program <sup>1</sup>	Number of Graduates <sup>3</sup>	Graduates Available for Employment <sup>7</sup>	Graduates Employed in the Field <sup>8</sup>	Placement Rate % Employed in the Field <sup>9</sup>
2022	12	0	0	0	0%
2023	14	1	1	1	100%

<sup>\*</sup> You may obtain from the institution a list of the employment positions determined to be in the field for which a student received education and training from the main office.

#### • EMPLOYMENT POSITION/TITLES

#### **Spiritual and Educational Counselor**

Counselor which includes employment position(s) with following title(s): Family Counselors, Inner Healing Spiritual Counselors, Christian Education Counselors

# **Gainfully Employed Categories**

## Part-Time vs. Full-Time Employment

Calendar Year	Graduates Employed in the Field 20-29 Hours Per Week	Graduates Employed in the Field at Least 30 Hours Per Week	Total Graduates Employed in the Field
2022	0	0	0
2023	0	1	1

## **Single Position vs. Concurrent Aggregated Position**

Calendar Year	Graduates Employed in the Field in a Single Position	Graduates Employed in the Field in Concurrent Aggregated Position	Total Graduates Employed in the Field
2022	0	0	0
2023	0	1	1

## **Self-Employed / Freelance Positions**

Calendar Year	Graduates Employed who are Self-Employed or Working Freelance	Total Graduates Employed in the Field
2022	0	0
2023	0	0

# **Institutional Employment**

Calendar Year	Graduates Employed in the Field who are Employed by the Institution, an Employer Owned by the Institution, or an Employer who shares Ownership with the Institution.	Total Graduates Employed in the Field
2022	0	0
2023	0	0

Student's l	Initials:	]	Date:	

Initial only after you have had sufficient time to read and understand the information.

# **License Examination Passage Rates**

Calendar Year	Number of Graduates in Calendar Year	Number of Graduates Taking Exam	Number Who Passed First Available Exam	Number Who Failed First Available Exam	Passage Rate
2022	N/A	N/A	N/A	N/A	N/A
2023	N/A	N/A	N/A	N/A	N/A

<u>Licensure examination passage data is not available from the state agency administering the examination.</u>

We are unable to collect data from # graduates. PTSA does not offer any program for passing any licensure

examination.

Student's Initials:	Date:
Initial only after you have h	ad sufficient time to read and understand the information.

## **Salary and Wage Information**

Annual Salary and wages reported for graduates employed in the field.

Calen	Graduates	Graduates	\$15,000	\$20,001	\$25,001	\$35,001	\$40,001	No Salary
dar	Available for	Employed in	to	to	to	to	to	Information
Year	Employment <sup>7</sup>	the Field <sup>8</sup>	\$20,000	\$25,000	\$30,000	\$40,000	\$45,000	Reported
2022	0	0	0	0	0	0	0	0
2023	1	1	0	0	0	0	0	1

<sup>\*</sup>A list of sources used to substantiate salary disclosures is available from the school. To obtain this list, please ask the main office.

Student's Initials: \_\_\_\_\_ Date: \_\_\_\_
Initial only after you have had sufficient time to read and understand the information.

## **Cost of Education Program**

Total charges for the program for students completing on time in 2022: \$14,767.50 Total charges may be higher for students that do not complete on time.

Total charges for the program for students completing on-time in **2023**: **\$14,767.50** Total charges may be higher for students that do not complete on time.

Student's Initials:	Date:	
Initial only after you	have had sufficien	nt time to read and understand the information.

## Federal Student Loan Debt

r cuci ui	ottaent Loun Dest			
Calendar Year(s)	Most recent three year cohort default rate, as reported by the United State Department of Education. <sup>1</sup>	The percentage of enrolled students in 2022/2023 receiving federal student loans to pay for this program.	The percentage of graduates in 2022/2023 who took out federal student loans to pay for this program	The average amount of federal student loan debt of 2022/2023 graduates who took out federal student loans at this institution.
2022	N/A	N/A	N/A	N/A
2023	0	3%	0	0

<sup>&</sup>lt;sup>1</sup>The percentage of students who defaulted on their federal student loans is called the Cohort Default Rate(CDR). It shows the percentage of this school's students who were more than 270 days(9 months) behind on their federal student loans within three years of when the first payment was due. This is the most recent CDR reported by the U.S. Department of Education.

Student's Initials:	Date:	
Initial only after you l	nave had sufficient time to read and	l understand the information.
may have relating to c		condary Education. Regardless of any information you arting salaries, or license exam passage rates, this fact a law.
institution may be dire	cted to the Bureau for Private Postse	eet that have not been satisfactorily answered by the condary Education at: 1747 N. Market Blvd. Suite 225, ne number (888)370-7589 or by fax (916)263-1897.
Student Name	Print Student Signature	Date
School Official	 Date	

#### **Definitions**

- "Number of Students Who Began the Program" means the number of students who began a program who were scheduled to complete the program within 100% of the published program length within the reporting calendar year and excludes all students who cancelled during the cancellation period.
- "Students Available for Graduation" is the number of students who began the program minus the number of students who have died, been incarcerated, or been called to active military duty.
- "Number of On-time Graduates" is the number of students who completed the program within 100% of the published program length within the reporting calendar year.
- "On-time Completion Rate" is the number of on-time graduates divided by the number of students available for graduation.
- "150% Graduates" is the number of students who completed the program within 150% of the program length (includes on-time graduates).
- "150% Completion Rate" is the number of students who completed the program in the reported calendar year within 150% of the published program length, including on-time graduates, divided by the number of students available for graduation
- "Graduates Available for Employment" means the number of graduates minus the number of graduates unavailable for employment.
- "Graduates Unavailable for Employment" means the graduates who, after graduation, die, become incarcerated, are called to active military duty, are international students that leave the United States or do not have a visa allowing employment in the United States, or are continuing their education in an accredited or bureau-approved postsecondary institution.
- "Graduates Employed in the Field" means graduates who beginning within six months after a student completes the applicable educational program are gainfully employed, whose employment has been reported, and for whom the institution has documented verification of employment. For occupations for which the state requires passing an examination, the six months period begins after the announcement of the examination results for the first examination available after a student completes an applicable educational program.
- "Placement Rate Employed in the Field" is calculated by dividing the number of graduates gainfully employed in the field by the number of graduates available for employment.
- "Number of Graduates Taking Exam" is the number of graduates who took the first available exam in the reported calendar year.
- "First Available Exam Date" is the date for the first available exam after a student completed a program.
- "Passage Rate" is calculated by dividing the number of graduates who passed the exam by the number of graduates who took the reported licensing exam.
- "Number Who Passed First Available Exam" is the number of graduates who took and passed the first available licensing exam after completing the program.
- "Salary" is as reported by graduate or graduate's employer.
- "No Salary Information Reported" is the number of graduates for whom, after making reasonable attempts, the school was not able to obtain salary information

## **STUDENT'S RIGHT TO CANCEL**

The student has the right to cancel the enrollment agreement and obtain a refund of charges paid through attendance at the first-class session, or the seventh day after enrollment, whichever is later. Thereafter, you also have the right to stop school at any time; and you have the right to receive a pro rata refund if you have completed 60 percent or less of the scheduled hours in the current payment period in your program through the last day of attendance.

The notice of cancellation shall be in writing and submitted directly to the Administration office, a withdrawal may be initiated by the student's written notice or by the institution due to student's academics or conduct, including, but not necessarily limited to, a student's lack of attendance.



Presbyterian Theological Seminary in America

**Institution Code: 1919861** 

15605 Carmenita Rd., Santa Fe Springs, CA. 90670 Office: 562-926-1023, Fax: 562-926-1025, <a href="www.ptsa.edu">www.ptsa.edu</a>

# **School Performance Fact Sheet 2022 & 2023 Calendar Years**

### Master of Art in Professional Coaching (M.A.P.C.): (2 years, 4 semesters)

\* = This program is new. Therefore, the number of students who graduate, the number of students who are placed, or the starting salary you can earn after finishing the educational program are unknown at this time. Information regarding general salary and placement statistics may be available from government sources or from the institution, but is not equivalent to actual performance data. This program was approved by the Bureau on 07/14/2022. As of 09/01/2025, two full years of data for this program will be available.

## **On-Time Completion Rates**

Calendar Year	Number of Students Who Began the Program <sup>1</sup>	Students Available for Graduation <sup>2</sup>	Number of On-Time Graduates <sup>3</sup>	On-Time Completion Rate <sup>4</sup>
2022	N/A	N/A	N/A	N/A
2023	N/A	N/A	N/A	N/A

Student's Initials:	Date:	<u> </u>	
Initial only after you	have had sufficient	time to read and understand	l the information.

#### **Job Placement Rates**

Calendar Year	Number of Students Who Began the Program <sup>1</sup>	Number of Graduates <sup>3</sup>	Graduates Available for Employment <sup>7</sup>	Graduates Employed in the Field <sup>8</sup>	Placement Rate % Employed in the Field <sup>9</sup>
2022	N/A	N/A	N/A	N/A	N/A
2023	N/A	N/A	N/A	N/A	N/A

<sup>\*</sup> You may obtain from the institution a list of the employment positions determined to be in the field for which a student received education and training from the main office.

#### • EMPLOYMENT POSITION/TITLES

#### **Family Therapist**

Counselor which includes employment position(s) with following title(s): Family Therapist, Mental Health Therapist,

# **Gainfully Employed Categories**

# Part-Time vs. Full-Time Employment

_				
	Calendar	Graduates Employed in the Field	Graduates Employed in the Field	Total Graduates
	Year	20-29 Hours Per Week	at Least 30 Hours Per Week	Employed in the Field
	2022	N/A	N/A	N/A
	2023	N/A	N/A	N/A

### **Single Position vs. Concurrent Aggregated Position**

Calendar Year	Graduates Employed in the Field in a Single Position	Graduates Employed in the Field in Concurrent Aggregated Position	Total Graduates Employed in the Field
2022	N/A	N/A	N/A
2023	N/A	N/A	N/A

## **Self-Employed / Freelance Positions**

Calendar Year	Graduates Employed who are Self-Employed or Working Freelance	Total Graduates Employed in the Field	
2022	N/A	N/A	
2023	N/A	N/A	

# **Institutional Employment**

Calendar Year	Graduates Employed in the Field who are Employed by the Institution, an Employer Owned by the Institution, or an Employer who shares Ownership with the Institution.	Total Graduates Employed in the Field	
2022	N/A	N/A	
2023	N/A	N/A	

Student's	<b>Initials:</b>	 Date:	

Initial only after you have had sufficient time to read and understand the information.

### **License Examination Passage Rates**

Calendar Year	Number of Graduates in Calendar Year	Number of Graduates Taking Exam	Number Who Passed First Available Exam	Number Who Failed First Available Exam	Passage Rate
2022	N/A	N/A	N/A	N/A	N/A
2023	N/A	N/A	N/A	N/A	N/A

Licensure examination passage data is not available from the state agency administering the examination.

We are unable to collect data from # graduates.

<b>Student's Initials:</b>	Date:	

Initial only after you have had sufficient time to read and understand the information.

# **Salary and Wage Information**

Annual Salary and wages reported for graduates employed in the field.

	Calen	Graduates	Graduates	\$15,000	\$20,001	\$25,001	\$35,001	\$40,001	No Salary
	dar	Available for	Employed in	to	to	to	to	to	Information
	Year	Employment <sup>7</sup>	the Field <sup>8</sup>	\$20,000	\$25,000	\$30,000	\$40,000	\$45,000	Reported
Ī	2022	N/A	N/A	N/A	N/A	N/A	N/A	N/A	N/A
	2023	N/A	N/A	N/A	N/A	N/A	N/A	N/A	N/A

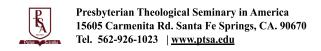
\*A list of sources used to substantiate salary disclosures is available from the school. To obtain this list, please ask the

# Federal Student Loan Debt

Calendar Year(s)	Most recent three year cohort default rate, as reported by the United State Department of Education. <sup>1</sup>	The percentage of enrolled students in 2022/2023 receiving federal student loans to pay for this program.	The percentage of graduates in 2022/2023 who took out federal student loans to pay for this program	The average amount of federal student loan debt of 2022/2023 graduates who took out federal student loans at this institution.
2022	N/A	N/A	N/A	N/A
2023	N/A	N/A	N/A	N/A

<sup>1</sup> The percentage of students who defaulted on their federal student loans is called the Cohort Default Rate(CDR). It shows the
percentage of this school's students who were more than 270 days(9 months) behind on their federal student loans within three
vears of when the first payment was due. This is the most recent CDR reported by the U.S. Department of Education.


<b>Student's Initials:</b>	Date:	<u> </u>		
Initial only after yo	ou have had sufficient t	ime to read and	understand	the information



This fact sheet is filed with the Bureau for Private Postsecondary Education. Regardless of any information you may have relating to completion rates, placement rates, starting salaries, or license exam passage rates, this fact sheet contains the information as calculated pursuant to state law.

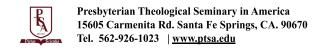
Any questions a student may have regarding this fact sheet that have not been satisfactorily answered by the institution may be directed to the Bureau for Private Postsecondary Education at: 1747 N. Market Blvd. Suite 225, Sacramento, CA 95834, <a href="https://www.bppe.ca.gov">www.bppe.ca.gov</a>, toll free telephone number (888)370-7589 or by fax (916)263-1897.

Student Name Print	Student Signature	Date
School Official		



#### **Definitions**

- "Number of Students Who Began the Program" means the number of students who began a program who were scheduled to complete the program within 100% of the published program length within the reporting calendar year and excludes all students who cancelled during the cancellation period.
- "Students Available for Graduation" is the number of students who began the program minus the number of students who have died, been incarcerated, or been called to active military duty.
- "Number of On-time Graduates" is the number of students who completed the program within 100% of the published program length within the reporting calendar year.
- "On-time Completion Rate" is the number of on-time graduates divided by the number of students available for graduation.
- "150% Graduates" is the number of students who completed the program within 150% of the program length (includes on-time graduates).
- "150% Completion Rate" is the number of students who completed the program in the reported calendar year within 150% of the published program length, including on-time graduates, divided by the number of students available for graduation
- "Graduates Available for Employment" means the number of graduates minus the number of graduates unavailable for employment.
- "Graduates Unavailable for Employment" means the graduates who, after graduation, die, become incarcerated, are called to active military duty, are international students that leave the United States or do not have a visa allowing employment in the United States, or are continuing their education in an accredited or bureau-approved postsecondary institution.
- "Graduates Employed in the Field" means graduates who beginning within six months after a student completes the applicable educational program are gainfully employed, whose employment has been reported, and for whom the institution has documented verification of employment. For occupations for which the state requires passing an examination, the six months period begins after the announcement of the examination results for the first examination available after a student completes an applicable educational program.
- "Placement Rate Employed in the Field" is calculated by dividing the number of graduates gainfully employed in the field by the number of graduates available for employment.
- "Number of Graduates Taking Exam" is the number of graduates who took the first available exam in the reported calendar year.
- "First Available Exam Date" is the date for the first available exam after a student completed a program.
- "Passage Rate" is calculated by dividing the number of graduates who passed the exam by the number of graduates who took the reported licensing exam.
- "Number Who Passed First Available Exam" is the number of graduates who took and passed the first available licensing exam after completing the program.
- "Salary" is as reported by graduate or graduate's employer.
- "No Salary Information Reported" is the number of graduates for whom, after making reasonable attempts, the school was not able to obtain salary information



#### STUDENT'S RIGHT TO CANCEL

The student has the right to cancel the enrollment agreement and obtain a refund of charges paid through attendance at the first-class session, or the seventh day after enrollment, whichever is later. Thereafter, you also have the right to stop school at any time; and you have the right to receive a pro rata refund if you have completed 60 percent or less of the scheduled hours in the current payment period in your program through the last day of attendance.

The notice of cancellation shall be in writing and submitted directly to the Administration office, a withdrawal may be initiated by the student's written notice or by the institution due to student's academics or conduct, including, but not necessarily limited to, a student's lack of attendance.



Presbyterian Theological Seminary in America

**Institution Code: 1919861** 

15605 Carmenita Rd., Santa Fe Springs, CA. 90670 Office: 562-926-1023, Fax: 562-926-1025, www.ptsa.edu

# School Performance Fact Sheet 2022 & 2023 Calendar Years

#### Master of Divinity in Culturally Competent Pastoral Leadership: (3 years, 6 semesters)

\* = This program is new. Therefore, the number of students who graduate, the number of students who are placed, or the starting salary you can earn after finishing the educational program are unknown at this time. Information regarding general salary and placement statistics may be available from government sources or from the institution, but is not equivalent to actual performance data. This program was approved by the Bureau on 04/05/2023. As of 09/01/2027, two full years of data for this program will be available.

## **On-Time Completion Rates**

Calendar Year	Number of Students Who Began Program <sup>1</sup>	Students Available for Graduation <sup>2</sup>	Number of On-Time Graduates <sup>3</sup>	On-Time Completion Rate <sup>4</sup>
2022	N/A	N/A	N/A	N/A
2023	N/A	N/A	N/A	N/A

Student's Initials:	
Initial only after you have h	and sufficient time to read and understand the information.

#### **Job Placement Rates**

Calendar Year	Number of Students Who Began the Program <sup>1</sup>	Number of Graduates <sup>3</sup>	Graduates Available for Employment <sup>7</sup>	Graduates Employed in the Field <sup>8</sup>	Placement Rate % Employed in the Field <sup>9</sup>
2022	N/A	N/A	N/A	N/A	N/A
2023	N/A	N/A	N/A	N/A	N/A

<sup>\*</sup> You may obtain from the institution a list of the employment positions determined to be in the field for which a student received education and training from the main office.

# • EMPLOYMENT POSITION/TITLES Clergy

Clergy which includes employment position(s) with following title(s): Leader Pastor, Assistant Pastor, Associate Pastor, Visitation Pastor, Teaching Pastor, English Ministry Pastor, Youth Pastor, Children's Ministry Pastor, Praise & Worship Pastor, and Missions Pastor.

#### **Religious Workers**

Religious Workers which include employment position(s) with following title(s): Missionaries, Mobilizer for Mission

# **Gainfully Employed Categories**

## Part-Time vs. Full-Time Employment

Calenda r Year	Graduates Employed in the Field 20-29 Hours Per Week	Graduates Employed in the Field at Least 30 Hours Per Week	Total Graduates Employed in the Field	
2022	N/A	N/A	N/A	
2023	N/A	N/A	N/A	

## Single Position vs. Concurrent Aggregated Position

Calenda r Year	Graduates Employed in the Field in a Single Position	Graduates Employed in the Field in Concurrent Aggregated Position	Total Graduates Employed in the Field	
2022	N/A	N/A	N/A	
2023	N/A	N/A	N/A	

### **Self-Employed / Freelance Positions**

Calendar Year	Graduates Employed who are Self-Employed or Working Freelance	Total Graduates Employed in the Field
2022	N/A	N/A
2023	N/A	N/A

# **Institutional Employment**

Calendar Year	Graduates Employed in the Field who are Employed by the Institution, an Employer Owned by the Institution, or an Employer who shares Ownership with the Institution.	Total Graduates Employed in the Field
2022	N/A	N/A
2023	N/A	N/A

Student's .	Initials:	Date:

Initial only after you have had sufficient time to read and understand the information.

**License Examination Passage Rates** 

Calendar Year	Number of Graduates in Calendar Year	Number of Graduates Taking Exam	Number Who Passed First Available Exam	Number Who Failed First Available Exam	Passage Rate
2022	N/A	N/A	N/A	N/A	N/A
2023	N/A	N/A	N/A	N/A	N/A

Licensure examination pa	<u>assage data is not avai</u>	lable from the stat	<u>e agency administeri</u>	ing the examination.	
We are unable to collect d	lata from # graduates.	PTSA does not of	fer any program for	passing any licensure	Э
examination.					
udau41a Tui4iala.	Data				

Student's Initials:	_ Date:
Initial only after you have h	ad sufficient time to read and understand the information.

## **Salary and Wage Information**

Annual Salary and wages reported for graduates employed in the field.

Calendar Year	Graduates Available for Employment <sup>7</sup>	Graduates Employed in the Field <sup>8</sup>	\$15,000 to \$20,000	\$20,001 to \$25,000	\$25,001 to \$30,000	\$35,001 to \$40,000	\$40,001 to \$45,000	No Salary Information Reported
2022	N/A	N/A	N/A	N/A	N/A	N/A	N/A	N/A
2023	N/A	N/A	N/A	N/A	N/A	N/A	N/A	N/A

2023	1 <b>\</b> / /\ta	11/1	11/11	1 1/ /1	11/11	11/17	11/1	1
*A list of sour	ces used to substant	iate salary disclosur	es is availal	ole from the	e school. To o	obtain this l	ist, please	ask the
	_							
Student's Ini	itials: I	)ate:						
Initial only a	fter you have had	d sufficient time t	o read and	l understa	and the info	rmation.		
	cation Program	<b>-</b>						
Total charges	for the program f	or students comple	eting on tin	ne in <b>2022</b> :	: <u>N/A</u>			
Total charges	may be higher for	students that do n	ot comple	te on time.				

Total charges for the program for students completing on-time in 2023: \$36,902.50

Total charges may be higher for students that do not complete on time.

Student's Initials: \_\_\_\_\_ Date: \_\_\_\_ Initial only after you have had sufficient time to read and understand the information.

#### Federal Student Loan Debt

**School Official** 

Calenda r Year(s)	Most recent three year cohort default rate, as reported by the United State Department of Education.1	The percentage of enrolled students in 2022/2023 receiving federal student loans to pay for this program.	The percentage of graduates in 2022/2023 who took out federal student loans to pay for this program	The average amount of federal student loan debt of 2022/2023 graduates who took out federal student loans at this institution.
2022	N/A	N/A	N/A	N/A
2023	N/A	N/A	N/A	N/A

Education.¹ program. this program to share at this institution.

2022 N/A N/A N/A N/A N/A N/A N/A

1 The percentage of students who defaulted on their federal student loans is called the Cohort Default Rate(CDR). It shows the percentage of this school's students who were more than 270 days(9 months) behind on their federal student loans within three years of when the first payment was due. This is the most recent CDR reported by the U.S. Department of Education.

Student's Initials: \_\_\_\_\_ Date: \_\_\_\_


Initial only after you have had sufficient time to read and understand the information.

This fact sheet is filed with the Bureau for Private Postsecondary Education. Regardless of any information you may have relating to completion rates, placement rates, starting salaries, or license exam passage rates, this fact sheet contains the information as calculated pursuant to state law.

Any questions a student may have regarding this fact sheet that have not been satisfactorily answered by the institution may be directed to the Bureau for Private Postsecondary Education at: 1747 N. Market Blvd. Suite 225, Sacramento, CA 95834, www.bppe.ca.gov, toll free telephone number (888)370-7589 or by fax (916)263-1897.

Student Name – Print Student Signature Date

**Date** 



#### **Definitions**

- "Number of Students Who Began the Program" means the number of students who began a program who were scheduled to complete the program within 100% of the published program length within the reporting calendar year and excludes all students who cancelled during the cancellation period.
- "Students Available for Graduation" is the number of students who began the program minus the number of students who have died, been incarcerated, or been called to active military duty.
- "Number of On-time Graduates" is the number of students who completed the program within 100% of the published program length within the reporting calendar year.
- "On-time Completion Rate" is the number of on-time graduates divided by the number of students available for graduation.
- "150% Graduates" is the number of students who completed the program within 150% of the program length (includes on-time graduates).
- "150% Completion Rate" is the number of students who completed the program in the reported calendar year within 150% of the published program length, including on-time graduates, divided by the number of students available for graduation
- "Graduates Available for Employment" means the number of graduates minus the number of graduates unavailable for employment.
- "Graduates Unavailable for Employment" means the graduates who, after graduation, die, become incarcerated, are called to active military duty, are international students that leave the United States or do not have a visa allowing employment in the United States, or are continuing their education in an accredited or bureau-approved postsecondary institution.
- "Graduates Employed in the Field" means graduates who beginning within six months after a student completes the applicable educational program are gainfully employed, whose employment has been reported, and for whom the institution has documented verification of employment. For occupations for which the state requires passing an examination, the six months period begins after the announcement of the examination results for the first examination available after a student completes an applicable educational program.
- "Placement Rate Employed in the Field" is calculated by dividing the number of graduates gainfully employed in the field by the number of graduates available for employment.
- "Number of Graduates Taking Exam" is the number of graduates who took the first available exam in the reported calendar year.
- "First Available Exam Date" is the date for the first available exam after a student completed a program.
- "Passage Rate" is calculated by dividing the number of graduates who passed the exam by the number of graduates who took the reported licensing exam.
- "Number Who Passed First Available Exam" is the number of graduates who took and passed the first available licensing exam after completing the program.
- "Salary" is as reported by graduate or graduate's employer.
- "No Salary Information Reported" is the number of graduates for whom, after making reasonable attempts, the school was not able to obtain salary information

## **STUDENT'S RIGHT TO CANCEL**

The student has the right to cancel the enrollment agreement and obtain a refund of charges paid through attendance at the first-class session, or the seventh day after enrollment, whichever is later. Thereafter, you also have the right to stop school at any time; and you have the right to receive a pro rata refund if you have completed 60 percent or less of the scheduled hours in the current payment period in your program through the last day of attendance.

The notice of cancellation shall be in writing and submitted directly to the Administration office, a withdrawal may be initiated by the student's written notice or by the institution due to student's academics or conduct, including, but not necessarily limited to, a student's lack of attendance.



Presbyterian Theological Seminary in America

**Institution Code: 1919861** 

15605 Carmenita Rd., Santa Fe Springs, CA. 90670 Office: 562-926-1023, Fax: 562-926-1025, www.ptsa.edu

# School Performance Fact Sheet 2022 & 2023 Calendar Years

#### Master of Divinity in Professional Chaplaincy (M.Div. in Chaplaincy): (3 years, 6 semesters)

\* This program is new. Therefore, the number of students who graduate, the number of students who are placed, or the starting salary you can earn after finishing the educational program are unknown at this time. Information regarding general salary and placement statistics may be available from government sources or from the institution but is not equivalent to actual performance data. This program was approved by the Bureau on 01/11/2022. As of 02/01/2026, two full years of data for this program will be available.

### **On-Time Completion Rates**

Calendar Year	Number of Students Who Began Program <sup>1</sup>	Students Available for Graduation <sup>2</sup>	Number of On-Time Graduates <sup>3</sup>	On-Time Completion Rate <sup>4</sup>
2022	N/A	N/A	N/A	N/A
2023	N/A	N/A	N/A	N/A

Student's Initials:	Date:
Initial only after you have h	ad sufficient time to read and understand the information.

#### **Job Placement Rates**

Calendar Year	Number of Students Who Began the Program <sup>1</sup>	Number of Graduates <sup>3</sup>	Graduates Available for Employment <sup>7</sup>	Graduates Employed in the Field <sup>8</sup>	Placement Rate % Employed in the Field <sup>9</sup>
2022	N/A	N/A	N/A	N/A	N/A
2023	N/A	N/A	N/A	N/A	N/A

<sup>\*</sup> You may obtain from the institution a list of the employment positions determined to be in the field for which a student received education and training from the main office.

#### EMPLOYMENT POSITION/TITLES

#### Clergy

Clergy which includes employment position(s) with following title(s):

Chaplaincy, Leader Pastor, Assistant Pastor, Associate Pastor, Visitation Pastor, Teaching Pastor, English Ministry Pastor, Youth Pastor, Children's Ministry Pastor, Praise & Worship Pastor, and Missions Pastor.

### **Religious Workers**

Religious Workers which include employment position(s) with following title(s): Missionaries, Mobilizer for Mission

# **Gainfully Employed Categories**

# Part-Time vs. Full-Time Employment

Calendar Year	Graduates Employed in the Field 20-29 Hours Per Week	Graduates Employed in the Field at Least 30 Hours Per Week	Total Graduates Employed in the Field
2022	N/A	N/A	N/A
2023	N/A	N/A	N/A

# Single Position vs. Concurrent Aggregated Position

Calendar Year	Graduates Employed in the Field in a Single Position	Graduates Employed in the Field in Concurrent Aggregated Position	Total Graduates Employed in the Field
2022	N/A	N/A	N/A
2023	N/A	N/A	N/A

# **Self-Employed / Freelance Positions**

Calendar Year	Graduates Employed who are Self-Employed or Working Freelance	Total Graduates Employed in the Field
2022	N/A	N/A
2023	N/A	N/A

# **Institutional Employment**

Calendar Year	Graduates Employed in the Field who are Employed by the Institution, an Employer Owned by the Institution, or an Employer who shares Ownership with the Institution.	Total Graduates Employed in the Field
2022	N/A	N/A
2023	N/A	N/A

<b>Student's Initials:</b> _	Date:			
Initial only after you	u have had sufficie	nt time to read and	d understand t	the information

### **License Examination Passage Rates**

Calendar Year	Number of Graduates in Calendar Year	Number of Graduates Taking Exam	Number Who Passed First Available Exam	Number Who Failed First Available Exam	Passage Rate
2022	N/A	N/A	N/A	N/A	N/A
2023	N/A	N/A	N/A	N/A	N/A

	<u>Licensure</u>	examination passag	<u>ge data is not avai</u>	lable from	the state as	gency admir	nistering the	e examinati	on.
	We are una examination	<u>ble to collect data f</u>	rom # graduates.	PTSA does	s not offer	any progran	n for passin	g any licer	isure
S		itials: D	ate:						
		fter you have had		o read and	l understa	nd the info	rmation.		
	<b>J</b>	<i>j</i>							
S	alary and	<b>Wage Information</b>	<u>on</u>						
		ry and wages repor		s employed	in the fiel	ld.			
	Calendar Year	Graduates Available for Employment <sup>7</sup>	Graduates Employed in the Field <sup>8</sup>	\$15,000 to \$20,000	\$20,001 to \$25,000	\$25,001 to \$30,000	\$35,001 to \$40,000	\$40,001 to \$45,000	No Salary Information Reported
	2022	N/A	N/A	N/A	N/A	N/A	N/A	N/A	N/A
	2023	N/A	N/A	N/A	N/A	N/A	N/A	N/A	N/A
n S	2023 N/A								

### **Cost of Education Program**

Total charges for the program for students completing on time in 2022: \$26,647.50

Total charges may be higher for students that do not complete on time.

Total charges for the program for students completing on-time in 2023: \$26,647.50

Total charges may be higher for students that do not complete on time.

Student's Initials: \_\_\_\_\_ Date: \_\_\_\_

Initial only after you have had sufficient time to read and understand the information.

### Federal Student Loan Debt

**School Official** 

Calenda r Year(s)	Most recent three year cohort default rate, as reported by the United State Department of Education. <sup>1</sup>	The percentage of enrolled students in 2022/2023 receiving federal student loans to pay for this program.	The percentage of graduates in 2022/2023 who took out federal student loans to pay for this program	The average amount of federal student loan debt of 2022/2023 graduates who took out federal student loans at this institution.
2022	N/A	N/A	N/A	N/A
2023	N/A	75%	N/A	N/A

Department of Education.¹ brogram. this program loans at this institution.

2022 N/A N/A N/A N/A N/A N/A N/A

The percentage of students who defaulted on their federal student loans is called the Cohort Default Rate(CDR). It shows the percentage of this school's students who were more than 270 days(9 months) behind on their federal student loans within three years of when the first payment was due. This is the most recent CDR reported by the U.S. Department of Education.

Student's Initials: \_\_\_\_\_\_ Date: \_\_\_\_\_
Initial only after you have had sufficient time to read and understand the information.

This fact sheet is filed with the Bureau for Private Postsecondary Education. Regardless of any information you may have relating to completion rates, placement rates, starting salaries, or license exam passage rates, this fact sheet contains the information as calculated pursuant to state law.

Any questions a student may have regarding this fact sheet that have not been satisfactorily answered by the institution may be directed to the Bureau for Private Postsecondary Education at: 1747 N. Market Blvd. Suite 225, Sacramento, CA 95834, www.bppe.ca.gov, toll free telephone number (888)370-7589 or by fax (916)263-1897.

Student Name – Print Student Signature Date

**Date** 

#### **Definitions**

- "Number of Students Who Began the Program" means the number of students who began a program who were scheduled to complete the program within 100% of the published program length within the reporting calendar year and excludes all students who cancelled during the cancellation period.
- "Students Available for Graduation" is the number of students who began the program minus the number of students who have died, been incarcerated, or been called to active military duty.
- "Number of On-time Graduates" is the number of students who completed the program within 100% of the published program length within the reporting calendar year.
- "On-time Completion Rate" is the number of on-time graduates divided by the number of students available for graduation.
- "150% Graduates" is the number of students who completed the program within 150% of the program length (includes on-time graduates).
- "150% Completion Rate" is the number of students who completed the program in the reported calendar year within 150% of the published program length, including on-time graduates, divided by the number of students available for graduation
- "Graduates Available for Employment" means the number of graduates minus the number of graduates unavailable for employment.
- "Graduates Unavailable for Employment" means the graduates who, after graduation, die, become incarcerated, are called to active military duty, are international students that leave the United States or do not have a visa allowing employment in the United States, or are continuing their education in an accredited or bureau-approved postsecondary institution.
- "Graduates Employed in the Field" means graduates who beginning within six months after a student completes the applicable educational program are gainfully employed, whose employment has been reported, and for whom the institution has documented verification of employment. For occupations for which the state requires passing an examination, the six months period begins after the announcement of the examination results for the first examination available after a student completes an applicable educational program.
- "Placement Rate Employed in the Field" is calculated by dividing the number of graduates gainfully employed in the field by the number of graduates available for employment.
- "Number of Graduates Taking Exam" is the number of graduates who took the first available exam in the reported calendar year.
- "First Available Exam Date" is the date for the first available exam after a student completed a program.
- "Passage Rate" is calculated by dividing the number of graduates who passed the exam by the number of graduates who took the reported licensing exam.
- "Number Who Passed First Available Exam" is the number of graduates who took and passed the first available licensing exam after completing the program.
- "Salary" is as reported by graduate or graduate's employer.
- "No Salary Information Reported" is the number of graduates for whom, after making reasonable attempts, the school was not able to obtain salary information

### STUDENT'S RIGHT TO CANCEL

The student has the right to cancel the enrollment agreement and obtain a refund of charges paid through attendance at the first-class session, or the seventh day after enrollment, whichever is later. Thereafter, you also have the right to stop school at any time; and you have the right to receive a pro rata refund if you have completed 60 percent or less of the scheduled hours in the current payment period in your program through the last day of attendance.

The notice of cancellation shall be in writing and submitted directly to the Administration office, a withdrawal may be initiated by the student's written notice or by the institution due to student's academics or conduct, including, but not necessarily limited to, a student's lack of attendance.



Presbyterian Theological Seminary in America

**Institution Code: 1919861** 

15605 Carmenita Rd., Santa Fe Springs, CA. 90670 Office: 562-926-1023, Fax: 562-926-1025, www.ptsa.edu

# School Performance Fact Sheet 2022 & 2023 Calendar Years

### Master of Divinity in Professional Coaching (M.Div. in Coaching): (3 years, 6 semesters)

\* This program is new. Therefore, the number of students who graduate, the number of students who are placed, or the starting salary you can earn after finishing the educational program are unknown at this time. Information regarding general salary and placement statistics may be available from government sources or from the institution but is not equivalent to actual performance data. This program was approved by the Bureau on 10/18/2022. As of 01/01/2027, two full years of data for this program will be available.

### **On-Time Completion Rates**

Calendar Year	Number of Students Who Began Program <sup>1</sup>	Students Available for Graduation <sup>2</sup>	Number of On-Time Graduates <sup>3</sup>	On-Time Completion Rate <sup>4</sup>
2022	N/A	N/A	N/A	N/A
2023	N/A	N/A	N/A	N/A

Student's Initials:	Date:
Initial only after you have h	ad sufficient time to read and understand the information

### **Job Placement Rates**

Calendar Year	Number of Students Who Began the Program <sup>1</sup>	Number of Graduates <sup>3</sup>	Graduates Available for Employment <sup>7</sup>	Graduates Employed in the Field <sup>8</sup>	Placement Rate % Employed in the Field <sup>9</sup>
2022	N/A	N/A	N/A	N/A	N/A
2023	N/A	N/A	N/A	N/A	N/A

<sup>\*</sup> You may obtain from the institution a list of the employment positions determined to be in the field for which a student received education and training from the main office.

#### EMPLOYMENT POSITION/TITLES

#### Clergy

Clergy which includes employment position(s) with following title(s):

Chaplaincy, Leader Pastor, Assistant Pastor, Associate Pastor, Visitation Pastor, Teaching Pastor, English Ministry Pastor, Youth Pastor, Children's Ministry Pastor, Praise & Worship Pastor, and Missions Pastor.

### **Religious Workers**

Religious Workers which include employment position(s) with following title(s): Missionaries, Mobilizer for Mission

# **Gainfully Employed Categories**

# Part-Time vs. Full-Time Employment

Calenda r Year	Graduates Employed in the Field 20-29 Hours Per Week	Graduates Employed in the Field at Least 30 Hours Per Week	Total Graduates Employed in the Field
2022	N/A	N/A	N/A
2023	N/A	N/A	N/A

### **Single Position vs. Concurrent Aggregated Position**

Calenda r Year	Graduates Employed in the Field in a Single Position	Graduates Employed in the Field in Concurrent Aggregated Position	Total Graduates Employed in the Field
2022	N/A	N/A	N/A
2023	N/A	N/A	N/A

# **Self-Employed / Freelance Positions**

Calendar Year	Graduates Employed who are Self-Employed or Working Freelance	Total Graduates Employed in the Field
2022	N/A	N/A
2023	N/A	N/A

# **Institutional Employment**

Calendar Year	Graduates Employed in the Field who are Employed by the Institution, an Employer Owned by the Institution, or an Employer who shares Ownership with the Institution.	Total Graduates Employed in the Field
2022	N/A	N/A
2023	N/A	N/A

Student's Initials: \_\_\_\_\_ Date: \_\_\_\_

Initial only after you have had sufficient time to read and understand the information.

# **License Examination Passage Rates**

Calendar Year	Number of Graduates in Calendar Year	Number of Graduates Taking Exam	Number Who Passed First Available Exam	Number Who Failed First Available Exam	Passage Rate
2022	N/A	N/A	N/A	N/A	N/A
2023	N/A	N/A	N/A	N/A	N/A

Initial only after you ha	ave had sufficient	time to read and understand the information.
Student's Initials:	Date:	<u> </u>
examination.		
We are unable to colle	ct data from # grad	uates. PTSA does not offer any program for passing any licensure
Licensure examination	<u>n passage data is no</u>	t available from the state agency administering the examination.

### **Salary and Wage Information**

Annual Salary and wages reported for graduates employed in the field.

Calendar Year	Graduates Available for Employment <sup>7</sup>	Graduates Employed in the Field <sup>8</sup>	\$15,000 to \$20,000	\$20,001 to \$25,000	\$25,001 to \$30,000	\$35,001 to \$40,000	\$40,001 to \$45,000	No Salary Information Reported
2022	N/A	N/A	N/A	N/A	N/A	N/A	N/A	N/A
2023	N/A	N/A	N/A	N/A	N/A	N/A	N/A	N/A

<sup>\*</sup>A list of sources used to substantiate salary disclosures is available from the school. To obtain this list, please ask the main office.

<b>Student's Initials:</b>	Date:	

Initial only after you have had sufficient time to read and understand the information.

## **Cost of Education Program**

Total charges for the program for students completing on time in 2022: \$26,647.50 Total charges may be higher for students that do not complete on time.

Total charges for the program for students completing on-time in 2023: \$26,647.50

Total charges may be higher for students that do not complete on time.

<b>Student's Initials:</b>	Date:
Student's Initials.	Date.

Initial only after you have had sufficient time to read and understand the information.

### Federal Student Loan Debt

Calendar Year(s)	Most recent three year cohort default rate, as reported by the United State Department of Education. <sup>1</sup>	The percentage of enrolled students in 2022/2023 receiving federal student loans to pay for this program.	The percentage of graduates in 2022/2023 who took out federal student loans to pay for this program	The average amount of federal student loan debt of 2022/2023 graduates who took out federal student loans at this institution.
2022	N/A	N/A	N/A	N/A
2023	N/A	0	N/A	N/A

<sup>&</sup>lt;sup>1</sup>The percentage of students who defaulted on their federal student loans is called the Cohort Default Rate(CDR). It shows the percentage of this school's students who were more than 270 days(9 months) behind on their federal student loans within three years of when the first payment was due. This is the most recent CDR reported by the U.S. Department of Education.

**School Official** 

Student's Initials:	_ Date:		
Initial only after you have h	nad sufficient time to read and	understand the information.	
This fact sheet is filed with	the Bureau for Private Postseco	condary Education. Regardless of any information	you
may have relating to comple	etion rates, placement rates, star	arting salaries, or license exam passage rates, this	fact
sheet contains the informatio	n as calculated pursuant to state l	law.	
• •		eet that have not been satisfactorily answered by	
•		condary Education at: 1747 N. Market Blvd. Suite	-
Sacramento, CA 95834, www	v.bppe.ca.gov, toll free telephone	te number (888)370-7589 or by fax (916)263-1897.	
Student Name – Print	Student Signature	Date —	
Student Name – Frint	Student Signature	Date	

Date

#### **Definitions**

- "Number of Students Who Began the Program" means the number of students who began a program who were scheduled to complete the program within 100% of the published program length within the reporting calendar year and excludes all students who cancelled during the cancellation period.
- "Students Available for Graduation" is the number of students who began the program minus the number of students who have died, been incarcerated, or been called to active military duty.
- "Number of On-time Graduates" is the number of students who completed the program within 100% of the published program length within the reporting calendar year.
- "On-time Completion Rate" is the number of on-time graduates divided by the number of students available for graduation.
- "150% Graduates" is the number of students who completed the program within 150% of the program length (includes on-time graduates).
- "150% Completion Rate" is the number of students who completed the program in the reported calendar year within 150% of the published program length, including on-time graduates, divided by the number of students available for graduation
- "Graduates Available for Employment" means the number of graduates minus the number of graduates unavailable for employment.
- "Graduates Unavailable for Employment" means the graduates who, after graduation, die, become incarcerated, are called to active military duty, are international students that leave the United States or do not have a visa allowing employment in the United States, or are continuing their education in an accredited or bureau-approved postsecondary institution.
- "Graduates Employed in the Field" means graduates who beginning within six months after a student completes the applicable educational program are gainfully employed, whose employment has been reported, and for whom the institution has documented verification of employment. For occupations for which the state requires passing an examination, the six months period begins after the announcement of the examination results for the first examination available after a student completes an applicable educational program.
- "Placement Rate Employed in the Field" is calculated by dividing the number of graduates gainfully employed in the field by the number of graduates available for employment.
- "Number of Graduates Taking Exam" is the number of graduates who took the first available exam in the reported calendar year.
- "First Available Exam Date" is the date for the first available exam after a student completed a program.
- "Passage Rate" is calculated by dividing the number of graduates who passed the exam by the number of graduates who took the reported licensing exam.
- "Number Who Passed First Available Exam" is the number of graduates who took and passed the first available licensing exam after completing the program.
- "Salary" is as reported by graduate or graduate's employer.
- "No Salary Information Reported" is the number of graduates for whom, after making reasonable attempts, the school was not able to obtain salary information

### STUDENT'S RIGHT TO CANCEL

The student has the right to cancel the enrollment agreement and obtain a refund of charges paid through attendance at the first-class session, or the seventh day after enrollment, whichever is later. Thereafter, you also have the right to stop school at any time; and you have the right to receive a pro rata refund if you have completed 60 percent or less of the scheduled hours in the current payment period in your program through the last day of attendance.

The notice of cancellation shall be in writing and submitted directly to the Administration office, a withdrawal may be initiated by the student's written notice or by the institution due to student's academics or conduct, including, but not necessarily limited to, a student's lack of attendance.



Presbyterian Theological Seminary in America

**Institution Code: 1919861** 

15605 Carmenita Rd., Santa Fe Springs, CA. 90670 Office: 562-926-1023, Fax: 562-926-1025, www.ptsa.edu

# School Performance Fact Sheet 2022 & 2023 Calendar Years

Master of Divinity (M.Div.): (3 years, 6 semesters)

### **On-Time Completion Rates**

Calendar Year	Number of Students Who Began Program <sup>1</sup>	Students Available for Graduation <sup>2</sup>	Number of On-Time Graduates <sup>3</sup>	On-Time Completion Rate <sup>4</sup>
2022	44	44	4	9%
2023	16	16	1	6%

Student's Initials:	Date:
Initial only after you ha	ve had sufficient time to read and understand the information.

#### **Job Placement Rates**

Calendar Year	Number of Students Who Began the Program <sup>1</sup>	Number of Graduates <sup>3</sup>	Graduates Available for Employment <sup>7</sup>	Graduates Employed in the Field <sup>8</sup>	Placement Rate % Employed in the Field <sup>9</sup>
2022	44	4	3	1	33%
2023	16	1	1	1	100%

<sup>\*</sup> You may obtain from the institution a list of the employment positions determined to be in the field for which a student received education and training from the main office.

#### • EMPLOYMENT POSITION/TITLES

## Clergy

Clergy which includes employment position(s) with following title(s):

Leader Pastor, Assistant Pastor, Associate Pastor, Visitation Pastor, Teaching Pastor, English Ministry Pastor, Youth Pastor, Children's Ministry Pastor, Praise & Worship Pastor, and Missions Pastor.

#### **Religious Workers**

Religious Workers which include employment position(s) with following title(s): Missionaries, Mobilizer for Mission

# **Gainfully Employed Categories**

Part-Time vs. Full-Time Employment

Calenda Year	Graduates Employed in the Field 20-29 Hours Per Week	Graduates Employed in the Field at Least 30 Hours Per Week	Total Graduates Employed in the Field
2022	1	0	1
2023	0	1	1

## Single Position vs. Concurrent Aggregated Position

Calendar Year	Graduates Employed in the Field in a Single Position	Graduates Employed in the Field in Concurrent Aggregated Position	Total Graduates Employed in the Field
2022	0	1	1
2023	0	1	1

### **Self-Employed / Freelance Positions**

Calendar Year	Graduates Employed who are Self-Employed or Working Freelance	Total Graduates Employed in the Field
2022	0	0
2023	0	0

# **Institutional Employment**

Calendar Year	Graduates Employed in the Field who are Employed by the Institution, an Employer Owned by the Institution, or an Employer who shares Ownership with the Institution.	Total Graduates Employed in the Field
2022	0	0
2023	0	0

Student's Initials:	Date:
---------------------	-------

Initial only after you have had sufficient time to read and understand the information.

### **License Examination Passage Rates**

Calendar Year	Number of Graduates in Calendar Year	Number of Graduates Taking Exam	Number Who Passed First Available Exam	Number Who Failed First Available Exam	Passage Rate
2022	N/A	N/A	N/A	N/A	N/A
2023	N/A	N/A	N/A	N/A	N/A

Licensure examination passage data is not available from the state agency administering the examination.

We are unable to collect data from # graduates. PTSA does not offer any program for passing any licensure examination.

Student's Initials: \_\_\_\_\_ Date: \_\_\_\_

Initial only after you have had sufficient time to read and understand the information.

# **Salary and Wage Information**

Annual Salary and wages reported for graduates employed in the field.

Calendar Year	Graduates Available for Employment <sup>7</sup>	Graduates Employed in the Field <sup>8</sup>	\$15,000 to \$20,000	\$20,001 to \$25,000	\$25,001 to \$30,000	\$35,001 to \$40,000	\$40,001 to \$45,000	Over \$50,000
2022	3	1	0	0	1	0	0	0
2023	1	1	0	0	0	0	0	1

<sup>\*</sup>A list of sources used to substantiate salary disclosures is available from the school. To obtain this list, please ask the main office.

Student's Initials:	Date:	
Initial only after you ha	eve had sufficion	ent time to read and understand the information.
<b>Cost of Education Pro</b>	<u>ogram</u>	
Total charges for the pro-	gram for studer	nts completing on time in <b>2022</b> : \$26,647.50
Total charges may be hig	ther for students	s that do not complete on time.
Total charges for the pro-	gram for studer	nts completing on-time in <b>2023</b> : <b>\$26,647.50</b>
Total charges may be hig	ther for students	s that do not complete on time.
Student's Initials:	Date:	
		ent time to read and understand the information.

# Federal Student Loan Debt

Calenda r Year(s)	Most recent three year cohort default rate, as reported by the United State Department of Education. <sup>1</sup>	The percentage of enrolled students in 2022/2023 receiving federal student loans to pay for this program.	The percentage of graduates in 2022/2023 who took out federal student loans to pay for this program	The average amount of federal student loan debt of 2022/2023 graduates who took out federal student loans at this institution.
2022	N/A	3%	0	\$20,500
2023	0	3%	0	0


<sup>&</sup>lt;sup>1</sup>The percentage of students who defaulted on their federal student loans is called the Cohort Default Rate(CDR). It shows the percentage of this school's students who were more than 270 days(9 months) behind on their federal student loans within three years of when the first payment was due. This is the most recent CDR reported by the U.S. Department of Education.

<b>Student's Initials:</b>	: Date:		
Initial only after	you have had sufficient time	to read and understand	the information

This fact sheet is filed with the Bureau for Private Postsecondary Education. Regardless of any information you may have relating to completion rates, placement rates, starting salaries, or license exam passage rates, this fact sheet contains the information as calculated pursuant to state law.


Any questions a student may have regarding this fact sheet that have not been satisfactorily answered by the institution may be directed to the Bureau for Private Postsecondary Education at: 1747 N. Market Blvd. Suite 225, Sacramento, CA 95834, <a href="https://www.bppe.ca.gov">www.bppe.ca.gov</a>, toll free telephone number (888)370-7589 or by fax (916)263-1897.

Student Name – Print	Student Signature	Date
School Official	 Date	



### **Definitions**

- "Number of Students Who Began the Program" means the number of students who began a program who were scheduled to complete the program within 100% of the published program length within the reporting calendar year and excludes all students who cancelled during the cancellation period.
- "Students Available for Graduation" is the number of students who began the program minus the number of students who have died, been incarcerated, or been called to active military duty.
- "Number of On-time Graduates" is the number of students who completed the program within 100% of the published program length within the reporting calendar year.
- "On-time Completion Rate" is the number of on-time graduates divided by the number of students available for graduation.
- "150% Graduates" is the number of students who completed the program within 150% of the program length (includes on-time graduates).
- "150% Completion Rate" is the number of students who completed the program in the reported calendar year within 150% of the published program length, including on-time graduates, divided by the number of students available for graduation
- "Graduates Available for Employment" means the number of graduates minus the number of graduates unavailable for employment.
- "Graduates Unavailable for Employment" means the graduates who, after graduation, die, become incarcerated, are called to active military duty, are international students that leave the United States or do not have a visa allowing employment in the United States, or are continuing their education in an accredited or bureau-approved postsecondary institution.
- "Graduates Employed in the Field" means graduates who beginning within six months after a student completes the applicable educational program are gainfully employed, whose employment has been reported, and for whom the institution has documented verification of employment. For occupations for which the state requires passing an examination, the six months period begins after the announcement of the examination results for the first examination available after a student completes an applicable educational program.
- "Placement Rate Employed in the Field" is calculated by dividing the number of graduates gainfully employed in the field by the number of graduates available for employment.
- "Number of Graduates Taking Exam" is the number of graduates who took the first available exam in the reported calendar year.
- "First Available Exam Date" is the date for the first available exam after a student completed a program.
- "Passage Rate" is calculated by dividing the number of graduates who passed the exam by the number of graduates who took the reported licensing exam.
- "Number Who Passed First Available Exam" is the number of graduates who took and passed the first available licensing exam after completing the program.
- "Salary" is as reported by graduate or graduate's employer.
- "No Salary Information Reported" is the number of graduates for whom, after making reasonable attempts, the school was not able to obtain salary information



### **STUDENT'S RIGHT TO CANCEL**

The student has the right to cancel the enrollment agreement and obtain a refund of charges paid through attendance at the first-class session, or the seventh day after enrollment, whichever is later. Thereafter, you also have the right to stop school at any time; and you have the right to receive a pro rata refund if you have completed 60 percent or less of the scheduled hours in the current payment period in your program through the last day of attendance.

The notice of cancellation shall be in writing and submitted directly to the Administration office, a withdrawal may be initiated by the student's written notice or by the institution due to student's academics or conduct, including, but not necessarily limited to, a student's lack of attendance.



Presbyterian Theological Seminary in America

**Institution Code: 1919861** 

15605 Carmenita Rd., Santa Fe Springs, CA. 90670 Office: 562-926-1023, Fax: 562-926-1025, <a href="https://www.ptsa.edu">www.ptsa.edu</a>

# School Performance Fact Sheet 2022 & 2023 Calendar Years

### Doctor of Ministry in Compelling Preaching: (2 years, 4semesters)

\* = This program is new. Therefore, the number of students who graduate, the number of students who are placed, or the starting salary you can earn after finishing the educational program are unknown at this time. Information regarding general salary and placement statistics may be available from government sources or from the institution, but is not equivalent to actual performance data. This program was approved by the Bureau on 12/05/2023. As of 02/01/2026, two full years of data for this program will be available.

### **On-Time Completion Rates**

Calendar Year	Number of Students Who Began the Program <sup>1</sup>	Students Available for Graduation <sup>2</sup>	Number of On-Time Graduates <sup>3</sup>	On-Time Completion Rate <sup>4</sup>
2022	N/A	N/A	N/A	N/A
2023	N/A	N/A	N/A	N/A

<b>Student's Initials:</b>	Da	ıte:				
Initial only after vo	ou have had	sufficient tir	me to read and	l understand	the information	n

### **Job Placement Rates**

Calendar Year	Number of Students Who Began the Program <sup>1</sup>	Number of Graduates <sup>3</sup>	Graduates Available for Employment <sup>7</sup>	Graduates Employed in the Field <sup>8</sup>	Placement Rate % Employed in the Field <sup>9</sup>
2022	N/A	N/A	N/A	N/A	N/A
2023	N/A	N/A	N/A	N/A	N/A

<sup>\*</sup> You may obtain from the institution a list of the employment positions determined to be in the field for which a student received education and training from the main office.

### • EMPLOYMENT POSITION/TITLES

Professor(instructor), Pastor, Missionaries

# **Gainfully Employed Categories**

Part-Time vs. Full-Time Employment

Calendar Year	Graduates Employed in the Field 20-29 Hours Per Week	Graduates Employed in the Field at Least 30 Hours Per Week	Total Graduates Employed in the Field
2022	N/A	N/A	N/A
2023	N/A	N/A	N/A

# Single Position vs. Concurrent Aggregated Position

Calendar	Graduates Employed in the Field	Graduates Employed in the Field in	Total Graduates
Year	in a Single Position	Concurrent Aggregated Position	Employed in the Field
2022	N/A	N/A	N/A
2023	N/A	N/A	N/A

# **Self-Employed / Freelance Positions**

Calendar Year	Graduates Employed who are Self-Employed or Working Freelance	Total Graduates Employed in the Field
2022	N/A	N/A
2023	N/A	N/A

# **Institutional Employment**

Calendar Year	Graduates Employed in the Field who are Employed by the Institution, an Employer Owned by the Institution, or an Employer who shares Ownership with the Institution.	Total Graduates Employed in the Field
2022	N/A	N/A
2023	N/A	N/A

Student's	Initiale	Date
Sillaeni 🤏	iniliais.	11316,

Initial only after you have had sufficient time to read and understand the information.

Student's Initials: Date:

### **License Examination Passage Rates**

Calendar Year	Number of Graduates in Calendar Year	Number of Graduates Taking Exam	Number Who Passed First Available Exam	Number Who Failed First Available Exam	Passage Rate
2022	N/A	N/A	N/A	N/A	N/A
2023	N/A	N/A	N/A	N/A	N/A


Licensure examination passage data is not available from the state agency administering the examination. We are unable to collect data from # graduates. PTSA does not offer any program for passing any licensure examination. **Student's Initials:** Date: Initial only after you have had sufficient time to read and understand the information. **Salary and Wage Information** Annual Salary and wages reported for graduates employed in the field. No Salary \$20,001 \$25,001 \$35,001 \$40,001 Graduates Graduates Calendar Information Available for Employed in to to to to Year the Field<sup>8</sup> Employment<sup>7</sup> \$25,000 \$30,000 \$40,000 \$45,000 Reported 2022 N/A N/A N/A N/A N/A N/A N/A 2023 N/A N/A N/A N/A N/A N/A N/A \*A list of sources used to substantiate salary disclosures is available from the school. To obtain this list, please ask the main office. **Student's Initials:** Date: Initial only after you have had sufficient time to read and understand the information. **Cost of Education Program** Total charges for the program for students completing on time in 2022: N/A Total charges may be higher for students that do not complete on time. Total charges for the program for students completing on-time in 2023: N/A Total charges may be higher for students that do not complete on time. Student's Initials: \_\_\_\_ Date: Initial only after you have had sufficient time to read and understand the information. **Federal Student Loan Debt** This program is not eligible for federal student loans at our school.

Initial only after you have had sufficient time to read and understand the information.

This fact sheet is filed with the Bureau for Private Postsecondary Education. Regardless of any information you may have relating to completion rates, placement rates, starting salaries, or license exam passage rates, this fact sheet contains the information as calculated pursuant to state law.

Any questions a student may have regarding this fact sheet that have not been satisfactorily answered by the institution may be directed to the Bureau for Private Postsecondary Education at: 1747 N. Market Blvd. Suite 225, Sacramento, CA 95834, <a href="https://www.bppe.ca.gov">www.bppe.ca.gov</a>, toll free telephone number (888)370-7589 or by fax (916)263-1897.

Student Name – Print		
Student Signature	Date	
School Official	 Date	



### **Definitions**

- "Number of Students Who Began the Program" means the number of students who began a program who were scheduled to complete the program within 100% of the published program length within the reporting calendar year and excludes all students who cancelled during the cancellation period.
- · "Students Available for Graduation" is the number of students who began the program minus the number of students who have died, been incarcerated, or been called to active military duty.
- · "Number of On-time Graduates" is the number of students who completed the program within 100% of the published program length within the reporting calendar year.
- · "On-time Completion Rate" is the number of on-time graduates divided by the number of students available for graduation.
- · "150% Graduates" is the number of students who completed the program within 150% of the program length (includes on-time graduates).
- · "150% Completion Rate" is the number of students who completed the program in the reported calendar year within 150% of the published program length, including on-time graduates, divided by the number of students available for graduation.
- · "Graduates Available for Employment" means the number of graduates minus the number of graduates unavailable for employment.
- · "Graduates Unavailable for Employment" means the graduates who, after graduation, die, become incarcerated, are called to active military duty, are international students that leave the United States or do not have a visa allowing employment in the United States, or are continuing their education in an accredited or bureau-approved postsecondary institution.
- · "Graduates Employed in the Field" means graduates who beginning within six months after a student completes the applicable educational program are gainfully employed, whose employment has been reported, and for whom the institution has documented verification of employment. For occupations for which the state requires passing an examination, the six months period begins after the announcement of the examination results for the first examination available after a student completes an applicable educational program.
- · "Placement Rate Employed in the Field" is calculated by dividing the number of graduates gainfully employed in the field by the number of graduates available for employment.
- · "Number of Graduates Taking Exam" is the number of graduates who took the first available exam in the reported calendar year.
- · "First Available Exam Date" is the date for the first available exam after a student completed a program.
- · "Passage Rate" is calculated by dividing the number of graduates who passed the exam by the number of graduates who took the reported licensing exam.
- · "Number Who Passed First Available Exam" is the number of graduates who took and passed the first available licensing exam after completing the program.
- · "Salary" is as reported by graduate or graduate's employer.
- · "No Salary Information Reported" is the number of graduates for whom, after making reasonable attempts, the school was not able to obtain salary information.

### STUDENT'S RIGHT TO CANCEL

The student has the right to cancel the enrollment agreement and obtain a refund of charges paid through attendance at the first class session, or the seventh day after enrollment, whichever is later. Thereafter, you also have the right to stop school at any time; and you have the right to receive a pro rata refund if you have completed 60 percent or less of the scheduled hours in the current payment period in your program through the last day of attendance.

The notice of cancellation shall be in writing and submitted directly to the Administration office, a withdrawal may be initiated by the student's written notice or by the institution due to student's academics or conduct, including, but not necessarily limited to, a student's lack of attendance.



Presbyterian Theological Seminary in America

**Institution Code: 1919861** 

15605 Carmenita Rd., Santa Fe Springs, CA. 90670 Office: 562-926-1023, Fax: 562-926-1025, <a href="https://www.ptsa.edu">www.ptsa.edu</a>

# School Performance Fact Sheet 2022 & 2023 Calendar Years

Doctor of Ministry in Compelling Preaching: (2 years, 4semesters)

\* = This program is new. Therefore, the number of students who graduate, the number of students who are placed, or the starting salary you can earn after finishing the educational program are unknown at this time. Information regarding general salary and placement statistics may be available from government sources or from the institution, but is not equivalent to actual performance data. This program was approved by the Bureau on 12/05/2023. As of 02/01/2027, two full years of data for this program will be available.

### **On-Time Completion Rates**

Calendar Year	Number of Students Who Began the Program <sup>1</sup>	Students Available for Graduation <sup>2</sup>	Number of On-Time Graduates <sup>3</sup>	On-Time Completion Rate <sup>4</sup>
2022	N/A	N/A	N/A	N/A
2023	N/A	N/A	N/A	N/A

Student's Initials:	Date:	_	
Initial only after v	ou have had sufficient ti	ime to read and under	rstand the information.

#### **Job Placement Rates**

Calendar Year	Number of Students Who Began the Program <sup>1</sup>	Number of Graduates <sup>3</sup>	Graduates Available for Employment <sup>7</sup>	Graduates Employed in the Field <sup>8</sup>	Placement Rate % Employed in the Field <sup>9</sup>
2022	N/A	N/A	N/A	N/A	N/A
2023	N/A	N/A	N/A	N/A	N/A

<sup>\*</sup> You may obtain from the institution a list of the employment positions determined to be in the field for which a student received education and training from the main office.

#### EMPLOYMENT POSITION/TITLES

Professor(instructor), Pastor, Missionaries

# **Gainfully Employed Categories**

# Part-Time vs. Full-Time Employment

Calendar Year	Graduates Employed in the Field 20-29 Hours Per Week	Graduates Employed in the Field at Least 30 Hours Per Week	Total Graduates Employed in the Field
2022	N/A	N/A	N/A
2023	N/A	N/A	N/A

## **Single Position vs. Concurrent Aggregated Position**

Calendar	Graduates Employed in the Field	Graduates Employed in the Field in	Total Graduates
Year	in a Single Position	Concurrent Aggregated Position	Employed in the Field
2022	N/A	N/A	N/A
2023	N/A	N/A	N/A

# **Self-Employed / Freelance Positions**

	Calendar Year	Graduates Employed who are Self-Employed or Working Freelance	Total Graduates Employed in the Field
Ī	2022	N/A	N/A
Ī	2023	N/A	N/A

# **Institutional Employment**

Calendar Year	Graduates Employed in the Field who are Employed by the Institution, an Employer Owned by the Institution, or an Employer who shares Ownership with the	Total Graduates Employed in the Field
	Institution.	
2022	N/A	N/A
2023	N/A	N/A

Student's Initials: \_\_\_\_\_ Date: \_\_\_\_

Initial only after you have had sufficient time to read and understand the information.

# **License Examination Passage Rates**

Calendar Year	Number of Graduates in Calendar Year	Number of Graduates Taking Exam	Number Who Passed First Available Exam	Number Who Failed First Available Exam	Passage Rate
2022	N/A	N/A	N/A	N/A	N/A
2023	N/A	N/A	N/A	N/A	N/A

Licensure examination passage data is not available from the state agency administering the examination.


We are unable to collect data from # graduates. PTSA does not offer any program for passing any licensure examination.

	Student's Initials: Date:								
	Initial only after you have had sufficient time to read and understand the information.								
_									
		Wage Informatio							
4	nnual Salai	ry and wages repor	ted for graduates	employed	in the field	•			
	Calendar	Graduates	Graduates	\$20,001	\$25,001	\$35,001	\$40,001	No Salary	
	Year	Available for	Employed in	to	to	to	to	Information	
	Tear	Employment <sup>7</sup>	the Field <sup>8</sup>	\$25,000	\$30,000	\$40,000	\$45,000	Reported	
	2022	N/A	N/A	N/A	N/A	N/A	N/A	N/A	
	2023	N/A	N/A	N/A	N/A	N/A	N/A	N/A	
*	A list of sour	ces used to substantia	ate salary disclosure	es is availat	ole from the s	chool. To ob	tain this li	st, please ask th	ıe
n	nain office.								
~	. 1 .9 T.	To	4						
	tudent's Ini	itiais: Da ifter you have had	ate: sufficient time to	n read and	l understan	d the infor	mation		
	intial only a	iter you have had		o i cud unc	i unuci stan	u the mior			
(	Cost of Edu	cation Program							
		for the program fo	r students comple	ting on tin	ne in <b>2022</b> : <u>I</u>	N/A			
Ι	otal charges	may be higher for	students that do n	ot complet	e on time.				
_	Sotal albamasa	for the management for	m atu damta aamamla	tina an tin	aa in 2022. I	NT / A			
	_	for the program fo may be higher for	-	_	_	<u>NA</u>			
•	otal charges	may of mgner for		or compre	on thine.				
S	tudent's Ini	itials: Da	ate:						
	nitial only a	fter you have had	sufficient time to	o read and	l understan	d the infor	mation.		
Federal Student Loan Debt									
I	This program is not eligible for federal student loans at our school.								
S	Student's Initials: Date:								
		fter you have had		o read and	l understan	d the infor	mation.		
	oy a	icci you nave nau	sufficient time to	o i cad and	i unuci stan	a the mior			

This fact sheet is filed with the Bureau for Private Postsecondary Education. Regardless of any information you may have relating to completion rates, placement rates, starting salaries, or license exam passage rates, this fact sheet contains the information as calculated pursuant to state law.

Any questions a student may have regarding this fact sheet that have not been satisfactorily answered by the institution may be directed to the Bureau for Private Postsecondary Education at: 1747 N. Market Blvd. Suite 225, Sacramento, CA 95834, <a href="https://www.bppe.ca.gov">www.bppe.ca.gov</a>, toll free telephone number (888)370-7589 or by fax (916)263-1897.

Student Name – Print		
Student Signature	Date	
School Official	 Date	



### **Definitions**

- "Number of Students Who Began the Program" means the number of students who began a program who were scheduled to complete the program within 100% of the published program length within the reporting calendar year and excludes all students who cancelled during the cancellation period.
- · "Students Available for Graduation" is the number of students who began the program minus the number of students who have died, been incarcerated, or been called to active military duty.
- · "Number of On-time Graduates" is the number of students who completed the program within 100% of the published program length within the reporting calendar year.
- · "On-time Completion Rate" is the number of on-time graduates divided by the number of students available for graduation.
- · "150% Graduates" is the number of students who completed the program within 150% of the program length (includes on-time graduates).
- · "150% Completion Rate" is the number of students who completed the program in the reported calendar year within 150% of the published program length, including on-time graduates, divided by the number of students available for graduation.
- · "Graduates Available for Employment" means the number of graduates minus the number of graduates unavailable for employment.
- · "Graduates Unavailable for Employment" means the graduates who, after graduation, die, become incarcerated, are called to active military duty, are international students that leave the United States or do not have a visa allowing employment in the United States, or are continuing their education in an accredited or bureau-approved postsecondary institution.
- · "Graduates Employed in the Field" means graduates who beginning within six months after a student completes the applicable educational program are gainfully employed, whose employment has been reported, and for whom the institution has documented verification of employment. For occupations for which the state requires passing an examination, the six months period begins after the announcement of the examination results for the first examination available after a student completes an applicable educational program.
- · "Placement Rate Employed in the Field" is calculated by dividing the number of graduates gainfully employed in the field by the number of graduates available for employment.
- · "Number of Graduates Taking Exam" is the number of graduates who took the first available exam in the reported calendar year.
- · "First Available Exam Date" is the date for the first available exam after a student completed a program.
- · "Passage Rate" is calculated by dividing the number of graduates who passed the exam by the number of graduates who took the reported licensing exam.
- · "Number Who Passed First Available Exam" is the number of graduates who took and passed the first available licensing exam after completing the program.
- · "Salary" is as reported by graduate or graduate's employer.
- · "No Salary Information Reported" is the number of graduates for whom, after making reasonable attempts, the school was not able to obtain salary information.

### STUDENT'S RIGHT TO CANCEL

The student has the right to cancel the enrollment agreement and obtain a refund of charges paid through attendance at the first class session, or the seventh day after enrollment, whichever is later. Thereafter, you also have the right to stop school at any time; and you have the right to receive a pro rata refund if you have completed 60 percent or less of the scheduled hours in the current payment period in your program through the last day of attendance.

The notice of cancellation shall be in writing and submitted directly to the Administration office, a withdrawal may be initiated by the student's written notice or by the institution due to student's academics or conduct, including, but not necessarily limited to, a student's lack of attendance.



Presbyterian Theological Seminary in America

**Institution Code: 1919861** 

15605 Carmenita Rd., Santa Fe Springs, CA. 90670 Office: 562-926-1023, Fax: 562-926-1025, <a href="https://www.ptsa.edu">www.ptsa.edu</a>

# School Performance Fact Sheet 2022 & 2023 Calendar Years

Doctor of Counseling Psychology: (2 years, 4semesters)

\* = This program is new. Therefore, the number of students who graduate, the number of students who are placed, or the starting salary you can earn after finishing the educational program are unknown at this time. Information regarding general salary and placement statistics may be available from government sources or from the institution, but is not equivalent to actual performance data. This program was approved by the Bureau on 12/05/2023. As of 02/01/2026, two full years of data for this program will be available.

### **On-Time Completion Rates**

Calendar Year	Number of Students Who Began the Program <sup>1</sup>	Students Available for Graduation <sup>2</sup>	Number of On-Time Graduates <sup>3</sup>	On-Time Completion Rate <sup>4</sup>
2022	N/A	N/A	N/A	N/A
2023	N/A	N/A	N/A	N/A

Student's Initials:	Date:	_	
Initial only after v	ou have had sufficient ti	ime to read and under	rstand the information.

#### **Job Placement Rates**

Calendar Year	Number of Students Who Began the Program <sup>1</sup>	Number of Graduates <sup>3</sup>	Graduates Available for Employment <sup>7</sup>	Graduates Employed in the Field <sup>8</sup>	Placement Rate % Employed in the Field <sup>9</sup>
2022	N/A	N/A	N/A	N/A	N/A
2023	N/A	N/A	N/A	N/A	N/A

<sup>\*</sup> You may obtain from the institution a list of the employment positions determined to be in the field for which a student received education and training from the main office.

#### EMPLOYMENT POSITION/TITLES

Professor(instructor), Counselor, Social Worker

# **Gainfully Employed Categories**

# Part-Time vs. Full-Time Employment

Calendar Year	Graduates Employed in the Field 20-29 Hours Per Week	Graduates Employed in the Field at Least 30 Hours Per Week	Total Graduates Employed in the Field
2022	N/A	N/A	N/A
2023	N/A	N/A	N/A

# Single Position vs. Concurrent Aggregated Position

	Calendar	Graduates Employed in the Field	Graduates Employed in the Field in	Total Graduates
	Year	in a Single Position	Concurrent Aggregated Position	Employed in the Field
Ī	2022	N/A	N/A	N/A
	2023	N/A	N/A	N/A

# **Self-Employed / Freelance Positions**

Calendar Year	Graduates Employed who are Self-Employed or Working Freelance	Total Graduates Employed in the Field
2022	N/A	N/A
2023	N/A	N/A

# **Institutional Employment**

2022       N/A       N/A         2023       N/A       N/A	Calendar Year	Graduates Employed in the Field who are Employed by the Institution, an Employer Owned by the Institution, or an Employer who shares Ownership with the Institution.	Total Graduates Employed in the Field
2023 N/A N/A	2022	N/A	N/A
	2023	N/A	N/A

Student's Initials: \_\_\_\_\_ Date: \_\_\_\_

Initial only after you have had sufficient time to read and understand the information.

Student's Initials: Date:

### **License Examination Passage Rates**

Calendar Year	Number of Graduates in Calendar Year	Number of Graduates Taking Exam	Number Who Passed First Available Exam	Number Who Failed First Available Exam	Passage Rate
2022	N/A	N/A	N/A	N/A	N/A
2023	N/A	N/A	N/A	N/A	N/A


Licensure examination passage data is not available from the state agency administering the examination. We are unable to collect data from # graduates. PTSA does not offer any program for passing any licensure examination. **Student's Initials:** Date: Initial only after you have had sufficient time to read and understand the information. **Salary and Wage Information** Annual Salary and wages reported for graduates employed in the field. No Salary \$20,001 \$25,001 \$35,001 \$40,001 Graduates Graduates Calendar Information Available for Employed in to to to to Year the Field<sup>8</sup> Employment<sup>7</sup> \$25,000 \$30,000 \$40,000 \$45,000 Reported 2022 N/A N/A N/A N/A N/A N/A N/A 2023 N/A N/A N/A N/A N/A N/A N/A \*A list of sources used to substantiate salary disclosures is available from the school. To obtain this list, please ask the main office. Student's Initials: Date: Initial only after you have had sufficient time to read and understand the information. **Cost of Education Program** Total charges for the program for students completing on time in 2022: N/A Total charges may be higher for students that do not complete on time. Total charges for the program for students completing on-time in 2023: N/A Total charges may be higher for students that do not complete on time. Student's Initials: \_\_\_\_ Date: Initial only after you have had sufficient time to read and understand the information. **Federal Student Loan Debt** This program is not eligible for federal student loans at our school.

Initial only after you have had sufficient time to read and understand the information.

This fact sheet is filed with the Bureau for Private Postsecondary Education. Regardless of any information you may have relating to completion rates, placement rates, starting salaries, or license exam passage rates, this fact sheet contains the information as calculated pursuant to state law.

Any questions a student may have regarding this fact sheet that have not been satisfactorily answered by the institution may be directed to the Bureau for Private Postsecondary Education at: 1747 N. Market Blvd. Suite 225, Sacramento, CA 95834, <a href="https://www.bppe.ca.gov">www.bppe.ca.gov</a>, toll free telephone number (888)370-7589 or by fax (916)263-1897.

Student Name – Print		
Student Signature	Date	
School Official	 Date	



### **Definitions**

- "Number of Students Who Began the Program" means the number of students who began a program who were scheduled to complete the program within 100% of the published program length within the reporting calendar year and excludes all students who cancelled during the cancellation period.
- · "Students Available for Graduation" is the number of students who began the program minus the number of students who have died, been incarcerated, or been called to active military duty.
- · "Number of On-time Graduates" is the number of students who completed the program within 100% of the published program length within the reporting calendar year.
- · "On-time Completion Rate" is the number of on-time graduates divided by the number of students available for graduation.
- · "150% Graduates" is the number of students who completed the program within 150% of the program length (includes on-time graduates).
- · "150% Completion Rate" is the number of students who completed the program in the reported calendar year within 150% of the published program length, including on-time graduates, divided by the number of students available for graduation.
- · "Graduates Available for Employment" means the number of graduates minus the number of graduates unavailable for employment.
- · "Graduates Unavailable for Employment" means the graduates who, after graduation, die, become incarcerated, are called to active military duty, are international students that leave the United States or do not have a visa allowing employment in the United States, or are continuing their education in an accredited or bureau-approved postsecondary institution.
- · "Graduates Employed in the Field" means graduates who beginning within six months after a student completes the applicable educational program are gainfully employed, whose employment has been reported, and for whom the institution has documented verification of employment. For occupations for which the state requires passing an examination, the six months period begins after the announcement of the examination results for the first examination available after a student completes an applicable educational program.
- · "Placement Rate Employed in the Field" is calculated by dividing the number of graduates gainfully employed in the field by the number of graduates available for employment.
- · "Number of Graduates Taking Exam" is the number of graduates who took the first available exam in the reported calendar year.
- · "First Available Exam Date" is the date for the first available exam after a student completed a program.
- · "Passage Rate" is calculated by dividing the number of graduates who passed the exam by the number of graduates who took the reported licensing exam.
- · "Number Who Passed First Available Exam" is the number of graduates who took and passed the first available licensing exam after completing the program.
- · "Salary" is as reported by graduate or graduate's employer.
- · "No Salary Information Reported" is the number of graduates for whom, after making reasonable attempts, the school was not able to obtain salary information.

### STUDENT'S RIGHT TO CANCEL

The student has the right to cancel the enrollment agreement and obtain a refund of charges paid through attendance at the first class session, or the seventh day after enrollment, whichever is later. Thereafter, you also have the right to stop school at any time; and you have the right to receive a pro rata refund if you have completed 60 percent or less of the scheduled hours in the current payment period in your program through the last day of attendance.

The notice of cancellation shall be in writing and submitted directly to the Administration office, a withdrawal may be initiated by the student's written notice or by the institution due to student's academics or conduct, including, but not necessarily limited to, a student's lack of attendance.



Presbyterian Theological Seminary in America

**Institution Code: 1919861** 

15605 Carmenita Rd., Santa Fe Springs, CA. 90670 Office: 562-926-1023, Fax: 562-926-1025, www.ptsa.edu

# School Performance Fact Sheet 2022 & 2023 Calendar Years

Doctor of Intercultural Studies: (2 years, 4 semesters)

\* = This program is new. Therefore, the number of students who graduate, the number of students who are placed, or the starting salary you can earn after finishing the educational program are unknown at this time. Information regarding general salary and placement statistics may be available from government sources or from the institution, but is not equivalent to actual performance data. This program was approved by the Bureau on 12/13/2021. As of 02/01/2025, two full years of data for this program will be available.

### **On-Time Completion Rates**

Calendar Year	Number of Students Who Began the Program <sup>1</sup>	Students Available for Graduation <sup>2</sup>	Number of On-Time Graduates <sup>3</sup>	On-Time Completion Rate <sup>4</sup>
2022	N/A	N/A	N/A	N/A
2023	0	0	0	0

Student	'S I	nitials:			Da	te:				
	-		_	_				-	_	

Initial only after you have had sufficient time to read and understand the information.

### **Job Placement Rates**

Calendar Year	Number of Students Who Began the Program <sup>1</sup>	Number of Graduates <sup>3</sup>	Graduates Available for Employment <sup>7</sup>	Graduates Employed in the Field <sup>8</sup>	Placement Rate % Employed in the Field <sup>9</sup>
2022	N/A	N/A	N/A	N/A	N/A
2023	0	0	0	0	0

<sup>\*</sup> You may obtain from the institution a list of the employment positions determined to be in the field for which a student received education and training from the main office.

### • EMPLOYMENT POSITION/TITLES

Professor(instructor), Pastor, Missionaries

# **Gainfully Employed Categories**

Part-Time vs. Full-Time Employment

Calendar Year	Graduates Employed in the Field 20-29 Hours Per Week	Graduates Employed in the Field at Least 30 Hours Per Week	Total Graduates Employed in the Field
2022	N/A	N/A	N/A
2023	0	0	0

# Single Position vs. Concurrent Aggregated Position

Calendar	Graduates Employed in the Field	Graduates Employed in the Field in	Total Graduates
Year	in a Single Position	Concurrent Aggregated Position	Employed in the Field
2022	N/A	N/A	N/A
2023	0	0	0

# **Self-Employed / Freelance Positions**

Calendar Year	Graduates Employed who are Self-Employed or Working Freelance	Total Graduates Employed in the Field
2022	N/A	N/A
2023	0	0

# **Institutional Employment**

Calendar Year  Graduates Employed in the Field who are Employed by the Institution, an Employer Owned by the Institution, or an Employer who shares Ownership with the Institution.		Total Graduates Employed in the Field
2022	N/A	N/A
2023	0	0

Student's	Initiale	Date:
maeni s	I IIIII I XIS:	Date:

Initial only after you have had sufficient time to read and understand the information.

# **License Examination Passage Rates**

Calendar Year	Number of Graduates in Calendar Year	Number of Graduates Taking Exam	Number Who Passed First Available Exam	Number Who Failed First Available Exam	Passage Rate
2022	N/A	N/A	N/A	N/A	N/A
2023	N/A	N/A	N/A	N/A	N/A

	2023	N/A	N/A	A	N/A	<u> </u>	N/A		N/A
	Licensure examination passage data is not available from the state agency administering the examination.					nation.			
1	We are unable to collect data from # graduates. PTSA does not offer any program for passing any licensure								
(	examination	1.							
St	udent's Ini	tials: Da	ite:						
In	itial only a	fter you have had	sufficient time to	o read an	d understan	d the info	rmation.		
	•	•							
Se	lary and '	Wage Informatio	'n						
	•	y and wages repor		emnlove	d in the field	•			
717	inuui Suiui	y unu wuges repor	ieu joi graduutes	етрюус		•			
	Calendar	Graduates	Graduates	\$20,001	\$25,001	\$35,001	\$40,001		alary
	Year	Available for	Employed in	to	to	to	to	Inforn	nation
	Tear	Employment <sup>7</sup>	the Field <sup>8</sup>	\$25,000	\$30,000	\$40,000	\$45,000	Repo	orted
	2022	N/A	N/A	N/A	N/A	N/A	N/A	N/	/A
	2023	N/A	N/A	N/A	N/A	N/A	N/A	N/	/A
* A	list of sour	ces used to substantia	te salary disclosure	es is availa	ble from the s	chool. To	obtain this li	st, pleas	se ask the
ma	ain office.								
		tials: Da							
In	itial only a	fter you have had	sufficient time to	o read an	d understan	d the info	rmation.		
$\mathbf{C}$	ost of Edu	cation Program							
		for the program for				15,930.00			
To	tal charges	may be higher for	students that do n	ot comple	ete on time.				

Total charges for the program for students completing on-time in 2023: 15,930.00 Total charges may be higher for students that do not complete on time.

Student's Initials: \_\_\_\_\_ Date: \_

Initial only after you have had sufficient time to read and understand the information.

# **Federal Student Loan Debt**

Calendar Year(s)	Most recent three year cohort default rate, as reported by the United States Department of Education. <sup>1</sup>	The percentage of enrolled students in 2022/2023 receiving federal student loans to pay for this program.	The percentage of graduates in 2022/2023 who took out federal student loans to pay for this program	The average amount of federal student loan debt of 2022/2023 graduates who took out federal student loans at this institution.
2022	N/A	N/A	N/A	N/A
2023	N/A	N/A	N/A	N/A

Student S	ngnature	<b>Dute</b>		
Student S	Signature	 Date		
Student N	Name – Print			
institution	may be directed to the	Bureau for Private Posts	econdary Education at: 17	satisfactorily answered by the 747 N. Market Blvd. Suite 225, 9 or by fax (916)263-1897.
may have	relating to completion		tarting salaries, or license	ardless of any information you e exam passage rates, this fact
Initial onl	ly after you have had s	ufficient time to read an	d understand the inforn	nation.
•	orogram is not eligible Initials: Dat	for federal student loan	s at our school.	
2023	N/A	N/A	N/A	N/A
2022	N/A	N/A	N/A	N/A
	Education.	pay for this program.	this program	

### **Definitions**

- · "Number of Students Who Began the Program" means the number of students who began a program who were scheduled to complete the program within 100% of the published program length within the reporting calendar year and excludes all students who cancelled during the cancellation period.
- · "Students Available for Graduation" is the number of students who began the program minus the number of students who have died, been incarcerated, or been called to active military duty.
- · "Number of On-time Graduates" is the number of students who completed the program within 100% of the published program length within the reporting calendar year.
- · "On-time Completion Rate" is the number of on-time graduates divided by the number of students available for graduation.
- · "150% Graduates" is the number of students who completed the program within 150% of the program length (includes on-time graduates).
- · "150% Completion Rate" is the number of students who completed the program in the reported calendar year within 150% of the published program length, including on-time graduates, divided by the number of students available for graduation.
- · "Graduates Available for Employment" means the number of graduates minus the number of graduates unavailable for employment.
- · "Graduates Unavailable for Employment" means the graduates who, after graduation, die, become incarcerated, are called to active military duty, are international students that leave the United States or do not have a visa allowing employment in the United States, or are continuing their education in an accredited or bureau-approved postsecondary institution.
- · "Graduates Employed in the Field" means graduates who beginning within six months after a student completes the applicable educational program are gainfully employed, whose employment has been reported, and for whom the institution has documented verification of employment. For occupations for which the state requires passing an examination, the six months period begins after the announcement of the examination results for the first examination available after a student completes an applicable educational program.
- · "Placement Rate Employed in the Field" is calculated by dividing the number of graduates gainfully employed in the field by the number of graduates available for employment.
- · "Number of Graduates Taking Exam" is the number of graduates who took the first available exam in the reported calendar year.
- · "First Available Exam Date" is the date for the first available exam after a student completed a program.
- · "Passage Rate" is calculated by dividing the number of graduates who passed the exam by the number of graduates who took the reported licensing exam.
- · "Number Who Passed First Available Exam" is the number of graduates who took and passed the first available licensing exam after completing the program.
- · "Salary" is as reported by graduate or graduate's employer.
- · "No Salary Information Reported" is the number of graduates for whom, after making reasonable attempts, the school was not able to obtain salary information.

### STUDENT'S RIGHT TO CANCEL

The student has the right to cancel the enrollment agreement and obtain a refund of charges paid through attendance at the first class session, or the seventh day after enrollment, whichever is later. Thereafter, you also have the right to stop school at any time; and you have the right to receive a pro rata refund if you have completed 60 percent or less of the scheduled hours in the current payment period in your program through the last day of attendance.

The notice of cancellation shall be in writing and submitted directly to the Administration office, a withdrawal may be initiated by the student's written notice or by the institution due to student's academics or conduct, including, but not necessarily limited to, a student's lack of attendance.



Presbyterian Theological Seminary in America Institution Code: 1919861

15605 Carmenita Rd., Santa Fe Springs, CA. 90670 Office: 562-926-1023, Fax: 562-926-1025, <a href="www.ptsa.edu">www.ptsa.edu</a>

# School Performance Fact Sheet 2022 & 2023 Calendar Years

Ph.D. in contextual Studies: (3 years, 6 semesters)

# **On-Time Completion Rates**

Calendar Year	Number of Students Who Began the Program <sup>1</sup>	Students Available for Graduation <sup>2</sup>	Number of On-Time Graduates <sup>3</sup>	On-Time Completion Rate <sup>4</sup>
2022	2	2	1	50%
2023	10	10	1	10%

Student's Initia	ls:	Date:
Initial only after	r you have h	ad sufficient time to read and understand the information.

### **Job Placement Rates**

Calendar Year	Number of Students Who Began the Program <sup>1</sup>	Number of Graduates <sup>3</sup>	Graduates Available for Employment <sup>7</sup>	Graduates Employed in the Field <sup>8</sup>	Placement Rate % Employed in the Field <sup>9</sup>
2022	2	1	1	1	100%
2023	10	1	1	1	100%

<sup>\*</sup> You may obtain from the institution a list of the employment positions determined to be in the field for which a student received education and training from the main office.

#### • EMPLOYMENT POSITION/TITLES

Professor(instructor), Pastor, Missionaries

# **Gainfully Employed Categories**

# Part-Time vs. Full-Time Employment

		1 0	
Calendar	Graduates Employed in the Field	Graduates Employed in the Field	Total Graduates
Year	20-29 Hours Per Week	at Least 30 Hours Per Week	Employed in the Field
2022	0	1	1
2023	0	1	1

# **Single Position vs. Concurrent Aggregated Position**

Calendar Year	Graduates Employed in the Field in a Single Position	Graduates Employed in the Field in Concurrent Aggregated Position	Total Graduates Employed in the Field
2022	1	0	1
2023	1	0	1

# **Self-Employed / Freelance Positions**

C 1 1 W	Graduates Employed who are Self-Employed or	Total Graduates Employed in
Calendar Year	Working Freelance	the Field
2022	N/A	N/A
2023	0	0

# **Institutional Employment**

Calendar Year	Graduates Employed in the Field who are Employed by the Institution, an Employer Owned by the Institution, or an Employer who shares Ownership with the Institution.	Total Graduates Employed in the Field
2022	N/A	N/A
2023	N/A	N/A

Student's 1	[nitials.	Date:
Student's I	initiale.	Hate.

Initial only after you have had sufficient time to read and understand the information.

## **License Examination Passage Rates**

Calendar Year	Number of Graduates in Calendar Year	Number of Graduates Taking Exam	Number Who Passed First Available Exam	Number Who Failed First Available Exam	Passage Rate
2022	N/A	N/A	N/A	N/A	N/A
2023	N/A	N/A	N/A	N/A	N/A

Licensure examination passage data is not available from the state agency administering the examination.

We are unable to collect data from # graduates. PTSA does not offer any program for passing any licensure examination.

<b>Student's Initials:</b>	Data
Student's Initials:	Date:

Initial only after you have had sufficient time to read and understand the information.

# **Salary and Wage Information**

Annual Salary and wages reported for graduates employed in the field.

Calendar Year	Graduates Available for Employment <sup>7</sup>	Graduates Employed in the Field <sup>8</sup>	\$20,001 to \$25,000	\$25,001 to \$30,000	\$35,001 to \$40,000	\$40,001 to \$45,000	No Salary Information Reported
2022	1	1	0	0	0	1	0
2023	1	1	0	0	1	0	0

<sup>\*</sup>A list of sources used to substantiate salary disclosures is available from the school. To obtain this list, please ask the main office.

Student's Initials:	Date:			
Initial only after you h	ave had sufficien	nt time to read	and understand	d the information

# **Cost of Education Program**

Total charges for the program for students completing on time in **2022**: **\$24,110.00** Total charges may be higher for students that do not complete on time.

Total charges for the program for students completing on-time in **2023**: **\$24,110.00** Total charges may be higher for students that do not complete on time.

Student's Initials:	Date:	
Initial only after you ha	ave had sufficier	t time to read and understand the information.

### Federal Student Loan Debt

Calend Year(s	· •	The percentage of enrolled students in 2022/2023 receiving federal student loans to pay for this program.	The percentage of graduates in 2022/2023 who took out federal student loans to pay for this program	The average amount of federal student loan debt of 2022/2023 graduates who took out federal student loans at this institution.
2022	N/A	N/A	N/A	N/A
2023	N/A	N/A	N/A	N/A


This program is not eligible for federal student loans at our school.

Student's Initials:	Date:			
Initial only after you	have had sufficient	time to read and	understand the informatio	n.

This fact sheet is filed with the Bureau for Private Postsecondary Education. Regardless of any information you may have relating to completion rates, placement rates, starting salaries, or license exam passage rates, this fact sheet contains the information as calculated pursuant to state law.


Any questions a student may have regarding this fact sheet that have not been satisfactorily answered by the institution may be directed to the Bureau for Private Postsecondary Education at: 1747 N. Market Blvd. Suite 225, Sacramento, CA 95834, <a href="https://www.bppe.ca.gov">www.bppe.ca.gov</a>, toll free telephone number (888)370-7589 or by fax (916)263-1897.

Student Name – Print		
Student Signature	Date	
School Official	Date	



#### **Definitions**

- · "Number of Students Who Began the Program" means the number of students who began a program who were scheduled to complete the program within 100% of the published program length within the reporting calendar year and excludes all students who cancelled during the cancellation period.
- · "Students Available for Graduation" is the number of students who began the program minus the number of students who have died, been incarcerated, or been called to active military duty.
- · "Number of On-time Graduates" is the number of students who completed the program within 100% of the published program length within the reporting calendar year.
- · "On-time Completion Rate" is the number of on-time graduates divided by the number of students available for graduation.
- · "150% Graduates" is the number of students who completed the program within 150% of the program length (includes on-time graduates).
- · "150% Completion Rate" is the number of students who completed the program in the reported calendar year within 150% of the published program length, including on-time graduates, divided by the number of students available for graduation.
- · "Graduates Available for Employment" means the number of graduates minus the number of graduates unavailable for employment.
- · "Graduates Unavailable for Employment" means the graduates who, after graduation, die, become incarcerated, are called to active military duty, are international students that leave the United States or do not have a visa allowing employment in the United States, or are continuing their education in an accredited or bureau-approved postsecondary institution.
- · "Graduates Employed in the Field" means graduates who beginning within six months after a student completes the applicable educational program are gainfully employed, whose employment has been reported, and for whom the institution has documented verification of employment. For occupations for which the state requires passing an examination, the six months period begins after the announcement of the examination results for the first examination available after a student completes an applicable educational program.
- · "Placement Rate Employed in the Field" is calculated by dividing the number of graduates gainfully employed in the field by the number of graduates available for employment.
- · "Number of Graduates Taking Exam" is the number of graduates who took the first available exam in the reported calendar year.
- · "First Available Exam Date" is the date for the first available exam after a student completed a program.
- · "Passage Rate" is calculated by dividing the number of graduates who passed the exam by the number of graduates who took the reported licensing exam.
- · "Number Who Passed First Available Exam" is the number of graduates who took and passed the first available licensing exam after completing the program.
- · "Salary" is as reported by graduate or graduate's employer.
- · "No Salary Information Reported" is the number of graduates for whom, after making reasonable attempts, the school was not able to obtain salary information.



# STUDENT'S RIGHT TO CANCEL

The student has the right to cancel the enrollment agreement and obtain a refund of charges paid through attendance at the first class session, or the seventh day after enrollment, whichever is later. Thereafter, you also have the right to stop school at any time; and you have the right to receive a pro rata refund if you have completed 60 percent or less of the scheduled hours in the current payment period in your program through the last day of attendance.

The notice of cancellation shall be in writing and submitted directly to the Administration office, a withdrawal may be initiated by the student's written notice or by the institution due to student's academics or conduct, including, but not necessarily limited to, a student's lack of attendance.